STATISTICAL TABLES

RELATING TO THE

COLONIAL

AND

OTHER POSSESSIONS

OF THE

UNITED KINGDOM.

PART XXV.

1900.

Presented to both Houses of Parliament by Command of His Majesty.



LONDON:
PRINTED FOR HIS MAJESTY'S STATIONERY OFFICE,
By DARLING & SON, Ltd., 34-40, Bacon Street, E.

And to be purchased, either directly or through any Bookseller, from EYRE & SPOTTISWOODE, EAST HARDING STREET, FLEET STREET, E.C., and 32, ABINGDON STREET, WESTMINSTER, S.W.; or OLIVER & BOYD, EDINBURGH; or E. PONSONBY, 116, GRAFTON STREET, DUBLIN.

1902.

[Cd. 1324.] Price 5s. 10d.

INDEX.

ALPHABETICAL LIST OF COLONIES, POSSESSIONS, AND PROTECTORATES INCLUDED IN THE VOLUME.

Colony, &c.	Page of Contents.	Page of Volume.	Colony, &c.	Page of Contents.	Page of Volume.
ANTIGUA (see under LEEWARD ISLANDS).			MALTA (including Gozo and Comino)	x	657-666
AUSTRALIAN COMMONWEALTH (see under the several States).			MAURITIUS	iv	68-82
BAHAMAS	ix	526-535	Islands).		
BARBADOS	ix	581-592	NATAL (including ZULULAND)	vii	338-338
BERMUDA	viii	504-513	NEGRI SEMBILAN	xi 	677-680
BRITISH CENTRAL AFRICA PROTECTORATE.	хi	704-707	NEW SOUTH WALES	viii v	489503 109-146
BRITISH EAST AFRICA PROTEC-	xi	696-699	NEW ZEALAND	vi	288-316
BRITISH GUIANA	ż	634-648	NIGERIA, PROTECTORATE OF SOUTHERN.	xii	712-719
BRITISH HONDURAS	viii	514-525	PAHANG	xi	681-681
BRITISH NEW GUINEA	vii	317-320	PERAK	xi	667~671
BRITISH NORTH BORNEO	x i	685-687	QUEENSLAND	vi	260-287
BRITISH SOLOMON ISLANDS PRO- TECTORATE.	xi	691	RHODESIA (BRITISH SOUTH AFRICA COMPANY'S TERRITORY).	xi	708711
BRITISH SOUTH AFRICA COM- PANY'S TERRITORY (RHODESIA).	xi	708-711	ST. CHRISTOPHER-NEVIS (see under LEEWARD ISLANDS).		
CANADA, DOMINION OF	yiii	437-488	ST. HELENA	vii	385-391
CAPE OF GOOD HOPE	vii	359-384	ST, LUCIA	ix	561-570
OEYLON	iv	50-67	ST. VINOENT	ix	571-580
OYPRUS	xii	720-731	SARAWAK, TERRITORY OF	xi	688-690
DOMINICA (see under Leeward Islands).			SELANGOR	xi	672-676
FALKLAND ISLANDS	vii	330-337	SEYOHELLES	iv 	83-92
FIJI	vii	321-329	SIERRA LEONE	viii	416-427
GAMBIA	viii	428-136	SOMALI COAST PROTECTORATE	xi	700-703
GIBRALTAR	x	649-656	SOUTH AUSTRALIA (except Northern Territory).	y	181206
GILBERT AND ELLIGE ISLANDS PROTECTORATES.	xi	692	SOUTH AUSTRALIA, NORTHERN TERRITORY.	v	207-215
GOLD COAST	viii	403-415	STRAITS SETTLEMENTS	iv	1-49
GRENADA	ix	593-602	TASMANIA	vi	239259
номе коме	iγ	101-108	TOBAGO (included with TRINIDAD)	x	620-633
JAMAICA	zi	545-560	TRINIDAD and TOBAGO	x	620-633
LABUAN	iv	93-100	TURKS and CAICOS ISLANDS	ix	536-544
LAGOS	vii	392-402	VICTORIA	٧	147 -180
LEEWARD ISLANDS (VIRGIN ISLANDS, ST. OHRISTOPHER-NEVIS, ANTIGUA, MONTSERRAT, and	x	603-619	VIRGIN ISLANDS (see under Lee- ward Islands).		
Dominica).			WESTERN AUSTRALIA	v, vi	216-238
MALAY PROTECTED STATES (see under Perak, Selangor, Negri Sembilan, and Pahang).			ZANZIBAR PROTECTORATE	χi	698-695

11541-1000-4/1902 Wt 953 D & S 1

CONTENTS.

	Page.	Page.
STRAITS SETTLEMENTS:	MAURITIUS—continued.	
AGRICULTURE AREA	1	70 68 69 73, 74 78 68 68 73, 74 81 82 80 EE, 71 68
MUNICIPAL REVENUE AND EXPENDITURE	PRIOES	80 80 69 71, 72 82
SINGAPORE: EXPORTS IMPORTS METEOROLOGY SHIPPING	Births, Deaths, and Marriages	83 90 84 83 84 86, 87, 89
PHNANG: EXPORTS IMPORTS METEGROLOGY SHIPPING MALACCA:	Imports	86, 87 92 91 83 91 91 84 90 84-86 91
EXPORTS	45, 46, 48 45, 46 49 44, 45 LABUAN:	
AGRIOULTURE	AREA	93 99 98 94 96, 97 96 100 93 98 99 99 99 99 99 99 99 99 99 99 99 99 99 99
REVENUE	51,52 AREA	101 101 IB 102 104 101 102, 103 106 106 107 107 107 104-106 107

v č

	Page.	<u></u>	Page.
AUSTRALIA:		AUSTRALIA—continued.	
		i	
NEW SOUTH WALES:	İ	VICTORIA—continued.	
AGRICULTURE Area	140, 141	REVENUE SAVINGS BANKS	149, 150 172
BANKRUPTCY	111	Shipping	154, 156
BANKS		" VESSELS BUILT, &c TELEGRAPHS AND TELEPHONES	156 174
BIRTHS, DEATHS, AND MARRIAGES COINAGE	136	WAGES	180
Crime	110		
CUSTOMS DUTIES DEBT, PUBLIC	1 111	1	
EDUCATION	110	SOUTH AUSTRALIA:	
EXPENDITURE FROM LOANS	114	AGRICULTURE	203
	119, 120, 132	AREA	181 183
" OVERLAND IMMIGRATION AND EMIGRATION …	109	BANKRUPTCY BANKS	200
Imports	119, 120, 121	Births, Deaths, and Marriages	181 204
" Overland Judicial Statistics	119, 120	BILLS OF SALE	182, 183
LAND SALES	139	CUSTOMS DUTIES	198
" CONDITIONAL PURCHASES " HOLDINGS		DEBT, PUBLIC EDUCATION	185 181
LIVE STOOK	141	Expenditure	183, 184
MANUFACTORIES, &c METEOROLOGY	140	EXPORTS IMMIGRATION AND EMIGRATION	188, 189, 196 181
Mines	143	Imports	188-189
MONEY ORDERS AND POSTAL NOTES MORTGAGES AND LIENS		Judicial Statistics Land Sold, &c	182 202
MUNICIPAL AND OTHER LOCAL RE-		" REVENUE	202
VENUE, EXPENDITURE, AND DERT		., Leased for Depasturing Purposes	202
POPULATION POST OFFICE	137, 138	LIVE STOCK	203
PRICES		" Overland Trade in Manufactories, &c	198 204
PROPERTY, RATEABLE VALUE OF RAILWAYS (STATE AND PRIVATE)	138	METEOROLOGY	206
REVENUE	1111	Mines, &c	205 200
SAVINGS BANKS SHIPPING	1 110 110	Money Orders Mortgages and Liens on Land and	200
" Vessels Built, &c	119	Wool Toger By	204
Telegraphs Tramways, State		MUNICIPAL AND OTHER LOCAL RE- VENUE AND EXPENDITURE	185
Wages	1 111 110 1	POPULATION	181
		POST OFFICE PRICES	200 205
WAR AND THE	i	PROPERTY, RATEABLE VALUE OF	186 201
VICTORIA:		RAILWAYS AND TRAMWAYS (STATE) REVENUE	153, 184
Agriculture	175	SAVINGS BANKS	200 186-188
Area Bankruptoy	1 1.0	Shipping	188
BANKS	. 172	TELEGRAPHS	* 201 205
Births, Deaths, and Marriages Breweries		Wages	203
COINAGE	. 172		1
ORIME	170	SOUTH AUSTRALIA: - NORTHERN	
Debt, Public	. 152	TERRITORY:	
DISTILLERIES EDUCATION	. 178 . 147	AREA	207
Expenditure	149, 150	Customs Duties	213
FROM LOANS EXPORTS	150 157 100	DEBT, PUBLIC EXPENDITURE	208
" Overdand	156	EXPORTS	209, 210, 21
Friendly Societies Gold Mining		IMMIGRATION AND EMIGRATION IMPORTS	207 209, 210
IMMIGRATION AND EMIGRATION	147	LIVE STOCK	214
IMPORTS	. 156, 157, 158	METEOROLOGY POPULATION	215 207
Inquests	. 149	RAILWAY (STATE)	214
Judicial Statistics		REVENUE	207, 208
Land Sales, Leases, Grants, &c	175	Shipping	200, 200
LIVE STOOK	. 175	11	
35	1 176 180	WESTERN AUSTRALIA:	
Minerals (other than Gold) .	179	11	235
MONEY ORDERS AND POSTAL NOTES. MORTGAGES AND LIENS	174 176	AGRICULTURE	235 216
MUNICIPAL REVENUE, EXPENDITURE	ε,	BANKS	232
	152-153	BIRTHS, DEATHS, AND MARRIAGES COINAGE	216 232
Post Office	173, 174	ORIME	217
PRICES, ARTICLES OF USE OR CON	100	CUSTOMS DUTIES DEBT, PUBLIC	i 0.00
SUMPTION	179	EDUCATION	216
" Gолд	1 178	EXPENDITURE	217
	1 100	, FROM HOARS	, 210

a 3

	Page.		Page.
AUSTRALIA—continued.		AUSTRALIA—continued.	
WESTERN AUSTRALIA—continued.	į	QUEENSLAND—continued.	
GOLD MINING IMMIGRATION AND EMIGRATION	236 216	CRIME	261 279
IMPORTS	221, 222	Debt, Public	264
Land Sales, Grants, Leases, &c Live Stock	234, 235 235	DISTILLERIES, RUM EDUCATION	284 260
MANUFACTORIES, &c	236 238	Expenditure	262 264
METEOROLOGY	233	" FROM LOANS EXPORTS	267, 268, 276
POPULATION POST OFFICE	.216 233	, OVERLAND GOLD MINING	267 284
PRICES, ARTICLES OF USE OR CON-	· I	IMMIGRATION AND EMIGRATION	260
PRICES, AGRICULTURAL PRODUCE	236 235	IMPORTS	267, 268, 269 267
RAILWAYS AND TRAMWAYS	234 217	JUDICIAL STATISTICS	261 282
Savings Banks	232	LIVE STOCK	283
Shipping	219-221 221	" OVERLAND TRADE IN MANUFACTORIES, WORKS, &c	278 283
TELEGRAPHS AND TELEPHONES	233 •	MEAT-PRESERVING AND BOILING-	
WAGES	237	DOWN, &c., ESTABLISHMENTS METEOROLOGY	284 287
	1	MINES, &C., OTHER THAN GOLD MORTGAGES AND LIENS (ON CROPS,	285
		LIVE STOCK, AND WOOL)	283
m I GV I VV I		MUNICIPAL AND OTHER LOCAL RE- VENUE AND EXPENDITURE	264
TASMANIA:		POPULATION	260 281
AGRICULTURE	256 239	Prices	286
AREA BANKRUPTCY	241	PROPERTY, RATEABLE VALUE OF RAILWAYS (STATE)	265 281
Banks Bills of Sale	$\frac{254}{241}$	REVENUE	262
BIRTHS, DEATHS, AND MARRIAGES	239	SAVINGS BANKS SHIPPING	281 265-267
COAL MINING	258 240	, Vessels Registered	267 284
Customs Duties	$253 \\ 243$	SUGAR MANUFACTORIES TELEGRAPHS AND TELEPHONES	281
Debt, Public Education	239	Wages	287
EXPENDITURE	241,242 242	1 .	
Exports	246, 247, 251	İ	}
Gold Mining Immigration and Emigration	257 239		
IMPORTS INQUESTS	246, 247 241		
JUDIOIAL STATISTICS	240	NEW ZEALAND:	
LAND SOLD, LEASED, &c LIGHTHOUSES, RECEIPTS AND PAY-	256		313
ments on Account of	244 257	AGRICULTURE AREA	288
Live Stock	257	BANKRUPTOY BANKS	290 310
MARINE BOARDS, RECEIPTS AND PAYMENTS OF	244	BIRTHS, DEATHS, AND MARRIAGES	288
MITHOROLOGY	259 258	COAL MINING CRIME	314, 315 289
MINING (SILVER AND COPPER) MONEY ORDERS AND POSTAL NOTES	255 254	CUSTOMS DUTIES	308 292
MORTGAGES	241	" LOGAL BODIES	294
TURE	243	EDUCATION EXPENDITURE	289 290, 291
Population Post Oppice	239 254	,, PROM LOANS	292 298, 299, 306
Prices	258 243	GOLD MINING	314, 315
PROPERTY, RATEABLE VALUE OF RAILWAYS (STATE AND PRIVATE)	255	IMMIGRATION AND EMIGRATION IMPORTS	288 298, 299
REVENUE	241,242 244	Joint Stock Companies	010
Savings Banks	254	Judicial Statistics Land Sales, Leases, &c	312
Shipping	244-246 246	LIVE STOOK	313 314
TELEGRAPHS AND TELEPHONES	255 257	METEOROLOGY	316
Wages	259	MINERALS	1 011
Whale Fisheries	246	MUNICIPAL AND OTHER LOCAL RE-	000 000
		POPULATION	288
•		Post Office Prices	1 015
		PROPERTY, RATEABLE VALUE OF	294
QUEENSLAND:		RAILWAYS (GOVERNMENT AND PRIVATE)	311
AGRICULTURE	282	REVENUE	290, 291
Area BANKRUPTOY	260 262	SAVINGS BANKS Shipping	294-297
Banks	280 283	" Vessels Registered, &c	297
BILLS OF SALE BIRTHS, DEATHS, AND MARRIAGES	283 260	TELEGRAPHS	010

						Page.		Page.
BRITI	SH NEW GUIL	KEA:					CAPE OF GOOD HOPE:	
	AREA	•••		•••	1	317	AGRICULTURE	282
	CUSTOMS DUTIL EXPENDITURE		•••	•••	••• !	319 317	AREA	359
	EXPENDITURE EXPORTS	•••	•••	766		318, 319	BANKS	361 380
	IMPORTS			•		318	BIRTHS, DEATHS AND MARRIAGES	359
	METEOROLOGY		•••	•••		320	COAL MINING	382
	Population Post Office	•••	•••	•••	•••	317 320	COPPER .,	382 360, 361
	REVENUE	•••	•••	•••		317	CUSTOMS DUTIES	378
	SHIPPING	•••	•••	•••		318	Debt, Public	363
					į	l l	DIAMOND MINING	382
IJI :					ì	1	EDUCATION EXPENDITURE	360 362
	AGRICULTURE				1	327	EXPENDITURE	369, 377
	Area	•••	•••	•••		321	" OVERLAND	377
	BIRTHS, DEATH					321	FISHERIES	383
	CRIME CUSTOMS DUTI	re	•••	•••		322 326	GOLD MINING IMPORTS	382 369, 370
	DEBT, PUBLIC		•••	•••		323	LAND SALES, &c	381
	EDUCATION	•••		•••		321	LIVE STOCK	382
	EXPENDITURE		•••	•••	•••	322	METEOROLOGY	384
	EXPORTS IMMIGRATION.	AND E	 Migrai	ייי		324, 325 321	MINES	382 380
	IMPORTS	 and E	michwa.			324, 325	MUNICIPAL AND OTHER LOCAL RE-	000
	LAND GRANTES			•••		327	VENUE AND EXPENDITURE	363, 36
	LIVE STOCK	•••	•••	•••	•••	328	POPULATION	359
	METEOROLOGY MONEY ORDER		•••	•••	•••	329 327	Post Office Prices	380 383
	POPULATION	S	•••	•••		321	PRICES RAILWAYS (GOVERNMENT AND PRI-	000
	Post Office	•••	•••	•••	•••	327	VATE)	381
	PRICES	•••	•••	•••	•••	328	Revenue	362
	REVENUE SHIPPING	•••	•••	•••	•••	322 323	SAVINGS BANKS SHIPPING	380 361-36
	WAGES	•••	•••	•••		328	SHIPPING VESSELS REGISTERED	368
							Telegraphs	381
ALK	LAND ISLANI	S:					WAGES	383
	AREA					330	1	
	BIRTHS, DEAT	iis. An	D MAR	RIAGE	:s	330	1	
	Crime	•••	•••	•••	•••	330		
	Customs Duti		•••	•••	•••	335	i i	
	DEBT, PUBLIC EDUCATION	•••	•••	•••	•••	331 330	ST. HELENA:	
	EXPENDITURE		•••	•••	•••	331	1 1	205
	EXPORTS	•••	•••	•••	•••	333, 334	AREA BIRTHS, DEATHS, AND MARRIAGES	385 385
	Imports Live Stock	•••	•••	•••	•••	333, 33 <u>4</u> 336	CRIME	385
	Money Order		•••	•••	•••	336	Customs Duties	390
	POPULATION	•••	•••	•••	•••	330	Debt, Public Education	386 385
	Post Office	•••	•••	•••	•••	335	EXPENDITURE	386
	Prices Revenue	•••	•••	•••	•••	336 331	EXPORTS	388, 58
	SAVINGS BANI	···	•••	•••	•••	335	IMPORTS	388
	Shipping	••••	•••	•••		331-333	LIVE STOCK	390 391
	Wages	•••	•••	•••	•••	337	MONEY ORDERS	390
							POPULATION	385
NT 1.701 I	A.T. (2					! !	PRIOES	391
NATA	AL (including Zu		נמא:			[]	REVENUE SAVINGS BANK	386 390
	AGRICULTURE		•••	•••	•••	366	SHIPPING	387
	AREA BIRTHS, DEAT	IIS. A	D MAR	RIAG	es	338 338	WAGES	391
	COAL MINING		***	,		357	1	
*	ORIME	•••	•••	•••	•••	389		
	Customs Dur		•••	•••	•••	352	Ì	
	DEBT, PUBLIC EDUCATION	•••	•••	•••	•••	341 339		
	Expenditure	•••	•••	•••	•••	339, 340	LAGOS:	
	Exports	•••	•••	•••	•••	343, 344, 351		
	,, OVE Immigration	RLANE		 mrost	•••	348	AREA	392 392
	_	WND 1	SMIGRA	TION	•••	338 343, 344	Births, Deaths, and Marriages Crime	392 393
	LAND GRANTI			•••	•••	356	CUSTOMS DUTIES	400
	Live Stock	·	•••	•••	•••	356	DEBT, PUBLIC	394
	METEOROLOGY		•••	•••	•••	358	EDUCATION	892
	MONEY ORDER POPULATION		•••	•••	•••	354 338	EXPENDITURE EXPORTS	398 396, 39
	POST OFFICE	•••	•••	•••	•••	358 354	IMPORTS	396
	PRICES, ARTIC	OLES (357	LIVE STOCK AND POULTRY	401
	" Live	STOOL	·	•••	•••	357	METEOROLOGY	402
	RAILWAYS (G			•••	•••	855	POPULATION	392
	REVENUE SAVINGS BANK	···	•••	•••	•••	339, 340 354	PRIOES	401 401
	SHIPPING		•••	•••	•••	341,342	REVENUE	393
	TELEGRAPHS	•••			•••	854	SAVINGS BANK	401
	TELEPHONES		•••	•••	•••	355 352	SHIPPING	394, 39 400
	Mn i war no							400
	TRANSIT DUT!		•••	•••	•••	357	WAGES	402

			which there exists a re-		1	Page.		Page.
gor.n	COAST:						NORTH AMERCIA—continued.	
оопр	A					403	DOMINION OF CANADA—continued.	
	Clar manage				::	404	1	
	CUSTOMS DUTIE	s .				413	MONEY ORDERS AND POSTAL NOTES PATENTS	478 438
	DEBT, PUBLIC					405	PATENTS POPULATION	437
	EDUCATION EXPENDITURE				:	403 404	Post Office	478
	73					08,412	PRICES, AGRICULTURAL PRODUCTS	487
	IMPORTS					408	" ARTICLES OF USE OR CON- SUMPTION	487
	METEOROLOGY MONEY AND POS			•••		415	RAILWAYS (GOVERNMENT AND PRI-	101
					::	403	VATE)	479
	POST OFFICE]	414	REVENUE	440
					}	414	SAVINGS BANKS SHIPPING	477, 478 444-449
	RAILWAY (GOVI				.	414 404	" Vessels Built	449
	Savings Bank					413	", REGISTERED	450 478
	SHIPPING				40	05-407	Telegraphs and Telephones Tobacco, c., Manufactured	486
	WAGES	•••	•••		•	415	TRADE MARKS, COPYRIGHTS, &c	439 487
SIERI	RA LEONE:					[]	WAGES	101
	Area Births, Death	 S. AND	MARR	 TAGES		416 416	NEWFOUNDLAND:	
	CUSTOMS DUTIE	*				424	Agneration	502
	CRIME	•••	•••			416	Agriculture Area	489
	DEBT, PUBLIC EDUCATION				•-	418 416	CUSTOMS DUTIES	500
	EXPENDITURE					417	Debt, Ривыо	490
	EXPORTS				42	20, 423	EDUCATION	489 489, 490
	IMPORTS					20, 421	EXPENDITURE	493, 494, 4
	METEOROLOGY MONEY ORDERS					427 426	IMPORTS	493, 494
	POPULATION					416	LIVE STOCK	502 503
			•••			426	POPULATION	489
	PRICES	 DDN:RED				426 426	Post Office	502
	RAILWAY (GOV REVENUE		-			417	PRIOES	503
	SAVINGS BANK					125	RAILWAYS (GOVERNMENT OR PRI-	502
	SHIPPING					18-120	REVENUE	489, 490
	Wages	•••	•••			427	SAVINGS BANK	501
						11	SHIPPING VESSELS REGISTERED	491-493 493
AMI							WAGES	503
	AREA Births, Death	 S, AND	MARR	 IAGES	:::	428 428		
	CRIME	•••		•••		428	BERMUDA:	
	Customs Durin					431 429	ÅREA	501
	DEBT, PUBLIC EDUCATION					428	Births, Deaths, and Marriages	504
	EXPENDITURE					429	CRIME	501 512
	Exports	•••				31,433	DEBT, PUBLIC	506
	IMPORTS METEOROLOGY					431 436	EDUCATION	504
	MONEY ORDERS			•••		435	EXPENDITURE	505
					1	128	EXPORTS	508, 511
	POPULATION	•••	•••	•••	••• 1			
	POPULATION POST OFFICE					434	METEOROLOGY	508, 509 513
	POPULATION POST OFFICE PRICES		•••	•••	:::	435	METEOROLOGY	513 512
	POPULATION POST OFFICE PRICES REVENUE		•••	•••			MONEY ORDERS POPULATION	513 512 504
	POPULATION POST OFFICE PRICES REVENUE SAVINGS BANK SHIPPING		 	•••		435 429 434 29, 439	Money Orders Population Post Oppide	513 512 504 512
	POPULATION POST OFFICE PRICES REVENUE SAVINGS BANK		•••	•••		435 429 434	Money Orders	513 512 504
	POPULATION POST OFFICE PRICES REVENUE SAVINGS BANK SHIPPING		•••	•••	4	435 429 434 29, 439	MONEY ORDERS	513 512 504 512 513 505 512
1050	POPULATION POST OFFICE PRICES REVENUE SAVINGS BANK SHIPPING WAGES		•••	•••	4	435 429 434 29, 439	Money Orders Population Post Office Prices Revenue Savings Bank Shipping	518 512 504 512 513 505 512 506-508
	POPULATION POST OFFICE PRICES REVENUE SAVINGS BANK SHIPPING WAGES			•••	4	435 429 434 29, 439	Money Orders	513 512 504 512 513 505 512
	POPULATION POST OFFICE PRICES REVENUE SAVINGS BANK SHIPPING WAGES	 			4	435 429 434 29, 439	Money Orders Population Post Office Prices Revenue Savings Bank Shipping	518 512 504 512 513 505 512 506-508
	POPULATION POST OFFICE PRIOES REVENUE SAVINGS BANK SHIPPING WAGES FIL AMERICA: MINION OF CAI AGRICULTURE AREA	 		•••	4	485 429 434 29, 489 435 485 487	Money Orders Population Post Office Prices Revenue Savings Bank Shipping	518 512 504 512 513 505 512 506-508
	POPULATION POST OFFICE PRICES REVENUE SAVINGS BANK SHIPPING WAGES PIL AMERICA: MINION OF CAN AGRICULTURE AREA BANKS	 		•••	4	485 429 434 20, 480 435 435 485 487 477	Money Orders Population	518 512 501 514 512 513 505 512 506-508 513
	POPULATION POST OFFICE PRIOES REVENUE SAVINGS BANK SHIPPING WAGES FIL AMERICA: MINION OF CAI AGRICULTURE AREA	 D Dist	 	 	4	485 429 434 29, 480 435 485 487 487 487 486	Money Orders	518 512 504 512 513 505 512 506-508
	POPULATION POST OFFICE PRIOES REVENUE SAVINGS BANK SHIPPING WAGES PIL AMERICA: MINION OF CAI AGRICULTURE AREA BANKS BREWERIES AN CANALS CONSUMPTIONO	 	 	 	4	485 429 434 29, 489 435 485 487 477 486 80, 481	Money Orders Population	513 512 501 512 513 505 513 506 513 514 514 514
	POPULATION POST OFFICE PRIOES REVENUE SAVINGS BANK SHIPPING WAGES PH AMERICA: MINION OF CAI AGRICULTURE AREA BANKS BREWERIES AN CANALS CONSUMPTION O AND TOBACCO	NADA : b Distr	:: :: :: :: :: :: :: :: :: :: :: :: ::	 Es En;Win	4	485 429 434 29, 480 435 485 487 477 486 80, 481	Money Orders Population	513 512 504 512 513 505 512 506-506 513 514 514 514 522
	POPULATION POST OFFICE PRIOES REVENUE SAVINGS BANK SHIPPING WAGES PIL AMERICA: MINION OF CAI AGRICULTURE AREA BARKS BREWERIES AN CANALS CONSUMPTION O AND TOBACCO CRIME	XADA:	:: :: :: :: :: :: :: :: :: :: :: :: ::	 ES 	4 · · · · · · · · · · · · · · · · · · ·	485 429, 480 434 29, 480 435 485 487 477 477 477 486 80, 481	Money Orders Population	513 512 504 512 513 505 512 506-506 513 514 514 525 514
	POPULATION POST OFFICE PRIOES REVENUE SAVINGS BANK SHIPPING WAGES PH AMERICA: MINION OF CAI AGRICULTURE AREA BANKS BREWERIES AN CANALS CONSUMPTION O AND TOBACCO	XADA :	:: :: :: :: :: :: :: :: :: :: :: :: ::	EIE, WIN	4 · · · · · · · · · · · · · · · · · · ·	485 429 434 29, 480 435 485 487 477 486 80, 481	Money Orders Population	513 512 504 512 513 505 512 506-500 513 514 514 514 522
	POPULATION POST OFFICE PRIOES REVENUE SAVINGS BANK SHIPPING WAGES PIL AMERICA: MINION OF CAI AGRICULTURE AREA BREWERIES AN CONSUMPTIONO AND TOBACC CRIME CUSTOMS DUTI DEBT, PUBLIC EDUCATION	NADA:	:: :: :: :: :: :: :: :: :: :: :: :: ::		4 · · · · · · · · · · · · · · · · · · ·	485 429, 480 434 29, 480 435 485 497 477 477 486 80, 481 486 489 73-476 448	MONEY ORDERS POPULATION	513 512 504 512 513 505 512 506-501 513 514 514 514 515 516 511 515 515
	POPULATION POST OFFICE PRIOES REVENUE SAVINGS BANK SHIPPING WAGES PH AMERICA: MINION OF CAN AGRICULTURE AREA BANKS BREWERIES AN CANALS CONSUMPTION O AND TOBACCC CRIME CUSTOMS DUTIN DEBT, PUBLIC	NADA:	:: :: :: :: :: :: :: :: :: :: :: :: ::	 ES 	4'	485 429, 489 435 435 435 435 485 487 477 486 80, 481 489 73-476 449 449 449 449 449	Money Orders Population	513 512 504 512 513 505 512 506-500 513 514 514 522 516 514 514 515 515 515 518, 522
	POPULATION POST OFFICE PRIOES REVENUE SAVINGS BANK SHIPPING WAGES PIL AMERICA: MINION OF CAI AGRICULTURE AREA BREWERIES AN CONSUMPTIONO AND TOBACC CRIME CUSTOMS DUTI DEBT, PUBLIC EDUCATION	NADA:	:: :: :: :: :: :: :: :: :: :: :: :: ::	 ES 	4'	435 429, 480 435 435 435 435 437 447 486 80, 481 486 489 489 481 481 483 483 440 50, 452,	Money Orders Population	513 512 504 512 513 505 512 506-501 513 514 514 514 515 516 511 515 515
	POPULATION POST OFFICE PRIOES REVENUE SAVINGS BANK SHIPPING WAGES PH AMERICA: MINION OF CAI AGRIOULTURE AREA BANKS BREWERIES AN CANALS CONSUMPTION O AND TOBACC CRIME CUSTOMS DUTIL DEBT, PUBLIC EDUCATION EXPENDITURE EXPORTS FISHERIES	NADA:	:: :: :: :: :: :: :: :: :: :: :: :: ::	EE;WIN	4: 4: 4: 4: 4: 4: 4: 4: 4: 4: 4: 4: 4: 4	485 429, 489 435 435 435 435 485 487 477 486 80, 481 489 73-476 449 449 449 449 449	Money Orders Population	513 512 504 512 513 505 512 506-500 513 514 514 522 516 514 515 518, 52 518, 52 518, 52 518, 51
	POPULATION POST OFFICE PRIOES REVENUE SAVINGS BANK SHIPPING WAGES PH AMERICA: MINION OF CAN AGRICULTURE AREA BANKS CONSUMPTION O AND TOBACCC CRIME CUSTOMS DUTIN DEBT, PUBLIC EDUCATION EXPENDITURE EXPENDITURE EXPENDITURE EXPENDITURE EXPENDITURE IMMIGRATION	NADA:	:: :: :: :: :: :: :: :: :: :: :: :: ::	 	4: 4: 4: 4: 4: 4: 4: 4: 4: 4: 4: 4: 4: 4	435 429, 480 435 435 435 435 437 447 486 80, 481 486 489 489 481 488 440 50, 452, 53, 467 82–183 437	MONEY ORDERS POPULATION	513 512 504 512 513 505 512 506-506 513 514 514 514 514 515 516 516 515 518, 52 518, 52 518, 52 518, 52 518, 52 518, 52 524 514 524 515 524 515 523
	POPULATION POST OFFICE PRIOES REVENUE SAVINGS BANK SHIPPING WAGES PIL AMERICA: MINION OF CAI AGRICULTURE AREA BREWEITES AN CONSUMPTIONO AND TOBACC CRIME CUSTOMS DUTI DEBT, PUBLIC EDUCATION EXPENDITURE EXPORTS FISHERIES IMMIGRATION IMPORTS	NADA:	:: :: :: :: :: :: :: :: :: :: :: :: ::	 	4: 4: 4: 4: 4: 4: 4: 4: 4: 4: 4: 4: 4: 4	485 429, 480 434 29, 480 485 487 477 477 486 80, 481 486 439 73-476 443 440 50, 452, 453 82-483 447 9, 452, 453	MONEY ORDERS POPULATION	513 512 504 512 513 505 512 506-506 513 514 514 525 518, 525 518, 516 514 515 516 514 516 514 516 514 516 514 516 517 518, 525 518, 525 518, 525 518, 525 519 521 521 521 521 521 522 523 524 524 524 525 525 526 527 527 528 529 529 529 520 520 520 520 520 520 520 520
	POPULATION POST OFFICE PRIOES REVENUE SAVINGS BANK SHIPPING WAGES PIL AMERICA: MINION OF CAI AGRICULTURE AREA BANKS CONSUMPTION O AND TOBACC CRIME CUSTOMS DUTI DEBT, PUBLIC EDUCATION EXPENDITURE EXPENDITURE EXPENDITURE EXPENDITURE IMMIGRATION IMPORTS INSURANCE (In	NADA:	:: :: :: :: :: :: :: :: :: :: :: :: ::	 	4: 4: 4: 4: 4: 4: 4: 4: 4: 4: 4: 4: 4: 4	485 429, 489 435 485 487 487 487 487 487 488 489 78-476 448 439 78-476 448 439 439 439 439 50, 452, 457 82-483 437 50, 452, 453 81, 482	MONEY ORDERS POPULATION	513 512 504 512 513 505 512 506-508 513 514 514 514 514 515 515 516 515 518, 522 518, 523 524 514 515 522 516 517 524 517 523
	POPULATION POST OFFICE PRIOES REVENUE SAVINGS BANK SHIPPING WAGES PIL AMERICA: MINION OF CAI AGRICULTURE AREA BANKS CONSUMPTION O AND TOBACC CRIME CUSTOMS DUTI DEBT, PUBLIC EDUCATION EXPENDITURE EXPENDITURE EXPENDITURE EXPENDITURE IMMIGRATION IMPORTS INSURANCE (In	NADA:	:: :: :: :: :: :: :: :: :: :: :: :: ::	ES EN WIN	4: 4: 4: 4: 4: 4: 4: 4: 4: 4: 4: 4: 4: 4	485 429, 480 434 29, 480 485 487 477 477 486 80, 481 486 439 73-476 443 440 50, 452, 453 82-483 447 9, 452, 453	MONEY ORDERS POPULATION	513 512 504 512 513 505 512 506-508 513 514 514 514 514 515 518, 515 518, 515 524 514 523 524 524 524 524 524 524 524 524

	Page.		Page.
WEST INDIES: BAHAMAS: ABEA	526 526 526 523 528 527 530, 532 535 534 526 534 534 534 534 537 534 535 535 536 537 537 538	WEST INDIES—continued. WINDWARD ISLANDS: ST. LUCIA: AREA	561 561 568 563 561 562 565, 568 565 570 569 561 569 569 569 569 569
WAGES	555	WAGES ST. VINCENT:	570
TURKS AND CAICOS ISLANDS: AREA	536 536 536 542 537 536 537 539, 542 530, 540 544 543 536 543 543 543 543 543 544	AREA BIRTHS, DEATHS, AND MARRIAGES CRIME CUSTOMS DUTIES DEBT, PUBLIO EDUCATION EXPENDITURE EXPORTS IMPORTS METEOROLOGY MONEY ORDERS POPULATION POST OFFICE REVENUE SAVINGS BANK SHIPPING. WAGES BARBADOS: AREA BIRTHS, BURIALS, AND MARRIAGES. CRIME CUSTOMS DUTIES	571 571 571 578 578 571 572 574, 575, 577 580 579 571 579 579 579 579 579 579 579 579
JAMAICA: AGRICULTURE AREA BIRT'HS, DEATHS, AND MARRIAGES CRIMB OUSTOMS DUTIES DEBT, PUBLIC	559 545 545 516 556 548 5415	OUSTOMS DUTIES DEBT, PUBLIO EDUCATION EXPENDITURE EXPORTS IMPORTS METEOROLOGY MONEY ORDERS POPULATION POST OFFICE PRICES RAILWAY (PRIVATE) REVENUE SAVINGS BANK SHIPPING WAGES	583 581 582 585, 589 586, 586 591 591 581 591 592 591 582 591 583, 584 592
EDUCATION EXPENDITURE EXPORTS IMMIGRATION REVENUE AND EXPENDITURE LAND GRANTED AND SOLD LIVE STOOK METEOROLOGY MONEY ORDERS POPULATION POST OFFICE PRICES, PRODUCE ATTICLES OF USE OR CONSUMPTION RAILWAY (GOVERNMENT) REVENUE SAVINGS BANK SHIPPING TELEGRAPHS AND TELEPHONES TRAMWAYS (ELECTRIO) WAGES	546 550, 555 545 547 550, 551 559 560 558 545 560 568 559 560 568 559 560 568 559 560 568 559 560 568 559 560 568 559 560 568 559 560 568 559 560 568 559 560 568 559 560 568 559 560 568 559 560 568 559 560 568 559 560 568 559 560 568 559 560 568 559 560 568 559 560 568 569 569 569 569 569 569 569 569	GRENADA: AREA BIRTHS, DEATHS, AND MARRIAGES CRIME CUSTOMS DUTIES DEBT, PUBLIC EDUCATION EXPENDITURE EXPORTS METEOROLOGY MOSTY ORDERS POPULATION POST OFFICE PRICES REVENUE SAVINGS BANK SHIPPING WAGES	593 593 600 595 593 594 597, 599 597 602 601 593 601 601 600 593, 596 602

		•	Page.	Page.
WEST INDIES—continued.			GIBRALTAR:	
LEEWARD ISLANDS:			A TATA	649
AREA			AREA BIRTHS, DEATHS, AND MARRIAGES .	
BIRTHS, DEATHS, AND	MARRIAG		604 CRIME	649
CRIME				654
CUSTOMS DUTIES			Dame' man	651 649
DEBT, PUBLIC: ANTIGUA			000 II D	650
ST. CHRISTOPHER-N			607 EXPORTS OF WINE, SPIRITS, AN	
DOMINICA			608 TOBACCO	654
Montserrat Vurgin Islands	•••	•••	608 IMPORTS OF WINE, SPIRITS, MAL 609 LIOUOR, AND TOBACCO	
Envior			CD1 Transparence	. 656
EXPENDITURE:	•••	•••	Money Orders	. 655
ANTIGUA			605 POPULATION	649
St. Christopher-N		•••	COE CO7 11 Descrip	655
Dominica Montserrat			cor coe II	650
VIRGIN ISLANDS			605, 609 SAVINGS BANK	654
EXPORTS			611, 614 Shipping	651-652
IMPORTS		•••		655
METEOROLOGY MONEY ORDERS	•••	•••	619 618	1
POPULATION		•••	603	i
Post Office			618	J
Prices		•••	618 MALTA (including Gozo and Comino):	1
REVENUE:			coz A anyone	eci
Antigua St. Christopher-N	EVIS	•••	co- coc 11	664 657
DOMINICA	EVIS	•••		657
MONTSERRAT			605, 608 CRIME	658
Virgin Islands		•••		663
SAVINGS BANKS	•••	•••	000 010 11 7	659 657
Shipping Wages		•••	C10 II	658
11 RO15		•••	The same of the sa	662
			11 T	662
TRINIDAD AND TOBAG	۸.			665
	٠.			666
AGRICULTURE		•••		657
Area Births, Deaths, and	MARRIAC	23£	620 Post Office Prices, Agricultural Produce	
CRIME	· · · · · · · · · · · · · · · · · · ·	*13.5	621 "ARTICLES OF USE OR CO.	
CUSTOMS DUTIES		•••	629 SUMPTION	665
Девт, Ривыс		•••		664
EDUCATION		•••		658
EXPENDITURE EXPORTS		•••	404 400	659-661
IMMIGRATION AND			' 11 11 11 11 11 11 11 11 11 11 11 11 11	666
(COOLIE)		•••	620	1 .
IMPORTS		•••	624, 625	
LAND GRANTED AND METEOROLOGY	daos	•••	633	
Money Orders	••• •••	•••	631 MALAY PROTECTED STATES:	1
POPULATION			620	1
Post Office		•••	G31 PERAK:	į.
PRICES		•••	632 631 Area	667
RAILWAY (GOVERNM REVENUE	ENT)	•••	201 Dayman Lan Dayman	667
Savings Bank			631 Customs Duties	670
Shipping		•••	622-624 Певт, Ривыс	668
WAGES	•••		1 7	667
			l II	668 668, 669
DDIMIAN ATTENT			1 11	667
BRITISH GUIANA:			IMPORTS	668, 669
AREA		•••	METEOROLOGY	671
BIRTHS AND DEATHS				671
CRIME CUSTOMS DUTIES			l 11	667
DEBT, PUBLIC				668
EDUCATION			634	1
Expenditurk			685	1
EXPORTS			638, 643 SPLANGOR .	- 1
Immigration and E Imports			634 SELANGOR:]
METEOROLOGY			648 AREA	672
MINERALS			647 BIRTHS AND DEATHS	672
MONEY ORDERS			646 CUSTOMS DUTIES	675
POPULATION			634 DEBT, PUBLIC	673
Post Office Prices, Produce			646 EDUCATION EXPENDITURE	673
, ARTICLES O			EXPENDITORS	673, 67
SUMPTION		-	648 IMMIGRATION AND EMIGRATION	672
RAILWAY (PRIVATE))		647 IMPORTS	673,67
REVENUE			METEOROLOGY	676
Savings Banks Shipping				050
	ELEPHON		1	200
WAGES			618 REVENUE	673
Telegraphs and T	ELEPHON!	æ	646 RAILWAY (GOVERNMENT)	

CONTENTS.

			Page.		Page.
MALAY PROTECTED STATES	-contin	ued.		BRITISH EAST AFRICA PROTECTORATE:	
NEGRI SEMBILAN:			! 1	Anna	696
			677	CUSTOMS DUTIES	699
BIRTHS AND DEATHS	•••	•••	677	EXPENDITURE	696
CUSTOMS DUTIES	•••	•••	679	EXPORTS	697-698
DEBT, PUBLIC	•••	•••	678	IMPORTS POPULATION	697, 698
EXPENDITURE	***	•••	677, 678	RAILWAY (UGANDA)	696 699
EXPORTS IMMIGRATION AND EMIG	 T) 4 MY () Y	•••	678, 679	REVENUE	696
IMPORTS		•••	677 678	Shipping	697
METEOROLOGY	•••		680		
MONEY ORDERS	•••	•••	680		
POPULATION	•••	•••	677	SOMALI COAST PROTECTORATE:	•
RAILWAY (PRIVATE) REVENUE		•••		A 1171	=40
ILEVENUE	•••	•••	677, 678	AREA	700 703
			· I	EXPENDITURE	700
PAĤANG :			· I	EXPORTS	702, 703
			: 40-	IMPORTS	702, 703
AREA	•••	• •••	681	POPULATION	700
Customs Duties Debt, Public		•••	683	REVENUE	700 700, 701
EXPENDITURE	• •••	•••	681	SHIPPING	100, 101
EXPORTS	•••	•••	682, 683		
IMPORTS	•••	•••	682	DDIMINITARY ANNUAL TO THE TOTAL THE TOTAL TO THE TOTAL TO THE TOTAL TO THE TOTAL TO THE TOTAL TO THE TOTAL TO THE TOTAL TO THE TOTAL TO THE TOTAL TO THE TOTAL TOTAL TO THE TOTAL TO THE TOTAL TO THE TOTAL TO THE TOTAL TO THE TO	
METEOROLOGY MONEY ORDERS	•••	•••	684 684	BRITISH CENTRAL AFRICA PROTECTORATE:	
POPULATION	•••	•••	681		
Post Office	•••	•••		Area	704
Revenue	•••	•••	681	CUSTOMS DUTIES	706 705
			į l	DEBT, PUBLIC EXPENDITURE	705 701, 705
				EXPORTS	705, 706
BRITISH NORTH BORNEO:				IMPORTS	705, 706
			ļ.	METEOROLOGICAL	707
AREA	•••	•••	ר' ו	POPULATION REVENUE	704
Customs Duties	•••	•••	1 1	REVENUE	701, 705
EXPENDITURE EXPORTS	•••	•••			
IMPORTS	•••	•••	685	BRITISH SOUTH AFRICA COMPANY'S	
REVENUE	•••	•••	i	TERRITORY (RHODESIA):	
Shipping	•••	•••	:] [1	2 40
			Ĭ .	AREA	708 708
			1	GOLD PRODUCED	710
TERRITORY OF SARAWAK:				' METEOROLOGY	711
TENNET OF BEIMENIET.				Money Orders	710
AREA	•••	•••	688	POPULATION POST OFFICE	708
CUSTOMS DUTIES	•••	•••	689	D	709 710
EXPENDITURE EXPORTS	•••	•••	688	TELEGRAPHS AND TELEPHONES	710 ;
IMPORTS	•••	•••	688, 689 688, 689		
POPULATION	•••	•••	688		
REVENUE	•••	•••	688	SOUTHERN NIGERIA PROTECTORATE:	
Shipping	•••	•••	688	SOUTHERN NIGERIA PROTECTORATE:	
WAGES	•••	···	690	AREA	712
				Customs Duties	718
			ĺ	EXPENDITURE	712
BRITISH SOLOMON ISLANDS	PROT	LEC-	: I	I Tunonmo	714, 715, 717 714, 715
TORATE:	•		l	METEOROLOGY	714,715
			η Ι	MONEY ORDERS	718
EXPENDITURE	•••		!	POPULATION (WHITE)	712
EXPORTS	•••	•••			
EXPORTS IMPORTS	•••	•••	691	POST OFFICE	718
EXPORTS IMPORTS	•••	•••		Post Office PRIOES	719
EXPORTS IMPORTS	•••	•••		POST OFFICE	719 712
EXPORTS IMPORTS METEOROLOGY POPULATION	 	•••		POST OFFICE	719
EXPORTS IMPORTS METEOROLOGY POPULATION	 	•••		Post Office	719 712 713, 714
EXPORTS IMPORTS METEOROLOGY POPULATION REVENUE		••• ••• •••		Post Office	719 712 713, 714
EXPORTS IMPORTS METEOROLOGY POPULATION REVENUE		••• ••• •••		Post Office	719 712 713, 714
EXPORTS IMPORTS		••• ••• •••		POST OFFICE	719 712 713, 714 719
EXPORTS IMPORTS METEOROLOGY POPULATION REVENUE GILBERT AND EULICE ISLA "ECTORATES: EXPENDITURE		••• ••• •••		POST OFFICE	719 712 713, 714 719 730 720
EXPORTS	 NDS P	 	691	POST OFFICE	719 712 713, 714 719 730 720 720
EXPORTS IMPORTS	 NDS P	 PRO-		POST OFFICE PRIOES PRIOES REVENUE SHIPPING WAGES OYPRUS: AGRIOULTURE AREA CRIME CUSTOMS DUTIES CUSTOMS DUTIES	719 712 713, 714 719 730 720 720 728, 729
EXPORTS	 NDS P	 	691	POST OFFICE PRIOES REVENUE SHIPPING WAGES CYPRUS: AGRIOULTURE AREA CRIME CUSTOMS DUTIES EDUCATION	719 712 713, 714 719 730 720 720 728, 729 720
EXPORTS	 NDS P	PRO-	691	POST OFFICE PRIOES REVENUE SHIPPING WAGES CYPRUS: AGRICULTURE AREA CRIME CUSTOMS DUTIES EDDUCATION EXPENDITURE EXPENDITURE EXPENDITURE EXPENDITURE EXPENDITURE EXPENDITURE EXPENDITURE	719 712 713, 714 719 730 720 720 720 720 727 720 729 720
EXPORTS	 NDS P	PRO-	691	POST OFFICE PRIOES REVENUE SHIPPING WAGES CYPRUS: AGRICULTURE AREA CRIME CUSTOMS DUTIES EDUCATION EXPENDITURE EXPORTS IMPORTS	719 712 713, 714 719 730 720 720 728, 729 720
EXPORTS	 NDS P	PRO-	691	POST OFFICE PRIOES PRIOES REVENUE SHIPPING WAGES OYPRUS: AGRIOULTURE AREA CRIME CUSTOMS DUTIES EDUCATION EXPENDITURE EXPORTS LIMPORTS LIVE STOOK	719 712 713, 714 719 730 720 720 720 720 721 723, 729 721 723, 724 730
EXPORTS	 NDS P	RO-	691	POST OFFICE PRIOES REVENUE SHIPPING WAGES CYPRUS: AGRICULTURE AREA CRIME CUSTOMS DUTIES EDUCATION EXPENDITURE EXPORTS LIVE STOCK METEOROLOGY	719 713, 714 719 730 720 720 720 721 721 723, 726 723, 724 730 731
EXPORTS	 NDS P	RO-	691	POST OFFICE PRIOES REVENUE SHIPPING WAGES OYPRUS: AGRICULTURE AREA CRIME CUSTOMS DUTIES EDUCATION EXPENDITURE EXPORTS LIVE STOCK MITTEOROLOGY MORHY-ORDERS	719 713, 714 719 730 720 720 720 728, 729 721 723, 726 723, 724 730 731 730
EXPORTS	 NDS P	RO-	691	POST OFFICE PRIOES PRIOES REVENUE SHIPPING WAGES OYPRUS: AGRICULTURE AREA CRIME CUSTOMS DUTIES EDUCATION EXPENDITURE EXPORTS LIVE STOCK METECIOLOGY MONEY-ORDERS POPULATION PAGE OF THE CONTYPE POPULATION POPULATION POPULATION PRIOE OF THE CONTYPE POPULATION POPULATION POPULATION POPULATION PRIOE OF THE CONTYPE POPULATION POPULA	719 712 713, 714 719 730 720 720 720 720 721 723, 729 721 723, 726 730 731 730 731 730 720
ENPORTS	 NDS P	 	691 692 693 695 693, 694	POST OFFICE PRIOES PRIOES REVENUE SHIPPING WAGES OYPRUS: AGRIOULTURE AREA CRIME CUSTOMS DUTIES EDUCATION EXPENDITURE EXPORTS LIVE STOOK METEOROLOGY MONEY-ORDERS POPULATION POST OFFICE PRIOES	719 719 713, 714 719 730 720 720 720 721 720 721 723, 726 730 731 730
ENFORTS	 	 	691 692 693 693 693, 694 693, 694	POST OFFICE PRIOES PRIOES REVENUE SHIPPING WAGES OYPRUS: AGRIOULTURE AREA CRIME CUSTOMS DUTIES EDUCATION EXPENDITURE EXPORTS LIVE STOCK MITTEOROLOGY MONHY-ORDERS POPULATION POST OFFICE PRICES REVENUE	719 712 713, 714 719 780 720 720 728, 729 720 721 723, 724 730 731 730 730 730 731 730 730 731 730 731 730
ENFORTS	 NDS P	 	691 692 693 695 693, 694	POST OFFICE PRIOES REVENUE SHIPPING WAGES CYPRUS: AGRICULTURE AREA CRIME CUSTOMS DUTIES EDUCATION EXPENDITURE EXPORTS IMPORTS LIVE STOCK METEOROLOGY MOSHY-ORDERS POPULATION POST OFFICE PRICES PRICES	719 719 713, 714 719 730 720 720 720 720 721 720 721 730 723, 724 730 731 730 730 731

xii CONTENTS.

Of the above statements, the following have been inserted for the first time in the present Publication.

Colony, &c.	No. of New Table.	SUBJECT MATTER.	Page of Volume.
DEYLON	19, 20, 21	Post Office, Money Order, and Telegraph Statistics.	65, 66
MAURITIUS	23, 24	AGRICULTURE AND LIVE STOOK STATISTICS	81
SEYCHELLES	10	Shipping, from and to various Countries	86
WESTERN AUSTRALIA	26	TELEPHONES	233
Tasmania	46	SILVER AND COPPER MINING	258
YAMAT (2]	TELEPHONES	355
NATAL	26	COAL MINING	357
SIERRA LEONE	4	EDUCATION	416
ſ	2	Immigrants (declared settlers)	437
	34	ELECTRIC RAILWAYS (SEPARATELY SHOWN)	479
DOMINION OF CANADA	49	RETAIL PRICES OF ARTICLES OF USE OR CONSUMPTION AT MONTREAL.	487
Į	51	RATES OF WAGES PAID AT MONTREAL	487
AMAICA	21	Telegraphs and Telephones	558
(21	Telegraphs and Telephones	646
BRITISH GUIANA {	23	Mineral Statistics	647
MALAY PROTECTED STATES:	•		
Регак	3	Immigration and Emigration	667
NEGRI SEMBILAN	2, 3	BIRTHS AND DEATHS, AND IMMIGRATION AND EMIGRATION.	677
()	3	SRIPPING, ENTERED AND OLEARED	688
ARAWAK {	7	RATES OF WAGES	690
BRITISH EAST AFRICA PRO-	8	REVENUE AND EXPENDITURE (IN DETAIL)	696
TECTORATE {	4, 5	Shipping	697
1016144 GO 10m Dromannon 1 mm	1	AREA AND POPULATION	700
OMALI COAST PROTECTORATE	2	REVENUE AND EXPENDITURE	700
BRITISH CENTRAL AFRICA PRO-	7	Meteorological Statistics	707
TECTORATE.	1	AREA AND POPULATION (WHITE)	712
SOUTHERN NIGERIA PROTEC-	6	SHIPPING, FROM AND TO VARIOUS COUNTRIES	713
LUIVALES	16	RATES OF WAGES	719

COMMERCIAL, LABOUR, AND STATISTICAL DEPARTMENT,
BOARD OF TRADE,
October, 1902.

A. E. BATEMAN.

1

STRAITS SETTLEMENTS.

No. 1.—ESTIMATED AREA and POPULATION of EACH SETTLEMENT according to the CENSUS taken in each of the Years 1881 and 1891.

				POPULATION. (a)								
SETTLEMENTS.	Estimated	***					Total.					
GETTLEMENTS.	Area.	WE	ITE.	Chinese.		Malays.				Other.		
		Males.	Females.	Maies.	Females.	Males.	Females.	Males.	Females.	Males.	Females.	Males and Females.
						1881.	·					-
Singapore	Sq. Miles. 247	3,877	2,238	72,571	14,195	18,627	14,475	10,348	2,877	105,423	33,785	139,208
Penang, Province Wellesley, and Dindings (b).	(c) 600	1,852	983	55,313	12,507	46,421	45,556	21,119	7,346	124,205	66,392	190,597
Malacca	625	1,106	1,14,7	15,721	4,020	33,916	35,474	1,316	879	52,059	41,520	93 ,579
Total	(o) 1,472	6.335	4,368	143,605	30,722	98,964	95,505	32,783	11,102	281,687	141,697	423,384
						1891.					· · · · · · · · · · · · · · · · · · ·	
Singapore	247	6,218	2,883	100,446	21,462	20,899	15,093	13,767	3,786	141,330	43,224	184,554
Yenang, Province Wellesley, and Dindings (b).	(v) 600	1,784	1,293	69,569	18,851	54,049	52,707	27,482	10,383	152,884	82,734	235,618
Malacca	625	909	985	14.226	3,935	33,925	36,400	1,277	513	50,337	41,833	92,170
Тотаь	(0) 1,472	8,911	5,161	184,241	43,748	108,873	104,200	42,526	14,682	344,551	167,791	512,342

Note.—The total population at the Census of 1901, was 572,249 (379,151 males and 193,098 fomales).

(a) Inclusive of the Military population, 906 males and 71 females in 1881, and 1,322 males and 31 females in 1891.

(b) In 1881 the total population of Province Wellesley numbered 97,294, and of Dindings 2,352; in 1891 the figures were—for Province Wellesley 108,117, and for Dindings 3,615.

(c) Including Trans-Krean territory, 17 square miles.

No. 2.—NUMBER of BIRTHS and DEATHS which were registered during the Year 1900.

SETTLEMENTS.	BIRTHS.	DEATHS.	
Singapore	Males 7,700 Fomales 7,114 Total 14,814	23,385	

Note.—There was an outbreak of cholera in Singapore during the last two months of the year 1900.

11541-1

No. 3.—Number of Schools and Average Enrolment of Scholars in each Settlement during the Year 1900.

Span	LEMEN	ma	Number of	AVERAGE ENROLMENT OF SCHOLARS.				
SEII	Sohools. Males.		Males.	Females.	Total.			
Singapore			 42	4,328	916	5,244		
Penang (a)		•••	 92	5,255	898	6,153		
Malacca	•••		 79	3,354	399	3,753		
	Тота	ľĽ	 213	12,937	2,213	15,150		

⁽a) Including Province Wellesley.

No. 4.—Number of Persons Apprehended, Convicted, and Acquitted during the Year 1900.

Number of Persons Apprehended or Summoned Singapore Penang Malacca											
			NUMBER OF PERSONS CONVICTED (a).								
		For Offences against Property.	For Offences against the Person.	For Gambling.	For other Offences.	Total.	PERSONS ACQUITTED OR DISOHARGED.				
In Police Magistrates' Courts	:										
Singapore		1,858	1,113	4,819	19,055	26,845	5,400				
Penang		1,387	1,186	3,177	12,374	18,124	6,395				
Malacca		168	167	181	979	1,495	684				
In Superior Courts (b):							•				
Singapore		262	63	7	7	402	(o) 389				
Penang		169	45	5	1	265	(o) 398				
Malacca		24	8		3	35	32				

 ⁽a) Including persons "cautioned and discharged" by Magistrates in Police Magistrates' Courts.
 (b) Including persons tried in Courts of two Magistrates.
 (c) Including 1 person found to be insane.

No. 5.—Total Gross Amount of the Public Revenue and Expenditure in each of the Years 1898, 1899, and 1900.

				1898.	1899.	1900.
Revenue	•••) \$	5,071,281 485,998	5,200,026 505,558	5,386,557 538,656
Expenditure	•••	 	{ \$ £	4,587,367 439,628	5,060,528 491,995	6,030,740 603,074

Note.—Conversions into £ Sterling have been made at the rate of 1s. 11d. per dollar for 1898, 1s. 11⅓d. for 1899, and 2s. for 1900.

No. 6.—Gross Amount of the various Branches of the Public Revenue and Expenditure during the Year 1900.

Branches of Revenue.	GROSS AMOUNT.	BRANCHES OF EXPENDITURE.	GROSS AMOUNT.
Light Dues	\$ 158,536	Governor	\$ 64,433
Shipping Fees (Survey, Registration,	41,016	Colonial Secretary and Resident Coun-	89,493
&c.).		cillors. Cadets	39,095
Land Revenue:		Land Office	49,780
Premiums on Grants	30,546	District Offices	112,480
,, " Special Sales of Town Lands.	• 64,292	Government Printing Office	33,701
Rents	248,641	Treasury	91,481
Timber Royalty, Registration Fees, &c.	39,899	Audit Office	27,447
Licences :		Supreme Courts	108,135
Opium	2,318,400	Attorney General, Sheriffs, &c	65,722
Spirits	757,200	Registry of Deeds	12,185
Pawnbrokers'	186,852	Police Courts	72,906
Other	55,246	Police and Gaols	668,006
	,	Education	194,575
Stamps:	901.000	Post Office	214,271
Revenue	391,206	Harbours, Lighthouses, &c	217,059
Judicial	58,692	Public Works and Survey Department	180,065
Fines, Forfeitures, and Fees of Court	115,095	Works and Buildings	(a) 1,443,733
Fees of Office	135,412	Roads, Streets, Bridges, and Canals	370,888
Postal Receipts	235,405	3	1,000,848
		7	19,479
Reimbursements: From Municipalities	79,241		376,640
Tamital Charges	, 1	Hospitals and Public Health	257,867
	45,613	Pensions and Superannuations	
Telegraphs	10,220	Charitable Allowances	15,340
Survey Fees	14,722	Interest on Deposits and Exchange Allowances on Salaries.	92,788
Government School Fees	9,474	Transport	10,383
Sale of Prison-made Goods, &c	14,103	Stationery for all Departments	13,160
Other	54,197	Library, Museum, and Botanic Gardens	50,683
Interest on Investments, Profit on Exchange, &c.	120,017	Chineso Protectorate and Indian Immigration Department.	54,916
Rates and Taxes collected in Country Districts.	121,762	Land and Houses Purchased	18,194
Special Receipts	(b) 59,670	Contribution towards the Indian Famine Fund.	20,000
Miscellaneous	21,100	Miscellaneous	45,042
(\$	5,386,557	(\$	6,030,740
TOTAL		TOTAL	603,074

 $\it Note.$ —Conversions into £ Sterling have been made at the rate of $\it 2s.$ per dollar.

PUBLIC DEBT, 1900 .- Nil.

⁽a) The increase over the expenditure for the previous year, which amounted to \$508,652, was chiefly due to the payments on account of the construction of the Singapore-Johor Railway and of a pier at Penang.

(b) An Ordinance was passed on 9th January, 1900, to provide for returning to the subscribers their subscriptions for the Singapore Permanent Memorial of the Diamond Jubilee of Her Inte Majesty, and the amount of \$58,589, which was the Government subscription, was returned and is included with "Special Receipts."

No. 7.—Receipts and Payments of the Municipalities of Singapore, Penang, and Malacoa, during the Year 1900.

Receipts.	GROSS AMOUNT.	Payments.	Gross Amount.
Rates on Houses, Buildings, and Land	\$ 464,300 125,824 90,007 29,163 136,150 3,852 225,705 24,173 1,501 76,830 9,892 19,154 (a) 1,196,551 119,655	SINGAPORE: Salaries and Office Contingencies Roads and Bridges Sanitary and Scavenging Markets Lighting Waterworks Slaughter Houses Fire Brigade Contribution to Government for Police Donation to Provident Fund Purchase of Land Interest and Sinking Fund Exchange Allowances Miscellaneous TOTAL \$ £	\$ 185,748 182,915 186,428 12,393 77,944 123,181 228,408 16,332 48,000 10,616 319,794 120,644 10,486 68,764
PENANG: Rates (exclusive of Water Rates) Taxes Rents—Market Other Water Rates Fees of Office Reimbursements Interest Advances refunded Miscollaneous	144,841 52,062 41,748 11,843 96,219 8,931 38,861 9,288 13,140 13,874	PENANG: Establishments and Contingencies Roads and Bridges Sanitary and Scavenging Lighting Waterworks Vorks and Buildings Contribution to Government for Police Sinking Fund Sinking Fund Advances made Miscellaneous TOTAL Government Loans Repaid \$ Expenditure from Loans \$	82,122 78,028 62,725 19,179 18,516 16,888 26,124 28,667 7,000 22,101 33,861 395,211 39,521
TOTAL { £	430,807 43,081	TOTAL { \$	499,891 49,989
MALAUGA: Rates (Houses and Lands) Taxes Licences Miscellaneous	19,174 7,301 1,405 1,681	MALACOA: Salaries and Office Contingencies Roads and Bridges Sanitary and Scavenging Lighting Contribution to Government for Water Supply Interest Miscellaneous TOTAL \$ £ Loan Repaid \$	3,790 3,298 2,408 4 210
TOTAL { \$	29,561 2,956	TOTAL { \$	28,008 2,800

Note.—Conversions into £ sterling have been made at the rate of 2s. per dollar.

(a) Sio in original.

No. 8.—NUMBER and TONNAGE of VESSELS (exclusive of NATIVE CRAFT and VESSELS under 50 Tons) Entered and Cleared in Foreign Trade and in Trade between the Settlements during the Year 1900.

			ENT	ERED.	OLE	ARED.	
Settlemen	TS.		Number.	Tons.	Number.	Tons.	
				IN FOREIG	N TRADE.		
Singapore Penang Malacca	•••		4,188 2,145 865	4,652,888 1,770,016 172,610	4,206 2,262 864	4,701,043 1,884,556 172,787	
Тота	L		7,198	6,595,539	7,332	6,758,386	
			IN TR	ADE BETWEEN	THE SETTLE	MEN'TS.	
Singapore Penang Malacca	•••		464 422 636	183,165 330,686 128,795	443 310 637	132,946 211,240 128,648	
Тота	L		1,522	642,646	1,390	472,831	
Singapore: Sailing Steam	 		78 4,579	26,053 4,809,995	*LEMENTS. 87 4,562	31,056 4,802,933	
Тота	ъ		4,652	4,836,048	4,649		
Penang: Sailing						4,833.989	
Steam	•••		$\substack{3 \\ 2,564}$	3,416 2,097,256	4 2,568	4,833.989 3,740 2,092,056	
Steam				3,416 2,097,256 2,100,702		3,740	
Steam TOTA Malacca: Sailing Steam	 		2,564 2,567 1,501	2,097,256 2,100,702 301,435	2,568 2,572	3,740 2,092,056 2,095,796 301,435	
Steam TOTA Malacca: Sailing Steam	 VP		2,564 2,567	2,097,256	2,568	3,710 2,092,056 2,095,796	
Steam TOTA Malacca: Sailing Steam	 	::	2,564 2,567 1,501	2,097,256 2,100,702 301,435	2,568 2,572	3,740 2,092,056 2,095,796 301,435	

Note.—Exclusive of the number and tonnage of Warships, Transports, and Yachts.

No. 9.—NUMBER and TONNAGE of NATIVE CRAFT and VESSELS under 50 Tons, ENTERED and CLEARED, inclusive of TRADE between the SETTLEMENTS, during the Year 1900.

	I rommr w	MENTS.			ENTE	ered.	CLEA	RED.
)EITHE	MENTS.			Number.	Tonnage.	Number.	Tonuage,
Singapore			•••	•••	10,728	559,780	10,628	557,743
Penang	•••	•••			4,523	134,095	4,927	142,791
Malacca	•••			•••	1,604	27,481	1,531	23,655
		Тота	L		16,855	721,359	17,086	724.189

Note.—For Singapore, the particulars are for "Native Craft and steam vessels under 50 tons," and for Malacca for "Native Craft" only.

11541-1

No. 10.—Total Value of Imports and Exports of Merchandise and of Bullion and Specie into and from each of the Straits Settlements during the Year 1900.

					Imports.	Exports.
In Forei	GN TRAD	E			SINGA	PORE.
Merchandise		 	•••	•••	\$ 220,014,027 25,485,764	\$ 179,920,846 19,234,526
TOTAL.		•••	•••	•••	245,499,791	199,155,372
					DEN	ANG.
ne 1 11						ı
Merchandise Bullion and Specie .		•••	•••	•••	59,672,525 8,653,080	59,159,793 3,639,064
TOTAL .		•••	•••	•••	68,325,605	62,798,857
					MALA	700V
Merchandise Bullion and Specie			•••		246,644 17,820	639,580 23,536
TOTAL.		•••	•••	•••	261,464	663,116
					TOTAL FOR ST MEN	RAITS SETTLE- TS.
Merchandise Bullion and Specie		•••	•••		279,933,196 34,156,664	239,720,219 22,897,126
TOTAL			•••	{ \$	314,089,860 31,408,986	262,617,345 26,261,784
					SINGA	PORE,
IN TRADE BETWEEN	THE SE	TTLEM	ents.		\$	\$
Merchandise Bullion and Specie		•••	•••	•••	5,793,922 415,287	5,953,628 425,527
TOTAL .		•••	•••	•••	6,209,209	6,879,155
					PEN.	ANG.
Merchandise Bullion and Specie			•••	•••	2,685.557 209,250	3,318,128 16,180
LOTAL	•••	•••	•••		2,894,807	3,334,308
					MALA	VCOV.
Merchandise Bullion and Specie		•••	···		2,053,602 3,970	2,027,451 96,561
TOTAL		•••	•••		2,057,572	2,124,012
					TOTAL FOR ST	
Merchandise Bullion and Specie					10,588,081 628,507	11,299,207 538,268
TOTAL	• •••		•••	{ \$ £	11,161,588 1,116,159	11,837,475 1,183,748
OTAL IN FOREIGN TRADE THE SETT			BETW	veen		
Merchandise		•••	•••	{ \$ } £ } \$	290,466,277 29,046,628 34,785,171	251,019,426 25,101,943 28,485,894
Bullion and Specie		•••	•••	{ £ } \$	3,478,517 325,251,448	2,343,539 274,454,820
TOTAL .		•••	•••	} £	32,525,145	27,445,482

Note.—Conversions into £ sterling have been made at the rate of 2s. per dollar,

1:

No. 11.—TOTAL VALUE of IMPORTS and EXPORTS in FOREIGN TRADE (including BULLION and Specie) from and to each Country during the Year 1900.

		Cov	NTRII	es.				Imports.	Exports.
United Kin	gdom							\$ 32,890,847	\$ 60,402,056
British Pos	anaciona								
Maurit India :		•••		•••	•••	•••		21,205	106,714
	lcutta	•••	•••			•••	[22,807,462	4,509,554
Bo	mbay ai	nd Mal	labar	Coast	•••	•••		16,918,752	1,705,703
M	idras an	d Coro	mand	lel Coas	t	•••		5,135,398	1,269,017
	rma	•••	•••	•••	•••	• • •		13,458,937	5,690,121
Ceylon		•••	•••	•••	•••	•••	•••	407,895	618,841.
Hong I			***	•••	•••	•••	••• [37,324,505	15,857,549
	North		,	•••	•••	•••		752,579	1,292,858
Labuar		•••	•••	•••	•••	•••		750,634	973,294
Austra		'onndo	•••	•••	•••	•••		1,477,728	1,648,085
Other	ion of C		•••	•••	•••	•••		280	106,918
Other	•••	•••	•••	•••	•••	•••	•••	8,285	200
To	TAL BI	RITISH	Poss	ESSION	s (E	ZOLUD	ING)		20 220 214
	PROTEC					•••	}	99,063,660	33,778,914
Lussia								684,268	2,684,276
weden	•••	•••	•••	•••	•••	•••		195,750	3,27
	•••			•••		•••			
enmark.	***								
	•••	•••	•••		•••	•••	•••	145,111	330,398
ermany		•••	•••	•••			:::	145,111 7,329,391	
lermany Jerman Ne		•••	•••		•••		•••	145,111	330,398 5,535,721
lermany Jerman Ne Iolland Jutch Poss	w Guin	ea.	•••	•••	•••			145,111 7,329,391 209,567 1,801,583 52,170,839	330,398 5,535,721 106,746 712,471 49,574,020
lermany Jerman Ne Iolland Jutch Poss Belgium	w Guin	ea.		•••		•••		145,111 7,929,391 209,567 1,801,588 52,170,839 2,068,832	330,398 5,535,721 106,746 712,471 49,574,020 1,082,221
ermany Jerman Ne Jolland Jutch Poss Jelgium France	w Guin	ea. 		•••	•••			145,111 7,329,391 209,567 1,801,583 52,170,839 2,068,832 1,546,412	330,398 5,535,721 106,746 712,471 49,574,020 1,082,221 10,118,073
lermany Jerman Ne Jolland Jutch Poss Jelgium France Trench Pos	w Guin	ea. 		•••				145,111 7,329,391 209,567 1,801,583 52,170,839 2,068,832 1,646,412 8,385,901	380,398 5,835,721 106,746 712,471 49,574,020 1,082,221 10,118,073 3,530,582
lermany Jerman Ne Jolland Jutch Poss Selgium France French Pos Jpain	w Guin	ea. 		•••				145,111 7,329,391 209,567 1,801,583 52,170,839 2,068,832 1,546,412 8,385,901 133,083	390,398 5,535,721 106,746 712,471 49,574,020 1,082,221 10,118,073 3,530,582 431,245
termany terman Ne folland Outch Poss felgium Trance Trench Pos pain taly	essions sessions	ea (a)						145,111 7,329,391 209,567 1,801,588 52,170,839 2,068,832 1,546,412 8,385,901 133,083 2,071,029	390,398 5,535,721 106,746 712,471 49,574,020 1,082,221 10,118,073 3,530,582 431,245 2,784,034
termany terman Ne folland Outch Poss Selgium Trance Trench Pos pain taly Lustrin-Hu	essions essions sessions mgary	 ea. (a) 						145,111 7,329,391 209,567 1,801,588 52,170,839 2,068,832 1,646,412 8,385,901 133,083 2,071,029 1,111,842	390,398 5,535,721 106,746 712,471 49,574,020 1,082,221 10,118,073 3,530,582 431,245 2,784,034 1,701,897
termany terman Ne terman Ne terman Ne telland butch Poss selgium France French Pos pain taly tustria-Hu 'urkoy (in	essions sessions sessions tngary Europe	 ea (a) and A	 					145,111 7,329,391 209,567 1,801,588 52,170,839 2,068,832 1,646,412 8,385,901 133,083 2,071,029 1,111,842 9,250	390,398 5,535,721 106,746 712,471 49,574,020 1,082,221 10,118,073 3,539,582 431,245 2,784,034 1,701,897 144,821
lermany lerman Ne lerman Ne lerman Ne lerman Poss lelgium rance French Pos pain taly Lustria-Hu Lurkoy (in Egypt	essions essions sessions mgary	 ea (a) and A	 sin)					145,111 7,329,391 209,567 1,801,588 52,170,839 2,068,332 1,546,412 8,385,901 133,083 2,071,029 1,111,842 9,250 42,104	390,398 5,535,721 106,746 712,471 49,574,020 1,082,221 10,118,073 3,530,582 431,245 2,784,034 1,701,897 144,821 246,667
dermany derman Ne folland Outch Poss delgium France French Pos upain taly uvstria-Hu Curkoy (in Egypt krabia	essions sessions sessions Lungary Europe	 ea (a) and A	 sin)					145,111 7,329,391 209,567 1,801,588 52,170,839 2,068,832 1,646,412 8,385,901 133,083 2,071,029 1,111,842 9,250 42,104 172,914	390,398 5,535,721 106,746 712,471 49,574,020 1,082,221 10,118,073 3,530,582 431,245 2,784,034 1,701,897 144,821 246,667 223,757
ermany erman Ne erman Ne lolland outch Poss delgium rance rench Pos pain taly ustria-Hu urkoy (in Egypt trania tatunas Is	essions sessions sessions Lungary Europe	 ea (a) and A	 sin)					145,111 7,329,391 209,567 1,801,588 52,170,839 2,068,832 1,646,412 8,385,901 133,083 2,071,029 1,111,842 9,250 42,104 172,914 724,307	390,398 5,535,721 106,746 712,471 49,574,020 1,082,221 10,118,073 3,539,582 431,245 2,784,034 1,701,897 144,821 246,667 223,757 603,133
ermany erman Ne Iolland Outoh Poss Selgium France French Pos spain Lustria-Hu Lurkoy (in Egypt Lrabia Katunas Is. Siam	essions sessions sessions ungary Europe lands	ea (a) (a)	 sin)					145,111 7,329,391 209,567 1,801,588 52,170,839 2,068,332 1,546,412 8,385,901 133,083 2,071,029 1,111,842 9,250 42,104 172,914 724,307 19,738,684	390,398 5,535,721 106,746 712,471 49,574,020 1,082,221 10,118,073 3,530,582 431,245 2,784,034 1,701,897 144,821 246,667 223,757 603,133 13,000,031
ermany erman Ne erman Ne Iolland utch Poss Gelgium rance French Pos pain taly Ustria-Hu Uurkoy (in Ugypt Arabia Katunas Is iiam Ialay Poni	essions sessions sessions three sessions angary Europe dands ansula, 1	ea (a) (a) and A	 sin) 					145,111 7,329,391 209,567 1,801,588 52,170,839 2,068,332 1,646,412 8,385,901 133,083 2,071,029 1,111,842 9,250 42,104 172,914 724,307 19,738,684 65,001,142	390,398 5,535,721 106,746 712,471 49,674,020 1,082,221 10,118,073 3,630,582 431,245 2,784,034 1,701,897 144,821 246,667 223,757 603,133 13,000,031 34,189,569
ermany erman Ne Iolland lolland essions sessions sessions ungary Europe lands	ea (a) (a)	 sin)					145,111 7,329,391 209,567 1,801,588 52,170,839 2,068,832 1,646,412 8,385,901 133,083 2,071,029 1,111,842 9,250 42,104 172,914 724,307 19,738,684 65,001,142 8,303,018	390,398 5,535,721 106,746 712,471 49,574,020 1,082,221 10,118,073 3,539,582 431,245 2,784,034 1,701,897 144,821 246,667 223,757 603,133 18,000,031 34,189,569 1,767,101	
ermany erman Ne lolland lutch Poss elgium rench Pos pain taly tuskrin-Hu urkoy (in Egypt trabia fatunas Is jianu Ialay Pen jarawak Ehina	essions sessions sessions sessions langary Europe lands insula, I	 ea (a) and A	 sin) 					145,111 7,329,391 209,567 1,801,588 52,170,839 2,068,832 1,546,412 8,385,901 133,083 2,071,029 1,111,842 9,250 42,104 172,914 724,307 19,738,684 65,001,142 3,368,918 8,988,537	390,398 5,535,721 106,746 712,471 49,674,020 1,082,221 10,118,073 3,630,582 431,245 2,784,034 1,701,897 144,821 246,667 223,757 603,133 13,000,031 34,189,569
ermany erman Ne folland butch Poss legium rance rench Pos pain taly ustria-Hu urkcy (in Egypb trabia fatunas Is isiam islalay Poni arawak Phina japan	essions sessions sessions angary Fairope ansula, 1	ea (a) and A	 sin) (b)					145,111 7,329,391 209,567 1,801,588 52,170,839 2,068,832 1,646,412 8,385,901 133,083 2,071,029 1,111,842 9,250 42,104 172,914 724,307 19,738,684 65,001,142 8,303,018	390,398 5,535,721 106,746 712,471 49,574,020 1,082,221 10,118,073 3,530,582 431,245 2,784,034 1,701,897 114,821 246,667 223,757 603,133 13,000,031 34,189,569 1,767,101 6,208,692
ermany erman Ne folland outoh Poss elgium France French Pos pain tustria-th turkey (in gypb trabia Tatunas Is ian Ialay Pen ianay Ren iana	essions ession	ea (a) and A	 sin) (b)					145,111 7,329,391 209,567 1,801,588 52,170,839 2,068,332 1,546,412 8,385,901 133,083 2,071,029 1,111,842 9,250 42,104 172,914 724,307 19,738,684 65,001,142 8,363,918 3,988,537 7,496,577	390,398 5,535,721 106,746 712,471 49,674,020 1,082,221 10,118,073 3,630,582 431,245 2,784,034 1,701,897 144,821 246,667 223,757 603,133 18,000,031 34,189,569 1,767,101 6,208,692 1,975,190
ermany erman Ne folland butch Poss legium rance rench Pos pain tatly tustria-Hu urkcy (in Egypb trabia fatunas Is isiam Islany Poni sarawak thina apan thilippine Jnited Sta sulu Archi sulu Archi sulu Archi sulu Archi sulu Archi	essions ession	(a) (a)						145,111 7,329,391 209,567 1,801,588 52,170,839 2,068,332 1,546,412 8,385,901 133,083 2,071,029 1,111,842 9,250 42,104 724,307 19,738,684 65,001,142 8,368,318 8,988,537 7,496,577 1,521,696 1,875,195 337,016	330,398 5,535,721 106,746 712,471 49,674,020 1,082,221 10,118,073 3,630,582 431,245 2,784,034 1,701,897 144,821 246,667 223,757 603,133 13,000,031 34,189,569 1,767,101 6,208,692 1,975,190 3,912,524 27,088,976 480,609
Jenmark Jerman Ne Jerman Ne Jelman Ne Jelman Ne Jelman Jene Jene Jene Jene Jene Jene Jene Je	essions ession	(a) (a)						145,111 7,329,391 209,567 1,801,588 52,170,839 2,068,832 1,546,412 8,365,901 133,083 2,071,029 1,111,842 9,250 42,104 172,914 724,307 19,738,684 65,001,142 8,368,918 8,988,537 7,496,577 1,521,696 1,875,195	390,398 5,535,721 106,746 712,471 49,574,020 1,082,221 10,118,073 3,530,582 431,245 2,784,034 1,701,897 114,821 246,667 223,757 603,133 13,000,031 34,189,569 1,767,101 6,208,692 1,975,190 3,912,524 27,088,976
lermany erman Ne folland Outoh Poss selgium 'rance French Pos pain taly 'urkoy (in Egypt krabia 'atunas Is siam Ifalay Peni sarawak Philippine Japian Japian Japian Jalited Sta Sull Archi Sull Archi Sull Archi	essions ession	(a) (a)						145,111 7,329,391 209,567 1,801,588 52,170,839 2,068,332 1,546,412 8,385,901 133,083 2,071,029 1,111,842 9,250 42,104 724,307 19,738,684 65,001,142 8,368,918 8,988,537 7,496,577 1,521,696 1,875,195 337,016 7,405	390,398 5,535,721 106,746 712,471 49,574,020 1,082,221 10,118,073 3,539,582 431,245 2,784,034 1,701,897 144,821 246,667 223,757 603,133 13,000,031 34,189,569 1,767,101 6,208,692 1,975,190 3,912,524 27,088,976 480,609 50,351
ermany erman Ne folland ontoh Poss elegium rance rench Pos toth Po	essions ession	ca ca (a) and A Yative (145,111 7,329,391 209,567 1,801,588 52,170,839 2,068,332 1,546,412 8,385,901 133,083 2,071,029 1,111,842 9,250 42,104 724,307 19,738,684 65,001,142 8,368,318 8,988,537 7,496,577 1,521,696 1,875,195 337,016	330,398 5,535,721 106,746 712,471 49,674,020 1,082,221 10,118,073 3,630,582 431,245 2,784,034 1,701,897 144,821 246,667 223,757 603,133 13,000,031 34,189,569 1,767,101 6,208,692 1,975,190 3,912,524 27,088,976 480,609

Note.—Conversions into £ sterling have been made at the rate of 2s. per dollar.

(a) Inclusive of the French Indo-China Protectorate.

(b) Inclusive of the British Protected State of Perak, Scianger, Sungei Ujong, and Pahang.

No. 12.—RATES of CUSTOMS DUTY levied upon DUTIABLE ARTICLES IMPORTED into each of the STRAITS SETTLEMENTS during the Year 1900.

DUTIABLE ARTIOLES,	RATES OF DUTY LEVIED DURING THE YEAR 1930.
IMPORT DUTIES.	\$ conts, 1 50
Spirits (a) and Liqueurs Por Gall.	
Malt Liquors, Cider, and Perry "	0 18
Wines: Sparkling ,,	1 · 00
Still ,,	0 50

Notes.—The right of levying the above duties on spirituous and formented liquors in any of the Settlements of the Colony was farmed.

The Importation of Japanese Dollars, or Yeu, was prohibited.

(a) Not including methylated spirits.

11541-1

A 4

No. 13.—AMOUNT DEPOSITED in and WITHDRAWN from the GOVERNMENT SAVINGS BANKS of SINGAPORE, PENANC, and MALACCA during the Year 1900, and NUMBER of DEPOSITORS and AMOUNTS standing to their CREDIT at the end of the Year.

Number of		AMOUNT.						
Settlements.	NUMBER OF DEPOSITORS AT END OF YEAR.	Deposited.	Deposited. Withdrawn. Stand of Deposited I					
Singapore Penang Malacca	1,919 494 91	\$ 241,538 58,658 11,902	\$ 253,350 55,349 12,251	\$ 330,671 87,957 13,962				
•••		,002		==,002				

No. 14.—ESTIMATED NUMBER of LETTERS, NEWSPAPERS, &c., received at and despatched from the Post Offices of the Straits Settlements during the Year 1999.

			R	ECEIVED.			Despatched.				
SETTLEM	ents.	Letters.	Post Cards.	Printed Papers.	Pat- terns.	Parcels.	Letters.	Post Cards.	2rinted Papers.	Pat- terns.	Parcels.
Singapore	•••	 1,765,000	51,000	720,000	14,800	18,158	2,110,000	156,600	740,000	22,200	19,430
Penang		 877,500	22,500	220,800	4,600	9,006	860,000	25,200	191,200	1,550	11,385
Malacca	•••	 104,400	2,300	34,600	120	1,004	73,400	2,700	8,700	70	565

Note.—Similar particulars for the year 1900 cannot be given.

No. 15.—REVENUE and EXPENDITURE of the POST OFFICES of the STRAITS SETTLEMENTS (distinguishing the Amounts paid for Salaries) during the Year 1900.

	_							Expenditure.				
	S	ETTLE	MENTS.				REVENUE.	Salaries.	Other.	Total.		
Singapore			•••	•••			\$ 167,873	\$ 52,804	\$ 106,538	\$ 159,342		
Penang	•••	•••	•••	•••	•••		61,175	23,283	23,577	46,860		
Malacca	•••	•••	•••	•••	•••	•••	4,430	2,304	1,189	3,493		

No. 16.—Total Number and Amount of Money and Postal Orders issued and paid at the Post Offices of each Settlement during the Year 1900.

Sing	APORE.	Pen	ANG.	Маі	ACOA.	Turougi	orders.	То	TAL.
Number.	Amount.	Number.	Amount.	Number.	Amount.	Number.	Amount.	Number.	Amount.
84,999	\$ 685,112	19,974	\$ 381,374	3,470	\$ 59,965	17,917	\$ 603,340	76,360	\$ 1,729,791

RAILWAYS.—Singapore-Johor Railway, under construction.
Perak-Province Wellesley Railway. See Appendix, Malay Protected States (Perak).

No. 17.—EXTENT of LAND under VARIOUS CROPS during the Year 1900.

		N	ATURE OF O	ROP.	
Settlements.	Paddy.	Cocoa-nut trees, Fruit-trees, and Gardens.	Tapioca.	Spices, Essence Grasses, Gambier, and Pepper.	Sugar-cane.
Singapore Penang, Dindings, and Province Wellesley Malacca	Acres. 15 56.578 34,826	Acres. 14,314 91,528 32,605	Acres. (b) 50 (a) 8,170 55,537	Acres. 7,847 (a) 17,117 7,487	Aores. (b) (a) 9,620 (b)

⁽a) In addition, small quantities were sown in patches.

No. 18.—NUMBER of the VARIOUS MANUFACTORIES, MILLS, WORKS, &c., during the Year 1900.

	S	ETTLE	MENT	s.		DESCRIPTIONS. NUMBER.
	··· V- ·········				ſ	Acrated Waters 9 Bread and Biscuit Factories, Steam 15
						Brick Kilns 18
					i	Charcoal 63
					1	Cocoa-nut Oil Works 5
						Distilleries—Essential Oils, &c 2
					- 1	Pineapple Brandy and Samsu (a) 2
- 1					ì	Dyehouses 33
ł					- 1	Engineers', Iron and Brassfounders' Works 7
1						Gas Works 1
- 1						Graving Docks 5
l s	Singapore.					Ice Manufactories, Steam 4
١٠	ungaporo.	•••	•••	•••)	Lime Works 13
					- 1	Pineapple Factories 27
					- 1	170.036
- 1					- 1	Quarries, Granite 10
- 1					- 1	Rico-cleaning Mills, Steam 9
					- 1:	
- 1					- 1	
1						Sago Manufactories 16
- 1					- 1	Soap Works 10
			•		- 1	Tallow Melting Works 39
- 1					- 1	Tannories 21
					l	Tin Smelting Works 1
					,	Brick Kilns 7
1					- !	1 200 1 200 1 20 1
					- 1	1 0 1
					- :	1 1 1 1 1 1 1 1 1 1 1 1 1 1 1 1 1 1 1 1
1					- 1	
i						
					- I	Fish Curing 55
۔ ا	_					Flour Mills 2
1	Penang .	•••	•••	•••	{	Ice Manufactories 1
- 1					ı	Indigo , 23
- 1					- 1	Oil ,, 68
- 1					1	Quarries, Granite and Red Earth 20
- 1						Rico Mills 16
					!	Soap and Candle Works 20
- 1					1	Soda Water Manufactories 8
- 1					Ĺ	Tanneries 6
						Putala and Vinne Wilne
- 1					- 1	Brick and Lime Kilns 41
1					- [Distilleries of Samsu (a) 1
l i						Rum 2
- 1					- 1	Dooks 2
					- 1	Dye Works 4
1	U	Vellesle	ov Pr	ovince)	Indigo Factories 37
1	11 Y		-,		···)	Oil Manufactories 112
						Potteries 53
					- !	Quarries, Granite 10
					- 1	Rico Mills 72
						Sugar Manufactories 9
- 1					Į	Tapioca ,, 166
- 1					`	7 7 7 7 7 7 7 7 7 7 7 7 7 7 7 7 7 7 7 7
- 1					ſ	Brick Kilns
					- 1	
						Distilleries of Samsu (a) 1
٠ ٦	Malacca					Fishing Boats on the Register 1,298
١."		•••	•••	•••	J	Gambier Manufactories 105
ı						Lime Kilns 4
ı						Tapioca Manufactories, Steam 21
- 1					į	Tin Washings 2
					•	· i • • • • • • • • • • • • • • • • • •

Note.—The number of workpeople employed cannot be given.

(a) A spirituous drink distilled from rice.

11541—1

A. 5

⁽b) Cultivated only to a small extent and in patches.

No. 19.—Average Rates of Wages for various Descriptions of Labour during the Year 1900.

Settlem	ents.			Desoi	RIPTIO	n of I	LABOU	R.		Average I	RATES OF WAGES.
Singapore		{	Prædial Estate Coolies (Domestic	Chines	se) so)			{	per annum per day per annum per annum per day per annum per day per annum per annum per annum per annum	20 24 72 45 72 25 30 72 72	to 96\$,, 30 cts. ,, 30\$ (a) ,, 144\$ (a) ,, 75 cts. ,, 144\$,, 40 cts. ,, 72\$ (a) ,, 144\$ (a)
Dindings Malacca		{	Prædial Domestic Trades Prædial Estate Coolies (Comestic	 Chines	 se)			`	per day per day per annum per day per annum per day per annum per annum per annum per annum per annum	30 144 65 80 27 24 60 187	" 60 cts. " 40 cts. " 180\$ (a) " 180\$ (b) " 108\$ " 40 cts. " 30\$ (a) " 144\$ (a) " 300\$ " 70 cts.

(a) And food.

T.O. 20.—Average Prices of various Articles for Use or Consumption during the Year 1900.

	Articles.	SINGAPORE.	Penang.	Malacca.
Wheaten Flour Wheat Wheaten Bread Horned Cattle Horses Ponies Sheep Goats Swine Milk Butter, Fresh Salt Cheese Beef Mutton Fish Rice, White Coffee Tea Sugar, White Salt Wine (c) Brandy (c) Brandy (c) Heer (c) Tobacco (Native)	Per Barrel of 196 lbs. Per Imperial Bushel of 80 lbs. Per Louf. Per Louf. per 133\frac{1}{3} lbs. per Catty (1\frac{1}{3} lbs.) per 133\frac{1}{3} lbs. per 133\frac{1}{3} lbs. per 134\frac{1}{3} lbs. per 150\frac{1}{3} lbs.	4 00 0 06 55 to 100\$ 200 , 400\$ 60 , 200\$ 6 , 10\$ 8 , 14\$ 11 , 15\$ 0 20 0 85 0 75 45 to 65 cts. 25 , 35 cts. 35 , 50 cts. 22 , 34 cts. 15 , 30 cts. \$420 to \$4*80 25 , 30\$	\$ c. \$2:30 to \$3 per bag. 32 to 45 cts. (a) 0 05 25 to 100\$ 150 , 500\$ 60 , 250\$ 5 , 9\$ 3 , 7\$. 18 , 22\$ 0 18 80 cts. to \$1:25 80 cts. , \$1 50 to 70 cts. 18 , 28 cts. 21 , 32 cts. 15 , 30 cts. 24 , 30 cts. (a) 20 , 30 cts. (b) 45 , 60 cts. 9 , 12 cts. 14 cts. per lb. 7 to 18\$ 8 , 28\$ 3 , 5\$ 25 , 75 cts.	\$ c. 1 95 per bag. 6 00 3 to 4 cts. 30 , 70\$ 200 ,, 400\$ 80 ,, 150\$ 7 , 13\$ 5 ,, 10\$ 12 ,, 14\$ 0 24

(a) Per Gantang (1 gallon). (b) Per Catty (13-lbs.) (c) The rates are exclusive of duty, except for beer in Penang.

STRAITS SETTLEMENTS.—SINGAPORE.

No. 1.—Number and Tonnage of British and Foreign Vessels (exclusive of Native Craft and Steam Vessels under 50 Tons) Entered and Cleared at Singapore in each of the Years 1898, 1899, and 1900.

							ENTE	RED.					CLEA	RED.		
	Ye.	ARS	3.		Brit	rish.	For	EIGN.	'Ton	ΓAL.	Bri	risu.	Fori	EIGN.	TOTAL.	
				Vessels. Tons.		Tons.	Vessels.	Tons.	Vessels. Tons.		Vessels.	Tons.	Vessels.	Tons.	Vessels.	Tons.
1898					2,885	2,594,559	1,975	1,550,197	4,860	4,144,756	2,883	2,597,943	1,974	1,544,485	4,857	4,142,42
1899	***			•••	2,641 2,591,908		2,104	1,824,352	4,745	4,416,260	2,640	2,591,248	2,095	1,818,665	4,735	4,409,91
1900	00 2,505 2,612,09		2,612,097	2,147 2,223,951		4,652	4,836,048	2,502	2,610,038	2,147	2,223,951	4,649	4,833,98			

Note.-Exclusive of the Number and Tonnage of Warships, Transports, and Yachts.

No. 2.—NUMBER and TONNAGE of NATIVE CRAFT and STEAM VESSELS under 50 Tons, ENTERED and CLEARED, with CARGOES and in BALLAST, at SINGAPORE in each of the Years 1898, 1899, and 1900.

						ENTE	ERED.					CLEA	RED.		
	YEA	RS.		With C	ARGOES.	In Ba	Liast.	To	rab.	With C	ARGOES.	In Ballast.		TOTAL.	
				Vessels. Tons. Vessels. Tons				Vessels.	Tons.	Vessels.	Tons.	Vessels.	Tons.	Vessels.	Tons.
1898		•••		9,304	450,794	176	7,935	9,480	458,729	9,082	447,053	419	18,167	9,501	165,220
1899		•••		8,962	438,829	124	6,848	9.086	445,677	8,805	438,304	371	15,085	9,176	453,389
1900	•••	•••	•••	10,616	558,915	112	5,865	10,728	559,780	10,166	535,565	462	22,178	10,628	557,743

No. 3.—NUMBER and TONNAGE of SAILING and STEAM VESSELS of EACH NATION (exclusive of NATIVE CRAFT and STEAM VESSELS under 50 Tons) ENTERED and CLEARED at SINGAPORE during the Year 1900.

			ENTI	ered.					OLE	ARED.		
Nationality of Vessels.	WITH	Cargoes.	In Ba	LLAST.	To	DTAL.	With	Cargoes.	In BA	LLAST.	T)TAL
	Vessels.	Tons.	Vessels.	Tons.	Vessels.	Tons.	Vessols.	Tons.	Vessels.	Tons.	Vessels.	Tons.
British	2,477 58 72 21 465 1,063 5 129 24 128 61 11 79 9	2,586,553 137,186 86,669 42,605 764,134 953,556 242,463 75,005 63,076 145,350 5,236 263,070 12,471 2,668	28 	25,544 2,849 8,849 4,326 3,969 1,004 	2,505 53 75 21 471 1,074 5 131 24 123 62 11 79 9	2,612,097 187,186 89,518 42,605 772,983 357,882 9,466 246,432 75,005 63,075 146,354 5,286 263,070 12,471 2,668	2,395 58 68 21 467 1,059 5 131 24 109 62 11 68 9	2,417,212 187,186 78,471 42,605 755,052 383,425 9,466 246,482 85,005 46,207 146,354 5,236 239,829 12,471 2,668	107 7 14 15 — 14 — 11	192,826 1,047 17,931 24,457 — 16,868 — 23,241	2,502 53 75 21 471 1,074 5 131 24 123 62 11 79 9	2,610,03 137,18: 79,51: 42,60 772,98: 357,88: 9,46: 246,43: 85,00: 146,35: 63,07: 12,47: 2,66:
Тотаь	4,601	4,789,507	51	46,541	4,652	4,836,018	4,481	4,557,619	168	276,370	4,649	1,833,98

Notes.—Exclusive of the Number and Tonnage of Warships, Transports, and Yachts.

The tonnage of Sailing and Steam Vessels of each nation, Entered and Cleared, cannot be given separately.

11541-1

A 6

No. 4.—NUMBER and TONNAGE of BRITISH and FOREIGN VESSELS (exclusive of NATIVE CRAFT and STEAM VESSELS under 50 Tons) Entered and Cleared from and to each Country, with Cargoes and in Ballast, at Singapore during the Year 1900.

Countries		WITH C	Argoes.			In Ba	LLAST.		With	Cargoes	AND IN I	Ballast.
FROM AND TO WHICH ENTERED AND	Bri	rish.	For	eign.	Brit	rish.	Fori	eign.	Bri	rish.	For	eign,
CLEARED.	Vessels.	Tons.	Vessels.	Tons.	Vessels.	Tons.	Vessels.	Tons.	Vessels.	Tons.	Vessels.	Tons.
						ENT	ERED.					
United Kingdom	168	446,197	49	131,788	2	681	_	_	170	446,878	49	131,738
British Possessions : Mauritius	3	1,895	3	2,665	_	_	_	-	3	1,895	3	2,665
India : Bombay and Mala- bar Coast.	40	92,478	27	49,331	3	5,289	_		43	97,767	27	49,331
Burma	50	89,929	-	_	_	_	_	_	50	89,929	_	_
Calcutta	85	183,596	4	6,732			-	-	85	183,596	4	6,732
Madras and Coro-	29	55,474	1	1,008	1	1,331		_	30	56,805	1	1,008
mandel Coast. Ceylon	2	2,665	7	21,728	1	1,148	_		3	3,813	7	21,728
Malacca and Penang	401	142,451	58	36,126	3	2,465	2	2,123	404	144,916	60	38,249
Houg Koug	132	285,381	87	200,499	1	1,793	_		133	287,174	87	200,499
British North Borneo	_		12	7,418		_	_			_	12	7,418
Labuan	4	2,521	11	6,481	_	_	_	_	4	2,521	11	6,481
A	32	47,365	11	32,998	i				32	47,365	11	32,998
n	27	65,514	39	108,525					27	65,514	89	108,528
		(-	_		_	1	1	83	1
Germany	5	12,452	83	236,820	-	_	_	-	5	12,452		236,820
German New Guinea	_	-	4	6,324	_	-			-	-	4	6,324
Holland	2	2,921	6	8,805	-	_	_	_	2	2,921	6	8,805
Dutch Possessions	509	203,687	1,035	360,032	7	4,254	13	8,677	516	207,941	1,048	368,709
Belgium	5	11,468	15	86,234	-	_	-	_	5	11,468	1õ	36,234
France	3	4,975	25	58,937	-		-	-	3	4,975	25	58,937
French Possessions (a)	34	53,077	113	171,687	-	-	2	2,886	34	58,077	115	174,528
Spain	-	-	10	31,677	-	_	-		-	-	10	31,677
Austria-Hungary		-	15	44,167	_	-	_	_	-	-	15	44,167
Egypt	3	5,577	1	5,562	_	-	_		8	5,577	1	5,562
Arabia	1	994	_	-	_	-	_	-	1	994	-	_
Natunas Islands	17	2,159	2	1,581	_	_	-	-	17	2,159	2	1,581
Siam	85	54,185	156	187,585	3	2,572	3	1,075	88	56,757	159	138,610
Malay Peninsula	505	126,847	117	20,833	6	4,064	_		511	180,911	117	20,833
Maiay Peninsula (Nativo) (b). Sarawak	1	112	48	26,490	_	_	_		1	112	48	26,490
China	146	236,735	40	71,442	1	1,947	1	3,312	147	238,682	41	74,754
Japan	112	289,672	102	281,106	_	,	1	1,843	112	289,672	108	282,949
Philippine Islands	34	72,346	19	46,072	_	_	1	1,181	34	72,346	20	47,203
	37	90,286	19	44,631	_	_	_		37	90,286	19	44,631
Other Foreign Countries.	5	8,594	19 6	7 770	_	-	_		5	8,594	5	7,770
TOTALS OF BRITISH }	2,477		2,124	2,202,954	28	25,544	23	20,997	2,505	2,612,097	2,147	2,223,951
Vessels			1,601		<u> </u>		51	'۔۔۔۔۔			4,652	
Toral Tons			0,507			4	6,541			4,8	36,048	

Note.—Exclusive of the Number and Tonnage of Warships, Transports, and Yachts.

(a) Inclusive of the French Indo-China Protectorate.

(b) Inclusive of the British Protected States.

NUMBER and TONNAGE of BRITISH and FOREIGN VESSELS (exclusive of NATIVE CRAFT and STEAM VESSELS under 50 Tons) Entered and Cleared from and to each Country, with Cargoes and in Ballast, at Singapore during the Year 1900—continued.

Countries		WITH C	ARGOES.			In Ba	LLAST.		With (Dargoes A	and in B.	ALLAST.
FROM AND TO WHICH ENTERED AND	Brit	risu.	Fort	eign.	Brit	ısıı.	Fore	ign.	Brit	risii.	For	cign.
CLEARED.	Vessels.	Tons.	Vessels.	Tons.	Vessels.	Tons.	Vessels.	Tons.	Vessels.	Tons.	Vessels.	Tons.
			<u> </u>			CLE	ARED.					
United Kingdom	91	272,320	27	78,668	_	_	_	_	91	272,320	27	78,668
British Possessions : Mauritius	4	3,860	1	983	-	_	_	_	4	3,860	1	98
India : Bombay and Mala-	38	81,965	47	89,365	_	_	_	_	38	81,965	47	89,36
bar Coast. Burma	36	62,779	7	18,080	13	31,840	5	9,687	49	94,619	12	27,76
Calcutta	85	166,969	10	23,422	16	39,648	7	16,452	101	206,617	17	39,87
Madras and Coro-	29	57,005	2	4,130	1	1,793	_		30	58,798	2	4,13
mandel Coast. Ceylon	8	11,803	2	1,995	_	_	1	1,922	8	11,803	3	3,91
Malacca and Penang	398	123,682	45	9,264		_	_	· _	398	123,682	45	9,26
	92	244,924	41	71,269	3	4,033		_	95	248,957	41	71,26
Hong Kong British North Borneo	32	722	22	13,272		1,000	_	_	3	722	22	13,27
	3	l	3	1,478	_		1	865	3	3,371	4	2,34
Labuan	1	3,371		l '	-	11,000			58	100,338	1	1,70
Australia	53	89,338	1	1,704	5	11,000	-		15	37,884	41	96,60
Russia	15	37,884	41	96,601	_	_	-	_	2	5,814	61	244,75
Germany	2	5,814	61	244,757	_	-	_	_		1 3,012	4	6,81
German New Guinea	-	-	4	6,816	_	·-	-			000 100		١ .
Dutch Possessions	589	276,483	1,083	344,813	26	43,686	12	21,548	615	320,169	1,095	366,36
Belgium	1	2,164	25	95,633	-	· —	-		1	2,164	25	95,63
France	7	16,527	41	87,353	-		∥ –	-	7	16,527	41	87,35
French Indo - China Colony.	23	30,961	80	79,325	• 29	45,977	25	24,201	52	76,938	105	103,52
Spain		-	1	2,565	-	-	-	-	-	-	1	2,50
Egypt	14	80,796	4	8,351	-	-	-	-	14	30,796	4	8,35
Arabia	4	4,801	-	¦ —			-		4	4,801	_	-
Siam	98	76,657	148	127,655	9	9,573	4	3,785	107	86,230	152	131,4
Malay Peninsula	512	134,360	112	18,963	1	112	-	_	513	134,472	112	18,9
(Native) (a). Sarawak	1	364	46	25,696	1	1,282	1	645	2	1,646	47	26,3
China	104	195,045	40	80,537	1	1,410	2	3,071	105	196,455	42	83,6
Japan	124	360,194	154	529,996	-	-	2	780	124	360,194	156	530,7
Philippine Islands	33	65,213	1	56,289	2	2,472	1	585	35	67,685	28	56,8
United States		61,211	11	21,424	-	_	-	-	28	61,211	11	21,43
TOTALS OF BRITISH }	2,395	2,417,21	2,086	2,140,40	7 107	192,826	61	83,514	2,502	2,610,038	2,147	2,223,9
(Vessels			4,481				168	············			4,649	
TOTAL Tons		4,5	57,619			27	76,370			4,8	83,989	

Note.—Exclusive of the number and tonnage of Warships, Transports, and Yachts.

(a) Inclusive of the British Protected States.

No 5 -Total Value of the Imports and Exports (including Bullion and Specie) at Singapore, distinguishing Foreign Trade and Trade between the Settlements, during each of the Years 1898. 1899 and 1900.

					IMPORTS.			Exports.	
	YEA	RS.		Foreign Trade.	Trade between the Settlements.	Total.	Foreign Trade.	Trade between the Settlements.	Total.
1898			{ \$ &	191,221,324 18,325,377	6,410,842 614,372	197,632,166 18,939,749	159,485,460 15,284,023	4,671,169 447,654	164,156,629 15,731,677
1899			}	216,995,997 21,096,833	5,190,106 504,594	222,186,103 21,601,427	180,125,960 17,512,246	5,267,239 512,093	185,393,199 18,024,339
19,00_	•••	•••	{ \$ £	245,499,791 24,549,979	6,209,209 620,921	251,709,000 25,170,900	199,155,372 19,915,537	6.379,155 637,916	205,534,527 20,553,453

Note.—Conversions into £ sterling have been made at the rate of 1s. 11d. per dollar in 1898, 1s. 11\frac{1}{3}d. in 1899, and 2s. in 1900.

No. 6.—Total Value of Imports and Exports (including Bullion and Specie) at Singapore from and to each Country during the Year 1900.

	COUNTR	IES.				Imports.	EXPORTS.
In Foreign Trade:					Ì	8	\$
United Kingdom		•••	•••	•••	•••	27,190,493	39,048,756
British Possession	ıs :				1		
Mauritius	•••	•••		•••		21,205	106,714
India : Calcutta					į	18,369,521	2,420,195
Boinbay and	Malabar	Coast	•••	•••		10,651,993	1,200,870
Madras and				•••	1	3,310,041	916,995
Burma		•••	•••	•••		8,196,273	4,354,285
	•••	•••	•••	•••	••• }	306,537	340,446
Hong Kong British North	Dannes	•••	•••	•••	•••	27,151,132 752,579	11,432,953 1,292,858
T 1	Dorneo		•••	•••	•••	750,634	973,294
4 4 11					••• 1	1,474,344	1,648,085
	•••	•••	•••	•••		280	106,918
Other		•••	•••	•••	••• [7,225	260
Total Bi Prot	RITISH PO ECTORATE	ssessios)		XCLUD	ING }	70,991,764	24,793,873
Russia			•••		[348,268	2,597,482
~ 1		•••	•••			195,750	3,270
		·	•••	•••		145,111	315,728
		•••	•••	•••		5,409,095	4,784,448
German New Gu		•••	•••	•••		209,567 1,463,755	106,746 582,467
Holland Dutch Possession	 18	•••	•••	•••	:::	46,100,626	39,715,515
** * *		•••		•••		1,794,840	801,572
France	•••	•••	•••	•••		1,453,072	9,303,007
French Possessio	ns (a)	•••	•••	•••]	7,718, 73	3,323,311
	•••	•••	•••	•••		132,083	292,577
	•••	•••	•••	•••		1,758,085 909,435	2,246,292
Austria Hungar Turkey (in Euro		in)	•••	•••	•••	9,250	1,844,952 103,151
			•••	•••	•••	42,104	246,667
Arabia			•••	•••		172,914	215,843
Natunas Islands		•••	***	•••	•••	724,307	603,133
Siam			•••	•••		15,166,073	11,520,475
Malay Peninsula			••	•••	•••	46,168,540	23,741.912
Sarawak		•••	•••	•••	•••	3,363,918 3,384,791	1,767,101 5,025,922
China Japan		•••	•••	•••	***	7,236,145	1,891,174
Philippine Islan		•••	•••	•••	:::	1,495 716	3,912,524
United States			•••			1,570,792	20,337,014
Sulu Archipelag		•••	•••	•••		337,016	480,609
Other Foreign (•••	•••	•••	•••	7,405	50,351
TOTAL IN FORM	HGN TRAI	DE	•••	•••	\$	245,499,791 24,549,979	199,155,372 19,915,537
In Trade between t	he Settlem	ents:					
Penang		•••	•••	•••	•••	4,158,974	4,513,129
Malacca		•••		•••	•••	2,050,235	1,866,026
TOTAL IN TR MENTS	ADE BET	WEEN	тне	Settl	E- { \$! £	6,209,209 620,921	6,379,155 637,916
TOTAL IN FOR		ADE A	ND IN	TRAT	E { £	251,709,000	205,534,527 20,553,453

Note.—Conversions into £ sterling have been made at the rate of 2s. per dellar.

(a) Inclusive of the French Indo-China Protectorate.

(b) Inclusive of the British Protected States.

No. 7.—QUANTITIES and VALUE of PRINCIPAL ARTICLES (including Bullion and Specie) Imported into Singapore from various Countries during the Year 1900.

Artioles, and Countries whence Imported.	Quantities.	Value.	ARTIOLES, AND COUNTRIES WHENCE IMPORTED.	Quantities.	Value.
Apparel, Hosiery, and Millinery: United Kingdom British India Hong Kong Germany Holland Bolgium France	= = = = = = = = = = = = = = = = = = =	\$ 787,518 139,358 348,664 1,535,202- 24,198 56,180 111,750	Bran: British India Penang Dutch Possessions French Indo-China Colony Siam Other Countries	Pikuls. 227,623 45,827 9,972 40,406 171,367 1,416	\$ 412,660 90,139 17,776 63,476 273,887 5,486
Spain Italy Austria-Hungary China Japan Other Countries	= = = = =	106,375 190,608 122,612 20,767 252,504 35,669	Total Brassware : United Kingdom Hong Kong Germany	496,611	173,129 41,555 8,297
Total Areca Nuts:	Pikuls,	3,731,305	Belgium United States Other Countries	=	26,870 7,811 22.092
Mulacea and Penang Dutch Possessions Malay Peninsula (Native) (a) Sarawak Other Countries	8,128 125,613 205,346 3,378 1,378	51,885 812,049 1,056,852 20,306 8,606	Total Bread and Biscuits:	-	279,754
Total	343,843	1,949,698	United Kingdom Germany Other Countries	= =	162,352 81,053 4,153
Bacon and Hams: United Kingdom Hong Kong China Other Countries	_ _ _	93,353 20,715 6,450 6,607	Total		217,558
Total		127,125	Butter and Cheese: Australia Denmark Germany	–	111,089 51,410 22,915
Beche-de-Mer: British North Borneo Other British Possessions German New Guinea Dutch Possessions Other Foreign Countries Total	Pikuls, 1,130 1,359 2,536 15,002 395	30,380 43,387 62,323 506,125 12,623	Holland France France Italy Other Countries Total		22,549 15,930 41,790 10,593 276,276
Beer and Ale (sea "Malt Liquor"). Bees' Wax: British India	Pikuls. 1,417 2,810 187 707 1,649 485	97,028 60,271 12,699 16,585 109,654 18,738	Cabinet Makers' Wares: United Kingdom British India Hong Kong Germany Holland Austria-Hungary Japan Other Countries	= = = = = = = = = = = = = = = = = = = =	36,342 16,692 85,243 47,971 19,918 28,315 41,071 18,320 291,867
Total	7,255	314,915	Carriages, and parts of : United Kingdom British India	-	21,916 11,698
Birds' Nests: British North Borneo Dufch Possessions MalayPeninsula(Native)(a) Sarawak Other Countries	= = = = = = = = = = = = = = = = = = = =	66,850 385.101 14,490 30,724 16,115	Germany Japan United States Other Countries Total	=	19,740 139,171 20,760 5,965 222,250
Boots and Shoos: United Kingdom Hong Kong Germany China Other Countries	= = = = = = = = = = = = = = = = = = = =	73,134 297,440 25,060 12,282 11,446	Cement: United Kingdom Hong Kong Germany Bolgium Austria-Hungary Other Countries	9,906 6,287 12,096 5,480	170,230 54,365 43,755 56,533 30,082 7,581
Total		419,362	Total	65,329	362,546

Note, - The pikul=1334 lbs. avoirdupois.

(a) Inclusive of the British Protected States.

11541-1

AS

QUANTITIES and VALUE of PRINCIPAL ARTICLES (including BULLION and SPECIE) IMPORTED into SINGAPORE from VARIOUS COUNTRIES during the Year 1900—continued.

	ARTICLES, AND COUNTRIES WHENCE IMPORTED.	Quantities.	Value.	ARTICLES, AND COUNTRIES WHENCE IMPORTED.	Quantities.	Value.
-	Charcoal : Dutch Possessions	Pikuls. 228,940	\$ 213,230	Cotton Piece Goods: Plain: United Kingdom British India Penang	Pieces. 1,909,528 188,118 8,608	\$ 5,613,791 641,742 26,771
	Chocolate and Cocoa : Coylon Dutch Possessions Sulu Archipelago	Pikuls. 2,269 6,021 14	102,400 306,950 700	Hong Kong Hong Kong Germany Holland Dutch Possessions French Possessions Italy China Japan	47,248 16,968 103,085 9,654 8,655 4,996 25,494 18,835	182,984 48,255 271,525 28,163 14,880 11,705 90,249 22,153
١	Total	8,304	410,050	Other Countries Total	9,455 2,350,644	28,638 6,980,856
	Coal: United Kingdom British India Australia Other British Possessions French Indo-China Proteotorate. Sarawak Japan United States Total	Tons. 75,651 69,181 43,751 648 7,312 12,795 442,972 6,499	1,525,035 659,280 596,952 10,461 50,676 100,456 4,816,785 162,475 7,922,320	Dyed: United Kingdom British India Ponang Hong Kong Holland Dutch Possessions Belgium French Possessions	Piaces. 421,225 177,807 27,529 55,570 6,583 6,108 6,720 3,485 79,750 68,669	1,388,417 503,325 90,256 205,058 36,280 14,120 28,671 15,163 152,005 213,906
	Coffee:	Pikuls. 913	15,563	Italy Other Countries Total	12,139 11,316	37,254 28,170 2,712,525
	Penang and Malacca British North Borneo Dutch Possessions MalayPeninsula(Native)(z) Other Countries Total	1,151 58,073 41,617 400 102,154	20,861 1,288,893 847,724 8,774 2,181,815	Printed : United Kingdom British India	Picces. 642,450 14,706	1,841,245 39,655
	Copra: Penang and Malacca British North Borneo	Pikuls, 7,269 3,094	48,671 19,873	Penang and Malacca Germany Holland Dutch Possessions Italy Other Countries	3,221 2,659 4,671 7,452 8,951 b,474	11,385 11,011 14,320 18,510 34,300 20,172
	Gorman Now Guinea Dutch Possessions Natunas Islands Siam MalayPoninsula(Native)(a) Sarawak Sulu Archipelago Other Countries	6,130	117,058 2,574,225 667,395 17,578 525,750 39,532 179,163 10,955	Total Cotton Sarongs, Slendangs and Kains (Native Waist Cloths and Petticoats): United Kingdom	689,584 	1,990,598
	Cotton: Raw: British India Dutch Possessions Other Lountries	Pikuls. 1,784 155,453 446	36,972 1,051,488 4,230 1,092,690	British India Penang Gormany Holland Dutch Possessions Belgium France Fronch India Italy Austria-Hungary Ohina	26,975 1,186 2,135 41,027 57,617 10,909 4,069 5,550 54,512 2,233 11,384	1,261,499 25,153 23,860 400,886 659,094 91,905 41,395 182,150 546,530 20,170 54,124
				Other Countries Total	1,706 347,570	4,331,856
	Blankets of Cotton: United Kingdom Germany Belgium Other Countries	Picces. 277,975 111,278 24,850 11,931	111,739 114,571 34,699 14,195	Cotton Sewing Thread : United Kingdom Other Countries		412,723 38,075
	Total	426,037	275,204	Total	-	450,798

⁽a) Inclusive of the British Protected States.(b) A corge is equal to a score.

QUANTITIES and VALUE of PRINCIPAL ARTICLES (including Bullion and Specie) Imported into Singapore from various Countries during the Year 1900—continued.

ARTIOLES, AND COUNTRIES WHENCE IMPORTED.	Quantities.	Value.	Articles, and Countries whence Imported.	Quantities.	Value.
Cotton Yarns: Dyed: United Kingdom Holland Dutch Possessions Italy Anstria-Hungary Other Countries	Bales. 5,080 147 166 827 936 119	\$ 445,757 12,400 15,800 79,160 88,300 14,987	Flour, Wheat: British India Hong Kong Australia Java Other Countries Total	Pikuls, 1,976 246,913 20,820 6,538 786	\$ 13,077 1,390,134 116,866 39,735 4,963 1,564,775
Total	7,275	656,404			
Grey and Bleached: United Kingdom British India Hong Kong Java Other Countries	Bales. 977 7,939 751 101 90	157,695 812,715 75,298 11,115 10,560	Fruits and Vegetables: Fruits: Fresh; Malacca Hong Kong Malay Peninsula (Native) (b) China Other Countries	II II II	13,966 35,295 61,017 72,689 26,518
Total	9,858	1,067,383	Total		209,485
Curry Stuff: British India Penang and Malacca Dutch Possessions Malay Peninsula (Native) (b) Other Countries Total	= = = = = = = = = = = = = = = = = = = =	200,911 149,074 57,213 193,210 6,831 607,239	Dried and Preserved: British India Hong Kong Dutch Possessions Arabia China		146,932 197,151 38,056 87,922 39,685
Earthenware: United Kingdom	_	61,144	United States Other Countries	_	11,081 19,561
British India Hong Kong Germany Holland Belgium	-	15,335 354,026 112,437 56,500 269,235	Total Vegetables:	-	540,388
Ohina Other Countries		157,011 18,182	Preserved: United Kingdom British India	_	11,470 8,224
Total	_	1,043,870	Hong Kong	_	236,934 59,550
Fanoy Goods and Toys: United Kingdom Hong Kong Germany Belgium Austria-Hungary Other Countries		57.265 60,684 67,013 28,248 12,460 33,447	Other Countries Total Total	-	191,922 8,953 34,795 551,878
Total	_	258,517			
Fireworks: Hong Kong Other Countries Total		408,207 17,809 426,016	Gambier: Malacca Dutch Possessions Malay Peninsula (Native) (b) Sarawak Other Countries	Pikuls. 18,818 141,099 568,876 29,311 303	152,185 1,487,796 4,232,714 179,782 3,330
		-	Total	752,407	6,055.697
Fish, Dried and Salted : Ponang and Malacca Hong Kong Dutch Possessions French , (a) Siam Malay Poninsula (Nativo) (b) Sarawak Japan Other Countries	Pikuls, 15,762 17,624 196,171 241,298 171,390 117,719 1,226 648 1,045	105,224 500,105 906,365 2,484,424 1,315,867 806,241 18,651 31,015 18,736	Glass and Glasswares: United Kingdom Penang and Malacea Hong Kong British North Borneo Labnan • Germany Holland		106,510 15,054 92,308 24,276 12,510 289,444 13,220
Total Fishmaws: Hong Kong Dutch Possessions Japan	Pikuls. 1,187 206 335	100,359 38,429 33,816	Dutch Possessions Fronch Indo-China Colony Bolgium Austria-Hungary Siam Malay Peninsula (Native) (b) Japan		13,220 25,216 14,848 144,306 14,602 107,517 26,412 33,668
Other Countries	l 69	11,163	Other Countries		25,291

⁽a) Inclusive of the French Indo-China Protectorate.

⁽b) Inclusive of the British Protected States.

QUANTITIES and VALUE of PRINCIPAL ARTICLES (including BULLION and SPECIE) IMPORTED into SINGAPORE from VARIOUS COUNTRIES during the Year 1900—continued.

ARTICLES, AND COUNTRIES WHENCE IMPORTED.	Quantities.	Value.	ARTICLES, AND COUNTRIES WHENCE IMPORTED.	Quantities.	Value.
Grain and Pulse: Beans and Peas:	Pikuls.	\$	Gums, &c.—cont.	Pikuls.	\$
British Iudia Hong Kong	6,502 139,649	30,802 605,138	Gutta Inferior: Dutch Possessions Other Countries	116,874 754	1,011,867 13,646
Dutch Possessions French Indo-China Colony China Other Countries	22,932 15,046 12,941 2,861	98,914 71,750 54,563 13,318	Total	117,628	1,025,513
Total	199,931	874,485	Gutta Percha: United Kingdom	Pikuls. 407 6,164	41,540
Paddy: Dutch Possessions Siam Malay Peninsula (Native) (b) Other Countries Total	Pikul*. 54,777 38,166 86,120 7,061	125,575 77,420 192,744 14,879	Penang and Malacca British North Borneo Labuan Dutch Possessions Malay Poninsula (Nativo) (b) Natunas Islands Sarawak Sulu Archipelago	1,756 1,137 57,404 1,766 125 5,053 212	1,018,689 219,964 182,440 8,349,968 320,859 15,390 753,973 21,020
	186,124	410,618	Other Countries Total	74.067	5,484 10,929,327
Rice (exclusive of Paddy): British India: Burma Other Parts Penang	Pikuls. 1,904,597 2,708 153,610	7,281,700 17,866 575,240	Sticklae : Hong Kong	Pikuls. 596	10,579
Hong Kong Dutch Possessions French , (a) Siam	12,715 13,071 673,802 2,683,341	65,128 45,995 2,570,030 10,746,745	French Indo-China Colony Siam Other Countries	2,148 6,823 174	32,990 106,702 3,060
Malay Peninsula (Native) (b) China Other Countries	101,568 6,267 2,272	305.782 38,110 12,044	Total	9,741	158,331
Total	5,553,951	21,658,610	Gunnies: British India Dutch Possessions	=	4,526,604 20,834
Ground-nuts: Hong Kong	Pikuls.	11,447	MalayPeninsula (Native) (b) Other Countries	_	16,238 14,102
Dutch Possessions China Other Countries	120,241 9,532 8,079	606,336 89,443 17,857	Total		4,577,778
Total	134,263	725,083	Hardware and Cutlery: United Kingdom	_	457,980 19,293
Gums, &co.: Benjamin: Sumatra Siam Other Countries	Pikuls. 18,663 131 560	371,915 11,860 10,413	British India Hong Kong Germany Holland Dutch Possessions Bolgium Austria-Hungary		11,688 462,091 177,444 13,027 183,944 64,844
Total	19,354	394,188	China United States Other Countries	=	57,331 17,207 12,889
Camphor: Ilong Kong Sumaira Other Countries	Pikuls. 900 661 40	84,389 14,298 1,915	Total		1,427,238
Total	1,601	100,602	United Kingdom British Possessions Germany Italy		143,068 48,068 41,292 15,845
Copal: British North Borneo Labuan Dutch Possessions Other Countries	Pikuls. 1,562 2,136 77,439	24,520 28,775 914,988	Japan Other Foreign Countries Total		27,615 27,027 302,915
Total	775 81,912	10,060 978,343	Hides and Skins: Hides, Naw: British India	Pikuls. 1,420	85,399
Borneo and India rubbor: Penang and Malacca British North Borneo Labuan Dutch Possessions Malay Peninsula (Native)(b) Sarawak Sulu Archipelago	Pikuls. 303 773 771 10,503 193 2,629 36	40,655 98,190 100,010 1,132,418 19,690 270,631 2,165	Hong Kong Other British Possessions Dutch Possessions French , (a) Siam Malay Peninsula (Native)(b) Philippine Islands Sulu Archipelago Other Foreign Countries	1,420 10,961 1,824 15,310 5,380 20,462 2,080 27,171 868 375	55,399 299,819 37,230 320,237 119,862 383,682 579,880 17,089 8,435
Total	15,208	1,663,759	Total	85,851	1,841,534

⁽a) Inclusive of the French Indo-China Protectorate.

⁽b) Inclusive of the British Protected States.

QUANTITIES and VALUE of PRINCIPAL ARTICLES (including BULLION and SPECIE) IMPORTED into SINGAPORE from VARIOUS COUNTRIES during the Year 1900—continued.

ARTICLES, AND COUNTRIES WHENCE IMPORTED.	Quantities.	Value.	ARTICLES, AND COUNTRIES WHENCE IMPORTED.	Quantities.	Value.
Hides and Skins—cont. Hides, Tanned and Cutting. All Countries		\$ 9,268	Lamps and Lampware: United Kingdom Hong Kong Germany United States Other Countries	=	\$ 51,994 69,510 246,594 10,770 9,265
Goats' Skins: British India Coylon Other Countries	=	272,604 33,175 11,345	Other Countries Total	_	388,133
Total	_	317.124	Lard: Hong Kong	Pikuls. 17,458	349,128
Indiarubber (see under Gums, &c.).			Germany French Indo-China Colony China United States Other Countries	1,536 5,620 6,739 14,419 308	29,999 111,817 134,430 292,603 6,209
Iron: Bar and Nail Rod: United Kingdom Hong Kong	Ciots. 78,410 2,746	457,650 16,338	Total	46,080	924,186
Sweden Belgium Other Countries	5,841 15,933 1,548	35,715 85,600 8,126	Live Stock: Cattle: British India Labuan	No. 1.877 660	145,342 30,279
Total	103,978	603,429	Penang Dutch Possessions French Possessions (b) Siam	566 1,332 402 16,237	27,750 68,660 19,240 838,855
Corrugated: United Kingdom Java	Cwts. 56,789 78	492,050 610	Malay Peninsula (Native) (c) Other Countries Total	2,929 69 24,072	127.955 3,110 (a)1,261,791
Total	56,867	492,660			
Nails, Wire and Rose: Gormany Belgium Austria-Hungary Vinited States Other Countries	Cwts, 23,413 11,333 4,454 15,221 2,763	147,362 73,600 26,930 91,880 17,681	Horses and Ponies: British India Penang Australia Dutch Possessions Malay Peninsula (Native) (e) Other Countries	No. 38 56 934 636 50 72	29,725 17,770 214,850 76,506 19,725 1 6, 920
Total	57,184	357,453	Total	1,786	369,496
Ironware: United Kingdom Hong Kong Australia Dutch Possessions Bolgium	-	467,153 15,776 16,605 70,325 11,701 14,267	Swine: Dutch Possessions French ., (b) Siam Malay Peninsula (Native) (c) Other Foreign Countries	No. 4,608 17,684 5,671 17,570 695	72,697 351,758 71,365 228,459 11,580
Austria-Hungary Japan United States Other Countries	=	10,630 22,858 38,492 28,663	Total	46,228	735,859
Total		696,470	Machinery: United Kingdom Penang Labuan Australia		969,114 11,855 28,500 12,895
Japanware : Japan Other Countries	<u> </u>	603,224 5,830	Austrain Gormany Bolgium United States Other Countries		49,410 24,955 68,941 30,495
Total	_	609,054	Total		1,191,165
Joss Sticks and Joss Paper: Hong Kong Sumatra China	Ξ	265,010 6 271,848	Malt Liquor: United Kingdom Germany Other Countries	Doz. Bottles. 76,667 123,537 11,926	189,050 428;409 33,540
Total		536,864	Total	212,130	655,999

⁽a) Sie in original.

(b) Inclusive of the French Indo-China Protectorate. (c) Inclusive of the British Protected States.

QUANTITIES and VALUE of PRINCIPAL ARTICLES (including Bullion and Specie) Imported into Singapore from various Countries during the Year 1900—continued.

ARTIOLES, AND COUNTRIES WHENCE IMPORTED.	Quantities.	Value.	Articles, and Countries whence Imported.	Quantities.	Value.
Manure :	Pikuls.	\$	Oils:	Pikuls.	\$
Oil Cakes: India:	1		Castor: British India	10,741	170,746
British	99,183	374,705	Java	1,412	20,772
French	63,583 3,257	241,829 10,363	Other Countries	115	1,770
Penang Other Countries	1,554	2,906	Total	12,268	193,288
Total	167,577	629,803			
Total	107,017				
			Cocoanut:	Pikuls. 1,030	12,605
Matches:	Cases.	' I	Dutch Possessions	59,817	821,740
Hong Kong	11,043	271,853	Other Countries	330	4,510
Sweden Denmark	$\frac{4,777}{2,174}$	155,735 71,230	Total	61,177	\$38,855
Germany	1,726	57,056			
Japan	33,972 438	700,442 13,539			
Other Countries			Kachang:	Pikuls.	
Total	54,130	1,269,855	British India	1,093	15,292
			Hong Kong	1,854	30,052 649,721
Mats and Mattings:	ļ		Java French India	39,808 2,027	649,721 28,593
Hong Kong	_	136,952	Other Countries	356	5,162
Other British Possessions	_	13,730 251,158	Total	45,138	728,820
Dutch Possessions French ,	_	22,019	Total	10,100	
China	_	10,968			
Other Countries		26,864	77	Tons.	
Total		461,191	Liquid Fuel: Dutch Borneo	21,554	323,319
Medicines: United Kingdom British India Hong Kong British North Borneo Dutch Possessions French China Other Countries Total	- - - - -	43,750 36,420 1,148,831 28,620 112,062 13,534 102,489 40,137	Lubricating: United Kingdom British India Java United States Other Countries Total	Gallons. 48,637 19,027 45,882 222,731 7,956 344,233	61,106 19,157 35,666 206,216 10,488 935,633
Milk, Condensed: United Kingdom Gormany Belgium Italy Other Countries	Cases. 1,816 2,750 4,111 37,875 2,985	18,013 22,340 36,961 882,281 29,166	Petroleum: British Burna Other British Possessions Russia Dutch Possessions United States Total	Cases, 43,896 102 142,690 1,077,398 65,797	140,083 263 345,773 2,183,779 273,000 2,942,898
					
Nutmogs: Dutch Possessions Other Countries	Pikuls. 10,339 64	375,099 2,241 377,343	Onions and Garlic: British India Hong Kong Dutch Possessions	Pikuls. 38,348 36,470 4,201	202,850 163,715 32,469
Total	10,403	011,010	Siam	17,339	61,831
			China Other Countries	5,147 2,783	23,764 14,630
Oilman's Stores:	•	288,868			ļi
United Kingdom British India	_	13,152	Total	104,288	498,759
Hong Kong	-	57,785	ĺ		
Australia		19,753 63,450			
		18,593	Opium (not including		1
Germany Holland		23,335	Opium Dross) : British India		11,450,597
Germany Holland Belgium		97150			,,,
Germany Holland Belgium France	. =	27,452 13,005	Penang		135,118
Germany Holland Belgium France Spain United States	: =	13,005 30,110	Penang Hong Kong		647,701
Germany	; <u> </u>	13,005	Penang		

7.7

QUANTITIES and VALUE of PRINCIPAL ARTICLES (including BULLION and SPECIA) IMPORTED into SINGAPORE from VARIOUS COUNTRIES during the Year 1900—continued.

ARTICLES, AND COUNTRIES WHENCE IMPORTED.	Quantities.	Value.	ARTICLES, AND COUNTRIES WHENCE IMPORTED.	Quantities.	Value.
Paints: United Kingdom Hong Kong Germany Belgium Italy Ohina Other Countries	111111	\$ 275,096 55,205 87,199 45,715 22,600 51,813 34,330	Rattans: Penang and Malacca British North Borneo Labuan Dutch Possessions Malay Peninsula(Native)(a) Sarawak Other Foreign Countries	Pihuls. 7,024 7,477 16,707 517,012 74,448 28,019 128	\$ 79,175 68,491 92,025 4,729,637 364,770 252,950 1,648
Total	_	571,958	Total	650,815	5,588,696
Paper and Paperware: United Kingdom Hong Kong Germany Belgium Austria-Hungary Other Countries	: : : : : : : : : : : : : : : : : : : :	52,141 613,957 33,957 10,865 181,778 266,917 23,138	Rubber (see under "Gums," &c.).		
Total	_	1,182,753	Sago: Raw: Dutch Possessions	Pikuls. 291,890	477,093
Pepper: Black: Penung and Malacca	Pikuls. 4,835	120,849	Malay Peninsula(Native)(a) Other Countries	15,179 3,775	23,263 6,221
Hong Kong 'Dutch Possessions	1,186 29,057	34,212 835,354	Total	310,844	506,577
Malay Peninsula (Nativo)(a) Sarawak Other Countries Total	113,120 2,506 128 150,832	3,321,460 71,445 3,783 4,287,103	Flour : Labuan	Pikuls. 68,462	212,935
			Dutch Possessions Malay Peninsula(Native)(a) Sarawak	112,191 7,875 192,105	367,420 26,660 695,466
Long: All Countries	Pikuls. 5,359	113,265	Other Countries Total	382,645	7,236 1,309,71 7
White: Penang Dutch Possessions Siam Malay Peninsula (Native)(a) Sarawak Other Countries	Pikuls. 376 16,417 228 4,873 20,275 28	16,318 713,578 9,960 216,134 866,771 1,228	Pearl (sago): Malay Poninsula(Native)(a) Other Countries Total	Pikuls. 27,317 459 27,776	180,988 2,441 183,429
Total	42,197	1,823,989			
Porfumory: United Kingdom British Possessions Gormany Bolgium France Other Foreign Countries.		76,025 20,362 78,690 71,135 61,370 26,093	Soed: Teel (Sesame): Hong Kong Dutch Possessions Siam Other Countries	Pikuls. 1,115 37,678 12,765 1,716	10,281 217,850 72,555 11,736
Total		333,675	Total	53,274	312,422
Precious Stones: British India Coylon Dutch Possessions Other Countries	=	112,627 12,820 81,060 9,925	Shell: Methor-o'-Pearl: Dutoh Possessions Arabia Sulu Archipolago	Pikuls. 2,104 364 1,153	112,732 21,840 58,639
Total		210,402	Other Countries	257	13,801
Frovisions: Fresh and Salted (excluding "Bacon and Hams"): United Kingdom Hong Kong Other British Possessions Gormany French Possessions (b) Siam Other Foreign Countries		45,602 1,100,673 34,438 19,605 25,513 55,294 169,108 39,201	Silk: Raw: Hong Kong French Possessions (b) China Other Foreign Countries	3,878 Pikuls. 1,461 1,816 46 91	612,568 858,035 18,510 11,425
Total		1,489,434	Total	3,414	1,500,538

⁽a) Inclusive of the British Protected States.

⁽b) Inclusive of the French Indo-China Protectorate.

QUANTITIES and VALUE of PRINCIPAL ARTICLES (including EULTION and Specie) Imported into Singapore from various Coustaies during the Year 1900—continued.

Articles, and Countries whence Imported.	Quartities.	Value.	Articles, and Countries whence Imported.	Quantitics.	Value.
Silk—cont. Piece Goods: United Kirgdom British India Hong Kong Germany Folland	Pieces. 5,305 2,707 189,174 3,910 493	\$ 98,131 16,936 1,668,225 94,810 11,255	Tapioca: Flake: Malacca and Penang Malay Peninsula(Native)(a) Total	Pikuls. 77,744 27,666 105,410	544.297 188,041 732,338
Belgium	\$76 7,151 1,180 78,379 37,511 12,854 2,147	18,210 137,66; 17,324 328,232 442,180 66,858 18,060	Flour: Malacca and Penang Java Other Dutch Possessions Malay Peninsula(Native)(a)	Pikuls. 18,990 30,487 550 3,177	117,303 156,835 1,435 17,882
Total	5+1,187	2,957,521	Total	53,204	293,460
Spirits: Brandy: United Kingdom Germany France Other Countries	-	275,270 26,341 • 252,967 5,549	Pearl: Malacea and Penang Sumatra Malay Peningula(Native)(a)	Pikuls. 210,840 292 7,710	1,420,797 2,044 53,070
		000,121	Total	218,842	1,475,911
Gin and Whiskey: United Kingdom Germany Inolland Belgium Other Countries Total		362,069 17,015 127,431 20,186 17,334 544,035	Tea: British India Ceylon Ilong Kong China Other Countries	Pikuls. 428 716 19,976 8,725 373	26,153 37,893 541,809 430,992 13,617
Stalionery(see also "Paper,"			Total	30,218	1,050,464
&c.): United Kingdom Germany Austria-Hungary Other Countries	= =	149,531 32,376 27,003 28,457	Telegraph and Tele- phone Materials:		
Total		237,367	United Kingdom	_	572,268
Steel: United Kingdom Belgium Other Foreign Countries	Chots. 77,949 14,721 1,077	469,428 96,340 6,633	Belgium Other Countries Total		36,375 2,000 610,643
Total	93,747	572,401			
Sugar: Penang Hong Kong Java Austria-Hungary Other Countries	P'huls. 57,991 11,156 536,455 17,401	304,350 198,674 4,107,932 136,978 3,063	Tin: Ore: British Possessions Dutch , Malay Peninsula (Native) (a) Total	Pikuls. 5,214 91,510 530,078	252,842 1,725,546 26,574,360 28,552,748
Total	623,385	4,650,997			
Candy: Belgium Other Countries	Pikuls. 1,196 582	11,055 6,588	Unmunufactured: Penang Hong Kong Siam	Pikuls. 3,127 1,005 1,727 60,206	148,878 78,839 128,862 4,443,543
Total	1,778	17,643	Other Countries	174	13,581
Jaggery: Malacca Foreign Countries	Pikuls, 3,508 , 621	11,411 2,802	Total	66,239	4,808,203
Total	4,128	14,213	Tin Plates: United Kingdom	_	561,161
Molasses:	Pikuls,	3,437	British Possessions Total		15,429 576,590

QUANTITIES and VALUE of PRINCIPAL ARTICLES (including BULLION and SPECIE) IMPORTED into SINGAPORE from VARIOUS COUNTRIES during the Year 1900—continued.

Articles, and Countries whence Imported.	Quantities.	Value.	ARTICLES, AND COUNTRIES WHENCE IMPORTED.	Quantitiee.	Value.
Tobacco: Cigars: British India		\$ 60,550 11,330 76,196 19,930 31,339 13,801 11,045 16,191 33,280 164,414 19,329	Woollen Goods, including Blankets: United Kingdom British India Hong Kong Germany Holland Belgium Italy Other Countries	- - - - - -	\$ 305,305 11,632 48,141 290,671 16,326 16,820 72,484 12,000
Total	_	455,405	Bullion and Specie:		
Other: United Kingdom British India Hong Kong Other British Possessions Holland Dutch Possessions China Unitel States Other Foreign Countries	Pikuls. 2,849 3,200 43,625 224 851 25,633 1,598 468 590	417,855 51,435 1,671,744 9,982 65,720 688,980 41,940 28,405 17,825	Bullion : Gold: Hong Kong Siam Pahang Other Countries		2,509,125 14,630 587,965 3,883 3,215,603
Total	78,938	2,993,886	Silver :		
Umbrellas: United Kingdom Hong Kong France Italy China Japan Other Countries		38,397 114,620 431,767 10,030 13,437 122,550 6,529 740,630	Specie: Gold: British India Hong Kong Franco Other Countries	 	19,250 36,120 10,120 20,159
Wood and Timber:			Total	_	85,629
Planks: Dutch Possessions Siom Malay Poninsula (Nativo) (a) Other Countries Total	-	210,520 83,815 122,576 12,853 429,767	Silver: United Kingdom British India Malacea and Ponang Hong Kong		3,269,611 8,964,995 469,062 7,750,145
Sandalwood: Australia Dutch Possessions Other Countries	Pikuls, 12,617 4,958 141	111,805 31,164 1,146 144,115	Other British Possessions Dutch Possessions Natunas Islands Siam Malay Peninsula (Native) (a) Ohina Philippine Islands United States Other Foreign Countries		11,497 480,836 23,735 169,928 709,523 16,140 710,280 112,000 13,773
Timber: British Burma Dutch Possessions Siam Malay Peninsula(Native)(a) Other Countries	— — — —	29,000 547,168 27,521 94,626 8,868	Total	- \$251,	22,591,519
Total		707,178	PRINCIPAL AND OTHER ARTICLES INPERTED (£25,1	170,900

Note.—Conversions into £ sterling have been made at the rate of 2s. nor dollar.

(a) Inclusive of the British Protected States.

No. 8.—QUANTITIES and VALUE of PRINCIPAL ARTICLES (including BULLION and SPECIE) EXPORTED from SINGAPORE to VARIOUS COUNTRIES during the Year 1900.

ARTICLES, AND COUNTRIES TO WHICH EXPORTED.	Quantities.	Value.	ARTIOLES, AND COUNTRIES TO WHICH EXPORTED.	Quantities.	Value.
Apparel, Hosiery, and Millinery: British India		\$ 261,984 65,362 16,983 20,774 15,831 487,687 12,163 149,556 51,129 48,801 34,875	Bread and Biscuits: British North Borneo Labuan Possessions Other British Possessions Dutch Possessions Siam Malay Peninsula (Native) (a) Philippine Islands Other Foreign Countries Total	=	\$ 14,935 15,029 10,609 168,520 115,203 17,937 18,467 25,704 386,404
Total		1,165,425	Cement:	Casks.	
Areca Nuts: British India Penang Hong Kong French Possessions (b) Siam Other Countries	Pikuls. 306,150 4,080 20,848 32,661 38,508 3,244	1,820,205 22,903 115,747 226,159 217,948 17,460	Malacca and Penang Dutch Possessions Siam Malay Peninsula (Native) (a) Philippine Islands Other Countries Total	3,661 7,547 3,501 15,196 6,452 1,856 38,213	21,798 46,299 18,939 91,766 35,773 10,370 224,945
Total	405,491	2,420,422	Chocolate and Cocoa:	Pikuls.	
Bacon and Hams:			Philippine Islands Other Countries	6,778 310	361,620 13,312
All Countries		24,034	Total	7,088	374,932
Bêche-de-Mer: Hong Kong China Other Countries Total	Pikuls. 20,809 6,831 158 27,798	790,022 230,477 7,497 1,027,996	Coffee: British India Penang Hong Kong Other British Possessions Germany Dutch Possessions Franco French Possessions (b)	Pikuls. 18,104 452 1,601 257 3,447 10,883 26,215 604	364,435 10,552 41,854 6,471 57,984 172,231 614,629 16,455
Beer and Ale (see "Malt Liquor").			Austria-Hungary Arabia United States China Other Countries	2,016 1,557 47,662 1,138 1,690	47,654 15,100 1,036,323 32,031 39,151
Bees' Wax: Malacca and Penang Dutch Possessions French Indo-China Colony Siam Philippine Islands	Pikuls. 482 1,239 467 1,231 764	13,262 42,185 81,987 85,635 52,162	Total	115,626 Pikuls.	(0) 2,471,370
Other Countries	4,428	231,683	Russia Germany	217,606 10,825	1,477,134 75,338
Birds' Nests: British Burma Hong Kong		49,149 333,965	Holland	3,867 9,300 ,203,496 28,535 57,158 16,839 1,531	22,052 62,515 1,381,714 144,754 377,349 108,497 10,897
China Other Countries		159,356 1,435	Total	548,652	3,660,250
Total	-	543,905			
Bran: Malacca and Penang British North Borneo Dutch Possessions Malay Peninsula (Native) (a) Other Countries	Pikuls. 45,207 10,072 32,855 24,316 5,952	81,022 19,555 64,181 43,648 11,534	Cotton: Raw: Hong Kong Other British Possessions Dutch Possessions Siam Japan United States Other Countries	Pikuls. $104,379$ $2,101$ $1,255$ $2,416$ $13,994$ $1,031$ 978	773,892 88,371 10,235 18,013 108,909 23,609 11,675
Total	118,402	219,938	Total	126,454	979,104

(a) Inclusive of the British Protected States, (b) Inclusive of the French Indo-China Protectorate. (c) Sic in original.

1

QUANTITIES and VALUE of PRINCIPAL ARTICLES (including Bullion and Specie) Exported from Singapore to various Countries during the Year 1900—continued.

	!	1		· · · · · · · · · · · · · · · · · · ·	
ARTICLES, AND COUNTRIES TO WHICH EXPORTED.	Quantities.	Value.	ARTICLES, AND COUNTRIES TO WHICH EXPORTED.	Quantities.	Value.
Cotton—cont. Piece Goods: Plain: British India Malacca and Penang British North Borneo British North Borneo French (b) Natunas Islands Siam	Pieces. 13,396 87,666 26,176 31,205 513,356 14,766 8,691 498,549	\$ 26,203 329,962 75,952 90,084 1,619,175 31,798 24,335 1,810,196	Cotton Yarn: Dyed: Dutch Possessions Siam MalayPeninsula(Native)(a) Sulu Archipelago Other Countries Total	Bales. 645 5,782 1,634 187 114 8,362	\$ 50,883 529,707 141,587 16,920 10,651 749,748
Malay Peninsula (Native)(a) Sarawak Philippine Islands Sulu Archipolago Other Countries	89,201 22,330 33,878 19,081 6,031 (c)1,384,329	226,923 57,331 111,613 55,211 16,825 4,475,608	Grey and Bleached: Dutch Possessions French Indo-China Colony Siam	Bales. 4,754 916 1,780 537	552,516 93,709 189,298 70,529
2000	(0)1,001.020	2,110,000	Other Countries Total	8,172	929,099
Dyed: British India Penang Hong Kong British North Borneo Dutch Possessions Fronch ,, (b) Arabia Siam	Pieces. 55,153 7,059 11,317 37,118 27,192 264,541 43,671 36,149 25,649	134,777 27,279 40,870 82,695 49,773 643,034 91,228 45,452 74,057	Curry Stuffs: British Possessions Dutch Possessions Siam Other Foreign Countries Total	- - - -	11,869 665,968 152,621 15,923 846 381
Malay Peninsula (Native)(a) Sarawak China Phillippine Islands Sulu Archipelago Other Countries Total	39,084 8,597 2,994 115,529 13,700 7,959	86,983 23,040 19,672 402,589 28,864 22,633	Earthenware: British India Malacca and Penang Other British Possessions Dutch Possessions Siam MalayPeninsula(Native)(a)		153,291 38,113 12,835 581,072 17,880 103,028
			Sarawak Other Countries Total		23,305 13,502 946,026
Printed: British India Malacea and Penang Labuan British North Borneo British North Borneo French Yatunas Islands Siam Malay Peninsula (Native)(a) Sarawak Philippine Islands Philippine Islands Sulu Archipelago Other Countries	Pienes, 4,064 85,932 13,620 16,076 542,574 3,097 4,200 80,203 130,635 30,902 58,542 20,825 2,038	11,680 127,141 33,893 48,209 1,532,907 13,155 13,313 283,253 384,795 68,928 182,317 58,889 7,120	Fireworks: British India Malacca and Penang Hong Kong Dutch Possessions Malay Peninsula (Nativo) (a) Other Countries		10,000 11,582 46,791 116,750 85,209 36,754
Total	942,768	2,765,680	Fish: Dried and Salted: British Burma	Pikuls. 72,275	879,868
Cotton Sarongs, Slendangs, and Kains (Native Waist Cloths or Petticoats): British India	Corges.(d) 17,607 636 8,350 990 1,771 79,022 1,016 29,427 1,403 8,073	253,264 13,079 127,487 17,069 21,449 1,152,719 18,378 538,445 20,871 87,276	Mulacca and Penang Hong Kong Dutch Possossions (b) French Possessions (b) Malay Peninsula (Nativo) (a) Sarawak China Other Countries Total Fishmaws:	732,828 Pikuls. 2286 32,820 5,786 8,439 1,487	63,732 48,356 4,803,281 1,974 337,068 48,074 168,731 21,903 6,375,987
Sulu Archipolago Other Countries	2,691 1,585	35,504 25,631	Hong Kong Dutch Possessions Other Countries	46 976 301	10,863 76,606 83,522
Total	152,601	2,306,163	Total	1,651	184,896
ı	t	1	ı	1	ı

⁽a) Inclusive of the British Protected States.(b) Inclusive of the French Indo-China Protectorate.

⁽c) Sic in original.(d) A corge is equal to a score.

QUANTITIES and VALUE of PRINCIPAL ARTICLES (including Bullion and Specie) Exported from Singapore to various Countries during the Year 1900—continued.

	•				
ARTICLES, AND COUNTRIES TO WHICH EXPORTED.	Quantities.	Value.	ARTIOLES, AND COUNTRIES TO WHICH EXPORTED.	Quantities,	Value.
Flour, Wheat: Malacca and Penang Labuan Dutch Possessions French (b) Malay Peninsula (Native) (a) Sarawak Other Countries	Pikuls. 8,546 1,930 54,672 6,524 31,212 3,801 2,594	\$ 52,439 11,226 326,548 38,681 183,993 21,224 15,176	Grain and Pulse: Beans and Peas: British India Malacca and Penang Ceylon Dutch Possessions Malay Peninsula (Native)(a) Other Countries	Pikuls. 7,709 9,488 2,797 57,954 41,919 7,073	\$ 26,586 41,684 10,730 254,601 186,408 30,602
Total	109,279	649,587	Total 👊	126,940	550,611
Fruits and Vegetables: Fruits: Dried and Preserved: United Kingdom British India Malacca and Penang Hong Kong		1,446,477 13,748 15,481 17,503	Paddy: Dutch Possessions Malay Peninsula(Native)(a) Other Countries Total	Pikuls. 6,095 11,257 9,571 26,923	14,026 25,089 21,865 60,980
Australia	111111111111111111111111111111111111111	70,281 10,825 10,970 164,378 78,543 69,447 31,523 34,924 20,395 254,152 51,905	Rice: British India Coylon Malacca and Penang Hong Kong Labuan British North Borneo Australia German New Guinea Dutch Possessions	Pikuls. 24,495 15,624 362,962 15,793 50,374 95,029 91,968 11,586 2,009,261	101,427 79,057 1,511,929 67,802 206,840 392,423 360,748 48,578 8,877,286
Total		2,289,052	Portuguese India Natunas Islands Malay Peninsula(Native)(a)	5,799 55,685 1,430,747	23,307 230,709 5,959,314
Vegotables: Preserved: Malacca and Penang Dutch Possessions Malay Peninsula (Native) (a) Other Countries	- - -	38,177 103,245 209,883 18,603	Sarawak China Japan Philippine Islands Sulu Archipelago Other Countries	63,407 10,408 19,877 14,069 20,349 10,328	261,691 41,625 81,745 62,561 86,497 43,510
Total		369,910	Total	4,307,761	17,937,044
Gambier: United Kingdom British India Australia Russia Dénmark Germany Holland Dutch Possessions	Pikuls. 240,584 24,684 3,483 5,634 4,120 28,818 3,204 100,707	1,844,551 321,401 28,281 48,402 28,905 282,647 27,694 1,192,891	Ground-nuts: Malacca and Penang Hong Kong Dutch Possessions French Indo-China Colony Siam Malay Peninsula(Native)(a) Other Countries Total	Pikuls. 13,222 74,387 5,410 3,131 1,904 10,526 1,866	82,989 388,603 25,451 20,612 12,603 62,610 11,892
Bolgium France French Possessions Italy Austria-Hungary Japan United States Other Countries	56,578 61,912 3,739 10,935 6,247 3,372 226,642 4,107	482,967 460,178 41,040 81,809 61,844 37,289 1,697,792 40,887	Gums, &c.: Gum-benjamin: United Kingdom British India Other British Possessions Gormany France	Pikuls. 1,307 12,715 1,653 814 1,993	55,564 241,301 31,423 28,725 46,524
Total	784,761	6,672,478	Arabia Other Foreign Countries	1,209 1,432	20,272 38,224
Glass and Glassware:			Total	21,123	462,033
British India	- ,	9,688 41,927 14,081 16,187 25,958 106,010 30,534 147,046 27,792 14,122	Borneo and India Rubber: United Kingdom Germany Belgium France Japan United States Other Countries	Pikuls. 3,640 904 476 1,824 505 2,180 87	480,781 84,108 50,327 227,038 59,718 204,089 10,728
Total		433,340	Total	9,566	1,116,674

⁽a) Inclusive of the British Protected States.

⁽b) Inclusive of the French Indo-China Protectorate,

QUANTITIES and VALUE of PRINCIPAL ARTICLES (including Bollion and Specie) Exported from Singapore to various Countries during the Year 1900—continued

ARTICLES, AND COUNTRIES TO WHICH EXPORTED.	Quantities.	Value.	ARTIOLES, AND COUNTRIES TO WHICH EXPORTED.	Quantities.	Value.
Gums, &c,—cont. Camphor: India: British French Other Foreign Countries Total	Pikuls. 2,466 363 32 2,861	\$ 118,504 18,692 3,029 140,225	Hardware and Cutlery: British India Malacca and Penang Other British Possessions Dutch Possessions Siam Malay Peninsula (Native) (b) Other Countries		\$ 14,416 12,561 11,583 125,563 56,154 28,313 23,297
i			Total	_	271,887
Copal: United Kingdom Germany Holland France United States Other Countries	Pikuls. 28,503 3,359 1,314 7,700 40,850 887 82,613	480,187 47,755 10,980 106,608 538,826 14,686	Hides and Skins: Raw Hides: United Kingdom Holland France Turkey in Asia Egypt United States Other Countries	Pikuls. 44,374 2,409 6,257 3,656 3,504 4,138 1,786	849,220 59,583 116,145 78,744 69,954 87,963 33,981
			m.,	66,124	1,295,590
Dammar (Ilesin): United Kingdom British India Germany Java United States Other Countries	Pikuls. 1,125 25,979 409 3,717 2,923 1,906	30,419 74,451 12,514 52,595 58,345 15,277	Tanned Hides: United Kingdom Hong Kong Dutch Possessions Japan	Pikuls. 15,669 4,796 874 4,008	474,080 171,873 81,205 150,808
Total	36,059	238,601	Other Countries	614	19,658
Gutta Inferior: United Kingdom Germany Dutch Possessions France United States Other Countries Total	Pikuls. 24,945 3,383 865 6,152 59,059 1,531	223,724 41,844 20,610 89,784 402,945 11,817	Guats' Skins: British India Hong Kong Other Countries	25,961 ————————————————————————————————————	26,505 170,631 20,358 217,394
Gutta Peroha: United Kingdom Penang Germany Dutoh Possessions Franco Italy United States Other Countries Total	Pikuls, 77,466 205 9,073 429 8,901 212 1,021 93	12,516,999 81,830 521,482 51,470 1,125,250 26,814 66,200 13,818 14,359,263	Horns: Germany Bolgium France Other Countries Total India-rubber (see under	Pikuls. 1,601 436 2,279 798 5,014	22,848 8,732 20,929 17,227 78,736
Stioklao: United Kingdom British India Russia Gormany Other Countries	Pihuls. 1,174 5,772 1,522 624 1,177	19,331 89,646 25,680 10,670 20,514 165,861	"Gums," &c.). Iron: Corrugated: Malacca and Penang Dutch Possessions Siam Malay Peninsula (Native)(b) Other Countries Total	C:vts. 1,562 9,466 18,158 2,889 1,283	14,289 83,142 161,751 26,167 12,160
Gunnies: Malacea and Penang Hong Kong Dutch Possessions French , (a) Siam Malay Peninsula (Native) (b) China Philippine Islands Other Countries	- - - - - - - - -	18,133 98,015 657,874 1,891,703 678,146 64,617 317,023 69,330 29,490	Ironware: Malacca and Penang Hong Kong Other British Possessions Dutch Possessions French , (a) Siam Malay Peninsula (Native)(b) Other Countries		29,963 17,028 31,834 118,727 11,850 64,224 221,829 27,060
Total	_	3,854,331	Total	_	522,085

⁽a) Inclusive of the French Indo-China Protectorate.

⁽b) Inclusive of the British Protected States.

QUANTITIES and VALUE of PRINCIPAL ARTICLES (including BULLION and SPECIE) EXPORTED from SINGAPORE to VARIOUS COUNTRIES during the Year 1900—continued.

Articles, and Countries to which Exported.	Quantities.	Value.	Articles, and Countries to which Exported.	Quantities.	Value.
Japanware: United Kingdom British India Other British Possessions Dutch Possessions MalayPeninsula(Nativo)(a) Other Foreign Countries Total	= = = = =	\$ 16,815 10,950 19,379 453,758 13,071 40,095	Manure: Oil Cake: Germany Belgium Java Other Countries Total	Pikuls. 37,605 10,103 144,501 14,727	\$ 96,879 23,378 544,541 36,457 701,255
Lard: Malacca and Penang Other British Possessions Dutch Possessions Siam Malay Peninsula (Native)(a) Sarawak Other Foreign Countries	Pikuls. 1,245 1,394 6,436 788 26,062 797 324	23,763 27,687 131,008 15,580 522,950 15,895 6,448	Matches: British India Malecca and Penang Dutch Possessions Malay Peninsula (Native)(a) Sarawak Other Countries Total		482,244 43,083 310,160 70,558 10,307 18,593
Total Live Stook: Cattle: Malacca Dutch Possessions Malay Peninsula (Native)(a) Sarawak Philippine Islands	37,046 No. 2,073 3,813 1,593 7 3,086	743,331 109,270 174,899 92,020 440 173,160	Mats and Mattings: British Possessions Dutch Siam Malay Peninsula (Native)(a) Philippine Islands Other Foreign Countries	- - - - - -	29,103 60,101 93,482 18,935 30,898 8,256
Total	10,572	549,789	Medicines : British Indin Malucca and Penang Hong Kong	=	28,011 23,914 328,845
Horses and Ponies: Briti-h India Malacca and Penang Dutch Possessions Siam Malay Peninsula (Native)(a) (China Other Countries	No. 70 291 187 82 290 89 40	80,800 (73,250 60,650 21,870 59,415 45,400 13,000	Dutch Possessions French , (b) Siam Malay Peninsula (Native)(a) Sarawak China Other Countries	= = = = =	254,172 32,492 19,432 49,480 16,485 11,763 19,275
Total	1,049	354,385	Total		783,869
Swine: Malay Peninsula (Native)(a) Other Countries Total	No. 18,995 157	340,084 3,283 343,367	Milk, Condensed: Malacca and Penang Dutch Possessions Siam Malay Peninsula (Native)(a) Other Countries	<u>-</u> - - -	16,549 103,577 51,637 41,730 27,545
Machinery: Malacca and Penang Labuan		56,505 20,827	Total	_	244,038
Dutch Possessions French Indo-China Colony Siam Malay Peninsula (Native) (a) Sarawak Other Countries Total	- - - - -	110,007 22,306 63,577 496,068 20,589 38,888 828,767	Nutmogs: United Kingdom British India Penang Australia United States Other Countries	Pikuls. 497 2,501 615 859 2,633 603	34,738 63,049 21,876 49,087 167,093 17,331
			Total	7,708	352,677
Malt Liquor: Malacca and Penang British North Borneo Australia Dutch Possessions Fronch Possessions Siam Malay Peninsula (Nativo) (a) Philippine Islands Sulu Archipelago Other Countries	Doz. Bottles. 3,724 15,632 2,940 29,643 2,815 20,617 27,123 2,719 7,079 9,429	13,901 59,570 10,270 105,037 11,304 73,939 103,273 11,C47 27,307 31,191	Oils: Coconnut: Penang Hong Kong British North Borneo Other British Possessions Dutch Possessions Siam Malay Peninsula (Native)(a) Sarawak Other Countries	Pikuls. 11,076 1,961 1,429 1,135 28,768 24,939 17,434 1,358 2,217	149,405 26,811 20,358 14,262 392,840 338,304 238,438 18,455 31,980
Total	121,751	446,839	Total	90,317	1,230,853
(a) Inclusive of the Britis	h Drotoatad Stat	\ '^'	(I) Inclusive of the French	; Tudo Ohina Dr	ntaatawata

⁽a) Inclusive of the British Protected States.

⁽b) Inclusive of the French Indo-China Protectorate.

QUANTITIES and VALUE of PRINCIPAL ARTICLES (including BULLION and SPECIE) EXPORTED from SINGAPORE to VARIOUS COUNTRIES during the Year 1900—continued.

			·		
ARTIOLES, AND COUNTRIES TO WHICH EXPORTED.	Quantities.	Value.	ARTICLES, AND COUNTRIES TO WHICH EXPORTED.	Quantities.	Value.
Olls—cont. Kachang: Malacca and Penang Hong Kong Dutch Possessions Siam Malay Peninsula (Native)(a) Other Countries Total	Pikuls. 3,142 2,855 1,257 801 30,532 729 39,316	\$ 48,327 44,312 19,265 11,638 430,339 9,518 563,399	Paper and Paperware: British India Hong Kong British North Borneo Labuan Dutch Possessions Siam MalayPeninsula(Native)(a) Sarawak Other Countries	- - - - - - - -	\$ 36,456 16,160 20,802 15,179 21,486 20,002 37,931 40,351 23,004
Liquid Fuel: United Kingdom Egypt Other Countries	Tons, 7,761 3,917 376 ——————————————————————————————————	116,428 58,745 9,732 184,905	Pepper : Black : United Kingdom British India	Pikuls. 27,294 1,103	827,549 33,445
Lubricating: Penang Dutch Possessions French Indo-China Colony Siam MalayPeninsula(Native)(a) Philippine Islands Other Countries Tot	Gallons. 16,672 45,824 16,664 58,145 10,176 20,480 18,010	16,016 59,951 16,008 40,837 16,809 25,232 20,638	Penang Hong Kong Australia Russia Denrark Germany Dutch Possessions Spain Italy Austria-Hungary Egypt Turkey in Asia China United States	954 14,674 2,693 18,721 1,257 14,090 554 2,695 4,188 9,779 2,076 503 3,959 31,390	26,452 430,117 81,250 534,095 37,790 426,130 15,721 82,283 137,590 293,726 62,479 14,814 115,002 926,178
Petroleum: British India Malacea and Penang Hong Kong Labuan Dutch Possessions	1111	110,289 195,790 60,256 15,885 481,591	Other Countries Total	(o.)137,014	4,066,105
French Indo-China Protectorate. Siam MalayPeninsula(Native)(a) Sarawak China Japan Other Countries Total		52,875 206,160 151,931 55,566 19,285 719,723 27,925 2,097,276	Long: British India United States Other Countries Total	Pikuls. 4,781 682 392 5,855	109,091 13,688 9,162 131,941
Onions and Garlio: 1British India Malacca and Penang Other British Possessions Dutch Possessions French (b) Malay Peninsula(Native)(a) Philippine Islands Other Foreign Countries	Pikuls. 10,279 3,733 4,223 43,948 4,897 11,692 3,842 3,480 86,094	52,150 18,4×2 23,6×9 222,124 29,874 58,894 24,053 20,812	White: United Kingdom Penang Hong Kong Australia Gormany Dutch Possessions France Italy Austria-Hungary United States Other Countries	Pikuls. 12,501 631 1,155 6,456 5,251 550 12,608 258 527 3,490 389	535,722 26,715 48,695 281,165 238,482 23,222 565,981 11,530 22,827 156,722 18,007
Opium (except Chandoo and Opium Dross): Malacea and Penang	111111111111111111111111111111111111111	773,100 2,499,287 38,911 30,494 1,856,824 24,875 1,524,513 2,119,880 118,875 763,526 69,568 49,669 26,128	Provisions: Fresh and Salted (see also "Bacon and Hams"): British India Malacca and Penang Labuan Dutch Possessions French Malay Peninsula (Nativo) (a) Sarawak Other Countries Table		273,376 31,682 15,727 392,569 32,671 569,767 22,059 18,115 48,712
ı Total	-	9,889,580	Total	-	1,404,678

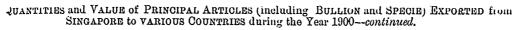
⁽a) Inclusive of the British Protected States.
(b) Inclusive of the French Indo-China Protectorate.
(c) Sio in original.

QUANTITIES and VALUE of PRINCIPAL ARTICLES (including BULLION and SPECIE) EXPORTED from SINGAPORE to VARIOUS COUNTRIES during the Year 1900—continued.

SINGAPOR	S TO VARIOUS	5 COUNTRIES	during the Year 1900-		
ARTICLES, AND COUNTRIES TO WHICH EXPORTED.	Quantities.	Value.	ARTICLES, AND COUNTRIES TO WHICH EXPORTED.	Quantities.	Value.
Rattans: United Kingdom British India Hong Kong Australia Germany Holland Belgium	Pikuls. 74,360 24,504 127,166 8,127 190,735 9,370 3,407	\$ 499.795 132,849 821,804 60,985 2,321,923 '90,152 24,884	Silk: Raw: British India Penang Dutch Possessions Malay Peninsula(Native)(a) Other Foreign Countries	Pikuls. 2,120 37 130 125	\$ 901,628 18,500 57,460 52,586 8,635
France Dutch Possessions	26,933 2,232	408,307 12,928	Total	2,431	1,038,809
French , (b) Italy Egypt Siam China United States Other Countries	2,082 4,901 1,715 1,246 28,829 102,914 3,315	13,569 34,350 18,371 10,667 252,105 1,921,905 30,029 6,654,623	Piece Goods: British India Penang Dutch Possessions Siam MalayPeninsula(Native)(a)	Pieces. 2,132 13,116 20,811 4,761	12,925 75,038 185,543 42,342 25,340
			China	3,008 1,494 2,945	15,400 27,027
Rubber (see under "Gums," &c.).			Total	48,267	383,615
Sago: Flour: United Kingdom British India Other British Possessions Denmark Gormany Holland Belgium Spain Itally United States Other Foreign Countries	Pikuls. 348,428 20.263 4,593 15,687 7,543 36,687 6,896 17,869 71,147 29,719 4,393	1,135,864 71,576 16,619 60,934 28,505 125,377 20,105 60,751 243,753 111,821 17,989	Spirits: Brandy: Malacca and Penang Dutch Possessions Slam MalayPeninsula(Native) (a) Sarawak Other Countries Total		24,031 65,185 38,064 68,274 27,120 29,744 252,418
Total	562,225	1,893,294	Gin:	'	
Pearl: United Kingdom British India Denmark Germany Siam Other Countries	Pikuls. 32,422 3,658 25,764 19,024 3,992 7,804	150,890 26,107 121,968 80,459 22,206 40,602	British India Dutch Possessions Malay Peninsula(Native)(u) Sarawak Philippine Islands Other Countries	= = = = = -	15,023 45,901 34,644 14,285 18,571 27,713
Total	92,664	442,232			
Salt: Malacca and Penang Dutch Possessions Malay Peninsula(Native)(a) Other Countries	Pikuls. 16,450 250,038 59,080 26,706	10,776 165,939 48,183 18,466	Whiskey: Malacca and Ponang British North Borneo Australia Other British Possessions., Dutch Possessions Siam Malay Peninsula (Native)(a)		13,932 22,146 10,077 15,910 20,644 20,404 105,930
1			Sarawak Other Countries	=	22,928 13,947
Seed: Teel (Sesamo): British Burma	Pikuls, 31,162 9,800 3,603 4,840	178,740 60,249 19,583 28,973	Total Sugar :	Pikuls,	246,218
Total	49,405	287,545	British India Malacca and Penang	28,909 37,486	284,286 269,908
Shell: Matter-o'-Pearl: United Kingdom Hong Kong France Jupan Other Countries	Pikuls. 1,995 305 569 563 150	114,597 18,057 29,165 25,926 10,068	Hong Kong Labuan British North Borneo Dutch Possessions Natunas Islands Siam Malay Peninsula (Native) (a) Sarawak Other Countries	89,215 8,948 4,718 80,355 1,801 109,034 51,054 5,459 1,505	570,101 32,035 34,002 237,059 14,749 819,971 410,746 44,866 12,702
Total	3,582	197,813	Total	363,484	2,681,725
			-		

⁽a) Inclusive of the British Protected States.

⁽b) Inclusive of the French Indo-China Protectorate.



ARTICLES, AND COUNTRIES TO WHICH EXPORTED.	Quantities.	Value.	ARTIOLES, AND COUNTRIES TO WHICH EXPORTED.	Quantities.	Value.
Sugar—cont. Candy: Hong Kong Other British Possessions Siam Other Foreign Countries	Pikuls. 52,701 4,251 2,817 1,651	\$ 623,945 39,823 29,144 17,948	Tin: Unmanufactured: United Kingdom British India Coylon Penang Hong Kong	Pikuls. 202,736 3,336 496 229 3,276	\$ 15,078,167 255,356 37,601 16,560 248,487
Total	61,420	710,860	Canada Russia Germany	1,229 6,440 1,261	89,783 483,358 80,303
Jaggery: All Countries	Pikuls. 123	500	Holland Dutch Possessions France French Possessions (b) Italy Austria-Hungary Siam	2,691 926 46,069 304 17,069 10,508 380	165,960 63,372 3,517,639 24,235 1,307,128 793,220 26,346
Molasses: Dutch Possessions Malay Peninsula(Native)(a) Other Countries	Pikuls. 1,474 2,877 1,334	11,128 12,026 5,597	China Japan United States Other Countries Total	890 6,053 156,412 232 460,587	59,614 448,909 11,787,466 16,604 34,505,113
Total	5,685	28,751			
Tapioca: Flake: United Kingdom Australia Germany France United States Other Countries Total	Pikuls. 43,255 3,109 5,147 37,189 9,136 2,002	314,933 22,803 36,047 256,491 62,578 15,257 708,112	Tobacco and Cigars: British India Malacca and Penang Hong Kong British North Borneo Labuan Australia Dutch Possessions Natunas Islands Siam Malay Peninsula (Native) (a) Sarawak Sulu Archipelago Other Countries		35,791 193,825 17,786 39,787 21,995 12,702 663,835 10,842 77,406 643,112 88,540 10,502 23,664
	,		Total		1,839,787
Flour: United Kingdom Hong Kong Australia United States Other Countries	Pikuls. 15,217 36,036 1,530 3,091 3,742	87,561 228,955 10,770 21,901 20,215	Wood and Timber · Planks : Mauritius British India		57,866 50,743
Peurl: United Kingdom Australia Donmark	Pikuls, 75,218 59,581 7,819	534,284 403,299 52,591	Coylon Hong Kong Other British Possessions Dutch Possessions French , (b) Arabia Siam Malay Peninsula (Native) (a) China Philippine Islands	111111111	57,595 196,032 17,988 166,007 31,364 51,515 274,684 36,438 79,356 41,476
Gormany Bolgium Siam United States Othor Countries	18,484 3,118 3,888 97,861 5,562	120,478 19,961 27,719 689,707 37,588	Philippine Islands Other Foreign Countries Total		1,070,996
Total	271,476	1,885,627	Såndal: Hong Kong	Pikuls. 14,102	155,311
			Other Countries	1,273	14,986
Tea: British India Malacca and Penang Dutch Possessions Siam Malay Peninsula (Native) (a) Other Countries	Pikuls. 308 345 11,449 238 4,410 1,338	11,576 12,635 482,063 9,589 129,760 44,762	Timber: Hong Kong Solangor China Othor Countries	- - - - -	145,669 11,642 113,005 18,392
Total	18,083	690,385	Total	-	288,708

⁽a) Inclusive of the British Protected States.

⁽b) Inclusive of the French Indo-China Protectorate.

QUANTITIES and VALUE of PRINCIPAL ARTICLES (including Bullion and Specie) Exported from Singapore to various Countries during the Year 1900—continued.

ARTICLES, AND COUNTRIES TO WHICH EXPORTED.	Quantities.	Value.	ARTICLES, AND COUNTRIES TO WHICH EXPORTED.	Quantities.	Value.
Bullion and Specie: Bullion: Gold: United Kingdom British India Hong Kong Dutch Possessions Naturns Islands Siam Malay Peninsula (Native) (a) Other Countries Total Specie: Gold: Hong Kong Dutch Possessions Turkey in Europe Philippine Islands Other Countries		\$ 727,025 121,160 72,550 18,844 18,920 12,450 115,970 18,910 1,100,829 50,216 52,866 12,856 66,911 3,238 186,087	Bullion and Specie—cont. Specie—cont. Silror: British India	\$205,55	· ·

Note.—Conversions into £ sterling have been made at the rate of 2s. per dollar.

(a) Inclusive of the British Protected States.

(b) Inclusive of the French Indo-China Protectorate.

No. 9.—Abstract of Meteorological Observations taken at Kandang Kerbau Hospital Observatory (10 feet above sea level), Singapore, during the Year 1900.

	TEMPERATURI	e of the Aik 1	n 1111. Shade.	MEAN HUMIDITY	1) 11
Montus.	Mean Maximum,	Mean Minimum,	Mean.	(Completo Saturation == 100).	Rainfail.
January	Deg, Fahr. 86:6 87:6 88:7 88:8 89:1 88:7 87:9 88:3 88:3 88:3 88:4 86:2 87:3	Deg. Fahr. 78:3 78:7 74:6 75:3 75:8 76:1 75:0 75:6 75:6 74:0 73:5	Deg. Fahr. 78·8 79·3 80·8 81·2 82·0 82·2 81·2 81·6 81·5 81·2 79·0	Per Cent. \$2 \$2 79 \$0 78 78 78 78 78 78 78 79 83 77	Inches. 7.98 4.14 6.78 17.91 6.13 8.53 5.58 9.59 2.42 5.64 12.72 4.11
FOR THE YEAR	88.0	74.8	80.7	79	91.38

STRAITS SETTLEMENTS .- PENANG.

No. 1.—NUMBER and TONNAGE of BRITISH and FOREIGN VESSELS (exclusive of NATIVE CRAFT and VESSELS under 50 Tons) Entered and Cleared at Penang in each of the Years 1898, 1899, and 1900.

						ENTI	ERED.					CLEA	RED.		
	YEAR	rs.		Bri	risii.	Fore	eign.	To	ral.	Bri	risu.	For	eign.	To	ral.
				Vessels.	Tons.	Vessels.	Tons.	Vessels.	Tons.	Vessels.	Tons.	Vessels.	Tons.	Vessels.	Tons.
													'		
1898	•••	•••	•••	2,210	1,424,424	349	456,030	2,559	1.880,454	2,202	1,422,877	353	457,767	2,555	1,880,644
1899	•••	•••	•••	2,088	1,373,709	311	496,395	2,399	1,870,104	2,106	1,377,514	314	495,797	2,420	1,873,311
1900		•••		2,179	1,379,022	388	721,680	2,567	2,100,702	2,184	1,374,116	388	721,680	2,572	2,095,796
						,						•			

Note.-Exclusive of the number and tonnage of Warships, Transports, and Yachts.

No. 2.—Number and Tonnage of Native Craft and Vessels under 50 Tons, Entered and Cleared, with Cargoes and in Ballast at Penang in each of the Years 1898, 1899, and 1900.

				!		ENT	ered.					CLEA	RED.		
	Yea	RS.		WITH C	argoes.	In Ba	LLAST.	То	TAL.	With C	ARGOES.	In Ba	LLAST.	To	ral.
			i	Vessels.	Tons.	Vessels.	Tons.	Vessels.	Tons.	Vessels.	Tons.	Vessels.	Tons.	Vessels.	Tons.
1898				3,861	107,104	358	11,771	4,219	118,875	2,923	90,138	1,363	33,821	4,286	123,962
1899				4,284	115,186	400	11,610	4,681	126,826	3,321	93,086	1,458	37,497	4,774	130,583
1900	•••	•••	••	4,085	121,326	438	12,769	4,523	134,095	3,562	100,192	1,365	42,599	4,927	142,791

No. 3.—Number and Tonnage of Sailing and Steam Vessels of Each Nation (exclusive of Native Craft and Vessels under 50 Tons) Entered and Cleared at Penang during the Year 1900.

N	ATIONA	LITY			ENT	ERED.	CLE	ARED.	
	or Vesse	LS.			Vessels.	Tons.	Vessels.	Tons.	
British					2,179	1,379,022	2,184	1,374,110	
Russian	•••		•••		2	6,524	2	6,52	
Norwegian			•••		. 5	6,034	5	6,034	
Danish	•••		•••		3	6,465	3	6,465	
German		•••			168	877,276	168	377,276	
Dutch					137	106,135	137	106,135	
Spanish					6	18,320	6	18,320	
Italian					13	18,845	13	18,845	
Austro-Hung	garian	•••			26	78,838	26	78,838	
Japanese					26	99,437	26	99,437	
Other	•••		•••		2	3,806	2	3,806	
	Total				2,567	2,100,702	2,572	2,095,796	

Notes.—Exclusive of the number and tonnage of Warships, Transports, and Yachts.

No vessels were returned as Entered or Cleared in ballast at Penang during the year 1900.

The tonnage of Sailing and Steam vessels of each nation entered and cleared cannot be given separately.

No. 4.—NUMBER and TONNAGE of BRITISH and FOREIGN VESSELS (exclusive of NATIVE CRAFT and VESSELS under 50 Tons) Entered and Cleared from and to Each Country, at Penang, during the Year 1900.

		ENTE	ERED.			CLEA	RED.	
COUNTRIES FROM AND TO WHICH ENTERED AND CLEARED.	BRIT	isii.	Fore	IGN.	BRIT	isu.	Fore	ign.
AND CHEALED.	Vessels.	Tons.	Vessels.	Tons.	Vessels.	Tons.	Vessels.	Tons.
United Kingdom	71	189,134	11	22,380	58	167,539	1	1,871
British Possessions: India: Bombay and Malabar (27	70,671	2	4,451	28	71,280	20	43,108
Coast. { Burma Calcutta	141 54	144,884 110,139	4	1,108	104 60	89,859 111,829	3 1	831 3,340
Madras and Coromandel } Coast.	43	74,607	6	5,623	50	85,832	_	_
Ceylon Singapore Malacca Hong Kong Australia	1 261 94 42	2,783 206,168 20,304 85,034	67 — 15 —	15,256 104,214 — 22,629	169 97 41 3	149,857 20,855 83,136 8,860	$-\frac{44}{2}$	5,988 40,528 — 3,000
Russia	2	5,119	_	-	1	3,590	1	3,875
Denmark	-	_	1	3,673	_	-	3	8,638
Germany	-	-	61	195,946	1	2,161	59	220,460
Holland	_	_	5	9,103	-	_	1	3,325
Dutch Possessions	594	96,597	138	83,680	693	135,523	162	109,054
French Indo-China Colony	1	941	1	996	3	3,575		_
Austria-Hungary	-		13	41,055	-	-	1	2,744
Arabia	2	1,754	_	_	3	3,009	_	_
Sium	109	17,491	1	2,489	103	15,806	2	1,997
Malay Peninsula (Native) (a)	622	91,977	-		622	92,672	_	-
China	74	135,677	2	4,501	82	146,096	3	7,122
Japan	38	119,862	56	203,719	66	172,329	74	242,074
Philippine Islands	2	4,138			3	5,219	G	16,582
America	1	1,742	1	857	2	5,086	3	7,143
TOTALS OF BRITISH AND SOF FOREIGN.	2,179	1,379,022	388	721,680	2,184	1,374,116	388	721,680
TOTAL Vessels		2,100	,567 702			2,095	572 796	

Notes.—Exclusive of the number and tonnage of Warships, Transports and Yuchts. No vessels were returned as Entered or Cleared in ballast at Penang during the year 1900.

(a) Inclusive of the British Protected States.

No. 5.—Total Value of the Imports and Exports (including Bullion and Specie) at Penang, distinguishing Foreign Trade and Trade between the Settlements, during each of the Years 1898, 1899 and 1900.

					IMPORTS.		Exports.			
	YEARS,		Foreign Trade.	Trade between the Settlements.	Total.	Foreign Trade.	Trade between the Settlements.	Total.		
1898			{\$ {£	56,622,870 5,426,358	2,552,703 244,634	59,175,573 5,670,992	52,302,682 5,012,340	3,353,091 321,338	55,655,773 5,333,678	
1899		•••	{\$	66,680,408 6,482,818	2,397,963 233,135	69,078,371 6,715,953	58,425,516 5,680,258	2,998,592 291,530	61,424,108 5,971.788	
1900			{\$	68,325,605 6,832,560	2,894,807 289,481	71,220,412 7,122,041	62,798,857 6,279,886	3,334,308 333,431	66,133,165 6,613,317	

Note.—Conversions into £ sterling have been made at the rate of 1s. 11d, per dollar in 1898, 1s. $11\frac{1}{3}d$, in 1899 and 2s, in 1900.

No. 6.—Total Value of Imports and Exports (including Bullion and Specie) at Penanc from and to each Country during the Year 1900.

Con	UNTRIE	s.				Imports.	Exports.
Foreign Trade:							
United Kingdom			•••	•••		\$ 5,700,354	\$ 21,353,300
British Possessions :							
India :					ľ		
Calcutta		•••	•••			4,437,941	2,089,359
Bombay and	Malaba	r Coas	st			6,266,759	504,833
Madras and C	oromai	idel C	loast			1,825,357	352,022
Burma		•••		•••		5,262,664	1,335,836
Ceylon						101,358	278,395
Hong Kong		•••				10,173,373	4,424,596
Other	•••		•••	•••		4,144	_
Total Br ing Pro	ITISH E	POSSES RATES	ssions s)	(EXCL	nd-}	28,071,896	8,985,041
Russia		•••		•••		336,000	86,794
Germany				•••		1,920,296	751,273
Holland	•••			•••		337,828	130,004
Dutch Possessions	•••			•••		5,952,951	9,778,685
Belgium :	•••		•••	•••		273,992	280,649
France	•••		•••	•••		93,340	815,066
French Possessions	(a)		•••	•••		667,328	207,271
Spain	•••			•••		1,000	138,668
Italy			•••	•••		312,914	537,742
Austria-Hungary	•••		•••	•••		202,407	356,945
Turkey (in Europe	and Asi	ia)		•••		- 1	41,670
Siam			•••			4,572,611	1,479,556
Malay Peninsula (N	ative)	(b)		•••		18,688,428	9,864,361
China			•••			603,715	1,182,770
Japan	•••	•••	•••	•••		260,132	84,016
Philippine Islands	•••		•••	•••		25,980	_
United States	•••		•••	•••		301,403	6,701,962
Other Foreign Cour	itries	•••	•••				23,084
				,	\$	68,325,605	62,798,857
TOTAL IN	Fore	ign I	l'rade	{	£	6,832,560	6,279,886
TRADE BETWEEN T	не Ѕет	TLEM	ients :	,		2,894,807	3,334,308
Singapore, Din	dings, a	nd M	alacca	}	£	2,814,807	338,431
Total in Foreig	у Толг	NE AN	ייי או ח	BADE (\$	71,220,412	66,183,165
BETWEEN THE S	ETTLE	MENTS	5	, (æ	7,122,041	6,613,317

Note.—Conversions into £ sterling have been made at the rate of 2s. per dollar. •

⁽a) Inclusive of the French Indo-China Protectorate. (b) Inclusive of the British Protected States,

No. 7.—QUANTITIES and VALUE of PRINCIPAL ARTICLES (including BULLION and SPECIE) IMPORTED into PENANG from VARIOUS COUNTRIES during the Year 1900.

Apparel, Hosiery, and Millinery: United Kingdom British India Singapore Hong Kong Germany Austria-Hungary China Other Countries Total Areca Nuts: British Burma Singapore, Dindings, and Malacca. Dutch Possessions Malay Peninsula (Native) (a) Total Bacon and Hams: United Kingdom Singapore Hong Kong Total Beer and Ale (see "Malt Liquor").	Pikuls. 170 9,790 158,430 9,046 177,436	Value. \$ 220,057 29,626 56,478 404,859 229,325 10,468 13,090 12,530 26,106 12,550 1,015,089 1,700 47,945 729,704 44,039 \$23,888	ARTICLES, AND COUNTRIES WHENCE IMPORTED. Cotton—cont. Piece Goods: Plain: United Kingdom Hong Kong Germany Total Dyed: United Kingdom British India Total Dyed: United Kingdom British India Singapore Hong Kong Germany Total Total Dyed: United Kingdom British India Singapore Hong Kong Germany Holland Total Total Total	Pieces. 635,457 23,902 41,295 4,900 32,687 10,012 8,673 756,926 Pieces. 208,070 133,142 228,873 92,668 37,751 10,900 116,978 8,317 636,699	Value. \$ 1,364,358 41,718 167,503 11,700 66,920 24,090 13,541 1,689,830 469,541 362,865 51,904 244,994 96,010 21,785 99,880 19,160 1,365,669
Millinery: United Kingdom British India Singaporo Hong Kong Germany Belgium Austria-Hungary Ohina Japan Other Countries Total Areca Nuts: British Burma Singaporo, Dindings, and Malacca. Dutch Possessions Malay Peninsula (Native) (a) Total Bacon and Hams: United Kingdom Singaporo Hong Kong Total Beer and Ale (see "Malt Liquor").	Pikuls. 170 9,790 158,430 9,046	220,057 29,626 56,478 404,859 229,325 10,468 13,090 12,530 26,106 12,550 1,015,089 1,700 47,945 729,704 44,039 823,888	Piece Goods: Plain: Plain: United Kingdom British India Singapore Hong Kong Germany Total Dyed: United Kingdom British India Singapore Hong Kong Germany Holland Singapore Hong Kong Germany Holland Italy Total Printed:	635,457 23,902 41,295 4,900 32,687 10,912 8,673 756,926 Pieces, 208,070 133,142 28,873 92,668 37,751 10,990 116,978 8,317 636,699	1,364,358 41,718 107,503 11,700 66,920 24,990 13,541 1,689,830 469,541 362,865 51,904 244,994 96,010 21,785 99,880 19,160
Areca Nuts: British Burma Singapore, Dindings, and Malacca. Dutch Possessions MalayPeninsula (Native)(a) Total Bacon and Hams: United Kingdom Singapore Hong Kong Total Beer and Ale (see "Malt Liquor").	170 9,790 158,430 9,046	1,700 47,945 729,704 44,039 823,888	United Kingdom British India Singapore Hong Kong Germany Holland Italy Other Countries Printed:	208,070 138,142 28,873 92,668 37,751 10,900 116,978 8,317	362,365 51,904 244,994 96,040 21,785 99,880 19,160
British Burma	170 9,790 158,430 9,046	47,945 729,704 44,039 823,888 10,546 873	United Kingdom British India Singapore Hong Kong Germany Holland Italy Other Countries Printed:	208,070 138,142 28,873 92,668 37,751 10,900 116,978 8,317	362,365 51,904 244,994 96,040 21,785 99,880 19,160
Bacon and Hams: United Kingdom Singapore Hong Kong Total Beer and Ale (see "Malt Liquor").	177,436 ————————————————————————————————————	10,546 873	Printed:		1,365,669
United Kingdom Singaporo Hong Kong Total Beer and Ale (see "Malt Liquor").	=	873		Plane	
Liquor"). Bran :		31,278 42,697	United Kingdom British India Singaporo Germany Austria-Hungary Italy	Picces. 115,424 18,208 8,252 20,318 13,630 2,060	297,082 35,565 40,632 37,290 22,650 5,000
Liquor"). Bran :			Total	177,917	438,219
Singapore	Pikuls. 206,012 194 206,206 Tons. 5,997	376,568 800 377,368	Cotton Sarongs, Slendangs, and Kains (Native Waist - Cloths, Petticoats, &c.): United Kingdom	Corges.(b) 6,876 21,200 8,265 1,880 1,986 15,785 4,349 839	64,569 672,215 147,804 18,660 21,174 498,165 63,720 9,510
Singapore	13	505	Total,	61,130	1,495,817
Total	6,010	65,235			<u> </u>
Copra: British Burma Malacca and Dindings Dutch Possessions Siam	Pikuls, 1,962 2,146 41,458 478	10,380 14,782 208,456 2,863	Curry Stuffs: British India Perak Other Countries Total Earthenware:		72,125 23,869 11,769 107,763
Perak	3,061	16,248	United Kingdom Singapore	_	69,656 16,371
Total	49,105 Pikuls.	252,670	Hong Kong Germany Holland Belgium Other Countries	= = =	86,666 81,167 18,800 18,710 10,591 4,256
Singapore and Dindings Sumetra MalayPeninsula (Native) (a)	70 1,158 5,180	2,023 21,480 91,387	Total	_	250,717
1	6,408	91,387	Flowers Cooks and Marrie		
Cotton: Raw: British Burma Other Countries	Pikuls. 291 1,419	6,396 9,041	Fanoy Goods and Toys: United Kingdom British India Singapore Hong Kong Germany Other Countries	= = = = =	126,182 15,919 11,204 46,620 25,770 14,397
Total	1,713	15,437	Total	_	240,092

⁽a) Inclusive of the British Protected States.(b) A corge is equal to a score.

4

QUANTITIES and VALUE of PRINCIPAL ARTICLES (including BULLION and SPECIE) IMPORTED into PENANG from VARIOUS COUNTRIES during the Year 1900—continued.

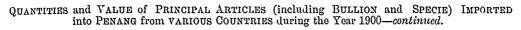
ARTICLES, AND COUNTRIES WHENCE IMPORTED.	Quantities.	Value.	ARTICLES, AND COUNTRIES WHENGE IMPORTED.	Quantities.	Value.
Fireworks: Hong Kong Other Countries Total	-	\$ 270,243 1,560 271,803	Gums, &c: Bornes and India Rubber: British Burma Singapore Dutch Possessions	Pikuls, 409 15 918	\$ 80,350 4,000 116,340 200,690
Fish: Dried and Salted: British Burnn Ceylon Singapore, Dindings, and and an and an and an and an an an an an an an an an an an an an	Pikuls. 12,271 934 4,939 8,086 13,686 18,619 3,441	33,937 26,654 30,843 349,900 86,837 76,975 15,107	Gutta Percha: British Burma Singapore Dutch Possessions Malay Peninsula(Native)(a) Total	Pikuls. 13 153 6,448 176 6,790	1,300 25,700 846,145 20,993 894,138
Total Fishmaws: British India Hong Kong	Pikuls. 1,473 270	80,337 24,098	Gunnies: British India Singapore Other Countries Total	=	345,707 21,445 20,310 387,462
Other Countries Total Flour : Wheat : Hong Kong	172 1,915 ————————————————————————————————————	19,885 124,320 ————————————————————————————————————	Hides: **Raw:* British India Hong Kong Dutch Possessions Malay Peninsula(Native)(a) Other Countries	Pikuls, 1,110 9,919 1,529 2,467 478	19,435 347,680 34,460 43,550 9,932
Other Countries Total :	113,720	666,904	Total	15,503	155,057
Fruits and Vegetables: Fruits: Dried and Preserved: British India Singapore Hong Kong Other Countries	-	27,886 16,321 120,179 13,333	Ironware, Hardware, and Cutlery: United Kingdom Singapore Hong Kong Germany Belgium Austria-Hungary Other Countries		503,850 51,015 37,976 158,217 35,305 17,210 28,997
Vegetables: Preserved: Hong Kong China Other Countries		162,015 11,540 22,188	Lard: Singapore Hong Kong Other Countries	Pikuls. 224 11,715 1,663 1,042	4,884 249,416 37,940 22,970
Grain and Pulse: Beans and Peas: British India Singapore Hong Kong Foreign Countries Total	Pikuls. 16,952 2,492 55,617 267 76,328	66,844 11,215 291,578 1,128	Total Live Stook : Cattle : British India Siam Malay Poninsula(Nativo)(a) Other Countries	No. 4,802 2,881 2,801 113	327,720 111,840 88,872 6,100
Paddy: Malay Peninsula(Native)(a) Other Countries Total	Pikuls. 109,776 2,893 112,669	222,858 6,050 228,903	Swine: Siam Other Countries	Nv. 21,089 483 21,572	281,877 6,253 287,630
Rica: British Burma Singaporo French India Malay Peninsula(Nativo)(a) Other Countries	Pikuls. 1,015,941 34,301 2,688 64,070 4,400	3,753,820 162,311 15,392 233,024 18,843 4,183,390	Machinery: United Kingdom Singapore Germany Other Countries		229,904 17,429 27,508 12,157

⁽a) Inclusive of the British Protected States.

QUANTITIES and VALUE of PRINCIPAL ARTICLES (including BULLION and SPECIE) IMPORTED into PENANG from VARIOUS COUNTRIES during the Year 1900—continued.

ARTICLES, AND COUNTRIES, WHENCE IMPORTED.	Quantities.	Value.	ARTICLES, AND COUNTRIES WHENCE IMPORTED.	Quantities.	Value.
Malt Liquor: United Kingdom Germany Other Countries	Dozens. 37,289 112,699 4,364	\$ 134,113 340,102 19,818	Paper and Paperware: United Kingdom British India Hong Kong Gormany	<u>-</u> -	\$ 87,453 9,982 383,194 12,732
Total	154,352	494,033	Belgium Austria-Hungary China	1 - 1	16,440 38,530 111,364
Matches: Singapore Hong Kong Japan Other Foreign Countries	1111	11,280 224,485 20,394 9,370	Other Countries Total	-	6,143
Total	مدن	265,529	Perfumery: United Kingdom	_	57,910 23,076
Medicines: United Kingdom Hong Kong Other Countries	111	18,171 589,351 19,529	Singapore Hong Kong Germany Other Countries	=	10,640 34,425 15,699
Total		622,051	Pepper:		
Milk, Condensed: United Kingdom Belgium Italy		16,868 18,819 120,510	Black: Dutch Possessions Siam Malay Peninsula (Native) (a)	Pikuls. 56,610 15,341 3,255	1,611,194 383,815 76,907
Other Countries		14,685	Total	75,206	2,071,416
Total		170,882	Precious Stones: British Burma Singapore	_	396,900 700
Nutmegs: Singapore Dutch Possessions	Pikuls. 207 3,132	7,100 121,800	Total	_	397,600
Total	3,839	128,900	Provisions: Fresh and Salted (exclud-		
Oilman's Stores: United Kingdom Hong Kong Gormany China United States Other Countries	 	58,551 53,959 • 27,805 15,848 24,495 22,035	ing "Bacon and Hams"): United Kingdom Singapore Hong Kong Germany Malay Poninsula (Nativo) (a) China United States Other Countries		55,026 43,110 903,988 122,625 25,800 58,359 60,294 21,652
Total		202,698	Total	-	780,854
Oils: Cocoa-nut: Coylon Singapore Other Countries	Pikuls, 1,980 11,836 418	20,400 147,270 4,949	Rattans: Dutch Possessions Malay Peninsula (Native) (a) Other Countries	Pikuls. 15,131 4,151 1,606	139,186 25,226 9,837
Total	14,234	172,619	Total	20,888	174,249
Petroleum: British Burma Russia Dutch Possessions United States		26,680 336,000 910,962 148,000	Rubber (see under "Gums," &c.). Silk: Raw: British Burma	. Pihuls.	6,500
Total		1,421,642	Hong Kong	90	36,000 42,500
Opium (except Opium Dross) : British India		3,287,265	Picce Goods:	Pieces. 4,794	21,840
Singthore Hong Kong	=	618,908 22,216	Hong Kong Other Countries	83,797 1,591	619,342 10,015
Total	_	3,928,389	Total	90,182	650,697

(a) Inclusive of British Protected States.



ARTIOLES, AND COUNTRIES WHENCE IMPORTED.	Quantities.	Value.	ARTICLES, AND COUNTRIES WHENCE IMPORTED.	Quantities.	Value.
Silk Sarongs, Slendangs, and Kains (Native Waist Cloths, Petticoats, &c.): British India Singapore Foreign Countries	Corges. (b) 2,073 403 172	\$ 88,474 11,620 6,660	Tobacco: Cigars: United Kingdom British India Singapore Hong Kong Japan	= =	\$ 11,105 67,909 16,318 25,870 35,806
Total	2,648	106,754	Philippine Islands United States Other Countries		19,980 13,835 24,449
Spirits: Brandy, Gin, and Whiskey: United Kingdom Singapore Germany Holland France Other Countries	-	214,816 21,989 29,160 69,065 64,152 1,550	Other: United Kingdom British India Singapore Hong Kong Unter Possessions Other Foreign Countries	Pikuls. 768 3,884 1,295 13,463 647 13,002 102	215,272 - 110,216 47,926 40,486 404,027 40,505 787,996 5,281
Sugar: United Kingdom Singaporo Hong Kong Germany Austria-Hungary Perak and Kedah	Pikuls. 3,420 5,034 14,269 2,548 5,650 200,409	34,935 40,552 122,311 21,030 45,755 878,526	Total Umbrellas : Hong Kong China Japan	33,161 — — —	1,436,437 101,226 12,086 16,175
Total	231,330	1,143,109	Other Countries Total		19,258
Candy: All Countries	Pihuls. 48	728	Wine (all kinds): United Kingdom Singapore Gormany Holland	= =	35,566 21,375 68,473 39,652
Jaggery: Malacca	Pikuls. 121	1,609	Other Countries Total	=	186,577
Molasses: All Countries	Pikuls. 1,087	3,724	Bullion and Specie: Bullion: Gold: Singaporo Hong Kong	<u> </u>	8,000 1,982,350
Tea: Coylon Singapore Hong Kong Ohina Japan	Pikuls. 259 371 16,112 495 1,284	15,957 10,300 452,428 26,774 53,650	Total Specie: Gold: Hong Kong Other British Possessions		1,990,850 48,550 7,050
Other Countries Total	18,632	3,110 562,219	Total		55,600
Tin : Ore: MalayPeninsula(Nativo)(a)		962,883	Silver: United Kıngdom British India Singapore Hong Kong Dutch Possessions Other Countries	——————————————————————————————————————	222,600 6,093,146 199,050 250,000 32,964 18,620
Unmanufactured: British Burma Siam MalayPeninsula(Native)(a)	Pihuls. 1,403 47,266 213,498	122,205 3,582,596 15,810,668	Total		6,816,380
Total	262,167	19,015,469	TOTAL VALUE OF PRIN- CIPAL AND OTHER ARTICLES IMPORTED	\$71,25 .£ 7,12	ì

Note.—Conversions into £ storling, have been made at the rate of 2s, per dollar.

(a) Inclusive of the British Protested States,
(b) A corge is equal to a score.

11541--1

No. 8.—QUANTITIES and VALUE of PRINCIPAL ARTICLES (including BULLION and Specie) Exported from Penang to various Countries during the Year 1900.

			IS COUNTRIES during the		
ARTIOLES, AND COUNTRIES TO WHICH EXPORTED.	Quantities.	Value.	ARTICLES, AND COUNTRIES TO WHICH EXPORTED.	Quantities.	Value.
Apparel, Hosiery, and Millinery: British India Dutch Possessions Malay Peninsula (Native) (a) Other Countries Total	-	\$ 35,451 79,679 106,659 34,487 256,276	Copra: British Possessions Russia	Pikuls. 1,301 12,606 24,355 6,723 60,650 20,175 1,683 5,464	\$ 10,217 86,794 164,519 44,836 420,418 132,549 12,000 44,500
Areca Nuts: British India	Pikuls. 196,586 6,554 8,358 15,909 456	1,206,369 51,812 50,440 116,658 2,205 1,427,484	Total Cotton: Piece Goods: Plain: British India Singapore Dutch Possessions Malay Peninsula (Native) (a)	Pieces. 22,631 16,662 274,077 29,092	915,893 69,800 45,746 636,476 70,231
Bacon and Hams : All Countries		1,902	Other Foreign Countries Total	2,405 344,867	5,212 827,465
Bark, Mangrove : Hong Kong China Other Countries Total	Pihuls. 113,489 6,363 7,542 127,394	179,042 11,550 4,655 195,247	Dyed: British Burma Singapore Hong Kong Dutoh Possessions Siam Malay Peninsula (Native) (a) Other Countries	Pieces, 11,827 20,263 3,084 391,141 25,854 72,089 693	23,869 51,427 12,980 551,936 43,914 150,462 1,891
Beer and Ale (see "Malt Liquor").	Pikuls.		Total Cotton Sarongs, Slendangs, and Kains (Native Waist Cloths and Petticoats):	524,451 Corges.(b)	836,479
Singapore, Dindings, and Malacca. Hong Kong Dutch Possessions Siam Malay Peninsula (Native) (a)	46,189 11,697 54,206 16,571 79,265	79,784 23,420 83,458 27,254 119,877	Dutch Possessions Siam Other Countries Total	2,507 1,257 835 4,099	130,900 19,405 6,263 156,568
Total =	207,928	333,293	Curry Stuffs : British Burma Singaporo and Malacca Dutch Possessions Siam	<u>-</u>	117,963 191,730 46,486 441
British Burma Hong Kong Other Countries Total	=	157,272 11,450 8,077	Malay Peninsula (Native) (a) Total		27,305 828,825
Coffee: British India Other British Possessions Germany Dutch Possessions United States Other Foreign Countries	Pikuls. 537 758 916 920 4,256 635	12,508 12,350 19,567 17,645 98,917 14,554	Fish: Dried and Salted: British Burna Singapore and Malacea Hong Kong Dutoh Possessions Siam Malay Peninsula (Načive) (a) China	Pikuls. 7,445 7,572 21,341 13,464 777 3,510 1,205	38,108 46,574 118,017 135,784 9,199 35,906 8,537 392,155
Confectionery: British Burma Dutch Possessions Malay Peninsula (Native)(a) Total	=	1,951 232,831 45,794 280,576	Fishmaws: United Kingdom Hong Kong Other Countries	Pikuls. 1,758 75 47	326,770 10,030 3,806 340,606
ļ-			=		

⁽a) Inclusive of the British Protected States,(b) A corge is equal to a score.



QUANTITIES and VALUE of PRINCIPAL ARTICLES (including Bullion and Specie) Exported from Penang to various Countries during the Year 1900—continued.

ARTICLES, AND			ARTICLES, AND		
COUNTRIES TO WHICH EXPORTED.	Quantities.	Value.	COUNTRIES TO WHICH EXPORTED.	Quantities.	Value.
Flour, Wheat:	Pikuls.	\$	Lard:	Pikuls.	\$
Dutch Possessions	21,353	135,090	British Possessions	622	11,969
Siam Malay Peninsula (Native) (a)	2,947 20,636	21,385 119,711	Dutch " Siam	3,355 890	68,973 17,800
Other Countries	629	4,461	Malay Peninsula(Native)(a)	7,382	109,267
Total	45,565	280,647	Total	12,249	208,009
Frain and Pulse: Peas and Beans:			Live Stock :		
Hong Kong	6,629	23,016	Cattle:	No.	
Dutch Possessions Siam	7,520 2,978	35,885 13,964	Singapore Dutch Possessions	166 1,803	7,170 115,269
Malay Peninsula (Native) (a)	16,673	69,274	MalayPeninsula(Native) (a)	2,119	139,518
Other Countries	998	5,301	Total	4,088	261,957
Total	34,798	147,440			
			Pouttry: Dutch Possessions	Dozens. 21,706	91,463
Paddy:	Pikuls.	10 175	Malay Peninsula (Native) (a)	38,275	225,737
Singapore and Malacca Hong Kong	3,062 49,796	10,175 126,707	Total	59,981	317,200
French India	35,263 9,599	57,469 23,132			
Malay Peninsula (Native) (a) Other Countries	8,449	23,132 18,293	Swine:	No.	
	106,169	235,776	Dutch Possessions	3,620	71,641
Total	100,100	200,110	Perak	15,186	286,903
Rice:	Pikuls.		Total	18,806	358,544
United Kingdom	38,787	136,069			
British India Ceylon	6,834 51,417	26,931 225,885	Mace:	Pikuls.	
Singapore, Dindings, and (132,273	498,100	United Kingdom	305	28,475
Malacca } Hong Kong	182,011	693,141	British India United States	469 901	43,528 74,420
Dutch Possessions	625,190	2,472,167	Other Foreign Countries	65	5,856
Siam Malay Peninsula (Native) (a)	58,928 451,565	233,761 1,801,713	Total	1,740	152,279
China	15,932	67,089	Total	1,710	102,210
Japan Other Countries	3,371 56	13,560 277			
Total	1,561,364	6,168,693	Malt Liquor: Dutch Possessions	Dozone. 97,270	302,520
Total	1,001,001	0,100,000	Malay Poninsula (Native)(a)	34,297	122,935 5,323
~			Other Countries	1,785	
Gums, &c.: Bornco and India Rubber:	Pikuls.		Total	133,352	430,778
United Kingdom	5,661 144	526,627 16,482			
Other Countries		\ 	Matches:		40.910
Total	5,805	543,109	British India Dutch Possessions	=	42,318 19,937
			Malay Peninsula (Native)(a)	_	122,478
Gutta Poroha:	Pikuls.		Sulu Archipelago Other Countries	_	36,916 9,817
Singapore	6,976	1,114,410	Total		231,496
Hides:					
Raw and Tanned: United Kingdom	Pikuls. 8,893	257,048	Medicines :		00 000
Hong Kong	1,914	61,185	British India Hong Kong	=	23,626 23,680
Germany Dutch Possessions	1,304 369	37,892 12,308	Sumatra	l –	12,094
Turkey	905	32,870	Malay Peninsula (Native) (a) Other Countries	1 =	109,864 5,892
Malay Peninsula (Native) (a)	295 1,270	13,906 55,200			
Other Countries	662	19,453	Total		175,156
Total	(b) 15,622	492,857	Nutmegs:	Pikuls.	
Ironware, Hardware, and			United Kingdom	1,117	84,450
Cutlery:	_	43,663	British India Singapore	1,521 178	49,440 11,650
Dutch Possessions Malay Peninsula (Native) (a)	=	33,111	United States	3,603	209,635
Other Countries		12,319	Other Countries	412	13,977
Total	i .	89,093	Total	6,831	369 152

(a) Inclusive of the British Protected States.

(b) Sio in original.

11541--1

QUANTITIES and VALUE of PRINCIPAL ARTICLES (including Bullion and Specie) Exported from Penang to Various Countries, during the Year 1900—continued.

ARTIOLES, AND COUNTRIES TO WHICH EXPORTED.	Quantities.	Value.	ARTICLES, AND COUNTRIES TO WHICH EXPORTED.	Quantities.	Value.
Oils: Cocoa-nut: Dutch Possessions Malay Peninsula (Native) (a) Other Countries Total	Pikuls. 13,304 4,747 872 18,923	\$ 176,154 66,025 11,671 253,850	Sago: Flour and Pearl: British India Ceylon Singapore Hong Kong Other Countries	Pikuls. 50,453 3,884 15,865 11,121 2,159	\$ 308,100 23,381 109,426 69,945 16,872
			Total	83,482	527,724
Petroleum: Hong Kong Other British Possessions Dutch Possessions Siam Malay Peninsula (Native) (a) Total	- - - -	217,000 5,734 141,305 33,156 272,394 669,589	Shell: Nother-o'-Pearl and Green Shail: United Kingdom Hong Kong Frunce Other Countries Total	·	37,083 12,900 58,310 6,707
Opium (except Opium Dross): Singapore Hong Kong Dutch Possessions Siam Malay Peninsula (Nativo) (a) China	- - - - - -	71,650 81,195 308,429 431,475 2,222,288 190,938	Spirits: Brandy, Gin and Whiskey: Dutch Possessions Malay Peninsula(Native)(a) Other Countries Total	· - · · · · · · · · · · · · · · · · · ·	123,462 144,564 21,098 289,124
Pepper: Black: United Kingdom British India Ceylon Singapore Hong Kong Germany Austria-Hungary Ohina United States Other Countries	Pikuls, 22,332 6,646 622 3,717 7,347 3,723 6,490 787 19,634 72,256	581,713 217,323 17,767 101,866 219,520 104,314 206,810 22,550 514,822 26,796	Sugar: United Kingdom British India Singapore Hong Kong Dutch Possessions Siam Malay Peninsula(Native)(a) Japan Other Countries Total	3,462	468,253 343,033 182,975 608,017 305,928 50,983 204,155 13,956 18,588
White: United Kingdom British India Singapore Hong Kong Germany Belgium France	Pikuls. 21,215 419 355 476 6,234 1,857 1,013	909,747 20,347 15,780 23,070 278,829 80,989 46,500	Candy: All Countries Jaggery: All Countries	Pikuls.	2,402
Italy Austria-Hungary United States Other Foreign Countries Total	758 1,794 3,015 316	32,729 76,864 127,675 14,785	Molasses: Dutch Possessions Other Countries Total	Pikuls. 6,959 802 7,761	9,552 1,777 11,329
Precious Stones: Hong Kong		260,800	Tapioca : Flake : United Kingdom France	Pikuls. 30,533 15,097	194,072 109,847
Provisions: Fresh and Salted (see also "Bacon and Hams"): British India Dutch Possessions Siam		99,747 259,426 68,806	Other Countries Total	3,445	23,592 327,511
Malay Peninsula (Native) (a Other Countries Total		256,112 12,646 696,787	Flour: United Kingdom Hong Kong Germany Other Countries	3,172 4,456 5,776	453,559 14,070 10,469 23,084
Rubber (see under "Gums,"			Total	214,440	501,182

⁽a) Inclusive of the British Protected States.

⁽b) Sio in original.

1

QUANTITIES and VALUE of PRINCIPAL ARTICLES (including Bullion and Specie) Exported from Penang to various Countries, during the Year 1900—continued.

ARTICLES, AND COUNTRIES TO WHICH EXPORTED.	Quantities.	Value.	ARTICLES, AND COUNTRIES TO WHICH EXPORTED.	Quantities.	Value.
Tapioca—cont. Pearl: United Kingdom Singapore Germany United States Other Countries	Pikuls. 20,467 11,779 11,779 8,127 2,494 2,544 45,411	\$ 149,786 84,525 61,944 18,904 18,966	Tobacco—cont. Other: British India Singapore, and Malacca Hong Kong Dutch Possessions Siam Malay Peninsula(Native)(a) Other Countries	Pikuls. 1,447 694 4,094 3,757 986 6,746 12	\$ 53,698 17,813 42,985 124,900 36,518 186,330 280
			Total	(b) 17,745	462,524
Tea: British India Dutch Possessions Malay Peninsula(Native)(a) Other Countries Total	Pikuls. 2,257 2,781 11,579 337	56,385 73,651 150,706 9,357 290,099	Bullion and Specie: Bullion: Gold: British Burma Hong Kong Foreign Countries	-	11,250 67,400 3,720
			Total	-	82,370
Tin: \[\langle \text{Immanufactured} : \] \[\text{United Kingdom} \] \[\text{British India} \] Singapore \] Hong Kong \] Holland \] Holland \	Pikuls. 227,109 9,617 4,327 14,652 420 1,261 1,682 2,203 6,301	17,013,808 778,842 318,943 1,231,987 34,000 100,700 136,244 165,800 485,136	Specie: Gold: Sumatra Other Countries Total	-	21,480 5,450 26,930
Austria-Hungary China United States Other Countries	420 7,951 74,699 268	29,001 651,036 5,632,930 19,571	Singapore, Dindings, and } Malacca } Hong Kong	1 1	11,380 19,000
Total	350,905	26,597,998	Dutch Possessions Siam Malay Peninsula(Native)(a) China	-	1,426,830 277,510 1,608 562 197,500
	· · · · · · · · · · · · · · · · · · ·		Other Countries	_	5,162
Tobacco: Cigars: Dutch Possessions	_	9,839	Total	_	3,545,944
Malay Peninsula (Native) (a) Other Countries	<u> </u>	14,938 9,531	TOTAL VALUE OF (PRINCIPAL AND)	\$66,13	3,165
Total		31,308	OTHER ARTIOLES EXPORTED.	£6,61	3,317

Note.—Conversions into £ sterling have been made at the rate of 2s, per dollar.

(a) Inclusive of the British Protected States.

(b) Sio in original.

No. 9.—Abstract of Meteorological Observations taken at Penang (20 feet above sealevel), during the Year 1900.

	' Months.					TEMPERATUR	E OF THE AIR I	N THE SHADE,	MEAN HUMIDITY (Complete	Rainfall.
dionths.			Mean Maximum.	Mean Minimum.	Mean.	Saturation = 100).	KAISEAIII,			
						Deg. Fahr.	Deg. Fahr.	Deg. Fahr.	Per Cent.	Inches.
January February March April May June July August September October November December			90·9 91·0 92·0 90·9 90·9 90·3 80·9 80·6 90·5	73·1 74·4 75·2 73·9 75·1 73·9 73·1 73·0 73·5 73·4 73·3	79·8 81·2 80·9 81·9 80·3 81·1 79·5 79·5 79·1 80·4 80·0 80·4	77 73 76 76 78 77 79 79 80 79 80	2·52 4·00 7·38 5·69 11·66 3·19 14·09 17·32 18·33 7·54 4·07 0·96			
			For	THE	YEAR	90.2	7,3.9	80.3	77	96:75

11541-1

B 6

STRAITS SETTLEMENTS .- MALACCA.

No. 1.—NUMBER and TONNAGE of BRITISH and FOREIGN VESSELS (exclusive of NATIVE CRAFT) ENTERED and CLEARED, at MALACCA, in each of the Years 1898, 1899, and 1900.

		-		ENTE	RED.					CLEA	RED.		
YEA	RS.	Brit	rish.	Fori	eign.	Ton	ral.	Brit	eish.	Fore	EIGN.	Tot	ral.
		Vessels.	Tons.	Vessels.	Tons.	Vessels.	Tons	Vessels.	Tons.	Vessels.	Tons.	Vessels.	Tons.
1898 1899 1900		 1,422 1,393 1,450	288,678 288,275 293,679	81 87 51	17,902 20,436 7,756	1,503 1,480 1,501	306,580 308,711 301,435	1,422 1,393 1,450	288,678 288,275 293,679	81 87 51	17,902 20,436 7,756	1,503 1,480 1,501	306,580 308,711 301,435

Note.—Exclusive of the number and tonnage of Warships, Transports, and Yachts.

No. 2.—Number and Tonnage of Native Craft Entered and Cleared with Cargoes and in Ballast, at Malacca, in each of the Years 1898, 1899, and 1900.

				ENTE	RED.					CLEA	RED.		
Yr	ARS.	WITH C	ARGOES.	In Ba	LLAST.	Тот	AL.	WITH C	ARGOES.	In Bai	LLAST.	Тот	AL.
		Vessels.	Tons.	Vessels.	Tons.	Vessels.	Tons.	Vessels.	Tons.	Vessels.	Tons.	Vessels.	Tons.
1898 1899 1900		 1,316 1,337 1,235	21,832 20,897 22,926	494 359 369	5,315 4,795 4,558	1,810 1,696 1,604	27,147 25,692 27,484	1,376 1,349 1,197	21,352 20,221 18,502	438 354 334	5,823 5,512 5,153	1,814 1,703 1,531	27,175 25,733 28,655

No 3.—Number and Tonnage of Vessels of Each Nation (exclusive of Native Craft, Entered and Cleared, at Malacca, during the Year 1900.

					ENTE	RED.					CLEA	RED.		
NATION VES	ALITY SELS.	OF	With C	ARGOES.	In Bai	LLAST.	Тот	AL.	WITH C	ARGOES.	In Bai	LLAST.	Tor	ML.
			Vessels.	Tons.	Vessels.	Tons.	Vessels.	Tons.	Vessels.	Tons.	Vessels.	Tons.	Vessels.	Tons.
British	,		1,450	293,679	-	_	1,450	293,679	1,450	293,679	_	_	1,450	293,679
Dutch			12	1,692	_	_	12	1,692	12	1,692	-	_	12	1,692
Italian			38	6,050	_	_	38	6,050	38	6,050	-	_	38	6,050
Malay		•••	-	_	1	14	1	14	_	_	1	14	1	14
Тота	ն		1,500	301,421	1	14	1,501	301,435	1,500	301,421	1	14	1,501	301,435

Notes.—Exclusive of the number and tonnage of Warships, Transports and Yachts,
There were no sailing vessels entered or cleared at Malacca during the Year 1900.

No. 4.— NUMBER and TONNAGE of BRITISH and FOREIGN VESSELS (exclusive of NATIVE CRAFT)
ENTERED and CLEARED from and to EACH COUNTRY, with CARGOES and in BALLAST, at MALACCA, during the Year 1900.

_		With C	ARGOES.			In Ba	LLAST.	•	With (Cargoes .	and in B	allast.
COUNTRIES FROM AND TO WHICH ENTERED AND CLEARED.	Brit	ush.	Fore	ign.	Ввіт	isii.	For	EIGN.	BRIT	rish.	Fore	ign.
AND CHARRED.	Vessels.	Tons.	Vessels.	Tons.	Vessels.	Tons.	Vessels.	Tons.	Vessels.	Tons.	Vessels.	Tons.
						ENTI	ERED.					
British Possessions :												
Singapore	526	108,540	25	3,871	_	_	_	_	526	108,540	25	3,871
Penang	85	16,384	-	_	-	_	_	_	85	16,384	_	_
Malay Peninsula (Native) (a) }	839	168,755	25	3,871	-	÷	1	14	839	168,755	26	3,885
TOTALS OF BRITISH } AND OF FOREIGN }	1,450	293,679	50	7,742		_	1	14	1,450	293,679	51	7,756
TOTAL { Vessels Tons			,500 ,421			1	1 14			1, 301,	501 435	
						CLEA	ARED.					
British Possessions :												
Singapore	530	108,806	25	3,871	_		-	_	530	108,806	25	3,871
Penang	82	15,971	-	_	_	_	_	_	82	15,971	-	_
Malay Peninsula (Native) (a) (838	168,902	25	3,871	-	-	1	14	838	168,902	26	3,885
TOTALS OF BRITISH } AND OF FOREIGN }	1,450	293,679	50	7,742	_		1	14	1,450	293,679	51	7,756
Vessols		1,	500				ì			1,	501	
TOTAL Tons		301,	421			1	4			301,	435	

Note.—Exclusive of the Number and Tonnage of Warships, Transports, and Yachts. There were no sailing vessels entered or cleared at Malacca during the year 1900.

(a) Inclusive of the British Protected States.

No. 5.—TOTAL VALUE of the IMPORTS and EXPORTS (including Bullion and Specie) at Malacca, distinguishing Foreign Trade and Trade between the Settlements, during each of the Years 1898, 1899, and 1900.

							IMPORTS.			Exports.	
		YEA	RS.		•	Foreign Trade.	Trade between the Settlements.	Total.	Foreign Trade.	Trade between the Settlements.	TOTAL.
1898					(\$	266,353	1,649,899	1,916,252	519,887	1,653,270	2,173,157
1000	•••	•••	•••	•••	£	25,526	158,115	183,641	49,823	158,438	208,261
1899					rs	263,047	1,651,021	1,914,068	503,251	1,900,894	2,404,145
1000	•••	•••	•••	•••	(a,	25,574	160,516	186,090	48,927	184,809	233,736
1900					(\$	264,464	2,057,572	2,322,036	663,116	2,124,012	2,787,128
1900	•••	***	•••	•••	{ £	26,446	205,757	232,203	66,312	212,401	278,713

Note.—Conversions into £ sterling have been made at the rate of 1s. 11d. per dollar in 1898, 1s. 11td. in 1899, and 2s. in 1900.

B 7

No. 6.—Total Value of Imports and Exports (including Bullion and Specie), at Malacca, from and to each Country, during the Year 1900.

Countries.	Imports.	Exports.
In Foreign Trade: Sumatra Malay Peninsula (Native) (a) China	\$ 117,262 147,174 28	\$ 79,820 583,296
Total in Foreign Trade $ \begin{cases} \$ \ \dots \\ \pounds \ \dots \end{cases}$	264,464 26,446	663,116 66,312
IN TRADE BETWEEN THE SETTLEMENTS: Singapore and Penang	2,057,572 205,757	2,124 012 212,401
TOTAL IN FOREIGN TRADE AND IN \$ TRADE BETWEEN THE SETTLEMENTS. \$	2,322,036 232,203	2,787,128 278,713

Note.—Conversions into £ sterling have been made at the rate of 2s, per dollar.

(a) Inclusive of the British Protected States.

No. 7.—QUANTITIES and VALUE of PRINCIPAL ARTICLES (including Bullion and Specie) Imported into Malacca from various Countries during the Year 1900.

ARTICLES, AND COUNTRIES WHENCE IMPORTED.	Quantities.	Value.	ARTIOLES, AND COUNTRIES WHENCE IMPORTED.	Quantities.	Value.
Areca Nuts: Sumatra Malay Peninsula (Native) (a)	Pikuls. 70 4,727	\$ 387 28,481	Curry Stuffs: Singapore and Penang Foreign Countries	=	\$ 25,973 889
Total	4,797	23,768	Total	-	26,362
Bacon and Hams: All Countries		501	Earthenware : Singapore		14,263
Bran: Singapore Penang	Pikuls. 38,334 36,262	51,584 69,770	Fish: Dried and salted:	Pikuls.	
Total	74,596	121,354	Singapore	1,541 1,294 45,065 748	20,000 11,789 74,069 1,854
Coffee: All Countries	Pikuls. 8	128	Total	48,648	107,662
Cotton Goods: Plain: Singapore Other Countries	Pieces. 2,507 170	7,440 633	Flour, Wheat : Singapore Penang	Pikuls, 7,288 20	45,851 159
Total	2,677	8,073	Total	7,308	46,010
Dyed: Singapore	Pieces. 6,900	17,100	Gambier: Singaporo	Pihuls,	85
Printed: Singapore	Pieces. 10,565	28,935	Malay Peninsula (Native)(a) Total	9,634 9,637	73,859 78,944

(a) Inclusive of the British Protected States.

QUANTITIES and VALUE of PRINCIPAL ARTICLES (including Bullion and Specie) Imported into Malacca from various Countries, during the Year 1900—continued.

Abticles, and Countries whence Imported.	Quantities.	Value.	ARTICLES, AND COUNTRIES WHENCE · IMPORTED.	Quantities.	Value.
Grain, &c.: Beans and Peas: Singapore Penang	Pikuls. 10,239 292	\$ 16,014 2,058	Provisions: Fresh and Salted (excluding "Bacon and Hams"): Singapore	_	\$ 20,509
Total	10,531	18,072	Other Countries		21,666
Paddy: Singapore Penang Malay Peninsula (Native)(a)	Pikuls. 865 3,742 37	1,843 8,792 90	Spirits: Brandy, Gin, and Whiskey: Singapore	_	17,741
Total	4,644	10,725	Sugar: Singapore Penang	Pikul». 5,970 254	48,423 2,106
Rice: Singapore Penang	Pikuls. 157,244 72,119	633,444 257,148	Total	6,224	50,529
Malay Peninsula (Nativo)(a) Total	229,688	1,115	Sugar Candy: Singapore	Pikuls. 143	1,583
Iron: Bar and Nail Rod: Singapore	Cwts. 1,644	12,540	Tapioca : Flake and Pearl : Malay Peninsula (Native)(a)	Pikuls. 3,205	17,545
Joss Sticks and Paper : Singapore		17,776	Refuse: Singapore and Penang Malay Peninsula (Native)(a)	=	18,534 3,949
Live Stook: Cattle: Singapore Other Countries	No. 1,506 30	\$8,655 2,010	Total Tea: Singapore	Pikuls. 398	17,483
Total	1,586	90,665	Tobacco : Cigars : Singapore and Penang	_	2,261
Horses and Ponies: Singapore Penang	No. 116 1	14,965 150			
Total	117	15,115	Other: Singapore Penang Johor	Pikuls. 1,659 825 8	55,548 28,346 280
Machinery: Singapore		16,220	Total	2,492	84,174
Malt Liquor : Singapore	Doz, Bottles, 1,740	6,478	Vegetables, Preserved : Singapore Penang		12,471 142
Matches: Singapore	_	11,793	Total Bullion and Specie:		12,613
Oil: Petroleum: Singapore	-	121,009 937	Specie: Silter: Silrer: Singapore and Penang Sumatra Malay Peninsula (Native) (a)	=	3,970 16,380 1,440
Total		121,946	Total		21,790
Opium (except Opium Droŝs) : Singapore	_	112,280	TOTAL VALUE OF PRINCIPAL AND OTHER ARTICLES IMPORTED	\$2,822 £232	

Note.—Conversions into \pounds sterling have been made at the rate of 2s. per dollar. (a) Inclusive of the British Protected States.

11541—1 B 8

No. 8.—QUANTITIES and VALUE of PRINCIPAL ARTICLES (including BULLION and SPECIE) EXPORTED from MALACCA to VARIOUS COUNTRIES, during the Year 1900.

ARTICLES, AND COUNTRIES TO WHICH EXPORTED.	Quantities.	Value.	. Articles, and Countries to which Exported.	Quantities.	Value.
Areca Nuts: Singapore Penang Selangor	Pikuls. 1,442 13,951 60	\$ 6,538 63,234 300	Opium : Prepared (Chandoo) : Sungei Ujong	Taels. 55,021	\$ 33,602
Total	15,453	70,072	Pepper: Black: Singapore	Pikuls. 1,203	32,910
Bricks and Tiles: Singapore and Penang Foreign Countries	=	8,810 4,536			
Total	_	13,346	Sugar: All Countries	Pikuls. 101	811
Chandoo: (See under Opium.) Copra: Singapore Penang Selangor	Pikuls. 5,292 1,779 20	32,013 8,696 85	Jaggery: Singapore and Penang Sumatra MalayPeninsula(Native) (a) Total	Pikuls. 3,147 5,973 1,941	10,961 19,000 12,942 42,903
Total Fish : Dried and Salted : Singapore and Penang	7,091 Pikuls. 3,246	23,816	Tapioca : Flake : Singapore	Pikuls. 58,493	401,815
Sumatra MalayPeninsula(Native) (a) Total	6,353 9,641	826 13,517 87,659	Flour: Singapore Penang Foreign Countries	Pikuls. 18,486 497 7	125,140 3,444 42
Gambier : Singapore Penang Malay Peninsula (Native)(a)	Pikuls. 16,337 1,703	130,331 15,489 952	Total Pearl: Singapore	18,990 . Pikuls. 153,021	128,626
Total Grain :	18,140	146,772	Refuse: All Countries		2,619
Rico (excluding Paddy): Sumatra Malay Peninsula (Nativ) (a)	Pikuls. 2,820 21,405	11,740 86,656			
Total	24,225	98,396	Tea: All Countries	Pikuls. 196	6,403
Gum: Dammar: Singapore Penang	Pikuls. 2,307 558	28,119 1,095	Tobacco: All Countries	Pikuls. 63	1,899
Total Live Stock: Poultry: Malay Peninsula (Native)(a) Other Countries	2,865 Dozens. 4,728 68	29,214 22,291 340	Bullion and Specie: Specie: Silver: Singapore Penang		2,514 94,047 21,152
Total	4,796	22,631	Malay Peninsula (Native)(a) Total	_	120,097
Sivino : Sumatra Selangor Total	No. 35 13,670 13,705	307,710 307,720	TOTAL VALUE OF PRINCIPAL AND OTHER ARTICLES EXPORTED		87,128 .78,713

Note.—Conversions into £ sterling have been made at the rate of 2s, per dollar.

(a) Inclusive of the British Protected States.

STRAITS SETTLEMENTS .- MALACCA.

No. 9.—ABSTRACT of METEOROLOGICAL OBSERVATIONS taken at MALACCA (12 feet above sea-level) during the Year 1900.

	•	·	_			TEMPERATUR	e of the Air i	N THE SHADE.	HUMIDITY (Complete	_
		Ionth	8,			Mean Maximum.	Mean Minimum,	Mean.	Saturation =100).	RAINFALL.
January	•••	•••		•••	•••	Deg. Fahr. 89.8	Deg. Fahr. 70.6	Deg. Fahr. 79.8	Per Cent. 94	Inches. 2.60
February	•••	•••	•••	•••		91.3	70.7	80·1	94	3.22
March	•••	•••	•••	•••		90.3	70.6	79.8	94	5.18
April	•••	•••	•••	•••	•••	90.2	70·ŏ	79.9	94	4.62
May	•••	•••	•••	•••		92.2	70.5	80•1	95	1.89
June		•••	•••	•••		89.6	70.3	80.4	94	6.49
July	•••	•••	•••	•••		88.8	69.6	79.6	95	6.26
August	•••	•••		•••		88•9	69-9	79.7	94	2.22
September	•••	•••		•••		88.7	69.3	79.5	94	11.81
October	•••	•••	•••	•••		89•1	70.0	80.0	94	13:31
November	•••	•••	•••	•••		85•7	69·6	79.6	95	15.03
December	•••	•••	•••	•••		89•1	69•1	79·4	95	5.72
	For	THE	YEAR	•••		89.4	70.0	79.8	94	79.00

No. 1—Area, and Total Population (exclusive of the Military and Shipping Population (b)), in the several Provinces, according to the Census taken in each of the Years 1881 and 1891.

					Popul	ATION.		
Provinces.		Area.	-	1881.			1891,	
			Males.	Females.	TOTAL.	Males.	Females.	TOTAL.
Western	•••	Square Miles. (a) 1,352	351,319	320,181	671,500	398,462	364,071	762,533
Sabaragamuwa	!	2,085	124,078	101,751	225,829	141,755	116,871	258,626
North-Western		- 3,024	158,026	135;301	293,327	174,655	145,415	320,070
Central		2,324	268,896	204,773	473,669	262,651	211,836	474,487
Uva		3,725	92,627	73,065	165,692	88,134	71 067	159,201
North-Central		4,047	35,580	30,566	66,146	41,345	33,988	75,333
Northern		3,171	151,565	150,935	302,500	160,861	158,935	319,296
Eastern	•••	3,657	66,577	60,978	127,555	77,381	71,063	148,444
Southern	•••	1,980	220,885	212,635	433,520	248,632	241,167	489,799
TOTAL		25,365	1,469,553	1,290,185	2,759,788	1,593,376	1,414,413	3,007,789

Note.—The population at the Census of 1901 was, exclusive of the Military, Shipping, and Boer prisoners of war, 3,565,954 (1,896,212 males and 1,669,742 fomales).

No. 2.—Total Number of Births, Marriages, and Deaths, in the several Frovinces, during the Year 1900.

P	ROVING	es.			Births.	Marriages.	Deaths.
Contral		•••			21,262	4,574	18,299
Eastern		•		· ^	7;271: ~	- A * · 472	5,320
North-Central					3,168	891	2,902
Northern	•••	•••	•••		13,462	2,516	8,855
North-Western	•••		•••	•••	18,730	3,847	11,512
Sabaragamuwa	•••				13,367	2,876	10,554
Southern	•••	•••	•••	•••	23,927	4,603	15,151
Uva	•••			•••	7,311	1,258	6,716
Western	•••	•••	•••	•••	32,613	7,135	21,564
TOTAL				•••	136,051	(a) 28,192	100,873

Note -The registration of births and deaths is compulsory.

⁽a) Inclusive of the area (52 sq. miles) of the Colombo lake.

⁽b) The Military and Shipping population numbered 4,246 in 1881, and 4,435 in 1891.

⁽a) Includes Kandyan, but excludes Mohammedan marriages.

No. 3.—TOTAL NUMBER of IMMIGRANTS and EMIGRANTS from and to INDIA, during the Year 1900.

							Number.	
Immigrants from India Emigrants to India		 				•••	86,055 52,607	
Jangarato to Zitura	•••	 •••	•••	•••	•••	•••	32,001	

No. 4.—NUMBER of PERSONS APPREHENDED, or SUMMONED, CONVICTED, and ACQUITTED during the Year 1900.

NUMBER OF PERSONS APPREHENDED	or Summone	D				70,616
		NUMBER OF				
	For Cattle Stealing.	For Offences against Property.	For Offences against the Person.	For other Offences.	Тотаь.	PERSONS ACQUITTED OR DISCHARGED.
In Police Magistrates' Courts In Municipal Magistrates' Courts	487 —	3,597 —	6,269 —	12,945 11,565	23,298 11,565	30,374 3,523
In Superior Courts	27	398	483	99	1,007	819

 $\it Note.$ —This statement is exclusive of cases dealt with under the Village Communities' Ordinance.

Mo. 5.—NUMBER of SCHOOLS of VARIOUS PESCRIPTIONS, NUMBER of TEACHERS EMPLOYED therein, and NUMBER of SCHOLARS of EACH SEX, during the Year 1900.

Description on Squar	RIPTION OF SCHOOL.			BER OF SCHOL	ARS.
DESCRIPTION OF SCHOOL,	Sohools.	Teachers.	Males.	Females.	Total.
Public	199	700	40,432	8,210	48,612
State-nided	1,328	Not Stated.	82,614	38,107	120,751
Military	6	6	Not separat	ely shown.	259
Private	2,089	2,165	29,722	9,159	38,881

No. 6.—Total Gross Amount of the Public Revenue and Expenditure in each of the Years 1898, 1899, and 1900.

		1898.	1899.	1900.	
REVENUE	S Rs.	25,138,669	25,913,142	27,325,931	
REVENCE	}£	1,662,818	1,727,543	1,821,729	
Expenditore (a)) Rs.	22,845,521	24,952,460	28,948,927	
	"le	1,511,136	1,663,497	1,929,928	

Note.—Conversions into & sterling have been made at the rate of 1s. 34d. per rupee in 1898 and 1s. 4d, in 1899 and 1900.

(a) Exclusive of loans repaid, but inclusive of sums paid into the Sinking Fund.

No.7.—Gross Amount of the various Branches of the Public Revenue and Expenditure during the Year 1900.

BRANCHES OF KEVENUE.	Gross Amount.	BRANCHES OF EXPENDITURE.	GROSS AMOUNT.
	Rupees.		Rupees.
Customs:	,	Gayarnay and Sagratariat	374,360
Import Duties Export Duties (a)	7,047,784 78,627	Governor and Secretariat Treasury and Audit Office	89,248
Export Duties (a) Royalty on Plumbago exported	98.067	Treasurer, Miscellaneous Services	1,012,127
Royalty on Elephants exported	1,000	Civil Service	661,512
Warehouse Rent, &c	343,010	Master Attendant, Colombo	66,488
Warehouse Rent, &c	1,319,378	Customs Department	127,017
Dues.	410.000	Port and Marine Department	353,431
Tolls (roads, bridges, ferries. and	412,638	Defence: Contribution to Imperial Government	1 007 760
canals). Excise		Volunteers	1,887,768 341,890
Salt	1.106.569	Other (Fortifications at Colombo, &c.)	136,693
Arrack, Rum and Toddy	3,233,574	Police Department	721,511
Licenses	9,078	Prisons Department	185,204
Stamps (Revenue)	1,383,845	Provincial Administration	884,031
Post Office:	000 100	Judicial and Legal Departments	906,506
Postage	660,423 79,824	Medical Department Hospitals and Dispensaries	367,433 1,209,981
Commission on Money Orders	42,871	Hospitals and Dispensaries Education	820,134
	197,297	Ecclesiastical	45,691
Telegraph Receipts Telephone Receipts	16,387	Survey Department	638,314
Police Rates (including Assessed Taxes)	145,934	Museum and Botanic Gardens	96,530
Fines and Forfeitures	136,022	Forest Department	341,314
Land Sales	818,796	Commissioner of Stamps	32,260
" Revenue (other than rents) Rents:	6,059	Postal and Telegraph Department	1,098,798 4,366,298
	51,147	Railway Department Public Works Department:	4,000,200
Government Buildings and Houses	51,753	Establishment	455,332
Government Sales:	01,100	Annual ordinary Expenditure	1,896,243
Timber and Firewood	378,937	Extraordinary	1,597,659
Other	33,114	Government Stores	85,961
Reimbursements, Fees, &c.:	0.000	Pensions	1,149,878
Medical Aid (a)	316,284	Interest and Sinking Fund	2,802,422 227,990
Survey Fees Water Supply (Colombo)	64,816 140,000	Exchange	41,964
School receipts (fees, books, &c.)	45,206	Tribochunicous	12,002
Irrigation Works	43,219		
Other	136,061	f .	[
Railway Receipts	8,239,679		
Interest on Investments, Bank	486,451	TOTAL	25,321,988
Balances, &c. Overpayments Recovered	28,642	TOTAL	20,021,000
Unclaimed Deposits	14,555		
Profits on New Coins	126,513		
Miscellaneous	32,371		
•	1	EXPENDITURE FROM SURPLUS FUNDS:	0.000.000
	1	Railway Construction	3,626,939
			ļ
Rupees	27,325,931	(Rupees	28,948,927
TOTAL	1 ' '	GRAND TOTAL {	
∫£	1,821,729	(£	1,929,928
			=====
		Loans Repaid:	
		Savings Bank Loan Rupees	13,607
	1	Sterling Loans £	26,389
		Derveny Houses	1 20,000

Note.—Conversions into £ sterling have been made at the rate of 1s. 4d. per rupee.

⁽a) Part of the revenue from Export Duties is included under "Medical Aid." For the total amount of export duties collected by the Customs authorities, see Table No. 17, p. 65.

No. 8.—Amount of Public Debt incurred for various Purposes outstanding on 31st December 1900, with the Rates of Interest payable thereon.

PURPOSE OF LOAD	N.		RATES OF INTEREST.	AMOUNT OF DEBT OUTSTANDING.
Improvement of Harbour of Colombo """" Colombo Waterworks "" Railways		 	310/0 40/0 40/0 40/0 30/0 30/0	£ 118,151 } 392,900 311,200 1,147,200 450,000 1,000,000 3,419,451
Irrigation Works (Loan from Savings Ba Railways and other Public Works Total			1½°/ ₀ 4 ² / ₀	Rs. 239,585 3,000,900

No. 9.—Number and Tonnage of British and Foreign Vessels Entered and Cleared in each of the Years 1898, 1899, and 1900.

				ENT	ERED.			CLEARED.							
YEARS.		British.		Foreign.		T	Тотаь.		British.		REIGN.	T	OTAL.		
<u> </u>		Vessels.	Tons.	Vessels.	Tons.	Vessels.	Tons.	Vessels.	Tons.	Vessels.	Tons.	Vessels.	Tons.		
1898 1899		3,282 3,542	2,849,042 2,993,716	269 303	756,664 728,066	3,551 3,845	3,605,706 3,721,782	3,281 3,527	2,753,191 2,919,704	265 313	723,744 767,719	3,546 3,840	3,476,935 3,717,423		
1900	•••	2,732	3,085,400	415	1,164,666	3,147	4,250,066	2,804	3,059,035	399	1,178,839	3,203	4,237,874		

No. 10.—Number and Tonnage of Vessels of each Nation Entered and Cleared, with Cargoes and in Ballast, during the Year 1900.

NATIONALITY			ENT	ERED.			CLEARED.					
OF	WITH CARGOES.		In Ballast.		TOTAL.		WITH CARGOES.		In Ballast.		TOTAL.	
Vessels.	Vessels.	Tons.	Vessels.	Tons.	Vessels.	Tone.	Vessels.	Tons.	Vessels.	Tons.	Vessels.	Tons.
British: United Kingdom Colonial Russian Norwegian German French Spanish Austro-Hungarian Maldivian Japanese Other	1,322 1,051 10 6 131 90 8 39 80 41 6	2,658,429 85,390 81,018 19,732 472,554 198,308 24,560 106,744 10,024 141,237 13,789	194 106 13 2 4 13 7 9 1 12 2	291,061 16,580 47,283 2,565 6,959 29,983 20,538 19,823 19,823 19,823 46,088 4,208	1,516 1,157 23 8 135 103 15 48 81 53 8	2,952,490 101,970 78,301 22,297 479,513 228,201 45,098 126,567 10,217 187,325 17,997	835 562 23 6 105 57 6 28 67 38	1,792,779 48,491 78,301 18,414 392,414 135,679 19,125 80,187 7,291 138,227 9,640	707 625 — 2 30 46 9 20 14 15	1,144,433 61,565 	1,542 1,187 23 8 135 103 15 48 81 53	2,937,212 105,056 78,801 22,297 479,513 228,291 45,098 126,567 10,217 187,325 17,997
TOTAL	2,784	3,761,785	363	488,281	3,147	4,250,066	1,731	2,715,548	1,472	1,522,326	3,203	4,237,874

Notes.—There are certain disorepancies between the Country and Nationality tables of shipping in the original returns, in regard to the number and tonnage of British and Foreign vessels entered and cleared during 1900.

The number and tonnage of Sailing and Steam Vessels of each nationality cannot be given separately.

No. 11.—Number and Tonnage of British and Foreign Vessels Entered and Cleared from and Each Country, with Cargoes and in Ballast, during the Year 1900.

United Kingdom British Possessions: Cape of Good 2 2,910 4 6,005 29 54,300 31 46,074 240 66 66 66 66 66 67,567 246 193,667 10 14,742 2,143 1,7 1,545	687,338 57,210 34,576 1,728,496 122,962 6,293 217,869 23,407 —	29 4	100,0 6,0 92,3	
Vessels	687,338 57,210 34,576 1,728,496 122,962 6,293 217,869 23,407 — — — — —	29 4 	100,6	
United Kingdom British Possessions: Cape of Good Right Possessions: Cape of Good Right Possessions: Cape of Good Right Possessions: Cape of Good Right Possessions: Cape of Good Right Possessions: Cape of Good Right Possessions: Cape of Good Right Possessions: Cape of Good Right Possessions: Cape of Good Right Right Possessions: Cape of Good Right Right Possessions: Cape of Good Right Rig	57,210 34,576 1,728,496 122,962 6,293 217,869 23,407 —	4 - 78 25	6,0 — 92,3	
British Possessions: Cape of Good Hope. Mauritius 12 26,292 — — 5 8,284 — — 17 India 1,897 1,534,829 68 77,567 246 193,667 10 14,742 2,143 1,7 Straits Settlements. Houg Kong 2 6,293 1 2,663 — — — — 2 Australia 68 207.822 24 93,361 5 10,047 3 9,189 73 2 Australia 68 207.822 24 93,361 5 10,047 3 9,189 73 2 Russi (including 7 18,520 8 25,429 2 4,887 2 7,105 9 5 Siberia). Germany — — 63 230,462 — — — — — — France — — 29 76,056 1 1,305 1 3,234 1 French Possessions in India. Spain — — 11 34,250 — — 2 5,455 — Austria-Hungary — — 23 58,666 — — 1 2,648 — Suez (including 1 1,947 — — — — — 1 2,648 — Suez (including Port Said). Maldive Islands 72 9,094 1 94 1 193 — 73 China 55 156,185 37 96,218 — — 3 6,749 55 1 Japan 4 9,285 58 203,319 — — — 4 United States 4 11,117 — — — — — 4 United States 4 11,117 — — — — — 4 United States 4 11,117 — — — — — 4 United States 4 11,117 — — — — — 4 United States 4 11,117 — — — — — 4 United States 4 11,117 — — — — — — 4 United States 4 11,117 — — — — — — 4 United States 4 11,117 — — — — — — 4 United States 4 11,117 — — — — — — 4 United States 4 11,117 — — — — — — 4 United States 4 11,117 — — — — — — 4 United States 4 11,117 — — — — — — 4 United States 4 11,117 — — — — — — — 4 United States 4 11,117 — — — — — — — 4 United States 4 11,117 — — — — — — — 4 United States 4 11,117 — — — — — — — 4 United States 4 11,117 — — — — — — — 4 United States 4 11,117 — — — — — — — — 4 United States 4 11,117 — — — — — — — — 4 United States 4 11,117 — — — — — — — — 4 United States 4 11,117 — — — — — — — — 4 United States 4 11,117 — — — — — — — — — — 4 United States 4 11,117 — — — — — — — — — — — — — — — — — —	57,210 34,576 1,728,496 122,962 6,293 217,869 23,407 —	4 - 78 25	6,0 — 92,3	
Cape of Good 2 2,910 4 6,005 29 54,300 31 1 1 1 1 1 1 1 1	34,576 1,728,496 122,962 6,293 217,869 23,407 —	78 25	92,3	
Mauritius 12 26,292 5 8,284 17 17 17 18 19 18 18	1,728,496 122,962 6,293 217,869 23,407 —	25	92,3	
Straits Settle-ments. 28 89,073 11 38,567 12 33,889 14 42,496 40 11	122,962 6,293 217,869 23,407	25	1	
Memerks Hong Kong	6,293 217,869 23,407 —		81,	
Hong Kong 2 6,293 1 2,663 2 Australia 68 207.822 24 93,361 5 10,047 3 9,189 73 2 Russia (including Siberia).	217,869 23,407 — —	1		
Russia (including Siberia). Germany	23,407 — —	,	2,	
Siberia). Germany	_	27	102,	
Germany	_	10	32,	
France	-	63	230,	
French Possessions in India. Spain	' 41	7	20,	
Second India Spain India Spain India Spain India Spain India Spain India Ind	1,305	30	79,	
Spain	2,276	1	1	
Austria-Hungary	_	13	39,	
Suez (including Port Said). Maldivo Islands 72 9,094 1 94 1 193 — 173 China 55 156,185 37 96,218 — 3 6,749 55 1 Japan 4 9,285 58 203,319 — — 4 United States 4 11,117 — — — — 4 Other Foreign Countries. TOTALS OF BRITISH AND OF FOREIGN TOTALS OF FOREIGN TOTALS OF BRITISH AND OF FOREIGN TOTALS OF STREETS TOTALS OF STREETS TOTALS OF STREETS TOTALS OF STREETS 2,784 363 3,761,785 363 488,281	_	24	61	
Port Said). Maldivo Islands	1,917	_	-	
China 55 156,185 87 96,218 3 6,749 55 1 Jupan 4 9,285 58 203,319 4 United States 4 11,117 4 Other Foreign Countries. Totals of British and Of Foreign Of Foreign String and Of Foreign String and Of Foreign String and Of Foreign String and Of Foreign String and Of Foreign String and Of Foreign String and Office String an	9,287	1		
Japan 4 9,285 58 203,319 — — — 4 United States 4 11,117 — — — — 4 Other Foreign 3 4,313 4 9,317 4 11,584 — — 4 Countries. TOTALS OF BRITISH AND OF FOREIGN OF FOREIGN TOTALS OF BRITISH AND SOF FOREIGN TOTALS OF STATE	156,135	40	102	
United States 4 11,117 — — — — — — 4 Other Foreign 3 4,313 4 9,317 4 11,584 — — — — — 4 TOTALS OF BRITISH AND OF FOREIGN OF FOREIGN 7 TOTALS 1,7632 2,734,811 367 1,026,974 315 350,589 48 137,692 2,732 3,0 TOTAL VESSELS 2,784 363 TOTAL TONS 3,761,785 488,281	9,285	ő 8	203	
Other Foreign Countries. TOTALS OF BRITISH AND OF FOREIGN 70 FOREIGN 70 TOTAL 70 TO	11,117	_	_	
TOTALS OF BRITISH AND OF FOREIGN 2,417 2,734,811 367 1,026,974 315 350,589 48 137,652 2,732 3,0 TOTAL VESSELS 2,784 363 488,281	15,897	4	9	
TOTAL { VESSELS 2,784 363	3,085,400	415	1,161	
TOTAL TONS 3,761,785 488,281	3,147			
CLEARED.	4,250,066			
British Posses-	883,811	27	94	
	35,498		-	
ifone	40,274	-	-	
	1,700,713	62	110	
Straits Settle- 2 5,634 5 20,082 1 2,980 2 4,300 3	8,614	7	2	
ments. Hong Kong	-	-	-	
	224,292	83	107	
Russia (including 1 2,096 26 87,256 — — 15 54,863 1	2,096	41	145	
Siberia). — 55 203,292 — 3 10,001 —	_	58	213	
Sumatra 2 2,744 -	_	2	1 2	
Summita	. "	51	125	
France 21 50,630 - - 30 75,316	_	51	'	

NUMBER and TONNAGE of BRITISH and FOREIGN VESSELS ENTERED and CLEARED from and to EACH .COUNTRY, with CARGOES and in BALLAST, during the Year 1900—continued.

Q		With C	ARGOES.			In Ba	LLAST.		With	CARGOES A	AND IN E	BALLAST.
COUNTRIES FROM AND TO WHICH ENTERED AND CLEARED.	Bri	rish,	For	Foreign.		British.		Foreign.		TISH.	For	EIGN.
	Vessels.	Tons.	Vessels.	Tons.	Vessels.	Tons.	Vessels.	Tons.	Vessels.	Tons.	Vessels.	Tons.
					(CLEARED-	-continue	d.				
French Posses- sions in India.	35	2,344	_	_	1	49	_	_	36	2,393		<u> </u>
Spain	-	_	4	13,280	-	-	6	18,127	-	!	10	31,407
Austria-Hungary	1	2,267	18	51,237	_	-	1	3,340	1	2,267	19	54,577
Suez (including Port Said).	1	2,112	_		8	14,906	-	_	9	17,018	-	_
Maldive Islands	62	7,031	1	94	5	979	4	594	67	8,010	5	688
China	22	37,855	27	73,778	16	41,891	20	52,615	38	79,746	47	126,393
Japan	_	_	31	124,651	-	-	1	3,814		Ì -	32	128,465
United States	19	43,409	1	2,370	2	3,173		_	21	46,582	1	2,370
Other Foreign Countries.	3	437	2	6,297	3	7,284	2	2,361	6	7,721	4	8,658
TOTALS OF BRITISH AND OF FOREIGN	1,447	1,818,538	284	897,010	1,357	1,240,497	115	281,829	2,804	3,059,035	399	1,178,839
TOTAL VESSELS TONS	1				1,472 1,522,826				3,203 4,237,874			

No. 12.—Number and Tonnage of Vessels Entered and Cleared at each Port, with Cargoes and in Ballast, during the Year 1900.

			ENTE	RED.	***************************************				OLE	ARED.		
Ports.	With (Inrgoes.	In Ballast.		Total.		With Cargoes.		In Ballast.		Total.	
	Vessels.	Tons.	Vessels.	Tons.	Vessels.	Tons.	Vessels.	Tons.	Vessels.	Tons.	Vessels.	Tonq.
Batticaloa	44	3,160	16	1,544	60	4,704	62	4,905	5	264	67	5,169
Beruwala	30	2,446	_	!	30	2,446	2	166	25	1,926	27	2,092
Colombo	2,086	3,472,570	210	360,174	2,296	3,832,744	1,285	2,502,133	1,019	1,831,571	2,304	3,833,704
Gallo	128	212,706	60	113,454	188	326,160	109	188,893	77	134,690	186	323,583
Jaffna	28	3,663	1	112	29	3,775	28	3,977	17	2,430	45	6,407
Kankesanturai	58	21,894	1	335	59	22,229	9	3,372	55	22,715	64	26,087
Kayts	289	15,293	22	1,805	311	17,098	119	4,595	190	13,480	309	18,075
Mannar	8	330	17	4,919	25	5,249	10	502	21	4,479	31	4,981
Pesalai	1	54	22	5,400	23	5,454	16	961	18	4,921	34	5,885
Point Pedro	24	2,586	2	325	26	2,911	30 -	2,435	14 -	1,879	44	4,314
Trincomalee	58	24,533	5	168	63	24,701	11	585	1	1,986	12	2,571
Valluvettiturai	22	1,948	1	39	23	1,987	33	2,801	16	1,180	49	3,431
Other Ports	8	602	6	6	14	608	17	720	14	805	31	1,525
Тотац	2,784	3,761,785	363	488,281	3,147	4,250,066	1,731	2,715,548	1,472	1,522,326	3,203	4,237,874

No. 13.—TOTAL VALUE of the IMPORTS and EXPORTS of MERCHANDISE, and of BULLION and SPECIE, in each of the Years 1898, 1899 and 1900.

				Imports.		Exports.				
	Y	EARS.	Merchandise.	Bullion and Specie.	Total.	Merchandise.	Bullion and Specie.	Total. (a)		
1898		{ Rupees £	87,525,035 5,789,416	10,368,024 685,802	97,893,059 6,475,218	84,076,820 5,561,331	1,295,802 85,712	85,372,622 5,647,043		
1899		{ Rupees	101,542,220 6,769,482	10,450,129 696,675	111,992,349 7,466,157	101,086,620 6,739,108	490,287 32,686	101,576,907 6,771,794		
1900		··· { Rupees	114,544,256 7,636,284	7,795,502 519,700	122,339,758 8,155,984	92,042,741 6,136,182	2,919,536 194,636	94,962,277 6,330,818		

Note.—Conversions into £ sterling have been made at the rate of 1s. 3¼d. per rupee in 1898, and 1s. 4d. in 1899 and 1900.

(a) Excluding the value of coal supplied to steamships.

No. 14.—Total Value of Imports and Exports (including Bullion and Specie) from and to each Country, distinguishing the Exports of Domestic and other Produce, during the Year 1900.

				Exports.			
Countries.			Imports,	Produce of Ceylon.	Produce of other Countries.	Total.	
United Kingdom		•••	Rupees. 33,703,390	Rupees. 56,077,762	Rupees. 217,762	Rupees. 56,295,524	
British Possessions:							
Malta			4,735	143,427	300	143,727	
Cana of Good Wone	• •••		6,521	68,877	32,773	101,650	
Natal			2,827	14,102	4,912	19,014	
Mauritius			32,645	31,474	1,276,455	1,307,929	
British India			68,831,031	5,381,910	2,332,213	7,714,123	
Straits Settlements	• •••		1,383,823	454,275	51,682	505,957	
Hong Kong British North Borneo	• •••	•••	1,802,044	253,895	205	254,100	
Assalualania		••••	109,000	175	200 8,122	375	
Dominion of Counds		•••	1,128,862 84,269	6,812,960 1,001,547	0,122	6,821,082 1,001,547	
Newfoundland		•••	04,200	47,482	_	47,482	
Other			4,670	27,882	22,620	50,502	
Total British Poss	ESSIONS		73,890,427	14,238,006	3,729,482	17,967,488	
Russin			1 000 000	4 000 700	711	4 000 011	
03	• •••	•••	1,338,998	4,282,500 33,522	/11	4,283,211 33,522	
Norway	• •••	•••	826,488 89,643	2,052		2,052	
Denmark		•••	8,235	54,843		54.843	
Germany			2,553,602	4,386,751	5,047	4,891,798	
I II-11	• •••		931,878	128,962		128,962	
Belgium			665,292	2,357,792	8,085	2,865,877	
France			1,093,733	782,152	8,623	790,775	
Spain	• • • • • • • • • • • • • • • • • • • •		43,693	187,624	_	187,624	
	• • • • • • • • • • • • • • • • • • • •		317,640		- ,,,,	F00 100	
Anakala Wasanana	• •••	•••	317,326	559,884	308	560,192	
. 13t	•• •••	•••	1,697,258	553,450 231,198	5,063 1,302	558,513 232,500	
i 7 ' ' ' '	••••	•••	205,007 590	17,887	870	18,757	
India (excluding British Possession	s)	•••	433,718	80.340	20,857	101,197	
Malding Islands	。, 	•••	1,777,829	26,061	74,399	100,460	
Ohima			1,566,587	160,095	1,944	162,039	
Japan	•• •••	•••	1,132,880	41,728	1,653	43,381	
		•••	61,945	864		864	
		•••	636,917	6,602,935	2,868	6,605,803	
Other Foreign Countries		•••	46,682	62,124	14,771	76,895	
	(Rs.	122,339,758	90,868,532	4,093,745	94,962,277	
TOTAL	{	£	8,155,984	6,057,902	272,916	6,330,818	

Note.—Conversions into £ sterling have been made at the rate of 1s. 4d. per rupee.

(a) Excluding the value of coal supplied to steamships.

No. 15.—QUANTITIES and VALUE of PRINCIPAL ARTICLES (including Bullion and Specie) Imported from various Countries during the Year 1900.

ARTICLES, AND COUNTRIES WHENCE IMPORTED.	Quantities.	Value.	ARTICLES, AND COUNTRIES WHENCE IMPORTED,	Quantities.	Value.
Apparel (ready-made): United Kingdom British India Germany France Japan Other Countries	= = = = = = = = = = = = = = = = = = = =	Rupees. 265,856 8,076 115,065 12,200 19,726 14,715	Coal (a): United Kingdom British India Victoria Japan United States Total	Twns. 288,745 274,960 2,580 23,464 350 590,099	Rupees. 7,165,570 4,787,426 64,500 218,929 7,000 12,243,425
10001					
Bacon and Hams: United Kingdom British Possessions Foreign Countries Total	130	145,497 11,469 1,214 158,180	Coffee, Mixed and Un- mixed: United Kingdom British India Other Countries	Lbs. \$4,884 1,027,577 4,903	31,644 306,869 1,035 339,548
Beer and Ale in Wood and Bottle: United Kingdom Other Countries	Gallons. 228,942 46,991 7,001	287,421 140,176 12,652 440,249	Cotton: Raw: India, British Foreign Egypt Total	Cwts. 4,255 1 1,905	121,654 3 169,390 291,017
Biscuits: United Kingdom Germany Other Countries Total	355,011 60,067	208,151 115,059 10,742	Yarn, Twist, and Thread: United Kingdom British India Switzerland Other Foreign Countries	=	144,742 167,202 12,240 20,842
Books, Printed: United Kingdom British India Other Countries	1	112,368 29,983 9,768	Total Manufactures of :	_	345,026
Total		152,119	United Kingdom British India Straits Settlements	=	4,760,589 1,936,773 11,450
Bricks and Tiles: United Kingdom British India Other Countries Total	: =	26,031 175,055 3,072 204,158	Germany Holland Belgium Switzerland Italy Austria-Hungary Japan United States		202,284 288,820 35,766 87,088 95,293 5,906 14,114 89,707
Butter, Frozen and			Other Countries Total		7,568,962
Other Countries	51,722 . 113,528 . 17,535	11,486 51,722 113,528 17,585	Curry Stuffs : Chillies. India, British , Foreign	Cwts. 53,844 39	678,052 483
Total	194,271	194,271	Total	53,883	678,535
British India Sweden Japan Other Countries		286,920 168,900 56,392 302,248 43,985	Coriander, Cummin, Fennel, and Mathe Seed: British India Foreign Countries	Cwts. 40,225 55 40,280	348,107 947 349 054
Total		858,445			0.0007
Germany Belgium	Cwts. 68,940 24,030 18,323 13,527	179,033 67,284 37,304 37,875	Tamarind, Turmerio, and Garlie: British India Hong Kong China Other Countries	Cwts. 41,309 2,066 1,621 1,184	229,703 9,299 7,293 5,363
Total	114,820	321,496	Total	46,180	251,658

(a) Includes imports of hunker coal.

QUANTITIES and VALUE of PRINCIPAL ARTICLES (including BULLION and SPECIE) IMPORTED from VARIOUS COUNTRIES during the Year 1900—continued.

ARTICLES, AND COUNTRIES WHENCE IMPORTED.	Quantities,	Value.	ARTICLES, AND COUNTRIES WHENCE IMPORTED.	Quantities.	Value
Druggists' Stores: United Kingdom British India Germany United States Other Countries		Rupces. 197,058 25,580 8,920 13,760 13,384	Grain and Pulse—cont. Rice: British In 10 Straits Settlements India (excluding British) China Other Foreign Countries	Cwts. Bshls. 5,411,852 2 124,245 — 36,003 — 4,477 — 61 —	Rupees. 36,530,007 838,656 213,017 30,219 414
Total		258,702	Total	5,576,638 2	37,642,313
Earthenware and Chinaware: United Kingdom British India Germany Belgium China Other Countries	-	260,527 43,070 13,147 23,048 10,498 33,594	Gunny Bags: British India Other Countries Total		308,526 1,979 310,505
Fish: Cured and Salted: British India Other Countries Total	Cwts. 202,676 1,972 204,648	1,621,410 15,772 1,637,182	Haberdashery: United Kingdom British India Germany France Other Countries	- - - -	747,294 606,178 35,215 23,485 35,576
Maldive : Maldivo Islands	Cwts. 57,323	1,719,699	Hardware : United Kingdom		1,281,195 343,001
Flour, Wheat: British India Australia China United States Other Countries	Cwts. 67,540 29,186 2,710 9,298 189	756,444 926,881 90,959 104,140 2,114	British India Gormany United States Other Countries	-	1,727,225
Total	108,923	1,219,938	Iron: Galvanized: United Kingdom	Cwts. 44,660	803,871
Glass, and Glassware: United Kingdom British India Germany Bolgium	- - -	102,401 5,985 42,498 57,350	Other Countries Total	45,258	814,641
Austria-Hungary Other Countries Total		17,236 10,874 286,344	Hoop, Bar, Rod, and Angle: United Kingdom British India Sweden Gormany Belgium		484,326 6,519 24,071 65,118 119,173
Grain and Pulse: Beans and Peas: British India Straits Sottlements Hong Kong China	Cwts. 54,353 2,690 31,127 33,810	826,116 16,148 186,762 202,859	Other Foreign Countries Total		702,520
Other Countries Total	122,224	1,463 733,343	Vails and Rivets: United Kingdom Germany Bolgium United States	5,372 3,253 5,989 1,371	59,095 35,783 65,877 15,081
Gram: British India Other Countries	Cwts. 60,358 4,295	862,151 25,768	Other Countries Total	18,676	29,597 205,488
Total	64,653	387,919	Jewellery : United Kingdom	_	81,081
Paddy: British India	Cuts. 407,618	1,324,759	British India Other Countries Total		284,974 11,269 377,324

QUANTITIES and VALUE of PRINCIPAL ARTICLES (including Bullion and Specie) Imported from Various Countries during the Year 1900—continued.

ARTICLES, AND COUNTRIES WHENCE IMPORTED.	Quantities.	Value.	Articles, and Countries whence Imported,	Quantities.	Value.
Lamps: United Kingdom British India Germany Austria-Hungary Other Foreign Countries	= = = = = = = = = = = = = = = = = = = =	Rupees. 65,731 11,626 69,720 49,044 5,511	Matches: United Kingdom Swedon Germany Other Countries		Rupees. 7,680 232,141 6,290 2,357
Total		201,632	Total		248,468
Linen Piece Goods: United Kingdom Holland Other Countries		46,878 8,609 4,441	Milk, Preserved: United Kingdom Switzerland Italy Other Countries Total	= = = = = = = = = = = = = = = = = = = =	9,522 178,836 8,598 4,886
Total		59,928	Total		201,092
Live Stock: Horned Cattle: British India Victoria Total	No. 26,524 15 26,539	609,628 3,600 613,228	Oil, Kerosine: British India Russia United States Other Countries	Gallons. 33,757 2,136,656 251,658 364	21,098 1,335,410 157,286 228
Horses: British India Australia Other Countries	No. 227 304 3	77,090 120,900	Total	2,422,435	1,514,022
Total	534	1,200	Onions: British India Other Countries	Cwts. 156,789 328	470,368 983
Sheep: British India Other Countries	No. 96,180 150	543,027 1,495	Total	157,117	471,351
Total	96,330	544,522	Opium : British India	Lbs. 23,742	569,808
Machinery: Tea-making: United Kingdom British India	=	689,614 2,080	Germany Total	28,755	570,096
Total	_	691.694	Painters' Colours :		
Oil-making: United Kingdom Germany		129,520 66,000	United Kingdom Germany Other Countries	=	84,183 11,362 11,666 107,211
Total		195,520	Paper, Printing and		
Sewing Machines: United Kingdom Other Countries Total		22,558 15,528 38,081	Writing (see also "Stationery"): United Kingdom British India Italy Germany Other Countries		208,545 42,581 13,803 12,845 13,428
Other Machinery: United Kingdom British India	=	659,196 8,476	Total	_	291,202
Germany United States Other Countries	=	15,262 28,660 9,322	Perfumery: United Kingdom Germany France	=	54,629 44,168 18,289
Total		720,916	Other Countries		14,581
Manures: United Kingdom British India Australia Germany Belgium Other Countries		196,354 817,961 22,804 345,235 58,461 54,356	Poonac, Gingelly (a): India, British " Foreign	Cwts. 332,076 3,627	1,828,804 14,509
Total		1,495,171	Total	335,703	1,342,813

⁽a) The name for the sake left after expressing the oil from the gingelly seed.

QUANTITIES and VALUE of PRINCIPAL ARTICLES (including Bullion and Specie) Imported from various Countries during the Year 1900—continued.

ARTICLES, AND COUNTRIES WHENCE IMPORTED.	Quantities.	Value.	Articles, and Countries whence Imported.	Quantities.	Value.
Potatoes: United Kingdom British India France Italy Other Countries	Cwts. 2,302 44,591 17,877 14,833 1,129	Rupecs. 18,413 356,726 143,017 118,665 9,036	Stores: Government: United Kingdom British India Australia Belgium Other Countries	= = = =	Rupees. 4,624,030 570,707 39,513 79,780 15,557
Total	80,732	645,857	Total		5,329,587
Seeds, Plants, and Roots: British India Other Countries	=	227,999 10,277	Military: United Kingdom British India Java	- - -	468,080 168,895 393
Total	_	238,276	Total		637,368
Silk Manufactures: United Kingdom India, British Other British Pessessions Germany Holland France Switzerland India, Foreign Ohina Japan Other Foreign Countries	1111111111	224,081 503,804 36,372 66,887 24,092 156,921 9,396 56,584 16,067 38,869 10,983	Sugar: Candy and Refined: United Kingdom Mauritius British India Straits Settlements Hong Kong Germany Belgium Austria-Hungary China Other Foreign Countries	Cwts. 6,468 1,072 9,681 1,114 54,378 7,606 940 61,558 42,839 233	174,641 28,940 261,939 30,065 1,468,207 205,364 23,370 1,392,070 1,156,638 6,295
Total	_	1,145,556	Total	175,889	4,748,989
Soap, Common and Tollet: United Kingdom British India Victoria Germany Other Countries	=	207,863 39,797 13,475 23,913 13,434	Unrefined (exclusive of palm and juggery): British India Other Countries Total	Cwts. 8,101 89 8,190	121,517 1,339 122,856
Total		298,482	Palm and Jaggory : British India	Crots. 16,716	83,581
Spirits :			Maldive Islands Total	16,728	83,610
Brandy: United Kingdom France Other Countries	Gallons. 3,515 28,622 497	42,173 343,467 5,965	Tea: All Countries	Lbs. 132	1,081
Total Gin: United Kingdom	32,634 Gallons. 8,008	48,049	Tea Chests: United Kingdom British India Canada China	. =	226,553 67,666 74,869 26,476
Germany Holland Other Countries	1,348 52,743 499	8,060 316,458 2,990	Japan Other Countries		425,992 20,650
Total	62,593	375,557	Total		842,200
Whiskey: United Kingdom	Gallons. 76,223	686,007	Tea Lead: United Kingdom British Possessions	Cwts. 76,467 78	1,351,744
Other Countries Total	76,873	5,850 691,857	Total Textiles of mixed mate-	76,545	1,353,146
Stationery (except Paper): United Kingdom Germany Other Countries	=	153,551 11,160 19,841	rials (See also "Cotton," "Linen," "Silk," and "Woollen Goods"): Blankets: United Kingdow British India Other Countries	No. 9,264 174,781 8,358	11,940 141,841 9,117
Total	_	184,552	Total	192,403	162,398

QUANTITIES and VALUE of PRINCIPAL ARTICLES (including BULLION and SPECIE) IMPORTED from VARIOUS COUNTRIES during the Year 1900—continued.

ARTICLES, AND COUNTRIES WHENCE IMPORTED.	Quantities.	Value.	ARTICLES, AND COUNTRIES WHENCE IMPORTED.	Quantities.	Value.
Textiles of mixed materials—cont. Handherchiefs, Scarves and Shawls:	Dozens.	Rupees.	Wood and Timber: Worked: United Kingdom British India	=	Rupces. 4,129 14,246
United Kingdom Germany Other Countries	6,385 7,010 715	85,060 121,483 5,389	Straits Settlements Norway Austria-Hungary	=	7,780 63,233 41,709
Total	14,110	211,932	Other Countries Total		10,179
Other: United Kingdom British India Germany Holland France Other Countries	= = = = = = = = = = = = = = = = = = = =	518,953 45,111 127,911 182,517 10,670 24,472	Unworked: Teak: British India Siam Total		907,618 4,481 912,099
Tobacco: Cigars: United Kingdom	Lbs. 11,371	170,567	Other Unworked: British India Straits Settlements Western Australia Other Countries	1111	30,519 82,715 28,124 1,072
British India Germany Holland Egypt	8,989 3,857 4,325 2,129	134,830 57,858 64,879 31,931	Total		142,430
Philippine Islands Other Countries	4,130 1,665 36,466	61,945 24,981 • 546,991	Woollens (including Car- pots): United Kingdom		179,983
Other (including Snuff):	Lbs.		British India Germany Other Countries	=	47,791 58,246 17,040
United Kingdom British India United States Other Countries	149,601 132,587 53,559 9,295	187,132 50,242 66,949 9,965	Total Bullion and Specie :		303,060
Total	345,042	314,288	Bullion and Specie: Bullion: Silver: United Kingdom	Ozs. 56	146
Umbrellas: United Kingdom France Other Countries	=======================================	414,876 20,316 6,145	Specie : Gold : United Kingdom British India	=	150,011 7,875
Total		441,337	Victoria Other British Possessions	-	6,600 1,517
Watches and Clocks: United Kingdom British India Other Countries	=	78,840 51,772 28,172	Total Silver: United Kingdom		166,003
Total		156,784	British India Straits Settlements Ilong Kong	=	7,374,814 122,834 73,754
Wines of all kinds: United Kingdom Australia Franca Portugal	Gallons. 11,484 6,153 32,734 2,458	93,276 31,141 215,804 18,510	United States Total		7,629,352
Spain Other Countries Total	5,930 2,771 61,530	38,895 28,274 425,900	TOTAL VALUE OF PRINCIPAL AND OTHER ARTICLES IMPORTED	Rs. 122, £8,	339,758 155,984
		:= =			

Note,—Conversions into £ sterling have been made at the rate of 1s. 4d. per rupee.

No. 16.—QUANTITIES and VALUE of PRINCIPAL ARTICLES of DOMESTIC PRODUCE EXPORTED to VARIOUS COUNTRIES during the Year 1900.

ARTICLES, AND COUNTRIES TO WHICH EXPORTED.	Quantities.	Value.	Articles, and Countries to which Exported.	Quantities.	Value.
Areca Nuts: Mauritius	Cwts. 1,198 109,270 1,325 1,730 419	Rupees. 14,260 1,542,816 17,380 18,826 4,473	Cocoanut, Dessicated: United Kingdom	Cwts. 85,544 430 6,245 9,327 1,485 4,688 1,186	Rupees. 1,453,039 10,795 124,421 197,077 26,944 84,152 21,701
Total	113,942	1,597,755	United States Other Countries Total	16,230 1,021 126,156	294,862 19,556 2,237,547
Cardamoms: United Kingdom British India Denmark Germany France Japan United States Other Countries	Cwts. 2,916 1,352 46 642 39 29 120 71	429,601 213,914 18,730 105,889 6,873 5,400 22,678 11,283	1	Cwts. 7,046 1,548 189 270 128 215	423,894 93,122 11,374 16,257 7,690 12,917
Total	5,215	804,368	Total	9,896	565,254
Cinchona Bark : United Kingdom Foreign Countries Total	Lbs. 574,502 16,190 590,692	63,195 1,781 64,976	Arabian—Autive : All Countries	Cwt*. 496	21,011
•			Liberian : All Countries	Cwts. 350	7,366
Cinnalon: Plantation: United Kingdom British Possessions Gormany Holland Belgium France Spain Italy Austria-Hungary Other Foreign Countries	Cwts. 9,563 993 18,378 1,062 2,183 1,298 2,831 2,903 694 4,113 27	631,899 25,988 884,933 70,208 144,237 85,802 187,059 191,885 45,841 271,778	Coir: Ropo (mado from coir): Straits Sottlements Other Countries Total	Cwts. 11,405 682 12,087	114,019 6,820 120,869
Total . Wild: All Countries	88,415 Cwts. 2,770	2,540,455 9,303	Yarn: United Kingdom British India Australasia Germany Bolgium Franco Italy	Cwts. 68,844 669 5,539 6,472 2,103 3,139 1,671	922,512 8,958 74,227 86,726 28,172 42,068 22,392
Cocoa: United Kingdom Straits Settlements Germany Belgium United States Other Countries	Civis. 28,351 3,088 525 665 820 245	1,389,317 151,287 25,743 32,599 40,192 12,008	United States Other Countries Total	1,990 895 91,322	26,659 11,995 1,223,709
Total Cocon Nuts: United Kingdom	33,697 No. 10,510,829	1,651,146	Copperah (Cocoa Nut Pulp): United Kingdom British India Russia Denmark Gormany Belgium	Cwts, 28,926 3,504 105,841 4,402 68,719 80,432	267,970 30,649 1,080,112 41,000 680,871 755,528
British India Germany Egypt Other Countries	259,130 836,590 2,511,610 103,662	8,126 43,605 123,812 4,795	Franco Italy Austria-Hungary Other Countries	42,307 34,606 33,769 135	401,929 338,750 332,615 1,270
Total	14,281,821	646,340	Total	402,641	3,930,694

QUANTITIES and VALUE of PRINCIPAL ARTICLES of DOMESTIC PRODUCE EXPORTED to VARIOUS COUNTRIES during the Year 1900—continued.

ARTICLES, AND COUNTRIES TO WHICH EXPORTED.	Quantities.	Value.	ARTICLES, AND COUNTRIES TO WHICH EXPORTED.	Quantities.	Value.
Fibre: Coir (fibre from the coconnut): United Kingdom Other British Possessions Germany Belgium Urited States Other Foreign Countries	Cwts. 61,306 4,919 3,285 17,620 14,359 6,331 1,987	398,487 31,975 21,354 115,831 93,336 44,400 12,915	Poonac (a): United Kingdom Germany Belgium Other Countries Total	Cwts. 1,859 87,991 96,314 45	Rupecs. 6,973 378,520 404,944 197 790,634
Total	110,507	718,298	Skins, Dressed : United Kingdom British India	Cwls. 2,395 3,608	162,555 70,302
Kitul (fibre from a palm): United Kingdom Other Countries	Cwts. 2,496 4	105,579 60	Other Countries Total	6,236	246,927
Total	2,500	105,639			
Palmirah (fibre from a palm): United Kingdom Germany Belgium Other Countries	Cwts. 12,362 3,478 1,533 151	161,543 38,157 18,380 2,048	Spirits, Arrack : British India Other Countries Total	Gallons. 53,688 1,401 55,089	72,132 1,520 73,652
Total	17,524	220,128			
Horns: Deer, Sambur, Sc.: United Kingdom Other Countries Total	Civts. 1,738 31 1,769	95,770 814 99,084	Tea: United Kingdom Malta Cape Colony British India Straits Settloments Hong Kong Australasia Canada	Lbs. 114,075,447 397,852 185,958 1,227,217 106,750 619,926 17,625,645 2,755,122	41,068,241 143,227 48,945 441,798 38,430 223,173 6,345,232 991,844
Oil: Citronella: United Kingdom Australia Germany United States Other Countries Total	Ozs. 12,228,284 691,164 2,113,512 5,781,580 653,496	461,715 33,775 79,995 214,266 28,298 818,019	Newfoundland Other British Possessions Russia Swedon Swedon Srance Strance Str	131,894 125,332 8,754,724 69,417 355,213 318,143 248,891 291,561 1,777,705 244,806	47,482 45,120 3,151,700 24,990 127,877 114,531 89,601 104,962 639,974 88,130
Cocoa-nut:	Cwts.		Total	149,264,603	63,735,257
United Kingdom British India Straits Settlements Australia Germany Belgium Austria-Hungary Japan United States Other Countries	265,208 104,498 5,498 1,050 12,159 3,539 9,184 427 66,103 637	3,779,146 1,489,019 78,338 14,967 173,271 50,437 180,873 6,085 911,961 9,074	Tobacco: Unmanufactured: British India Other Countries Total	Lbs 4,762,086 482 4,762,568	981,640 201 981,841
Total	468,298	6,673,171	Wood and Timber, of all sorts:		
Plumbago: United Kingdom British Possessions Russia Germany Holland	C'wts. 138,698 3,452 1,707 58,211 912 28,745	3,464,916 86,292 42,677 1,330,284 22,805 718,650	United Kingdom India (British) Other Gormany France Other Countries	- -	36,086 101,830 34,147 70,538 8,588 2,576
Fr.mcc United States Other Foreign Countries	750 163,807 518 391,700	18,737 4,095,174 12,950 9,792,495	TOTAL VALUE OF ARTIGLES OF DOMESTIC PRODUCE EXPORTED	1}	9,868,532 8,057,902

Note.—Conversions into £ sterling, have been made at the rate of 1s. 4d. per rupee.

(a) Cocoa-nut refuse.

No. 17.—RATES and AMOUNT of CUSTOMS DUTIES LEVIED on PRINCIPAL DUTIABLE ARTICLES IMPORTED, and on all DUTIABLE ARTICLES EXPORTED, during the Year 1900.

PRINCIPAL DUTIABLE	ARTICLES.	RATES OF DUTY LEVIED DURING THE YEAR 1900.	AMOUNT RECEIVED
IMPORT DUTI	ES.	Rs. cts.	Rupees.
Bacon and Hams Beer and Ale Jement	per out per gallon per owt.	3 00 In wood, 13 cents; in bottle, 17 cents. 0 17	5,213 40,292 19,478
Cotton Manufactures : Piece Goods :			
Grey Shirtings, Cambrics Grey Domestics, Long Sheetings, Teacloths	Jaconets ad val. Cloths, ; "	On an assessed value of 55 cents per lb., 4 per cent. On an assessed value of 45 cents per lb., 4 per cent.	291,150
Other Thread, Yaın, and Twist: Grey Mule Twist, Nos. 30	··· ·· ,.)-60 ··· ,,	4 per cent. On an assessed value of 45 cents per lb., 4 per cent.)
Turkey Red Yarn Other Colours		On an assessed value of 90 cents per th, grey weight, 4 per cent. On an assessed value of 55 cents per th, grey	13,786
Curry Stuffs :		weight, 4 per cent.	J
Chillies	per owt.	1 00	53,853
Dynamite	ad ral.	0 60 20 per cent.	16,441 15,167
Earthenware and Ohinaware	,,	51 .,	21,182
Fish: Cured and Salted Maldive	per ewt.	0 50 1 00	102,348 67,324
Flour: Wheat	,,	1 00	108,927
Grain and Pulse : Beans and Peas		0.50	et 11n
Gram	,,	0 50 0 50	61,113 32,330
Paddy Rice	,.	0 88 0 50	134,527 2,783,547
Haberdashery	ad"val.	5) per cent.	87,898
Hardware Linen Manufactures	,,	5½ ,. 5½ ,,	78,099 3,357
Metals, Wrought: Iron, Galvanized	per ton	15 Its. (Iron tanks and sheets, and screws for tea- boxes, free).	
" Nails and Rivets Brass and Copper Wire an	per ewt.	0 63	11,572
Copper Sheathing, as forated Zine Wares:		3 00	2,562
Brass, Copper, Lead, Steel, Tin, Zinc, Pl. Plated Ware	Pewter, ato, and -	{ Brass and Coppor Wares, 5 Rs. per owt.; Other, 5} per cent. ad val.	} 18,450
Oil, Kerosine	per gallon	0 25 0 17	575,679
Opium	per lb.	2 00	26,727 47,510
Poonne, Gingelly Potatoes	per owt.	25 cents (except Castor-seed Poonac, free). 0 38	88,986 80,680
Silk Manufactures Fextiles of Mixed Materials (See also Cotton, Linen, Sill	ad val.	51 per cent. 51 "	57,183 66,406
Spirits :	per proof gallsn) 6 Rs., and in proportion for any greater or less	(167,497
Gin Whiskey	n n	strength, but not to be less than 5 Rs. per liquid gallon.	322,569 385,322
Sugar : Candy and Refined	per owt.	3 00	525,534
Unrefined Palm and Jaggery	,,	1 75 0 75	14,353 12,550
Tobacco:			
Unmanufactured Manufactured	per lb.	0 25 0 40	31,324 90,376
Cigars and Snuff		1 50	51,797
Umbrellas and Parasols	ad ral,	Sparkling, in bottle, 2 Rs. 50 conts; Claret and	28,605
Wines	per gallon	Still Hock, in bottle, 1 R. 25 cents; other, in bottle, 1 R. 50 cents; Claret and Still Hock, in wood, and Ginger, in wood or bottle,	63,077
Woollen manufactures	ad val.	50 cents; other, in wood, 1 R. 51 per cent.	16,301
	TOTAL AMOUNT	r of Import Duty received on \ Rs	7,100,026
		AND OTHER ARTICLES)	II.

⁽a) Conversions into £ sterling have been made at the rate of 1s. 4d. per rupee.

RATES and AMOUNT of CUSTOMS DUTIES LEVIED on PRINCIPAL DUTIABLE ARTICLES IMPORTED, and on all DUTIABLE ARTICLES EXPORTED, during the Year 1900—continued.

PRINCIPAL DUTIAB	LE ARTICLES.	RATES OF DUTY LEVIED DURING THE YEAR 1900.	AMOUNT RECEIVED.
Export Du	TIES.	Rs. ets.	Rupees.
Cinchona Bark Cocoa Coffee Spirits, Arrack Tea Plumbago (Royalty) Elephants (Royalty) (o)	per proof gallon { per owt.	0 05 0 10 0 10 1 25 10 cents per cwt., with an salditional duty of 20 cents per 100 lbs. (1). 0 25 200 00	267 3,870 1,025 49,421 } 431,271 97,925 1.000
Horns: Deer and Sambur Chanks	non 1 000	14 00 2 00	21,593 7,615
	TOTAL AMOUNT ARTICLES	r of Export Duty received on All \ \frac{\text{Ks.}}{\pi} \cdots \cdots \cdots \cdots \ \pi \cdots \cdots \ \frac{\pi}{\pi} \cdots \ (a)	613,487 40,899

(a) Conversions into £ sterling have been made at the rate of 1s. 4d. per rupee.
(b) The additional duty of 20 cents per 100 lbs. on tea was levied to provide funds to be devoted to increasing the consumption of Ceylon tea in foreign lands.
(c) No elephants can be shipped for export without the production of a permit for their removal from the District in which they were captured.

No. 18.—Amounts Deposited in and Withdrawn from the Government and Post Office Savings Banks during the Year 1900, with the Number of Banks, Depositors, and Amount standing to Credit of Depositors at the end of the Year.

		Number of		Amount.	
DESCRIPTION OF SAVINGS BANK.	Number of Savings Banks.	DEPOSITORS AT	Deposited.	Withdrawn,	Standing to credit of Depositors at end of Year, including Accrued Interest.
Government Post Office	1 147	25,547 51,778	Rupees. (a) 1,798,368 (b) 772,324	Rupces. 1,527,048 712,558	Eupees. 4,008,488 1,257,294

(a) Including interest.

(b) Excluding interest.

No. 19.—Number of Post Offices and Estimated Number of Letters, Post Cards, Books, Newspapers, &c., and Parcels, Dealt with during the Year 1900.

NUMBER OF POST OFFICES.	Delivery.	Letters.	Post Cards,	BOOK PACKETS, NEWSPAPERS, &c.	Paroels.
315	Internal External (from and to places abroad).	No. 9,506,000 5,281,000	No. 1,421,000 826,000	No. 3,152,000 1,642,000	No. 210,000 85,730
	TOTAL	14,787,000	2,247,000	4,794,000	295 780

11541-1

No. 20.—Number of Money Order Offices, and Amount of Money Orders Issued and Paid during the Year 1900.

Number of	Amount of Money Orders.			
Money Order Offices.	Issued.	Paid.		
	Rupees.	Rupees.		
147	3,645,859	488,562		

No. 21.—Number of Telegraph Offices, Number of Telegrams Dealt with, and Length of Telegraph and Telephone Line and Wire, during the Year 1900.

			Leng	гн оғ	
Number of Telegraph Offices.	NUMBER OF TELEGRAMS DEALT WITH.	Teleg	RAPH.	Telei	PHONE.
011101111		Line.	Wire.	Line.	Wiro.
77	528,893	Miles. 1,438	Miles. 2,451	Miles. 40	Miles. 205

Note.—The particulars are exclusive of submarine cable lines.

No. 22.—STATISTICS of GOVERNMENT RAILWAYS for the Year 1900.

Ī	T	Number of Miles	TRAE	FFIC.		RECEI	PTS.				Working
	LENGTH OF LINES OPEN AT END OF YEAR.	TRAVELLED BY TRAINS (EXCLUSIVE OF SERVICE).	Passengers convoyed, (a)	Goods convoyed.		Goods and Live Stock Trafflo.	Miscel- laneous.	TOTAL.	TOTAL Working Expenses.	RECEIPTS PER TRAIN- MILE.	EXPENSES PER TRAIN- MILE.
	Miles.	Miles. 1,328,074	Number. 5,708,607	Tons. 505,751	Rupees. 3,225,976	Rupces. 4,966,374	-	Rupees. 8,272,851	Rupees. 4,374,310	Rupees.	Rupees.

(a) Exclusive of season-ticket holders.

No. 23.—EXTENT of LAND under PRINCIPAL CROPS during the Year 1900.

· CINCHONA.	CINNAMON.	COCOA.	Cocoanuts.	Copper.	Cotton.	Рарпу.	OTHER GRAIN.	Тел.	Tobacco.
Acres.	Agres.	Aores. 25,369	Acres. 840,115	Acres. 7,086	Acres.	Acres. 672,584	Acres. 109,095	Acres. 405,405	Aores. 10,958

No. 24.—NUMBER of each KIND of LIVE STOOK in the Year 1900.

 Horses.	HORNED CATTLE.	GOATS.	Sheep.	Pigs.
No.	No.	No.	No.	No.
4,833	1,397,818	158,031	89,922	91,476

⁽b) Including receipts from season-ticket holders.

No. 25.—Average Prices of various Articles of Consumption in the Western Province of Ceylon during the Year 1900.

ARTICLES.							PRICES.				
Beer	•••	•••	•••	•••		per Gallon			s. 25	cts.	cts.
Bread, Whea Butter:	ten	•••	•••	•••	•••	per Lb.	0	14	to	0	25
Fresh Salt	•••		•••	•••	•••	,,	1	37 37	"	1	87 <u>1</u> 50
Cheese	•••	•••	•••	•••	•••	"	i	00 00);))	ì	25
Coffee Flour, Whez	ten	•••	•••	•••	•••	"	0	00 10	"	0	25 50
Rice	•••	•••	•••	•••	•••	per Bushel	4	00 03 }	"	5	00 06
Spirits:	•••	•••	•••	•••	•••	per Lb.	U	-	12	-	
Arrack Sugar	•••	•••	•••	•••	•••	per Gallon per Lb.	4	48 16	21 21	5 0	$\frac{00}{25}$
Tea	•••	•••	•••			"	ŏ	25	"	0	75
Tobacco, ma Wheat	nuiac	turea	•••	•••	•••	per Bushel	4	12½ 00	"	1 8	50 00

No. 26.—Average Rates of Wages Paid for Different Kinds of Labour in the Western Province of Ceylon during the Year 1900.

Descri	PTION OF LABOUR.	RATES OF WAGES.
Prædial Domestic Trades	Per Day Per Annu Per Day Per Day Per Day Per Day Per Day Per Day Per Annu Per A	m 0 15 ,, 0 50 60 00 ,, 300 00

No. 27.—Abstract of Meteorological Observations taken at Colombo (40 feet above sea-level) during the Year 1900.

				TEMPERATUR	e of the Air i	N THE SHADE.	
	Моктив.		Absolute Maximum.	Absolute Minimum.	Mean.	RAINFALL,	
January		. ,		Deg. Fah. 92·4	Deg. Fah. 68·5	Deg. Fah. 79·7	Inches. 5.72
February			•••	93.7	72-2	82.2	0.63
March			•••	95.2	73.0	84.3	3:71
April			•••	93.7	73.0	82.6	15.12
May			•••	92.7	73.8	82.7	10.63
June			•••	90.7	72.0	82.0	7.83
July			•••	89·1	73·0	80.2	6.77
August			•••	80.2	73.0	81.5	7:35
September	••		•••	89.7	73'8	80.6	4.00
October			•••	92.2	72.6	81.3	9.47
November			•••	91.2	73.0	80•1	9.25
December			•••	91.7	700	79.7	5.20
	For	тне Ү	EAR	95.5	68.5	81.4	83.68

02

No. 1.—AREA, and POPULATION of EACH SEX, distinguishing Indian and General Population, according to the Census taken in each of the years 1891 and 1901.

Area,		YEARS.	Indian P	OPULATION.	GENERAL I	POPULATION.	(excluding	TOTAL the Military	Population).
			Males.	Females.	Males.	Females.	Males.	Females.	Total.
Square miles, 705	{	1891 1901	147,595	108,421 Cannot be sep	58,787 arately stated	56,131	206,382 199,552	164,552 171,471	370,934 (a) 371,023

Note.—The area and population of dependent islands are not included in this table. The most important of such islands are the Seychelles Group, 1483 square miles in area, with a population (according to the Census of 1901) of 19,237, and Rodrigues, 40 square miles in area, with a population (according to the Census of 1891) of 2,068 persons. For further particulars respecting the Seychelles, see pp. 83-92.

(a) Including persons (469) on board the shipping in harbour.

No. 2.—Number of BIRTHS, DEATHS, and MARRIAGES during the Year 1900.

SECTIONS OF POPULATION.		Births. (a)	DEATHS. (a)	Marriages.	
Tudion			3,973 10,517	4,267 9,124	790 643
Тот.	λь		14,490	13,691	1,433

(a) Exclusive of still-births.

No. 3.—STATISTICS OF IMMIGRATION and EMIGRATION for the Year 1900.

	ïndians.	Chinese,	Отнек,	TOTAL.
Immigrants Emigrants	No.	No.	No.	No.
	4,897	826	1,646	6,869
	2,067	570	1,605	4,242

No. 4.—Number of Government and Grant-in-Aid Schools and of Teachers employed therein, Average Number of Scholars on the Rolls, and in Average Attendance, during the Year 1900.

Description of Schools.	NUMBER OF	Number of	Average	NUMBER OF ON ROLLS.	Soholans	Average
	Schools.	TEACHERS.	Males,	Females.	Тотац.	ATTENDANCE,
Government Schools Schools assisted by Grants-in-Aid .	76 98	147 (a) 191 (b)	6,722 5,803	3,124 3,832	9,840 9,635	5,955 6,280

(a) Exclusive of 6 female attendants and 117 monit ars,
 (b) Exclusive of monitors, the number of whom cannot be stated.

No. 5.—Number of Persons Apprehended or Summoned, Convicted, and Acquitted during the Year 1900.

NUMBER OF PERS	anos	Apprehended	or Summoned	•••			21,933
	1		Number	of Persons Co	ONVICTED.		NUMBER OF
		For Prædial Larceny.	For other Offences against Property.	For Offences against the Person.	For other Offences.	TOTAL.	PERSONS ACQUITTED OR DISCHARGED.
In Inferior Courts In the Supreme Court		250 —	1,381 7	826 11	15,062 —	17,519	4,378 (a) 43

⁽a) Including 4 persons found insane.

No. 6.—Total Gross Amount of the Public Revenue and Expenditure in each of the Years 1898, 1899, and 1900.

		1898.	1899.	1900.
Revenue (a)	Rx.	762,032 501,052	906,631 604,421	917,998 611,998
Expenditure (a)) { Rx. £	813,147 587,863	840,723 560,482	856,894 571,263

Notes.—Conversions into £ sterling have been made at the rate of 1s. 3¼d, in 1898, and 1s. 4d, in 1899 and 1900. The total expenditure for 1897 was 862,680 Rx. and not 762,032 Rx., as stated in the previous Colonial volume.

(4) Exclusive of loans raised and repaid.

No. 7.—Gross Amount of the various Branches of Public Revenue and Expenditure during the Year 1900.

BRANGHES OF REVENUE,	Gross Amount.	Branches of Expenditure.	Gross Amount,
Customs: Import Duties	Rx. 283,616 56,336 3,713 2,859 2,467 13,789 146,248 19,543 13,277 10,130 2,072	Governor and Legislature	Rx. 6,933 6,138 13,580 5,495 5,871 21,730 25,627 7,537
Tobacco Plantations Carried forward	554,874	Judicial - 	47,946 ————————————————————————————————————

GROSS AMOUNT of the VARIOUS BRANCHES of PUBLIC REVENUE and EXPENDITURE during the Year 1900—continued.

Branches of Revenue.	Gross Amount.	BRANCHES OF EXPENDITURE.	GROSS AMOUNT,
Brought forward	Rx. 554,374	Brought forward	Rx. 154,278
Licenses and Permits:		Ecclesiastical	15,057
Shops Other (excluding Boat Licenses)	58,216 7,631	Educational	48,165
Land Sales	147	Medical and Health Dept. (including)	(a) 101,545
Postal and Telegraph	11,438		40.055
Fines and Forfeitures	3,533	Police and Gaols	69,355
Fces of Court or Office	7,758	Woods and Forests	11,787
Education—College Fees	2,653	Immigration	12,791
Hospital and Asylum Charges	1,933	Meteorological	1,942
Burial Fees	1,453	Pensions and Charitable Allowances	47,478
Mare-aux-Vacoas Water Supply	2,868	Public Works: Recurrent	27,434
Exchange on Revenue collected by Crown Agents	2,856	Extraordinary	5,838 4,491 2,826
Contribution from Loan Commission ; for payment of Interest and Sinking ; Fund on account of the Hurricane Loan	30,000	Storekeeper General Contribution towards Military Expendi-	3,390 47,630
Interest, Commission, &c	15,631	ture	•
Railway Receipts	199,502	Rodrigues	3,298
Receipts from Rodrigues	2,027	Oil Islands	830
Woods and Forests:		Charge on account of Public Debt	83,688
Rents Shooting Leases	3,259 666	Interest and Exchange	19,871
Other	1,796	Railway Working Expenditure	138,508
Miscellaneous	10,257	Poor Law Department	16,770
		Miscellaneous	39,922
(Rx,	917,998	, Rx.	856,894
TOTAL	611,998	TOTAL £	571,263
		Loans repaid £	2,900

Neta.—Conversions into £ sterling have been made at the rate of 1s. 4d. per rupee.

(a) Including Rx. 33,904 expended on account of the plague.

No. 8.—Total Amount of the Public Debt outstanding on 31st December, 1900, with the Rates of Interest payable thereon.

Purpose for w	111011	וטסאו	RRED.		RATE OF INTEREST.	Amount of Debt Outstanding.
Railways		•••			43°/0	£ 45,893
"			•••	•••	4%	540,291
Water-Supply				•••	4%	3,600
Public Works, &c. (a)					3°/ ₀	600,000
TOTAL						1,189,284

Note.—The Sinking Fund amounted to £74,396 at the end of the year 1900. In addition, Securities to the value of £49,707 were held in trust on behalf of the Government of Mauritius on account of the Hurricane Debt.

⁽a) This loan was raised to meet the wants and necessities created by the hurricane of 1892, and to provide funds for certain public works.

71

No. 9.—STATEMENT of the REVENUE, EXPENDITURE, and DEBT of the MUNICIPAL CORPORATION of PORT LOUIS during the Year 1900.

REVENUE.	Expenditure.	DEBT. (a)
Rx. 43,630	Rx. 43,366	£ 128,900 and Rx. 24,235

No. 10.—Number and Tonnage of British and Foreign Vessels Entered and Cleared in each of the Years 1898, 1899, and 1900.

								ENTI	ERED.	,		CLEARED.					
	Years.			British.		Foreign.		Total.		British.		Fori	eign.	TOTAL.			
-						Vessels.	Tons.										
	1898	•••				197	218,050	105	109,196	302	327,216	189	210,846	104	107,452	293	318,298
1	1899			••	•••	172	224,783	100	112,586	272	337,369	175	226,500	100	112,687	275	339,187
	1900	•••	•	••	•••	182	229,851	84	107,983	266	337,834	184	223,696	84	109,410	268	333,106

Note.—The above figures include entries and clearances from and to Seychelles and the other Dependencies of Mauritius, for particulars of which see Tablo No. 12.

No. 11.—Number and Tonnage of Sailing and Steam Vessels of Each Nation Entered and Cleared during the Year 1909.

				ENT	ered.			CLEARED.							
Nationalit of Vessels.	Y	SAIL	SAILING,		STEAM,		Total.		Sailing.		STEAM.		rai,		
		Vessels.	Tons.	Vessels.	Tons.	Vessels.	Tons.	Vessels.	Tons.	Vessels.	Tons.	Vessels.	Tons.		
British		92	55,028	90	174,823	182	229,851	96	53,928	88	169,768	184	223,696		
Norwegian		7	2,609	_	-	7	2,609	8	2,870	-	_	8	2,870		
Danish		2	1,101	-	_	2	1,104	1	842		!	1	842		
German		7	3,598	2	1,811	9	5,409	6	3,489	2	1,811	8	5,300		
French	•••	.1	4,089	56	90,668	60	94,757	4	4,089	57	92,317	61	96,406		
Portuguese	•••	-		1	60	1	60	_	-	1	60	1	60		
Italian	•••	3	2,208	_	_	3	2,208	3	2,096	_	-	3	2,096		
American		2	1,836	-	_	2	1,836	2	1,836	_	-	2	1,836		
TOTAL	•••	117	70,472	149	267,362	266	337,834	120	69,150	148	263,956	268	333,106		

Note.—The above figures include entries and clearances from and to Seychelles and the other Dependencies of Mauritius, for particulars of which see Table No. 12.

11511-1

No. 12.—NUMBER and TONNAGE of BRITISH and FOREIGN VESSELS ENTEREL and CLEARED FROM and TO EACH COUNTRY, with CARGOES and in BALLAST, during the Year 1900.

COUNTRIES FROM		With C	Argoes.			in Ba	LLAST.		WITH	Cargoes	and in I	BALLAST
AND TO WHICH ENTERED AND CLEARED.	Bri	TISH.	For	EIGN.	Brr	rish.	For	eign.	Bri	TISH.	For	REIGN.
	Vessels.	Tons.	Vessels.	Tons.	Vessels.	Tons.	Vessels.	Tons.	Vessels.	Tons.	Vessels	Tons
						ENT	ERED.					
United Kingdom	38	71,243	1	1,873	_	-	1	1,595	38	71,243	2	3,46
British Possessions: Cape Colonies	4	6,219	_	_	15	27,761	_	_	19	33,980	<u>"</u> –	_
Seychelles	10	968	3	786				_	10	968	3	70
Other Dependen- cies of Mauritius.	31	6,551	. 1	262	-	_		_	31	6,551	1	26
Continental India	46	85,485	1	436	1	1,726	-	-	47	87,211	1	43
Singapore	2	1,019	-	_	_	_ ;	_	_	2	1,019	-	! -
Hong Kong	-	-	2	1,811			_	-	_	_	2	1,81
Australia	15	11,678	1	288	1	875		-	16	12,553	. 1	28
France	1	779	41	76,110		- }	-	_	1	779	41	76,11
Madagascar		_	19	8,694	2	214	3	4,860	2	214	22	13,65
Other French Possessions.	5	4,832	2	2,909	5	5,178	8	4,777	10	10,010	ō	7,68
Philippine Islands	-	-	_	_	-	- 1	_	-		-	_	-
United States	1	668	2	1,329	-	-	-	_	1	668	2	1,32
Other Foreign Countries.	5	4,655	3	2,193	-	-	1	60	5	4,655	4	2,23
TOTALS OF BRITISH }	158	194,097	76	96,691	24	35,754	8	11,292	182	229,851	84	107,98
TOTAL			234	ارـــا			32				266	
Tons		290,	788			47,0	46			337,8	884	
				A 200	-	CLE/	RED.	-				
United Kingdom	_	_	2	3,491	_	_		_	_		2	3,49
British Possessions : Cape Colonies	14	28,887	_		1	2,195			15	31,082		
Seychelles	22	19,123	2	524	_	2,155 ;		_	22	19,123	2	52
Other Dependen.	33	6,947	1	262	- 1	875		_	34	7,822	1	26
cies of Mauritius. Continental India	47	79.986	2	2,942	18	31,972	_,	2,227	65	111,958	3	5,16
Singapore		_	2	1,811	1	519	2	1,836	1	519	4	3,61
Australia	8	6,147	3	2,127	19	28,452	6	6,031	27	84,599	9	8,15
Fiji	_	_	_	_	_	-	1	136	_	_	1	43
France	1	628	2	2,909	_	_	_	_	1	628	2	2,90
Madagascar	2	176	12	8,125	_	_	6	3,396	2	176	18	11,52
Other French Posses-	_	_	19	34,705	2	200	18	32,876	2	200	37	67,58
sions. Philippine Islands	_	_	_	_	7	4,481	<u> </u>	_	7	4,481		_
United States	4	7,803	_	_	_ '	_	_	_	4	7,803		_
Other Foreign Countries.	3	4,785	2	475	1	520	3	5,237	4	5,305	5	5,71
Totals of British } AND OF FOREIGN \$	134	154,482	47	57,371	50	69,214	37	52,039	184	223,696	84	109,41
(Vessela	181				/ - 1 87				268			
TOTAL VOSSOIT	211,853			87 121,253			333,106					

No. 13.—Total Value of the Imports and Exports of Merchandise, and of Bullion and Specie, in each of the Years 1898, 1899, and 1900.

	· · · · · · · · · · · · · · · · · · ·		lmports. (a)		Exports. (a)			
	YEARS.	Merchandise.	Bullion and Specie.	Total.	Merchandise.	Bullion and Specie.	Total.	
1898	{ Rupees	24,006,970 1,587,961	4,768,798 315,436	28,775,768 1,903,397	27,537,930 1,821,519	1,600,840 105,889	29,138,770 1,927,408	
1899	{ Rupees	27,620,612 · 1,841,374	1,093,138 72,876	28,713,750 1,914,250	25,024,037 1,668,269	40,274 2,685	25,064,311 1,670,954	
1900	{ Rupees	27,459,494 1,830,633	4,525,510 301,701	31,985,004 2,132,334	31,745,759 2,116,384	171,990 11,466	31,917,749 2,127,850	

Note.—Conversions into £ sterling have been made at the rate of 1s. 3½d. per rupee in 1898, and 1s. 4d. in 1899 and 1900.

(a) Including Imports and Exports from and to Seychelles and the other Dependencies.

No. 14.—Total Value of Imports and Exports (including Bullion and Specie) from and to each Country, distinguishing the Exports of Domestic and other Produce, during the Year 1900.

									EXPORTS.	
	,	Coun	TRIES.				Imports,	Produce of Mauritius. (a)	Produce of other Countries.	Total. (a)
United King	dom		•••	•••	•••	•••	Rupees. 8,418,285	Rupees. 2,749,904	Rupees. 156,499	Rupees. 2,906,403
British Poss Cape of Go							16,622	4,927,879	18,063	4,945,442
Natal	•••	••••	•••	•••	•••	•••	480	135,158	8,179	143,337
Seychelles		•••		•••	•••	•••	217,512	53,374	101,875	158,249
Other Dep	endenc	ies of	Mauriti	us (b)	•••	•••	568,186	10,999	342,473	353,472
Aden	•••	•••	•••	•••	•••	•••	2,966	24,304	273	21,577
India	•••	•••	•••	•••	•••	•••	15,703,412	17,587,776	52,042	17,639,818
Coylon			•••	•••	•••	•••	31,915	20,517	15,910	36,487
Straits Set Hong Kon	otenion ~		•••	•••	•••	•••	220,395 1,853	16,255 83,743	1,980	18,235
Australasi	g	•••	•••	••	•••	•••	841,614	1,710,669	8,457 325	92,200 1,710,994
Other	•••	•••	•••	•••	•••	•••	18,401	1,710,005	_ 020	1,710,554
T	отаь Е	BRITIS	su Possi	ession	s		17,626,326	24,570,204	552,607	25,122,811
					~	•••				20,122,011
3weden Denmark	•••	•••	•••	•••	•••	•••	30,530	II —	_	_
Germany	•••	•••	•••	•••	•••	•••	57,868 190,584	80,187	-	
Holland	•••	•••	•••	•••	•••	•••	68,074	21,105		80,187
Dutch Posses	sions :	•••	•••	•••	•••	•••	00,011	21,100		21,105
Java	•••						21,923	 		
Belgium	•••	•••	•••	•••	•••	•••	40,914	l -		
Franco	•••	•••	•••	•••	•••	•••	3,193,391	423,732	17,567	441,299
French Posso								i '	' 1	1
Madagasca		•••	•••	•••	•••	•••	448,468	3,316	179,166	182,482
Glorieuso 1	sland	•••	•••	•••	•••	•••	31,820	1,150	19,934	21,084
Réunion	•••	•••	•••	•••	•••	•••	144,596	292,495	320	292,815
Pondicher: Portugal	У	•••	•••	•••	•••	•••	113,697	-	4,052	4,052
Portugui Portuguese I	ouenant.	ong ir	Tout A	Frien	•••	•••	12,881	10.004	- 800	10.004
Y					•••	•••	15,320	19,064	800	19,364
Spain Switzerland	•••	•••	•••	•••	•••	•••	46,806	_	_	
Zanzibar	•••	•••	•••	•••	•••	•••	8,776	111,987		111,987
China		•••	•••		•••		140,737	111,001		111,501
Japan	•••	•••	•••				25,791	i _	_	
United States	·	•••	•••	•••			759,443	2,687,720	_	2,687,720
Chili	•••	•••	•••	•••	•••		228,559		_	
Uruguny	:".		•••	•••	•••		13,689			_
Argentine Co	nfedera	ition	•••	•••	•••		231,353	- 1	- 1	
Other Foreig	n Coun	tries	•••	•••	•••		85,170	21,810	4,130	25,940
			Тотац			(Rs.	81,985,004	30,982,674	935,075	31,917,749
			11'O'M 1 1	•••	•••			1 00.002.014 1	700.010	01.011.110

Note.—Conversions into \pounds sterling have been made at the rate of 1s. 4d. per rupee.

⁽a) The value of the exports of articles, the produce and manufacture of the Colony, is exclusive of shipping charges amounting to Rs. 1,975,698 in 1900.
(b) For the Imports from and Exports to the rarious Dependencies, see the next table.

No. 15.—TOTAL VALUE of IMPORTS from and of EXPORTS to the DEPENDENCIES of MAURITIUS, other than SEYCHELLES, during the Year 1900.

D	EPEND:	enoies	.			IMPORTS. (FROM DEPENDENCIES.)	EXPORTS. (a) (To Dependencies.)
						Rupees.	Rupees.
Rodrigues	•••				•••	135,822	150,910
Agalega	•••			•••	•••	143,646 •	44,973
Coetivy			•••	, 		23,581	4,658
Diego Garcia		•••		•••		101,727	61,421
Eagle Island		•••			•••	10,964	11,176
Peros Banhos	•••			•••	•••	43,002	21,692
St. Brandon	•••	•••			•••	46,743	10,041
St. Juan de Nova					•••	2,509	4,596
Six Islands	•••			•••		33,125	13,772
Solomon Islands		•••	•••	•••	•••	27,067	19,234
	m				(Rs.	568,186	342,473
	TOTAL		•••	•••	£	37,879	22,832

Note.—Conversions into £ sterling have been made at the rate of 1s. 4d. per rupee.

(a) Exclusive of the value of sugar experted from Mauritius to the above Dependencies, amounting to Rs. 10,999.

No. 16.—QUANTITIES and VALUE of PRINCIPAL ARTICLES (including BULLION and SPECIE) IMPORTED from VARIOUS COUNTRIES during the Year 1900.

ARTIOLES, AND COUNTRIES WHENOE IMPORTED.	Quantities.	Value.	Articles, and Countries whence Imported.	Quantities.	Value.
Ammonia, Sulphate of: United Kingdom Australia Other Countries Total	Xilos, 4,260,840 820,928 70,900 5,152,668	Rupees. 861,283 139,458 6,600 1,007,341	Bags, Empty, of all kinds: India Other Countries Total	No. 2,756,647 520,134 3,276,781	Rupecs. 668,111 47,917 716,028
Apothecaries' Wares: United Kingdom France Other Countries Total	-	77,619 69,741 13,876 161,236	Beof, Salted: United Kingdom United States Other Countries Total	Xilos. 8,882 255,876 19,629 283,887	4,548 145,115 8,612 153,270
Apparel: United Kingdom India Franco China Other Countries Total	. –	49,480 81,305 29,492 16,829 8,305	Beer and Ale: United Kingdom Other Countries Total	=	163,535 7,054 170,589

Note.—The totals shown for each article are exclusive of Imports from Dependencies other than the Seychelles, the Imports (if any) from such Dependencies being shown separately.

0.6

QUANTITIES and VALUE of PRINCIPAL ARTICLES (including Bullion and Specie) Imported from various Countries during the Year 1900—continued.

ARTICLES, AND COUNTRIES WHENCE IMPORTED.	Quantities.	Value.	ARTICLES, AND COUNTRIES WHENCE IMPORTED.	Quantities.	Value.
Boots and Shoes: United Kingdom India France Other Countries	=	Rupees. 38,257 43,184 53,496 4,556	Flour, Wheat: India Australia Argentine Republic Other Countries	Kilos. 4,417,373 1,287,001 412,300 40,072	Rupces. •559,531 189,240 65,920 7,298
Total		139,493	Total	6,156,746	821,989
Bran: India Other Countries Total	Kilos. 1,767,428 143,209	160,513 17,997 178,510	Ghee : India	Kilos. 115,400	105,774
Coal: United Kingdom India Australia Other Countries	Kilos. 34,897,912 17,027,195 4,433,308 11,630	635,229 318,678 66,439 4,547	Grain and Pulse: Dholl: India	Kilos. 3,796,326	405,959
Total	56,370,015	1,024,888	Gram: India	Kilos. 7,219,121	660,058
Coffee: India Coylon Java United States Other Countries	Kilos. 81,615 42,152 43,736 32,439 13,863	33,241 13,359 21,923 15,223 6,045	Oats: India Australia Other Countries	Kilos. 2,455,094 776,861 195,225	262,846 88,582 36,116
Total	213,805	89,791	Total	3,427,180	387,544
Copper Sheets and Nails: United Kingdom Foreign Countries Total	Kilos. 41,990 12,970 54,960	59,945 16,428 76,873	Pulse: India France Madagascar Other Countries	Kilos. 1,058,868 36,716 72,462 78,568	113,846 7,132 18,202 13,377
			Total	1,246,614	152,557
Cotton Manufactures : Plain : United Kingdom India Other Countries	Metres. 5,485,558 425,484 37,230	698,561 61,187 12,835	Rodrigues	27,838	4,265
Total	5,948,272	772,583	India Other Countries	Kilos. 48,529,549 475,169	5,274,289 63,505
			Total	49,004,718	5,337,744
Coloured: United Kingdom India France Pondicherry Switzerland Other Countries	Metres, 4,286,383 277,805 116,337 210,111 122,069 12,230	693,196 48,769 59,838 33,234 18,250 7,624	Other Grain: India Argentine Republic Other Countries	<i>Kilos.</i> 1,057,187 168,300 57,986	127,174 31,080 5,025
Total	5,024,935	860,911	Total	1,283,473	163,279
Fish, Dried or Salted: United Kingdom Cape Colony	Kilos. 28,426 32,738	13,278 11,760	Dependencies other than Seycholles }	5,727	466
India	815,541 83,951 61,388 41,125	81,383 17,307 16,888 15,752	Haberdashery (except Silk Ribbons): United Kingdom India France Other Countries	=	258,099 34,548 350,049 51,847
Dependencies other than } Soychelles }	366,779	60,262	Total		694,543

Note.—The totals shown for each article are exclusive of Imports from Dependencies other than the Seychelles, the Imports (if any) from such Dependencies being shown separately.

11541--1

QUANTITIES and VALUE of PRINCIPAL ARTICLES (including BULLION and SPECIE) IMPORTED from VARIOUS COUNTRIES during the Year 1900—continued.

ARTICLES, AND COUNTRIES WHENCE IMPORTED.	Quantities.	Value.	Apticles, and Countries whence Imported.	Quantities.	Value.
Hardware and Cutlery:		Rupces.	Live Stock-cont.	No.	Rupees.
United Kingdom France	_	529,586 93,107	Mules: Argentine Republic	268	67,000
United States Other Countries	_	19,729 17,683	Uruguay	268	40,200
Total		660,105	Total	536	107,200
,			Machinery and Mill	-	
Iron:			Work: United Kingdom	_	242,334
Bars: United Kingdom	Kilos. 1,124,364	219,701	Germany France	_	18,000 18,092
France	1,140	. 72	Total		278,426
Total	1,125,504	219,773	Manure :		
Sheet:	Kilos.		Guano:	Kilos. 1,421,608	44,826
United Kingdom	685,271	147,523	Australia	75	. 6
<u></u>	5,080	1,295	Madagascar	873,760	56,066
Total	690,351	148,818	Total	2,295,443	100,897
			St. Brandon	614,470	22,800
Lard: United Kingdom	Kilos. 3,185	1,956	Other Sorts (a):	Kilos,	
India France	41,550 153,393	25,169 93,386	United Kingdom	1,479,027 1,850,104	200,277 208,619
Ohina United States	65,448 208,489	25,452	Other Countries	252,672	12,377
m.,		123,493	Total	3,581,803	421,303
Total	472,065	269,456	Dependencies other than { Seychelles }	220,660	5,464
Leather, Wrought (See also "Boots and Shoes."):		•			
United Kingdom	_	20,271 17,152	Military Stores : United Kingdom		864,802
France	=	80,711	India		102,936
i		2,318	Total	-	967,738
Total		120,452	Oil:		
Lime:			Castor : India	Kilos, 282,441	104,845
Phosphato of :	Kilos.				
United Kingdom Franco	275,910 470,000	48,522 60,452	Cocoa-nut : Soycholles	Hectolitres. 5,258	132,959
Total	745,910	108,974	Dependencies other than l	<u> </u>	
1			Soyoholles	17,130	353,064
Superphosphate of : United Kingdom	Kilos. 1,100,230	110,518	Mustard :	Kilos,	
France Other Foreign Countries	130,000	11,346	India	533,844	200,827
Į.	25,208	5,168		-	
Total	1,255,438	127,062	Petroleum: India	Hectolitres,	30
Live Stock:		,	United States	13,248	121,568
Cows and Oven: Madagascar	No. 3,590	342,493	Total	13,249	124,598
Rodrigues		4,509	All other, not otherwise	·	
,		-,,,,,,	mentioned: United Kingdom	_	53,331
Horses:	No.		India France	=	53,831 108,822 42,099
Australia Sandalwood (b)	270	62,850 59,300	Pondicherry	=	41,042 99,238
Other Countries		15,449	Other Countries	=	348
Total	663	137,599	Total	_	344,380
Six Islands	9	1,800	Peros Banhos	_	53
		-	-		

Note.—The totals shown for each article are exclusive of Imports from Dependencies other than the Seychelles, the Imports (if any) from such Dependencies being shown separately.

(a) See also "Ammonia" "Lime," "Potash," and "Soda."

(b) Sic in original.

QUANTITIES and VALUE of PRINCIPAL ARTICLES (including BULLION and SPECIE) IMPORTED from VARIOUS COUNTRIES during the Year 1900—continued.

ARTICLES, AND COUNTRIES WHENCE IMPORTED.	Quantities.	Value.	Articles, and Countries whence Imported.	Quantities.	Value.
Painters' Colours and Materials:		Rupees.	Tea: Ceylon	Kilvs. 13,246	Rupees. 14,005
United Kingdom Other Countries		98,981 9,948	Other Countries	12,322	10,287
Total		108,929	Total	25,568	24,292
Pockets, Empty (bags): India	No. 890,041	157,128	Tobacco: Unmanufactured: India Réunion	Kilvs. 60,588 15,966	26,696 19,796
Datask Mituuta of	76:7		Total	76,554	46,492
Potash, Nitrate of : United Kingdom India	Kilos, 61,960 1,524,013	18,507 388,830	Rodrigues	104,345	54,479
Total	1,585,973	407,337	Manufactured :	Kilos.	
Provisions, Preserved : United Kingdom	_	32,995	Réunion United States Other Countries	37,613 89,193 2,798	94,032 133,126 5,556
France United States Other Countries	=	51,062 19,076 30,901	Total	129,601	232,714
Total		134,034	Cigars :	Kilos,	
Dependencies other than Seychelles }	_	569	India Other Countries	6,276 351	16,213 3,745
			Total	6,627	19,958
Soap : United Kingdom Other Countries	Kilos. 660,483 17,701	145,187 8,850.	Wine: Claret (in wood): Franco	Hectolitres.	770 010
Total	678,184	149,037	Other Countries	23,062	778,818 10,594
Soda, Nitrate of: United Kingdom Chili	Kilos. 5,334 2,391,080	899 228,559	Total Other:	23,377	789,412
Total	2,396,423	229,458	United Kingdom France Other Countries	=	6,665 155,748 29,251
No. 1 14	<u> </u>		Total		185,664
Spirits: Brandy: United Kingdom France	<i>Litres.</i> 1,215 51,185	1,872 105,684	Wood and Timber: Boards and Planks:	Cubic Metres.	·
Total	52,400	107,556	Singapore Other Countries	3,204 10	140,95? 495
Whiskey:	Litres.	#p 2	Total	3,214	141,452
United Kingdom France	40,215 140	73,222 72	Coetivy	6	25
Total	40,855	73,294	Shooks: United Kingdom	Bundles, 65,116	291,518
Stationery: United Kingdom France Other Countries	=	79,015 37,679 11,008	India France United States	8,268 200 9,065	28,270 1,650 25,951
Total		127,702	Total	82,649	347,389
Sugar : Haw : All Countries	Kilos. 597	200	Timber: India Australia Other Countries	Cubic Metres, 2,750 391 110	482,328 23,092 5,499
Rofined:	Kilos.		Total	3,251	510,919
All Countries	1,275	363	Dependencies other than Seycholles	14	147

Note.—The totals shown for each article are exclusive of Imports from Dependencies other than the Seychelles, the Imports (if any) from such Dependencies being shown separately.

11541—1 C 7

QUANTITIES and VALUE of PRINCIPAL ARTICLES (including Bullion and Specie) Imported from various Countries during the Year 1900—continued.

ARTIOLES, AND COUNTRIES WHENCE IMPORTED.	Quantities.	Value,	Articles, and Countries wernee Imported.	Quantities.	Value.
Woollen Manufactur of all kinds (a): United Kingdom India France Other Countries Total	es — — — — — — — — — — — — — — — — — — —	Rupees. 143,335 13,459 118,437 11,505 286,736	Bullion and Specie—cont. Specie: Gold: United Kingdom France		Rupees. 34,330 1,700 36,030
Bullion and Specie: Bullion: India France Total		33,294 133 33,427	Silver: United Kingdom India France Total TOTAL VALUE OF PRINCIPAL AND OTHER ARTICLES IMPORTED	Rs. 31,	

Note.—The totals shown for each article are exclusive of Imports from Dependencies other than the Seychelles, the Imports (if any) from such Dependencies being shown separately.

No. 17.—QUANTITIES and VALUE of PRINCIPAL ARTICLES of DOMESTIC PRODUCE EXPORTED to VARIOUS COUNTRIA. during the Year 1900.

ARTICLES, AND COUNTRIES TO WHICH EXPORTED.	Quantities.	Value.	ARTICLES, AND COUNTRIES TO WHICH EXPORTED.	Quantities.	Value.
Fibre, Aloe: United Kingdom Germany Holland France	Xilos. 2,456,205 209,130 166,650 273,356	Rupes	Sugar, Raw: United Kingdom Cape Colonies Natal Seycholles Aden India Coylon	Kilos. 9,300,962 29,858,872 774,831 242,730 122,487 104,261,386 120,307	Rupecs, 1,534,659 4,926,714 127,847 40,050 20,210 17,203,129 19,851
Machinery and Mill Work: Réunion Other Countries Total		289,855 3,800 293,655	Hong Kong Australia France Beira Glorieuse Island Mombassa Zanzibar	478,302 10,367,690 1,964,796 115,540 1,543 121,758 678,708 16,289,215	78,020 1,710,669 324,191 19,064 255 20,090 111,987 2,687,720
Molasses : United Kingdom	Kilos, 507	17	Total Dependencies other than a Soychelles	174,699,127	28,825,856
India Total	14,928,650 14,929,157	380,618	Vanilla: United Kingdom	Kilos, 4,417 186	165,375 4,446
Spirits, Rum : United Kingdom Other Countries	Litres, 1,892,877 77,349	212,251 11,835	Total	1,562	169,821
Total Dependencies other than Soychelles.	1,970 226 4,918	224,086 6,996	TOTAL VALUE OF PRINCIPAL AND OTHER ARTICLES OF DOMESTIC PRO- DUCK EXPORTED	Rs. 30, £ (a) 2,	982,674 065,512

Note.—The totals shown for each article are exclusive of Exports to Dependencies other than the Seychelles, the Exports (if any) to such Dependencies being shown separately.

 ⁽a) Including goods made of wool mixed with other materials.
 (b) Conversions into £ sterling have been made at the rate of 1s. 4d. per rupce.

⁽a) Conversions into £ sterling have been made at the rate of 1s. 4d. per rupee.

C 8

No. 18.—RATES and AMOUNT of CUSTOMS DUTIES levied on PRINCIPAL DUTIABLE ARTICLES IMPORTED and EXPORTED during the Year 1900.

		PRIN	CIPAL	Duti	ABLE .	ARTIC	LES.			RATES OF DUTY LEVIED DURING THE YEAR 1900.	AMOUNT RECEIVED.
			IM	PORT]	Dutie	s.				7	70
Apothecaries'	Vares		•••		•••				ad val.	Rs. cts.	Rupces. 14,062
Apparel	::-	•••	•••	•••	•••	•••	•••	•••	,,	10%	9,622
Bags, Empty : Beer and Ale, i			•••	•••	•••	•••	•••	pe	r 100 Bags	1 20	31,173
Deer and Ale,	in ho	ou ttles (n	ot abo	ve 1 /ii	be ene	h)	•••	per	· Heatolitre Doz. Bottles	7 85 1 20	35,784 12,992
Boots and Sho	08	•••				···	•••	1,0, 1	ad val.		13,127
Bran	•••	•••	•••	•••	•••	•••	•••	pe	r 100 Kilos.	0 80	16,815
Coal Coffee	••	• •	•••	•••	•••	•••	•••		1,000 Kilos.		26,763
Coffee Cordials and L	ianen	rs	•••	•••	•••	•••	•••		r 100 Kilos. per Litre		11,469 $14,102$
Cotton Manufa		es: Pla	iin	•••		•••	•••	•••	ad val.	10%	30,015
		Col	oured	•••	•••	•••	•••				88,328
Fish: Dried or			•••	•••	•••	•••	•••		· 100 Kilos.	1 00	5,437
Flour: Wheat Gandia			•••		•••	•••	•••	•••	per Kilo.	0 90 22 00	61,325
Ghee	•••	•••	•••	•••	•••	•••	•••	ne	· 100 Kilos.		53,432 15,509
Grain and Pul	se : I		•••	•••			•••		27	1 10	46,739
		ram	•••	•••	•••	•••	•••		37	1 10	77,062
)ats Lice	••	•••	•••	•••	•••	•••	17 17	1 10	41,892
Haberdashery			•••	•••	•••	•••	•••	•••	"ad val.	0 60 10%	330,681 68,846
Hardware and	Cutle	ery	•••			•••	•••			10%	43,229
Lard		• • • • • • • • • • • • • • • • • • • •	***	•••	•••	•••	•••	pe	r 100 Kilos.	4 15	23,917
Matches	•••	•••	•••	•••	•••	•••		ver Gros	s Boxes (a)	1 10	70,512
Oil : Castor	•••	•••	•••	•••	•••	•••	•••	pe	" 100 Kiloś.	3 30 (When imported from)	12,259
Cocoanut	•••		•••	•••	•••	•••	. 	pe	r Hectolitre	Oil Islands, 6 cts.;(g) (from elsewhere, (10,850
Gingely								210	· 100 Kilos.	(1 R. 65 cts.)	2,882
Nustard	•••		•••	•••	•••	•••	•••	pe	100 11108.	2 75	16,279
Petrolem	n	•••	•••	•••	•••	•••	•••	per	· <i>Iloctolitre</i>		74,086
Pistachio		•••		•••	•••		•••	pe	* 100 Kilos.	2 75	10,505
Opium, Crude Paper, Cigaret	•••	•••	•••	•••	•••	•••	•••	VII. (59,600
Provisions, Pro	iu Sarve	d (e)	•••	•••	•••	•••	per	Aut (g)	vss weight) ad val,		37,104 13,804
Salt						•••	•••		100 Kilos.	2 60	53,030
Soap (ordinary				nted)	•••	•••	•••	`	**	1 40	10,547
Spirits : Brand				•••	•••	•••	•••	•••	per Litre	1) (80,712
Genev Rum		•••		•••	•••	•••	•••	•••	"	} 1 32(b) {	7,339 535
Whisl				•••	•••	•••	•••	•••	27 27	1) /1	59,737
Stationery		•••	•••	•••	•••	•••	•••		ad val.	10%	8,055
Sulphur, Com				•••		•••	•••		100 Kilos.		4,824
Tobacco : Ciga Man		 ured (e	···	···· Tionra)	•••	•••	•••	•••	per Kilo.	3 30 2 45	23,996 336,562
Unn	anuf	acture		 	•••	•••	•••		"	1	154,682
Wine, m bottle								me I	n Doz. Bottles	Sparkling, 2 R. 50 ots.)	•
•	- (HO										218,394
" other Wood and Tim	hor ·	Roarda	und D	lanka		•••	•••		Heatolitre ad val.	19%	9,012
Shooks						•••	•••		Bundlo (f)		50,171
Timber		•••	•••	•••		•••		4	ad val.		32,237
Woollen Manu	iactu	res	•••	•••	•••	•••	•••	•••	11	10%	27,886
	Tor	evr vy	IOUNT	of Im	PORT	Duty	PAID	INTO T	HE TREASU	ry {	2,836,155 189,077
			Ex	PORT 1	Dutie	s.					
_					··	•				Rs. cts.	Rupecs.
Sugar		. n	•••	•••	•••	•••	•••		100 Kilos.	0 32	559,263
Goods exported landed i				norie	•••	•••	•••	per 1	,000 Kilos.	1 000	4,097
		usit ioi vessels			d re-sh	ipped	•••		"	$\left \left\{\begin{array}{cc} 1 & 00(h) \\ \end{array}\right.\right\}\right $	Not stated.

The kilo = 2.2046 lbs.; the hectolitre (100 litres) = 22 gallons.

The kilo = 2.2046 lbs.; the hectolitre (100 litres) = 22 gallons.

Notes.—In addition to the duties stated above, a surcharge on the amounts payable at the rates given was levied of 14 per cent. until 18th April, 1900, and of 10 per cent. thereafter.

Animals and goods, other than tobaceo (see (a) note), oils, and spirits, the produce of any Dependency of Mauritius, except the Scychelles, were admitted Free of duty.

The exchange on goods from gold currency countries was fixed at 15 rupees per £ sterling for 1900.

(a) Containing cach not more than 100 matches, and a proportional duty on boxes containing more than 100.

(b) There is no allowance for under-proof, but a proportionate increase for over-proof.

(c) If grown and produced in Rodrigues, Free; but if in any other of the Dependencies, except Scychelles, 35 cts. for kilo.

(d) With an additional duty of R. 1 32 cts. for hectolitre for each degree, or fraction of a degree, of alcohol above. 16 degrees (Gay Lusses) contained in Bordeaux, Provonce, and similar wines.

(e) Excluding Bacons, Hams, Sausages, Tongues, and Beef or Pork, salted.

(f) Containing not more than sufficient to make one barrel, cask, or tierce, and a proportional of duty on bundles containing more than the above quantity.

(g) Provided that the proprietors or lessees of the Oil Islands pay into the Treasury Rs. 6,000 on or betore the 30th January in each year; otherwise \(\frac{1}{2} \), per gallon in addition to the duty of 6 cts. per hectolitre.

(h) No duty was charged on goods transhipped direct from vessel to vessel without being landed.

11541--1

No. 19.—Amount Deposited in and Withdrawn from the Government Savings Bank during the Year 1900, with the Number of Depositors and the Total Amount Standing to their credit at the end of the Year.

,	AMOUNT.						
NUMBER OF DEPOSITORS AT END OF YEAR,	Deposited.	Withdrawn.	Standing to Credit of Depositors at end of Year, including Interest credited.				
25,060	Rs. 1,048,813	Rs. 1,076,694	Rs. 2,940,811				

No. 20.—Number of Post and Telegraph Offices and Estimated Number of Letters, Newspapers, &c., and Telegrams Dealt with during the Year 1900.

Number o	F OFFICES.		T	Page Grana	V	Dinama	Mar van 1 va
Postal,	Telegraph.		LETTERS.	Post Cards.	Newspapers.	PARCELS.	TELEGRAMS.
60	51 {	Internal External (from and	No. 1,180,906 434,888	No. 89,336 6,043	No. 1,021,482 476,477	No. — 11,505	No. 65,134
		to places abroad). TOTAL	1,615,794	95,379	1,497,959	11,505	65,134

No. 21.—NUMBER of MONEY ORDER OFFICES and AMOUNT of MONEY ORDER TRANSACTIONS between the COLONY and PLACES ABROAD during the Year 1900.

	Number of	AMOUNT OF M	ONEY ORDERS.
	Money Order Offices.	Issued.	PAID.
•	60	£ 5,067 and . Rs. 201,861	£ 8,202 and Rs. 33,945

No. 22.—Length of Government Railways open for Traffic, Number of Passengers and Tonnage of Goods Carried, Number of Train-Miles Travelled, and Amount of Receipts and Expenditure during the Year 1900.

Length of Lines open f	or Traffic		•••	•••	•••	•••	Mile	. 1031
Number of Passengers ,, ,, Scason-tick	(exclusivet holders	e of	season-ti	eket 	holders)		•••	11,000
Quantity of Goods carr Sugar Sugar Canes Other Merchandis	··· e	 1 qua	 untity of	 Goo	 ds carried		Ion	s 128,362 93,675 113,051 335,088
Total Train-mileage Earnings per mile oper ,, train m Experditure per mile ,, train	n ile open	•••	•••				Mile Rupec n n	

81

LENGTH OF GOVERNMENT RAILWAYS OPEN for TRAFFIC, NUMBER OF PASSENGERS and TONNAGE of GOODS CARRIED, NUMBER OF TRAIN-MILES TRAVELLED, and AMOUNT OF RECEIPTS and EXPENDITURE during the Year 1900—continued.

RECEIPTS: Coaching Traffic:						1	
Passengers—Ordina				•••	***	Rupees	747,389
" Season	٠.		•••	•••		, l	251,622
Parcels, &c		• •••	•••	•••	•••	22	46,581
т	otal C	oaching	•••		•••	,,	1,045,592
						=	<u> </u>
Goods Traffic :						J	
Sugar			•••	•••	•••	,,	488,208
Sugar Canes			•••	•••	•••	,,	39,532
Other Merchandise	••	• •••	•••	•••	•••	,,	381,366
T	otal G	oods			•••	,,	909,106
						-	والمحادث والمستوات
Miscellancous			•••	•••	•••	,,	47,973
Tor	TAL R	ECEIPTS	•••	•••		"	2,002,671
						=	
EXPENDITURE:							
Maintenance of Way, an Locomotive Power and I	d Wor	ks	•••		•••	,,	341,128
Locomotive Power and I	Rolling	g Stock		•••	•••	,,	781,320
			•••	•••	•••	,,	211,258
General Charges			•••	•••	•••	"	51,374
Tor	PAT. E	XPENDIT	IDE		•••	,, -	1,385,080

Note.—There are no Private railways in the Colony.

No. 23.—APPROXIMATE EXTENT of LAND under PRINCIPAL CROPS on SUGAR ESTATES during the Year 1900.

SUGAR CANE.	Aloes.	Coffee.	EMBREVADES, BEANS, PEAS, AND LENTILS.	Tea.	Manioo,	TOTAL EXTENC UNDER CROP.
Arpents. 67,689	Arpents. 2,093	Arpents.	Arpents.	Arpents. 96	Arpents.	Arpents. 76,037

The Arpent = 1.05 acres nearly.

Note.—The above figures are approximate, and have been compiled from returns furnished by Managers of certain Sugar Estates only.

No. 24.—ESTIMATED NUMBER of VARIOUS KINDS of LIVE STOCK on SUGAR ESTATES during the Year 1900.

Mules and Asses.	HORNED CATTLE.	Sнеер.	GOATS.	Pigs.
No.	No.	No.	No.	No.
2,678	10,027	562	4,649	3,720
•	No.	No. No.	No. No. No.	No. No. No.

Note.—The above figures are approximate, and have been compiled from returns furnished by Managers of certain Sugar Estates only.

82

No. 25.—AVERAGE PRICES of VARIOUS ARTICLES of USE or CONSUMPTION in October of the Year 1900.

Wheaten Flour Bread Horned Cattle Horses Swine Swine Sutter, fresh Milk Cheese Beef Mutton Pork Rice Coffee Fea Wine Beer Wine Beer Fresh Beer Fresh Beer Beer Fresh Beer Fresh Beer Fresh Beer Fresh Fresh Beer Fresh Fresh Beer Fresh Fresh Beer Fresh .

Note.—The kilo = 2.2046 lbs.; the litre = 1.76 pints.

No. 26.—Average Rates of Wages for various Descriptions of Labour during the Year 1900.

Desor	DESCRIPTION OF LABOUR.								
Prædial Domestic Trades	{ Por Day { Por Day { Por Annum (a) } { Por Day { Por Annum (b) } { Por Day { Por Annum (c) } }	Rs. cts. Rs. cts. 0 50 to 0 75 66 00 to \$4 00 75 cts. 120 00 to 300 00 1 00 to 1 50 Rs. 240.							

(a) With rations, lodgings, and medical care.
(b) With lodgings and medical care.
(c) With rations, lodgings, and medical care, when employed on estates.

No. 27.—ABSTRACT of METEOROLOGICAL OBSERVATIONS taken at the ROYAL ALFRED OBSERVATORY (179 feet above sea-level) during the Year 1900.

	Mona	rus.		TEMPERATUR	E OF THE AIR II	N THE SHADE.	HUMIDITY (Complete Saturation	RAINFALL.
				Absolute Maximum.	Absolute Minimum,	Mean. (u)	= 100). (a)	
January February March April Mlay June July Soptomber October November December For	 	 YEAR	 	Deg. Fahr. 86·7 85·9 85·9 85·3 70·2 76·7 70·1 80·0 83·4 87·2	Deg. Fahr. 70·1 70·2 67·2 66·3 63·1 53·0 57·6 64·6 57·0 60·9 62·7 66·4	Deg. Fahr. 78.7 79.0 77.7 76.0 73.7 69.9 67.3 67.6 68.9 71.1 74.2 77.1	Por cent. 74:4 80:4 80:5 81:0 77:0 74:8 74:8 74:8 72:2 72:3 72:4 69:3 71:7	Inches, 3:35 4:79 9:15 3:16 1:36 1:38 2:29 1:79 9:48 1:51 0:68

(a) Mean of the observations taken at 6 and 15 hours.

SEYCHELLES.

No. 1.—AREA, and POPULATION of each SEX, according to the CENSUS taken in each of the Years 1891 and 1901.

Area.	YEARS.	POPULATION (exclusive of Shipping).				
		Males.	TOTAL.			
Square Miles. 148† (a)	1891 (Census) 1901 (Census)	8,302 9,805	8,138 9,432	16,440 19,237		

⁽a) The area of the Dependency of Seychelles, which includes the Seychelles Islands, the Amirantes, Alphonse Island, Eljontur Island, St. Francois Island, St. Pierre Island, the Cosmoledo group, Astore Island, Assumption Island, Providence Island, the Aldabra Islands, and Flat Island.

No. 2.—NUMBER of BIRTHS, DEATHS, and MARRIAGES during the Year 1900.

Births.	Deaths.	Marriages.
598	335	117

No. 3.—Number of Schools and of Scholars of each Sex on the Roll, with the Average Attendance, during the Year 1900.

Page 1	Number of	Son	OLARS ON THE R	OLL.	Average	
DESCRIPTION OF SCHOOL.	Schools.	Males.	Males. Femules. TOTAL.			
Roman Catholic	21	1,084	1,213	2,247	1,717	
Church of England	6	133	215	348	241	
Government (Undemoninational)	1	113	_	113	79	
TOTAL	28	1,280	1,428	2,708	2,037	

No. 4.—Number of Persons Appreliended or Summoned, Convicted and Acquitted during the Year 1900.

Number of Persons Apprehended or Summoned									
Number of Persons Convicted.									
	For Prædial Larceny.	For other Offences against Property.	For Offences against the Person,	For other Offences.	Total.	PERSONS ACQUITTED OR DISCHARGED			
In Inferior Courts		12	59	692	763	117			
In the Court of Seychelles	18	45	40	19	122	72			

No. 5.—Total Gross Amount of the Public Revenue and Expenditure in each of the Years 1898, 1899, and 1900.

<u>. </u>		1898.	1899.	1900.	
REVENUE	{ Rx. &	31,618 20,914	36,279 24,186	39,931 26,621	
Expenditure	Rx.	27,638 18,281	26,891 17,927	35,192 23,461	

Note.—Conversions into £ sterling have been made at the rate of 1s. 3 t/d. per rupee in 1898 and 1s. 4d. in 1899 and 1900.

No. 6.—Gross Amount of the various Branches of Public Revenue and Expenditure during the Year 1900.

BRANCHES OF REVENUE.	Gross Amount.	BRANCHES OF EXPENDITURE.	Gross Amount.
Customs: Import Duties	Rx. 19,771 338 2,803 641 2,246 2,115 4,011 522 1,840 1,464 1,504 1,032 2,65 1,379	Administrator and Legislature Treasury, Customs, and Revenue Departments. Audit Department Colonial Surveyor and Public Works Department. Port, Marine, and Lighthouse Departments Legal Department Police " Prison " Medical, Hospital, and Dispensaries Departments. Sanitary and Board of Health Ecclesiastical Department Education Department Education Department Public Works: Recurrent Extraordinary and Special Votes Telegraph and Steamer Subsidies Pensions and Gratuities Charge on account of Public Debt Loss on Exchange Printing Miscellaneous	Rx. 2,352 1,635 356 921 1,003 2,682 2,899 1,003 2,185 826 990 1,672 644 415 1,800 1,761 2,520 1,210 5,553 484 387 2,144 (b)
TOTAL { Rx.	39,931 26,621	TOTAL $\left\{egin{array}{lll} \mathrm{Rx.} \\ \mathbf{\pounds} \end{array}\right\}$	35,192 23,461
Loans raised £	20,000	Loan from Mauritius repaid Rx.	5,500

Netc.—Conversions into £ sterling have been made at the rate of 1s. 4d. per rupee.

(a) The wharfage duties came into force on 1st January, 1900, but were repealed on November 7th, 1900.

(b) Inclusive of a refund of Rx. 899, being the wharfage duty on coal imported prior to its exemption from Customs duty.

No. 7.—Public Debt:—A loan of £20,000 was advanced in April, 1900, from the Imperial Treasury for the construction of new roads and for the survey of the Island of Mahe. The loan is repayable in 30 years by means of annual payments of capital and interest of £987–15s.

No. S.—Number and Tonnage of British and Foreign Vessels Entered and Cleared in each of the Years 1898, 1899, and 1900.

				ENTE	RED.					CLEA	RED.		
YEAR	YEARS. BRITISH.		risii.	Fori	eign.	Тот	AL.	BRIT	rish.	Fore	EIGN.	Тоз	AL.
		ν ω 80ls.	Tons.	Vessels.	Tons.	Vessels.	Tons.	Vessels.	Tons.	Vessels.	Tons.	Vessels.	Tons.
1898	.,,	49	60,530	9	4,853	58	65,383	54	64,766	10	6,257	64	71,023
1899	•••	46	62,925	18	33,338	64	96,263	45	62,839	17	33,076	62	95,915
1900	•••	86	140,222	14	18,348	100	158,570	86	140,211	15	18,610	101	158,821

85

No. 9.—NUMBER and TONNAGE of SAILING and STEAM VESSELS of EACH NATION ENTERED and CLEARED during the Year 1900.

						ENTE	ERED.					CLEA	RED.		
	Nationality of Vessels.		SAIL	ING.	STEAM.		То	ral.	Sair	ING.	STE	AM.	Total.		
				Vessels.	Tons.	Vessels.	Tons.	Vessels.	Tons.	Vessels.	Tons.	Vessels.	Tons.	Vessels.	Tons.
British				16	2,136	70	138,086	86	140,222	16	2.125	70	138,086	86	140,211
Norwegia	n	•••		4	2,424	_	_•	4	2,424	5	2,686	_	-	5	2,686
German	•••			1	1,234	1	1,120	2	2,354	1	1,234	1	1,120	2	2,354
Dutch		•••		-	-	1	7,900	1	7,900	_	-	1	7,900	1	7,900
French				4	321	1	3,149	5	3,470	4	321	1	3,149	5	3,470
Portagues	e			-	-	1	1,800	1	1,800	-	_	1	1,800	1	1,800
Italian				_		1	400	1	490	-	_	1	400	1	400
	Total			25	6,115	75	152,455	100	158,570	26	6,366	75	152,455	101	158,821

NO. 10.—NUMBER and TONNAGE of BRITISH and FOREIGN VESSELS ENTERED and CLEARED from and to EACH COUNTRY, with CARGOES and in BALLAST, during the Year 1900.

		With (Dargoes.			In BA	LLAST.		With (CARGOES A	and in B	ALLAST.
COUNTRIES FROM AND TO WHIGH ENTERED	BRIT	eish.	For	EIGN.	Bri	British.		eign.	Britisii.		Foreign.	
AND CLEARED.	Vessels.	Tons.	Vessols.	Tons.	Vessels.	Tons.	Vessels.	Tons.	Vessels.	Tons.	Vessels.	Tons.
					ENTERED.							
Valted Kingdom	1	1,200	2	2,186	_	_	-		1	1,200	2	2,186
British Possessions:												
Sierra Leone	-			_	1	759	- i		1	759	-	
Cape of Good Hope	-		- 1	_	3	6,105	-	_	3	6,105	-	
Natal	-		-	-	3	5,287	-		3	5,287	_	_
Mauritius	25	23,975	-	-	4	6,734	2	524	29	30,709	2	524
British East Africa Protectorate.	6	13,336	-	-	-	_	-	_	6	13,336	-	-
Aden	_	_	-	-	2	5,626	1	3,149	2	5,626	1	3,149
India	11	18,883	-	-	2	4,309	-	-	13	23,192	-	
Ceylon	12	25,217	-		4	9,732	-	_	16	34,949	-	-
Australia	1	2,820	_	_] -		-	_	1	2,820	-	_
Madagascar	1	91	4	321	_		-		1	91	4	321
Portuguese East Africa.	_	-	_		1	1,022	2	9,700	1	1,022	2*	9,700
Africa. Zanzibar	7	14,011	_	_	_		3	2,468	7	14,011	3	2,468
Other Foreign Countries.	1	97	-		1	1,018	_		2	1,115		
Total of British and of Foreign.	65	99,630	6	2,507	21	40,592	8	15,841	86	140,222	14	18,348
Total, Vessels 71 Total, Tons 102,137				29 100 56,433 158,570				100 8,570	-			

NUMBER and TONNAGE of BRITISH and FOREIGN VESSELS ENTERED and CLEARED from and to EACH COUNTRY, with CARGOES and in BALLAST, during the Year 1900—continued.

Countries		With (ARGOES.			In BA	LLAST.		With	Cargoes .	AND IN B	ALLAST.
FROM AND TO WHICH ENTERED AND CLEARED.	Brit	гівн.	For	EIGN.	Bri	risii.	Foreign.		British.		For	EIGZ,
	Vessels.	Tons.	Vessels.	Tons.	Vessels.	Tons.	Vessels.	Tons.	Vessels.	Tons.	Vessels.	Tons,
						CLEA	ARED.					
United Kingdom	_	_	_							_	_	
British Possessions :												
Natal	1	183	-	_	4	6,306	_	_	5	6,489	-	_
Mauritius	24	26,583	2	524	5	13,468	-	_	29	40,057	2	521
British East Africa Protectorate.	6	12,215	_	_	_	_	-	-	6	12,215	_	_
Aden	11	22,232	-	_	3	5,510		_	14	27,742	_	_
India	11	23,188	-	_	5	7,805	-	_	16	30,993		
Ceylon	3	5,181	-	-	1	3,517	1	1,120	4	8,698	1	1,120
StraitsSettlements	-	_	-	-	1	3,517	-	_	1	3,517	_	: -
Australia	_	_	-		_		2	2,186	-	_	2	2,186
Madagascar	1	91	3	286	_		1	3,149	1	91	4	3,435
Portuguese East	_	'	-	-	-	_	-	_	_		_	_
Zanzibar	5	6,668	-	_	-	-	1	400	5	6,668	1	400
Other Foreign Countries.	5	3,747	2	297	-	_	3	10,648	5	3,747	5	10,945
Total of British and of Foreign.	67	100,088	7	1,107	19	40,123	3	17,503	86	140,211	15	18,610
TOTAL { Vessels 74				-		<u> </u>	27 7,626			15	101 158,821	

No. 11.—TOTAL VALUE of the IMPORTS and EXPORTS of MERCHANDISE and of BULLION and Specie in each of the Years 1898, 1899, and 1900.

					IMPORTS.			Exports,				
	YEARS.			Merchandise.	Bullion and Specie.	Total.	Merchandise.	Bullion and Specie.	Total.			
1898			Rupees	889,041	120,599	1,009,640	1,278,382	103,132 .	1,381,514			
1000	•••]	£	58,806	7,977	66,783	84,560	6,822	91,382			
1899			Rupees	984,666	57,224	1,041,890	1,853,862	44,300	1,897,662			
1999	,	{	£	65,644	3,815	69,459	123,557	2,954	126,511			
1000			Rupees	980,911	20,000	1,000,911	(a) 1,020,111	16,050	(a) 1,036,161			
1900	•••	j £		65,394	1,333	66,727	68,007	1,070	69,077			

Note.—Conversions into £ sterling have been made at the rate of 1s. 3½d, per rupee in 1898, and 1s. 4d, in 1899 and 1900.

(a) The decrease is stated to be entirely due to the small vanilla crop of 1899–1900.

SEYCHELLES.

No. 12.—Total Value of Imports and Exports (including Bullion and Specie) from and to Each Country, distinguishing the Exports of Domestic and other Produce during the Year 1900.

					Exports.	
COUNTRIES.			IMPORTS.	Produce of Seychelles.	Produce of Other Countries.	TOTAL.
United Kingdom			Rupces. 359,862	Rupecs. 437,716	Rupecs, 40	Rupees. 437,756
British Possessions : Mauritius	•••		153,363	176,649	1,194	177,843
India	•••		316,112	92,311	17,810	110,121
Other (a)	•••		1,892	14,011	275	14,286
TOTAL BRITISH POS	SESS	ions	471,367	282,971	19,279	302,250
Holland	•••	•••	3	15,418	_	15,418
France	•••		152,532	173,124	_	173,124
Réunion	•••		1,264	9,398	4,622	14,020
Madagascar	•••		7,083	54,860	780	55,640
Zanzibar	•••		8,243	35,662	1,622	37,284
Germany	•••		528	92	_	92
Other Foreign Countries	•••		29	577	_	577
Manue	!	Rs.	1,000,911	1,009,818	26,343	1,036,161
Тотаь	{	£	66,727	67,321	1,756	69,077

Note.—Conversion into £ sterling have been made at the rate of 1s. 4d. per rupee.

(a) Including British East Africa Protectorate.

No. 13.—QUANTITIES and VALUE of PRINCIPAL ARTICLES (including BULLION and SPECIE) IMPORTED from VARIOUS COUNTRIES during the Year 1900.

ARTIOLES, AND COUNTRIES WHENCE IMPORTED.	Quantities.	Value.	ARTICLES, AND COUNTRIES WHENCE IMPORTED.	Quantities.	Value.
Apparel, Ready-made: United Kingdom British Possessions France	=	Rupces. 4,621 519 1,587	Butter and Ghee: United Kingdom India Other Countries	=	Rupees. 869 2,525 354
Total	_	6,727	Total		3,748
Beer, Ale and Stout: United Kingdom France Other Countries Total	<u> </u>	1,638 238 820 2,696	Chemicals: Caustic Soda: United Kingdom India France Madagascar	Kilas. 26,482 6,050 8,100 12,500	3,587 1,249 630 5,649
Bicycles, &c., and Accessories: United Kingdom France Other Countries	<u>-</u>	2,032 1,566 1,285	Total China, Porcelain, and	58,132	11,115
Total	-	4,883	Earthenware: United Kingdom France Other Countries	=	1,888 1,462 1,218
Boots and Shoes (Leather): United Kingdom India France Other Countries	<u>-</u>	5,886 2,942 1,301 359	Total		4,568
Total		10,488	Coal: United Kingdom	_	126,384

QUANTITIES and VALUE of PRINCIPAL ARTICLES (including BULLION and SPECIE) IMPORTED from VARIOUS COUNTRIES during the Year 1900—continued.

ARTIGLES, AND COUNTRIES WHENOE IMPORTED.	Quantities.	Value.	Articles, and Countries whence Imported.	Quantities.	Value.
Coffee :		Rupees, 18,385	Hardware and Cutlery,		Rupces,
Mauritius		999	Iron Manufactures :		
Total	-	19,384	United Kingdom India Mauritius	=	28,833 3,056 2,331
Confectionery and Preserves:			France Other Countries	=	1,955 80
United Kingdom	=	7,302 1,464	Total		36,255
Mauritius France		176 1,937	Lamps, Hardware, and		
Total		10,879	Cutlery: United Kingdom India	_	8,054 2,442
Cotton Manufactures (except Thread):			Mauritius France	=	$\frac{4,771}{2,044}$
United Kingdom	=	69,571 23,486	Zanzibar Total		17,321
Other Countries Total		5,182 98,239			
Drugs:			Oil: Petroleum: Mauritius Zanzibar	Cuses. 290 516	1,520 2,290
India Mauritius	=	2,765 403 2,259	Mombasa Total	180	4,503
France Total	<u> </u>	9,753	Total		
10001		3,103	Paints, Colours and Pig- ments:		0.040
Flour :	Kilos.		United Kingdom Mauritius Other Countries	=	2,319 107 202
India Other Countries	141,992 1,202	19,595 206	Total		2,658
Total	143,194	19,801			
Glassware: United Kingdom India France	_	2,806 3,038 451	Provisions: United Kingdom Mauritius India France	- - -	7,910 842 1,574 632
Total		6,295	Total		10,988
Grain and Pulse : Dholl and Lentils: India	Kilos. 44,020	5,454	Salt:	<i>Kilos.</i> 102,171	5,043
Mauritius Franco	9,233 10	1,478 3	Other Countries	17,192	695
Total	53,263	6,935	Total	119,863	5,738
Rice: Mauritius India Zanzibar	Kilos. 176,925 1,703,279 75	22,985 179,821	Soap: United Kingdom India Mauritius France		387 1,824 104 2,519
Total	1,880,279	202,810	Total	_	4,834
Haberdashery and Millinery: United Kingdom India Franco Other Countries		25,160 12,366 29,549 663	Spirits and Liqueurs: United Kingdom Mauritius France Other Countries		10,714 15,706 19,000 64
Total		67,738	Total		45,484

QUANTITIES and VALUE of PRINCIPAL ARTICLES (including BULLION and SPECIE) IMPORTED from VARIOUS COUNTRIES during the Year 1900—continued.

ARTIOLES, AND COUNTRIES WHENCE IMPORTED,	Quantities.	Value.	ARTICLES, AND COUNTRIES WHENCE IMPORTED.	Quantities.	Value.
Stationery (including Paper of all kinds): United Kingdom Mauritius France Other Countries	1111	Rupees. 1,149 1,041 2,367 1,065	Tobacco of all kinds: India Zanzibar Other Countries Total	=	Rupees, 2,096 3,298 1,962 7,356
Total		5,622			
Sugar : Mauritius	Kilvs. 204,771	44,182	Wine of all kinds: Mauritius France Other Countries	=	1,690 59,262 329
Tea: All Countries	Kilos. 1,140	1,649	Total Woollen Manufactures :		(a) 61,717
Thread of all kinds :			United Kingdom Other Countries	=	14,718 2,765
United Kingdom Other Countries	=	2,834 567	Total		17,483
Total		3,401	Bullion and Specie: Specie: India Mauritius		5,000 15,000
Tinware: United Kingdom France Other Countries	_	1,240 1,101 856	Mauritius Total		20,000
Total		3,197	TOTAL VALUE OF PRINCIPAL AND OTHER ARTICLES IMPORTED	Rs. 1,	000,911 66,727

⁽a) Sie in original.

No. 14.—QUANTITIES and VALUE of PRINCIPAL ARTICLES of DOMESTIC PRODUCE EXPORTED to VARIOUS COUNTRIES during the Year 1900.

ARTICLES, AND COUNTRIES TO WHICH EXPORTED.	Quantities.	Value,	ARTICLES, AND COUNTRIES TO WHICH EXPORTED.	Quantities.	Value,
Cocoa: United Kingdom Other Countries	.Kilos. 5,468 1,819	Rupecs. 5,477 889	Shells, Tortoise: United Kingdom Mauritius Aden	_	Rupces. 7,682 4,850 6,200
Total	7,287	6,366	India France	=	100 17,101
Cocoanuts : Mauritius India Réunion Other Countries		23,283 1,570 1,763 908	Total		35,993
Total	_	27,524	Soap: Zanzibar Other Countries	Kilos. 148,860 10,282	33,486 2,292
Manure: Guano: Mauritius Natal	Tons. 1,815 410	21,895 2,050	Total	159,142	85,778
Réunion Holland Total	282 770 3,277	2,814 15,400 42,159	Vanilla: United Kingdom France Other Countries	=	423,244 155,908 1,725
Oil, Cocoanut :		117,012	Total	_	580,877
Anuritius India Madagascar Other Countries	=	89,820 52,919 8,258	TOTAL VALUE OF PRINCI- PALAND OTHER ARTICLES		,009,818
Total	_	268,009	of Domestic Produce Exported.	£ (a)	67,321

⁽a) Conversions into £ sterling have been made at the rate of 1s. 4d. per rupec.

⁽b) Conversions into £ sterling have been made at the rate of 1s. 4d. per rupee.

No. 15.—RATES and AMOUNT of CUSTOMS DUTIES levied on PRINCIPAL DUTIABLE ARTICLES IMPORTED and on all DUTIABLE ARTICLES EXPORTED during the Year 1900.

	RATES OF E	OUTY LEVIED.	I
Articles,	From 1st January, 1900, to November 6th, 1900. (a)	From 7th November, 1900, to 31st December, 1900.	AMOUNT RECEIVED
IMPORT DUTIES. Ale and Beer:	Rs. ets.	Rs. ets.	
In wood	7 15 04 7½ % 57 0 50	10 00 1 50 15 % 6 50 1 00	Rs. 28 742 799 86 3,711
Coffee	4 52 7½% 0 90 0 60	6 00 15 °/ ₀ 1 00 0 75	2,664 8,119 1,311 11,990
Machinery and apparatus for the manufacture and improvement of sugar, rum, or other produce of the Colony	2 00	When using crane, Rs. 2·50 per 1,000 kilos.; otherwise, Free.	4
All other ad val. Spirits of all kinds per Litre Sugar : per	1 7½ % 09 (b)	1 50 (b)	112,698
Refined and Sugar Candy per 100 Kilos. Other ad val. Tobacco:	4 75 71 %	5 00 15 %	3,640
Unmanufactured	1 58 1 96 2 10 7 65	2 50 3 00 3 00 Not sparkling : 10 00	190 4,828 1,670
", bottles (not above 1 litre each) per Dez. Buttles other vessels per Litre.	3 10	4 00 12 (d) Sparkling: 15 cts. per bottle not above 1 litro each.	19,498
Total Amount of Import Duty Received on $\{Rs.$ Principal and other articles $\{\mathfrak{L}(o)\}$	_	_	197,717 13,181
Export Duties	Rs. cts.	Rs. ots.	
Gunno per Ton Goods exported from Bond per 1,000 Kilos. ,, landed in transit for other Ports ,, ,, landed from vessels in distress and re-shipped ,,	1 00 1 00	1 00 Free.	Rs.3,376(c) £(o)225

No. 16.—Amounts Deposited in and Withdrawn from the Government Savings Bank during the Year 1900, with the Number of Depositors and the Total Amount standing to their Credit at the end of that Year.

	NUMBER of Depositors,		Амоинт.	
•		Deposited. (a)	Withdrawn,	Standing to Credit of Depositors at end of Year. (a)
	221	Rs. 55,192	Rs. 64,305	Rs. 61,492

⁽a) Including interest credited.

Note.—The kilo = 2·2046 lbs.; the hectolitre (100 litres) = 22 gallons.

(a) A surcharge of 30% was levied to November 6th, 1900, on all dutiable articles imported, except Rice, Sugar, Dholl, Wheat-flour, and Lentils.

(b) No allowance for under-proof, but a proportionate increase for over-proof.

(c) Conversions into £ sterling have been made at the rate of 1s. 4d. per rupee.

(d) And a further duty of 5 ets. per degree or fraction of a degree of alcohol, and per litre above 16 degrees, according to Gny Lussao's alcohometer, contained in Bordeaux, Provence, and similar wines.

(e) Amount paid into the Treasury.

No. 17.—ESTIMATED NUMBER of LETTERS, NEWSPAPERS, &c., RECEIVED FROM and DESPATCHED TO PLACES ABROAD during the Year 1900.

	Letters.	Post Cards.	Newspapers.	BOOK PACKETS, SAMPLES, AND CIRCULARS.	Parcels.
Received from Places Abroad	No. 57,831	No. 769	No. 57,900	No. 710	No. 393
Despatched to ., ,,	39,879	241	1,420	1,089	422
Total	97,710	1,010	59,320	1,799	815

No. 18.—Amount of Money Order Transactions between the Colony and Places Abroad during the Year 1900.

AMOUNT OF MONEY ORDERS.					
Issued.	Paid.				
Rs. 95,295	Rs. 16,315				

No. 19.—Average Prices of Various Articles of U' or Consumption during the Year 1900.

	•	ARTIC	LES.				AVERAGE PRICES.
Wheaten Flour Wheaten Bread	•••			-	k of	180 <i>Lhs.</i> per <i>Lb.</i>	Rs. 18 to Rs. 20. 8 cts.
Horned Cattle	•••	•••	•••	•••	•••	Each	Rs. 90 to Rs. 120. Rs. 200 to Rs. 1,000.
Sheep		•••		•••	•••))))	Rs. 12 to Rs. 16. Rs. 10.
Swine		•••	per	100 Lbs.	(live	weight)	Rs. 14.
Milk Cheese		•••		per Litr		per Lb.	20 to 25 ets. R. 1 25 ets.
Beef Pork		•••	•••	•••	•••))))	50 ets. 36 to 40 ets.
Rice Coffee, Liberian	•••			•••	•••	"	7 ets. 25 to 30 ets.
Tea Sugar	•••	•••		•••	•••	11	R. 1 25 cts. 16 cts.
Salt Wine (Ordinary)	•••	•••				r Dozen	6 ets. Rs. 6.
Brandy Beer	•••	•••	•••	•••	•	11	Rs. 30. Rs. 9 to Rs. 12.
Tobacco, Native				•••		per Lb.	75 cts. to Rs. 1. 36 cts.

No. 20 .- RATES of WAGES for VARIOUS DESCRIPTIONS of LABOUR during the Year 1900.

DESC	RATES O	f Wages.				
Prædial (includin	ng rations)			Per Annum	Rs. 144 t	Rs. to 192
Domestic:				,,	192	,, 300
Female		•••	•••	,,	96 ,	, 192
Trades: Carpenters		•••		,,	240	,, 360
Masons		•••		,,	240	,, 400
Blacksmiths .		•••		,,	300 ,	, 408
Dock Labourers	B			Per Day	1.25 ,	, 2

No. 21.—Abstract of Meteorological Observations taken at the Post Office, Seychelles (16 feet above sea-level), during the Year 1900.

						TEMPERATURE IN THE		70
	Months.					Absolute Maximum.	Absolute Minimum,	RAINFALL.
January						Deg. Fahr. 84.7	Deg. Fahr. 72·3	Inches, 18.73
February						85.8	72.6	13.20
March	•••		•••			87.6	74.7	9.42
April			•••			88.7	75.7	9.47
May						88.2	73.0	4.20
June						85.2	72.0	2.08
July						83.4	71.9	1.30
August	•••					82.7	74.0	1.12
September	•••		•••			83.8	71.7	3.76
October						84.8	72:3	6.33
November		•••				85.4	70.8	19:94
December					•••	85.2	72.7	19·17
	FOR	тне	YEAR		•••	88.7	70:8	108.72

LABUAN.

No. 1.—Area, and Population of each Sex, distinguishing the principal Nationalities, according to the Census of 1891.

	AREA.		POPULATION.									
	(Including Dependencies.)	Nationali	ties.		Males.	Females,	TOTAL.					
		Europeans			24	1	25					
		Eurasians			11	6	17					
	Sq. Miles.	Malays	•••		1,196	1,009	2,205					
	30.23	Chinese		•••	1,148	209	1,357					
		Other	•••		1,152	1,097	2,249					
,		Тотаь	•••		3,531	2,322	5,853					

Note.—The population was 8.411 according to the Census of 1901, but it is considered that the figures are understated.

No. 2.—Number of Persons Apprehended or Summoned, Convicted, and Acquitted, in the Year 1899.

Number of Persons A	PPRE	HENDED OR SU	В В В В В В В В В В В В В В В В В В				232				
		Number of Persons Convicted.									
		For Prædial Larceny.	For other Offences against Property.	For Offences against the Person.	For other Offences.	TOTAL.	PERSONS ACQUITTED OR DIS- OHARGED.				
In Inferior Courts In the Superior Court		- -	13	28 2	76 —	107 2	123 3				

Note.—Particulars for the Year 1900 are not available,

No. 3.—Total Gross Amount of the Public Revenue and Expenditure, in each of the Years 1898, 1899, and 1900.

		1898.	1899.	1900.
REVENUE	}	52,985 11,028	52,762 10,992	55,112 11,482
Expenditure	} &	69,617 14,501	61,744 12,863	63,780 13,288

Note.—Conversions into £ sterling have been made at the nominal rate of 4s. 2d. per dollar.

94 LABUAN.

No. 4.—Gross Amount of the various Branches of the Public Revenue and Expenditure during each of the Years 1899 and 1900.

Branches of Revenue.	Gross .	Amount.	Parameter 7	Gross	AMOUNT.
DIMENSION OF THEY ERVER.	1899.	1900.	Branches of Expenditure.	1899.	1900.
Import Duties and Licences (farmed):	\$	\$	Governor, Resident, and Staff	\$ 10,019	\$
Opium	16,800	h	Treasury and Customs	4,304	[[
Spirits	5,160		Land and Survey Department	610	
Tobacco	3,240		Medical Staff and Hospitals	4,399	
Pawnbrokers	540	30,070	Judicial, Police, and Gaol	7,109]] .
Royalty on Coal Exported and		 	Harbour Fepartment	1,436	
Sold locally	3,437	IJ	Postal Department	1,966	ived
Port and Harbour Dues	1,898	2,048	Works and Buildings, Roads, { Streets, and Bridges	14,021	Details not received.
Land Sales	483	405	7	865	noot s
Land Revenue	2,885	3,034			tails
Rents, exclusive of Land •	5,023	5,971	Printing and Stationery	782	Ä
Postal and Inland Revenue	3,966	5,414	Government Vessels, Upkeep, Boats, and Buoys	874	1
Fines, Forfeitures, and Fees	2,632	2,223	Allowancea	1,497	
Interest and Commission	495	429	Pensions	11,197	1
Re-imbursements	4,938	4,504	Transport	1,295	1
Rates and Taxes	984	1,007	Miscellaneous	1,870	J
Miscellaneous	281	7			
TOTAL S	52,762	55,112	[8]	61,744	63,780
£	10,992	11,482	TOTAL {	12,863	13,288

Note.—Conversions into \pounds sterling have been made at the nominal rate of 4s, 2d, per dollar.

Ривыс	DEBT	 •••	•••	•••	Nil.

No. 5.—Number and Tonnage of British and Foreign Vessels Entered and Cleared, in each of the Years 1898, 1899, and 1900.

	ENTERED.							CLEARED,							
YEAT	rs.	Bri	British, Foreign,		Tor	Total, British,		Foreign.		Тотац.					
		Vessels.	Tons.	Vessels.	Tons.	Vessels.	Tons.	Vessols.	Tons.	Vessols.	Tons.	Vessels,	Tons.		
1898		224	189,133	46	34,996	270	224,129	226	192,444	44	32,067	270	224,511		
1899		188	137,153	62	88,099	250	175,252	189	137,342	60	36,891	249	174,23		

Note.—Particulars for the year 1900 are not available, except as follows:--

Ì	ENGERED AND CLEARED.								
British.	Foreign.	Sailing,	Steam,	Total.					
Tons. 192,553	Tons. 117,791	Tons.	Tons. 310,352	Tons. 310,352					

No. 6.—Number and Tonnage of Sailing and Steam Vessels of each Nation Entered and Cleared during the Year 1899.

		ENTERED.	CLEARED.				
NATIONALITY OF Vessels	SAILING.	STEAM.	TOTAL.	SAILING.	STEAM.	Total.	
	Vessels. Tons	Vessels. Tons.	Vessels. Tons.	Vessels. Tons.	Vessels. Tons.	Vessels. Tons.	
British Sarawak Norwegian German Dutch Spanish Austro-Hungarian	1 633 1 633	188 137,153 7 1,404 4 4,590 44 25,639 1 61 2 806 3 4,966 249 174,619	188 137,153 7 1,404 4 4,590 45 26,272 1 61 2 806 3 4,966 250 175,252	1 633 1 633	189 137,342 7 1,404 4,590 42 24,431 61 2 806 3 4,966 248 173,600	189 137,342 7 1,404 4 4,590 43 25,064 1 61 2 806 3 4,966 249 174,238	

Note.-Detailed particulars for the Year 1900 are not available. See note to Table No. 5.

No. 7.—Number and Tonnage of British and Foreign Vessels Entered and Cleared from and to each Country, with Cargoes and in Ballast, during the Year 1899. (b)

		WITH C	ARGOES.			In Ba	LLAST.		With C	Jargoes 2	and in B	allast
COUNTRIES FROM AND TO WHICH ENTERED AND CLEARED.	Brit	usu.	Fort	EIGN.	BRIT	risu.	Fort	eign.	Bri	risii.	Fori	EIGN.
AND OBERRED.	Vessels.	Tons.	Vessels.	Tons.	Vessels.	Tons.	Vessels.	Tons.	Vessels.	Tons,	Vessels.	Tons
		•				ENTE	RED.					
United Kingdom British Possessions: Singaporo Hong Kong North Borneo (a) Russia in Europe Dutch Possessions Brunei Sarawak China Japan Philippines Sulu United States Other Countries Totals of British AND of Foreign Total { Vessels Total	2 38 61 6 6 17 17 12 5 9 3 171		22 16 16 1 4 - 8 2 - 5 - 59 - 59	12,315 867 7,521 1,974 4,216 2,087 1,742 3,941 ————————————————————————————————————	2310217	2	1 - 1 - 1 - 1 - 1 - 1 - 1 - 1 - 1 - 1 -	1,982 828 — 646 — — 3,456	2 38 2 61 6 17 17 17 - 4 - 22 7 9 3		22 22 16 1 5 - 8 2 - 6 - - - - 62	12,31 2,84 7,55 1,97 5,07 2,03 1,74 4,58
					•	CLEA	RED.		_			
United Kingdom British Possessions: Singapore Hong Kong North Borneo (a) Russia in Europe Dutch Possessions Brunei Sarawak China Japan Philippines Sulu United States Other Countries TOTALS OF BRITISH LANDOR FERRENS	2 40 8 61	3,669 22,384 7,083 11,173 — 9,969 3,481 — 15,351 8,792 16,682 1,622 1,622 1,701 8,729 113,489	16 6 18 - 3 - 6 1 - 4 1 - 4 59	7,318 5,838 8,956 — 2,613 — 999 1,974 — 2,948 — 4,002 34,909	8 	4.196 	- - - - 1	1,982	2 -14 -8 -61 -20 17 -7 -4 10 6 5 2 8 8	3,669 26,580 7,083 11,173 — 26,703 3,431 — 15,351 8,792 16,682 1,625 4,701 11,652	16 6 18 - 4 - 6 1 - 4 1 - 4 1 - 4 1 - 6 6 6 6 6 6 6 6 6 6 6 6 6 6 6 6 6 6	7,31 5,83 8,95 4,59 1,97 2,94 2,0 4,00
TOTAL { Vessels Tons		23	4		<u>-</u> -		5			2	49 ,233	

Note.—Victoria is the only port of entry or clearance in the Colony.

(a) Territory under the jurisdiction of the British North Borneo Company.

(b) Detailed particulars for the Year 1900 are not available. See note to Table No. 5.

No. 8.—Total Value of the Imports and Exports of Merchandise, and of Bullion and Specie, in each of the Years 1898, 1899, and 1900.

	Years.				IMPORTS.		Exports. (a)			
				Merchandise.	Bullion and Specie. TOTAL.		Merchandise.	Bullion and Specie.	TOTAL.	
1898			{\$	839,190 174,831	89,639 18,675	928,829 193,506	779,675 162,432	17,940 3,738	797,615 166,170	
1899	•••		{\$	1,063,973 221,661	58,212 12,128	1,122,185 233,789	730,941 152,280	15,991 3,331	746,932 155,611	
1900		•••	{ \$	1,480,864 308,513	272,462 56,763	1,753,326 365,276	1,009,311 210,273	25,955 5,407	1,035,266 215,680	

Note.—Conversions into £ sterling have been made at the nominal rate of 4s. 2d. per dollar.

(a) Inclusive of the trade in Native boats with the neighbouring coast ports in 1900, but exclusive of that trade in earlier years.

No. 9.—Total Value of Imports and Exports from and to each Country during the Year 1900.

Countries.			Imports.	Exports. (a)
• •				And the second s
British North Borneo .			Not dist	 tinguished.
Sarawak				
Brunei			}	
Total (b)	•••	{ \$	1,753,326 365,276	1,035,266 215,680

(a) Inclusive of the trade of Native boats with the neighbouring coast ports.
(b) Conversions into £ sterling have been made at the nominal rate of 4s. 2d. per dollar.

No. 10.—QUANTITIES and VALUE of PRINCIPAL ARTICLES (including Bullion and Specie) Imported from various Countries during the Year 1900.

			MINIES UNTING ONE I CAI		
ARTIGLES, AND COUNTRIES WHENGE IMPORTED.	Quantities,	Value.	ARTIOLES, AND COUNTRIES WHENCE IMPORTED.	Quantities	Value.
Camphor: Sarawak, Brunei and British North Borneo		\$ 1,120	Gutta Percha (**co also "Rubber"): Sarawak, Brunci, and British North Borneo	_	\$ 187,282
Goal : Sarawak	7011s. 5,861	35,184	Hides and Horns: Sarawak, Brunci, and British North Borneo	_	10,983
Cloth: Singapore and British } North Borneo }	_	170,396	Ironware: Singapore		23,610
Dammar (Resin):			Machinery: (a) Singapore	_	46,320
Sarawak, Brunei, and British North Borneo	_	29,534	Matches: Singapore	_	6,131
Grain, &c.: Rice, Flour and other Grain: Singapore and British North Borneo }	Piouls. Not stated	195,534	Oils: Kerosine: Singapore	,	16,280

(a) Inclusive of machinery imported for Coal Companies at Labuan and Brooketon,

31 LABUAN.

QUANTITIES and VALUE of PRINCIPAL ARTICLES (including Bullion and Specie) Imported from Various Countries during the Year 1900—continued.

ARTICLES, AND COUNTRIES WHENCE IMPORTED.	Quantities.	Value.	ARTICLES, AND COUNTRIES WHENCE IMPORTED.	Quantities.	Value.
Oils—cont. Other: Singapore	_	\$ 14,165	Salt: Singapore	Piouls. Not stated.	\$ 4,310
Opium: Singapore and British North Borneo	_	31,311	Spirits and Wine : Singapore	. 	32,273 —————
Provisions: Singapore and British		123,359	Sugar: Singapore	Piculs. Not stated.	24,644
North Borneo }		110,000	Timber (including Sandal- wood): Sarawak, Brunei, Singa- pore and British North }	_	20,696
Sarawak, Brunei, and British North Borneo	_	78,432	Borneo) Tobacco of all kinds:		<u></u>
Rubber, Raw (see also "Guttapercha"). Sarawak, Brunei, and	_	3,000	Singapore	_	23,724
British North Borneo	Piculs.		Bullion and Specie: (a) Singapore and British North Borneo		272,462
Sarawak, Brunei, and (British North Borneo)	Not stated.	169,156	TOTAL VALUE OF PRINCIPAL AND OTHER ARTICLES IMPORTED	 }	3,326 5,276

Note.—Conversions into £ sterling have been made at the nominal rate of 4s. 2d. per dollar.

(a) Described as "Treasure" in the original returns.

No. 11.—QUANTITY and VALUE of PRINCIPAL ARTICLES EXPORTED (a) in the Year 1900.

ARTIGLES, AND COUNTRIES TO WILLOW EXPORTED. (b)	Quantities.	Value,	ARTICLES, AND COUNTRIES TO WHICH EXPORTED, (b)	Quantities.	Value.
Coal	Tons. 31,488	\$ 278,946	Hides and Horns	_	\$ 13,433
Copra	_	1,988	Opium	_	41,096
Damar and Copal		29,534	Rattans	_	78,432
Guttapercha	_	187,282	Sago Flour	Piculs. Not stated.	248,016
			TOTAL VALUE OF PRINCIPAL AND OTHER ARTICLES EXPORTED	\$1,03 £21	5,266 5,680

Note.—Conversions into £ sterling have been made at the rate of 4s 2d. per dollar.

The exports of domestic produce cannot be given for the Year 1900.

(a) Inclusive of Exports in Native Vessels.

(b) The several countries to which articles were exported cannot be given.

D 11541-1

No. 12.—RATES of CUSTOMS DUTIES LEVIED upon DUTIABLE ARTICLES IMPORTED and EXPORTED during the Year 1900.

		Artio	LES.					RATES OF DUTY LEVIED DURING THE YEAR 1900.
Beer and Porter ((a)	PORT I	UTIE:	s. {	per do	•	gallon vottles	12 cts. 25 cts.
Arrack or Shar	nsu :							
White, Com	non:							•
Above 60°	underpro	of						2 cts. per kati
" 50°	"	to v	nder	60°		•••		3 cts. "
" 30°	"		,,	50°,.	•••		•••	4 cts. "
" 10°	,,		" :	30°				6 cts. "
" 10°	***	to 1	0° ove	rproof				7 cts. "
[Above	10° overp	roof in	the sa	ıme pr	oportion	a.]		
Coloured, Sw	reetened :	:						
Not strong	er than	30° und	erproc	of				4 cts. ,,
[Above 30° u	nderproo	f same	as for	"Whi	te, Com	mon.	"]	
011 0-1-11-								(\$1 per doz. qt. bottles (b)
Other Spirits a	na vidae	urs	•••	•••	•••	•••	•••	\$1 per doz. qt. bottle* (b) 50 cts. per gallon
Wine (a) :— Under \$6 in ve	1					1	1447	50 -4- C2
	tue	•••	•••	•••	•	. qı.	bottles	1
Other	•••	•••	•••	•••	"		"	\$1 (0)
,, Talaaaa (2)	•	•••	•••	•••	•••	per	gallon	(\$6 per case of 140 packages
Tobacco (a) :— Chinese		•••	•••	•••	•••	•••	•••	of from 6 to 8 takits cach (10 cts. per kati for broken cases); 88 per case of 200 packages of from 6 to 8 takits
European, Ame	orican or	Philipp	oine	•••		•••	•••	cach. 20 cts. per lb.
• ,				or dry	nativo	•••		20 cts. per kati.
Java, Sumatra	•	•••	•••			•••		10 cts. ,,
Java, Sumatra Sulu and other	r web							2 cts. per 10 belei or
•	r we				•••	•••	•••	
Sulu and other								rolls. (d) 25 cts. per lb.
Sulu and other Borneo		 Export	 Dury	 r.				rolls. (d)

No. 13.—ESTIMATED NUMBER of LETTERS, POST CARDS, NEWSPAPERS, &C., DEALT WITH from and to PLACES outside the COLONY during the Year 1899.

Letters.	Post Cards.	Book Packets, Samples and Circulars,	Parcels.	Newspapers.
No.	No.	No.	No.	No.
58,515	1,325	10,670	810	32,004

Note,-Particulars for the Year 1900 are not available.

Note.—The Kati = 1½ lbs. The Tahil = 1½ ozs.

(a) The right of levying duty on Beer, Spirits, Liqueurs, Wines, and Tobacco imported was farmed in 1900.

(b) Gin, if imported in flasks, \$3 per 15 square flasks.

(c) Rose Wine, Ohinese Medicated, or similar wines, \$1 per dozen small jars of about 1 kati each; if in large jars or casks, 7 ots. per kati.

(d) Or at the same rate as Palembang tobacco, at the option of the Government.

(e) This duty is virtually a royalty on the produce of the mines. On coal sold locally the royalty was 3d. per ton.

LABUAN. 99

No. 14.—AMOUNT of MONEY ORDER TRANSACTIONS between the COLONY and PLACES ABROAD during the Year 1899.

Amount of d	Ioney Orders.
Issued.	Paid.
\$ 16,859	1,060

Note.—Particulars for the Year 1900 are not available.

No. 15.—QUANTITY and VALUE of COAL PRODUCED during each of the Years 1898 to 1900.

	 	YEAR.				Quantity. (a)	VALUE.
						Tons.	£
1898	 	•••				46,829	68,704
1899	 •••	•••	•••	•••		45,747	57,679
1900	 	•••	•••	•••		22,090	32,275

Note.—Conversions into £ sterling have been made at the nominal rate of 4s. 2d. per dollar.

(a) Including dust coal.

No. 16.—Average Prices of various Articles of Use or Consumption during the Year 1899.

Note .- Particulars for the Year 1900 are not available.

No. 17.—RATES of WAGES for VARIOUS DESCRIPTIONS of LABOUR during the Year 1899.

:	DESC	RIPTI	ок ог	LABO	JR.		RATES OF WAGES.
Prædial Domestic :						per day	35 to 40 cts.
Coolea		•••	•••		•••	per annum	\$114 to \$180
	•••	•••	•••	•••	•••	* ,,	\$180 to \$300
Other Trades:	•••	•••	••	•••	•••	,,	\$108 to \$180
Engine drive	rs		•••		•••	,,	\$300
Curitha	•••	•••	•••	•••	•••	per day	\$1
Malay		•••	•••	•••	•••	,,	50 cts.
Chinese		•••	•••	•••	•••	,,	80 ots.
Masons	•••	•••	•••	•••	•••	.,	80 cts.

Note .- Particulars for the Year 1900 are not available.

11541--1

LABUAN.

PRIVATE RAILWAY.—There were about 9½ miles open for traffic at the end of 1900. Particulars as to Receipts and Working Expenditure cannot be given.

No. 18.-METEOROLOGICAL OBSERVATIONS taken in LABUAN in EACH MONTH of the Year 1900.

		Mont	ня.				TEMPERATURE	of the Air in	THE SHADE.	Rainfall.
							Absolute Maximum.	Absolute Minimum.	Mean.	
January	•••				•••		Deg. Fah. 85	Deg. Fah. 75	Deg. Fah.	Inches. 4·5
February	•••				,		90	73		2.0
March			•••				91	75		2.2
April		•••					92	76		14.9
May	•••	•••	•••	•••			92	75	ren.	21.7
June							91	74	e gi	12.0
July		•••					98	74	Cannot be given.	20.6
August	•••	•••		•••			97	74	Canı	3·1
September	•••				•••	•••	98	72		23.8
October							98	73	ll i	14.8
November							94	72		15.8
December					•••		92	74)	7.0
	FOR TH	e Ye.	AR				98	72	-	142·4

HONG KONG.

No. 1.—Area, and Population of Each Sex, according to the Census taken in January of each of the Years 1897 and 1901.

AREA. YEARS.				POPULATION.	
AREA.	ABEA. I BAIS.		Males.	Females.	TOTAL.
Sq. miles.	Civil Population Floating Population, at Naval and Military	Floating Population, and Shipping	 No. 148,585 21,807 5,118	No. 59,454 11,916 — 71,370	No. 208,039 33,723 5,118 246,880
eq. miles.	·	 Not disti	nguished.	283,975 13,237 297,212	

Note:—The above figures are exclusive of the area and population of land leased to the British Government in 1898. The area is about 376 square miles, and the population was estimated to number 100,000 in 1899.

No. 2.—Number of Births and Deaths registered as occurring in the British and Foreign Community and among the Chinese during the Year 1900.

		Births.		DEATHS.		
	Males,	Females.	Total,	Males.	Females.	Total.
British and Foreign Community Chinese Community	No. 149 431	No. 112 247	No. 261 678	No. 239 3,903	No. 63 2,561	No. 302 (a) 6,471

(a) Including 7, sex unknown.

No. 3.—Number of Government and State-Aided Schools and Scholars of each Sex on the Rolls, during the Year 1900.

	NUMBER OF	So	CHOLARS ON THE RO	LLS.	
KIND OF SCHOOL,	91	Males.	Females.	Total.	
Government (a)	13	No. 2,267	No. 599	No. 2,866	,
State-aided	91	3,562	. 2,493	(b) 6,055	,
Тотаг	101	5,829	3,092	(b) 8,921	_

(a) Inclusive of Queen's College, with 1,440 scholars on the rolls during the year.(b) The number of scholars cannot be given for fifteen schools.

D 3

11541-1

No. 4.—NUMBER of PERSONS APPREHENDED by the POLICE or SUMMONED before the POLICE MAGISTRATES, and NUMBER CONVICTED and ACQUITTED in the SUPERIOR and INFERIOR COURTS of the ISLAND (exclusive of the Marine Magistrate's Court), during the Year 1900.

Number of Person	s App	REHEN	DED (or Summone	a				16,696
,	_				Number o	r Persons C	ONVICTED.		NUMBER OF
				For Gambling.	For Offences against Property	For Offences against the Person.	For other Offences.	Total:	PERSONS ACCQUITTED OR DIS- CHARGED
In Inferior Courts In Superior Courts		•••		1,507 —	1,890	711 54	9,723 12	13,831 73	Not stated.

Note.—One person awaiting trial for an offence against property escaped.

No. 5.—NUMBER of PERSONS APPREHENDED by the POLICE or SUMMONED before the MARINE MAGISTRATE, and NUMBER CONVICTED and ACQUITTED in the MARINE MAGISTRATE'S COURT, during the Year 1900.

Persons Approhended or Summoned 144 " Convicted		Number.	
n adjusted in in in in in in in	Convictor		

No. 6.—Total Gross Amount of the Public Revenue and Expenditure in each of the Years 1898, 1899, and 1900.

						1898,	1899.	1900.
REVENUE		•••	***	•••	{\$ æ	2,918,159 607,950	3,610,143 752,113	4,202,587 875,539
Expenditure (a)	•••		••	••	} \$	2,841,805 592,019	3,162,792 658,915	3,628,447 755,926

Note.—Conversions into £ sterling have been made at the nominal rate of 4s. 2d. per dollar.

(a) Exclusive of Expenditure from Loans on Public Works, but inclusive of payments into the Sinking Fund for the redemption of the debt.

No. 7.—Gross Amount of the various Branches of the Public Revenue and Expenditure during the Year 1900.

BRANCHES OF REVENUE.	Gross Amount.	BRANCHES OF EXPENDITURE.	Gross Amount
Light Dues	\$ 55,379	Establishments (including Allowances and Contingencies):	\$
Rents:	000 000	Governor and Legislature	47,110
Lands	286,969	Colonial Secretary's Department	47,261
Stone Quarries	24,130	Treasury	27,069
Markets	83,356	Stump Office	3,770
Other	88,322	Registrar-General's Department	13,059
Stamp Duties	471,331	Public Works and Sanitary Depart-	228,229
Assessed Taxes (Police, Lighting, &c., } Rates)	595,137	ments }	•
Licences:		Post Office	235,263
Λrms	20,487	Audit Department	11,763
Opium Monopoly	372,000	Harbour-Master's Department	82,929
Spirit Retailers', &c	107,255	Lighthouses	13,473
Pawnbrokers'	47,150	Gaols	63,329
Cargo Boat, Junk, Steam Launch, and Chinese Passenger Ship	57,938	Magistracy	20,915
Carriages, Chairs, &c	55,294	Police	393,485
Other	40,300	Judicial Departments	81,475
Fines and Forfeitures	80,880	Ecclesiastical	1,805
Fees of Court	14,059	Education	79,994
Fees of Office, Reimbursements-in-aid, &c.:	22,000	Observatory	16,964
Surveying Steam Ships	12,362	Fire Brigade	18,240
Emigrants (Medical Examination)	25,461	Medical Departments	125,256
Ohinese Emigrants' Certificates	11,100	Botanical and Afforestation Depart-	21,520
Registration of Companies	4,581	Pensions. Retiring Allowances, and	166,730
, , , Deeds	14,554	Gratuities	,
Storage of Gunpowder	27,944	Charitable Allowances	4,140
Shipping and Discharging Crows and }	22,297	Charge on account of Public Debt	153,368
Seamen		Works and Buildings : Ordinary	210,741
Sunday Cargo working Permits	43,550	Extraordinary (including Water and)	
Hospital Patients, treatment of	31,838	Drainage Works, New Territory, Law Courts, Gaol Extensions, &c.)	473,206
Queen's College	29,037	Transport	5,081
Other	48,601	Military Expenditure—Volunteers	39,096
Post Office	325,603	J. 5.11.	616,590
Profit on Subsidiary Coins	191,533	351 11	(a) 426,591
Waterworks	151,035	Miscellaneous	(-)
Night-soil Contract	30,384		
Premiums on Land Sales	816,223		
Miscellaneous	16,994		
. (\$	4,202,587	, s	3,628,447
TOTAL { £	875,539	TOTAL { £	755,926

Note.—Conversions into £ sterling have been made at the nominal rate of 4s. 2d. per dollar.
(n) Further details cannot be given.

D 4

104 HONG KONG.

No. 8.—Total Amount of Public Debt outstanding at the end of the Year 1900, with the Rate of Interest Payable thereon.

RATE OF INTEREST.	AMOUNT OF DEBT OUTSTANDING.
3} per cent	£ 341,800

Note.—The amount standing to the credit of the Sinking Fund at the end of 1900 was £16,486.

No. 9.—Number and Tonnage of British and Foreign Vessels Entered and Cleared in each of the Years 1898, 1899, and 1900.

					ENTE	RED.					CLEA	RED.		
Y	ears.		Bri	rish.	For	EIGN.	To	ral.	Bri	risu.	For	EIGN.	То	PAL.
			Vessels.	Tons.	Vessels.	Tons.	Vessels.	Tons.	Vessels.	Tons.	Vessels.	Tons.	Vessels.	Tons.
1898 1899		:	3,699	4,362,837 4,362,206	24,311	4,091,146 4,207,998	28,010	8,570,204	3,709	4,342,811 4,362,810	24,253	4,200,317	27,962	8,563,12
1900	•••	•••	3,764	4,588,610	19,441	4,038,004	23,205	8,626,614	3,747	4,566,588	19,413	4,053,821	23,160	8,620,40

Note.—The above figures are exclusive of Junks engaged in the Coasting Trade, but inclusive of those engaged in Foreign Trade. For number and tonnage of Junks engaged in both the Foreign and Coasting Trade, see Table No. 13.

No. 10.—Number and Tonnage of Vessels of each Nation Entered and Cleared during the Year 1900.

37			***				ENT	ERED.	CTE	ARED.
NA	TION	ALITY O	r ve	SSELS.			Vessels.	Tons.	Vessols.	Tons.
British							3,764	4,588,610	3,747	4,566,588
Russian	•••			•••			12	24,799	12	24,799
Swedish	•••	•••	•••	•••		•••	6	5,934	6	5,934
Norwegian		•••			•••		111	123,374	109	120,181
Danish		•••			•••	•••	10	18,684	9	18,326
German		•••	•••	•••	•••		659	959,173	660	958,571
Dutch	•••	•••					13	22,846	13	22,846
French			•••		•••		235	280,291	236	231,030
Italian		•••	•••				14	20,502	13	19,782
Austro-Hunga	rian	•••	•••	•••	•••		41	102,727	. 41	102,727
Chinese	•••		•••	•••			167	136,765	. 168	138,507
" Junks	(a)	•••	•••				17,732	1,604,632	17,693	1,620,224
Japanese			•••				815	649,603	319	649,027
American				•••			80	126,262	84	128,834
Other		•••					46	12,412	50	18,033
		TOTAL					23,205	8,626,614	23,160	8,620,400

[.]Vetcs.—See note to Table No. 9.

The tonnage of Sailing and Steam vessels of each nation entered and cleared cannot be given separately.

(2) Junks engaged only in the Foreign Trade.

Hong kong.

No. 11.—NUMBER and TONNAGE of BRITISH and FOREIGN VESSELS ENTERED and CLEARED from and to each COUNTRY, with CARGOES and in BALLAST, during the Year 1900.

		With CA	RGOES,			In Ba	LLAST.		With C)argoes a	nd in Ba	LLAST.
COUNTRIES FROM AND TO WHICH ENTERED AND CLEARED.	Brit	usu.	For	eign.	Brit	ви.	Fore	ign.	Bur	risu.	Fori	eign.
AND GREATING.	Vessels.	Tons.	Vessels.	Tons.	Vessels.	Tons.	Vessels.	Tons.	Vessels.	Tons	Vessels	Tons.
١						ente	RED.					
United Kingdom	144	378,554	30	91,695	-	-	1	188	144	378,554	31	91,883
British Possessions: India and Singa- pore.	83		37	54,581	1	170	-	-	84	175,016	37	54,581
North Borneo Australia and New Zealand.	9 31	14.450 46,476	8 14	10,992 31,536	=	_	=	-	9 31	14,450 46,476	8 14	10,992 31,536
Canada Other		57,533 —	- 1	- 828	=	=	=	-		57,533	- 1	828
Continent of Europe Java and other Islands in the In- dian Archipelago.	10 147	23,478 193,475	126 36	357,183 45,767	- ₁		- 2	1,656	10 148	23,478 195,620	126 38	357,183 47,423
Macao Philippine Islands Siam Cochin China Ports of Huinan and the Gulf of Tonquin.	570 133 84 54 48	352,152 149,847 84,236 73,189 56,101	550 18 70 102 302	61,926 21,978 68,799 105,775 214,022	= 17 = 1	2,941 29,718 — 690	409 15 —	33,419 16,029 — —	571 150 84 54 49	355,093 179,565 84,236 73,189 56,791	959 38 70 102 302	95,345 38,007 68,799 105,775 214,022
Coast of China Russia in Asia Japan Formosa United States Other Foreign Countries.	1,936 193 53 71	2,129,630 424,023 38,818 171,724	11,702 6 216 58 72 1	1,514,451 9,878 485,206 53,272 185,351 47	156 — — — —	183,721 — — — — — — —	5,659 - 5 1 - 1	11,201 974	2,092 	2,313,354 424,023 39,508 171,724	17,361 6 221 59 72 1	2,175,698 9,878 496,410 54,246 185,351 47
Totals of British } And of Foreign }	3,586	4,368,532	13,349	3,813,287	178	220,078	6,092	724,717	3,764	4,588,610	19,441	1,038,004
TOTAL Vessols		16 7,681	935 819			94:	,270 1,795			8,620	3,205 5,614	
						OLEA	RED,					
United Kingdom	60	190,880	21	80,575	<u> </u>	_	-	_	60	190,880	21	80,575
British Possessions: India and Singa- pore.	117	251,866	54	110,801	18	36,761	12	17,538	135	288,627	66	128,342
North Borneo Australia and New Zealand,	6 24	9,864 39,141	10 7	15,313 18,744		1,148 14,261	- ₃	4,241	7 31	11,012 53,402		15,918 22,985
Canada Other	16 1	47,813 1,474	-2	1,811	- ⁵	7,416	=	=	21	55,229 1,474		1,811
Continent of Europe Java and other Islands in the In- dian Archipelago.	- 6	8,265	\$1 5	234,726 4,738	32	49,540	- 6	9,414	38	57,805	81 11	284,726 14,152
Macao Philippine Islands Siam Coohin China Ports of Hainan and	569 127 31 4 29	350,754 150,707 80,270 4,728 27,197	16 45 69	75,460 18,743 48,619 74,348 188,225	9 6 28	19,251 8,754 49,363 38,623	51	13,184 4,215 4,818 50,839 35,543	136 37 32	850,754 169,958 89,024 54,091 65,820	19 49 120	88,614 22,958 53,437 125,187 223,768
the Gulf of Tonquin Coast of China Russia in Asia Japan Formosa United States Other Foreign Countries.	2,328 2 122 6 46	2,202 251,451 5,301 115,489	21 142 3 47	35,449 351,844	49	64,328 		343,720 2,090 145,177 20,990	171	2,202 338,175 6,542 134,929	24 221 3 59	2,852,859 87,589 496,521 3,176 151,829
TOTALS OF BRITISH AND OF FOREIGN		4,169,738	13,963	3,402,052	252	396,850	5,450	651,769	3,747	1,566,588	19,413	4,053,82
TOTAL { Vessels			7,458 1,790				5,702 8,619			2; 8,620	3,160 0,409	

Note. - See note to Table No. 9.

No. 12.—NUMBER and TONNAGE of VESSELS ENTERED and CLEARED at EACH PORT, with CARGOES and In BALLAST, during the Year 1900.

				ENTE	RED.					CLEA	ARED.		
Ponts.		With C	ARGOES.	In Ba	LLAST.	To	ral.	With (CARGOES.	In Ba	LLAST.	To	ral.
		Vessels.	Tons.	Vessels.	Tons.	Vessels.	Tons.	Vessels.	Tons.	Vessels.	Tons.	Vessels.	Tons.
Aberdeen		220	5,907	17	306	237	6,213	55	1,398	164	1,560	219	2,955
Cheung Chaú		114	3,199	111	1,998	225	5,197	116	3,342	97	1,529	213	4,871
Hunghòm		593	14,409	281	12,524	874	26,933	380	16,200	523	12,864	903	29,06
Shau-Ki Wán		392	6,762	607	31,203	999	37,965	619	31,301	391	5,706	1,010	37,00
Stanley		33	268	15	284	48	552	24	583	32	397`	56	98
Tai O		166	3,686	34	772	200	4,458	83	1,887	117	2,558	200	4,41
Victoria		13,116	7,400,268	3,342	728,047	16,458	8,128,315	13,788	7,286,091	2,617	838,731	16,405	3,124,82
Sham-Shui-po		2,301	247,320	1,863	169,661	4,164	416,981	2,393	230,988	1,761	185,274	4,154	416,26
TOTAL	•••	16,935	7,681,819	6,270	944,795	23,205	8,626,614	17,458	7,571,790	5,702	1,048,619	23,160	8,620,40

Note.—See note to Table No. 9.

No. 13.—Total Number and Tonnage of Junks Entered and Cleared, with Cargoes and in Ballast, distinguishing those engaged in the Coasting Trade, during the Year 1900.

	1		ENTE	ERED.					CLEA	RED.		
_	With Č	Dargoes.	In Ba	LLAST,	To	TAL.	With ()argoes.	In Ba	LLAST.	То	TAL.
	Vessels.	Tons.	Vessels.	Tons.	Vessels.	Tons.	Vessels.	Tons.	Vessels.	Tons.	Vessels.	Tons.
Coasting Trade	7,195	254,970	10,823	347,178	18,018	602,148	5,207	178,296	12,866	422,667	18,073	595,963
Foreign Trade	. 11,829	1,041,366	5,903	563,266	17,732	1,604,632	12,494	1,309,208	5,199	311,016	17,693	1,620,224
Тотаь	. 19,024	1,296,336	16,726	910,444	35,750	2,206,780	17,701	1,482,501	18,065	733,683	35,766	2,216,18

NO COMPLETE RETURNS OF IMPORTS AND EXPORTS FOR HONG KONG ARE AVAILABLE.

No. 14.—Number and Description of Live Stock during the Year 1900.

Horses.	HORNED CATTLE.	Sheep.	GOATS.	_!
No. 257	No. 1,031	No.	No. 306	
				<u> </u>

No. 15.-AVERAGE PRICES of VARIOUS ARTICLES of USE or CONSUMPTION during the Year 1900.

		Art	icles.				Average Prices.
Wheaten Flour	•••	•••	•••	•••	per	Bag (50 lbs.)	\$ cts. \$ cts. 1 70 to 2 30
Wheaten Bread		•••	•••		•••	per Lb.	0 05 ,, 0 08
Horned Cattle			•••		•••	per Head	8 00,60 00
Horses	•••		•••		•••	,,	From 100 00
Sheep	•••	•••	•••	•••	•••	33	9 00 to 12 00
Goats		•	•••		•••	,,	5 00 , 6 00
Swine	•••	•••	•••	•••	•••	,,	3 00 ,, 35 00
Milk	•••	•••	•••		•••	per Quart	20 cts.
Butter, Salt	•••	•••		•••	•••	per Lb.	0 45 to 0 85
" Fresh (a)	•••	•••	•••		•••	"	\$ 2 40 cts.
Cheese	•••	•••	•••		•••	'n	0 40 to 0 60
Beef	•••	•••	•••	•••	•••	,,	0 09 ,, 0 13
Mutton	•••	•••	•••	•••	•••	n	0 19 " 0 20
Pork	•••	•••	•••	•••	•••	,,	0 15 , 0 18
Rice	•••	•••	•••	•••	•••	"	0 04 ,, 0 06
Coffee	•••	•••	•••	•••	•••	,,	40 cts.
Tea	•••	•••	•••	•••	•••	,,	0 20 to 0 50
Sugar	•••	•••	•••	•••	•••	,,	0 07 ,, 0 08
Salt, Table	•••	•••	•••	•••	•••	in 2 Lb. Jars	25 cts.
Brandy	•••	•••	•••	•••	per	Dozen Quarts	6 50 to 24 75
Wine	•••	•••	•••	•••		,, ,,	7 25 , 45 00
Beer		•••		•••		,, ,,	\$ 4 40 ots.
Tobacco (Cake)	•••	•••	•••	•••	•••	per Lb.	0 30 to 0 45
" in Tins	•••	•••			•••	"	1 00 ,, 1 10

(a) Supply very limited.

No. 16.—Average Rates of Wages for various Descriptions of Labour during the Year 1900.

Description of	DESCRIPTION OF LABOUR.										
Servants employed by Chinese	o		per Annum	\$12 to \$48 (a)							
Domestic { Chinese employed by Foreigne	ors		11	\$48 "\$180							
Prædial				Paid in kind.							
Trades (Chinese Workmen)			per Annum	\$36 to \$72 (a)							
Ordinary competent Mechanics: Blacksmiths and Fitters			per Day	30 cts, to \$1 50 cts,							
Carpenters and Joiners		•••	33	20 cts. " 75 cts. (a)							
Masons and Bricklayers			,,	20 cts. " 50 cts. (a)							
Labourers		•••	,,	20 cts. " \$1							

(a) With board and lodging.

No. 17.—ABSTRACT of METEOROLOGICAL OBSERVATIONS taken at Hong Kong (109 feet above sea-level) during the Year 1900.

Months.					Temperatur	е ор тне Аів і	N THE SHADE.	MEAN HUMIDITY (Complete Saturation	
DIONTHS.				!	Absolute Absolute Mean.		(Complete Saturation = 100).	RAINFALL.	
January	•••	•••	•••		Deg. Fahr. 71·1	Deg. Fahr. 37·5	Deg. Fahr. 55.6	Per cent. 77	Inches. 0.8
February	•••	•••	•••		70.2	44.5	56.9	74	2.6
March	•••	•••			74·4	49.7	61.7	87	3∙0
April`	•••	•••	•••		82.7	61.6	72.5	´ 84	2.8
Мау	•••	•••			88.6	67.0	78·1	82	9.3
June	•••	•••	•••		86.2	70:3	79.3	82	26.5
July	•••	•••	•••		89.6	73.7	81.4	83	10·1
August	•••	•••	•••	•••	97.0	75.4	83·1	78	6.7
September	•••	•••			90.8	74.4	81·1	72	4.3
October	•••	•••	•••		86•6	65.6	76.7	72	1.6
November	•••	•••	•••		81.9	51.6	68•8	68	5.8
December	•••	•••			76.6	48.1	64.4	66	0.2
Fo	R THE	YEAR			97.0	37.5	71.6	77	73.7

AUSTRALIA:-NEW SOUTH WALES.

No. 1.—TOTAL AREA, and POPULATION of EACH SEX, according to the CENSUS taken in each of the Years 1891 and 1901.

•	POPULATION. (a)								
AREA.	Accordi	ng to the Census	of 1891.	According to the Census of 1901.					
	Males.	Females.	TOTAL.	Males.	Females.	TOTAL.			
Square Miles. 310,367	612,562	519,672	1,132,234	712,456	646,677	1,359,13			

Note.—The population of Sydney and Suburbs at the Census of 1901 was 487,900 (241,683 males and 246,217 females). (a) Including Chinese and Aborigines. In 1901 the Chinese numbered 11,133, and the Aborigines 7,434.

No. 2.—Number of Births and Deaths of Each Sex, and Number of Marriages, during the Year 1900.

	Births.			DEATHS.				
Males.	Females.	TOTAL.	Males.	Total.	Marriages.			
18,964	18,182	37,146	8,951	6,167	15,118	9,996		

No. 3.—NUMBER of IMMIGRANTS and EMIGRANTS (by SEA) during the Year 1900.

	Immigrants.			EMIGRANTS. (a)	
Males,	Females.	Total.	Males.	Females.	TOTAL,
45,585	23,198	68,783	45,259	21,931	67,190

Note.—There were no state-assisted immigrants during the Year 1900.
(a) Including an allowance for unrecorded departures.

11541—1 D 7

No. 4.—Number of Schools, of Teachers Employed therein, and of Scholars on the Rolls and in Average Attendance, together with the Amounts granted by Government and raised by Voluntary Contributions, &c., for State Schools, during the Year 1900.

			·	Sono	LARS.		State	Voluntary Contri- butions, Fees, &c.
DESCRIPTION OF SCHOOLS.	NUMBER OF SCHOOLS.	Number of Teachers.	~ Он	THE ROLLS	s. (a)	In Average	Expen- diture (net). (c)	
			Males.	Females.	TOTAL.	ATTEN- DANCE.	(nes). (c)	1 005, 00.
State (b)	2,746	5,085	No. 126,352	No. 112,669	No. 239,021	No. 154,334	£ 699,222	£ 91,352
Private (Denominational and Undenominational).	905	3,303	25,931	33,619	59,550	47,816	·	
Reformatory, Industrial, and Charitable Institutions.	13	56	835	460	1,295	Not stated	_	

⁽a) For the State Schools the number of individual scholars attending school in the year is given, deductions being made for scholars attending more than one school during the year; for Private Schools the number of scholars on the rolls in the December quarter is given, and for other schools the number in school on 31st December.

(b) Sydney Grammar School is included with the State Schools, but the four colleges affiliated to the University of Sydney are excluded from the table.

(c) Exclusive of residence allowances to teachers (estimated at £35,000), and endowments of Cadet Corps, amounting to £4,794 in 1900.

No. 5.—Number of Persons Apprehended or Summoned, Convicted, and Acquitted during the Year 1900.

Number of Perso	SUMBER OF PERSONS APPREHENDED OR SUMMONED										
						Number of Persons					
				For Offences against Pro- perty.	For Offences against the Person.	For other Offences,	Тотаь.	ACQUITTED OR DIS- CHARGED.			
In Inferior Courts In Superior Courts	•••				3,193 467	1,950 217	41,874 71	47,017 755	8,430 388		

No. 6.—Business of Supreme and Circuit Courts (Civil Side), and of the Divorce and Matrimonial Causes Court, during the Year 1900.

_									
	COMMON LAW Writs issued	:		•••				No.	2,983
	Causes set do	wn for hea	ring					,,	252
	Amount for	which Jud	gment	s were	signed	···		£	296,841
	EQUITY: Statements of Claims Potitions Symmonses Motions Decrees and Master's Cert	Orders	•••					No. """"""""""""""""""""""""""""""""""""	131 213 69 197 206 841 463
	TESTAMENTAR Probates Amount swo	••						No. £	1,505 3,916,020
	Letters of Ac Amount swo		on 	•••		:::	•••	No. £	917 815,012

BUSINESS of SUPREME and CIRCUIT COURTS (Civil Side), and of the DIVORCE and MATRIMONIAL CAUSES COURT, during the Year 1900—continued.

Divoroc And Matrimonial: Divoroc	•
retitions not proceeded with or dismissed , , 25	

No. 7.—STATEMENT of PROCEEDINGS in BANKRUPTCY during the Year 1900.

PETITIONS	IN BANKRUPTOY	PRESENTED.	Number	Амоинт оғ				
By Debtors, Executors, Trustees, &c.	By Creditors.	Total.	OF SEQUESTRA- TIONS.	Liabilities Scheduled.	Assets Scheduled.	Court Fees.		
No. 518	No. 122	No. 640	602	£ 743,887	£ 328,053	£ 3,897		

No. 8.—Total Gross Amount of the Public Revenue and Expenditure in each of the Years ended 30th June, 1899, 1900, and 1901.

	1898-9,	1899-1900.	1900-1.
REVENUE (a) EXPENDITURE (b)	 £ 9,753,775 9,478,260	£ 10,201,440 9,855,178	£ 10,805;543 10,653,450

(a) Exclusive of loans raised.

(b) Exclusive of loans repaid and of expenditure from loans on public works, &c

No. 9.—Gross Amount of the various Branches of the Public Revenue and Expenditure during the Year ended 30th June, 1901.

BRANCHES OF REVENUE.	Gross Amount.	BRANCHES OF EXPENDITURE.	Gross Amount.
Customs (b): Import Duties Bonded Warehouse License Fees and Ronts.	£ 758,700 3,169	Civil List: Governor, Ministors, Judges, &c. Pensions	£ 51,587
Other	525 762,388	Land Appeal Court, President, and Members.	4,000
7. J. (1)		Executive and Legislative: Allowances to Parliamentary Representatives, Miscellaneous	33,797 37,399
Excise (b): Beer Spirits Tobacco, Cigars, and Cigarettes " Factory License Fees	85,895 4,384 94,488 537	TOTAL Treasurer and Secretary for Finance and Trado:	71,196
TOTAL	185,304	Treasury	25,684 26,995 7,280 4,629 32,615 25,030 92,064
Stamp Duties: Probate, Settlement, and Companies' Death Duties. Other	201,052 (a) 225,905 426,957	Department of Navigation: Lighthouses Pilots, Boatmen, &c Public Wharves and Resumed Properties Stores, Stationery, and Printing (Public Departments).	6,629 53,132 16,287 188,854
		Postage and Telegraphing (Public Departments).	63,275

(a) Partly estimated on account of postage stamps being used for duty stamps.
 (b) See note (b) p. 113.

(a) Pass note (a

D 8

GROSS AMOUNT of the VARIOUS BRANCHES of the PUBLIC REVENUE and EXPENDITURE during the Year ended 30th June, 1901—continued.

BRANCHES OF REVENUE.	GROSS AMOUNT.	BRANCHES OF EXPENDITURE.	Gross Amount
icenses: To retail Fermented and Spirituous	£ 94,723	Treasurer and Secretary for Finance and Trade—cont.	£
Liquors.	29,473	Glebe Island Abattoirs	8,719 6,960
All other licenses	i	Interest on Savings Bank and Trust	126,443
TOTAL	124,196	Funds Deposits. Interest on advances by Banks in	25,161
		London. Payment to Railway Department for	18,000
		conveyance of Members of Parlia- ment, Distinguished Visitors, School	
ncome Tax	222,453	children, and others.	0.065
		Water and Sewerage Rates on Public Buildings.	9,965
		Public Debt Expenses: Commission on Payments in England	1,793
and Tax	292,188	by Government Financial Agents. Management, &c. of Inscribed Stock	19,207
		Commission on Payment of Interest and Debentures, Sydney.	440
Land Revenue:		Exchange on Remittances	22,916 21,926
Auction Sales, Sales of Improved Lands, &c.	135,046		
Conditional Purchases: Deposits and Improvements	68,794	Total	803,501
Instalments and Interest	923,473	Chief Secretary:	10 9.11
Balances Ilomestead Selections (Improvements		Departments of Chief Secretary, Statistician, and Auditor-General.	48,344
and Rent). Pastoral Occupation:		Agent-General for the Colony Military and Naval Defence (a)	6,760 (o) 183,930
Pastoral Leases Conditional Leases	149,763 162,024	Military Contingents to South Africa Naval Contingent to China	189,383 35,756
Occupation Licenses	134,931	Police	385,536 114,929
Homestead Leases Settlement Leases	54,139	Lunatic Asylums Medical Staff and Government Hospital	22,863
Other Leases	78,131 57,825	Asylums for the Infirm and Destitute and Charitable Allowances (includ-	217,342
Rights and Royalty on Minerals, &c. Timber Licenses, &c	1 17170	ing Grants to Hospitals, &c.) and Poor Relief.	
Fees	44,424	Aborigines Protection Board	13,410 113,659
	0.100,000	Federal Celebrations Royal Visit, Decorations, &c	7,797
Тотаь	2,123,363	Sydney Harbour Trust Parks, Recreation Reserves, Botanic	7,679 23,213
		Gardens, &c. (See also under "Sec- retary for Lands.")	
Fines, Forfeitures, and Fees, &c. (other than Land Revenue, Pilotage, and	140,886	Municipal Rates on Government Buildings.	14,813
School Fees).	` 	Commissions, Inquiries, &c	1 01001
		TOTAL (b)	1 417 001
Mint Receipts	19,954	Administration of Justice:	
		Department of Justice	7,874
		Registrar General and Examiner of Patents.	1
Post Office and Telegraph Service (c): Postage	379,362	Attorney-General Sheriff	00,001
Tolegraph Receipts Telephone Receipts	124,002 56,740	Coroners Bankruptey and District Courts	1 (171
Commission on Money Orders, and Posta Notes poundage.	20,435	Petty Sessions Prisons	84,539 97,755
	700 700	- Miscellaneous	10,101
TOTAL	. 580,539	Тотаь	366,865
		Secretary for Lands:	193,790
Railways and Tramway Receipts:	. 3,607,920	Department of Lands Survey of Lands	75,990
Tramways	*****	Trigonometrical Survey of the Colony Purchase, Improvement, and Main-	2,841 16,691
Тотац	4,158,016	tenance of Parks, &c. Miscellaneous	10,359
		TOTAL	000 671
	1		
Navigation Department	8 110		T .
Navigation Department	. 32,230	Secretary for Mines and Agriculture: Department of Mines	
Harbour Dues	. 32,230 . 11,639		30,987
Harbour, and Light Rates	32,230	Department of Mines Agriculture	30,987 14,298
Harbour Dues	. 32,230 . 11,639	Department of Mines Agriculture Grants in Aid of Agricultural, &c	30,987 14,298 13,395

⁽a) For amounts spent out of loans on Fortifications and Military Works, see Table No. 10.
(b) Inclusive of sums expended on Naval and Military Defence and Contingents (263,1121.), and on Federal Celebrations (19,9161.) not included under Department of Chief Secretary in the original returns.
(c) See note (b) on the next page.

GROSS AMOUNT of the VARIOUS BRANCHES of the PUBLIC REVENUE and EXPENDITURE during the Year ended 30th June, 1901—continued.

BRANCHES OF REVENUE.	Gross Amount.	Branches of Expenditure.	Gross Amount.
Rents, &c. (exclusive of land): Wharfage and Tonnage	£ 135,539 11,468 10,450 5,433 66,183 14,684	Postmaster-General (b): Postal and Electric Telegraph Department. Conveyance of Mails Cable Subsidies and Guarantees Miscellaneous	£ 361,070 160,862 3,732 1,590
TOTAL	243,657	TOTAL	527,254
Interest Sales of Property	19,131 14,838	Public Instruction, Labour and Industry: Education Labour and Industry Branch Industrial Schools Museum and Public Library Observatory Endowments Miscellaneous	717,520 3,112 15,988 12,647 4,420 17,500 17,205
Metropolitan Board of Water Supply and Sewerage:		TOTAL	788,392
Water Rates and Receipts Sewerage Rates and Receipts	203,495 124,103	Public Works: Department of Public Works—Estab-	93,453
TOTAL	327,598	lishment. Harbours and Rivers Navigation, Country Towns Water Supply and Sowerage, Docks, &c.	44,250
Hunter District Water Rates Public School Fees Payments towards the support of Patients) in the Lunatic Asylums and Children	27,843 80,345	Dredge Service	83,779 50,294 696,102 89,296
in Industrial Schools. Overpayments and Appropriations Re-	21,657 24,009	Тотаь	1,093,573
covered. Transfer from Trust Account, Government Savings Bank, for Dopartmental Expenses. Unclaimed Balances, Curator of Intestate Estates.	10,000 6,210	Railway and Tramway Working Branch: Commissioners for Railways Railway and Tramway Working Ex- penditure,	5,500 2,174,376
Other Unclaimed Moneys, &c Collections by Government Printer Balance of Revenue collected by the Commonwealth within the State and be commonwealth within	7,459 7,312 883,273	TOTAL OF WORKING BRANCH	2,479,876
returned (b). Miscellaneous Receipts	20,537	Public Debt—Interest (a)	2,346,852
	:	Sydney Branch of the Royal Mint	15,000
	•	Endowments (other than Educational): Municipal Institutions Miners' Accident Relief Act Fire Brigades	14,085 1,757 9,954
		Тотаь	25,796
	; ;	Parliamentary Electorates and Elections Act, 1893.	12,076
		Refunds: Drawbacks and Refunds of Duties Land Revenue Railway and Tramway Revenue Taxation Miscellaneous	8,856 56,818 58,931 24,245 44,771
		Miscellaneous	9,914
TOTAL REVENUE	10,805,543	Total Expenditure	10,653,450
Loans raised	539,753	Redemption of Debt : Payments into Redemption Fund from General Revenue :	
Treasury Bills issued	2,500,000	Railway Loans Other Loans Loans replaced by New Loans Treasury Bills repaid	75,000 44,412 861,500 150,000

⁽a) For Interest paid on Savings Bank and Trust Funds Deposits, see under Department of Treasurer and Secretary for Finance and Trade.

(b) Under the "Commonwealth of Australia Constitution Act, 1900," it was provided that the Customs, Excise, Post Office, and Defence Departments should be taken over by the Commonwealth Government. The Customs and Excise Departments were transferred on the 1st January, 1901, and the other Departments on 1st March, 1901. After deducting the Commonwealth expenses from the sums received, the balance of revenue was returned to the State.

No. 10.—Expenditure on account of Services from Loans during the Year ended 30th June, 1901.

	BRANCHE	s of Ex	PENDI	TURE.				AMOUNT.
Railways			•••			•••		£ 750,091
Tramways						•••		335,656
Telegraphs and T	elephones		•••			•••		127,859
Water Supply (in	cluding Wa	ater Cons	ervati	on and	Irrigati	ion)]	243,061
Sewerage								289,859
Wharves and Doc	ks		•••	•••				161,039
Breakwaters, Har	bour and R	iver Wor	ks, &c					344,160
Public Works and	l Buildings	•••				•••		289,403
Roads and Bridge	s			•••	•••		[130,499
Fortifications and	1 Military	Works,	and	Naval	Station	ı (Sy	dney	65,218
Harbour). Forest Reserves, f	or thinning	g out and	impr	oving	•••	•••]	4,411
Compensation for	cancellatio	ns under	Minir	ng Act	of 1889			58
Clearing and Imp	roving Cro	wn Land	···		• ••	•••		105
Total Exp	enditure or	ı Public	Works	, &c.				2,741,419
Loans replaced by	New Loan	s	•••	•••	•••	•••		861,500
	To	ral Exp	ENDIT	URE				3,602,919

No. 11.—TOTAL AMOUNT of PUBLIC DEBT outstanding on 30th June, 1901, with the Rates of Interest Payable thereon.

		I	RATE O	y Int	EREST.					AMOUNT OUT- STANDING ON 30TH JUNE, 1901.
Funded 1	Dalik .									£
	per cent				•••			•••		10,139,772
9	i <u>)</u> ,,				•••	•••	•••	••		29,326,200
4	11	•••			•••	•••		•••		21,065,440
4	1 11	•••	•••	•••	•••					3,700
5	,,	•••					•••	•		(a) 852,550
6	, "	•••	•••			•••			 .	92,000
		Тот	Aŭ	•••						61,479,662
	ed Debt :- 8 per cent			•••		•••	•••			1,658,084
8	31 ,,			•••						2,000,000
,	٠,,									(b) 2,223,500
		Тот	А Г					•••		5,881,584

 ⁽a) Includes debentures to the amount of £1,650 which were overdue or unpresented and ceased to bear interest.
 (b) Includes treasury bills to the amount of £4,000 which were overdue or unpresented and ceased to bear interest.

No. 12.—RECEIPTS and PAYMENTS of the MUNICIPAL COUNCIL of the CITY of SYDNEY during the Year 1900.

RECEIPTS.	AMOUNT.	PAYMENTS.	AMOUNT.
City Rate Contributions, &c.—Paving, Kerbing, &c. Rents and Dues from Markets and Sale Yards Other Rents	£ 140,763 1,624 37,831 6,886 1,161 1,568 11,989 201,822	Salaries Lighting City Markets and Sale Yards—Wages, General Works, &c { Contributions to Sinking Fund, Interest, Commission, and Exchange { City Improvements	£ 13,039 14,388 11,100 75,276 106,345 2,383

Note.—The outstanding debt of the Municipality of Sydney amounted to £1,410,000 and the Sinking Fund to £311,086 on the 31st December, 1900.

No. 13.—RECEIPTS and PAYMENTS of the METROPOLITAN BOARD of WATER SUPPLY and SEWERAGE during the Year ended 30th June, 1901.

Receipts.	AMOUNT.	PA	YMEN	TS.		AMOUNT.
Water and Søwerage Rates, &c. (a)	£ 328,638	Management Maintenance Interest Depreciation TOTAL (a)			 	£ 27,664 67,001 254,028 4,780

(a) Including Receipts and Payments in respect of the supply of Water to some Suburban and Country Municipalities.

No. 14.—RECEIPTS and PAYMENTS of the several BOROUGHS and MUNICIPAL DISTRICTS of the COLCNY (excepting the CITY of SYDNEY) during the Year ended the 4th February, 1901.

RECEIPTS.	AMOUNT.	PAYMENTS.	Амоинт.
Special Rates—Lighting Water, &c Subscriptions Subscriptions Charges Misances Provention Charges	£ 245,276 83,454 44,143 7,333 47,777 72,105 500,088	Salaries and Office Expenses	£ 61,388 253,683 88,125 72,463 70,666
Tomer	544,584	Repayment of Loans	79,576
Receipts from Loans	74,964	Payments to Sinking Funds	4,373

Note.—The outstanding debt of the Boroaghs and Municipal Districts (other than Sydney) amounted to £1,323,044 and the Sinking Fund to £12,013 on the 4th February, 1901.

The Receipts and Expenditure of the various Water Supply and Sewerage Boards are not included in the above table.

(a) Inclusive of repayments of some loans, paid off by regular instalments, which covered interest.

No. 15.—Total Estimated Capital Value and Estimated Annual Value of Rateable Property in the City of Sydney and in Suburban and other Municipal Districts and Boroughs in the Year 1900.

	CITY OF SYDNEY.	Suburban Municipalities, (a)	OTHER Municipalities. (a)	Total.
Estimated Capital Value	£	£	£	£
	42,896,500	45,220,100	36,429,600	124,546,200
	2,144,830	2,924,800	2,836,130	7,905,760

(a) The figures are for the year ended 4th February, 1901.

No. 16.—Number and Tonnage of British and Foreign Vessels Entered and Cleared in each of the Years 1898, 1899, and 1900.

					ENTI	ered.					CLE	ARED.		
Yı	ARS.		Вигтізн.		Foreign.		TOTAL.		British.		Foreign.		TOTAL.	
			Vessels.	Vessels.		Tons.	Vessels.	Tons.	Vessels.	Tons.	Vessels. Tons.		Vessels.	Tons.
1898 1899		•	'	3,005,748 2,977,097		459,119 491,494	! ′	3,464,867 3,468,591		2,994,250 3,036,277		460,811 490,683	l	3,455,061 3,526,960
1900	•••			3,487,968		606,120		4,094,088	-	3,358,524	346	562,277		3,920,80

Note.—The figures in this and succeeding tables include the River Murray trade. The shipping entered and cleared at ports on this river amounted to 116,329 tons in 1898, 127,717 tons in 1899, and 144,386 tons in 1900.

No. 17.—Number and Tonnage of Sailing and Steam Vessels of each Nation Entered and Cleared during the Year 1900.

			ENTI	ERED.					CLEA	RED.		
Nationality of Vessels.	SAII	JING.	Sti	ZAM.	То	ral.	Saii	ING.	Sti	SAM.	Total.	
	Vessels.	Tons.	Vessels.	Tons.	Vessels.	Tons.	Vessels.	Tons.	Vessels.	Tons.	Vessols.	Tons.
British:												
United Kingdom	299	457,844	444	1,131,785	743	1,589,629	262	402,687	407	1,051,825	669	1,454,519
Colonial	232	81,121	2,273	1,814,218	2,505	1,898,339	254	87,102	2,137	1,816,910	2,391	1,904,012
Swedish	3	1,219	_	_	3	1,249	7	3,061	_		7	3,061
Norwegian	45	44,210	1	1,849	46	46,059	34	31,016	1	1,849	35	35,865
Danish	9	8,823	1	2,397	10	11,220	9	8,898	1	2,397	10	11,295
German	32	41,560	44	141,329	76	182,889	26	29,800	42	138,375	68	168,175
Dutch	5	8,014	6	12,747	11	20,791	6	9,999	6	12,747	12	22,746
French	20	27,832	60	100,928	80	128,760	15	20,553	58	98,723	73	119,276
Italian	27	34,983	1	2,549	28	37,532	25	31,822	1	2,549	26	34,371
Japanese	-	_	24	60,104	24	60,104			24	60,104	24	60,104
Hawaiian	7	11,343	_	_	7	11,343	6	9,584	_		6	9,584
United States	77	83,192	9	17,451	86	100,643	69	73,816	10	19,390	79	93,206
Other	4	4,897	3	633	7	5,530	3	3,961	3	633	6	4,594
Тотаь	760	808,098	2,866	3,285,990	3,626	4,094,088	716	715,299	2,690	3,205,502	3,406	3,920,80

Note.—See note to the preceding table.

No. 18.—NUMBER and TONNAGE of BRITISH and FOREIGN VESSELS ENTERED and CLEARED from and to EACH COUNTRY, with CARGOES and in BALLAST, during the Year 1900.

Countries		WITH C	ARGOES.			In Bai	LLAST.		,	With Cai IN Ba	RGOES AN LLAST.	D
FROM AND TO WHICH ENTERED AND	BRIT	rish.	For	eign.	Brit	risii.	For	EIGN.	Bri	risii.	For	EIGN.
' CLEARED.	Vessels.	Tons.	Vessels.	Tons.	Vessels.	Tons.	Vessels.	Tons.	Vessels.	Tons.	Vessels.	Tons.
						ENTE	RED.					
United Kingdom	172	481,413	1	1,424	4	4,687	õ	7,147	176	486,100	6	8,57
British Possessions: Cape of Good Hope Natal	2 -5 -21 -4 -29 -7 -60 -246 -1,051 -336 -185 -216 -25 -15 -4 -7 -2 -3 -2 -4 -1	3,047 4,614 48,923 5,161 49,812 6,244 101,304 234,600 505,376 22,332 33,275 1,190 11,582 4,241 4,226 2,451 1,579 330 2,090 19,034 126,610	2	2,344	98 23 16 6 3 3 7 7 1 57 74 322 56 6 22 1 — 7 — — 7 — — 1 — — 3 1 — — — — — — — — — — — — —	162,419 33,045 24,142 15,087 6,821 7,339 15,982 99,213 104,449 394,449 81,872 5,153 36,121 1,335 2,179 5,668 1,235 5,283 3,902 19,697 11,564	39 8 2 1	48,343 8,117 2,923 1,748	1000 23 23 23 27 36 8 8 117 320 1,373 892 191 238 26 15 4 7 7 9 3 3 2 2 5 5 1 1 3 3 1 4 4 2 9 7 7 — 35 60 — —	165,466 33,045 28,756 64,010 6,821 12,563 65,794 6,276 6191,517 339,049 899,785 62,76 191,517 339,273 1,190 11,582 19,813 4,226 2,451 3,758 330 5,668 1,235 5,283 3,902 21,787 11,661 — 19,031 126,610 —	411 8 4 1 1 1 2 2 2 2 2 2 1 4 7 7 10 4 4 10	50,68 8,111 4,83 1,74 2,13 3,40 4,26 7,32 23,97 75,03 22,83 3,42 4,63 12,26 111,53 14,70 1,08 59,54 66,17 13,79 8,94 2,62 1,41 43,88 — 61 43,88
South America: Peru Chili Other Countries	1 1 2	1,854 615 2,209	111	=	_ _ 10	14,540	= 4	 	1 1 12	1,354 615 16,749	= 4	
Other Foreign Countries	3	2,989	2	2,308	6	8,621	9	9,728	9	11,610	11	12,03
TOTALS OF BRITISH }	2,500	2,416,481	200	376,968	748	1,071,487	178	229,152	3,248	3,487.968	378	606,12
$ ext{Total} \left\{ egin{array}{l} ext{Vessels} \\ ext{Tons} \end{array} ight.$		2, 2,793,	700 449			9; 1,300,68				3,6 4,094,0		

NUMBER and TONNAGE of BRITISH and FOREIGN VESSELS ENTERED and CLEARED from and to EAGE COUNTRY, with CARGOES and in BALLAST, during the Year 1900—continued.

Countries		With C	ARGOES.			In Ba	LLAST.		7	VITH CAN	GOES AN	D
FROM AND TO WHICH ENTERED AND	Brit	rish.	For	EIGN.	BRI	rish.	For	EIGN.	Brr	TISH.	For	EIGN.
CLEARED.	Vessels.	Tons	Vessels.	Tons.	Vessels.	Tons.	Vessels.	Tons.	Vessels.	Tons.	Vessels	Tons.
			•			CLEA	ARED.					·
United Kingdom	149	446,181	10	13,380		_	_	_	149	446,181	10	13,380
British Possessions: Cape of Good Hope Natal Mauritius India Ceylon Straits Settlements Hong Kong New Guinea Western Australia Victoria Queensland Tasmania New Zealand Fiji Canada Other Germany Belgium France New Caledonia New Hebrides Portuguese East Africa Italy Zanzibar China Philippine Islands Hawaiian Islands South Sea Islands Litaly Philippine Islands Hawaiian Islands South Sea Islands	9 8 6 25 28 28 28 946 354 169 270 37 14 3 3 1 23 9 1 1 6 2 2 1 7 17 19 16 29	22,172 18,702 2,802 64,234 45,985 5,842 11,833 45,985 5,842 126,658 230,764 713,829 380,252 30,938 416 2,336 46,991 22,823 1,764 3,256 721 2,101 2,448 — 37,259 — 27,344 23,266 12,356	2 1	2,480 837 				3,458 	9 8 6 6 25 - 8 28 8 108 8 295 1,168 374 171 1283 377 144 3 1 - 23 9 1 1 10 2 1 2 - 17 - 19 16 30	22,172 18,702 2,802 2,802 64,284	2 1 1 2 2 2 3 3 3 4 8 4 8 4 1 1 1 2 4 7 8 2	2,43% 836
Mexico	43	88,217 10,299	24	44,478	_	_	_	_	43 7	88,217 10,299	24	44,47
Panama	1	1,268	11	9,696	_	_	_	-	1	1,268	11	9,690
South America: Peru Chili Other Countries	25 153 —	33,882 219,094 —	2 57 1	2,175 76,120 815	_	=	=	-	25 153 —	33,882 219,094 —	2 57 1	2,17 76,12 81
Other Foreign Countries	6	5,105	7	8,477	_	_	-		6	5,105	7	3,47
TOTALS OF BRITISH }	2,788	3,217,640	343	558,785	272	140,884	3	3,542	3,060	3,358,521	346	562,277
TOTAL Vessels Tons		3,1 3,776,3				2 144,4	75 26			3,920,	106	

Note. - See note to Table No. 16.

No. 19.—Number and Tonnage of Vessels Entered and Cleared at each Port, with Cargoes and in Ballast, during the Year 1900.

			ENTERED.						CLEARED.					
Ports.		WITH CARGOES.		In Ballast.		To	Total.		WITH CARGOES.		IN BALLAST.		rat.	
		Vessels.	Tons.	Vessels.	Tons.	Vessels.	Tons.	Vessels.	Tons.	Vessels.	Tons,	Vessels.	Tons.	
Sydney Newcastle Clarence River (Yamba). Twofold Bay (Ed Wollongong Murray River: Wentworth Moama (a) Euston		1,721 102 — 80 — 160 269 38	2,548,023 133,433 — 36,386 — 19,395 25,011 3,010	694 3	168,628 1,027,325 - 556 2,261 97,931 1,071 663 1,994	1,819 796 3 84 79 171 274 68	2,716,651 1,160,758 556 38,647 97,931 20,466 25,674 5,004	73 166 234 —	2,030,424 1,463,790 2,389 43,482 173,459 27,387 6,300	28 29 - 25 - 144	79,315 55,186 — 222 — 2,846 — 6,681	1,316 1,103 14 102 166 259	2,109,739 1,523,976 2,389 43,704 173,459 30,233 12,981	
Swan Hill Other Ports		328 2	28,111 80	1	78 132	329	28,189 212	223 11	21,743 2,401	2 2	96 80	225 13	21,839 2,481	
Тотаь	•••	2,700	2,793,449	926	1,300,639	3,626	4,094,088	3,131	3,776,375	275	144,426	3,406	3,920,801	

⁽a) Vessels which entered at Moama cleared at Wentworth, Euston, or Swan Hill.

No. 20.—NUMBER and TONNAGE of VESSELS BUILT in the COLONY and of VESSELS REGISTERED therein during the Year 1900, and NUMBER and TONNAGE of VESSELS on the REGISTER at the end of that Year.

	Vessels.			Vessel	s Built.	Vessels 1	Registered	VESSELS ON THE REGISTER AT THE END OF THE YEAR.			
						No.	Tons.	No.	Tons.	No.	Tons,
Sailing Steam						 13 10	662 ′ 687	31 23	4,289 10,445	509 499	57,982 73,801
	Total			•••		 23	1,349	54	14,734	1,008	131,783

No. 21.—Total Value of the Imports and Exports of Merchandise and of Bullion and Specie, distinguishing the Overland Trade, in each of the Years 1898, 1899, and 1900.

					Імроктя.			Exports.	
	YEARS.			Merchandise.	Bullion and Specie.	Total.	Merchandise.	Bullion and Specie.	Тотаь.
-						By Sea ani	BY LAND, (a)		
	1898 1899 1900	•••		 £ 18,817,299 22,863,353 23,008,735	£ 5,636,261 3,230,962 4,552,336	£ 24,453,560 25,594,315 27,561,071	£ 20,623,422 23,893,791 22,149,538	£ 7,024,695 4,551,675 6,014,978	£ 27,648,117 28,445,466 28,161,516
:)	By Land (a) (Included above)		
	1898 1899 1900	•••	···	 £ 2,404,386 2,638,604 1,876,066	£ 3,273,815 825,716 1,604,019	£ 5,678,201 3,464,320 3,480,085	£ 3,862,062 4,637,846 5,265,085	£ 259,722 323,649 584,054	£ 4,121,784 4,961,495 5,849,139

⁽a) Including river traffic.

No. 22.—Total Value of Imports and Exports (including Bullion and Specie) from and to Each Country, by Sea and by Land, distinguishing the Exports of Domestic and Other Produce, during the Year 1900.

								1	**	Exports.	
	(Count	raiks.					Impores.	Produce of New South Wales.	Produce of other Countries.	Total.
United Kingdom								£ 9,923,117	£ 6,916,935	2 1,356,337	£ 8,273,272
British Possession	s :										
Cape of Good I			•••	•••		•••		943	381,672	218,56,1	600,233
3721		•••	•••	•••	•••	•••		70	141,970	13,284	155,254
	•••			•••	•••	•••		76,779	7,242	1,371	8,613
	•••		•••	•••	•••	•••	[390,653	94,970	20,924	115,894
		•••	•••	•••	•••			213,195	7,907	50,195	58,402
Straits Settlem	onts	•••	•••		•••	•••		40,391	. 39,699	199	39,898
	•••	•••	•••	•••	•••	•••		67,928	38,266	180,720	218,980
New Guinea .	•••	•••	•••	•••	•••	•••		33,474	11,121	23,550	84,600
Western Austra	alia	•••	•••	•••	•••	•••		147,908	263,085	182,880	445,97
South Australi	Ω		•••	•••		award	1	1,080,974	318,188	199,396	517,58
200011	••	•••	•••	•••		verland	(a)	358,554	2,713,102	28,844	2,741,940
Victoria		•••	•••	•••		award		1,668,069	626,996	662,772	1,289,76
						verland	(a)	2,328,713	2,364,059	324,001	2,688,060 1,499,770
Queensland	•••		•••	•••		award verland	(6)	3,838,566	349,081 404,884	1,150,689	
Transmita							• • •	792.818	123,338	$14,249 \\ 253,641$	419,13 376,97
New Zealand	•••	•••	•••	•••	•••	•••	•••	548,478 1,348,605	248,763	577,899	570,97 826,66
77222		•••	•••	•••	•••	•••	•••	60,831	40,507	143,072	183,57
Communica	•••	•••	•••	•••	•••	•••	•••	114,321	43,331	23,072	66,40
O41	•••	•••	•••	•••	•••	•••	•••	6,566	3,199	3,114	6,31
Outer	•••	•••	•	•••	•••	• • •	•••	0,000	0,100	0,114	0,01
					(S	eaward		9,037,751	2,739,335	3,705,637	6,444,97
ጥ	tal		•••	•••) ~·			0,001,101	2,100,000	0,100,001	0,111,01
-\	, w	•••	•••	•••	10	verland	1(0)	3,480,085	5,482,045	367,094	5,849,18
					, ,		. (.,				-,,
Total Briti	sh Pos	sessio	ns	•••	•••	•••	•••	12,517,836	8,221,380	4,072,731	12,294,11
German Posses Holland Dutch Possessi Belgium France Now Caledonic Mozambique Spain Italy Switzerland Austria-Hung: Greece Turkey	ons ons and ands ands ands ands ands ands and	 Soutl	•••					1,105,664 10,832 34,243 69,250 147,661 270,084 28,509	755,275 11,385 26,900 65,435 498,026 886,115 88,535 8,481 41,910	\$9,220 22,510 151 1,414 122,328 138,185 91,224	844,49 33,89 27,05 66,84 620,34 1,024,30 179,75 8,61 61,19
Total Fore	ign Co	ountri	es	•••	•••		•••	5,120,118	3,735,173	3,861,960	7,597,18
	J - J.			-••			•••				
		ſ		Unite	ed Kin	gdom	•••	9,923,117	6,916,985	1,356,337	8,273,27
		1		Briti	sh Pos	sessions	s	9,037,751	2,739,335	3,705,637	6,444,97
		San	ward <			untries		1	1	3,861,960	7,597,18
TOTAL	•••	}	naius	7.0161	811 OO	umui ICS	•••	5,120,118	3,785,173	0,002,000	1 .,,,,,,
				l	To	tal	•••	24,080,986	13,391,443	8,923,934	22,315,37
		Ove	erla nd	(a)l	British	Posses	sions	3,480,085	5,482,045	367,094	5,849,13
GRAND T	OT LT							27,561,071	18,873,488	9,291,028	28,164,51

(a) Including river traffic.



No. 23.—QUANTITIES and VALUE of PRINCIPAL ARTICLES (including Bullion and Specie) IMPORTED (by Sea and by Land) from VARIOUS COUNTRIES during the Year 1900.

ARTICLES, AND COUNTRIES WHENCE IMPORTED.	Quantities.	Value.	ARTICLES, AND COUNTRIES WHENCE IMPORTED.	Quantities.	Value.
Acids and Alkalies: United Kingdom South Australia Victoria Germany France United States Other Countries	_ _ _ _ _	\$ 33,288 7,431 3,522 9,262 12,290 5,989 195	Beer and Ale—cont. In Wood: United Kingdom South Australia Victoria Other Countries Total	Gallons. 500,245 13,889 84,959 4,546 603,589	£ 48,976 1,127 7,484 442 58,029
Total		71,977			
Agricultural Implements: United Kingdom Victoria Other Australusian Colonies Canada United States Other Countries Total		12,134 43,661 2,126 5,694 31,123 50	Bicycles, &c., and parts thereof: United Kingdom South Australia Victoria Canada United States Other Countries Total		25,251 12,030 20,565 17,585 3,962 19,224 2,786
Apparel, Wearing (see also "Hats and Caps"):			Bisquits:	Lbs.	
United Kingdom South Australia Victoria Queensland Other British Possessions	1 1 1 1	985,289 48,733 93,535 11,600 14,426	All Countries Blankets (Secunder Woollen Manufactures).	92,158	2,512
Germany Franco United States Other Foreign Countries Total		56,996 20,715 26,552 3,410 1,261,256	Books and Periodicals: United Kingdom Victoria Other Australasian Colonies United States Other Countries	=	150,039 20,983 6,010 10,046 3,786
Bacon and Hams: United Kingdom South Australia Victoria Queensland Now Yealand United States Other Countries Total	237,272 359,525 213,893 1,060,138 390,990 66,408 3,211 2,331,437	8,878 9,934 6,625 29,163 11,764 3,679 119	Total Boots and Shoes: United Kingdom South Australia Victoria Other British Possessions Gormany France		176,878 24,035 43,605 8,144 20,464 3,866
	particular of consumer survival demands of the consumer of the		United States Cther Foreign Countries	=	185,121 2,578
Bags and Sacks (see also "Woolpacks"), United Kingdom India South Australia Other Countries Total	=	5,955 145,414 6,398 97,566 2,775	Total Bottles, Empty: United Kingdom Victoria Germany		464,691 24,579 5,084 5,835
10001 1.1.		150,100	Other Countries	1	5,512
Bedsteads: United Kingdom Other Countries		49,982 3,018	Total	Bushels	41,010
Total	_	53,000	Bran : South Australia New Zealand	of 20 Lbs, 259,198	12,282 5,370
Beer and Ale: In Bottle: United Kingdom South Australia Victoria Gernany Belgium United States Other Countries	58,835 27,376 12,388	158,271 11,843 8,612 10,311 4,800 2,509 1,557	New Zealand Other Countries Total Brassware: United Kingdom Australian Colonies Other Countries	20,602 421,587	36,426 2,602 1,932
	•		,	1	,

QUANTITIES and VALUE of PRINCIPAL ARTICLES (including BULLION and SPECIE) IMPORTED (by Sea and by Land) from VARIOUS COUNTRIES during the Year 1900—continued.

	1		JI		
ARTICLES, AND COUNTRIES WHENCE IMPORTED.	Quantities.	Value.	ARTICLES, AND COUNTRIES WHENCE IMPORTED.	Quantities.	Value.
Brushware and Brooms: United Kingdom Victoria Other British Possessions Germany Itoly United States Other Foreign Countries	·	£ 27,303 2,685 2,332 8,080 4,953 2,303 2,826	Cheese: South Australia Victoria New Zealand Holland Other Countries	Lbs. 108;871 146,214 1,536,854 55;710 80,582 1,928,261	£ 2,643 3,310 34,610 2,033 3,498 46,094
Total	-	50,482	Chemical Products (see also "Acids and Alka-		
Butter: South Australia Victoria Queensland New Zealand Other Countries	Lbs. 928,991 423,249 640,058 206,818 5,342	40,802 18,693 24,806 7,644 205	and "Drugs, &c."): United Kingdom Victoria Other AustralasianColonies Germany United States Other Countries		63,515 19,741 7,035 28,392 8,037 1,007
Total	2,204,468	92,150	Total	- ,	127,747
Candles: South Australia Victoria Germany Holland Belgium United States	Lbs. 676,581 140,834 1,038,237 1,075,645 812,500 201,996	15,282 3,754 21,086 24,985 16,682 3,210	Coal and Coke: United Kingdom Australasian Colonies (a) Total Cocoa (Prepared) and	Tons. 5 3,201 3,206	16 6,175 6,191
Other Countries Total	4,085,318	3,380 88,379	Chocolaté: United Kingdom South Australia Other Australasian Colonies Holland	<i>Lbx.</i> 1,178,570 41,842 46,055 15,178	65,709 2,469 3,514 2,229
Canvas : United Kingdom India Australasian Colonies Foreign Countries	= = =	64,888 22,830 4,705 2,052	Other Countries Total	1,323,868	2,529 76,450
Total		93,975	Confections and Pre-		
Carpeting and Drugget- ing: United Kingdom British Possessions Foreign Countries	111	47,047 3,012 2,533	Confectionery (not including Bisouits): United Kingdom South Australia Victoria United States United Countries	Lbs. 598,873 74,321 82,989 292,352 68,792	19,862 2,373 8,238 8,175 2,129
Total		52,622	Total	1,107,327	35,777
Carriage Makers' Materials (exclusive of Tools): United Kingdom Victoria United States Other Countries	· =	21,611 4,172 43,530 4,473	Jams and Jellies: United Kingdom South Australia Victoria Tasmania Other Countries	Zbs. 226,145 397,959 706,391 466,622 13,227 1,810,344	4,957 5,629 10,789 7,677 316
Total	-	73,786	Preserves :	Lbs.	
Cartridges and Cartridge Cases (sea also "Pow- der," &c.): United Kingdom United States	_	46,985 14,093	Hong Kong Australasian Colonies United States Other Countries	261,982 340,226 1,257,364 70,165	6,102 5,756 14,472 999
Other Countries		3,500	Total	1,929,737	27,329
Cement: United Kingdom Germany Belgium Other Countries	Barrels, 23,251 123,436 26,040 4,349	64,578 11,633 62,055 12,145 3,258	Copper Ore: South Australia Queensland Tasmania New Zenland Othor British Possessions Chili	Cwts. 65,853 30,845 11,836 11,637 273 18,800	33,314 18,491 5,292 6,932 109 9,153
			Total	139,244	73,291

(a) Chiefly from New Zealand.

QUANTITIES and VALUE of PRINCIPAL ARTICLES (including Bullion and Specie) Imported (by Sea and by Land) from Various Countries during the Year 1900—continued.

ARTICLES, AND COUNTRIES WHENCE IMPORTED.	Quantities.	Value.	ARTICLES, AND COUNTRIES WHENCE IMPORTED.	Quautities,	Value.
Copra: Fiji Other British Possessions German Possessions New Caledonia New Hebrides South Sea Islands	Cwts. 29,718 5,076 13,354 14,389 21,619 151,567	£ 15,731 2,608 7,006 7,958 10,950 78,187	Earthenware, Chinaware, and Porcelain (a): United Kingdom South Australia Victoria Germany Other Countries Total	1 1 1 1 1	£ \$6,816 5,786 5,743 13,527 6,523 118,395
Cordage and Rope (excluding Wire Rope shown under "Iron," &c.): United Kingdom Victoria Other Australasian Colonies Germany Philippine Islands United States Other Countries Total	Cwts. 13,058 5,418 3,898 1,277 1,577 10,491 1,580	36,523 17,293 9,628 3,696 5,516 18,964 3,297	Fancy Goods (see "Toys" &c.). Fish: Dried and Preserved: United Kingdom South Australia Victoria Other British Possessions Ohina United States Other Foreign Countries	Lbs. 2,740,300 291,472 477,157 299,578 90,423 3,111,077 134,801	51,314 7,556 10,634 7,321 3,403 74,436 4,557
			Total	7,144,808	159,221
Cream of Tartar: United Kingdom Australasian Colonies France United States Total	Lbs. 48,766 101,306 814,982 144,336	1,830 3,806 32,395 5,522 48,553	Flax and Hemp (inclusive of Phormium Tenaw): New Zealand Philippine Islands Other Countries		37.961 22,506 2,129
Chatleman			Total		62,596
Cutlery: United Kingdom Australasian Colonies Germany Other Countries Total	-	47,774 4,388 6,872 3,190 62,224	Floor Cloth and Oil Cloth: United Kingdom South Australia Belgium		94,766 4,748 4,683
Dentists' Tools and Materials (see under "Tools").			Other Countries Total		5,108
Drapery (see also "Gloves" and "Silks"): United Kingdom South Australia Queonsland Other British Possessions Germany France	11	1,795,494 42,000 102,990 13,915 17,003 47,795 21,562	Flour : South Australia Victoria Canada United States Other Countries Total	Centals. (100 lbs.). 91,653 64,712 33,200 24,132 3,504 217,201	32,326 21,118 16,715 11,476 1,094
United States Other Foreign Countries	=	20,922 6,735	Fruits.	77	
Total	-	2,069,836	Dried, Currants and Raisins: Victoria	<i>Lbs.</i> 664,876	12,815
Drugs and Apothecaries' Wares (see also under "Chemical Products"): United Kingdom South Australia Victoria	=	131,479 7,702 13,863	Other Australasian Colonies Greese Turkey Other Countries	449,618 3,647,266 2,090,618 171,577 7,023,955	7,492 58,654 34,696 3,602
Other British Possessions Germany France United States Other Foreign Countries Total	-	5,046 11,415 3,421 26,049 6,828 205,803	Other Dried and Candied Fruit (including Dates): United Kingdom Australian Colonies Turkey United States Other Countries		6,077 5,890 10,088 14,624 5,808
Dynamite (see under "Powder and Blasting Materials").			Total	-	42,487

⁽a) Including earthenware drain pipes, but excluding tiles

QUANTITIES and VALUE of PRINCIPAL ARTICLES (including Bullion and Specie) Imported (by Sea and by Land) from various Countries during the Year 1900—continued.

A		<u></u>	1	ī Į	i
ARTICLES, AND COUNTRIES WHENCE IMPORTED.	Quantities.	Value.	ARTICLES, AND COUNTRIES WHENCE IMPORTED.	Quantities.	Value.
Fruits—cont. Fresh, of all hinds: South Australia Victoria Queensland Tasmania Fiji Italy		£ 27,569 34,067 64,752 110,093 14,779 15,979	Grain—cont. Oats: South Australia Victoria Tasmania New Zealand United States	Bushels of 40 lbs. 19,839 68,310 136,129 984,651 42	£ 3,220 7,606 14,788 108,163 10
Other Countries		6,535	Total	1,208,971	133,787
Total Furniture (see also "Upholstery" and "Bedsteads"): United Kingdom South Australia Victoria Other British Possessions Germany Austria-Hungary United States	- - - - - - - - - -	22,949 11,026 21,597 5,693 12,450 2,164 3,521 29,660	Rice (excluding Ground Rice); Straits Settlements Hong Kong Victoria Other British Possessions China Japan Other Countries Total Rice, ground:	Cwts. 29,279 14,961 10,559 10,605 28,157 54,960 36 148,557	12,426 10,520 7,367 6,080 19,125 40,278 43
Other Foreign Countries Total		113,181	All Countries	28,774	350
Glass: Looking Glass, Plate Glass, and Windew Glass: United Kingdom Australian Colonies Germany	=	20,313 4,056 15,485	Wheat: Australian Colonies Now Zealand Other Countries Total	Bushels of 60 lbs. 41,575 83,459 782	5,710 9,784 103 15,597
Belgium		23,031 1,139 61,024	Grindery (see also "Tools"): United Kingdom Germany United States	111	30,630 6,140 4,904
Glass Wares: United Kingdom Australasian Colonies Germany United States Other Countries	1 1 1	17,985 6,832 29,745 14,678 2,080	Other Countries Total Gunpowder (*ce under "Powder and Blasting	-	2,557 44,231
Total	_	70,820	Materials").		
Gloves: United Kingdom Australasian Colonies Germany Other Foreign Countries Total		76,022 6,439 5,536 3,102	Hardware and Ironmon- gery (see also "Hollow- ware" and "Tools"): United Kingdom South Australia Victoria Other Australasian Colonies Germany United States Other Countries	_ _ _ _ _	184,309 12,844 30,011 4,795 16,933 46,268 3,704
Gold: Quartz and Concentrates (scealso "Gold Bullion"): Western Australia South Australia Queensland Other British Possessions Total	=	103,187 13,510 5,242 3,672	Total Hats and Caps: United Kingdom South Australia Victoria Gormany		178,911 6,612 7,275 7,810 3,092
			France Italy Other Countries	=	14,386 5,892
Grain: Maize: Victoria New Zealand New Caledonia Now Hebrides United States Other Countries	Bushels of 56 lbs. 92,054 158,312 27,221 32,095 175,642 24,969	12,996 22,511 3,553 4,270 24,669 3,197	Total Hay and Chaff: South Australia Viotoria Other Countries	Ctvts. 207,075 488,712 7,981	37,937 78,657 1,330
Total	510,293	71,196	Total	703,768	117,924

QUANTITIES and VALUE of PRINCIPAL ARTICLES (including Bullion and Specie) Imported (by Sea and by Land) from various Countries during the Year 1900—continued.

ARTICLES, AND COUNTRIES WHENCE IMPORTED.	Quantities.	Value.	ARTIOLES, AND COUNTRIES WHENCE IMPORTED.	Quantities.	Value.
Hides and Skins: Horned Cattle: Victoria Queensland Other British Possessions New Caledonia Other Foreign Countries	No. 8,651 315,961 13,410 6,570 5,346 52	£ 7,195 277,722 12,175 5,274 4,594 31	Iron and Steel—cont. Angle, Bar, and Rod: United Kingdom South Australia Victoria Other Countries	Cwt*. 204,489 10,223 18,536 6,992 240,240	£ 122,707 8,615 11,811 4,167
Total Kangaree : Western Australia Queensland Other Australian Colonies Total	349,990	306,991 14,233 31,597 5,972 51,802	Hoop (Black): United Kingdom United States Other Countries Total	Civts. 27,675 3,036 854	16,242 1,698 663 18,603
Sheep: With Wool: Victoria	- - -	10,180 57,241 9,379 422 77,225	Hoops, Sheets, and Bars (Galvanised): United Kingdom South Australia Victoria Other Countries	Cwts, 291,051 21,340 12,618 3,194 328,203	280,368 25,064 14,621 2,779 322,732
Without Wool: Australasian Colonies Hollow-ware: United Kingdom Germany United States Other Countries Total	 	26.764 19,616 3,055 2,338	Bolts, Nuts, Spikes, and Sorews: United Kingdom South Australia United States Other Countries	Cwts. 39,773 2,428 12,474 1,785	44,689 3,275 11,429 2,519 61,912
Hops: United Kingdom Tasmania Other Australasian Colonies Gormany United States Other Countries	Lbs. 84,387 275,761 309,691 144,632 166,931 7,300	3.883 11,100 11,811 11,601 5,215 237	Vails and Ricets: United Kingdom Australian Colonies Gormany United States Other Countries	Cwts. 17,878 5,715 44,387 14,983 6,339	20,116 7,091 28,004 12,108 4,916
India-rubber and India-rubber Wares: United Kingdom South Australia Other British Possessions New Caledonia United States Other Foreign Countries	988,702 ————————————————————————————————————	21,209 6,714 4,940 3,794 6,377 2,907	Pipes: United Kingdom South Australia Other Australian Colonies United States Total	Cwts. 146,091 5,980 2,067 3,811 157,932	130,929 9,910 2,335 3,101 146,275
Instruments, Musical: United Kingdom South Australia Other British Possessions Germany United States Other Foreign Countries		15,697 4,709 9,399 6,256 86,518 13,607 2,259	Plate and Sheet: United Kingdom South Australia Other-Australia in Colonies Germany Bolgium United States Total Railway and Tramway	Crets. 128,382 6.206 2,954 8,962 16,309 10,014	69,009 5,441 2,043 4,427 8,417 4,559
Total Iron and Steel : Pig Iron : United Kingdom Australian Colonies United States Other Countries Total	Tons. 10,095 805 1,518 652 13,070	51,156 4,649 7,467 3,334 66,626	Plant. (See p. 128.) Wire, Plain and Galvanised (including Barbed): United Kingdom Victoria Other Australian Colonies Germany United States Other Foreign Countries	Cwts. 25,302 19,975 5,153 117,117 155,172 4,212	16,779 18,295 3,816 71,959 91,352 2,890

QUANTITIES and VALUE of PRINCIPAL ARTICLES (including BULLION and SPECIE) IMPORTED (by Sea and by Land) from VARIOUS COUNTRIES during the Year 1900—continued.

ÅRTICLES, AND COUNTRIES WHENOR IMPORTED.	Quantities.	Value.	Articles, and Countries whence Imported.	Quantities.	Value.
Iron and Steel—cont. Wire Netting (Galvanised): United Kingdom Victoria Germany Other Countries	Cwts. 5,387 4,849 3,140 1,450	£ 6,122 5,002 3,241 1,694	Machinery: Agricultural: United Kingdom South Australia Victoria Canada	-	£ 6,905 10,697 45,957 18,713
Total	14,826	16,059	United States Other Countries		35,670 3,362
Wire Rope: United Kingdom Australasian Colonies Foreign Countries	Cwts. 17,984 1,482 192	31,647 3,412 256	Total Electrical: United Kingdom		127,304
Total	19,658	35,315	United States Other Countries		22,452 3,155
Jewellery and Precious Stones:			Total	-	42,039
United Kingdom South Australia Victoria United States Other Countries	_ _ _ _	170,846 8,837 6,122 4,589 5,386	Engines and Boilers, except Locomotive (see under "Railway, &c., Plant"). United Kingdom South Australia Viotoria	_	40,720 11,108 7,650
Total		195,780	United States Other Countries	Ξ.	10,651 814
Lead: Pig: South Australia Other Countries	Cwts. 113,753 134	88,820 92	Total	_	70,943
Total	113,887	88,912	Engine Parts and Packing: United Kingdom	_	12,782
Sheet, Roll and Pipe:	Cwts. 567	741	Australasian Colonies United States Other Countries	=	6,105 3,634 556
Leather: Unmanufactured:		10 0 (1	Total	_	28,077
United Kingdom Victoria Other Australian Colonies Now Zealand Gormany United States Other Countries	-	18,241 32,496 8,162 9,856 4,896 61,130 1,807	Other (see also "Machines"): United Kingdom South Australia Victoria	- - - -	228,893 68,645 65,793 18,085 18,312 28,471 17,531
Total		136,088	Germany United States Other Foreign Countries	Ξ	182,063 6,989
Livo Stook : Horses : United Kingdom South Australia Victoria	No. 27 320 1,231	3,770 4,991 73,604	Total	_	619,722
Queensland Now Zealand Other Countries Total	5,257 25 46 6,909	40,969 5,151 1,555 180,040	Machines: Sciolng (including paris): Australasian Colonics Germany United States	=	6,030 4,869 84,071
Horned Cattle: South Australia	No. 649	5,160	Other Countries Total		1,696 46,666
Victoria Queensland Other Countries	16,820 65,125 38 82,132	76,032 255,847 1,587 338,126	Typewriting: United Kingdom United States	_	3,504 9,150
Sheep:		500,120	Other Countries	_	2,448 15,102
South Australia Victoria Queonsland Tasmania	45,161 150,932 457,013 3,087 506	28,344 123,482 203,410 16,479 2,963	Weighing: United Kingdom Other Countries		2,879 2,833
Total	656,699	374,678	Total		5,711

QUANTITIES and VALUE of PRINCIPAL ARTICLES (including Bullion and Specie) Imported (by Sea and by Land) from various Countries during the Year 1900—continued.

ARTICLES, AND COUNTRIES WHENCE IMPORTED.	Quantities.	Value.	ARTICLES, AND COUNTRIES WHENCE IMPORTED.	Quantities.	Value.
Malt: United Kingdom South Australia Victoria New Zealand Other Countries	Bushels. 137,157 21,339 25,029 209,957 3,959	£ 40,108 7,615 5,251 48,904 1,131	Oil (in bulk)—cont. Linseed: United Kingdom India Australian Colonies Foreign Countries	Gallons. 315,190 70,645 26,512 1,057	£ 41,496 11,542 4,900 148
Total	397,441	103,009	Total	413,404	58,086
Matches and Vestas: United Kingdom Australian Colonies Germany Belgium Italy Other Foreign Countries		47,827 2,972 5,951 6,769 13,775 3,862	Onions: Victoria New Zealand United States Other Countries	Cwts. 110,692 25,392 4,525 9,186	23,396 4,343 3,020 3,003 33,762
Meats: Extract of: United Kingdom Queensland Other Countries	Lbs. 10,853 43,288 1,075	3,753 5,575 298	Opium : Hong Kong Macão China Other Countries	Lbs. 11,716 2,718 1,160 1,118	20,466 5,420 2,325 878
Total	55,216	9,626	Total	16,712	29,089
Preserved: United Kingdom Queensland Other British Possessions United States Other Countries	Lbs. 87,950 4,399,109 232,497 136,065 33,375 4,888,996	4,004 68,747 6,486 8,423 1,419	Paints (mixed for use): United Kingdom Victoria United States Other Countries Total	2,070 2,308 1,926	109,657 4,061 7,100 4,762
Milk (Condensed and Preserved): United Kingdom South Australia Norway Switzerland Other Countries	Lbs, 990,072 529,660 2,010,575 992,340 122,856	17,911 11,195 38,640 17,205 2,171	Paper (see under "Stationery"). Pickles and Sauces: United Kingdom South Australia Victoria Other Countries	Doz. Botts. 151,330 18,922 17,500	43,234 6,107 . 4,868 3,552
Total	4,645,503	88,122	Total		57,761
Millinery: United Kingdom Viotoria France Other Countries		66,596 9,069 7,414 4,232 87,311	Plate: Silver: United Kingdom Other Countries Total		17,980 1,679
Nails (see under "Iron and Steel"). Oil (in bulk): Custer: India South Australia Other Countries	Gallons. 106,985 18,826 7,151 132,962	14,033 2,835 1,171 18,089	Plated Ware: United Kingdom Victoria Other Australasian Colonies United States Other Countries Total	-	92,012 3,737 6,875 9,702 2,015
Kerusene : South Australia Viotoria Now Zealand United States	Gallons. 77,757 122,166 46,832 8,977,712	5,470 6,144 2,813 167,653	Potatoes: South Australia Victoria Queensland Tasmania New Zealand	Cwts. 50,249 102,831 74 855,032 239,571	12,287 16,661 14 125,624 31,244
Total	4,224,467	181,580	Total	1,247,757	185,830

QUANTITIES and VALUE of PRINCIPAL ARTICLES (including Bullion and Specie) Imported (by Sea and by Land) from Various Countries during the Year 1900—continued.

ARTICLES, AND COUNTRIES WHENCE IMPORTED.	Quantities.	Value.	Artioles, and Countries whence Imported.	Quantities.	Value.
Powder and Blasting Materials (see also "Car- tridges"): Gunpowder (Blasting and	Lbs.	£	Salt: Rock: All Countries	Cwts. 72,078	£ 4,624
Sporting): United Kingdom Australian Colonies Other Countries	823,152 251,130 31,600	22,444 7,837 926	Other (in bulk): United Kingdom	Cwts. 137,832	10,559
Total	1,105,882	31,207	South Australia Victoria Germany Other Countries	337,769 40,170 36,423 4,635	23,450 4,146 3,441 562
Dynamite and other Explosives: United Kingdom South Australia Germany		34,110 39,803 6,096	Other Countries Total Other (in bottle), Table:	556,829	42,158
Germany Other Countries Total		1,951 81,960	All Countries	-	1,910
Railway and Tramway Plant: Locomotive Boilers and Engines: United Kingdom Victoria	=	51,070 275	Silks: United Kingdom Victoria Other British Possessions Germany France China Japan Other Foreign Countries		94,559 10,557 8,611 8,471 27,962 8,887 27,490 5,062
Total	_	51,345	Total	_	191,599
Rails: United Kingdom Australian Colonies United States Other Foreign Countries	Cwts. 474,960 17,280 32,480 8,360	136,568 6,174 13,173 4,577	Silver Plate, &c. (see under "Plate"). Soap:		
Total	533,080	160,487	Common: United Kingdom Viotoria	Cwts. 13,424 5,043 3,231	18,509 4,734 3,567
Other Plant: United Kingdom Belgium United States Other Countries	=======================================	84,948 4,708 60,579 5,479	Other Countries Total	21,698	26,810
Total	_	155,714	Fancy, Toilet, and Scented: United Kingdom Viotoria United States Other Countries	Lhs. 267,291 79,134 324,429 37,689	11,001 5,027 81,276 2,715
Rugs: United Kingdom Australasian Colonies Other Countries	=	17,458 4,068 1,912	Total	708,548	50,019
Total	_	23,433	Spirits: Brandy: United Kingdom	Gallons, 95,145	42,084
Saddles and Harness: United Kingdom Viotoria Other British Possessions	=	20,414 2,914 2,677	South Australia Victoria Franco Other Countries	7,640 38,509 34,818 2,975	4,697 19,400 24,766 686
Foreign Countries		2,423	Total	179,087	71,000
Saddlers' Ware : United Kingdom Australasian Colonies Other Countries		29,246 4,572 3,839	Gin, Genera, and Schnapps: United Kingdom Australian Colonies Germany Holland Belgium	Gallons, 35,159 10,362 123,220 4,110 55,159	8,041 4,633 47,082 590 8,245
Total	_	37,657	, Total	228,010	68,591

QUANTITIES and VALUE of PRINCIPAL ARTICLES (including Bullion and Specie) Imported (by Sea and by Land) from various Countries during the Year 1900—continued.

ARTICLES, AND COUNTRIES WHENCE IMPORTED.	Quantities.	Value.	Articles, and Countries whence Imported.	Quantities.	Value.
Spirits—cont. Rum: United Kingdom Australian Colonies Foreign Countries	Gallons. 180,227 21,463 2,777	£. 29,448 2,724 1,798	Sugar: Raw: Mauritius South Australia Victoria	Cwts. 109,416 33,364 48,971	£ 75,165 29,703 40,969
Total	204,467	33,970	Queensland Other British Possessions Germany Java Peru	823,125 14,202 44,067 74,653 39,925	474,891 9,490 30,842 48,529 23,952
Whisky: United Kingdom South Australia Victoria Other Countries	Gallons. 545,261 19,250 28,194 5,305	207,940 9,626 11,621 2,318	Other Countries Total	1,187,772	733,578
Total	598,010	231,505	Refined: Victoria Other Countries	Cwts. 2,947 1,940	2,977 1,993
Starch and Starch Pow-			Total	4,887	4,970
ders: United Kingdom Victoria Germany Other Countries Total	<i>Lhs.</i> 1,979,351 1,392,236 1,673,333 192,323	23,102 16,585 15,973 2,167 57,827	Tallow: Queensland Other Australian Colonies New Zealand Foreign Countries	Cwts. 67,755 5,088 8,125 269	70,284 5,614 8,535 303
		<u> </u>	Total	81,237	84,736
Stationery: Paper: Brewn and Wrapping: United Kingdom Germany Other Countries Total	Cwts. 17,835 34,811 5,456	14,240 29,877 6,145 50,262	Tea: India Coylon South Australia Victoria China Other Countries	Lbs. 3,369,918 5,841,439 290,930 902,945 4,296,388 98,711	90,312 205,024 12,965 33,548 113,962 3,365
Printing: United Kingdom Australasian Colonies Germany United States Other Foreign Countries	= = = = = = = = = = = = = = = = = = = =	64,754 7,059 11,838 141,091 1,376	Total Telegraphic, Telephonic, and Electric Mate- rials:	14,800,881	459,176
Total		226,118	United Kingdom Victoria Other Australasian Colonies	=	57,790 11,667 3,715
Writing (including Envo- lopes): United Kingdom		42,045	Sweden Germany United States Other Countries	_ _ _	5,720 11,631 20,827 644
United States Other Countries		1 1000	Total	-	111,994
Total Paper Bags, Circulars, and	_	52,937	Tiles: United Kingdom Yiotoria		6,079 8,518
Advertising matter: United Kingdom Victoria Other Australasian Colonies United States		22,568 8,395 3,235 14,761	Franco Other Countries Total	_	9,804 3,498 22,899
Other Countries Total		1,724 50,683	Tin: Ingots: Tasmania Other Australasian Colonies	Cwts. 5,832 59	38,597 444
Other Sundries (Stationery): United Kingdom South Australia Victoria Germany		115,980 3,035 18,023 7,652	Total Ore: Western Australia	5,891 	39,041 14,957
United States Other Countries		11,515 2,606	Queensland Other Australasian Colonies	9,785 777	83,316 2,669
Total	_	158,811	Total	14,580	50,942

QUANTITIES and VALUE of PRINCIPAL ARTICLES (including BULLION and SPECIE) IMPORTED (b) Sea and by Land) from VARIOUS COUNTRIES during the Year 1900—continued.

ARTICLES, AND COUNTRIES WHENCE IMPORTED.	Quantities.	Value.	ARTICLES, AND COUNTRIES WHENCE IMPORTED.	Quantities.	Value.
Tin Plates: United Kingdom Other Countries		£ 127,946 842	Tools, &c.—cont. Watchmakers' Tools and Materials: All Countries		£ 5,656
Tetal		128,788	· ·		
Tobacco: Unmanufactured: Victoria Germany United States Other Countries Total	Lbs. \$9,391 56,025 1,327,691 15,660 1,488,767	3,681 2,805 48,176 1,297 55,959	Toys and Fancy Goods (a): United Kingdom South Australia Victoria Other British Possessions Gormany France Japan United States	-	122,751 7,253 8,850 3,694 87,278 3,285 7,981
Manufactured (including			United States Other Foreign Countries	. =	7,033 1,584
Snuff): United Kingdom South Australia Victoria United States	Lbs, 136,029 93,432 130,647	13,964 8,210 11,698 78,014	Total		199,709
Other Countries Total	1,135,428 8,923 1,504,459	112,690	Upholstery(see also"Furniture"): United Kingdom Japan	=	31,779 2,773
Cigars :	Lbs.		United States Other Countries	_	2,403 5,063
United Kingdom Victoria Other British Possessions Germany	8,147 10,890 26,081 77,226	5,918 4,943 6,909 22,488	Total		42,018
Belgium Switzerland Philippine Islands United States Cuba Other Foreign Countries Total	28,994 29,495 154,514 19,022 3,868 9,297	7,691 9,568 21,145 21,291 3,300 2,878	Vegetables, Fresh (scoalso "Onions" and "Potatoes"): South Australia		11,755 7,615 5,036 2,901 1,518
			Total		28,828
Cigarettes . United Kingdom Australasian Colonies United States Other Countries	Lbs, 25,979 10,996 84,601 6,548	7,600 4,261 20,294 1,925	Watchmakers' Tools and Materials (*cc under Tools).		
Total	128,119	43,080	Watches and Clocks: United Kingdom Australian Colonies	_	44,495 5,510
Tobacco Pipes: United Kingdom Australasian Colonies France Other Countries	-	38,294 2,833 2,544 1,277	Germany Switzerland United States Other Countries	=	4,199 2,545 29,389 1,952
Total	_	44,948	Total	_	82,090
Tools, excluding Dentists' and Watchmakers' Tools (see also "Grindery" and "Hardware and Ironmongery"); United Kingdom		55,038 6,080 5,344 3,486 67,218 943	Wine: Sparkling: United Kingdom Viotoria France Other Countries Total	Gallons. 4,388 1,182 15,273 547 21,335	8,115 2,459 34,001 1,148 45,726
Total Dentists' Twolsand Materials: United Kingdom	_	8,938 11,668	Other: United Kingdom Australian Colonies Franco	Gallons. 53,148 8,067 8,327	16,142 3,540 8,375
United States Other Countries		2,586	Other Countries	2,846	1,266

(a) Exclusive of Chinese fancy goods, valued at £1,205.

QUANTITIES and VALUE of PRINCIPAL ARTICLES (including Bullion and Specie) Imported (by Sea and by Land) from various Countries during the Year 1900.—continued.

ARTICLES, AND COUNTRIES WHENCE IMPORTED.	Quantities.	Value.	ARTICLES, AND COUNTRIES WHENCE IMPORTED.	Quantities.	Value.
Wood and Timber : Timber : Dressed :	Sup. Feet.	£	Woolpacks: India South Australia	No. 715,750 27,754	71,649 3,142
South Australia Victoria New Zealand	1,446,268 1,468,980 1,924,140	19,170 10,858 8,861	Victoria Other Countries	118,450 3,544	12,414 319
Norway United States Other Countries	5,662,941 1,956,937 10,167	33,651 12,458 57	Total	865,498	87,554
Total	12,469,433	85,055	Bullion and Specie:		
Rough: South Australia Victoria Queensland New Zealand Other British Possessions United States Other Countries	Sup. Feet. 18,059,247 2,088,429 792,187 23,490,776 2,770,825 32,152,623 151,787	105,210 13,859 10,296 100,768 14,051 168,243 1,187	Bullion: Gold (see also "Gold, Quartz, and Gon- centrates"): British New Guinea South Australia Victoria Queensland Tasmania New Zealand	Ozs. 4,667 735 3,644 596,869 16,330 177,138	15,928 2,250 14,421 2,139,814 61,585 711,809
Total	79,535,874	413,614	(Paka)	700 000	0.017.000
Wool: In the Grease: Victoria Oueensland Tasmania	<i>Lbs.</i> 372,315 10,938,764 1,641,150	13,699 361,091 61,839	Total	799,383	2,945,808
New Zealand Other Countries	486,110 251,958	15,392 6,123	Silver : Australasian Colonies	Ozs. 15,168	1,865
Total	13,690,297	458,144	Specie :		
Sconred and Washed: Victoria Queensland OtherAustralasianColonies	Lbs. 154.527 3,690,526 27,081	9,563 225,741 1,308	Gold: British New Guinea South Australia Victoria Other Australasian Colonies		6,000 44,500 1,379,700 10,700
Total	3,872,131	236,612	Hawaiian Islands		1,667
Woollen Manufactures: Rlankets: United Kingdom Australasian Colonies	_	57,813 4,957	Total		1,442,567
Other Countries		4,957 786	Silver :		
Total		. 63,556	United Kingdom South Australia	_	140,005 5,430
Other (see also "Carpeting, &c.," and "Rugs"): United Kingdom		£ 603,178	Other Countries	=	12,600 4,061
South Australia Victoria Queensland	-	13,240 14,414 8,662	Total	_	162,096
New Zealand Germany France Other Countries	111	5,892 30,718 5,210 1,445	Total Value of Princi- pal and other Articles	£27,56	11.071
Total		682,759	IMPORTED BY SEA AND BY LAND (a)	[,,,,,,,

(a) Including River traffic.

No. 24.—QUANTITIES and VALUE of PRINCIPAL ARTICLES of DOMESTIC PRODUCE (including BULLION and SPECIE) EXPORTED (by Sea and by Land) to VARIOUS COUNTRIES during the Year 1900.

Y					
ARTICLES, AND COUNTRIES TO WHICH EXPORTED.	Quantities.	Value.	ARTICLES, AND COUNTRIES TO WHICH EXPORTED.	Quantities.	Value.
Bacon and Hams: Western Australia Other Australian Colonies Philippine Islands Other Countries	Lbs. 761,894 147,642 191,970 65,748	£ 21,700 4,349 4,872 1,826	Coke: South Australia Tasmania Other Australasian Colonies Other Countries	Tons. 34,051 27,928 7,689 4,626	£ 29,965 18,167 8,335 4,084
Total	1,167,254	32,747	Total	74,294	60,551
Boots and Shoes: Western Australia Seuth Australia Victoria Other Australasian Colonics Other Countries		3,590 11,188 3,640 4,934 2,579	Copper: Inyots (a): United Kingdom Australasian Colonies Belgium Total	Cwts. 131,112 2,137 56 133,305	460,306 7,881 210 468,397
Total		25,931	Contained in Matte: United Kingdom South Australia Germany	Cwts. 4,970 6,840 526	16,847 7,079 1,913
Bran :	Bushels of 20 lbs.		Total	12,336	25,839
Natal Western Australia Victoria Other British Possessions China Other Foreign Countries Total	68,254 347,160 94,247 125,555 78,664 12,135	2,291 11,371 3,702 4,294 2,539 402 24,599	Flour: United Kingdom Cape Colony Natal Victoria Queensland Other British Possessions New Caledonia Japan	Centals (100 lbs.). 83,421 35,179 35,343 34,122 202,371 17,185 44,457 61,414	26,984 11,710 10,623 10,401 65,578 5,545 14,337 19,797
Butter: United Kingdom Cape Colony Western Australia	<i>Lbs.</i> 8,477,617 1,161,384	357,912 48,296	Other Foreign Countries Total	15,342 528,834	5,166 170,136
Western Australia Victoria Other British Possessions New Caledonia Other Foreign Countries	194,376 106,271 233,754 80,196 156,836	7,651 3,843 9,430 3,184 6,470	Fruit (Fresh): Victoria Queensland Other Australian Colonies New Zealand Other Countries	_ _ _ _	35,942 30,662 5,843 16,244 3,302
Total	10,410,434	436,786	` Total	_	91,993
Coal: India Straits Settlements	Tons, 86,250 74,146	11,659 30,199	Gold: Quartz and Concentrates (sec also "Gold, Bullion"): All Countries	_	1,931
Hong Kong Western Australia South Australia Victoria Queensland Tasmania	26,655 192,164 563,169 866,895 47,718	9,728 68,679 208,823 315,858 15,663 36,254	Grain : **Maizo : Queensland Other Countries	Bushels of 56 lbs. 73,912 26,469	9,745 3,325
New Zealand Fiji Other British Possessions Java	99,316 209,323 26,254 29,489 139,204	71,308 7,985 11,171 55,454	Total	100,381 Bushels	13,070
Other Dutch Possessions New Caledonia Philippine Islands Ifawaiian Islands United States Mexico Panama Peru Chili Other Countries	14,706 24,730 72,621 182,621 168,651 16,634 17,234 61,790 480,484 19,503	7,569 10,202 28,475 72,710 66,094 6,838 7,324 25,681 197,086 8,324	Wheat: United Kingdom Cape Colony India Victoria Queensland Other British Possessions France New Caledonia Japan Other Foreign Countries	7 60 lbs. 373,081 52,023 229,065 966,650 653,081 40,463 68,161 117,636 118,924 35,338	50,903 8,355 37,333 111,190 87,326 5,549 9,632 16,381 15,940 5,849
Total	3,369,332	1,273,034	Total	2,654,417	348,458
1			ll i		

⁽a) Includes Copper refined from both New South Wales and imported ores.

QUANTITIES and VALUE of PRINCIPAL ARTICLES of DOMESTIC PRODUCE (including BULLION and SPECIE) EXPORTED (by Sea and by Land) to VARIOUS COUNTRIES during the Year 1900—continued.

ARTICLES, AND COUNTRIES TO WHICH EXPORTED,	Quantities.	Value.	ARTICLES, AND COUNTRIES TO WHICH EXPORTED.	Quantities.	Value.
Hides and Skins: Harmed Cattle: United Kingdom Cape Colony South Australia Victoria Other Australasian Colonies Canada	No. -8,858 3,000 8,312 31,819 5,788 5,515	£ 7,898 2,929 7,348 26,856 5,652 5,297	Lead: Sheet, Roll, and Pag: United Kingdom Hong Kong Australian Colonies New Zealand Japan Other Countries	C'etx. 9,112 26,031 12,312 16,291 20,902 6,576	£ 7,073 20,425 11,311 15,857 17,379 5,126
Germany Belgium France United States Other Countries	4,256 24,932 2,751 5,814	4,218 20,338 2,215 4,373	Total	91,224	77,171
Total	7,756	90,861	Carbonate: South Australia	Cwts. 36,220	60,688
Kangareo: Australian Colonies United States Other Countries	=	3,299 37,028 946	Centained in Matte: United Kingdom	Cwts. 30,262	21,113
Total Marsupial (other than Kangaroo) United Kingdom Germany United States	=	41,273 33,248 7,952 3,889 26,224	Leather: Unmanufactured: United Kingdom Western Australia Victoria Other Australasian Colonies Other British Possession- Japan Other Foreign Countries	_ _ _ _	363,720 10,685 17,978 9,133 6,767 9,231 3,188
Other Countries		8,258 74,571	Total	_	420,702
Sheep: In the Wool: United Kingdom South Australia Victoria Belgium Franco Other Countries	- - - - -	24,171 25,916 38,271 9,939 31,965 2,659	Live Stock: Horses: United Kingdom Cape Colony Natal India Straits Settlements Viotoria Queensland Other British Possessions China	No. 8 6,329 1,385 1,688 295 9,512 644 432 1,489	3,460 102,135 22,350 18,521 7,440 153,807 6,203 8,472 41,600
Not in the Wool; British Possessions Franco Other Countries	=	2,706 7,843 3,070	Other Foreign Countries Total	21,885	2,659 366,647
Total		13,619	Horned Cattlo: Western Australia	No. 4,038	26,848
Iron and Steel: Wire Netting (Galvanised): South Australia	Cwts, 9,815 7,127 12,268 11,818 260	11,719 8,960 13,440 14,149 317	Victoria	29,305 2,278 1,273 1,607 998 717	167,250 13,484 12,389 13,515 8,000 6,177 247,663
Total Jewellery and Precious Stones: United Kingdom South Australia Other Australian Colonies	41,288	7,227 39,205 6,354	Sheep: Western Australia South Australia Victoria Queensland Tasmania Other Countries	No. 25,264 78,411 546,783 82,607 4,723 4,716	15,744 29,304 326,805 70,348 3,641 3,791
Total		52,786	Total	742,504	449,633
Cerosene Shale: United Kingdom Holland Italy Chili Other Countries	Tonx, 1,973 7,663 5,196 1,472 373	3,932 17,630 10,468 3,312 984	Machinery (except Engines and parts thereof): Victoria		4,956 4,490 6,685 6,857 2,993
Total	16,677	36,276	Total		25,981

QUANTITIES and VALUE of PRINCIPAL ARTICLES of DOMESTIC PRODUCE (including BULLION and SPECIE) EXPORTED (by Sea and by Land) to VARIOUS COUNTRIES during the Year 1900—continued.

Articles, and Countries to which Exported.	Quantities.	Value.	ARTICLES, AND COUNTRIES TO WHICH EXPORTED.	Quantities	Value.
Machinery, &c.—cont. Engines and parts thereof (including Boilers): All Countries		£ 2,375	Silver—cent. Ore: South Australia Other Countries Total	C'wts. 8,406,700 11,491 8,418,191	£ 2,145,082 10,780 2,155,862
Manures: Bonc-dust: Mauritius Tasmania New Zealand Other British Possessions Other Countries Total	Cwts. 14,520 24,136 93,847 17,912 5,860	3.590 4,614 20,884 3,667 1,178	Skins (see under "Hides"). Tallow: United Kingdom South Australia Victoria	('wts. 208,100 5,180 14,099	335,033 4,055 12,004
Other: South Australia Other Australian Colonies New Zealand Other British Possessions Foreign Countries	——————————————————————————————————————	4,152 5,235 6,903 3,510 3,330	Victoria Holland Italy Chili Other Countries	6,260 4,170 6,101 5,150	8,075 5,017 6,100 5,571 375,855
Total	_	23,130	Timber : Rough :	Com The A	
Meats: Extract of: All Countries	Lbs. 19,258	2,669	United Kingdom Victoria Queensland New Zealand Other British Possessions Gormany New Caledonia	Sup. Feet 1,250,476 1,223,446 2,479,196 4,363,316 1,396,871 506,771 747,861	6,636 4,161 10,898 26,615 8,581 3,943 4,028
Becf: United Kingdom Cape Colony Natal Other Countries	Cwts. 15,523 60,155 55,521 3,506	13,460 65,598 60,862 4,235	Other Foreign Countries Total	597,295 12,565,234	68,914
Total	184,705	144,155	Tin: Ingots (a):	Cwts.	107.700
Mutton: United Kingdom Victorin Cape Colony Natal Other British Possessions Foreign Countries	Cuts. 268,044 48,227 49,260 24,158 8,654 7,378	258,728 42,922 57,667 21,568 9,687 6,668	United Kingdom New Zealand Canada United States Other Countries	19,346 2,015 2,840 1,200 274 25,675	127,788 13,512 19,991 7,838 1,845
Total	405,721	397,240	Wool:	Lbs.	
Preserved: United Kingdom Cape Colony Western Australia Victoria Other Australian Colonies Canada Other British Possessions Foreign Countries	Lbs, 5,694,186 3,087,776 1,606,956 202,059 291,692 196,960 475,894 460,803	90,251 66,513 31,497 4,800 5,550 4,029 10,063 8,901	Jn the greate: United Kingdom South Australia Victoria Other British Possessions Germany Belgium France Italy Japan United States	68,100,092 8,619,760 44,452,599 89,370 15,568,441 10,126,131 21,107,877 390,691 350,356 1,007,271	2,232,617 213,542 1,329,455 2,959 594,788 359,967 639,888 12,350 17,412 37,431
Total	11,966,326	221,604	Total	169,812,588	5,440,409
Oil (in bulk): Chevanut: United Kingdom Other Countries Total	Civts. 97,963 3,550	103,699 4,563 108,262	Scoured and Washed: United Kingdom India South Australia Victoria	Lbs. 22,552,682 120,755 2,350,979 3,493,842	1,466,220 8,144 103,723 179,959
Shalo (see under "Kerosene"). Silver (see also "Bullion"): Lead: United Kingdom	·	358,012	Gormany Belgium France Italy Other Countries Total	1,364,608 1,202,512 2,378,778 105,835 327,805 27,811 33,925,607	114,164 99,614 185,623 9,717 22,648 1,992 2,191,804

⁽a) Includes Tin refined from both New South Wales and imported ores.

QUANTITIES and VALUE of PRINCIPAL ARTICLES of DOMESTIC PRODUCE (including Bullion and Specie) Exported (by Sea and by Land) to various Countries during the Year 1900—continued.

ARTICLES, AND COUNTRIES TO WHICH EXPORTED.	Quantities.	Value.	ARTICLES, AND COUNTRIES TO WHICH EXPORTED.	Quantities.	Value.
Zinc: Spelter—Concentrates, Dross and Ashes: South Australia Victoria Other Countries Total	Cwts. 394,680 3,566 7,135 405,381	£ 38,611 2,453 3,123 44,187	Bullion and Specie—cont. Bullion—cont. Silver (see also "Silver Lead and Silver Ore"): United Kingdom Other Countries Total	Ozs. 772,104 2,009 774,203	£ 90,003 240 90,243
Bullion and Specie: Bullion: Gold (see also "Gold, Quartz and Concentrates") (a): United Kingdom India South Australia Victoria Germany Total	0z4. 102,822 3,857 4,441 12,896 25 124,011	370,194 15.015 17.764 51,343 97 454,413	Specie: Gold: Queensland United States Total Total PAL AND OTHER ARTICLES OF DOMESTIC PRODUCE EXPORTED BY SEA AND BY LAND (b)	£18,87	305,000 570,836 875,836

⁽a) Includes Gold refined from both New South Wales and imported ores.(b) Including river traffic.

No. 25.—RATES and AMOUNT of CUSTOMS DUTIES LEVIED on PRINCIPAL DUTIABLE ARTICLES IMPORTED during the Year 1900.

PRINCIPAL DUTIABLE ARTICLES.	RATES OF DUTY LEVIED DURING THE YEAR 1900.	AMOUNT RECEIVED.
IMPORT DUTIES,		
Ale and Beer:	n #: x. d. 0 0 9 0 0 6	£
In the Bottle per Gallo	n 0 0 9	36,540
In the Wood ,,	0 0 6	16,930
Bisouits per Li	. 0 0 04	179
Confections and Preserves:]	
Confectionery (not including)	0 0 1	5,065
Biscuits) , "	1	•
Jams and Jellies "	0 0 03	4,028
Preserves ,,	0 0 0	2,845
Fruits, Dried and Candied ,,	Dates, free. Other, 2d.	54,945
Opium ,, Spirits :	1 0 0	16,406
Daniel Da	0 14 0	113,146
Gin and Ganage	0 14 0	124,108
D "	0 14 0	149,542
Whisky	0 14 0	360,519
Perfumed per Liquid Gallo		5,386
	(Methylated 1d, per)	., -
Samples and Methylated —	gallon. }	574
•	(Samples various rates)	
All other Spirits and per Proof Gallon (a	0 14 0	16,152
	,	20,2.72
Sugar:		101 500
Raw per Cw	t. 0 3 0 0 0 0 0 0 0 0 0 0 0 0 0 0 0 0 0	131,709
Refined		1,007 52,466
Tobacco:	. 0 0 1	02,400
TOURGO.	(For home consump-)	
Unmanufactured	tion, 3s.; for manu-	80,120
Ommanumodured ,,	facturing purposes, 1s.	,
Manufactured, including Snuff ,,	0 3 0	128,862
Cigars and Cigarettes	0 6 0	84,227
Wine:	1. 1	•
Sparkling ! per 6 Reputed Quar		9,895
- " (or 12 , Pints	1)	•
Other per Galle	n 0 5 0	17,533
	l <u> </u>	
, man	n	
TOTAL AMOUNT OF IMPOUT DUTY	7 !!	1,437,303
AND OTHER ARTICLES)	

⁽a) No allowance beyond 16.5 shall be made for the underproof of any spirit of a less strength than 16.5 underproof. 11541---E 4

No. 26.—QUANTITY and VALUE of GOLD RECEIVED from VARIOUS COUNTRIES at the SYDNEY BRANCH of the ROYAL MINT, and VALUE of the COIN and BULLION ISSUED therefrom, together with the AMOUNT RETAINED as MINT CHARGES, during the Year 1900.

Gold Di	st and Bullion: Western Australia South Australia New South Waļes Queensland Tasmania New Zealand Other Countries Total				 	ity	Ozs. , , , , , , , , , , , , , , , , , , ,	1,105 449 239,249 596,725 19,646 181,419 5,494 1,044,387 3,737,652	
Com.	Total Valu	 JE					£	3,738,159	
Sover Half	BULLION ISSUED reigns Sovereigns or Ingots	, Valu	E OF:				£ £	3,586,000 130,000 15,738	
	TOTAL VAL	UE	•••	•••	•••		£	3,731,738	
AMOUNT	RETAINED AS MI	ыт Сил	RGES		•••		£	7,538	

No. 27.—Average Amount of the Liabilities and Assets of Banks in respect of their Transactions within the Colony, for the December Quarter of the Year 1900, and Total Amount of Capital paid up on 30th June, 1900.

	Liabi	Lities.				Ass	SETS.			Mamus
Notes in oirou-lation.	Bills in circu- lation.	Balances due to other Banks.	Deposits.	Coin.	Bullion.	Landed Property.	Notes and Bills of other Banks. (a)	Balances due from other Banks.	Notes and Bills dis- counted and all other Debts duo to Banks.	TOTAL CAPITAL PAID UP ON 30TH JUNE, 1900.
£ 1,447,641	£ 209,905	£ 78,594	£ 32,233,591	£ 5,533,076	£ 193,050	£ 1,874,099	£ 246,998	£ 403,816	£ 31,385,388	£ 17,732,205

⁽a) Inclusive of Queensland Government Treasury notes.

No. 28.—Number of Depositors' Accounts opened and Closed, and Amount deposited and Withdrawn at the Post Office and Trustees Savings Banks during the Year 1900, with the Number of Accounts remaining open and the Amount standing to the Credit of Depositors at the end of that Year.

Number	DEP	ositons' Accou	INTS.	Amount.						
of Branches.	Opened during the Year.	Closed during the Year. Remaining open at the end of the Year.		Deposited during the Year.	Withdrawn during the Year.	Standing to Credit of Depositors at end of Year, including Interest oredited.				
	Post Office Savings Bank.									
	No.	No.	No.	£	£	£				
554	60,793	42,305	198,014	2,995,244	2,590,343	6,045,622				
	TRUSTEE SAVINGS BANK.									
13	14,006	10,677	84,629	2,039,762	1,917,598	(a) 4,855,760				

⁽a) Including sums deposited on behalf of Penny Banks (nine in number), amounting to £2,815.

No. 29.—Number and Amount of Money Orders Issued and Paid, and Amount of Commission Charged, during the Year 1900.

	Orders Issued.				ORDERS PAID.				
	le in the tate.	Payable out of the State.		Issued in the State.			ut of the ate.	on Orders.	
No. 331,570	£ 1,182,554	No. 110,355	£ 325,413	No. 331,206	£ 1,178,713	No. 104,562	£ 362,822	£ 16,296	

No. 30.—NUMBER and AMOUNT of POSTAL NOTES ISSUED and PAID, and REVENUE COLLECTED, during the Year 1900.

		Issued in '	Issue other S	REVENUE				
Paid in t	he State.	Paid in ot	her States.	Tot	al.	Paid in New S	Collected.	
No. 1,279,993	£ 462,087	No. 68,703	£ 26,397	No. 1,348,696	£ 488,484	No. 62,655	£ 25,362	£ 11,850

No. 31.—LENGTH of STATE TELEGRAPH LINE and of WIRE in OPERATION, NUMBER of STATIONS, NUMBER of MESSAGES TRANSMITTED, &c., and AMOUNT of RECEIPTS, during the Year 1900, together with the Total Cost of Construction up to 31st December, 1900.

(Particulars of Railway Telegraph Lines are not included.)

Line. Wire. STATIONS. DELIVERED, AND IN TRANSIT. (NET). up to the end of the Year. (a)	Lenc	LENGTH OF		Number of Messages Transmitted,	Amount Received	TOTAL COST OF CONSTRUCTION	
	Line.	Wire.	STATIONS.	DELIVERED, AND IN TRANSIT.	(NET).	of the Year. (a)	
			961	3,219,907		1 1	

(a) Inclusive of cost of telephone installation.

No. 32.—NUMBER of POST OFFICES, PERSONS EMPLOYED in the POSTAL and TELEGRAPH SERVICE, and the DISTANCE TRAVELLED by MAIL CONVEYANCES, during the Year 1900.

OFFI	oes.	PERSONS EMPLOYED IN POSTAL AND	DISTANCE TRAVELLED BY
Post.	Receiving.	TELEGRAPH SERVICE. (a)	MAIL Conveyances.
No.	No.	No.	Miles.
1,668	521	ŏ,516	11,925,600

(a) Including persons partly employed in the Service, but excluding Mail Contractors, who numbered 984 in the Year 1900.

11541—1 E 5

No. 33.—Number of Letters, Newspapers, Parcels, &c., Transmitted during the Year 1900.

	_		LETTERS.		LETTER	POST	News-	PACKETS AND BOOK	
			Registered.	Toyal.	CARDS.	CARDS.	PAPERS.	PARCELS.	PARCEIS,
Inland	•••	No. 62,250,530	No. 658,399	No. 62,908,929	No. 708,620	No. 1,256,980	No. 42,151,840	No. 11,253,139	No. 577,912
Inter-state		10,500,660	296,887	10,797,547	59,060	146,410	7,176,680	1,756,879	94,574
International	•••	3,586,440	68,688	3,655,128	_	70,020	2,172,400	836,719	39,231
TOTAL	•••	76,337,630	1,023,974	77,361,604	767,680	1,473,410	51,500,920	13,846,737	711,717

No. 34.—Statistics of State Railways for the Year ended 30th June, 1901.

Length of Lines	pen fo	r Traí	lie on S	30th Ju	ne, 19	01	•••	Miles	2,845}	
Passengers carried	d (pass	enger	journe	ya)	•••	•••	•••	No.	29,261,324	
Goods and Live S	tock c	rried	•••	ļ	•••	l	•••	Tons	6 398,227	
Train miles run			•••	•••			•••	Miles	10 763,697	
Receipts per train	ı-mile		•••	•••			•••		6s. 74d.	
Working expense	s per t	rain·m	ile	•••			•••		3s. 91d.	
RECEIPTS:-										
Coaching Tra	iffio		•••	•••		•••		£	1,370,530	
Goods and Li	ivo Sto	ck					•••	£	2,203,249	
Total R	eceipts				•••			£	3,573,779	
Total Working	EXPE	nses				•••		£	2,043,201	
Not Ear	rnings	•••	•••	•••	•••	•••	•••	£	1,530,578	
Rolling Stock:										
Engines	•••	•••	•••	•••	•••	•••	•••	No.	495	
Tenders	•••	•••	•••	•••	•••	•••	•••	,,	407	
Coaching	•••	•••	•••	•••	•••	•••		,,	1,057	
Merchandise	•••	•••	•••	•••	•••	•••	•••	,,	10,043	
Departmenta	1	•••	•••	•••	•••		•••	,,	1,050	
Total cost of Con-	structi	on and	l Equip	ment	•••	•••		£	38,932,781	
	Passengers carried Goods and Live S Train miles run Receipts per train Working expense RECEIPTS:— Coaching Tra Goods and Li Total R Total R Total Working Not Ear Rolling Stock: Engines Tenders Coaching Merchandise Departmenta	Passengers carried (passengers carried (passengers carried (passengers goods and Live Stock capter of the company of the company of the company of the carriers of the capter of the cap	Passengers carried (passenger Goods and Live Stock carried Train miles run	Passengers carried (passenger journe Goods and Live Stock carried Train miles run Receipts per train-mile Working expenses per train-mile RECEIPTS:— Coaching Trafflo Goods and Live Stock Total Receipts Total Receipts Not Earnings Relling Stock: Engines Tenders Coaching Merchandise Departmental	Passengers carried (passenger journeys) Goods and Live Stock carried Train miles run Receipts per train-mile Working expenses per train-mile REOEIPTS:— Coaching Trafflo Goods and Live Stock Total Receipts Not Earnings Relling Stock: Engines Coaching Coaching Tenders Merchandise	Passengers carried (passenger journeys) Goods and Live Stock carried Train miles run Receipts per train-mile Working expenses per train-mile REOEIPTS:— Coaching Trafflo Goods and Live Stock Total Receipts Total Receipts Relling Stock: Engines Coaching Tenders Merchandise	Goods and Live Stock carried	Passengers carried (passenger journeys) Goods and Live Stock carried Train miles run Receipts per train-mile Working expenses per train-mile RECEIPTS:— Coaching Traffic Goods and Live Stock Total Receipts Total Receipts Not Earnings Reoling Stock: Engines Coaching Merchandise	Passengers carried (passenger journeys)	Passengers carried (passenger journeys) No. 29,261,324 Goods and Live Stock carried 61398,227 Train miles run 6s. 74d. Receipts per train-mile <

No. 35.—STATISTICS of PRIVATE RAILWAYS for the Year 1900.

Length of Line Open for Traffic	Passengers	Carried Country Stock Miles Descints		Total Working	R	Capital Expended on				
at end of Year.	Carried.	Offried.	Carried.			1 7.0 1	Engines.	Conching.	Merchandise.	Lines Open.
Miles. 81	No. 97,987	Tons. 681,815	No. 54,079	Miles. 203,861	£ 159,477	£ 62,466	No. 19	No. 21	No. 563	£ 584,020

⁽a) Exclusive of the particulars for two private lines, having a total length of 33 miles, and for which no returns are available.

No. 36.—STATISTICS of STATE TRAMWAYS for the Year ended 30th June, 1901.

Length of Line Open for Traffic at end of Year.	Passengers Carried (Passenger Fares Collected).	Tram Miles Run.	Total Receipts.	Total Working Expenses.	Net Profit.	Total Cost of Construction and Equipment,
Miles.	No.	Miles.	£	£	£	£
79‡	93,703,685	6,835,926	551,674	462,471	89,203	2,194,493

No. 37.—EXTENT of LANDS SOLD UNCONDITIONALLY, and PRICE thereof, during the Year 1900.

	Exti	ENT OF LAND S	OLD,		Тотац
Town Lots.	Suburban Lots.	Country Lots.	Special Sales.	Total.	Риюе.
Acres. 558	Acres. 2,192	Acres. 75,284	Acres. 554	Acres. 78,588	£ 150,342

No. 38.—Conditional Purchases of Land.—Transactions in respect thereof during the Year 1900.

Transactions.	1900.
Conditional Purchases applied for during the year $\left\{egin{array}{l} No. \\ Acres \end{array} ight.$	2,253 435,116
Conditional Purchases confirmed during the year $igg(egin{array}{cccccccccccccccccccccccccccccccccccc$	1,622 322,358
Conditional Purchases finally completed, and on which deeds were issued during the year	401,240
Total Extent of Land in process of alienation at the end of 1900:	
Under system of Conditional Purchase Acres	20,130,259
Under system of Homestead Selections, including Conditional Purchases and Conditional Leases converted }	1,416,025
Total Extent of Land alienated under system of Conditional Purchase for which deeds had been issued up to the end of 1900	3,711,636
Amount received during the year for Land sold, or in process of sale under Deferred Payment System :	
Deposits and Improvements £	52,498
Instalments and Interest (Acts of 1875, 1884, and 1889) £	899,796
Interest (Act of 1861) £	62,479
Survey Fees £	83,587
Balances (a) £	166,268
Total £	1,214,628
Conditional Purchases transferred to other owners during { No. the year	12,874 1,881,021
Total net amount received for sales to the end } of 1900	23,852,551
Balance of Purchase Money outstanding at end figure of 1900	10,305,902

⁽a) After a certain number of years selectors may pay off the whole of the balance of the purchase money.

No. 39.—NUMBER of HOLDINGS of LAND of an ACRE or more in AREA (not being held on Crown Leases), classified according to the size of Holdings, and Total Extent of such Holdings, with the Acreage thereof under Crop, during the Year ended 31st March, 1901.

01	Holding Various				Number of Holdings.	EXTENT OF HOLDINGS.	EXTENT UNDER CROP. (a)
From 1 to 3 to 5 to 5 to 5 to 5 to 5 to 5 to 5	5 acre				11,460 5,806 3,813 7,076 8,929 9,407 4,705 4,146 2,246 1,491 2,382 890 677 665 1,939 872	Acres. 29,622 56,408 87,472 295,061 707,865 1,421,066 1,189,643 1,429,873 1,027,352 289,445 1,538,481 674,629 579,890 639,598 2,396,373 1,538,434	Acres. 6,875 17,692 29,387 67,549 134,114 219,058 160,907 192,962 121,157 89,426 156,901 59,357 51,804 57,718 173,117
,, 2,001 ,,	3,000 ,,		•••		920	2,267,184	132,565
, 3,001 ,, , 4,001 ,,	4,000 ,, 5,000 ,,			:::	446 287 356	1,552,218 1,291,893 2,161,167	72,691 43,694 82,873
" 7,501 "	10,000 ",	•••	•••	:::	223	1,937,519	51,760
,, 10,001 ,,	15,000 ,,				213	2,739,062	54,431
15,001 "	20,000 ,,	•••	•••		139	2,449,224	46,131
,, 20,001 ,,	30,000 "	•••	•••		139	3,452,316	93,804
., 30,001 ,,	40,000 ,	•••	•••		63	2,209,109	36,434
" 40,001 ar	id upwards	•••	•••		149	11,542,340	83,268
Ton	'AL				69,439	46,043,244	2,341,955

Note.—Of these holdings, the greater part were freehold, the extent held under leasehold tenure (from private persons) being 4,187,558 acres.

(a) Exclusive of lands under permanent artificially sown grasses, and cultivated Crown lands. For total area under all crops, see Table No. 40.

No. 40.—EXTENT of LAND under the PRINCIPAL KINDS of CROPS, and EXTENT of LAND ENGLOSED but NOT UNDER CULTIVATION, during the Year ended 31st March, 1901.

Acreage of Land under various Crops.											LAND EN-	
Wheat, Maizo.	Barley.	Oats.	Ryc.	Millet.	Potatoes,	Tobacco.	bacco. Sugar	Permanent Pasture, Sown Grasses &c., for		TOTAL UNDER PRIN- CIPAL	CLOSED, BUT NOT UNDER CULTIVA- TION	
		,				z outloob.		Cane.	Hay.	Green Food,	AND OTHER CROPS.	(excluding Crown Lands).
Aores. 1,530,609	Acres. 206,051	Acres.	Acres. 29,383	Aores. 1,996	Acres. 1,809	Acres. 29,408	Aores. 199	Acres. 22,114	Acres.	Acres. 520,885	Acres, 2,889,508 (a)	Acres. 41,811,585

Note.—For particulars respecting grape vines, see Table No. 42.
(a) Inclusive of 1,203 acres double-cropped.

No. 41.—AMOUNT of PRODUCE of the PRINCIPAL CROPS during the Year ended 31st March, 1901.

Wheat.	Maize.	Barley.	Oats.	Rye.	Millet.	Potatoes.	Tobacco.	Sugar Cane.	Hay.
Bushe!s.	Bushels.	Bushels,	Bushels.	Bushels,	Bushels.	Tons.	Cwts.	Tons.	Tons.
16,173,771	6,292,745	114,228	593,548	25,052	20,385	63,253	1,905	199,118	526,260

No. 42.—Extent of Land Planted with Grape Vines, and Quantities of Wine and Brandy Produced during the Year ended 31st March, 1901.

	Land P	LANTED.	Produce.				
For Wine.	For Table Fruit.	Unproductive.	Total.	Wine,	Brandy.	Table Grapes.	
Acres. 4,534	Acres. 2,689	Acres. 1,218	Acres. 8,441	Gallons. 891,190	Gallons, 11,170	Cwts. 84,280	

No. 43.—Number of Horses, Horned Cattle, Sheep, and Pigs in the Colony on 31st December, 1900.

Horses.	Horned Cattle.	SHEEP.	Pigs.
No.	No.	No.	No.
481,417	1,983,116	40,020,506	256,577

No. 44.—NUMBER and AMOUNT of MORTGAGES on LAND and LIVE STOCK, and of PREFERENTIAL LIENS on WOOL and GROWING CROPS REGISTERED in the COLONY, and NUMBER and AMOUNT of MORTGAGES on LAND DISCHARGED, during the Year 1900.

			-	`			Number.	AMOUNT.
	Morn	GAGES 0	n Land	•		i		£
Unde	ts Registered : r Deeds Registra r Real Property	ntion Act	s of 1843 ') Act of	and 18	897	:::	3,468 3,991	3,839,860 4,965,746
		Total	•••				7,459	8,805,606
Unde	ges Registered : r Deeds Registr r Real Property	ation Act	s of 1843 ') Act of	and 18 1862	897	:::	2,799 3,178	2,591,503 2,952,445
		TOTAL					5,977	5,548,948
	Mortga	ges on I	Live St	ook.			a to the second problem.	en er e frame, en enferência a comunicación de la c
Sheep n Horned	ges Registered nortgaged Cattle mortgag mortgaged	 ed			•••		2,102 3,708,874 59,358 12,062	1,667,583
	PREFERA	BLE LIES	w wo s	00L.				
	egistered of Sheep subje	ct to Lien				:::	1,758 5,062,024	790,421 —
	Liens o	or Grow	ing Cro	PS.				
Liens R	egistered		•••		•••		1,514	161,887

Note.—The above figures, so far as relating to the Amount of mortgages, and to the mortgages discharged, are to some extent incomplete, the sum advanced not being in all cases stated in the deeds, and the foreclosures not being formally registered as discharges.

No. 45.—NUMBER of the undermentioned MANUFACTORIES, &c., and AVERAGE NUMBER of WORKPEOPLE EMPLOYED therein, together with the QUANTITY of GOODS PRODUCED, during

Description of Manufactories, &c.	NUMBER OF FACTORIES OR WORKS.	Number of Work- people Employed, (b)	Goods.	QUANTITY PRODUCED.
Boot and Shoe Factories (a) Brickworks (a) Breweries (a) Flour Mills (a) Gas Works (a) Soap and Candle Factories (a) Sugar Mills (a) Tobacco, Cigar, and Cigarette Factories Woollen Mills (a)	1	3,953 1,535 920 841 (c) 620 351 690 510 849	Boots and Shoes made Paira Slippers and Canvas and Cloth Shoes made	3,269,935 387,156 128,430,000 13,410,800 170,423 } 2,007,054 147,515 2,073,427 398,760 1,179,600 1,191,000 2,045,932 50,168 364,803 460,187

 ⁽a) Establishments not using machinery and employing less than four hands are excluded.
 (b) Average number, including managers, overseers, and clerks.
 (c) Excluding persons connected with the distribution of gas.

No. 46.—Number of various Kinds of Manufactories, Works, &c., and Average Number of Workpeople Employed therein, during the Year 1900.

Description of Manufactories, &c.	Number of Manufactories or Works.	AVERAGE NUMBER OF WORKPEOPLE EMPLOYED. (a)
Treating Raw Materials, the Product of Pastoral Pursuits :		
Boiling-ddwn, Glue, Oil, and Grease Establishments	16	164
Tanneries	97	1,014
Wool Washing and Scouring Establishments	, 53	1,245
Connected with Food or Drink, or the Preparation thereof:	•	
A Vandari Museum Monte Cantania	186	1,123
Biscuit Factories	8	830
Butter and Butterine Factories	120	(b) 857
Condiment, Coffee, and Spice Factories	21	535
Confectionery Manufactories	16	706
The Manufactories and Definemation World	24	623
Tour and Busit Commission Bata Michiganian	1 3	713
Mant Duranging and Quality Betablishments	21	870
Mean Preserving and Caring Establishments	j	010
Clothing and Textile Fabries: Olothing (other than Shirt-making and Oilskin, &c., Clothing) Manu- factories	31 169 10 5 9	2,874 2,416 280 367 133 2 794
Connected with Building:	j	ļ
Joinery Works	39	522
Lime, Plaster, and Cement Works	· 12	155
Marble and Monumental Masonry Works	25	235
Potteries, &c	14	412
Saw Mills	269	3,294
Metal Works, Machinery &c.: Agricultural Implement Manufactories Iron and Bross Works and Foundries—Machinery, Engineering and	9 185	169 8 404
Railway and Tramway Works (100	8,401
Smelting and Ore-dressing Works	41	3,061
Tinsmithing Works	31	431
Wire-working Establishments	1 4	1 212

Note.—Establishments not using machinery and employing less than four hands are excluded.

(a) Including managers, overseers, and clerks.

(b) Including 223 persons employed in 178 "Creameries" which are not counted as separate factories.



NUMBER of VARIOUS KINDS of MANUFACTORIES, WORKS, &c., and AVERAGE NUMBER of WORKPEOPLE EMPLOYED therein, during the Year 1900—continued.

UMBER OF SUFACTORIES R WORKS,	AVERAGE NUMBER OF WORKPEOPLE EMPLOYED. (a)
27 41 15 155 9 13 8 75 15 1 9 279 279	456 285 285 1,574 272 245 1,422 1,317 369 46 207 5,016 161 573 144
	5

⁽a) Including managers, overseers, and clerks.

No. 47.—QUANTITY and VALUE of MINERALS PRODUCED during the Year 1900.

	Miner.	AL (OR META	.l.			QUANTITY,	VALUE.
Chrome Iron Or	re					Tons.	3,285	£ 11,827
Coal			•••	•••		,,	5,507,497	1,668,911
Coke	•••		•••	•••		,,	126,213	109,620
Copper and Reg	ulus	•••	•••	•••	•••	Value		425,301
Diamonds	•••		•••	•••		Carats ,	9,828	5,668
Gold	•••		•••			O:s.	345,650	1,194,521
Kerosene Shale	•••	•••	•••	•••	•••	Tons	22,862	20,652
Load			•••		•••	,,	3,298	52,616
" in Matte	•••	•••	•••	•••	•••	,,	1,513	21,113
" Carbonate	•••		•••	•••	•••	,,	1,811	60,888
" Chloride	•••	•••	•••			"	78	1,499
0թո1	•••	•••	•••	•••	•••	Value	-	80,000
Silver—Lead an	ıd Ore	•••	•••	•••	•••	Tons	438,838	2,513,874
Silver	•••		•••		•••	Ozs.	774,203	90,243
Tin and Tin Or	е		•••	•••		Value	_	142,724
Zine Concentrat	tes		•••			Tons	20,269	41,187
Other Minerals	(a)			•••		Value	_	22,299
			TOTAL	•••		Value	_	(a) 6,468,968

⁽a) Exclusive of Cinnabar, Emeralds, and Turquoises, which were found in small quantities, but no information as to their value was obtainable.

No. 48.—Number of Persons Employed in Mining for various Minerals during the Year 1900.

					.2 0111	1000.					
	COAL. SHALE,				SILVER		Отнев	GRAND			
Above ground,	Under ground.	Тотаь.	Above ground.	Under ground.	Total.	Copper.	Gold.	SILVER LEAD.	Tin.	MINERALS.	
No. 2,333	No. 9,000	No. 11,333	No. 53	No. 105	No. 158	No. 3,334	No. 17,958	No. 8,196	No. 1,413	No. 1,353	No. 43,745

11541—1 E 8

No. 49.—Average Retail Prices of various Articles of Use or Consumption during the Year 1901. [Extracted from the "New South Wales Statistics, History, and Resources, 1901."]

ARTICLES.				,	PRICES.		PRICES.				
Maize Bread Rice Oatmeal Flour Tea Sugar				per Bushel ver 2 lb. Loaf per Lb. per 70. Bag per 100 Lbs. per Lb. , , ,	2s. 8d. to 4s. 3d. 2s. 6d. to 5s. 3d. 2s. 6d. to 3sd. 2s. do 3sd. 1s. to 1s. 9d. 1s. to 15s. 1s. to 2s. 6d. 2sd. to 3sd. 1s. 2d. to 1s. 9d. 2sd. to 6d. 2sd. to 6d.	Milk Eggs Bacon Cheese Salt Potatoes Soap				per Lb. per Quart per Doz. per Lb. per Cut. per Lb. " per Gallon	7d, to 2s. 6d, to 1s. 4d, to 6d, 8d, to 2s. 3d. 5d, to 9d, 7d, to 1s. 3d, 3s. 6d, to 6s. 4s. to 6s. 24d, 4d, to 6d, 3s, to 7s, 6d, 2s, to 6s.

Note.—It is stated that the prices of clothing and provisions in Sydney are sometimes as low as in London.

No. 50.—Average Rates of Wages paid for various Descript. ... i Labour and Number of Workpeople Employed in the Metropolitan District ... ring the Year 1900

[Extracted from Part XIV (Industrial Wages) of the Statistical Register of New South Wales.]

DESCRIPTION OF LABOUR.	AVERAGE RATES OF WAGES.	Number of Work- PEOPLE,	DESCRIPTION OF LABOUR.	Average Rates of Wages.	NUMBER OF WORK- PEOPLE.
	.c s. d.		Clothing and Textile Factories—	£ s. d.	
Tanneries: Baunsmen par week Fleshers " Rollermen " Tanners and Curriers " General Labourors " Wool Washing Establishments: Washers per week Pullers " Sortors " Skinmen "		i	cont.]
Beamsmen par week	2 0 9	70	Boot and Shoe Factories: Blockers per week		
Fleshers ,,	1 19 3	4	Blockers per week	1 7 6	2
Rollermen , ,,	1 19 3	15	Boot upper-makers "	1 18 6	29
Tanners and Curriers ,,	2 0 0	59 120	Ulickers ,,	1 14 5	196 3
General Labourers "	1 10 9	120	Multona,	1 10 0	305
Wool Washing Establishments			Boot upper-makers ,, Clickers ,, Fitters ,, Makers ,, Lining outters ,,	1 10 0	20
Washers Statement Statements:	200	30	mining cutters "	1 2 3	20
Pullors per week	2 1 6	77	Brick and Tile Works :		i i
Sortory	2 0 6	20	Brickmakers and mook	1 16 6	10
Skinmon	1 10 8	3	Burners	3 3 9	47
1 ,,		ľ	Moulders	2 1 6	l ii
		ł	Pitmen	2 6 6	94
Bottlers ner week	1 10 0	43	Setters "	2 7 3	65
Aürated Water Manufactories: Bottlers per week Bottle Washers ,, Browers ,, Cordial-makers ,, Labellers ,,	1 6 3	63	Brick and Tile Works: Brickmakers	1 5 9	10
Brewers	1 19 U	9	,,,,,,,,,,,,,,,,,,,,,,,,,,,,,,,,,,,,,,,		1
Cordial-makors	2 14 9	11	Lime, Plaster, and Cement Works:		l
Labellers	0 12 6	34	Burners per week	2 16 0	9
	,	i	Mixers ,,	1 13 0	3
Butter Factories:			Lime, Plaster, and Cement Works: Burners per week Mixers " Shale-millers "	1 5 0	2
Butter-makers ,	1 16 9	1 7			
Butter-makers , Milk-testing experts ,,	1 16 6	2	Pottories :		
			Burners ,,	1 14 6	2
Flour Mills:			Claymen "	1 12 6	4
Builders ,,	2 7 6	20	Moulders	1 17 6	5 16
Wheet convolues	2 0 0	4	Pottors ,,	1 10 0	30
Flour Mills: Millors " Purifler men " Wheat samplers "	2 1 9	4	Potters,	1 10 0	90
Sugar Mills and Refineries: Packers and storers per week Sugar boilers "			Burners , , Claymen , ,	200	i "
Packers and storers ner meek	1 15 9	44	Saw-mills and Timber yards :		
Sugar boilers	2 4 8	9	Sawvers ner week	1 18 9	78
Jong at Solices III ,		, ,	Saw-sharpeners	2 6 3	10
į		1	Saw-mills and Timber yards: Sawyors per week Saw-sharpeners ,, Tailers-out ,,	193	16
Clothing and Textile Factories :	!	1			[
Tailoring (Order):		1	Stone-dressing and Sawing:		J
Cont-makers per week	2 8 6	116	Masons ,,	2 18 9	11
Cutters (males) "	4 14 0	25	Planing-machine men ,,	1 19 9	6
Pressers " "	2 11 0	38	Stone-dressing and Sawing: Masons , Planing-machine men , Quarrymen ,	309	13
Clothing and Textile Factories: Tailoring (Order): Cont-makers per week Cutters (males) ,, Pressers , ,, Trouser hands: Males ,, Females ,,	1 14 0	'			1
Males , ,.	1 16 9	11	Metal Works, Machinery, &c.:		1
remaies ,,	1 1 3	97	Boiler-making: Blacksmiths per week , strikers ,, Boiler-makers ,, Drillers ,, Riveters ,,	200	4
Dressmaking and Millinery		:	obrikani	900	3
Establishments:		1	Roiler-makers	8 5 0	71
			Drillara ,,	180	1 17
hands and Diolest	0.15 6	175	Rivetors	2 7 6	27
Cutters (male)	4 0 0	170	10.700000 ,,		i
" (female)	i ă o	2	Brass Works and Copper-		1
Dressmakers	0 16 9	303	smithing:	ļ	
" piece work "	0 15 6	38	Brass-moulders per week	2 10 6	22
Machinists	0 15 6	17	Brass-finishers	2 7 9	10
Milliners "	0 19 0	121	Coppersmiths "	2 19 0	23
Sleeve hands	0 12 6	14	Fitters and Turners ,,	2 8 6	14
Skirt hands,	0 12 6 0 15 6	153	smithing: Brass-moulders per week Brass-finishers ,, Coppersmiths ,, Fitters and Turners ,, Polishers ,,	2 0 0	5
Bodice and Blouse hands per week Cutters (male) ,	i	1	d	l	1

Note.—The maximum and minimum rates of wages cannot be stated. The arcraje rates of wages were obtained from returns furnished by proprietors of factories under the Factories Act.

AVERAGE RATES of WAGES paid for VARIOUS DESCRIPTIONS of LABOUR and NUMBER of WORK-PEOPLE EMPLOYED in the METROPOLITAN DISTRICT during the Year 1900—continued.

DESCRIPTION OF LABOUR.	Average Rates of Wages.	NUMBER OF WORK- PEOPLE.	DESCRIPTION OF LABOUR.	Average Rates of Wages,	Number of Work- people.
Metal Works, Machinery, &c.— cont. Engineering (excluding Hy- draulic Engineering): Blacksmiths per week strikers Fitters and Turners	£ s. d. 2 15 9 1 11 9 2 14 0	60 60 225	Printing and Bookbinding Establishments: Bookbinders per week Compositors , , piece work , machine } piece work ,	£ s. d. 2 9 6 2 6 9 3 3 6 3 14 3	72 396 47 42
Furnace-men ", Moulders ", Pattern-makers ", Hydraulic Engineering :	2 8 9 2 15 3 2 18 3	8 16 27	Cutters , Folders and sewers } (females) } Letter-press machinists Linotype hands ,	2 4 3 0 11 0 1 19 9 4 11 9	11 242 209 8
Blacksmiths ,, Fitter ,, Futtern-makers ,, Turners ,, Ironworks and Foundries :	2 11 6 3 2 0 3 4 0 3 0 0	1 2 5	Saddle, Harness, Whip, &c. Manufactories: Collar-makers per week Cutters , Harness-makers ,		11 6 60
Blacksmiths , , strikers , , , strikers , , Fitters and Turners , Farn tee-men , Moulders , , , , , , , , , , , , , , , , ,	2 17 0 1 10 9 2 16 9 2 1 0 2 9 6	30 32 25 21 154 15	Harness-makers , Saddle-makers , Whip-makers , Sailmakers	2 1 9 1 6 0 2 10 0	27 5 13
Railway Carriage, Spring, &c. Works: Blacksmiths ver week	2 9 0	40 6	Ship and Boat Building Yards, &c., Boat-builders per week Boiler-makers Engineers Iron and Steel I	2 17 9 2 17 0 2 19 0 3 0 6	30 163 180 16
gariage builders ", Carriage builders ", Fitters and Turners", Painters ", Pattern-maker ", Spring - adjusters	1 4 3 2 14 3 2 8 0 1 17 3 3 0 0	7 49 3 63 1	Moulders ; Joiners , Pattern-makers , Shipwrights ,	2 19 0 3 3 9 3 8 6	35 14 88
Spring - adjusters and Fitters " Smelting, &c. Works: Furnace-man " Leud-washers—Makers " Smelters "	2 14 0 1 14 0 2 3 0	1 3 9	Shipping: Firemen per month Seamen (Steamers) , (Sailing vessels) Wharf labourers and per hour lumpers	8 10 0 6 10 0 3 15 0 0 0 11½	
Furniture Factories: Cabinet-makers , (Chinese) , Chairmakers , Polishers , (Chinese) ,	2 7 6 1 12 9 2 4 6 2 2 3 1 8 6	80 93 9 17 92	Coal Mine: Miners (a): Northern mines per toa Southern mines Banksmen:	3s. to 3s. 2d. 1s. 10d. to 2s.	
Carvers (Ohinese) ,,	$\begin{array}{cccc}2&4&6\\1&12&9\end{array}$	18	Northern mines per dag Southern mines Railways and Tramways : Gangers per dag	8s. 6s. to 7s. 6d. 0 9 0	
Bedding and Upholstering Fac- tories: Mattress makers per week Upholsterers ,, Upholstresses ,, Coach and Carriage Manufac-	$\begin{array}{cccccccccccccccccccccccccccccccccccc$	21 49 1 15	Fettlers	0 7 5 0 6 9 0 13 4 0 9 14 0 5 1	Not
tories: Benders per week Body-makers per week Painters " Seat-makers " Seat-makers "	1 19 0 2 7 3 2 6 0 1 10 0 0 15 9	8 70 78 2 6	Signalmen , Shunters , Guards , Porters , House and Building Trades :	0 9 14 0 8 1 0 10 0 0 6 84	stated.
Spoke and Nave turners , Trimmers , Wheelwrights ,	1 13 0 2 11 3 2 7 3	3 12 53	Bricklayers	0 11 0 0 9 6 0 11 0 0 9 0 0 9 6 0 10 0	
Boilermen ,, Firemen ,, Stokers ,, Lamplighters ,,	2 18 9 2 12 6 2 16 9 1 13 3	5 35 67 155	Slaters ,, Municipal Employés (City): Carters , per week Gangers ,, Metal gatherers ,,	3 3 0 2 14 0 1 10 0	
Electric Light Works: Engineers ,, Electricians ,, General hands ,	3 10 3 3 19 9 2 0 6	10 10 7	Park rangers (b) Street elemers Tar-payers and asphalters Watchmen (b)	2 11 3 1 16 0 2 2 0 2 9 0	

Note.—The maximum and minimum rates of wages cannot be stated. The average rates of wages were obtained from 10 mrns funished by proprietors of factories under the Factories Act.

(a) The actual time worked during 1900 did not average more than 32 hours per week.

(b) Working 7 days per week.

AVERAGE RATES of WAGES paid for VARIOUS DESCRIPTIONS of LABOUR and NUMBER of WORK-PEOPLE EMPLOYED in the METROPOLITAN DISTRICT during the Year 1900—continued.

Description of Labour.	Average Rates of Wages.	Number of Work- People.	DESCRIPTION OF LABOUR.	Average Rates of Wages.	NUMBER OF WORK- PEOPLE
Domestic (a): Females: Cooks per week General servants " House and Parlour maids ", Laundresses " Nursemaids " Males: Coachmen " Cooks " , (Chinese) "	£ s. d. 1 0 0 0 11 0 0 11 3 0 18 9 0 7 0 0 18 9 2 0 0 1 9 0	Not stated.	Agricultural and Pastoral Pursuits: Boundary riders (a) per week Farm labourers (a) , Shearers per 100 sheep Married couples (wife cook) (a) per annum Married couples (husband cook) (a) , Stockmen (a) ,	£ s. d. 0 16 3 0 16 3 0 18 9 70 0 0 75 0 0 58 10 0	Not stated.

Note.—The maximum and minimum rates of wages cannot be given. The arrange rates of wages were obtained from returns furnished by proprietors of factories under the Factories Act.

No. 51.—Abstract of Meteorological Observations taken at the Sydney Observatory (146 feet above sea-level) during the Year 1900.

					TEMPERATUR	E OF THE AIR I	n the Shade.	MEAN HUMIDITY.	Rainfall.	
	Mon	rus.			Absolute Maximum.	Absolute Minimum.	Mean.	(Complete Saturation == 100.)		
January				•	Deg. Fah. 96.0	. Doy. Fah. 59.8	Deg. Fah. 72.6	Per Cent. 69°8	Inches. 1.67	
February			•••	•••	86.8	60.9	72.7	72.3	1.66	
March	•••	•••	•••	•••	88.9	57.5	70.6	70.5	6.02	
April	•••		•••	•••	77.0	47.7	62.9	73.6	5.38	
May	•••	•••	•••	•••	70·1	43.1	57:4	76.9	14.25	
June	•••	•••	•••	•••	67*)	43.7	56.0	79-1	10.47	
July	•••	•••		•••	66-1	39:3	51.2	74.8	13.19	
August			•••	•••	70·1	40.7	58.7	68•7	0.60	
September		•••	•••	•••	73.0	44.5	57:2	72.6	2.30	
October	•••	•••	•••	•••	97:3	454	64.8	64.4	0.23	
November	•••		•••	•••	94.2	54.2	66.9	75.5	8.14	
December	•••		•••		104·1	58.6	70·1	74.8	2.06	
Гов т	ie Te	A R			104.1	39.3	63.0	72.7	66.41	

⁽a) Board and lodging were provided in addition to the rates quoted.

AUSTRALIA:-VICTORIA.

No. 1.—AREA, and TOTAL POPULATION of . ACH SEX according to the CENSUS taken in each of the Years 1891 and 1901.

Area.		Years.					Population.	
						Males.	Females.	TOTAL.
Square Miles. 87,884	1891 1901					No. 598,414 603,884	No. 541,991 597,457	No. 1,140,405 1,201,341

No. 2.—TOTAL NUMBER of BIRTHS and DEATHS of EACH SEX, and of MARRIAGES, during the Year 1900.

	Births.			·		
Males.	Females.	Тотль,	Males.	Females.	TOTAL.	Marriages.
No. 15,834	No. 14,945	No. 30,779	No. 8,627	No. 6,588	No. 15,215	No. 8,308

No. 3.—Number of Immigrants and Emigrants of each Sex, by Sea, from and to various Countries during the Year 1900.

Converse	Countries,					Emigrants.		
GOUNTRIES.			Males.	Fomules.	TOTAL.	Males, Females, T		
United Kingdom Australasian Colonies South Africa Other British Possessions Foreign Countries			63,659	28,598	9,295 65,319 1,878 1,810 3,855	58,946	29,73%	9,853 65,802 3,645 1,185 3,199
TOTAL			53,559	28,598	82,157	53,916	29,738	83,684

No. 4.—NUMBER of SCHOOLS, and SCHOLARS of each SEX on the ROLLS in each DESCRIPTION of SCHOOL, with the AMOUNT of CONTRIBUTIONS thereto, Juring the Year 1900.

	Number		RS ON THE	Ronks.	Contributions,			
Description of Schools.	Sonoors.	Males.	Females.	Тотаь.	From Government.	School Fees, &c.	Total.	
State Schools (a) Private Schools:	1,948	125,661	118,006	243,667	£ 688,119	£ 6,953	£ 694,172	
Colleges and Grammar Schools Other	884	-	-	51,834	- I	No ret	urns.	
Тотар	2,832		_	295,501	688,119		_	

⁽a) It is estimated that 218,240 distinct individual children (net envolment) attended State Schools during the year, the average attendance being 147,020.

No. 5.—NUMBER of OFFENCES for which PERSONS were brought before the MAGISTRATES at COURTS of PETTY SESSIONS, NUMBER of PERSONS SUMMARILY CONVICTED for OFFENCES, and NUMBER COMMITTED or Held to Bail for Trial at Superior Courts during the Year 1900.

		Огге		Persons		
	Against Property,	Against the Person.	Other.	Total.	Committed or held to Bail for Trial.	Convicted,
Indictable Offences Offences Summarily dealt with	1,392 2,148	290 1,948	159 45,911	1,841 50,007	770 —	- 39,005

No. 6.—Number of Persons brought before Courts of Assize and General Sessions, Number Convicted of Various Offences, and Number Acquitted or Discharged during the Year 1900.

UMBER OF P	asops brought 1	BEFORE THE COU	RTS			629					
	NUMBER OF PERSONS CONVICTED.										
For Horse, Sheep, and Cattle Stealing.	For Offences against the Person and Property.	For other Offences against Property.	For Offences against the Person.	For other Offences.	Total.	Number of Persons Acquitted or Discharged.					
18	95	127	112	22	874	207					

No. 7.—Number of Civil Causes heard in Courts of Petty Sessions, in Courts and in the Supreme Court, with the Amounts Claimed in the various Courts, and the Amounts Awarded, during the Year 1900.

		Causes heard	•••	•••	•••	•••	•••	No.	17,577
Courts of Petty Sessions	•••	Amount of Debt or	Damo	ges (Olaimed			£	95,890
		Amount Awarded		•••	•••	•••	•••	£	80,960
County Courts		Causes heard			•••		•••	No.	789
		Amount Sued for	•••				•••	£	160,676
		Amount Recovered		•••		•••	•••	£	49,595
		Causes entered	•••					No.	165
_		Amount of Damag	es laid	in D	eolaratio	ns	•••	£	137,083
Supreme Court	•••	Causes heard	•••		•••			No.	106
		Amount Awarded	•••				•••	£	101,896

No. S.—Total Number of Courts of Mines Held, &c., Number of Suits, Amount of Demand Costs Awarded, and Fees Paid during the Year 1900.

Number of Places where	Number of	OF SUITS AMOUNT				or Costs DED TO	Fres PAID TO	FEES PAID TO	
Courts were held,	HELD.	COURTS COURTS (INCLUD- DEMAND.	DEMAND.	Plaintiff.	Defendant,	REVENUE.	BAILIFF.		
4	6	Days.	8	£ —	£	£ 16	£	£	

Note.—Courts of Mines have jurisdiction concerning all questions or disputes which may arise out of mining on Crown lands; but disputes of minor importance are adjudicated on by the wardens of the gold fields.

اد با

No. 9.—NUMBER of WRITS ISSUED in the COLONY during the Year 1900.

	QUEEN'S WRITS AGAINST PERSON AND PROPERTY.	Subjects	s' Writs.	(D	
		Against Person.	Against Property.	TOTAL.	
	4	3	199	206	1

No. 10.-NUMBER of INQUESTS held, and CAUSES of DEATH reported, during the Year 1900.

Mom L Y		CAUSES OF	ОБАТН, АСС	ORDING TO T	ue Verdici	s Returned.		Vannagana
TOTAL NUMBER OF INQUESTS HELD.	DISEASE OR NATURAL CAUSES.	INTEM- PERANCE.	Accident.	Номісіде.	Suicide.	Execution.	Un- specified or Doubtful Causes.	Verdicts of "Still- BORN" RETURNED.
1,584	927	ő	409	2	80	1	155	5

No. 11.—Number of Insolvencies, Liquidations, &c., and Amount of Liabilities, Assets, and Deficiency, as shown by Insolvents' Schedules during the Year 1900.

_						1900.
Insolvencies, Liquidations	. &o.:				1	
Insolvencies, Volunta	ry	•••	•••		No.	314
		•••	•••	•••	,,	30
Deeds of arrangement	ե	•••	•••	•••	,,	149
Liquidations by arrar	ngemen	t	•••	•••	,,	1
Compositions	•••	•••	•••	•••	,,	1
					i	405
Total	•••	•••	•••	•••	,,	495
· ·					- 1	
					ļ	
Amount of Liabilities (as	shown	by the	soned	ules)	ا ۽ :	100 501
Of Insolvents			•••	•••	£	183,531
In deeds of arrangem	ont	•••	•••	•••	"	168,700 175
In liquidation by arr In compositions			•••	•••	"	1,492
in compositions	•••	•••	•••	•••	"	1,7.00
Total		•••	•••	•••	"	353,898
Amount of Assets (as sho	wn by	tho sol	iedule	3):		
Of Insolvents	•••	•••	•••	•••	£	88,760
In deeds of arrangem	ent	•••	•••	•••	,,	159,771
In compositions	•••	•••	•••	•••	1)	702
Total		•••	•••	•••	,,	249,233
					"	
Amount of Deficiencies					12	104,665

No. 12.—'TOTAL AMOUNT of REVENUE and EXPENDITURE in each of the Years ended 30th June, 1898, 1899, and 1900.

	1897-8.	1898-9,	1899-1900,	
REVENUE(a) EXPENDITURE (b)	6,875,459 6,662,766	£ 7,372,938 7,056,954	£ 7,436,061 7,223,403	

⁽a) Exclusive of loans raised and repayment of advances.
(b) Exclusive of expenditure from loans, repayment of loans, and payments into Mallee Land Fund towards redemption of debt.

No. 13.—Amount of Various Branches of General Revenue and Expenditure during the Year ended 30th June, 1900.

Branches of Revenue,	AMOUNT.	BRANCHES OF EXPENDITURE.	AMOUNT.
Customs Duties	£ 1,937,754	Governor and Establishment	£ 8,919
Wharfage Rates paid to General Revenue	34,462	Executive and Legislative :	07.070
Ports and Harbours (c) (chiefly Ton-1	24,763	Payments to Members	25,278
Excise:—		Legislative Council and Assembly Electoral Expenses	25,695
Beer	175,520	Col. St. Carrier	19,850 11,072
Spirits	90,427	Audit Office and Public Service Board	13,519
Tobacco	63,430	m	26,163
Stamp Duties (a)	170,600		68,782
Duties on Estates of Deceased Persons	126,478	, m , om	10,982
Duties on Bank Notes	18,660	Westerness and First the	
Land Tax	108,222	Market David	26,250
Income Tax	215,071	7.3	3,619
r	19,300	Oli Communication	100,000
Land Revenue:	1.,000	1 C1	13,736
Land Sales (including Rents count-	•	Def	3,673
ing towards Purchase Money) (b)	280,168		168,471
Rents of Crown Lands (not counting towards Purchase Money):		Australasian Naval Forces—Annual Contribution	33,140
Pastoral	54,098	Registrar-General and Registrar of Titles (including Government)	40,869
Auriferous and Mineral Lands }	17,957	Statist)	261,954
(including Miners' Rights)	•	Gaols and Penal Establishments	50,805
Other (not agricultural)	35,763	Industrial and Reformatory Schools	60,807
Mint Charges	21,986	Hospitals for Insano	110,787
Postal Receipts (a)	426,751	Actuary of Friendly Societies	2,549
Telegraphs	110,353	Public Health and Vaccination	20,954
Telephones	48,957	Inspector of Factories and Shops	3,908
Railways	8,008,521	Charitable Institutions	109,752
Water Supply :	0	Government Printer	61,421
Sale of Water	35,676	Judicial and Legal :	
Interest on Loans to Corporations for Water Works	131,671	Judges	45,422
Public Works (exclusive of Railways)	8,095	Crown Law Officers	20,381
and Water Supply)		Sheriffs	13,745
Rents (other than Lands)	2,222	Police Magistrates	15,650
Interest	35,812	Coroners	6,762
Sale of Property	3,828	Clerks of Court	20,135
Sale of Books and Documents, &c	35,611	Other Judicial and Legal Expenditure	8,931
Fees (a)	90,533	Crown Lands :— Survey and Management	53,007
Fines and Forfeitures (inclusive of) Land Act Penalties)	9,084	Public Parks, Gardens, &c	14,383
Reimbursements in Aid (d)	67.100	Extermination of Rabbits and Wild)	•
Transfers from Trust Funds	6,162	Animals Agriculture and Grants to Agricultural and Horticultural Societies	15,259 118,702
Carried forward	7,415,030	Carried forward	1,615,332

⁽a) Partly estimated, as stamp duty, postage, and fees are all collected by means of one class of stamps.

(b) Including receipts from sale, &c., of Mallee Lands, which receipts are devoted to the redemption of debt.

(c) Exclusive of Melbourne Harbour, which is under a Trust.

(d) Chiefly received for the maintenance of industrial school children, prisoners, lunatics, and inebriates, and for packing produce for export.

Amount of Various Branches of General Revenue and Expenditure during the Year ended 30th June, 1900—continued.

BRANCHES OF REVENUE.	AMOUNT.	BRANCHES OF EXPENDITURE.	Amount.
Brought forward	£ 7,415,030	Brought forward	£ 1,615,332
Transfer from Loan Proceeds	7,500	Mining:— Departmental Expenses (b)	38,327
Premium on Sale of Government Stock	2,029	Other Expenditure	26,562
Miscellaneous	11,511	Post and Telegraphs	513,989
in in the interest in the inte	,	Subsidies and Guarantees to Telegraph	•
		Companies	7,929
		State School Education	585,062
		University Endowment	14,250
ļ		Technological Schools, Libraries, \ Museums, &c	50,349
		Public Works :— Departmental Expenses	30,022
		Roads and Bridges	16,875
1		Works and Buildings	94,509
		Railways:— Working and Maintenance	1,801,954
		Water Supply (b)	16,544
İ		Interest: On Public Debt	1,832,697
		On Advances and Savings Bank	81,098
i		Deposits	19,391
		Mint (Subsidy)	20,000
		Aborigines	4,845
1		Retiring Allowances	320,118
		Advertising	4,524
		Fire Brigades	14,766
		Australasian Federation	7,661
3		Contingents for South Africa and	61,156
1		Expenses in connection therewith (Exhibitions and Expenses by Exhi-)	·
,		bition Trustees	7,051
,		Refunds and Drawbacks	2,426
		Extra Working Expenses, Savings Banks (a)	10,841
<u>:_</u>		Miscerlancous	25,125
Тотал	7,436,061	TOTAL	7,223,403
Repayment of Advances for :— Rabbit-proof Foncing	17,154	Expenditure from Loans (for details)	1,031,663
Seed Advances Act	570		
Settlement on Lands, Prospecting, &c.	3,070	Loans repaid:— Funded Debt: Debentures	1,500,000
Loans raised:— Funded Debt:		Stock	8,421
Stock	269,029	Unfunded Debt:	
Treasury Bonds (in anticipation of funded loans)	160,000	Treasury Bonds	25,000
Unfunded Debt: Treasury Bonds	50,000	Payments into Mallee Land Fund } for Redemption of Debt }	12,447

⁽a) It was provided that, owing to the amalgamation of the Post Office and Trustee Savings Banks, a sum sufficient to cover the extra working expenses should, for a period of five years, be paid by the Government to the Commissioners of Eavings Banks.

(b) The cost of general management of Water Supply is included with "Mining" departmental expenditure.

No. 14.—Amount of Expenditure for various Purposes from Loans during the Year ended 30th June. 1900, and Total Amount of Debt incurred for each of such purposes outstanding on that date.

I	Purposes		AMOUNT EXPENDED FROM LOANS DURING THE YEAR.	OUTSTANDING ON						
Railway Construction, and Water Supply, Melbourne supply, Melbourne supply Country Defences Graving Dock Public Offices, Law Courts, State Schools Harbours, Prince's Bridge, Tramways in Country Dist Mining Enterprise Agriculture For Revenue Purposes Other Purposes (Yarra in public works).	and Subu	rbs (Ya	in Yea	es	terwor	:ks)		 other	£ 592,560 144,149 229 — 20,536 — 61,006 16,455 196,728	£ 37,467,279 2,359,157 5,359,650 135,055 353,517 766,988 1,132,013 383,597 200,000 152,528 105,485 250,000 659,696

No. 15.—Total Amount of Public Debt outstanding on the 30th June of the Year 1900, with the RATES of INTEREST payable thereon.

	RA	ATES OF INT	erest.		AMOUNT OF DEBT OUTSTANDING ON 30TH JUNE, 1900.
	Funded Debt :— 3 per cent. 31		•••	 •••	 £ 4,714,090 12,250,000 26,810,795 5,000,000
·	Unfunded Debt:— 34 per cent, 4 "			 	 48,774,885
	- 11	Total		 	 550,000

No. 16.—Total Amount of Receipts and Payments of Cities, Towns, Boroughs, and Shires in each of the Years 1897-8, 1898-9, and 1899-1900.

	1897-8.	1898-9.	1899 -1900,
REVENUE GOVERNMENT SUBSIDIES	 00.000	£ 1,027,926 165,837	£ 1,036,497 152,380
TOTAL RECEIPTS	 . 1,100,833	1,193,763	1,188,877
PAYMENTS (a)	 . 1,133,798	1,142,516	1,219,418

Note.—The financial year of Melbourne and Geelong ends on 31st August, and that of all other municipalities on the 30th September.

(4) Including repayment of loans. See the next table.

•

No. 17.—Amount of Various Branches of Municipal Revenue and Expenditure during the Year 1899-1900.

BRANCHES OF REVENUE.	Amount.	BRANCHES OF EXPENDITURE.	AMOUNT.
CITIES, TOWNS, AND BOROUGHS.	£	CITIES, TOWNS, AND BOROUGHS.	
Rates (General, Water, &c.)	387,231	Salaries, &c	£ 57,535
Licences	71,592	Public Works	207,495
Registration of Dogs	7,415	Construction of Private Roads, &c	5,543
Market and Weighbridge Rents and	1,1	Flagging and Asphalting Footpaths	6,313
Dues.	44,804	Interest	143.668
Contributions towards construction of	8,132	Payments to Sinking Funds	6.762
private roads, Ragging, footpaths, &c.	•	Printing, Stationery, &c	9,007
Sanitary Fees	31,986	Street cleansing, Sanitary Works, &c	116,117
Gasworks	9,420	Lighting	50,151
Rents	50,106	Contributions to Fire Brigades	12,524
Interest	6,814	Contributions to Charitable Institutions	7,530
Miscellaneous	32,865	Repayment of Loans out of Revenue	11,697
TOTAL	650,365	Miscellaneous	42,482
Government Subsidies	7,410	Í. I	
Тотаь	657,775	TOTAL	676,824
Suires.		Shires.	
Rates (General, Water, &c.)	309,740	Salaries, &c	76,783
Licences	31.835	Datalia 10 - 1-	320,508
Registration of Dogs	7,126	Construction of private roads, &c	2,041
Market and Weighbridge Rents and	3,733	Flagging and Asphalting Footpaths	1,828
Dues.	-1	Interest	38,531
Contributions towards construction of	4,813	Payments to Sinking Funds	5,363
private roads, flagging, footpaths, &c.		Printing, Stationery, &c	13,396
Sanitary Fees	13,340	Street cleansing, Sanitary Works, &c	20,890
Gasworks	1,843	Lighting	8,073
Rents	2,188	Contributions to Fire Brigades	2,499
Interest	552	Contributions to Charitable Institutions	7,843
Miscellaneous	10,662	Repayment of Loans out of Revenue	846
TOTAL	386,132	Miscellaneous	43,893
Government Subsidies	144,970	1	
Government Subsidies			

Note. - See note to the previous table.

No. 18.—Amount of Debt of Municipalities outstanding at the end of the Financial Year 1899-1900.

			-		AMOUNT OF DEBT.	· · ·
Cities, Towns, and Boroughs Shires	•••	***	***		3,210,519 690 415	,
 Тотав	•••	•••	•••	. 	3,900,931	

Note.—See note to Table No. 16.

No. 19.—Total Estimated Capital and Annual Value of Rateable Property in Cities, Towns, and Boroughs, and in Shires during the Year 1899-1900.

	1899-1900.
CITIES, TOWNS, AND BOROUGHS.	£
Estimated capital value of rateable property	1 670 900
Shires.	
Estimated capital value of rateable property	5.612.200

Note. -- See note to Table No. 16.

No. 20.—Number and Tonnage of British and Foreign Vessels Entered and Cleared in each of the Years 1898, 1899, and 1900.

			1		ENTER	RED.(a)					CLEARED.(a)				
,	YEARS.		British.		Foreign. Total.		British.		FOREIGN.		TOTAL				
			Vessels.	Tons.	Vessels.	Tons.	Vessels.	Tons.	Vessels.	Tons.	Vessels.	Tons.	Vessels.	Tons,	
1898	•••		1,876	2,170,342	132	302,403	2,008	2,472,745	1,913	2,179,371	130	304,621	.2,043	2,483,93	
1899	•••		1,868	2,296,679	156	366,113	2,024	2,662,792	1,880	2,320,475	151	358,188	2,031	2,678,6	
1900	•••	•••	1,940	2,559,412	161	369,947	2,101	2,929,389	1,968	2,567,578	166	376,614	2,134	2,944,19	

Note.—There are discrepancies in the original returns between the country and nationality tables as regards the number and tonnige of British and Foreign vessels entered and cleared in 1900.

No. 21.—Tonnage of Sailing and Steam Vessels of each Nation Entered and Cleared during the Year 1900.

			ENI	ERED.					CLE	ARED.		
Nationality of Vessels.	SAII	ING.	ST	EAM.	To	rau.	SAI	LING.	ST	EAM.	To	ral.
	Vessels.	Tons.	Vessels,	Tons.	Vessels.	Tons.	Vessols.	Tons.	Vessels.	Tons.	Vessels.	Tons.
British : United Kingdom	120	120,773	628	1,240,041	748	1,360,814	129	124,054	678	1,846,656	807	1,470,710
Colonial	130	23,833	1,060	1,171,171	1,190	1,195,004	123	28,122	1,036	1,070,770	1,159	1,093,89
Russian	3	4,485	_	j –	3	4,485	4	5,683	_	_	4	5,63
Norwegian	25	20,588	_	_	25	26,588	20	20,404	-	l –	20	20,404
Danish	1	574	2	4,794	3	5,368	1	678	1	2,897	2	3,070
German	12	13,519	47	176,788	59	190,307	16	19,944	47	175,290	68	195,231
Dutch	3	4,556	1	2,839	4	6,895	4	6,206	2	4,736	6	10,941
French	-4	6,496	26	74,066	30	80,562	2	3,819	26	74,075	28	77,391
Italian	5	6,620	_	_	5	6,620	5	6,620	_	-	5	6,620
Japanese	- 1	- '	12	29,929	12	29,929	_	_	12	29,929	12	29,929
American (U.S.)	21	22,586	_	_	21	22,586	25	27,420	1	1,344	26	28,164
Other	1	231	_	-	1	231	2	1,550	_	-	2	1,500
TOTAL	325	230,261	1,776	2,699,128	2,101	2,929,389	331	238,995	1,803	2,705,197	2,134	2,944,199

Note,—See notes to previous table.

⁽a) Including River Murray traffic.

No. 22.—Number and Tonnage of British and Foreign Vessels Entered and Cleared from and to Each Country, with Cargoes and in Ballast, during the Year 1900.

		WITH C	ARGOES.			In Ba	LLAST.		WITH C	ARGOES A	ND IN BA	LLAST.
COUNTRIES FROM AND TO WHICH ENTERED AND CLEARED.	Brit	risu.	Fore	ign.	Вит	rish.	Fore	ign.	Brit	rish.	Fore	IGN.
Quantities :	Vessels.	Tons.	Vessels.	Tons.	Vessels.	Tons.	Vessels.	Tons.	Vessels.	Tons.	Vessels.	Tons.
						ENTE	RED.(b)					
United Kingdom British Possessions: Cape Colony Natal India Straits Settlements Hong Kong Western Australia South Australia South Australia New South Wales Queensland Tasmania Canada Other Norway Germany Belgium Java Java France China Japan Philippine and Ladrone Islands United States Other Foreign Countries Totals of British	99 353 90 4 5 7 6 - 9 - 3 - 1 43 3 - 1 43 3 - 1 1 1 1 1 1 1 1 1	9,790 8,479 52,278 37,616 17,2,562 75,211 1,057,820 106,170 106,170 106,170 116,142 109,487 5,629 11,498 9,768 14,934 6,608 9,598 4,134	28 2 2 100 300 116 — 12 24 2 2	5,744 2,083 673 — — 103,472 891 — 2,570 5,298 1,318 14,323 101,709 1,653 40,294 29,929 — 29,138 3,127	21 23 1 1 1 1 1 1 3 1 1 2 - 4 1 1 - 2 1 1 1 1 1 1 1 1 1 1 1 1 1 1	45,245 46,540 1,854 18,436 3,901 52,668 1,399 287 4,195 4,232 2,169 1,429	- 11 4	10,553 4,812 	99 357 911 4 7 7 7 6	55,035 55,019 54,132 11,274 39,400 190,998 79,112 1,110,488 106,170 117,541 109,774 5,629 9,317 12,498 9,768 14,934 6,608 4,232 101,767 5,563	4 12 4 1 1 1 1 1 1 1 1 1	5,744 12,636 4,812 673 — — 106,930 91 2,570 5,298 1,318 14,323 104,709 2,643 43,613 20,029 — 29,138 4,720
TOTALS OF BRITISH (1,758	2,375,303		845,222	182	184,139	21	24,725	1,940	2,559,442	<u> </u>	369,947
TOTAL { Vessels Tons			1,898 0,525			20	203 8,864				2,101 9,389	
					1	OLEA	RED.(b)					
United Kingdom British Possessions: Cape Colony Natal India Straits Sottlements Hong Kong Western Australia South Australia New South Wales Queensland Tasmania New Zealand Canada Other Norway Belgium Java Java Philippine and Ladrone Islands United States Other Foreign Countries.	24 124 76 624 87 995 39 — 5 — 1 3 — 1 3 — 3 — 3 — 3 — 1 — 3	491,929 31,647 112,883 60,256 9,136 30,395 190,744 31,376 910,711 85,889 144,463 71,983 — 2,5667 5,198 — 28,259 5,375 — 5,131		38,694 7,118 4,547 — 1,849 159,593 — 1,165 1,547 52,620 4,784 — 37,032 29,929 — 794 1,672	1 1 1 1 1 1 1 1 1 1 1 1 1 1 1 1 1 1 1	277	- 27 1 	34,380 	\$9 406 45 — 5 — 1 1 3 — 3 — 3 — 4 — 3 — 4 — 4 — 4 — 4 — 4 —	492,206 31,647 112,853 60,256 9,136 40,604 192,462 38,675 1,225,525 87,807 77,122 2,566 2,567 5,198 28,259 5,375 6,734	82 - 1 - 3 - 11 2	38,694 7,118 4,547
TOTALS OF BRITISH }		2,230,734 (a)	137	341,344	291	336,844	29	35,270	1,968	2,567,578 (a)		376,614
TOTAL, Vessels	1	2,57	1,814 72,078			37	320 72,114			2,94	2,134 14,192	———

⁽a) Sic in original.

⁽b) Including River Murray Traffic.

No 23.—Number and Tonnage of Vessels Entered and Cleared at each Port, with Cargoes and in Ballast, during the Year 1900.

			ENTI	ERED.					CLEARED.				
Ports.	With (Cargoes.	In Ba	LLAST.	То	TAL.	With C	CARGOES.	In Ba	LLAST.	To	TAL.	
	Vessels.	Tons.	Vessels.	Tons.	Vessels.	Tons.	Vessels.	Tons.	Vr .uls.	Tons.	Vessels.	Tons,	
Echuca Geelong Milbourne Mildura Portland Swan Hill Other Ports	9 36 1,724 52 2 26 49	1.636 57,905 2,639,965 8,102 3,733 2,985 6,199	-3 106 -1 85 8	5,783 187,984 94 14,953 50	9 39 1,830 53 2 111 57	1,636 63,688 2,827,949 8,196 3,733 17,938 6,249 2,929,389	60 84 1,485 40 13 84 48	10,399 124,877 2,379,975 6,818 31,821 12,798 5,390 2,572,078	16 279 1 — 10 10	630 25,805 342,900 44 - 807 1,928	64 100 1,764 41 13 94 58	11,029 150,652 2,722,575 6,862 31,821 13,666 7,318	

⁽a) Including River Murray Traffic

No. 24.—NUMBER and TONNAGE of SAILING and STEAM VESSELS BUILT, and of those REGISTERED in the COLONY, during the Year 1900, and NUMBER, TONNAGE, and CREWS of VESSELS on the REGISTER at the end of that Year.

	Ru	ILT.		Regis	TERED DU	RING THE	YEAR.	Оит	Men			
STEA	MERS.	SAILING	VESSELS.	STE	AMERS.	SAILING	VESSELS.	STEA	MERS.	SAILING	VESSELS.	employed on Vessels on the Register,
Vessels.	Tons.	Vessels.	Tons.	Vessels.	Tons.	Vessels.	Tons.	Vessels.	Tons.	Vessels.	Tons.	register,
_		, 3	25	6	12,137	5	118	149	64,986	226	36,168	2,920

No. 25.—TOTAL VALUE of the IMPORTS and EXPORTS of MERCHANDISE and of BULLION and Special distinguishing the Overland Trade, in each of the Years 1898, 1899, and 1900.

		;		Imports.			Exports.	
Yı	ears.		Merchandise.	Bullion and Specie.	Total.	Merchandise.	Bullion and Specie.	Total.
					By Sea and	BY LAND. (a)		
1898 1899 1900			£ 14,073,716 15,083,938 16,767,566	£ 2,695,188 2,868,956 1,534,245	£ 16,768,904 17,952,894 18,301,811	£ 9,925,970 14,176,746 13,267,217	£ 5,946,276 4,391,034 4,155,335	£ 15,872,246 18,567,780 17,422,552
				<u></u>	By Land (a)	(included above)),	
1898 1899 1900			£ Cannot	£ be given.	£ 2,095,098 2,436,561 2,763,162	£ Cannot	£ be given.	.e 3,380,336 1,341,367 2,176,383

(a) Including River Traffic.

157

COUNTRIES. IMPORTS. United Kingdom	PRODUCE OF VICTORIA. £ 5,659,669 1,118,986 698,316 3,722 668,393 574,149 19.717 76,255 608,062 232,328 2,152,528	PRODUCE OF OTHER COUNTRIES. £ 804,016 \$2,994 26.137 1,619 15,939 1,725 649 260 244,105 230,638	£ 6,363,685 1,201,980 724,453 5,341 684,332 575,874 20,366 76,515
United Kingdom 7,055,028 British Possessions: 2,788 Cape Colony Natal Mauritius 40,185 India 173,392 Straits Settlements 59,618 Hong Kong 110,396	1,118,986 698,316 3,722 668,393 574,149 19,717 76,255 608,062 232,328	\$04,016 \$2,994 26.137 1,619 15,939 1,725 649 260 244,105	1,201,980 724,453 5,341 684,332 575,874 20,366
Cape Colony 2,788 Natal 32 Mauritius 40,185 India 483,350 Ceylon 173,392 Straits Settlements 59,618 Hong Kong 110.396	698,316 3,722 668,393 574,149 19,717 76,255 608,062 232,328	26.137 1,619 15,939 1,725 649 260 244,105	724,453 5,341 684,332 575,874 20,366
Natal 32 Mauritius 40,185 India 483,350 Ceylon 173,392 Straits Settlements 59,618 Hong Kong 110,396	698,316 3,722 668,393 574,149 19,717 76,255 608,062 232,328	1,619 15,939 1,725 649 260 244,105	724,453 5,341 684,332 575,874 20,366
India 483,350 Ceylon 173,392 Straits Settlements 59,618 Hong Kong 110.396	668,393 574,149 19,717 76,255 608,062 232,328	15,939 1,725 649 260 244,105	684,332 575,874 20,866
Ceylon 173,392 Straits Settlements 59,618 Hong Kong 110.396	668,393 574,149 19,717 76,255 608,062 232,328	1,725 649 260 244,105	575,874 20,866
Straits Settlements 59,618 Hong Kong 110.396	19,717 76,255 608,062 232,328	649 260 244,105	20,366
Hong Kong 110.396	76,255 608,062 232,328	260 244,105	20,366
	608,062 232,328	244,105	·
Western Australia 780,291	232,328		'
I i	11	230,638	852,167
South ,, 513,049	2,152,528		462,966
New South Wales 4,136,297	n :)	800,982	2,953,510
Queensland 588,413	190,076	122,422	312,498
Tasmania 346,117	250,353	425,694	676,047
New Zealand 404,356	257,781	179,541	437,322
Fiji 677	9,097	188	9,285
Canada, Dominion of 56,789	6	5	11
Other 7,909	3,764	1,787	5,551
TOTAL BRITISH POSSESSIONS 7,703,659	6,863,533	2,134,685	8,998,218
Sweden 14,380	_		
Norway 225,403	_		
Germany 778,056	208,844	119,919	328,763
Java 340,245	19,841	150	19,991
Belgium 198,631	173,071	30,174	203,245
France 207,783	546,832	183,933	730,765
Spain 39	17,428		17,428
Italy 56,247	10,404	484	10,838
Greece 9,601			
Egypt 3,828	701	692	1,393
Ohina 84,202	86,473	20,951	107,424
Japan 82,019	3,282	242	3,524
Philippine Islands 52,318	27,848	154	27,502
Guam	261,236	181,601	442,837
United States 1,461,880	94,554	25,584	120,138
Other Foreign Countries 28,492	45,340	1,461	46,801
Тотац 18,301,811	13,918,556	3,503,996	17,422,552

⁽a) Including River traffic.

No. 27.—QUANTITIES and VALUE of the PRINCIPAL ARTICLES (including BULLION and SPECIE) IMPORTED (by Sea and by Land) from VARIOUS COUNTRIES during the Year 1900.

ARTICLES, AND COUNTRIES WHENCE IMPORTED.	Quantities.	Value.	ARTICLES, AND COUNTRIES WHENCE IMPORTED.	Quantities.	Value.
Acids and Alkalies: United Kingdom New South Wales Other Australasian Colonies Germany Belgium France Italy United States	= = = = = = = = = = = = = = = = = = =	£ 40,935 1,376 175 3,932 3,363 27,445 1,214 2,050	Boots and Shoes of all kinds (including Indiarubler): United Kingdom Australasian Colonies United States Other Countries Total	Pairs. 277,933 17,155 42,344 8,863 346,285	£ 28,872 3,804 15,236 1,130 49,042
Agricultural Implements (see also under "Machinery"): United Kingdom South Australia New South Wales United States Other Countries	= = = = = = = = = = = = = = = = = = = =	11,161 4,087 3,373 42,694 1,820 63,135	Bottles: Containing Spirits, Wine, &c.: United Kingdom Germany Other Countries Total Other: United Kingdom	Doz. 379,942 29,616 45,608 455,166	18,849 1,475 2,274 22,598
Apparel and Slops: United Kingdom New South Wales Germany Eolgium France		176,026 4,988 24,904 11,054 7,548	Other Countries Total Carpeting and Druggeting (including Felt Carpeting): United Kingdom Other Countries		3,660 13,897 58,977 7,317
Other Countries		2,666	Total		66,294
Bags and Sacks (for Corn, Wool, &c.): India	No. 12,420,584 154,418 200,426 198,810 12,973,788	264,874 3,972 4,294 2,617 275,757	Cement: United Kingdom Germany Other Countries Total Chinaware, Porcelain, and Earthenware (excluding Tiles, &c.):	(\text{\tinx}\text{\tinx}\text{\ti}\text{\texi\tint{\text{\text{\text{\text{\text{\text{\text{\text{\text{\text{\text{\text{\text{\text{\text{\text{\text{\text{\texi}\text{\tinte\text{\text{\text{\text{\text{\text{\text{\text{\text{\texic}\text{\text{\text{\texi{\text{\texi{\texi}\text{\texit{\text{\texi}\tinz}\text{\texititt{\texit{\texit{\texi{\texi{\texic	11,596 10,086 493 22,175
Beer, Draught and Bottled: United Kingdom New South Wales Germany Belgium Other Countries	Gallons. 514,894 9,051 11,685 9,170 8,008	89,561 1,910 2,279 1,866 501	United Kingdom New South Wales Germany Japan Other Countries Total Clocks, Watches, and Watchmakers' Materials:	-	72,879 2,641 12,805 1,928 2,151 92,399
Bioyoles, Trioyoles, &c. (including parts thereof): United Kingdom New South Wales Other Australasian Colonies Germany United States Other Countries	= = = = = = = = = = = = = = = = = = = =	114,727 11,647 3,630 5,516 19,604 1,179	United Kingdom New South Wales Gormany United States Other Countries Total Coal:	Tons	37,259 3,209 1,908 12,928 1,653 56,952
Total		156,808	New South Wales Other Countries	690,381 186 690,567	403,613 110 403,723
Books, printed (including Periodicals): United Kingdom New South Wales Other Australasian Colonies Gormany United States Other Countries	 	159,056 15,780 7,008 2,565 5,747 1,950	Cocoa (prepared) and Chocolate: United Kingdom New South Wales Belgium Other Countries	Lbs. 890,429 30,448 11,406 6,336	33,638 3,387 2,054 532
Total		192,106	Total	438,619	39,611

Articles, and Countries whence Imported.	Quantities.	Value.	Articles, and Countries whence Imported.	Quantities.	Value.
Coffee (raw and ground) (a): India Ceylon New South Wales United States Other Countries	Lbs. 62,073 156,693 568,941 44,103 123,719	£ 2,247 5,239 18,878 1,452 4,257	Electric Fittings (not Telegraphic): United Kingdom New South Wales Germany United States Other Countries		£ 47,033 3,707 2,847 2,792 316
Total	960,534	32,073	Total		56,695
Coke and Charcoal:	Tons. 2,029	3,535(b)	Explosives: Dynamite, Gelatine, Gelignite, and Blasting Powder: United Kingdom	Lbs. 1,055,850	65,034
Confectionery: United Kingdom Other Countries	<i>Lbs.</i> 588,611 83,098	21,358 2,820	Australian Colonies Germany Belgium	66,050 20,100 88,500	2,990 1,080 4,840
Total	671,709	24,178	Total	1,230,500	73,944
Cotton Piece Goods : United Kingdom New South Wales		939,182 21,231	Powder, Fine Meal, and Sporting: United Kiugdom New South Wales	Lbs. 107,675 429	5,860 90
Germany France United States Other Countries		29,673 26,182 17,950 9,455	Total Fancy Goods:	108,104	5,950
Total	_	1,043,673	United Kingdom New South Wales Germany Japan United States	=	52,428 2,794 24,624 2,823 4,270
Cotton: Manufactures of (not being Apparel):			Other Countries		91,272
United Kingdom Now South Wales Germany Franco Othor Countries	=	196,612 3,017 13,981 5,677 5,278	Feathers:		21,141
Total		224,565	France Other Countries	=	1,404 1,071
Cutlery:			Total	_	23,616
Cutlory: United Kingdom Germany United States Other Countries	=	35,248 2,589 998 1,119	Fish, Preserved and Salted: United Kingdom New South Wales Other Australasian Colonies	=	34,478 35,918 1,928
Total Drugs and Chemicals (see		. 89,954	Germany United States Other Countries	=	1,622 10,591 1,822
also "Acids and Alkalies" and "Medicines"): United Kingdom		92,011 10,206	Total		86,389
Germany Belgium France Italy		23,310 12,096 6,669 2,687	Flour: Now South Wales Other Countries	Centals, (100 lbs.) 33,811 1,036	10,276 277
United States Japan Other Countries	=	2,675 2,581 7,542	Total	34,847	10,553
Total	_	159,727	Fruit: Dried: United Kingdom Hong Kong New South Wales	Lhs. 299,013 260,079	3,721 3,706 14,154
Dyes: United Kingdom India New South Wales Germany Bolgium United States Other Countries	111111	12,081 6,699 3,013 6,549 2,780 902 1,827	New South Wales Germany France Ltaly Greece Asia Minor Egypt Other Countries	923,155 605,786 1,142,070 269,679 664,131 376,739 129,684 295,267	14/154 6/237 11,553 4,512 9,601 6,114 1,409 3,099
Total		33,851	Total	4,965,603	64,106

(a) Exclusive of Essence of Coffee, valued at £5.990.
(b) Exclusive of Coal and Charcoal (ground) valued at £22.

QUANTITIES and VALUE of the PRINCIPAL ARTICLES (including BULLION and SPECIE) IMPORTED (by Sea and by Land) from VARIOUS COUNTRIES during the Year 1900—continued.

					,
ARTICLES, AND COUNTRIES WHENCE IMPORTED.	Quantities:	Value.	ARTICLES, AND COUNTRIES WHENCE IMPORTED.	Quantities.	Value.
Fruit—cont. Fresh: New South Wales Queensland Tasmania Italy Other Countries		£ 41,660 17,982 6,840 9,347 1,333	Haberdashery: United Kingdom New South Wales Germany France United States Other Countries	 	£ 290,852 5,980 16,643 . 9,271 5,498 3,225
Total		77,162	Total	_	331,469
Furniture: United Kingdom Hong Kong South Australia New South Wales Germany United States Other Countries		14,659 1,146 1,998 1,256 6,932 13,311 1,108	Hardware and Iron- mongery (a): United Kingdom New South Wales Germany United States Other Countries	= = = = - ·	62,883 2,289 5,109 18,994 1,604
Total	_	39,810	Hats, Caps, and Bonnets:		48,513
Glass and Glassware			United Kingdom Other Countries		2,445
(excluding Bottles and Syphons):		10.005	Total	-	50,958
United Kingdom Germany Belgium United States Other Countries		19,225 24,946 29,392 15,535 3,489	Hatters' Material: United Kingdom Hong Kong Germany Japan		22,007 1,496 1,316 5,991
Total	_	92,587	Other Countries Total		1,890 32,700
Bottles (see under "Bottles"). Sypkons: United Kingdom Other Countries	=	4,237 1,895	Hemp: Hong Kong New Zealand Germany Belgium	Tons. 50 682 69 59	1,904 12,819 2,827 2,871
Total	_	6,132	Italy Philippine Islands	1,093 61	1,752 47,881 1,891
Gloves: United Kingdom Germany France Other Countries	=	82,472 13,444 4,614 943	Total Hessians : United Kingdom	2,054	71,445
Total	-	101,473	India Other Countries		1,635
Grain: Rice (excluding Paddy): India Straits Settlements	Contals. 67,090 51,060 19,624	23,101 18,854	Total Hides: New South Wales Queensland	· No. 121,397 63,183	38,338
Hong Kong Japan Other Countries	54,275 879	10,316 26,354 453	Tasmania New Zealand	11,616 13,256 3,216	10,494 14,160 8,679
Total	192,928	79,078	Total	212,668	206,835
Wheat: New South Wales Other Countries	Centals. 574,624 54	113,424 25	Hollow-ware: United Kingdom Other Countries	=	6,702 950
Total	574,678	118,449	Total		17,652
Grindery: United Kingdom New South Wales Germany Belgium United States Other Countries		21,973 1,219 1,648 2,141 7,109	Hops: United Kingdom Now South Wales Tasmania Now Zealand Germany Other Countries	Lbs, 81,330 299,396 92,733 55,098 86,634 56,597	3,848 6,562 3,895 2,710 6,261 698
Total ,	_	34,277	Total	671,788	23,978
			1		

⁽a) Not including Saddlers' Ironmongery or Hollow-ware.

16L

			1		
ARTICLES, AND COUNTRIES WHENCE IMPORTED.	Quantities.	Value.	ARTICLES, AND COUNTRIES WHENCE IMPORTED.	Quantities.	Value.
Hosiery: United Kingdom New South Wales Germany France Other Countries Total	= = = = 	£ 126,550 3,185 42,024 5,031 2,873	Iron—ront. Pipes (Cast and Wronght): United Kingdom Australian Colonies Other Countries Total	Tons. 3,407 197 61 3,668	£ 78,728 4,756 1,269 84,753
20002 111	The state of the s	110,000			- 144.4
India-rubber Goods (see also under "Boots and Shoes"): United Kingdom New South Wales Germany United States Other Countries	- - - -	78,580 3,297 2,761 3,585 757	Plate, Iron and Steel: United Kingdom Australian Colonies Germany Belgium United States Total	Tons. 3,470 145 340 207 719	34,137 1,597 5,051 2,595 8,400
m-4-1		88,980	Total	4,001	51,780
Ink: Printing: All Countries		6,390	Rails of Iron or Steel: United States Other Countries Total	Tons. 10,673 604	58,624 4,825 63,449
Writing:			10001	11,010	00,110
All Countries Instruments: Musical: United Kingdom New South Wales Germany		2,952 	Sheet (not galvanized): United Kingdom Germany Other Countries	Tons. 1,581 683 177	22,625 6,534 2,237
United States Other Countries	_	9,112 4,975	Total	2,441	31,396
Total		131,663			
Optical, Surgical, and Scientific: United Kingdom New South Wûles Germany United States		32,568 8,917 4,352 11,587	Sheet (galvanized): United Kingdom Now South Wales Other Countries Total	Tons. 13,094 167 90	271,565 3,484 1,998 277,047
Other Countries		1,524			
Total Iron: Piq: United Kingdom Germany United States Other Countries	Tons. 6,493 3,889 1,082 3,882 851	32,614 16,487 5,401 16,738 4,669	Wiro (a): United Kingdom Now South Wales OtherAustralasian Colonies Germany Bolgium United States Total	- Tons. 1,033 775 129 1,984 419 3,252 7,592	21,311 10,431 1,847 22,386 3,738 30,831
Ťotal	15,647	75,909			
Bar and Rod . United Kingdom Australiau Colonies Germany Belgium United States Total	Tons 8,826 . 813 . 406 . 84 . 531 . 10,160	86,187 3,059 5,009 957 4,900	Wire Netting: United Kingdom New South Wales Germany Other Countries Total	 	5,085 10,086 9,641 2,855 27,668
Cordage: United Kingdom New South Wales United States Other Countries	Tons. 575 54 115 38	22,437 2,710 2,702 779 28,628	Jewellory: United Kingdom Germany United States Other Countries	=======================================	40,839 1,881 2,699 2,116 47,535

⁽a) Including barbed wire, but excluding telegraphic and telephonic wire.

QUANTITIES and VALUE of the PRINCIPAL ARTICLES (including BULLION and SPECIE) IMPORTED (by Sea and by Land) from VARIOUS COUNTRIES during the Year 1900—continued.

ARTICLES, AND COUNTRIES WHENCE IMPORTED.	Quantities.	Value.	ARTICLES, AND COUNTRIES WHENGE IMPORTED.	Quantities.	Value.
Leather (unmanufactured):	<u> </u>	-	Machinery-cont.		£
Calf and Kid: United Kingdom		.£ 25,438	Cream Separators: United Kingdom		32,058
New South Wales		4,229	Australesian Colonies		1,297
Other Australasian Colonies	- '	3,189	Sweden	_	50
Germany Belgium		6,380 7,687	Germany United States	_	1,682 2,074
France	_	1,574			
United States		48,775	Total	_	37,161
Total		97,272			
			Engines, and parts thereof:	į	
	_		United Kingdom	-	24,018
Other (excluding laces and		ı	New South Wales Other British Possessions		5,829 76 S
imitation leather, but in- cluding hoot and slue	'		Sweden		ÿ
uppers and Morocco, Sc.):			United States		4,219
United Kingdom New South Wales		19,939 20,517	Total		35,788
New South Wales Germany		1,893			
France	_	2,666	Other:		
United States Other Countries	_	11,450 3,942	United Kingdom		58,780
		·	New South Wales Germany	=	16,714 2,368
Total	-	60,407	United States	_	34,175
			Other Countries	_	2,417
Linen Piece Goods:		İ	Total		114,454
United Kingdom	_	37.440			
Other Countries	<u> </u>	1,707			
Total		39,147	Machine Tools: United Kingdom		16,580
20002 000	İ	,	New South Wales	_	5,438
			United States	_	9,086
Live Stock:	}		Other Countries		4,512
Horned Cattle:	No.	10.00=	Total	_	35,616
South Australia New South Wales	2,266 30,228	12,967 188,063	<u>l</u>		
Other Countries	20	488	l		
(Data)	00 714	001 710	Manures (including Guano and Bonedust):	Tons.	
Total	32,514	201,518	United Kingdom	2,962	11,294
		+ - 	Western Australia	1,091	4,170
Horses :	No.	I	South Australia New South Wales	476 1,186	2,058 4,446
South Australia Now South Wales	2,323	45,861	Queensland	3,632	14,708
Tasmania	12,143 52	196,515 5,701	Christmas Island	2,000	6,050
Other Countries	46	3,603	Malden Island Germany	380 2,495	1,320 8,967
Total *	11.50	071 000	United States	1,849	5,576
	14,564	251,680	Other Countries	158	1,668
			Total	16,229	60,257
Sheop:	No.	-2002	li		
South Australia New South Wales	127,354 617,016	56,298 379,579	Meat:		
Tasmania	1,477	7,015	Beef (Fresh and Frozen): Australian Colonies	Centals	6,333
Other Countries	32	930	Australian Colomes	7,619	0,000
Total	745,879	443,822			
	1,		Mutton (Fresh and Frozen): New South Wales	Centals.	io acc
			i Now South Willes	51,211	42,766
Machinery : Reaport and Rinders, Se. :	_	2,849	Medicines:		
Reapers and Binders, Sc. : United Kingdom	=	3,338	United Kingdom	_	31,921
Australasian Colonies	-	20,210	New South Wales United States	_	8,351 11,023
United States		26,397	Other Countries	_	760
Total	1		W		
Months Mad to			Total	_	52,055
Newing Machines and parts thereof:	İ	į	1	**	
17-11-5 171] -	3,804	Metal Manufactures (a):		
United Kingdom	-	3,234	United Kingdom		130,674
New South Wales		6,313	New South Wales Germany	-	8,086 15,375
New South Wales Germany		10.525	Germany		10.00
New South Wales Germany Belgium United States	=	10,535 15,875	Trulled Chains	_	
New South Wales Germany Belgium	= .	10,535 15,875 709	United States Other Countries	=	36,199 5,431
New South Wales Germany Belgium United States	= .	15,875	United States		36,199

⁽a) Exclusive of brassware, copperware, lamps, carriage materials and other miscellaneous articles enumerated in the original returns. See also "Cutlery," "Hardware and Ironmongery," "Hollow-ware," "Plated Metal ware," "Saddler's ironmongery," and "Tools and Utensils."

QUANTITIES and VALUE of the PRINCIPAL ARTICLES (including BULLION and SPECIE) IMPORTED (by Sea and by Land) from VARIOUS COUNTRIES during the Year 1900—continued.

ARTICLES, AND COUNTRIES WHENCE IMPORTED.		Quantities.	Value.	ARTICLES, AND COUNTRIES WHENCE IMPORTED.	Quantities.	Value.
Oil: Kerusens: Australasian Colonies United States		Gallons. 333,342 3,853,047	£ 15,804 151,316	Paper—cont. Pepsrhangings: United Kingdom Other Councries	_	£ 19,797 2,945
Total		4,186,389	147,120	Total		22 742
India Australian Colonies	:	Gallons. 199,378 43,935 14,802 791 258,906	25,216 6,353 2,759 121 34,440	Plated Wares (including Mixed Motalware): United Kingdom Now South Wales United States Other Countries Total		45,671 3,637 9,217 3,127 61,652
Germany	: : : : :	Gallons. 21,136 17,783 57,665 1,060,348 446	1,745 1,342 2,756 59,703 23	Precious Stones (unset): United Kingdom New South Wales Queensland Other Countries Total Printing Materials (ex-		38,944 16,528 17,533 4,467 77,472
Other Countries	r- 	=	101,765 6,803	Printing Materials (ex- oluding Ink and Paper); United Kingdom Now South Wales United States Other Countries	= =	17,187 5,195 7,583 2,153
Total			108,568	Total		30,123
		Ll:s. 6,968 780	11,485 852	Saddlers' Ironmongery: United Kingdom Other Countries	=	15,944 539
Total		7,748	12,337	Total		16,483
		<u>-</u>	15,441 418	Salt: **Rook Salt: All Countries	Tons. 672	769
Total			15,859	Other: United Kingdom South Australia	Tons. 4,845 1,800	8,120 3,195
New South Wales Germany		Cwt*. 55,749 1,636 3,264 980	79,707 3,415 3,842 2,638	Other Countries Total	7,422	13,001
Other Countries	•••	702	2,032	Seeds, all kinds (except Linseed):		
Paper: Printing (unout): United Kingdom New South Wales Germany		62,831 Cwts. 58,498 28,254 10,487 177,218	54,332 24,081 8,449 89,545	United Kingdom Now South Wales Now Zealand Germany Other Countries 'Total	-	9,087 5,712 15,141 3,610 8,580 37,180
Other Countries		177,218 2,575 277,082	2,388	Silks: Piece Goods (including Piece Goods wholly or partly of Silk):		
New South Wales United States		Civts. 29,313 1,326 2,068 1,622	50,855 1,929 2,492 1,808	Silk): United Kingdom Hong Kong Now South Wales Germany France Japan Other Countries	= = = = =	298,056 4,417 3,507 6,885 25,560 16,091 1,427
Tptal	•••	31,329	57,084	Total	-	350,943

QUANTITIES and VALUE of the PRINCIPAL ARTICLES (including BULLION and SPECIE) IMPORTED (by Sea and by Land) from VARIOUS COUNTRIES during the Year 1900—continued.

Articles, and Countries whence Imported.	Quantities.	Value.	Articles, and Countries whence Imported.	Quantities.	Value.
Silks—cont. Manufactures of: United Kingdom France Other Countries	=	£ 20,783 2,183 1,349	Steel: United Kingdom Germany Belgium United States Other Countries	112 829	£ 96,120 2,570 1,472 9,006 1,502
Total	_	24,315	Total		110,670
Skins: Sheep: South Australia New South Wales Queensland Tasmania Other Australasian Colonies	21,051 336,559 93,211 44,162 1,191	2,852 44,811 13,077 5,976 242 66,958	Sugar: The Produce of Sugar-cane: Mauritius Hong Kong Queensland Other Australian Colonies Peru Java Other Countries Total	53,086 10,581 430,721 27,608 29,893 544,898 38	40,185 8,133 261,326 24,908 17,138 324,129 46
0.1					
Other: New South Wales Tasmania Other Australasian Colonies Other Countries	<u>-</u>	12,±75 17,131 2,545 354	Other kinds: All Countries	Cwts 981	8,993
Total		32,505	Tallow: New South Wales Tasmania New Zealand Other Australian Colonies	Tons. 836 153 62 59	14,900 3,530 1,342 994
Soap, Perfumed: United Kingdom United States Other Countries	Lbs. 174,081 41,255 18,756	12,476 5,169 1,833	Total	1,110	20,766
Total	231,092	19,478	Tea: India Ceylon Hong Kong	<i>Lbs.</i> 3,835,062 5,395 640 1,234,017	93,818 155,970 33,513
Spirits: Brandy: United Kingdom France Other Countries	Gallons. 86,757 7,695 10,102	43,351 3,467 3,287 50,055	Now South Wales China Other Countries Total Telegraphic and Telephonic Materials:	3,452,847 45,074 14,208.798	9,036 82,807 1,814 376,960
Gin: United Kingdom Germany Belgium Other Countries	Gallons. 20,325 68,960 38,708 823	5,040 17,130 5,090 213	Vnited Kingdom New South Wales Germany Belgium France Other Countries Total	=	2,127 1,289 6,072 1,185 3,027 702 14,402
Total	128,816	27,473	Tin: Block: Tasmania Other Countries	Tons. 222 5	31,476 594
Whiskey: United Kingdom New South Wales	Gallons. 561,970 6,653	165,816 2,340	Total Plates:	227	32,070 91,361
Other Countries Total	573,342	1,812 169,968	New South Wales Other Countries	=	3,939 1,648
Stationery, excluding Paper and Ink (see also "Paper"): United Kingdom New South Wales Germany United States Other Countries		33,081 2,608 7,047 6,406 979	Total Tobacco: Unmanufactured: United Kingdom New South Wales Germany Holland United States Other Countries	Lbs. 19,413 29,871 44,287 38,355 2,125,828 8,864	96,948 1,248 1,081 3,027 2,966 74,938
Total		50,121	Total	2,266,618	83,433

QUANTITIES and VALUE of the PRINCIPAL ARTICLES (including BULLION and SPECIE) IMPORTED (by Sea and by Land) from VARIOUS COUNTRIES during the Year 1900-continued.

ARTICLES, AND COUNTRIES WHENCE IMPORTED.	Quantities.	Value.	ARTICLES, AND COUNTRIES WHENCE IMPORTED.	Quantities.	Value
Obacco—cont. Manufactured :	Lhs.	£.	Wood and Timber—cont. Undressed (excluding Pickets		£
United Kingdom Hong Kong	224,245 43,009	$16,159 \\ 2,310$	and Staves): India	Sup. Et. 440,389	0.020
New South Wales		1.297	New South Wales	1,701,551	9,230 12,054
United States	1,002,898	63,343	Queensland	586,096	8,620
Other Countries	18,312	1,474	Tasmania New Zealand	1,968.207 18,249,405	11,515 78,103
Total	1,309,542	84,583	Canada	1.148,115	4,175
			Sweden	864,471 6,146,658	5,825
Cigars :	Lbs.		United States Other Countries	115,671	58,051 1,003
Puital Kingdom	16 197	13,087		01 001 000	100 750
Hong Kong	33,491	5,928	Total	31.221,063	188,576
New South Wales Germany		4,038 7,522			~ ~~~~~~~~~~
Philippine Islands	30,514	4,399	Oregon timber:	Sup. Ft.	
United States Other Countries		33,657 4,531	Canada United States	6,989,266 12,387,067	41,982 70,789
			Other Countries	27,193	187
Total	168,150	73,162	Total	19,403,526	112,958
Cigarettes and Snuff:	Lbs.			·	
United Kingdom New South Wales	'	6,103 278	Woodenwares and Turnery:		
United States	17,975	6,756	United Kingdom		12,220
Other Countries	1,209	612	United States	1 <u></u>	20,441 4,429
Total	40,778	13,749	Other Countries		<u> </u>
· · · · · · · · · · · · · · · · · · ·	.=		Total		37,090
ools of Trade (excluding "Machine Tools") :	;		Wool:	. 	
United Kingdom	. ' —	27,381	In the Grease:	Lbs.	
New South Wales Germany		1,981 1,601	Western Australia South Australia	93,248 5,349,837	2,588 166,722
United States		25,355	New South Wales	47,258,263	1,315,118
Other Countries	. –	1,674	Queensland	3,147,692	96,173
Total	.	57,992	Tasmania Other Countries	1,062,977 31,620	40,959 1,469
			Total	56,943,637	1,623,029
Jmbrellas, and Umbrella	ı i				
Materials: United Kingdom	.	46,525	Scoured and Washed:	Lhs.	
Other Countries		2,859	South Australia	221,732	13,578
Total		48,884	Now South Wales Oneensland	4,212,226 985,394	217,968 63,057
10001		40,004	Tasmania	128,194	7,800
			Other Countries	36,804	2,250
Wine:	Gallons.	!	Total	5,581,350	301,048
United Kingdom New South Wales		, 14,696 2,222	10001		
Germany	. 3,812	2,580			
Belgium France	F 000	20,255 4,382	Woollens: Blankets:	1	
Other Countries	0.550	1,010	United Kingdom	_	22,351
m			Other Countries		930
Total	50,986	45,145	Total		23,287
Wood and Timber:	Sup. Ft.		Dress Goods (containing		1
Canada	. 2,573,191	8,492	wool):		Í
Sweden	644,684	2,926	United Kingdom	-	259,96
France	1,370,323 2,295	6,836 11	New South Wales Germany	_	9,258 14,455
		<u></u>	Belgium	_	3 899
Total	4,590,493	18,265	France Other Countries	_	12,290
			-		-[
Dressed:		[Tetal	-	300,517
Flooring, lining, shelving and weather boards:		Ì	Other Plan Goods .		
New Zealand		3,181	Other Piece Goods: United Kingdom		331,057
Sweden Norway	480,000	4,400	New South Wales	-	17,137
United States	26,641,389 689,528	200,759 6,507	Germany		11,28°
Other Communication	152,386	1,300	Other Countries	-	6,84

House of Commons Parliamentary Papers Online. Copyright (c) 2005 ProQuest Information and Learning Company. All rights reserved.

QUANTITIES and VALUE of the PRINCIPAL ARTICLES (including BULLION and SPECIE) IMPORTED (by Sea and by Land) from VARIOUS COUNTRIES during the Year 1900—continued.

. Articles, and Countries whence Imported.	Quantities.	Value,	Articles, and Countries whence Imported.	Quantities.	Value.
Bullion and Specie: Bullion: Gold: Western Australia South Australia New South Wales Queensland Tasmania Now Zealand	26,097 17,951 195	£ 752,991 95,486 70,561 652 145,946 198,620	Bullion and Specie—cont. Specie: Gold: New South Wales	_	£ 204,585
Total	204.710	1,264,256	United Kingdom New South Wales	=	59,600 3,432
Silver: United Kingdom South Australia New South Wales	11,784	146 1.651 575	Total Total Value of Principal	_	63,032
Total	10.000	2,872	AND OTHER ARTICLES IMPORTED BY SEA AND BY LAND. (a)	£18,3	01,811

⁽a) Including River traffic.

No. 28.—QUANTITIES and VALUE of the PRINCIPAL ARTICLES of DOMESTIC PRODUCE (including Bullion and Specie) Exported (by Sea and by Land) to various Countries during the Year 1900.

ARTICLES, AND COUNTRIES TO WHICH EXPORTED.	Quantities.	Value.	ARTICLES, AND COUNTLIES TO WHICH EXPORTED.	Quantities.	Value.
Agricultural Machinery and Implements: Western Australia New South Wales Queen-land Other Countries	= = =	£ 4,121 81,922 7,777 1,992	Bark: New South Wales Queensland New Zealand Germany Belgium Other Countries	Tons. 589 52 334 102 100 4	3,994 401 2,621 796 717 36
Total		95,812	Total	1,181	8,568
Apparel and Slops: Western Australia South Australia New South Wales Queensland Tasmania New Zealand Portuguese East Africa China Other Countries Total	- - - - - - - -	32,169 3,537 73,721 2,697 24,290 1,187 8,750 2,396 1,687	Beer, including Lager: New South Wales Philippine and Ladrone Islands. Other Countries	Gallons. 99,130 20,619 11,871	7,783 2,642 1,459
Bacon and Hams: Western Australia Now South Wales Natal Philippine and Ladrone Islands. Other Countries	Lbs. 1,849,286 155,460 103,272 64,191 33,265	55,806 4,942 2,780 1,837	Bicycles, Tricycles, &c.: Western Australia South Australia New South Wales Queensland Tasmania New Zealand	 	7,281 5,301 8,957 4,176 1,154 13,792
Total	2,205,474	66,406	Total		40,661

QUANTITIES and VALUE of the PRINCIPAL ARTICLES of DOMESTIC PRODUCE (including BULLION and Specie) Exported (by Sea and by Land) to various Countries during the Year 1900—continued.

ARTICLES, AND COUNTRIES TO WHICH EXPORTED.	Quantities.	Value.	ARTICLES, AND COUNTRIES TO WHICH EXPORTED.	Quantities.	Value.
Biscuits: Cape Colony Natal Western Australia New South Wales Queensland Fiji Other Countries	Lbs 81,164 837,351 837,646 230,478 78,169 539,140 600,132 3,224,080	£ 3,055 8,221 26,053 4,676 2,027 6,762 9,142 59,936	Flour and Meal: Flour: United Kingdom Cape Colony Natal Western Australia New South Wales Queensland Other Countries Total	Centals. \$9,852 \$6,621 212,368 12,791 53,050 136,990 45,994 637,666	£ 28,125 26,086 64,452 4,007 16,609 43,325 14,295
Boots and Shoes: Western Australia South Australia New South Wales Tasmania New Zealand Other Countries Total	Pairs. 51,226 7,003 140,651 38,394 10,281 495	12,699 1,734 31,378 9,531 2,967 154	Oatmeal: Western Australia South Australia New South Wales Queensland Other Countries	Centals, 4,771 1,500 3,730 1,423 192	3,481 1.141 2,851 992 165 8,633
Bran and Pollard: Cape Colony Natal India Western Australia New South Wales China Other Countries	Centals, 3,523 5,829 10,317 18,496 7,059 9,668 8,743	667 1,323 2,223 3,422 1,453 1,930 1,783	Fodder, Manufactured: Cape Colony Natal Queensland Other Countries Total	Tons, 3,033 6,209 536 790	18,190 36,271 3,207 4,683 62,351
Butter: United Kingdom Cape Colony Natal Straits Sottlements	Lbs. 26,185,679 2,694,405 1,980,990 198,844	985,973 111,897 85,228 6,898	Fruit: Bottled and Canned: Western Australia New South Wales Other British Possessions Other Countries Total	Doz. Pinte. 65,092 16,463 18,134 6,957	11,938 3,371 3,673 1,411 20,396
Hong Kong Wester: Australia South Australia New South Wales Tasmania Java Philippine and Ladrone Islands Other Countries	188,962 8,761,668 367,803 428,411 651,710 181,502 425,835	6,980 163,406 36,733 18,027 28,180 8,838 20,991	Dried: New South Wales Queensland Now Zealand Other Countries Total	Zhs, 401,383 179,365 220,630 57,082	7,102 3,779 3,047 1,848
Total Cheese: United Kingdom Natal Western Australia	2.bs. 122,049 151,975 308,080	3,051 3,375 7,504	Fresh: United Kingdom Now South Wales Tasmania Now Zealand Other Countries	Bushels, 6,487 103,466 6,218 7,176 12,113	2,656 20,157 2,158 2,281 4,231 31,483
New South Wales Other Countries Total	109,512 126,140 817,756	2,527 3,878 19,835	Furniture : Western Australia South Australia New South Wales		8,161 2,117 13,415
Drugs and Chemicals (excluding Acids and Alkalies): Western Australia South Australia New South Wales Queensland Other Australasian Colonies Java Other Countries	- - - - -	2,456 1,540 4,871 1,573 2,580 2,448 1,936	Tasmania Other Countries 'Total Grain: Maize: New South Wales Queensland Other Countries	Centals. 51,199 41,082 4,112	5,455 2,985 32,133
Total		17,404	Total	97,323	23,200

11541-1

QUANTITIES and VALUE of the PRINCIPAL ARTICLES of DOMESTIC PRODUCE (including BULLION and SPECIE), EXPORTED (by Sea and by Land) to VARIOUS COUNTRIES during the Year 1900—continued.

ARTICLES, AND COUNTRIES TO WHICH EXPORTED.	Quantities.	Value.	ARTICLES, AND COUNTRIES TO WHICH EXPORTED.	Quantities.	Value,
Grain—cont. Outs: Cape Colony Natal Hong Kong Western Australia New South Wales China Other Countries	Centals. 132,822 645,018 17,083 10,418 21,758 105,059 19,985	£ 35,597 172,116 5,338 3,136 5,262 30,971 5,479	Leather: United Kingdom Western Australia New South Wales New Zealand Other Australian Colonics Belgium Other Countries	Cwts. 51,644 717 7,720 1,032 832 2,913 776	£ 234,943 5,018 21,293 10,316 10,163 24,448 5,058
Total	952,143	257,899	Total	67,634	311,239
Wheat: United Kingdom Cape Colony Natal India Australian Colonies Spain Guann	Centals. 994,661 272,808 101,343 315,221 23,253 76,051 1,168,574	230,452 64,429 23,146 73,059 5,437 17,428 275,173	Leatherware: United Kingdom Australasian Colonies Total Live Stock: Horned Cattle: Natal		9,929
Other Countries Total	3,002,077	11,690 700,814	Western Australia South Australia New South Wales	675 2,256 18,383	6,274 14,545 69,512
Hay, Straw, and Chaff			Other Countries Total	23,100	2,016
(see also under: "Fodder"): Cape Colony Natal Now South Wales Queonsland Other Countries Total	76ns. 6,109 56,853 25,336 8,326 10,205 4,270	17,221 172,553 62,980 22,508 29,597 11,493	Horses: Cape Colony Natal India Straits Sottlements South Australia New South Wales	No. 1,465 3,888 3,928 418 140 1,540	28,355 65,502 63,277 5,350 7,097 37,654
Hides: South Australia Now South Wales Tasmania Other Countries	No. 1,477 3,751 2,748 579	1,221 2,414 3,476 258	Other Australusian Colonies Portuguese East Africa China Other Countries	176 778 768 321 13,422	7,250 15,560 15,390 4,950 250,585
Total	8,555	7,369	Sheep:	No.	
Ink: Printing: All Countries Writing: All Countries	_	215	Cape Colony Natal Western Australia South Australia New South Wales Queensland Tasmania Other Countries	2,363 7,433 16,129 30,736 73,552 852 11,142 392	1,789 5,971 15,548 18,449 46,431 1,819 9,726 497
			Total	142,599	100,263
Jams and Jellies: Cape Colony Natal Coylon Western Australia Now South Wales Other Countries	Lbs. 863,210 783,340 70,974 826,624 622,703 258,604	13,082 10,217 1,272 11,796 9,580 4,017	Machinery(including Steam Engines and Boilers): Western Australia South Australia Now South Wales Queensland Tasmania	=	42,996 11,326 45,361 8,720 10,940 38,675
Total	3,425,455	49,004	New Zealand Other Countries	<u> </u>	162,840
Jewellery: Western Australia South Australia New South Wales Tasmania Other Countries	=	2,318 3,366 7,960 3,051 3,170	Manures: Natal Western Australia Tasmania Other Countries	Tons, 919 1,189 1,335 434	4,496 4,512 6,680 3,186
Total	_	19,865	Total	3,877	19,174



QUANTITIES and VALUE of the PRINCIPAL ARTICLES of DOMESTIC PRODUCE (including BULLION and SPECIE) EXPORTED (by Sea and by Land) to VARIOUS COUNTRIES during the Year 1900—continued.

ARTICLES, AND COUNTRIES TO WHICH EXPORTED.	Quantities.	Value.	ARTICLES, AND COUNTRIES TO WHICH EXPORTED.	Quantities.	Value.
Meat: Frozen:	Centals. 76,882 3,624 5,422 3,119	£ 93,990 4,119 6,059 3,579	Skins—cont. Skeep (in the vood): United Kingdom Now South Wales France Other Countries	No. 446,327 51,315 193,401 19,488	£ 63,167 7,657 25,097 3,814
Total	89,017	107,747	Louit		
Rabbits and Hares: United Kingdom Other Countries	_	143,627 1,551	Spirits: Brandy: United Kingdom	Gallons, 24,997	5,825
Total	_	145,178	New South Wales Queensland New Zealand	25,003 8,995 12,216 3,192	10,260 3,817 4,979 1,168
Preserved (including Rabbits): United Kingdom Cape Colony Natal Western Australia Other Countries	Lbs 3,843,822 318,191 253,191 195,550 166,222	46,689 6,267 5,299 5,665 3,345	Total Stationery (excluding Puper and Ink):	74,403	26,079
Total	4,776,979	67,265	Western Australia South Australia New South Wales Queensland Tasmania New Zealand		6,449 2,600 15,019 4,291 4,107 2,699
Onions: Western Australia New South Wales Queensland Other Countries	Tons. 643 3,245 1,856 582	2,194 10,511 4,160 2,324	Other Countries		36,098
Total Paper: (a) New South Wales Other Australusian Colonies Other Countries	5,826 	5,022 4,618 221	Sugar: Refined: Western Australia Now South Wales Tasmania Now Zealand Other Countries	Cwts. 7,044 41,398 34,153 13,682 8,566	7,052 39,461 34,005 13,690 3,110
Total		10,761	Total	99,848	97,318
Potatoes: Unpe Colony Natal Western Australia New South Wales Queensland Other Countries Total	Tons. 258 1,755 2,071 8,275 1,472 350 9,176	1,022 5,933 5,931 9,437 3,613 904	Tallow: United Kingdom Australian Colonios France Other Countries Total	Tons. 7,126 1SS 285 143 7,742	159,255 3,658 6,800 3,184
Skins: Kangarov and Wallaby: New South Wales Other Countries	No. 17,664 4,299	1,545 224	Wine: United Kingdom Other Countries	Gallons. 359,867 15,216	42,546 5,027
Total	21,963	1,769	Total	375,088	47,578
Opossum: United Kingdom British Possessions Total	No. 187,620 6,867	5,477 351 5,828	Wool: In the grease: United Kingdom South Australia New South Wales Germany	Lhs. 51,017,811 1,031,259 255,130 4,199,933	1,965,600 31,939 10,819 165,766
Rabbit: United Kingdom Other Countries	No. 8,937,284 451,891	39,515 3,052	Bolgium France Italy United States Other Countries	3,149,746 12,449,644 53,070 1,969,764	125,361 474,327 2,898 92,415 910
Total	9,392,175	42,567	Total	74,155,167	2,870,068

11541-1

(a) Including cardboard, advertising matter, and bags.

F 5

QUANTITIES and VALUE of the PRINCIPAL ARTICLES of DOMESTIC PRODUCE (including BULLION and SPECIE) EXPORTED (by Sea and by Land) to VARIOUS COUNTRIES during the Year 1900 -continued.

ARTICLES, AND COUNTRIES TO WHICH EXPORTED.	Quantities.	Value.	ARTICLES, AND COUNTRIES TO WHICH ENPORTED.	Quantities.	Value.
Wool—cont. Scoared and Washed: United Kingdom New South Wales Germany Belgium France Other Countries	Lbs. 6,962,527 67,609 434,499 195,130 463,595 45,720 8,169,080	£ 464,551 4,063 34,199 12,696 34,018 3,109	B::ilion and Specie—cont. Specie: Gold: United Kingdom Cape Colony India Hong Kong South Australia New South Wales Tasmania New Zealand		983,649 750,000 455,000 550,000 56,312 5,000 1,103,000 14,000 120,000
Bullion and Specie: Bullion: Gold: India New South Wales	Ozs. 14,098 7,665 21,768	55,160 29,940 85,100	Total Total Value of Principal and other Articles of Domestic Produce Exported by Sea and by Land (including River Traffic).	£13,9	4,036,961 18,556

No. 29.—RATES and AMOUNT of CUSTOMS DUTIES levied on PRINCIPAL DUTIABLE ARTICLES IMPORTED during the Year 1900.

PRINCIPAL DUTIABLE	Artioles,	RATES OF DUTY LEVIED DURING THE YEAR 1900.	Amount Received.
IMPORT DUTH	ss.	1	
Agricultural Implements Apparel and Slops Beer and Ale	ad val ,, per gallon	15°/6 (except Reapers and Binders, Free). Corsets, 15°/6; Other: part, Free; part, 35°/6 (a). Draught, 10d.; Bettled: Lagor, 1s. 6d.; Other, 1s. 3d.	9,206 65,915 } 33,749
Bioycles, &c Boots and Shoes (b)	ad val.	Parts, Free; Other, 10%,	3,953 14,809
Bottles		Containing a reputed quart or less of spirits, wine, beer, or containing aerated or mineral waters, 6d. per doz.; containing an imperial quart or less of other liquid or substance, 3d. per doz. (f). Ink bottles 35% ad val.; others, cut, ombossed, &c. 2s dd. per valve foot, not cut, embossed, &c. 1s. per valve foot.	15,352
Candles Carpeting and Druggeting	per lb.		1,169 9,800
Cement	ner eut.	18,	7,630
Cocoa and Chocolate	per lb.	Raw Cocon, Free; Other and Chocolate, 3d.	5,414
Coffee	,,,	Raw, Free; Other, 3d. (When over 1s. per 1b. in value 25% ad val.; Other	1,485
Confectionery		2d, per 1h.	6,393
Earthenware, Chinaware and I		Part, 8d. per cubic foot (c); part, 15% ad val.	13,800
Explosives— Dynamite, Gelat lignite, &c	ine, Ge- { per lb.	Blasting Powder, Free ; Other, 1d.	3,827
Fancy Goods	ad val.	10%	9,119
Feathers	,,	Ornamental, 25° C; Others, Free.	5,548
Fish, Preserved Salted	per lb.	2d. 5s.	23,609 1,638
Fruit, Dried	per ew.	727	43,897
" Fresh (d)	per bushel	Oranges and Lemons, 9d.; Other, 1s. 6d.	9,723
Furniture	ad val,	30%	10,766
Hassware (excluding bottles)		Cut, engraved, &c., 2s. 6d. per vubic foot; Uncut, &c., 1s. per oubic foot; Other, 25% ad val.	12,972
Gloves (kid or leather)	ad ral.	20%	15,395
Grain-Rice, dressed (c)	per cental	6s.; if dressed in bond, 4s.	18,461

⁽a) Being wholly or partly made up from materials containing wool, or from silk.
(b) Children's, sizes 0 to 3, and gum and indin-rubber boots, Free.
(c) Being brown ware, yellow or cane ware. Rockingham ware, C.C. chambers, C.C. baker's, C.C. pudding bowls,
C.C. jellies, brown or cane or fireday medical and sanitary ware, flower pots, and saucers.
(d) Bananas, guavas, mangoes, olives, pineapples, custard and paw paw apples, and Japanese date plums (persimmons), Free.
(e) If imported into any bonded warehouse and manufactured into starch therein, Free.
(f) If containing one iluid dram or less of liquid or other substance, Free.

171

RATES and AMOUNT of CUSTOMS DUTIES levied on PRINCIPAL DUTIABLE ARTICLES IMPORTED during the Year 1900—continued.

Principal Duviable Article	s.	RATES OF DUTY LEVIED DURING THE YEAR 1900.	AMOUNT RECEIVED.
IMPORT DUTIES-cont.			£
Hats, Caps and Bonnets		{ Part, 25%, ad ral.; part, 35%, ad ral; part, 8s. to 60s. per dozen.	17,696
Норз	. per lh.) Sd	12,190
Hosiery	. ad ral.	Woollen or Silk, 25%; Other, Free. { For trunks and grindery, Free; horseshoe, 14s.;	25,448
fron and Steel—Nails	per cut.	Other. 7s. 6d.	2,603
	. per ton	3/.	2,892
" Wire, Barbed Jewellery (See also "Watches") …	. ,,	Rings (gold), 4x. per dut.; Other, 20% ad val.	9,506
Leatherware	. ad val.	30%	6,152
Live Stock—Horned Cattle (including) Calves)	- each	30×.	10,674
Sheep	. ,,	2*.	38,365
Machinery: (a) Engines and Boilers	, ad ral,	Partable Engines 150/ . Other 200/	5,388
Other		Portable Engines. 15°/o: Other, 30°/o Part, 25°/o; part, Free.	16,074
Machine Tools	• ;•	26°) 25°/	5,689
Medicines, Patent	• ,,	(Pianofortes, Upright, 5l. each : Grand, 15l. each :	12,529
Musical Instruments (h)	. –	Harmoniums and Cabinet Organs, 3l. each; Pipe Organs and parts thereof. 25°l. ud.rd.: Other, Free	28,559
Oil and other Flooreloths Oil, Linseed (in bulk) v	. ad val. or gallon	15°/, 6d. (when in bottles, 6d. to 12s. per doz. bottles).	16,242 6,493
	. per lb.	ן צטא.	7,956
	. ad val.	(25% (Door handles, locks, harness mountings, &c. Free.)	} 15,377
Salt	. per ton	20x, (c)	7,498
	ad val.	(If containing not more than 10% of Silk, Free:	48,175
loap	, per lb.	otherwise, 15%, Perfumed, 4d; common, 2d.	5,172
spirits (except Perfumed and Me-)	per gallon	} 12x.	440,480
Stationery (d)	. –	Paper, out, 2d. per lb.: Ink, coloured printing, 6d. per lb., writing, 10% ad val.; Other: part, Free; part, 20% ad val.; part, 35% ad val. Cane, refined in bond, 5x, 9d.; other cane, 6x,;	9,527
Sugar, Raw and Refined	per out.	Cane, refined in bond, 5*. 9d.; other cane, 6*.; Beet and other sugar, 12*.	316,238
" Glucose and Molasses	. "	Molasses, unrefined, 2s.; Other, 6s. (1)	10,785
rea	. për lh.	3d.	128.328
Fobacco—Manufactured and Snuff	. ,,	3s. 1s.	112,271 87,164
" Cigars	. ,,	Gr.	33,329
" Cigarettes Vatches and Clocks	. ad val.	6x. 1.5%	5,672 3,005
Vine	er gallon	15%. Sparkling, 12%.; Other, 8%.	17,610
Wood and Timber : Boards (Flooring, Lining, Shelving,)		,	
and Weather) (ner 100 xup. feet	} 1*. 6d.	21,210
Oregon:		-	5
Of sizes less than 7 inches by 24 1 inches	"	4	
7 inches by 21 inches and upwards,)			13,842
and less than 12 inches by 6 inches	"	2κ .	
12 inches by 6 inches and upwards		For vehicles, 30% ; Other, 25% (g)	IJ ,
Voodenware Voollens :	. ad val.	For vehicles, 30% ; Other, 25% (g)	8,351
Flannels, Shirtings, and Piece Goods)		15°/ _o or 25°/ _o	\$2,855
(not made up) (a) ("	10 lo of 20 lo	02,000
Blankets, grey or coloured, but not) of white body, and Blankets the		150/	o con
invoice value of which is 1s. per lb. ("	15%,	2,806
or under }		Printers' blankets, Free; Other, 25%	2,313
Other Blankets and Rugs	• 17	1 2 2 2 2 2 2 2 2 2 2 2 2 2 2 2 2 2 2 2	, , , , , , , , , , , , , , , , , , , ,
Other Blankets and Rugs	• 11	76	

Note.—There was an Export Duty of 3l, per ton leviable on scrap iron, but nothing was collected during 1900.

F 6

Note.—There was an Export Duty of 3l. per ton leviable on scrap iron, but nothing was collected during 1900.

(a) Traction Engines, Machines and Machinery for Carding, Spinning, Weaving, Button-making, Eyeletting, Knitting, Sheep-shearing, Stitching, Printing, Sewing, Paper, &c. making, and Mine Ventilating (Blowers); also Agricultural and Telegraphio Machinery; Centrifugal Cream Separators and Dairy Refrigerators and Separators, Free. (The exemption of the machines does not apply to the motive power thereof.)

(b) Pianoforto actions, made up, 25°/_c ad val. Action work in separate pieces, including rails and keys, Free.

(c) Proun rock salt, Free.

(d) Pens and holders, pencils, slates, printing ink (black), and uncut writing paper, Free.

(e) Dress Goods, containing wool, Free.

(f) Molasses to be refined in bond 5x. per cwt.

(g) Billiard balls in the rough, engravers' boxwood, shafts and poles in the rough, ash oars, elm_hubs, buckets, also heels for boots, Free.

No. 30.—QUANTITY and VALUE of GOLD RECEIVED and ISSUED at the MELBOURNE BRANCH of the ROYAL MINT during the Year 1900.

	Gold Re	CEIVED FOR (COINAGE.			Gord	Issued.	
	Country of	Production.		Value at £3 17s. 10}d.		Half	Bullion,	M-4-3 37-3
Victoria.	Western Australia.	Other Countries.	Total.	per oz. standard.	Sovereigns.	Sovereigns.		Total Value,
Ozs. 795,721	Ozs. 222,319	Ozs. 140,611	Ozs. 1,158,651	£ 4,485,955	No. 4,305,904	No. 112,920	£ 122,291	£ 4,484,655

No. 31.—AMOUNT of the LIABILITIES and ASSETS of the BANKS (in respect of their Transactions within the COLONY) for the Quarter ended 31st December, 1900, and AMOUNT of CAPITAL and PROFITS at the last DECLARATION of DIVIDENDS.

	ITEMS.		AMOUNT.
			Liabilities.
Notes in Circulatio Bills in Circulatior Balances due to otl Deposits not bearin ,, bearing In	ner Banks		963,447 122,620 171,219 12,264,985 18,373,300
	*	•	Assets.
Coin Bullion Landed and other Notes and Bills of Balances due from Notes and Bills di to the Banks.	Property other Banks	 I other Debts due	7,352,135 425,721 2,800,419 328,006 287,114 30,612,533
			CAPITAL AND PROFITS.
Capital paid up . Amount of last Di Reserved Profits at	vidend ter declaration of Dividend		18,825,582 337,494 3,804,836

No. 32.—Amount Deposited in and Withdrawn from Trustee Savings Banks during the Year ended 30th June, 1900, with the Number of Accounts Remaining Open and the Amount Standing to the Credit of Depositors at the end of that Year.

		AMOUNT						
Number of Accounts remaining open on 30th June, 1900.	Deposited during the Year.	Withdrawn during the Year.	Standing to Credit of Depositors at end of Year, including accrued interest.					
375,070	£ 5,379,520	£ 4,972,575	£ 9,110,793					

16 :

No. 33.—Number of Friendly Societies in Victoria, Number of Members thereof, Amount to Credit of their Funds, and Amount of Investments, at the end of the Year 1900, with the Income and Expenditure of the Societies during that Year.

		-					1900.
Number of Societies							29
Number of Branches	•••	•••	•••	•••	•••		1,111
Number of Benefit Members	•••	•••	•••	•••	•••		97,937
Income:							£
Sick and Funeral Fund	•••					!	203,569
Medical and Management			•••	•••			164,849
Other Funds	•••	•••	•••	•••	•••		2,520
Total Incom	E		•••				370,938
Expenditure: Sick and Funeral Fund— Sick Pay Funeral Donations						:::	106,541 24,802
Medical and Management	 Fund-		•••	,			19,883
Medical Attendance a	nd Me	dicine	•••	•••	•••		100,706
Management	•••	•••	•••	•••	•••	••• }	51,041
Other Expenses	•••	•••	•••	•••	•••		10,187
Other Funds	•••	•••	•••	•••	•••		1,675
Total Expen	DITUI	RE	•••				314,835
Amount to Credit of :						-	
Sick and Funeral Fund	 .	•••	•••	•••	•••		1,218,527
Medical and Management	Fund		•••	•••	•••	•••	48,541
Other Funds	•••	•••	•••	•••	•••]	49,302
Тотаь	•••		•••		•••		1,316,370
Investments:	and i	n daha	nturo	a and l	hanlest		1,067,610
At Interest (on mortgage, In Halls and other Freeho	117	u uebe	moure	o unu i	ounks)	•••	143,995

Note.—In addition there were 5 Women's Friendly Societies in 1900, with a capital of £1,795, at the end of the Year.

No. 34.-Number of Letters, Newspapers, Parcels, &c. Posted and Received during the Year 1900.

			Litte	RS AND POST	CARDS.	PACKETS	Newspapers.	PARGELS
_	_		Ordinary. •	Registered.	Total.	(Ordinary). (a)	MENSPAPERS.	I Anomis
		 			I	POSTED.		
Inland (b)	•••	 •••	No. 61,649,802	No. 813,416	No. 62,463,218	No. 8,850,331	No. 18,265,949	No. 200,115
Inter-Colonial (c)	•••	 •••	8,654,786	206,142	3,860,928	1,672,674	6,300,264	51,141
International (0)	•••	 	1,202,094	36,966	1,239,060	402,984	1,196,376	7,326
	Total	 	66,506,682	1,056,524	67,563,206	10,925,989	20,762,589	258,582
			*		R	EOEIVED.		
Inter-Colonial		 	5,809,707	109,029	5,418,736	644,293	1,821,907	21,981
International	•••	 •••	1,266,240	43,022	1,309,262	333,939	2,881,846	17,789
	Total	 •••	6,575,947	152,051	6,727,998	978,232	4,703,753	39,770

(a) Including printed matter, commercial papers, and samples of merchandise.
(b) Including Inter-Colonial and International letters, &c. posted at suburban and country post offices.
(c) Numbers posted in the General Post Office and subsidiary pillar boxes only.

F 7

No. 35.—Number of Post and Money Order Offices, and Number and Amount of Money Orders Issued and Paid, and of Postal Notes Paid, during the Year 1900.

Numbi	ER OF		Money	Orders		Postal	Notes
Post	Money	ł	JED,	PA	AID.	PA	ID,
OFFICES.	Order Offices.	Number.	Amount.	Number,	Amount.	Number.	Amount. (a)
1,632(b)	462	223,566	£ 675,982	287,219	£ 961,270	1,259,416	£ 488,610

 ⁽a) Exclusive of the value of stamps affixed to notes paid in Victoria, amounting to £4,567.
 (b) And 21 travelling offices, in addition.

No. 36.—Number of State Telegraph and Telephone Stations, Length of Line and of Wire in Operation, Number of Telegrams Transmitted, and Amount of Net Telegraph Réceipts during the Year 1900.

	Number of		LENG	тн ог	Telegrams	1	
	ors. (a)	LINI	E. (a)	Wir	E. (a)	TRANSMITTED (excluding unpaid railway	NET TELEGRAPH RECEIPTS.
Telegraph.	Telephone.	Telegraph.	Telephone.	Telegraph.	Telephone.	messages).	
	i.	Miles.	Miles.	Miles.	Miles.	No.	£
610	184	6,772	1,085	15,553	18,383	1,993,009	104,609

⁽a) Inclusive of Telegraphs and Telephones under the control of the Railway Department.

No. 37.—STATISTICS of STATE RAILWAYS for the Year ended 30th June, 1900.

-							1899-1900.
Length of Line open at end of Ye	ar	•••		•••		Miles	3,209
Passengers carried						.Yo.	49,332,899
1 ~ 1 " 1 + 1 ~ 1 1 1 1		•••	•••	•••	•••	Tons	2,998,303
1 111 1 11 11				•		Miles	10,107,549
T		•••	•••				5x. 11.83d.
Working expenses per train-mile	(includin	g pensi	ons and	l gratu	iities)		3s. 9·17d.
						i	
RECEIPTS:						£	1,469,910
O - 1 - 1 T ! Ot1-		•••	•••	•••	•••	£	1,555,252
, Goods and Live Stock .		•••	•••	•••	•••		1,000,202
TOTAL RECEIPTS .		•••	•••	•••	•••	Ľ	3,025,162
EXPENDITURE:	•						
Maintenance of Way and Wo	rks				.,.	3.	498,459
T						Ē	587,340
Carriage and Waggon Repair		•••	•••	•••	•••	£	112,639
Traffic Charges	.,	•••	•••	•••	•••	J,	564,908
		•••	•••	•••	•••	£	57,093
	•••	•••	• • •,	•••	•••	Ü,	6,862
Pensions and Gratuities .	•••	•;•	•••	•••	•••	£.	95,239
TOTAL WORKING EX	PENSES	•••	•••	•••		.e	1,902,540
NET EARNINGS .	••••	•••	•••	:···	•••	£	1,122,622
Rolling Stock :							
Thomas in						No.	519
Coaching		•••	•••	•••	•••	"	1,129
Merchardise		•••	•••	•••	•••	"	9,065
Vans and Sundries						"	501

Note.-There are no Private railways in the State.

No. 38.—EXTENT of CROWN LANDS ALIENATED by GRANT or SALE, and AMOUNT REALIZED therefrom, during the Year 1900, and TOTAL EXTENT ALIENATED and remaining UNALIENATED at the end of that Year.

 EXTENT AL	IENATED. (a)			TOTAL EXTENT	!	
GRANTED WITHOUT PUROHASE.	Sold.	Amount Realized. (a)	AVERAGE PRICE PER ACRE.	ALIENATED UP TO END OF YEAR,	UNALIENATED.	
Acres.	Acres. 494,694	£ 526,650	£ x. d.	Acres. 19,689,359	Acres. 36,556,401	

⁽a) The acreage shows the extent of land finally alienated in the year, and the amount realized is the sum for which the land was originally sold. A large proportion of the land, however, had been selected and partly paid for in previous years.

No. 39 .- EXTENT of CROWN LANDS LEASED or LICENSED for PASTORAL OCCUPATION on the 31st December, 1900, and AMOUNT of RENT PAYABLE thereon in that Year.

Химв	ER OF	EXTENT	OF LAND.	RENT P	AXABLE.
Leases.	Licenses,	Leased.	Licensed.	Leases.	Licenses.
5,654 .	9,253	Acres. 9,315,189	Aeres. 7.935,811	£ 19,117	£ 24,008

No. 40.—Number of Cultivated Holdings and Extent of Land under Cultivation, with Acreage under the Principal Crops, and Produce thereof, in the Year ended 1st March, 1901.

Number of	EXTENT OF LAND		ACREAGE OF LAND UNDER VARIOUS GROPS.									
CULTI- VATED HOLDINGS.	UNDER CULTIVA- TION.	Wheat.	Maize,	BARLEY.	OATS.	Pota- toes.	HAY.	GREEN FORAGE. (")	Vines.	IN FALLOW.		
Not	Acres.	Acres. 2,017,321	Agres. 9,389	Aores. 58,853	Acres. 362,689	Aeres. 38,477	Acres. 502,105	Aores. 226,871	Acres. 30,634	Acros. 602,870		
				Produce	of Vario	Js Crops.						
WHEAT		Maize.	BARL	ey.	Oats.	Por	PATOES.	IIAN	:	WINE.		
Bushels 17,847,3		Bushels, 604,180	Bush-	1	Bushels. 9,582,332		Pons. 23,126	Ton 677,7		Gallons, 2,578,187		

⁽a) Including artificial grasses in connexion with cultivated holdings. The whole area under permanent artificial grasses was not ascertained.

No. 41.—NUMBER of each kind of LIVE STOCK according to the Census taken on 31st March, 1901.

;	Horses,	HORNED CATTLE.	Sheep.	Pigs.
•	No. 392,237	No.	No. 10,841,790	No. 350,870

No. —42.NUMBER and AMOUNT of MORTGAGES on LAND and LIVE STOCK, and of LIENS on WOOL and CROPS, and NUMBER and AMOUNT of RELEASES of the same REGISTERED during the Year 1900.

			Mortgages .	AND LIENS RI	EGISTERED.				
	On Land.		On Live	Ѕтоск.	0 % 7	Woor.	On Crops.		
Number Registered.	Number in which the amount was stated.	Amount stated.	Number.	Amount.(a)	Number.	Amount.(a)	Number.	Amount,(a)	
6,927	6,484	£ 5,300,951	641	£ 90,327	283	£ 116,057	971	£ 145,485	
			Rele	ASES REGISTE	RED.				
5,783	5,032	£ 4,867,113	71	≨ 28,467		Cannot k	oe given.	- more and the angular	

⁽a) These figures are incomplete, the full amounts secured and released not always being stated.

No. 43.—Principal Manufactories, Works, &c., and Number of Workpeople Employed therein, during the Year 1900.

Description of Manufactory.	FACTORIES, &c.	Workpeople Employed (including Overseers and Clerks).
Books and Stationery: Account Book Manufactories and Manufacturing Stationers Printing and Lithographic Establishments	No. 13 202	No. 1,146 4,546
Arms, Ammunition, &c. : Dynamite, &c., Ammunition, Freworks and Fuse Manufactories	4	262
Muchines, Tools, and Implements: Agricultural Implement Manufactories	55 8 172 30	1,361 42 5,948 555
Carriages and Harness: Coach, Waggon, &c. Manufactories Saddle, Harness and Whip Manufactories	186 50 8	2,194 520 1,593
Ships and Boats: Ship and Boat Builders	3 6	20 211
Lime and Cement Works	11	260
Furniture: Bedstead, Bedding and Upholstery, &c. Manufactories Cabinet Works (including Billiard Table Makers)	24 59	439 987
Chemicals: Chemical and Gum-refining Works Dye Works Ink, Glue, Blacking, Blue, Washing Powder, &c. Manufactories Salt Works	22 2 16 5	369 74 305 128

PRINCIPAL MANUFACTORIES, WORKS, &c., and NUMBER of WORKPEOPLE EMPLOYED therein, during the Year 1900—continued.

	Descr	IPTION O	or Manur	ACTORY.				FACTORIES, &c.	Workpeople Employed (including Overseers and Clerks).
Textile Fabric Woollen M		•••		•••				No. 9	No. 1,026
Dress :									
Boot and S Clothing, T	hoe Manu	factories	Factorios	•••	•••	•••	•••	108 214	5,113 6,355
Hat and Ca							•••	25	1,151
Fibrous Mater Rope, Twir		ag and Sa	ck Manufa	octories		•••		9	493
Animal Food Butter, Bu Bacon Cur	tterine an			eserving	 Estab	 lishme	 nts	213 39	1,091 923
Vegetable Foo									20
Biscuit Ma Confection					•••	•••	•••	4 16	896 800
Flour Mill	s	•••			•••	•••	•••	73	890
Maizena, O Jam, Sauce	atmeal, M e. Vinegar	acaroni, and Pick	Arrowroot de Manuf	and Star actories	ch M	anufact 	ories	8 23	415 2,004
Sugar and	Treacle R	efineries					•••	2	321
Drinks and St			Y ·		•			107	1074
Aërated W Breweries					ks	•••	•••	127 (a)50	1,354 (a)1,180
Coffee, Chi	cory, Coco				•			111	243
Malthouses Distilleries		e No. 45 f	or details)	•••	•••	•••	•••	17 9	129 146
Tobacco, O						•••	•••	14	1,197
Animal Matte									
Boiling-do Soap and C	wn, Tallov Landle Wo	w-renderi: rks	ng Establis	snments	•••	•••	•••	17 22	77 441
Tanneries,	Fellmong	eries, and	Wool-was			ments	•••	98	2,043
Bone Mills Brush and				•••	•••	•••	•••	17 12	150 255
Vegetable Ma	tters:								
Chaff-cutti Cooperage					•••	•••	•••	169 21	1,000 149
Paper and	Strawboa	rd Manuf		•••		•••	•••	3	215
Saw Mills,	Moulding	z, Joinery	, &c. Work	ts	•••	•••	•••	166	3,670
Gas Works					• *.		•••	46	658
Stone, Clay, E	arthenwa	re, and G	lass :						
Glass and Stone and Works.	Asbestos V Marble S	vorks Sawing, P	olishing a	nd Monu	mente	al and l	Filter	9 2 9	579 383
Brickyards	and Pott	ories			•••	•••	•••	98	1,439
Water : Ice Manufa	ctories	•••				•••	•••	10	78
Gold, Silver, a Electro-pla Jeweller	and Precionating and s (Manuf	l Gold	beating	Works—	-Golds	miths	and	46	572
Metals other t Sheet Iron	han Gold	or Silver	; n Works					42	755

(a) Incomplete. So note to Table No. 44.

No. 44.—Total Number of Breweries and of Workpeople Employed therein, Amount of Material Used, and Quantity of Beer Produced, in each of the Years 1899 and 1900.

Year.	Breweries.	Workpeople	M	Materials Used.					
I EAR.		EMPLOYED.	Sugar.	Malt.	Hops.	PRODUCED.			
1899 1900	No. 52 50	No. 1,143 1,096	Cwts. 109,744 111,807	Bushels, 594,601 597,882	Lbs. 676,386 648,418	Gallons. 15,311,957 16,156,826			

Note.—The figures are exclusive of a few small breweries (number not stated) in which were produced 14,332 gallons of beer in 1899, and 5,724 gallons in 1900.

No. 45.—Total Number of Distilleries and of Workpeople Employed therein, Amount of Material Used, and Quantities of various kinds of Spirits Made, in each of the Years 1899 and 1900.

	Work-		MATERI	als Usei).		Spirits	MADE.	
Distil- Leries.	PEOPLE EM- PLOYED.	Wine.	Malt.	Other Grain.	Sugar and Molasses.	Brandy.	Whiskey.	Other.	Total.
No. . 9	No. 134 143	Galls. 160,798 160,301	Bushels. 84,558 91,223	Bushels. 3,241 6,071	Tons. 2,386 2,077	Pf. Galls. 190,810 39,008	Pf. Galls. 49,671 71,415	Pf. Galls. 174,236 213,592	Pf. Galls. (a)414,717 (b)324,015
	No.	DISTILLERIES. PEOPLE EMPLOYED. No. No. 134	DISTIL- LERIES. PEOPLE EM- PLOYED. Wine. 	WORK-PEOPLE EM-PLOYED. Wine. Malt.	DISTIL- LERIES. PEOPLE EM- PLOYED. Wine. Malt. Other Grain. No. No. Galls. Bushels. Bushels. 9 134 160,798 84,558 3,241	DISTILLERIES. PEOPLE EMPLOYED. Wine. Wine. Malt. Other Grain. Sugar and Molasses. No. No. Galls. Bushels. Bushels. 7 Tons. 134 160,798 84,558 3,241 2,386	WORK-PEOPLE Wine. Malt. Other Grain. Sugar and Molasses.	WORK-PEOPLE	WORK-PEOPLE

(a) Exclusive of spirits distilled by vine-growers, amounting to 42,625 pf. gallons, (b) " " " " " " 30,554 ",

No. 46.—ESTIMATED NUMBER of MINERS EMPLOYED at the GOLD FIELDS during the Quarter ended 31st December, 1900, and ESTIMATED QUANTITY of GOLD PRODUCED, during the Year 1900.

Estima	TED NUMBER OF MI	NERS.	ESTIMATED	QUANTITY OF GOL	D PRODUCED.
Alluvial.	Quartz.	Totai	Alluvial.	Quartz.	Тотаь.
12,836	16,199	29,035	Cannot	be given.	Ozs. 807,407

No. 47.—Lowest and Highest PRICES of GOLD per Ounce in the several MINING DISTRICTS during the Quarter ended 31st December, 1900.

1	Distr	icts.				3		END	TER ED JEMI		•
						£	s. d		£	¥.	d.
Ballarat	•••	•••	•••	•••		8 18	5 0	to	4	3	6
Beechworth	•••	•••	•••	•••		3 (,,	4	3	0
Bendigo	• • •	•••	•••	***	• • •	3 10		,,	4	8	6
Maryborough	•••	•••	•••	•••	•••	2 16		"	4	2	6
Castlemaine	•••	•••	•••	•••		3 17		,,	4	3	0
Ararat and Stawell	•••	***	•••	•••		3 12			-1	3	0
Gippsland	•••	•••	•••	•••		3 (0 (11	4	2	0



No. 48.—QUANTITY and VALUE of METALS (other than GOLD (a)) and MINERALS raised during the Year 1900.

NAME OF METAL OR MINERAL.	QUANTITY.	VALUE.	VALUE.
Black Coal (h) 1	Ozs. 58,163 fons 211,596	£ 7,270 101,599 5,017	7,270 101,599

(a) For gold statistics, see Tables Nos. 46 and 47.
(b) There were 943 persons employed in the Collieries in 1900, of whom 502 were miners.

No. 49.—Average Wholesale and Retail Prices of various Articles in Melbourne during the Year 1900.

•	ARTI	CLES.				Average Prices.
	The state of the s					Wholesale Prices.
Wheaten Flour		ty			per Ton	67. to 62. 10s.
Catile, Fat Bul		•••	•••	••• /	por Head	5l. to 17l.
Cow		•••	•••	•••	12	2l. 15s. to 12l. 17s. 6d.
Horses, Draugh	15		•••	•••	**	14 <i>l</i> . to 45 <i>l</i> . 16 <i>l</i> . to 42 <i>l</i> .
Chan Est	carrying H	iacks	•••	•••	12	7s, 6d, to 25s.
Sheep, Fat		•••	•••	•••	**	78, 00, to 258,
						RETAIL PRICES.
Fowls		•••		pe	er Couple	3x. to 7s
Butter		•••			per Lb,	8d. to 1s. 2d.
Cheese			•••	•••	- ,,	4d. to 10d.
Milk		•••	•••]	oer Quart	3d, to 5d,
Beef		•••	•••	•••	per Lb.	1d. to \$\frac{1}{2}d.
Mutton		•••	•••	•••	,,	2d. to 5d.
Pork	•••	•••	•••	•••	1)	4d. to 81d.
Bacon		•••	•••	•••	11	5d. to 10d.
Ham	•••	•••	•••	•••	,,	8d. to 1s.
Coffee, pure		•••	•••	•••	11	1s. 6d. to 1s. 8d.
Rice		•••	•••	•••	,•	21d. to 21d.
Tea		•••	•••	•••	,,	1s. to 2s. 3d.
Sugar, refined	•••	•••	•••	•••))	2 <u>1</u> d.
Salt, ordinary	•••	•••	•••	•••	"	₹₫.
Potatoes		•••	•••		per Cut.	1s. to Ss.
Cabbages Spirits :	•••	•••	•••	?	er Dozen	3d. to 5s.
Brandy			ner	Remite	ed Quart	5s, to 6s, 6d,
Whiskey			1.0.	-		3s. 6d. to 6s. 6d.
Ale:	•••	•••		"		
English		per D	ozen I	rpute	d Quarts	9s. to 11s. 6d.
Colonial		•		,,	*	4s. 6d. to 5s. 6d.
Wine, Colonial	•••			"		10s. 6d. to 11. 10s.
Tobacco:						
Imported		•••	•••		per Lb.	4s. 10d. to 6s. 6d.
Colonial					1 ,,	3s. 2d. to 4s. 10d.

No. 50.—AVERAGE PRICES of AGRICULTURAL PRODUCE in February and March, &c., of the Year 1900.

						POTATOES.		
	WHEAT.	Oats.	BARLEY (Malting).	Maize.	Hay,	Early Crop. (February-March.)	Main Grop. (After March.)	
•	Per Bushel. *. d. (a)2 5	Per Bushel. s. d. 2 1	Per Bushel. x. d. 3 2½	#er Bushel. s. d. 2 44	Per Ton. £ s. d. 2 0 9	Per Ton. £ s. d 2 1 11	Per Ton. £ s. d. 1 6 11	

(a) The average price in the principal wheat-growing counties was 2s, $4\frac{1}{3}d$, per bushel.

No. 51.—RATES of WAGES PAID in MELBOURNE (a) for VARIOUS DESCRIPTIONS of LABOUR during the Year 1900.

[Extracted from Part 2 (Interchange) of the Statistical Register of Victoria, 1900.]

Description of Labour.		R	ATES OF WAGE	s.
DESCRIPTION OF HABOUR,		Maximum.	Minimum.	Ordinary Rate.
Agricultural: Farm Labourers, with Rations Ploughmen. , ,	•	s. d. 15 0 20 0	s. d. 12 6 15 0	s. d. 12 6 15 0
Pastoral: Stock-keepers, with Rations General Work on Stations (Labourers), with Rations Sheepwashers, with Rations Shearers, with Rations	. Per Week	60 <i>l</i> . 20 0 25 0 15 0	507. 15 0 15 0 13 0	55 <i>l.</i> 17 6 20 0 14 0
Servants: Married Couples (b), with Board and Lodging Men Cooks (b), with Rations Grooms, with Board and Lodging	. per Annum . per Week	65 <i>l</i> . 20 0 30 0 30 0	52 <i>l</i> . 15 0 17 6	52 <i>l</i> . 17 6 25 0 25 0
General Servants "	per Annum per Week	361. 407. 401. 30 0	26 <i>l</i> . 26 <i>l</i> . 20 <i>l</i> . 15 0	30 <i>l</i> . 36 <i>l</i> . 30 <i>l</i> . 20 0
Laundresses " " Trades: Printers: Compositors	. per Week	52 <i>l</i> . 60 0 60 0	367. 52 0 52 0	40 <i>l</i> . 52 0 52 0
Machinists	·	72 0 70 0 25 0 60 0	52 0 40 0 12 0 25 0	52 0 50 0 15 0 40 0
Fitters and Turners	per Day " ",	11 0 10 0 9 4 8 0	9 0 8 0 8 0 7 0	9 6 8 0 8 0 7 0
Bricklayers Carpenters Blacksmiths Stonebreakers	", . per Cub. Yard	9 0 9 0 12 0 3 0	3 6 8 3 10 0 1 0 6 0	8 6 8 3 10 0 2 0 7 0
Quarrymen	,, . per Month	8 0 7 0 90 0	6 0	90 0
Steamers "	• 3)	เอบ บ		120 0

No. 52.—Abstract of Meteorological Observations taken at Melbourne (91 feet above sea-level) during the Year 1900.

	Mon	PHT		Temper.	ATURE OF THE THE SHADE.	AIR IN	MEAN HUMIDITY (complete Satura-	Rainfall,	
	111011			Absolute Maximum.	Absolute Minimum.	Mean.	tion = 100).		
January February March April May June July August September October November December				 Deg. Fahr. 106·7 104·0 89·8 74·0 78·5 67·5 64·8 61·9 75·0 86·1 97·5 104·8	Deg. Fahr. 47.0 47.0 45.6 39.6 38.5 36.4 30.2 35.9 35.9 38.1 40.4 45.6	Deg. Fahr. 68-3 65-9 65-9 62-1 54-6 52-2 49-9 47-3 48-1 50-6 55-50 58-3 63-1	Per Cont. 62 62 60 84 86 81 81 77 81 71 70 65	Inches. 3:80 0:46 3:95 4:97 3:83 1:76 1:07 2:34 2:91 1:28 1:04	
For	THE	YEAR	•••	 106.7	30.2	56:3	74	28.09	

Note.—In cases where "rations" are found, sleeping accommodation is also provided, but not bedding, &c.

(a) The wages quoted for rural occupations, such as farm and station servants, shearers, &c., apply to engagements made in Melbourne.

(b) Employed on farms.

AUSTRALIA: -- SOUTH AUSTRALIA.

No. 1.—Area, and Population of each Sex according to the Census taken in each of the Years 1891 and 1901.

				Porul	ATION.	,	
Area.	Particulars.	Accord	ling to Census o	f 1891.	Accord	ing to Census of	1901.
	j ;	Males.	Females.	TOTAL.	Males.	Females.	Тотаь.
Sq. miles, 380,070	Total Population (except Shipping and Aborigines).	157,759	152,667	310,426	176,799	177,202	354,001
	Shipping (a) Aborigines	4,482 1,661	625	5,107 3,131	4,014 2,007	493 1,881	4,507 3,888

Note.—The total population of Adelaide and Suburbs at the Census of 1901 was 162,261 (76,689 males and 85.572 females).

(a) Inclusive of the Northern Territory—the other particulars in the Table are exclusive of the Northern Territory.

No. 2.—Number of Births and Deaths of each Sex, and of Marriages, Registered during the Year 1900.

	BIRTHS.			Marriages.		
Males.	Females.	Total.	Males.	Females.	TOTAL.	MARKIAGES.
4,611	4,502	9,143	1,994	1,780	3,774	2,305

No. 3.—Number of Immigrants and Emigrants of each Sex, from and to various Countries during the Year 1900.

		12	imigrants. (a)	E	MIGRANTS. (a)
Countries,	-	Males.	Fomales.	Total.	Males.	Females.	Ťotal.
United Kingdom British Colonies Foreign Countries		687 47,970 283	435 28,301 113	· 1,122 76,271 396	666 47,817 139	479 29,088 75	1,145 76,905 214
Total		48,940	28,849	77,789	48,622	29,612	78,264

Note.—Passengers by rail, as well as by sea and the River Murray, are included in the above table.

(a) Exclusive of the Northern Territory.

No. I.—NUMBER of SCHOOLS AIDED by GOVERNMENT, of SCHOLARS instructed thereat during the Year, AVERAGE DAILY ATTENDANCE of SCHOLARS, and RECEIPTS from SCHOOL FEES, &c., during the Year 1900.

Number of Schools.		NUMBER OF CHILDREN INSTRUCTED DURING THE YEAR.	AVERAGE DAILY ATTENDANCE OF SCHOLARS.	RECEIPTS (FEES, RENTS, AND SUNDRIES).
690	1,259	62,439	43,101	£ 11,512

⁽a) Inclusive of pupil-teachers and monitors.

No. 5.—Number of Writs issued, &c., in the Supreme Court (Civil Side) during the Year 1900.

	_					1900.
COMMON LAW: Writs issued					No.	119
Actions entered for Trial	•••	•••			,,	24
Amounts for which Judgments	were si	gned		•••	£	11,012
Equity: Originating summonses Petitions	 				No.	78 153
TESTAMENTARY: Probates (a) Amount sworn to	•••				Λο. £	633 1,312,813
Letters of Administration (b) Amount sworn to	•••		•••	•••	No. :E	210 65,545
MATRIMONIAL: ; Petitions for Divorce , " Judicial Separation	ı				No. "	11 1
APPELLATE JURISDICTION: Cases from Insolvency Court , Local Courts					"	- 3

 ⁽a) Including probates (37) resealed, amounting to 58,187l., but exclusive of second grants.
 (b) Including administrations (4) resealed, amounting to 500l., but exclusive of second grants.

No. 6.—Number of Summonses issued, Number of Cases tried before a Jury, Amount of Claims sued for, &c., in the Local Courts (Civil Side) during the Year 1900.

Number of Summonses	NUMBER OF CASES TRIED	AMOUNT OF CLAIMS		THICH JUDGMENTS DETAINED.		
ISSUED.	BEFORE A JURY.	SUED FOR.	After hearing.	By Default.		
		£	Æ	£		
11,753	6	92,195	7,918	28,853		

No. 7.—Number of Cases heard and determined, and of Cases preliminarily investigated in the Magistrates' Courts (Summary Jurisdiction), during the Year 1900.

UPOX	Cases i Informat	TEARD PIONS LAID,	&v.	UNDER	HEARD "MINOR ES" ACT.	JUVENILE OI	FENDERS.	Ca PRELIMI INVESTI	
Onvice Drunken- ness.	Other Cases.	Cases Dis- missed.	Cases not pro- ceeded with.	Convictions.	Dis- missals.	Committed to Refor- matories and Indus- trial Schools. (")	Dis- missed.	Com- mitted to Supreme Court,	Dis- miss e d.
No. 2,184	No. 2,881	No. 519	No. 336	No. 276	No. 23	No. 17	No. —	No. 142	No. 102

⁽a) In addition to the Juvenile Offenders committed to Reformatories and Industrial Schools, 26 offenders were whipped.

No. 8.—NUMBER of PERSONS CONVICTED in the SUPREME and CIRCUIT COURTS for VARIOUS OFFENCES, and NUMBER of CRIMINALS EXECUTED, during the Year 1900.

	NAT	URE	ог Огг	ENCE	s.			•	1900.
4 4 4 4 7		FE	LONIES						No.
Against the Perso	n:							- 1	
Bigamy	•••	•••	•••	•••	•••	•••	•••		ļ
Manslaughter	•••	•••	•••	•••	•••	•••	•••		1
Tor	al Fel	ONIES	AGÁIN	T TH	е Рев	RSON			2
Against Property	:								_
Burglary	•••	•••	•••	•••	•••		•••		1
Embezzlement		•••	•••	•••	•••	•••	•••	[5
Horse and Shee	p steali	ng	•••	•••	•••	•••	•••		1
Larceny	•••	•••	•••	•••	•••	•••	•••		14
Breaking and	entering	g a Sh	op, Wa	rehou	ise, &c.	, with	intent	t to ($_2$
steal	•••	•••	•••	•••	•••	•••	•••	- 51	_
Breaking and s						op, &c.			9
Stealing in Dw	elling H	Touse.	to valu	e of	5l.	• • • • • • • • • • • • • • • • • • • •			2
Receiving Stole									2
Forgery	•••	•••		•••	•••				10
Stealing from		son		•••		•••	•••		4
Miscellaneous				•••					3
Тот	al Fel	ONIES	AGAIN	ST P	ROPER	ry		•••	53
		Miso	EMEAN(ors.					
Conspiracy									2
Indecent Assault	•••		•••	•••	•••	•••	•••	•••	ű
Assault	•••		•••	•••	•••	•••	•••		5
Obtaining Money	or Gon		der folk	o nroi	ences	• ***	•••	•••	ő
Attempt to comp	nit Suio	ido		o Pre		•••	•••		$\ddot{2}$
Other Misdemean	iore	auc	•••	•••	•••	•••	•••	•••	ี้ อื่
- mor miscontent		•••	•••	•••	•••	•••	•••	•••	
Tor	AL Mis	DEME.	ANORS		•••	•••	•••	•••	27
ror	AL CON	VICTI	ons (a)		•••	•••	•••	•••	82
CRIMINALS EXEC									Nil.

⁽a) In some cases one offender was convicted of two or mere different offences. The convictions shown above represent 71 offenders.

No. 9.—Total Number of Insolvencies, Amount of Liabilities and Assets, and of Fees paid into the Treasury during the Year 1900.

				,			1900.
Private Arrangements						 No.	141
Adjudications issued		•••				 ,,	27
Amount of— Liabilities, as shown in	Inso	lvents'	Schee	lules	•••	 £	13,776
Assets "		,,	21			"	8,319
Fees paid into the Treas	sury	•••			•••	 ,,	572

No. 10.—Total Gross Amount of Public Revenue and Expenditure in each of the Years 1898, 1899, and 1900.

	1898.	1899.	1900,
REVENUE (a) EXPENDITURE (b)	£	£	£
	2,612,730	2,714,051	2,829,462
	2,533,844	2,634,382	2,801,165

Note.—Exclusive of the revenue and expenditure, so far as possible, of the Northern Territory, for which see Table No. 4, p. 208.

(a) Exclusive of Loans raised.

(b) Exclusive of expenditure from Loans on Public Works and payments to Sinking Fund and in redemption of Loans.

No. 11.—Gross Amount of the various Branches of Public Revenue and Expenditure during the Year 1900.

BRANCHES OF REVENUE.	GROSS AMOUNT.	BRANCHES OF EXPENDITURE.	Gross Amoun
Customs—Import duties	£ 613,267	Civil List	£ 15,460
Stamp Duties	29,535	The Legislature:	
•	46,825	Payment of Members Other Charges	13,560 22,486
Probate and Succession Duties	· ·	_	2,
Land and Income Tax	170,242	Federal Convention : Payment of Members	70
Licenses, Business	18,723	Treasurer's Department :	
Cand Revenue:		Treasury Customs	4,057 23,709
Proceeds of Sales	38,815	Land and Income Tax Department Marine Board	11,367 17,016
Rents, Licenses, &c	102,381	Agent-General	5,280 2,051
Endowed Lands	9,016	Stamp Duty Department Interest and Exchange	23,469
Postal and Telegraph, &c., Services	268,413	Other charges	5,295
Railways and Tramways	1,189,925	Chief Secretary's Department: Printing and Stationery Offices	23,681
Waterworks	96,071	Police Gaols and Prisons	75,034 13,849
	28,701	Hospitals, Board of Health, &c	29,804 24,620
Marine Board		Poor Relief	35,332
Education	5,517	Auditors and Audit Office Defences:	5,756
Rents (other than from Land)	2,683	Military Naval (a)	28,419 15,230
Interest, Exchange, &c	68,906	Retiring Allowances, &c Other Charges	7,723 57,081
Reimbursements in Aid	97,071	Attorney-General's Department:	
Miscellaneous	43,368	Law Officers, Supreme and Insolvency (11,982
		Courts, and Probate, &c. Office Magistrates and Local Courts	9,098
•		Registrar-General of Deeds Other Charges	5,634 2,386
•		Commissioners of Crown Lands and Public Works: Office of Commissioners	3,508
		Survey	24,284 6,993
		· Woods and Forests Mines Department	21,926
		Engineer in-Chief Railways and Tramways	40,414 685,450
		Supply and Tender Board Works and Buildings Department	12,425
		Public Works	130,901 10,938
		Post Offices and Telegraphs	213,669
		Minister of Education and Agriculture: Office of Minister of Agriculture and Education (including Agricultural)	3,992
		Bureau) Education Department	
	1	Adelaide University	6,556 10,661
	1	Public Library, &c Botanic Garden	6.100
		Agricultural College, &c Aborigines	5,183 4,426
		Produce Export Department Other Charges	13,827 13,379
		Grants to Local Bodies	26,478
		Fire Brigades Board	3,577
		Interest on Public Debt	909,681
Total	2,829,462	Тотал	2,801.165
Loans raised:		Redemption of Debt: Payments to Sinking Fund:	
Motore Parent.	Commist	From Land Sales	514 58,962
Bonds and Stock	Cannot be given.	"General Revenue	Cannot l

Note.—The accounts are exclusive, so far as possible, of the revenue and expenditure of the Northern Territory, for which see Table No. 4, p. 208.

⁽a) Inclusive of the contributions to the Australian Naval Defence Force, amounting to £10,355.

1:1

No. 12.—Amount of the Public Debt, classed according to the Services for which the Debt was originally incurred, outstanding on the 30th June 1900.

Servic	SERVICES.										
Railways and Tramways							£ 10,899,723				
Telegraphs							809,566				
Harbour Works : Lighthouses and Jetties			•••		•••		142,486				
Deepening and Improvement of Po	ort Ade	laide	and O	utports	·		818,885				
Waterworks and Development of Inter	rior by	Sink	ing We	ells, &c.			3,962,923				
Sewers and Drainage	•••			•••	•••		910,020				
Construction of Roads and Bridges				•••			1,432,725				
Defences, War Vessel, &c	•••	,		•••			254,815				
Agricultural Farm and College, Impro	vemen	ts on	Crown	Lands	, &o.		1,512.340				
Public Buildings and Schoolhouses				•••			779,875				
Public Purposes-Aid to Revenue							2,916,930				
Northern Territory—Public Purposes			• •				1,661,492				
Тотаь	•••					•••	26,131,780				

Note.—The sum of £602,650 was expended from Loans during the year ended 39th June, 1900.

No. 13.—Total Amount of Public Debt outstanding on the 30th June 1900, with the Rates of Interest payable thereon.

	Natu	RE.				RATE OF INTEREST.	AMOUNT OF DEBT OUTSTANDING ON 30TH JUNE 1900.
•					ſ	Per cent.	.£ 5,510,180
						34	3,363,000
Funded Debt: Bonds and Stock	•••	•••	•••	•••	ļ	4	16,302,400
						5	290,000
					Į	6	666,200
TOTAL	•••	•••		•••			26,131,780

No. 14.—AGGREGATE AMOUNT of RECEIPTS and EXPENDITURE of MUNICIPAL CORPORATIONS during the Year 1900, and of DISTRICT COUNCILS during the Year ended 30th June 1900.

Receipts.	MUNICIPAL CORPORA- TIONS.	DISTRICT COUNCILS.	Expenditure,	MUNICIPAL CORPORA- TIONS.	District Councils.
Rates Crown Lands	£ 80,771 4,288 44,334	£ 61,436 14,091 25,163	Office Expenses and Salaries District Roads Main Roads	£ 11,359 52,012 7,926	£ 17,757 58,106 78,974
TOTAL :	129,393	100,690	Miscellaneous	82,583	37,364
Government Grants, &c	7,419	98,653			
TOTAL RECEIPTS	136,812	199,343	TOTAL EXPENDITURE	153,880	192,201

No. 15.—Total Assessed Annual Value of Property rateable by Municipal Corporations during the Year 1900, and of District Councils during the Year ended 30th June 1900.

				_					1900.	
Municipal Corpor	ations	:							£	
Adelaide	•••	•••	•••	•••	•••	•••	•••	•••	429,369	
Port Adelaide	•••	•••	•••	•••	•••	•••			102,045	
Other		•••	•••	•••	•••	•••	•••	•••	629,166	
T	'otal				•••	•••		•••	1,160,580	
District Councils	•••	•••	•••	•••	•••	•••	•••	•••	1,416,149	

No. 16.—Number and Tonnage of British and Foreign Vessels Entered and Cleared, in each of the Years 1898, 1899, and 1900.

			ENT	ERED.					CLE	ARED.		
YEARS.	Bri	ITISH.	For	REIGN.	To	OTAL.	Br	ITISH.	For	BEIGN.	To)TAL
	Vessels.	Tons.	Vessels.	Tons.	Vessels.	Tons.	Vessels.	Tons.	Vessels.	Tons.	Vessels.	Tone,
1898 1899 1900	951 896 867	1,431,425 1,415,301 1,464,486	117 124 143	290,933 293,255 315,897	1,068 1,020 1,010	1,722,358 1,708,556 1,780,383	972 893 867	1,477,302 1,419,666 1,465,001	111 132 136	282,865 301,144 \$07,252	1,083 1,025 1,003	1,760,167 1,720,819 1,772,233

Note.—The above figures are inclusive of the River Murray trade, but exclusive of the Entries and Clearances at Port Darwin, Northern Territory, for which see Table No. 5, page 208. Entrances and Clearances from and to Port Darwin are included in the table,—trade with the Northern Territory being treated as Foreign.

No. 17.-Number and Tonnage of Sailing and Steam Vessels of each Nation Entered and Cleared during the Year 1900.

			ENT	ERED.					CLE	ARED.		
NATIONALITY OF	Sati	ing.	ST	EAM.	То	ral,	SAII	LING.	ST	EAM.	To	TAL,
Vessels.	Vessels.	Tons.	Vessels.	Tons.	Vessels.	Tons.	Vessels.	Tons.	Vessels.	Tons.	Vessels.	Tons
British	126	95,060	741	1,369,426	867	1,464,486	120	90,625	747	1,374,376	867	1,463,00
Russian	9	12,432	_	_	. 9	12,432	10	13,996	_	_	10	13,9%
Swedish and Norwegian	21	19,841	1	1,849	22	21,690	17	15,161	1	1,849	18	17,010
Danish	_		1	2,397	1	2,397	-	-	1	2,397	1	2,397
German	13	13,681	41	158,717	54	172,398	11	12,249	42	159,279	53	171,523
Dutch	2	3,271	2	4,496	4	7,767	2	3,217	1	2,339	3	5,556
French	4	6,006	24	67,073	28	73,079	3	4,267	24	68,493	27	72,760
Italian	5	5,135	_	_	5	5,135	5	5,385	_	_	5	5,3%
American (U.S.)	19	19,465	–	_	19	19,465	17	15,472	_	_	17	15,473
Hawaiian	1	1,534	_	-	1	1,534	2	3,148	_	-	2	3,11!
Total	200	176,425	810	1,603,958	1,010	1,780,383	187	163,520	816	1,608,733	1,003	1,772,23

Note.—See note to preceding Table.

No. 18.—Number and Tonnage of British and Foreign Vessels Entered and Cleared, from and to Each Country, with Cargoes and in Ballast, during the Year 1900.

		WITH	ARGOES.			In Ba	LLAST.		With	CARGOES A	AND IN B.	ALLAST.
COUNTRIES FROM AND TO WHICH ENTERED AND CLEARED.	Bri	TIŚH.	For	EIGN.	BRIT	rish.	For	EIGN.	Bri	тізн.	Гов	EIGN.
AND CHEARED.	Vessels.	Tons.	Vessels.	Tons.	Vessels.	Tons.	Vessels.	Tons.	Vessels.	Tons.	Vessels.	Tons.
						EN	TERĘD.					
United Kingdom	136	380,291	10	14,556	1	9	-	_	137	380,300	10	14,556
Briti:h Possessions: Cape Colony Natal India Ind	1 15 6 97 173 315 48 4 - 3 2 - 4 - - 18 1 - 18 1	2,803 38,400 11,198 141,648 347,440 463,637 7,174 1,610 2,893 2,268 8,265 — — 38,964 1,494 1,386,085		81,610 8,304 3,657 10,528 98,941 3,809 37,121 2,903 24,797 3,361 289,587	11 11 2 1 8 8 3 2 - - 2 - - - - - - - - - - - - - - -	18,669 14,327 6,011 2,992 15,097 4,263 6,239 4,032 4,376 2,386 78,401	8 12 	7,093 12,086 	12 11 15 8 1 105 176 48 4 	17,209 2,992 156,715 351,703 409,876 5,174 1,610 6,925 2,268 8,265 4,376 2,386	8 12	7,093 12,086
Total Vessels Tons		1,67	939 5,672			10	71 4,711			1,78	1,010 0,383	mare and an
	! !	· · · · · · · · · · · · · · · · · · ·			,	OLE	ARED.		·			
United Kingdom	110	309,037	12	17,569	-		-	_	110	809,037	12	17,569
British Possessions: Cape Colony Natal India Hong Kong Straits Settlements Western Australia Victoria New Sonth Wales Tasmania New Zealand Canada Other Sweden and Norway Germany Jara Belgium France New Caledonia Portuguese East Africa Japan United States Other Foreign Countries Totals of British and Of Foreign,	111 7 6 130 203 277 25 9 9 6 — 1 1 1 1 — 5 792	16,964 7,292 10,420 187,618 428,258 380,486 4,876 6,737 7,172 1,522 2,820 2,000 4,980	17 2	15,588 959 964 85,012 15,452 763 997 89,993 2,526 38,685 22,764 468 1,816			1 13 2 2	1,090 13,924 2,582 1,100	111 7 6 131 2006 3338 34 10 6 — 1 1 1 1 1 1 5 5 867	16,964 7,292 10,420 187,665 433,745 468,083 6,555 6,746 7,172 1,522 2,820 2,000 4,980 1,465,001	3 -25 -1 13 8 1 2	15,588 959 2,054 85,012 29,376 763 2,582 2,097 89,993 2,526 33,685 22,764 468 1,816 307,252
TOTAL (Vessels) Tons		1,65	910 8,738			11	93 3,515				1,003 2,253	

Note.-See note to Table No. 16.

No. 19.—NUMBER and TONNAGE of VESSELS ENTERED and CLEARED at each PORT, with CARGOES and in BALLAST, during the Year 1900.

		Ent	ERED.					CLEA	RED.		
Ports.	WITH CARGOES	IN B	ALLAST.	То	TAL,	WITH (DARGOES.	In Ba	LLAST.	To	TAL.
	Vessels. Tons.	Vessels.	Tons.	Vessels.	Tons.	Vessels.	Tons.	Vessels.	Tons.	Vessels.	Tons.
Adelaide	725 1,479,44 17,2 3,4 11,1	9 4 9 — 11 — 4 — 12 — 55 22	40,501 5,700 — — — — 49,559 — 8,951	763 14 8 10 — 11 88 67 3 46	1,519,902 22,969 3,499 11,131 3,014 14,332 119,154 8,014 78,368	12 10 10 34 6 11 81 126	1,326,385 17,682 3,965 9,728 25,048 25,048 12,896 226,742 112 22,207 1,709	3 5 21 4	81,750 139 1,548 — — — — — — — — — — — 26,260 3,025	658 13 13 10 34 6 11 86 147 1 20	1,408,133 17,821 5,513 9,723 25,045 9,224 3,014 13,685 253,000 11: 25,233 1,700
Total	939 1,675,6	72 71	104,711	1,010	1,780,383	910	1,658,738	93	113,515	1,003	1,772,25

Note. - See note to Table No. 16.

No. 20.—Number and Tonnage of Vessels Built, and of Vessels added to and deducted from the Register during the Year 1900, and Number and Tonnage of Sailing and Steam Vessels belonging to PORT ADELAIDE at the end of the Year.

•			ADDED TO THE DEDUCTED PROPERTY				Belonging to Port Adelaide on 31st December.							
	Bui	ur,	REGISTER.		REGISTER. THE REGISTER.		Saii	ING.	STEAM.		TOTAL.			
	Vessels.	Tons.	Vessels.	Tons.	Vessels.	Tons.	Vessels.	Tons.	Vessels.	Tons.	Vessels.	Tons.		
	2	186	. 10	1,791	22	6,572	216	19,140	107	26,945	323	46,085		

No. 21.—TOTAL VALUE of the IMPORTS and EXPORTS of MERCHANDISE, and of BULLION and SPECIE, distinguishing the EXPORTS of DOMESTIC and OTHER PRODUCE, in each of the Years 1898, 1899, and 1990 and 1900.

							:	Exports, (a))	
Y	EARS.	ļ]	[MPORTS, (a)	,	Meroh	nndise.	Bullion a	nd Specie.	
			Mer- chandise.	Bullion and Specie.	Тотаь.	Produce of South Australia,	Produce of other Countries,	Produce of South Australia.	Produce of other Countries.	Тотль.
1898 1899 1900	· •••		£ 6,175,268 6,691,575 7,933,701	£ 9,537 192,783 100,851	£ 6,184,805 6,884,358 8,034,552	£ 2,476,383 3,929,468 3,596,023	£ 3,142,050 3,643,012 3,636,171	£ 10,676 15,582 14,494	£ 1,166,715 800,339 782,469	£ 6,795,774 8,388,396 8,029,157

Note.—The above figures do not include Imports into and Exports from the Northern Territory, but the trade of South Australia with the Northern Territory is included. For the value of the Imports into and Exports from the Northern Territory, see Table Nos. 7 and 8, pp. 209, 210.

(a) Exclusive of Imports and Exports of Live Stock overland from or to Victoria, New South Wales and Queensland (for which the Table No. 25), but inclusive (so far as possible) of all other border traffic as well as the River Murray trade.

No. 22.—Total Value of Imports (a) and Exports (a) (including Bullion and Specie) from and to each Country, distinguishing the Exports of Domestic and Other Produce, during the Year 1900.

	***************************************					Exports. (a)	
Countr	ies.			Imports. (a)	Produce of South Australia.	Produce of other Countries.	TOTAL.
United Kingdom British Possessions :		•••	•••	£ 2,397,684	£ 1,496,778	£ 828,741	£ 2,325,519
Malta		•••	•••	29	9,810		9,810
Cape Colony		•••	•••	126	215,562	969	216,531
	•••	•••	•••	4	71,214	199	71,413
Mauritius	•••	•••	•••	83,247	4,846	1	4.846
India	•••	•••	•••	144,230	47,332	52,181	99,513
	•••	•••	•••	52,360	25,059	302,521	327,580
Straits Settlements	•••	•••	•••	12,106	14,157	65	14,222
Hong Kong Western Australia	•••	•••	•••	6,846	4,692	2,793	7.485
Northern Territory	•••	•••	•••	100,242	357,465	108,543	766.008
Victoria	•••	•••	•••	519 643,516	31,399	4,735	36,134
New South Wales		•••	•••	3,342,912	319,175	240,101 1,828,829	559 276
	•••	•••	•••	42,432	613,011 69,011	7,443	2,441,840
Queensland Tasmania	•••	•••	•••	15,988	6,777	6,231	76,454 13,008
New Zealand	•••	•••	•••	28,760	23,957	466	21.423
Canada	•••	•••	•••	25,600	50	_ 400	50
Other		•••	•••	2,414	2,999	52	3,051
TOTAL BRITIS	н Possess	ions		4,501,337	1,816,516	2,855,128	4,671,644
0 1 137				77.070			
Sweden and Norway		•••	•••	77,972	120.700	30	30
Germany Holland	•••	••	•••	219,978 919	130,782	125,372	256,154
_	•••	•••	•••	280,316	62,631	94,552 271	94,552 62,902
75. 3. 1	•••	•••	•••	54,955	23,606	154.189	62,902 177,795
n V	•••	•••	•••	31,525	20,339	58,452	78,791
15 1 15		•••	***	01,020	11,893	30,732	11,898
Italy	•••	•••		8,453	11,035	3,463	3,469
Greeco		•••	•••	16,556		0,103	- 0,100
China		•••	•••	6,673	1,233	281,840	283,073
Japan		•••	•••	10,208	467	1 -51,010	467
United States		•••	•••	406,461	1,953		1,953
Philippine Islands		•••	•••	15.247	1,010		1,555
Peru		•••	•••		22,882	!	22.882
Bolivia		•••	•••			16,590	16,590
Chili	•••	•••	•••		18,648		18,648
Other Foreign Countries	•••	•••	•••	6,238	2,773	7	2,780
Total		•••	•••	8,034,552	3,610,517	4,418,640	3,029,157

(a) See note (a) to the previous Table.

No. 23.—QUANTITIES and VALUE of PRINCIPAL ARTICLES (including Bullion and Specie) Imported from various Countries during the Year 1900.

ARTIGLES, AND COUNTRIES WHENGE IMPORTED.	Quantities.	Value.	ARTIOLES, AND COUNTRIES WHENGE IMPORTED.	Quantities.	Value.
Agrioultural Implements and Machinery (a): United Kingdom Victoria Now South Wales Canada United States	=	£ 8,117 5,348 2,499 6,771	Bags, &c.: Cornsacks: India Other Countries Total	Doz. 293,550 639 294,189	£ 73,713 244 73,957
Other Countries Total		31,030 1,189 54,954	Woolpacks: India Other British Possessions	Doz. 12,399 288	14,118 246
Apparel and Slops, in- cluding Moleskin Clothing: United Kingdom Victoria New South Wales United States Other Countries	=	112,933 8,353 14,270 4,154 3,038	Total Other (Bran, Flour, Gunny and ore)": United Kingdom India Victoria New South Wales Other British Possessions	12,687 Doz. 11,511 113,077 78,969 26,814 4,056	1,900 18,562 12,480 2,989 449
Total		142,748	Total	234,427	36,380

(a) Including Cream Separators and Horsepowers.

QUANTITIES and VALUE of PRINCIPAL ARTICLES (including Bullion and Specie) Imported from various Countries during the Year 1900—continued.

ARTICLES, AND COUNTRIES WHENCE iIMPORTED.	IMPORTED.				
India	=	6,961 4,800	United Kingdom	293,042	16,961
	ļ		Total	316,654	18,723
Victoria New South Wales Germany	150,020 10,274 12,577 24,937 1,383	26,073 1,883 1,737 4,375 197	United Kingdom Ceylon Victoria United States Other Countries	38,177 48,745 38,146 79,425 52,964	2,133 1,314 2,793 2,261
Victoria New South Wales Canada Germany United States		10,532 1,272 634 2,221 2,844	Western Australia Victoria New South Wales Queensland	915 382 1,155 78	2,680 13,964 1,263
Total		\$0,978	Cotton Piece Goods (ex-		
Periodicals: United Kingdom Victoria New South Wales United States Other Countries	=	17,736 4,843 1,054 987	United Kingdom Victoria Now South Wales Germany United States Other Countries	- -	11,572 5,980 6,387 4,757 5,442
Total	_	60,228	Cutlery, Hardware, and	For the state of t	
Victoria		5,161 19,796 8,144 7,115	United Kingdom Victoria	-	4,117 1,207 6,984 4,438 1,361
Total	_	62,395			
Butter: Victoria New South Wales Other Australasian Colonies Total		34,840 2,000 261 36,601	Drapery (see also " Hosiery): United Kingdom Victoria New South Wales Germany Belgium France Japan Other Countries		217,388 31,886 10,368 8,789 5,564 5,802 3,029 1,913
Coal and Coke: Coal: New South Wales Other Countries	Jons. 500,482	308,996 125	Total		284,789
Total	500,593	304,121	Drugs and Chemicals : United Kingdom Victoria New South Wales	<u> </u>	22,990 11,362 9,092
(oka: United Kingdom New South Wales Other Countries	Jons. 36,156 34,285 644	43,979 46,371 1,385	Germany France United States Other Countries	_ _ _	4,282 8,959 2,108 2,909
Total	71,085	91,735	Total	-	61,648

⁽a) Including nails and screws, but excluding saddler's ironmongery.

QUANTITIES and VALUE of PRINCIPAL ARTICLES (including BULLION and SPECIE) IMPORTED from VARIOUS COUNTRIES during the Year 1900—continued.

ARTICLES, AND COUNTRIES WHENCE IMPORTED.	Quantities.	Value.	Articles, and Countries whence Imported.	Quantities.	Value.
Druggists Wares (see also "Medicines, Patent"): All Countries	1	£ 5,083	Glass and Glassware: United Kingdom Victoria New South Wales Germany		£ 7,926 1,826 1,949 6,550
Dynamite, Gelignite, and Blasting Compounds United Kingdom Victoria	915,500 48,500	60,206 3,107 1,269	Belgium Other Countries Total		7,859 2,156 28,266
Total		64,582	Gold Ore : Western Australia Other Australian Colonies	Tons. 1,268 288	13,573 4,130
Earthenware: United Kingdom Victoria New South Wales Germany	=	17,444 1,573 929 3,747	Total Government Stores:	1,556	17,703
Other Countries Total		24,408	United Kingdom Victoria Now South Wales Gormany Belgium United States Other Countries		44,997 3,298 802 4,311 1,834 1,458
Fancy Goods: United Kingdom Victoria New South Wales	-	20,440 3,782 1,965	Other Countries Total	_	57,569
Gormany United States Other Countries Total	=	10,903 1,640 1,186 39,866	Grain : Rica : Straits Settlements Victoria	Civits. 3,259 3,613	1,188 2,452
Fish, Preserved, Pickled	,		Japan Other Countries Total	7,820 3,618 18,310	4,943 1,968 10,551
Dried, Salted, &c.: United Kingdom Victoria New South Wales United States Other Countries		16,889 3,978 7,002 4,216 2,065	Hardware, see under " Outlery."		
Total Fruit :	-	84,145	Hats: United Kingdom Victoria New South Wales Other Countries	=	36,115 2,871 1,988
Dried: United Kingdom Victoria Greece Smyrna	62,277 1,151,056 247,530	2,258 1,372 16,556 3,101	Other Countries Total		1,351
Other Countries Total	1000 500	1,735 25,022	Hemp: Victoria Philippine Islands Other Countries	Tons. 68 256 11	2,863 11,948 337
Fresh: Victoria New South Wales Queensland Othor Australian Colonies	1,488 30,392	14,501 454 7,323 287	Total Hides and Skins:	385	15,148
Total	3,157	1,694 24,259	Western Australia Victoria Now South Wales Queensland New Zealand Other Countries		18,218 6,831 54,932 3,493 6,123 189
Furniture : United Kingdom Victoria New South Wales Germany	=	8,367 5,256 2,913 2,758	Total Hollow-ware:		89,781
United States Other Countries	-	4,483 1,291	United Kingdom Other Countries		5,850 905
Total	-	25,068	Total	_	6,255

QUANTITIES and VALUE of PRINCIPAL ARTICLES (including BULLION and SPECIE) IMPORTED from VARIOUS COUNTRIES during the Year 1900—continued.

ARTICLES AND COUNTRIES WHENCE IMPORTED.	Quantities.	Value.	Articles and Countries whence Imported.	Quantities.	Value.
Hops: United Kingdom Victoria Other Australasian Colonies Germany United States Total	Lbs. 33,966 107,037 50,170 21,876 3,865	£ 1,565 4,101 1,856 1,116 115	Iron—cont. Wire, Fencing, Plain axd Barbed (inclusive of Steel Fencing Wire). (see also "Wire Netting"): United Kingdom Australian Colonies	Tons 68 95	£ 1,118 1,095
	216,914	8,753	Belgium Germany United States	33 541 1,317	303 6,086 16,925
Hosiery: United Kingdom Victoria New South Wales Germany Other Countries	- - - -	58,921 1,183 1,528 5,242 2,297	Total Jams, Jellies, and Preserves:	2,054 ————————————————————————————————————	25,527
Total	_	69,171	United Kingdom New South Wales Other Australian Colonies Other Countries	71,780 430,820 80,436 18,315	1,212 6,651 1,173 332
Indiarubber Goods(Tyres, washers, stamps. erasers, &c.): United Kingdom		4,395	Total	601,351	9,368
Victoria Other Countries Total		2,061 496 6,952	Jewellery: United Kingdom Victoria	=	14,063 8,696
		0,552	New South Wales Other Countries	_	2,256 603
Instruments, Musical: United Kingdom Victoria	=	3,195 2,916	Total		25,618
New South Wales Germany United States Other Countries	_ _ _	505 18,377 3,196 338	Lamps and Lampware: United Kingdom Victoria New South Wales	=	3,933 1,723 1,609
Total	_	28,527	Germany United States Other Countries	_	2,332 2,404 205
Iron: Pig: United Kingdom Australian Colonies Germany	Tons. 8,459 57 210	34,613 304 820	Total Leather, Raw: United Kingdom		12,206
Total	8,726	35,737	Victoria New South Wales Other Australasian Colonies		11,038 4,793 2,823
Bar and Rod: United Kingdom Victoria Other Countries	Tons. 4,533 153 177	42,015 2,044 1,678	Germany Belgium United States Total	=	960 80 5,395 28,681
Total	4,863	45,737	Linen Piece Goods:		
Galeanised, Plain: United Kingdom Western Australia Victoria	Tons. -6,940 50 52	137,049 1,050 1,125	United Kingdom British Possessions Total	=	12,091 233 12,324
Total	7,042	139,224	Live Stock (a):		
Galvanised, Corrugated: United Kingdom Other Countries	208 184	3,806 3,400	Viotoria New South Wales Queensland	No. 2,683 600 2,666	27,536 5,961 11,657
Total	392	7,206	Total	5,949	45,154
Pipes and Tubes (Wrought): United Kingdom Victorin New South Wales Other Countries	- - -	24,589 2,912 2,346 1,760	Sheep: United Kingdom Victoria New South Wales	No. 23 2,808 40,330	710 4,571 18,967
Total		31,607	Total	43,161	24,248

⁽a) Exclusive of Overland Imports from Victoria, New South Wales and Queensland. See Table No. 25.



QUANTITIES and VALUE of PRINCIPAL ARTICLES (including Bullion and Specie) Imported from various Countries during the Year 1900—continued.

1	1	1				
ÁRTICLES, AND COUNTRIES WHENCE IMPORTED.		Quantities.	Value.	ARTICLES, AND COUNTRIES WHENCE IMPORTED.	Quantities.	Value.
Machinery (see also "Ag cultural Implements a Machinery"). Engines and parts the (including Boilers):	and		£	Oil, Kerosene: Victoria United States Other Countries	Gallons. 54,118 966,736 32,696	£ 2,193 31,844 1,412
United Kingdom Victoria New South Wales	:::	=	20,658 2,524 3,013	Total	1,053,550	35,449
Other Countries Total			27,078	Oil and Floor Cloth: United Kingdom New South Wales Germany	=	21,639 1,270
Sewing Machines: Victoria			4,558	Other Countries Total		1,909 890 25,708
New South Wales Germany United States	:::	=	1,024 17,476 4,843	Paints:	Curts,	<u> </u>
Other Countries Total			28,264	United Kingdom United States Other Countries	14,978 720 1,114	18,933 1,588 1,181
Other (except Agricultura United Kingdom	l) (a)		24,833	Total	16,812	21,702
Victoria New South Wales Germany United States Other Countries		= = = =	21,865 12,405 3,620 12,531 2,091	Paper: Printing: United Kingdom Victoria Now South Wales Germany	_ _ _	17,332 3,828 890 1,214
. Total			77,345	United States Other Countries	=	23,373 67
Malt: United Kingdom Australian Colonies	:::	Bushels. 32,189 2,189	9,294 798	Total Wrapping:	-	46,704
Total		34,378 ⁻	10,092	United Kingdom Germany Other Countries		7,909 4,473 1,680
Manure: United Kingdom Australian Colonies Germany United States Other Countries		Tons. 19,023 2,029 1,497 700 2,156	67,026 7,451 6,018 2,092 5,174	Total Plate and Plated Ware (including Metal Services): United Kingdom Victoria		14,626
Total		25,405	87,761	New South Wales United States Other Countries	-	2,085 2,410 4,020 2,027
Medicines, Patent : United Kingdom Victoria Now South Wales United States Other Countries			12,656 5,087 4,976 6,132 541	Total Potatoes :	Cwts.	25,168
Total		_	29,392	Victoria Tasmania Other Australasian Colonies	38,272 6,976	5,862 969 63
Milk, Preserved: United Kingdom Viotoria Italy Belgiuv Other Countries		Lbs. 431,123 49,638 192,027 298,414 61,391	7,820 960 2,660 5,71 3 1,113	Total Precious Stones: United Kingdom Victoria	45,650	6,891 8,850 7,209
Total	•••	972,593	18,266	New South Wales Queensland Germany	=	6,604 1,690 5
Oatmeal: Victoria		Tons. 383	5,133	Total		19,358
New South Wales New Zealand Other Countries		111 323 39	2,707 3,799 913	Silver Lead Ore: New South Wales Other Australian Colonies	Tons. 562,229 114	2, 299,084 717
Total	•••	856	12,552	Total	562,343	2,299,801

(a) Including washing, &c., machines, weighbridges, hoists, and lifts.

11541-1

Œ

QUANTITIES and VALUE of PRINCIPAL ARTICLES (including BULLION and SPECIE) IMPORTED from VARIOUS COUNTRIES during the Year 1900—continued.

ARTICLES, AND COUNTRIES WHENCE IMPORTED.	Quantities	Value.	ARTICLES, AND COUNTRIES WHENCE IMPORTED.	Quantities.	Value.
Spirits: Strandy: United Kingdom France Other Countries	Gallons. 20,741 7,826 1,759	£ !4,155 4,290 1,139	Tobacco—cont. Manufactured: United Kingdom Victoria New South Wales United States	60,403 31,413	£ 2,874 4,794 5,478 15,752
Total	30,326	19,584	Other Countries	1,281	179
United Kingdom	Gallons. 155,418 3,352 7,480 274	60,030 1,444 3,758 116	Total Cigars and Cigarettes : United Kingdom Victoria	Lbs. 3,852 8,982	29,077 1,483 3,587
Total	166,524	65,348	New South Wales Belgium	23,776 3,150	8,309 1,049
Stationery (exclusive of Ink): United Kingdom Victoria New South Wales Germany United States Other Countries	11111	28,115 6,027 2,217 1,461 2,488 252	Gérmany Philippine Islands United States Other Countries Total	10,415 16,751 6,744 3,508	3,636 2,351 2,380 1,451 24,246
Total		85,555	Snuff: All Countries	Lbs. 1,258	218
Steel: Bar, Rod. Sheet, Sc. United Kingdom Victoria Germany United States Other Countries Total	Cwtx. 75,462 1,572 3,521 2,714 1,169	41,127 1,347 1,789 1,319 804 46,386	Tools: United Kingdom Victoria Germany United States Other Countries Total	 	17,502 751 1,466 9,029 889 29,637
Sugar (excluding Molasses and Treacle): Mauritius Victoria New South Wales Queensland Germany Java Other Countries	Civt*. 135,101 6,839 2,689 3,722 2,605 450,986 898	83,246 5,173 1,790 2,643 1,794 279,987	Wine: United Kingdom Now South Wales Belgium Other Countries Total	Gallons. 8,274 7,316 3,085 3,866 22,511	3,496 2,786 2,473 3,189
Total	602,840	975,271	Wire Netting, all kinds: United Kingdom New South Wales	_	9,324 10,057
Tea: India Coylon Victoria New South Wales China	£bs. 661,558 1,748,012 640,070 43,709 237,562	16,712 48,531 20,910 1,638 6,014	Germany Belgium Other Countries Total		3,531 2,748 1,542 27,202
Other Countries Total	86,650	2,285 96,040	Wood and Timber:	Super, Ft.	571
Tin Plates: United Kingdom Victoria New South Wales United States Total		14,561 1,018 1,032 59	Western Australia Victoria New Zealand Norway and Sweden United States Other Countries Total	80,856 310,950 560,700 7,027,050 856,480 148,500	551 2,947 3,467 41,211 7,903 1,021
Tobacco: Unmanufactured: Victoria United States Other Countries	Lbs. 83,988 316,691 32,709	4,010 9,158 999	Deals and Battons: Canada Norway and Sweden United States Other Countries	688	1,940 27,175 1,442 1,472
	ļ		Total	10,558	32,029

QUANTITIES and VALUE of PRINCIPAL ARTICLES (including BULLION and SPECIE) IMPORTED from VARIOUS COUNTRIES during the Year 1900—continued.

						
ARTICLES, AND COUNTRIES WHENOB IMPORTED.		Quantities.	Value.	ARTICLES, AND COUNTRIES WHENCE IMPORTED.	Quantities.	Value.
Wood and Timber—con Spars and Quarterings: Western Australia Tasmania New Zealand Canada Norway and Sweden United States Other Countries Total	t.	Loads. 9,264 2,255 704 4,739 1,779 23,144 534	£ 23,214 4,276 2,045 8,495 8,131 42,187 1,797	Woollens—cont. Piece Goods (dress, flannel, &a.): United Kingdom Victoria New South Wales Belgium Germany Other Countries		£ 125,345 5,603 8,835 2,900 2,177 2,062
Other: United Kingdom Western Australia New South Wales Tasmania New Zealand Canada United States Other Countries			1,541 10,895 5,088 7,040 2,662 4,477 56,012 2,350	Blankets: United Kingdom Other Countries Total	=	12,962 985 13,947
Total Woodwares: United Kingdom Victoria Now South Wales United States Other Countries		-	90,065 2,329 2,819 1,249 8,568 817	Zine: Ingots and Shoet: United Kingdom Australian Colonies Germany Belgium Total	Cwts. 1,494 108 10,016 2,809	1,877 214 12,080 3,612 17,783
Total Wool : In the Greuse:		Lbs.	15.782	Bullion and Specie: Bullion:(a) Gold: New South Wales	Ozs. 229	821
Western Australia Victoria New South Wales Queensland Total		180,809 679,658 8,011,460 105,927 8,977,854	5,811 17,001 201,498 3,624 227,934	Silver: Victoria	Ozs. 727	80
Scoured: New South Wales Queensland	:::	<i>Lhs.</i> 2,012,098 24,610	101,885 1,188	Specie: Gold: Victoria		66,300
Total Woollens:	•••	2,036,708	102,528	Silver: United Kingdom Viotoria	=	31,200 2,450
Tweeds and Cloths: United Kingdom Viotoria Now South Wales Other Countries		=	28,986 2,570 4,152 1,487	Total		88,650
Total		_	37,195	TOTAL VALUE OF PRIN- CIPAL AND OTHER ARTICLES IMPORTED	£8,0	34,552

Note.—In the above table Imports into the Northern Territory are not included, nor are Imports of Live Stock overland into South Australia proper from Victoria, New South Wales, and Queensland included, but all other Imports overland, as well as the River Murray trade, as far as possible, are included.

⁽a) See also "Gold Ore" (p. 191) and "Silver Lead Ore" (p. 198),

No. 24.—QUANTITIES and VALUE of PRINCIPAL ARTICLES of DOMESTIC PRODUCE (including Bullion) Exported to various Countries during the Year 1900.

·			·		
Auticles, and Countries to which Exported.	Quantities.	Value.	ARTIOLES, AND COUNTRIES TO WHICH EXPORTED.	Quantities.	Value.
Agricultural Implements: Western Australia Victoria New South Wales Australian Colonies Total		£ 8,919 4,970 20,345 2,536 36,770	Fruit, Fresh: United Kingdom Western Australia New South Wales Other British Possessions Foreign Countries Total	-	£ 7,023 6,763 22,790 3,802 2,198
Bark: United Kingdom Western Australia Victoria New South Wales Queensland New Zealand Germany Belgium Other Countries	Tons. 1,545 205 2,506 1,461 853 607 984 150	11,620 1,546 17,970 11,902 7,228 4,764 7,087 1,050 565	Government Stores: Northern Territory Other Australian Colonies Total	——————————————————————————————————————	17,972 88 18,060
Total	8,386	63,732	Grain, Wheat: United Kingdom Malta Cape Colony	Bushels. 1,844,533 71,300 1,287,573	248,690 9,810 175,022
Boots and Shoes: Western Australia New South Wales Other Australian Colonies	-	• 5,888 11,592 374	Natal Western Australia Now South Wales Queensland Tasmania Other British Possessions	20,742 40,042 8,466 17,121 19,437 970	2,851 5,600 1,078 2,817 2,348 133
. Total	_	17,854	Delagoa Bay Peru Chile	18,741 164,461 131,591 74	2,500 22,882 18,648 15
Bran: Natal Westorn Australia New South Wales Other Countries	Tons. 282 2,778 2,078 112	1,103 10,825 8,006 453	Other Foreign Countries Total	3,625,051	492,394
Total	5,250	20,387	Hay and Chaff: New South Wales Other Countries	Tons. 8,399 786	19,937 2,465
Butter: United Kingdom Western Australia Now South Wales Other Countries	Lbs. 707,448 106,244 319,982 9,799	35,365 4,229 11,143 436	Total Jams, Jellies, and Pre-	9,185	22,403
Total	1,148,478	51,178	serves : Cape Colony Western Australia New South Wales	Lbs. 513,272 254,564 238,180	7,809 3,868 3,432
Copper Ore: United Kingdom New South Wales	Tons, 8 2,359	148 22,378	Other Countries Total	75,204	1,136
Total Eggs: Western Australia New South Wales Other British Possessions.	2,367 ————————————————————————————————————	22,526 	Leather: United Kingdom Western Australia New South Wales Other Countries	=	87,462 9,238 2,076 2,296
Total		73,679	Total	_	51,072
Flour: United Kingdom Cape Colony Natal Ceylon Straits Settlements Westorn Australia Northern Territory New South Wales	Tons. 1,583 3,737 10,071 1,279 1,909 8,387 645 7,241	10,179 24,002 64,804 7,953 12,732 55,432 4,408 47,347	Live Stook: (a) Horned Cattle: Western Australia Viotoria New South Wales Total	No. 725 1,375 483 2,583	10,300 6,110 4,267 20,677
Queensland Other British Possessions Java Delagoa Bay Other Foreign Countries	5,638 1,762 8,944 1,457 432	36,511 11,600 58,238 9,176 2,842	Horses: Western Australia Victoria Now South Wales Other Countries	No. 212 1,297 293 102	5,033 27,564 3,474 1,175
Total	53,035	344,724	Total	1,904	37,246

⁽a) Exclusive of overland Exports to Victoria, New South Wales, and Queensland. See Table No. 25.

197

	D to TARTOU				
ARTICLES, AND COUNTRIES TO WHICH EXPORTED.	Quantities.	Value.	ARTIOLES, AND COUNTRIES TO WHICH EXPORTED.	Quantities.	Value.
Live Stock—cent. Sheep (a): Western Australia Victorin New South Wales Other British Possessions	No. 20,858 12,192 31,345 6	£ 26,061 7,523 17,606 460	Silver Lead Ore: United Kingdom Victoria New South Wales Queensland	Tons. 115 128 595 997	£ 1,247 1,414 4,875 9,990
Total	64,401	51,650	Total	1,835	17,526
Machinery (including Engines and parts): (b) Western Australia Victoria New South Wales Other Countries		81,739 2,940 21,674 2,269	Skins: **Rabbit:** United Kingdom United States Other Countries Total	=	20,266 1,700 510 22,476
Total		108,622	Sheep: United Kingdom	_	145,999
Meat: Frozen—Mutton and Lamb: United Kingdom British Possessions	Lbs. 4,206,865 60,799	64,143 942	Victoria New South Wales Germany Belgium France		2,410 1,177 35,802 1,715 12,695
Total	4,267,664	65,085	Total		199,798
Rabbits: United Kingdom British Possessions Total		29,807 57 29,364	Wine: United Kingdom India Western Australia New South Wales Queensland New Zealand Other Australian Colonies Other Countries	Gallons. 386,986 10,567 16,585 4,796 6,082 39,759 9,642 2,329	49,885 2,190 6,036 1,884 2,457 11,675 3,178 848
Preserved: United Kingdom Cape Colony Western Australia Other Countries	Lbs. 1,309,244 174,236 109,520 57,223	19,180 3,990 2,808 1,327	Total Wool:	476,646	78,153
Total	1,650,223	26,805	In the Grease: United Kingdom Viotoria Now South Wales Germany	Lbs. 23,973,002 5,410,217 253,184 507,924	657,892 154,354 4,480 10,829
Metal—Copper and Yellow: United Kingdom India	Tons. 262 549	20,057 44,171	Belgium France	85,463 312,035 30,541,825	1,898 6,875 886,828
Coylon Now South Wales Other Australian Colonies Germany Belgium	190 2,985 90 600 210 4,886	15,200 220,237 6,555 48,000 16,800	Scoured: United Kingdom Viotoria New South Wales Germany	Lbs. 1,879,717 549,577 326 306,215	110,094 81,860 11 25,598
Salt: Western Australia Victoria Now South Wales Queensland Tasmania New Zealand Other Countries	Tbns. 928 2,801 20,463 2,738 1,509 4,851 140	1,683 3,927 20,570 8,201 1,700 5,995 210	Total Bullion: (a) Gold: Victoria Other Countries Total	0zs. 3,668 53	14,286 208
Total	33,425	37,236	TOTAL VALUE OF PRIN- OIPAL AND OTHER ARTIULES OF DOMESTIC PRODUCE EXPORTED	£3 61	0,517

Note.—In the above table Exports from the Northern Territory are not included, nor are Exports of Live Stock overland from South Australia proper into Victoria, New South Wales, and Queensland included, but all other Exports overland, as well as the River Murray trade, as far as possible, are included.

(a) Exclusive of overland Exports to Victoria, New South Wales, and Queensland. See Table No. 25.

(b) Including Washing, &c., Machines, and Weighbridges, valued at £38.

(c) See also "Silver Lead Orc."

11541-1

G 3

No. 25.—RETURN showing the Number of Sheep, Cattle, and Horses Imported and Exported Overland from and to Victoria, Queensland, and New South Wales during the Year 1909.

Colonies from and t	o which		DE	SORIPTION OF STO	ck.	
IMPORTED AND EXPO	RTED.	-	' Sheep.	Cattle.	Horses.	
Townseted from			No.	No.	No.	
Imported from Victoria	•••		20,834	2,398	98	
New South Wales	•••]	73,409	594	38	
Queensland	•••		2,424	4,008	589	
•						
TOTAL			96,667	7,000	725	
2011111	•••	·				
Exported to						
Victoria			123,798	2,340	2,479	
New South Wales	•••		67,372	้กีจี6	200	
Queensland	•••		<u> </u>	-	88	
Тотаь			191,170	2,896	. 2,767	
*		-				
Excess of Imports				4,104	_	
Excess of Imports Excess of Exports	•••		94,503	- -	2,042	

Note.—The above figures are not included in the detailed Returns of Imports and Exports. The figures do not include sheep introduced from or into the neighbouring Colonies for grazing purposes.

No. 26.—RATES and AMOUNT of CUSTOMS DUTIES LEVIED upon PRINCIPAL DUTIABLE ARTICLES IMPORTED into SOUTH AUSTRALIA (exclusive of the Northern Territory) during the Year 1900.

PRINCIPAL DUTIABLE	е Актюре	s.	RATES OF DUTY LEVIED DURING THE YEAR 1900.	Amount Received,
Apparel and Slops		ad val. {	Mowers and binders, forks, spades, reaping hooks, soythes, and sickles, Free; other, 15%, 25%,	£ 5,294 30,081
Beer: In bottle		per Gall,	15% 1s. 6d. 1s. 2d.	9,675 283
Bioycles and parts		ad val. $\left\{\right.$	25% (except tubes and rims unfinished, and tyres, Free).	} 4,171
Putter.	··· ···	{	11s. 6d. to 33s per doz. pairs, or 25%, ad ral. (except children's, Free).	9,845 2,101
Com the		por 210.	2d.	970
G. G Chicama		, , {	3d. Coffee, rnw, 3d. , roust or ground, 4d. , Mixture, and Chicory, 6d.	4,131 3,200
D		"	3d. 15% and 25%; part, Free.	2,691
Earthenwaro		, {	Brown earthen ware and stone ware, 20%; other (except china door knobs, Free), 15%	3,577
Fancy goods Fish, dried, preserved, pickled, and	l salted	}	In pickle or brine 10%, ad ral.; dried and salted, and sardines, 1d. per lb.; other preserved, 2d. per lb.	5,816
Fruits: Dried: Currants Dates and Raisins Fresh	 	per Lb. per Bush.	2d. 3d. 1s.	7,437 8,217 8,870
Furniture		ad val.	25%	118,3

11

UATES and Amount of Customs Duties Levied upon Principal Dutiable Articles Imported into South 'Australia (exclusive of the Northern Territory) during the Year 1900—continued.

F	RINOIE	PAL D	UTIAB	LE AR	TICLE	s.	J	RATES OF DUTY LEVIED DURING THE YEAR 1900.		AMOUNT RECEIVED.
***************************************	Ім	PORT	·Duti	ESc01	ıt.			The state of the s		;
Hass and Gla Silvered Gla Glassware, and bottl Other	nss cut, ei	 ngrav				und, }	ad ral.	. 25% 20% 15%	}	£ 4,289
		n Dan	 	Vantin				15s.	,	3,257
Hats, Felt (ot)	ner thu	пьоу	s and .	Louths	,	•••	per Doz.			ï
lops	•••	•••	•••	•••	,	•••	per Lb.	6 <i>d</i> .		4,785
Iosiery	•••	••••	***	•••	•••	•••	ad val.	Knitted, 20%; other, 10%		6,792
fron: Columns, G and over i				Tubes	(6 ·in	ches (per Ion	40s.		1,082
Jewellery							ad val.	25 %		6,388
-		•••			,	•••		40		ľ
Live Stock : Horned Cat	ttle	•••	•••		•••		Each	11.		(a) 5,949
Sheep	•••	•••	•••	•••	•••	•••	**	18.	'	(a) 2,158
Machinery : Engines an	d parts	there	of and	Boiler	s		ad val.	Gas, portable, and traction engines, and pressure gauges, Free; other, 25%	}	1,353
Other			•••				, {	pressure gauges, Free; other, 25%, 20%, or 25% (except for textile and engineering industries, flour milling,	}	5,059
Malt						1	oer Bush.	&c., Free). 4s. 6d.)	2,384
	otont			***	•		ad val.	20%		5,415
Medicines, P		•••	•••	•••	•••	•••				
Milk, Presory		•••	•••	•••	•••	•••	per Lb.	Organs, pipe, 25%; other, 15%. Har- moniums and pianofortes, 15%;	1	2,165
Musical Inst	rument	s	•••	•••	•••	•••	ad val.	moniums and pianofortes, 15%; other, 10%	13	3,860
Oil:	hull-N						nan Gull	6d.		1,845
Castor (in Kerosene	orirk)	•••	•••	•••	•••	•••	per Gall. "	3d.	1	13,062
Linseed	•••	•••	•••	•••	•••	•••	17	6d.		1,508
Oil and Floo	r Cloth	•••	•••	•••	•••	•••	ad val.	15%		3,384
Paper, Wrap	ping	•••	•••	•••	•••		per Cut.	3s. 4d.		3,083
Plate and Pl	ated W	are	•••	•••	•••	•••	ad val, {	Metal services, spoons and forks, 15%; other, 25%	}	5,764
Potatoes		•••	•••				per Cwt.	15.		1,637
Spirits: Brandy	··· ·		.;; .;; C.	···		ner pr	oof Gall.			12,176 9,872
Gin and G Rum	onova (ung ac	ար	•,,		" }	154,	K	2,237
Whiskey Starch	•••	•••	•••	•••	•••		"per Lb.	2d.	1	69,828 3,288
Sugar, Treac			8908				per Cwt.	38.		49,237
0 ,	, and		~200	•••	•••	•••	•	3d.		40,951
Tea	•••	•••	•••	•••	•••	•••	per Lb.	ou.		10,000
Tobacco: Unmanufa	ictured						,,	1s. 7åd.		16,501
Manufacti Cigars and	ired	•••	•••	•••	•••	•••	"	Snuff, 6s.; other, 2s. 9d. 6s. 3d.		18,541 11,752
			•••	•••	•••	***	11 	158.	1	1,657
Wine : Spar ,, Othe		•••	•••	•••	•••	•••	per Gall.	If not containing more than 35 per	Ţ	1,739
"		•••	•••	•••	•••	•••	" `	cent. of proof spirit, 12s.	1	,
Wood and T Boards Deals, Bat Woodware	tens, S	•••	and Qu	arterin	gs 	per 10 per 4	00 Sup. Ft. 0 Cub. Ft. ad val.	1s. 6d. 2s. 6d. 25%		6,065 4,951 3,453
Woollens:				,						5033
Blankets Tweeds ar		 hs			•••	•••	"	1.5°/ _o 15°/ _o 10°/ _o		2,014 5,508
Dress Piec	ce Good	ls	•••	•••	•••		11	10%	l l	7,261 10,544
Other	17	•••	•••	•••	•••	•••	19	15%		10,011
Tom.	T. AND	ייענונו	ON TH	ו ממטמ	שמונו	Rear	ived on)			
	RINCIPA	UNT	OL TH	LOKI.	JUTY	LULUE	TAIND ON !		11 (b) 641,345 —

Note.—For rates of duty levied in the Northern Territory, see Table No. 11, p. 213.

(a) Imports by Sea only.

(b) Gross receipts including drawbacks and refunds, amounting to £70,926.

11541—1

House of Commons Parliamentary Papers Online. Copyright (c) 2005 ProQuest Information and Learning Company. All rights reserved.

No. 27.—AVERAGE LIABILITIES and ASSETS of the BANKS in respect of their Transactions within the COLONY during the last Quarter of the Year 1900.

						LIABILITIES.
Notes in Circulation	•••	•••		•••		£ 391,689
Bills "	•••	•••	•••			10,667
Balances due to other Banks	•••		•••	•••		35,019
Deposits	•••	•••	•••	•••		5,778,325
						Assets.
Coined Gold, Silver, and other Metals	•••		••	•••		£ 1,618,108
Gold and Silver in Bullion or Ingots		•••	•••			11,836
Government Securities	•••	•••	•••	•••		111,439
Landed Property and Bank Premises	•••	•••	•••	•••		461,449
Notes and Bills of other Banks	•••	•••	•••	•••		36,091
Balances due from " "	•••	•••	•••	•••		65,640
Notes and Bills discounted and all other	r Deb	ts to B	anks	•••		4,244,729

No. 28.—Amount deposited in and withdrawn from the Savings Banks during the Year ended 30th June, 1900, with the Number of Depositors and Amount standing to their Credit at the close of the Year.

		Амоинт							
Number of Depositors at the End of the Year.	Deposited during the Year.	Withdrawn during the Year.	Of Depositors' Balances at the Close of the Year, including Interest.						
106,122	£ 1,832,369	£ 1,696,874	£ 3,489,083						

No. 29.—Number of Post Offices, Length of Mail Routes, Number of Ship and Inland Letters and Newspapers Transmitted, and Amount of Money Orders Issued and Paid during the Year 1900.

Post OFFICES. Constitution of the control of the c	OF		ERS AND PA		Newspa	PERS TRAN	AMOUNT OF MONEY ORDERS.		
	Ship.	Inland.	TOTAL.	Ship.	Inland.	TOTAL.	Issued.	PAID.	
No. 699	Miles. 15,629	No. 5,368,168	No. 16,405,757	No. 21,773,925	No. 3,077,085	No. 6,879,266	No. 9,956,351	£ 256,542	£ 287,760

⁽a) Including length of mail routes in the Northern Territory.

No. 30.—NUMBER of STATE TELEGRAPH STATIONS, LENGTH of LINES and WIRE, NUMBER of MESSAGES TRANSMITTED, and AMOUNT of RECEIPTS during the Year 1900.

	Leng	ги оғ	Number		Rec	EIPTS.	i	Q
Number of Stations.	Line. (b)	Wire.	OF MESSAGES TRANS- MITTED. (a)	Local Lines.	Intercolonial Line,	South Australian Portion of International Receipts.	Тотаь.	GROSS VALUE OF INTER- NATIONAL MESSAGES.
285	Miles. 5,742	Miles. 17,543	1,207,288	£ 19,218	£ 37,954	£ 56,292	£ 113,464	£ 583,016

(a) Including International Messages and Messages in transit.
 (b) Excluding railway telegraphs, but including length of telegraph lines running through the Northern Territory of South Australia.

No. 31.—STATISTICS of the GOVERNMENT RAILWAYS (a) and TRAMWAYS for the Year ended

30th June, 1901.	
	1900–1901.
Length of Line open at end of Year Miles	1,736
Distance travelled by Trains Miles	4,393,181
Passenger and Goods Traffic:	
Passengers carried No.	(b) 8,497,946
Average Distance travelled per Passenger Miles	11.85
Total Distance travelled by Passengers Miles	100,717,767
Average Receipts per Passenger per Mile d.	0.66
Weight of Goods and Live Stock carried Tons	1,628,444
Ton-Mileage of Goods and Live Stock Miles	202,649,157
Average Receipts (Goods and Live Stock) per Ton per Mile d.	1.00
Receipts:	
Passengers £	276,980
Mails, Parcels, and other Coaching Receipts £	82,192
Goods £	786,057
Live Stock £	56,962
Other Receipts £	34,425
TOTAL RECEIPTS £	1,236,616
Expenditure:	
Maintenance of Ways, Works, and Buildings £	185,292
Locomotive Power £	292,271
Horse Power £	1,642
Rolling Stock—Repairs and Renewals £	68,654
Traffic Expenses £	164,589
General Charges £	15,029
Compensation £	1,562
TOTAL EXPENDITURE £	729,039
Net Receipts £	507 577

Note.—There are no private railways in the State of South Australia proper.

(a) Exclusive of the Palmerston Line (Northern Territory), for particulars of which see Table No. 12, p. 214.

(b) Including 3,215,315 number of journeys estimated to be made by season ticket holders. Each season ticket holder is assumed to make 626 journeys in the year.

'No. 32:- Nomber of Lots, and Average Price of Land Sold for Cash, or of which the Credit Purchase was completed, and Total Amount Realised therefrom, during the Year 1900.

	Section 1		,		<u> </u>		· 1		 LAND		Average Price	Amount
	* . *								No. of:Lots.	Extent.	per Acre.	Realised.
	By Auction: Town Suburban Country Sales at Fixed Credit Sales Sales of Porti	Purchas	e comp	oleted under	Claus	e 25, A	 	 f 1872	 No. 89	22 - 14,865 38,964 35	£ s. d. 15 7 6 0 17 4 0 19 0 0 19 0	50,099
`~	· · · · · · · · · · · · · · · · · · ·	Total	•••	••••	•••	•••	•••	••	 330	53,886		50,099

No. 33.—EXTENT of CROWN LANDS ALIENATED and LEASED, and of LAND remaining Unoccupies, on 31st December, 1900.

		EXTENT ALIENATED (WHOLLY OR CONDITIONALLY).	EXTENT HELD UNDER LEASE.	EXTENT UNOCOUPIED.
		Aores.	Acres.	Aores.
	South Australia (except Northern Territory)	8,073,814	34,274,133	150,896,853
; .	Northern Territory	473,195	186,749,480	147,894,125
	TOTAL	8,547,009	271,023,613	298,790,978

No. 34.—Amount received at the Treasury for the Sale and Occupation of the Crown Lands during the Year ended 30th June, 1901.

	Sources of Receipts.	Amount.
	Purchase Money and Interest, &c.: Land Sales	£ 40,875
	Gold Leases, &c., and Licenses	1,508 1,720
,	Homestead Leases	2,176
	Mineral Leases and Licenses	1,284 26,758
	Perpetual Leases	20,885 21,813
	Lands granted as Educational Endowments	6,236 3,250
	Miscellaneous	22,383
	Тотац	151,888

No. 35.—Area of Crown Lands Leased for Depasturing Purposes, and Number of Depasturing Certificates, at the end of the Year 1900.

	LANDS LEASED F	or Depasturing.	Depast	DEPASTURING CERTIFICATES ISSUED. (a)					
	Number of Leases.	Extent Leased,	Number of	Ont	tle.				
	or newon.	1 Double of	Certificates.	Large.	Small.				
:		Sq. Miles.		No.	No.				
	514	105,529	180	4,252	34,370				

⁽a) Exclusive of those issued by District Councils.

No. 36.—EXTENT of LAND under the PRINCIPAL CROPS and FALLOW during the Year ended 31st March, 1901.

- 1		N	ATUR	E OF I	PRINO.	IPAL C	ROPS.				EXTENT UNDER CROP.	<i>1</i>
F	or Grain :									1	Acres.	
į		•••	•••	•••	•••	•••	•••	•••	•••]	1,913,247	
ł		•••	•••	•••	•••	•••	•••	•••	•••		15,352	
!	Oats	•••	•••	•••	•••	•••	•••	•••	•••		27,988	
		•••	•••	•••	•••	•••	•••	•••	•••		4,454	
[]	or Green Fo	rage :								1	' 1	
ì			•••	•••	•••	•••	•••				10,127	
	Other kinds	s; and	Sown	Grasse	×s	•••	•••	•••	•••		25,195	*
	łay		•••			•••		•••	••]	341,330	
į I	otatoes	•••	•••	•••		•••	•••	•••	•••		6,628	
. .	/ineyards	´	•••	•••	•••	•••	•••	•••				
		•••	•••	•••		•••		•••	•••		20,158 16,001	
1 1	fallow Land	•••	•••	•••		•••	•••	•••			887,540	
1												
	Ť	'OTAI	Exti	ENT UI	DER	CULTI	VATION				3,279,406	

Note.—Exclusive of the Northern Territory, for which there are no returns.

No. 37.—Gross Produce and Average Yield per Acre of the Principal Crops during the Year ended 31st March, 1901.

	Nan	TURE	or Pi	RINCIE	AL CR	ops.	GROSS PRODUCE.	Average Yield PER AGRE.		
	Wheat Barley Oats Peas		•••	•••				Bushels, 11,253,148 211,102 366,229 67,415 Tons, 14,566	Bushels. 5°88 13'75 13'09 15'14 Tons, 2'20	
, 1	Hay Wattle Bark	•••			•••	•••		353,662 8,330	1.03	
	Wine made (by gr	owors	and v	vinema	kers)	•••	Gallons. 2,813,301	-	
	Grapes sold Raisins mad							Cwts. 222,320 8,151	=	

Note.—Exclusive of the Northern Territory, for which there are no returns,

No. 38.—NUMBER of each KIND of LIVE STOCK during the Year ended 31st March, 1901.

†	Description of Stook,										NUMBER OF LIVE STOCK.	
•	Trampel Cattle				:		•••	•••	•••	•	166,790 (a) 214,761	
·	Sheep and Lambs Pigs			•••	í						5,235,220 89,734 8,945	

Note.—Exclusive of the number of Live Stock in the Northern Territory, for which see Table No. 13, p. 214.
(a) Of which 75,942 were milch cows.

11541-1

No. 39.—Number and Amount of Mortgages on Land and of Preferable Liens on Wool Registered in the Colony, and Number and Amount of Mortgages Discharged, during the Year 1900.

					Number.	Amount.
Mortgages on La		æ				
Contracts Registered : In General Registry Office In Lands Titles Registration Office	•••	•••		•••	61 3,578	69,318 1,671,445
Total	•••	•••	•••	•••	3,639	1,740,763
Discharges Registered : In General Registry Office In Lands litles Registration Office	 		•••	•••	50 3,007	33,977 1,308,397
Total	•••	•••	•••	•••	3,057	1,342,374
PREFERABLE LIENS ON	WOOL.					
Number of Liens Registered Number of Sheep " Amount of Liens "	•••	•••	•••		354,992 —	<u> </u>

No. 40.—Number of Bills of Sale Registered, with Amount of Liabilities thereon, during the Year 1900.

Bills of Sale Registered.	Amount of Liabilities Thereon	
No.	£	
1,429	216,558	

No. 41.—Number of various Manufactories and other Establishments, with the Number of Workpeople Employed therein, on the 31st March, 1901.

Nature of Industry.	Number	Workpeople Employed.			
ARIONE OF INDUSTRIA			of Works, &c.	Males.	Females,
Manufacture of Agricultural Implements Aërated Waters and Cordials Blacksmiths' and Wheelwrights' Shops Bioyole Making and Repairing Boot and Shoe Factories Broweries and Malting Brickyards Brickyards Butter and Cheese Factories and Oreameries Cabinetmaking, Upholstery, and Joinery Works Cothing, Tailoring, and Dressmaking Establish Coachbuilding, Wagen, and Trolley Works Confectionery and Biscuit Factories Distillories Foundries, Engineering, and Railway Works Fellmongeries, Wool-pressing and Scouring Wor Gas Works Jam Making, Fruit Preserving, and Raisin Mak Meat Preserving, Bacon and Ham Curing Patent Slips and Bostbuilding Yards Potteries Printing, Lithography, and Bookbinding Works Saddlery and Harness Manufactories Salt Works Saw Mills Smelting Works Topp, Chadle, and Russian Tallow Works Tanneries Tinware and Galvanized Iron Works Toblacco and Cigar Factories Wine-making Establishments	ments	::::::::::::::::::::::::::::::::::::::	38 31 43 21 29 25 50 64 36 101 41 10 9 40 11 9 19 13 9 5 41 22 4 35 50 64 36 101 41 10 9 40 11 12 22 4 4 13 5 6 6 6 6 7 8 8 8 8 8 8 8 8 8 8 8 8 8	No. 262 173 161 104 841 853 819 188 449 806 406 155 101 2,796 128 132 147 177 87 84 872 184 90 570 118 2,443 212 309 264 201 159	No. 2 8 - 8 - 2 854 - 3 - 9 1,710 - 63 - 7 - 109 - 3 - 292 4 - 1 - 4 - 1 137

No. 42.—Number of Gold and Mineral Claims and Leases, and Goldfields Licences granted, with the Extent of Land Claimed and the Amount of Rent payable for Gold and Mineral Leases, during the Year 1900.

F	MINERAL CLAIMS.		Gold	Minera	al Èeases.	Góld	LEASES.	Goldrields Licences
	Number.	Extent Claimed.	CLAIMS.	Number.	Amount of Annual Rent.	Number.	Amount of Annual Rent.	(MINERS' RIGHTS) GRANTED.
	689	Acres. : 27,000	No. 9	69	£ s. d.	294	£ s. d. 274 6 0	No. 2,365

No. 43.—QUANTITY and VALUE of VARIOUS KINDS of MINERALS produced during the Year 1900.

G	oʻld.	SILVER AND SILVER - LEAD.	 Côpper,	Tin,	Other Minerals.	TOTAL
Oz.	£	£	£	£	£	£
24,086	82,188	520	386,015	774	45,631	515,128

Note.-No coal was obtained during the year.

No. 44.—Average Market Price of Wheat per Imperial Bushel, and Price of Fat Sheep and Cattle per Head, in the Adelaide Markets, during the Year 1900.

					M	ER	180	FA	тW	WETHERS, FAT CATTL						TLE	, PER HEAD.																	
_	I	P)	EAT, ER RIAL HEL.				P	er l	HEA:	D,	•	·			-		. :	Firs	t Ol	88								Se	cond	l Cla				
	1	סטפ	nru.	X	irs	t O	lass	•	s	ecoi	nd	Cla	88.		Bı	ıllo	ook	3.	Ī		C	owe	·.			Bu	lloc	ks.	•		(ow	١.	
January .	- 1		d. 8	10	<i>d</i> ,	to	s. 14	d. 0	9.	<i>d</i> .	to	3. 11	đ. 0	1	10	t	o 10	. 0		£ 5 1	<i>i</i> .	to	£	s. 10	£	10	to	£	10	£	10	to	£	E #
March	.	2	81	15	0	,,	18	0	12	0	"	14	6	1	0	,	, 1	١ 0	1	6	0	11	8	0	6	Q	"	8	0	4	10	11	5	0
Мау	.	2	8)	17	0	**	21	0	14	0	. 33	15	0	12	0	,	, 1.	10		8	0	11	10	10	9	0	,,	11	0	6	0	11	7	10
July	$\cdot $	2	11	17	0	17	21	0	14	0	. 1)	15	Ò	12	0	,	, 1-	10		9	Ò	"	11	0	9	0	"	11	0	5	10	,,	7	10
September	\cdot	2	10	14	0	11	19	0	12	0	"	13	6	12	0	,	, 1-	0	1	9	0	,,	11	0	9	0	11	11	10	7	0	,,	8	10
November		2	81	10	0	,,	12	6	8	0	11	10	Ģ	10	0	٠,	, 1	0		8	0	11	9	10	8	0	,,	9	0	6	0	17	7	10

No. 45.—Average Rates of Wages in the Province of South Australia for various Descriptions of Labour for the Year 1900.

[Extracted from Part 3 (Production) of the Statistical Register of South Australia, 1900.]

DESCRIP	tion of Labour,		AVERAGE RATES OF WAGES.
Domestic, with Board and Lod	ging:		£ s. d.
General Servants, Male Female Cooks, Male Female House and Kitchen Maids Laundresses		per Annum " per Week " "	45 0 0 25 0 0 1 8 0 0 14 0 0 10 0 0 12 0
Farm: Married Couples, with Board Single Mon- Harvest hands Milkmen, with Board and L Dairymaids Man and Wife, dairy work, Cheesemakers (Good Hands)	odging with Board and Loc	per Week	50 0 0 40 0 0 1 5 0 0 15 0 0 10 0 1 5 0

G 7

AVERAGE RATES of WAGES in the PROVINCE of SOUTH AUSTRALIA for VARIOUS DESCRIPTIONS of LABOUR for the Year 1900—continued.

	Des	CRIPTION	OF LABOUE			AVERAGE RATES OF WAGES.	
	Hotel: Barmen, with Board and	d Lodging			per Week	£ s. d	
	Barmaids	a nouging	•••	•••	-	0 15 0	,
	"Boots" and Men Serva	ints, with I	Board and I	odging)1	0 15 0	i
	Ostlers, with Board and			2	"	0 17 0	i
	Stablehelps, Youths, wit	th Board an	nd Lodging)1)2	0 10 0	
	Sheep and Cattle Stations	:	1				
	Shepherds, Married, w	vith double	rations		per Annum	35 0 0	i
1	" Single, wit	th rations, i	f Hutkeepe:	is provided	.))	35 O O	1
	. ", "	-,, -]	keeping the	ir own hute	, ₃₃ .	4000.	
	Hutkeepers "	"				30 0 0	
	Man and Wife	**	.40 .44	•••		60 0 0	1
	Men for General Worl	k "				- 40 0 0-	ŀ
	Bush Carpenters	"		•••		65 0 0	1
	Men Cooks			•••	.,	45 0 0	l ·
	Teamsters	27			"	45 0 0	I
	Bullock Drivers	**	•••	•••		52 0 0 .	I
	Sheepdrovers	"	•••	•••	"	60 0 0	Į.
. 1		22	•••	•••	1)		
- 1	Stockmen	22	•••	•••	"	70 0 0	
- 1	Coltbreakers	**	•••	•••	. ,,	70 0 0	
	Water Drawers	22, .	•••	,	,,	40 0 0	
	Well Sinkers Avera	ge earning	s, contract	work, with	per Week	200	
!	Woo. Pressers (rati	ons			Thei ween	200	
1	Sheep Shearers, average	ge earnings	ner 100 (c	overing cost	of rations)		
	and cook's wages)			••• •••	}	0 15 0	
	Trades, &c. :						
1	Bakers, with Boardand	l Lodging (c	ountry dist	ricts)	per Day	056	
1	, without	11	, ,,	• •••	^ " ·	084	ف ا
	Blacksmiths	"	"	i	"	0 10 0	
1	Dutalalamous			•••	"	0 10 0	
1	Brickmakers		-	non	1,000 bricks	0 10 6	
f	Builders' Labourers					0 7 0	
1				•••	per Day		
1	Butchers, with Board	_	•	•••	27	0 5 3	
	Cabinet Makers	• •••	•••	•••	"	0 9 0	i
	Carpenters		•••	•••	,,	0 9 0	
.				***	,, ,		
.	Carriage Builders		•••	•••	"	086	
	Carriage Builders			•••	••	080	
		vorkers), av		•••	"		
	Carriage Builders Cigar Makers (piece w Coopers	vorkers), av	verage earn	ngs	" "	0 8 0	
	Carriage Builders Cigar Makers (piece w Coopers Day Labourers	vorkers), av ·······	verage earni	ngs))))))	0 8 0 0 9 0 0 8 0	
	Carriage Builders Cigar Makers (piece w Coopers Day Labourers Iron Moulders	vorkers), av ·······	verage earni	ngs	22 22 22 22 22	0 8 0 ' 0 9 0 0 6 0 0 9 6	
	Carriage Builders Cigar Makers (piece w Coopers Day Labourers Iron Moulders Masons	vorkers), av	verage earni	ngs))))))))))))))))))))))))))	0 8 0 0 9 0 0 6 0 0 9 6 0 10 0	
	Carriage Builders Cigar Makers (piece w Coopers Day Labourers Iron Moulders Masons Millers	vorkers), av	verage earni	ngs	22 22 22 22 22	0 8 0 0 9 0 0 6 0 0 9 6 0 10 0	
	Carriage Builders Cigar Makers (piece w Coopers Day Labourers Iron Moulders Masons Millers Miners	vorkers), av	verage earni	ngs))))))))))))))))))))))))))	0 8 0 0 9 0 0 6 0 0 9 6 0 10 0 0 9 0 0 7 0	
	Carriage Builders Cigar Makers (piece w Coopers Day Labourers Iron Moulders Masons Millers Miners Painters and Glaziers	vorkers), av	verage earni	ngs))))))))))))))))))))))))))	0 8 0 0 9 0 0 6 0 0 9 6 0 10 0 0 9 0 0 7 0 0 8 0	
	Carriage Builders Cigar Makers (piece w Coopers Day Labourers Iron Moulders Masons Millers Miners Painters and Glaziers Plasterers	vorkers), av	verage earni	ings))))))))))))))))))))))))))	0 8 0 0 9 0 0 6 0 0 9 6 0 10 0 - 0 9 0 0 7 0 0 8 0 0 9 0	
	Carriage Builders Cigar Makers (piece w Coopers Day Labourers Iron Moulders Masons Millers Miners Painters and Glaziers	vorkers), av	verage earni	ings))))))))))))))))))))))))))	0 8 0 0 9 0 0 6 0 0 9 6 0 10 0 0 9 0 0 7 0 0 8 0 0 9 0	
	Carriage Builders Cigar Makers (piece w Coopers Day Labourers Iron Moulders Masons Millers Miners Painters and Glaziers Plasterers Saddlers	vorkers), av	verage earni	ngs))))))))))))))))))))))))))	0 8 0 0 9 0 0 6 0 0 9 6 0 10 0 - 0 9 0 0 7 0 0 8 0 0 9 0	
	Carriage Builders Cigar Makers (piece w Coopers Day Labourers Iron Moulders Masons Millers Miners Painters and Glaziers Plasterers Saddlers Sawyers	vorkers), av	verage earni	ings))))))))))))))))))))))))))	0 8 0 0 9 0 0 6 0 0 9 6 0 10 0 0 7 0 0 8 0 0 9 0	
	Carriage Builders Cigar Makers (piece w Coopers Day Labourers Iron Moulders Masons Millers Miners Painters and Glaziers Plasterers Saddlers Sawyers Shoemakers	vorkers), av	verage earni	ngs)))))))))))))	0 8 0 0 9 0 0 6 0 0 9 6 0 10 0 0 7 0 0 8 0 0 6 0	
	Carriage Builders Cigar Makers (piece w Coopers Day Labourers Iron Moulders Masons Millers Miners Painters and Glaziers Plasterers Saddlers Sawyers Shoemakers Tailors	vorkers), av	verage earni	ngs	" " " " " " " " " " " " " " " " " " "	0 8 0 0 9 0 0 6 0 0 9 6 0 10 0 0 7 0 0 8 0 0 9 0 0 6 0 0 8 0	
	Carriage Builders Cigar Makers (piece w Coopers Day Labourers Iron Moulders Masons Millers Miners Painters and Glaziers Plasterers Saddlers Sawyers Shoemakers Tailors Tanners	vorkers), av	verage earni	ngs)))))))))))))	0 8 0 0 9 0 0 6 0 0 9 6 0 10 0 0 7 0 0 8 0 0 6 0 0 6 0 0 7 6	-
	Carriage Builders Cigar Makers (piece w Coopers Day Labourers Iron Moulders Masons Millers Miners Painters and Glaziers Plasterers Saddlers Sawyers Shoemakers Tailors Tanners Tinsmiths	vorkers), av	verage earni	ngs	" " " " " " " " " " " " " " " " " " "	0 8 0 0 9 0 0 6 0 0 9 6 0 10 0 0 7 0 0 8 0 0 6 0 0 6 0 0 1 0 0 7 6	
	Carriage Builders Cigar Makers (piece w Coopers Day Labourers Iron Moulders Masons Millers Miners Painters and Glaziers Plasterers Saddlers Sawyers Shoemakers Tailors Tanners	vorkers), av		ngs	" " " " " " " " " " " " " " " " " " "	0 8 0 0 9 0 0 6 0 0 9 6 0 10 0 0 7 0 0 8 0 0 6 0 0 6 0 0 7 6	

No. 46.—METEOROLOGICAL OBSERVATIONS taken at Adelaide (140 feet above sea-level), during the Year 1900.

•	Months	•			OF THE AIR IN SHADE.	Rainfaíl.
		,		Absolute Maximum.	Absolute Minimum.	
·	January February March April June July August September October November December			Deg. Fah. 112 107 103 75 79 66 66 67 76 91 105	Deg. Fah. 51 53 47 43 41 37. 35 39 37 40 47 48	Inches. 0 67 0 06 2 76 3 70 2 41 3 61 1 55 4 13 1 18 0 65 0 57
	FOR THE YE.	AR	•••	112	35	21.68

Note.—For Rainfall Observations taken at Port Darwin (Northern Territory), see Table No. 14, p. 215.

AUSTRALIA: -- SOUTH AUSTRALIA: -- NORTHERN TERRITORY.

No. 1.—Area, and Population of each Sex according to the Census taken in each of the Years 1891 and 1901.

				POPUL	ATION.				
AREA.	Particulars.	Accordin	G TO CENSU	s of 1891.	According to Census of 1901.				
		Males.	Females.	TOTAL.	Males.	Females.	TOTAL.		
Sq. Miles. 523,620	Total Population (except shipping (a) and Aborigines). Aborigines	12,849	338 7,806	4,898 20,655	3,609 12,418	487 10,817	4,096 23,235		

⁽a) The population on board vessels in harbours are included with the shipping particulars given for South Australia, Table 1, p. 181.

No. 2.—Number of Persons of each Sex who arrived from, and departed to, the undermentioned Places (by Sea) during the Year 1900.

,	1	MMIGRANTS	ş.		EMIGRANTS	·
Countries.	Males.	Females.	TOTAL.	Males.	Females.	TOTAL.
04 0	285 1	61	346 1	311 13	68 	379° 13
Total	286	61	347	324	68	302

No. 3.—Total Gross Amount of Public Revenue and Expenditure in each of the Years ended 30th June 1899, 1900, and 1901.

	1898-9.	1899-1900.	1900-1.
	£	£ 72,471	· £ 62,642
REVENUE	65,781 140,614	153,142	156,303
EXPENDITURE (a)	140,014	100,112	100,000

⁽a) Exclusive of the payments of the Northern Territory towards the redemption of the Public Debt of the Colony of South Australia.

No. 4.—Gross Amount of the various Branches of the Public Revenue and Expenditure during the Year ended 30th June 1901.

Branches of Revenue.	GROSS AMOUNT.	Branches of Expenditure.	Gross Amount.
Customs: Import Duties (for 6 months) (a) Storage and Tonnage Dues Land and Income Tax Stamp Duties Licenses (except from Crown Lands) Crown Lands: —Sales Gold Leases, Miners' Rights, &c	£ 17,922 858 1,013 459 -464	Government Resident and Office Customs and Marine (for 6 months) (a) Law Officers Police Gaol Survey Goldfields and Mining	£ 2,649 2,711 394 8,001 1,854 442 6,260
Pastoral Leases, Licenses, &c Other Leases, Licenses, &c	8,128 453	Postal Expenses for 8 months (a)	4,011
Goldfields and Mining: Fees_for extraction of Gold in Government Cyanide works Recoveries from assisted Mining Companies	} 2,915 —	Education Botanic Gardens	36 <u>4</u> 354 . 5,244
Tolls, Dues, Fees, &c.: Light Dues	786 116 239 376	Railway Expenditure Charitable Institutions Commission to South Australia for Management of Northern Territory	.25,593 2,492 1,590
Refund of cost of survey of railway line (Pine Creek to Katherine) Postal Receipts (for 8 months) (a) Miscellaneous	255 1,960 443	Interest on Bonds and Stock (b) Interest, &c., on account current with South Australia Exchange on Drafts Subsidy in aid of Pearl Shell Fishery	66,339 26,161 860 148
Net Amount transferred by Federal Government on account of Customs and Postal Receipts (a)	52,247	Miscellaneous	836
Тотац	62,642	TOTAL	156,303
		Redemption of Bonds (b)	4,154

⁽a) The Federal Government took over the control of the Customs Department on 1st January 1901, and the Postal Department on 1st March 1901, and transferred the net receipts to Revenue Account of the Northern Territory.

(b) The amounts given under interest and redemption of bonds are the payments of the Northern Territory towards the interest and redemption of the Public Debt of the Colony of South Australia as a whole.

PUBLIC DEBT.—See under South Australia, Table No. 12, page 185.

No. 5.—NUMBER and TONNAGE of BRITISH and FOREIGN VESSELS ENTERED and CLEARED at PORT DARWIN (NORTHERN TERRITORY) in each of the Years 1898, 1899, and 1900.

			•		ENTE	RED.					CLEA	RED.		
2	YEARS. BRIT		ısıı.	Fore	ign.	Тот	AL.	BRIT	ISII.	Fore	ign,	TOTAL.		
			Vessels.	Tons.	Vessels.	Tons.	Vessels.	Tons.	Vessels.	Tons.	Vessels.	Tons.	Vėssels.	Tons.
1898			72	92,560		_	72	92,560	74	92,441	_		74	92,441
1899	•••		72	94,903	. –	. –	72	94,903	78	94,982	_		73	94,982
1900			54	69,264	1	2,156	55	71,420	53	69,559	1	2,156	54	71 715
									l					

No. 6.... Number and Tonnage of British and Foreign Vessels Entered and Cleared, with Cargoes and in Ballast, at Port Darwin (Northern Territory) from and to Each Country during the Year 1900.

	!	With C	ARGOES.			In Ba	LLAST.		With C.	ARGOES	and in B	ALLAST.
COUNTRIES FROM- AND TO WHICH ENTERED AND CLEARED.	BRIT	чвн.	Fori	sign.	Brit	чен.	Fori	eign.	Brit	rish.	Fore	ion.
AND UIBARIAD.	Vessels.	Tons.	Vessels.	Tons.	Vessels.	Tons.	Vesssls.	Tons.	Vessels.	Tons.	Vessels.	Tons.
					•	ENT	ERED.			•		٠ . ا
British Possessions : Singapore	3	1,174	<u> </u>			_	_		3	1,174	_	, - T
Hong Kong	21	34,223	_	_	-	_	-	_	21	34,223	-	-
Western Australia	7	410	-	_	-	-	-	-	7	410	-	_
Victoria	9	13,139		_	- '	· –	-	·	9	13,139	-	-
New South Wales	11	19,918	_	-	 	-	-	! ·_	11	19,918	-	<u>'</u> –
Other	1	230	_	-	1	70	-	-	2	1 300] -	! -
Dutch Possessions	-	-	_	-	1	100	1	2,156	1	100	1	2,156
TOTALS OF BRITISH }	52	69,094			2	170	1	2,156	54	69,264	1	2,156
Vessels	-		52				3				55	
TOTAL Tons		69	,094				,326			71	,420	
						OLE	ARED:					
British Possessions : Hong-Kong	20	33,057	_		_	: -	<u> </u>	: -	20	33,057	_	
Western Australia	9	1,518	_	_	_	. –	-		. 9	1,518	_	_
Victoria	8	11,713	_	_	_	!	-	-	8	11,713	ļ _	-
New South Wales	14	23,240	_	-		· -	-	_	14	23,240	-	-
Other	-	-		_	-	_	1	2,156	-	-	1	2,156
Manila	2	. 31	-	-	1 -	·	-	_	2	31	; <u> </u>	· _
TOTALS OF BRITISH.) AND OF FOREIGN	53	69,559	_	_	_		1	2,156	58	69,559	1	2,156
TOTAL (Vessels			53				1				5 1	
! Tons		69	,559		Ί		2,156			7	1,715	

No. 7.—Total Value of the Imports and Exports of Merchandise, and of Bullion and Specie, into and from the Northern Territory, distinguishing the Exports of Domestic and Other Produce, in each of the Years 1898, 1899 and 1900.

		,	Tankanana		Exports.							
Years	,	Imports,		Merch	indise.	Bullion a						
I EARS,		Merchandise.	Bullion and Specie.	Тотап.	Produce of the Northern Territory.	Produce of other Countries.	Produce of the Northern Territory.	Produce of other Countries.	Тотаћ.			
1898		£ 103,960	£ 10,000	£ 113,960	£ 95,356	£ 2,773	£ 84,467	£	£ 182,596			
1899		121,880	10,000	131,830	92,577	2,614	63,459	_	158,650			
1900	•••	124,666	15,000	139,666	92,772	1,753	67,694	-	162,219			

Note.—The above figures are inclusive of the imports from and exports to South Australia proper,

No. 8.—TOTAL VALUE of IMPORTS and EXPORTS by SEA and by LAND (including Bullion and SPECIE) into and from the Northern Territory from and to Various Countries during the Year 1900.

					•				Exports.	
	Cov	NTRIE	s.				Imports.	Produce of the Northern Territory.	Produce of other Countries.	Тотац.
United Kingdom		•••		•••	•		£ 32,403	£ 24,661	£ 99	£ 24,760
British Possessions : Singapore	•••		•••		•••	• • •	1,079	555	55 ,	610
Hong Kong	•••				•••	·	24,470	6,438	89 ``	6,527
Western Australia	•••	•••	•••	•••	•••	•••	132	5,944	34	5,978
South Australia	•••	•••	•••	•••	•••		41,918	32,456	686	33,142
Victoria	•••	•••	•••	•••	•••		6,012	49,806	13	49,819
New South Wales	•••	•••	•••	•••	•••		27,375	26,430	120	26,550
Queensland	•••	•••	•••	•••	,		4,823	, 10,469		10,469
TOTAL BR	ITISH	Possi	ESSION	s	••••		105,809,	132,098	. 997	133,095
Germany				•••	•••			_	_ ·	-
Macassar	•••		•••	•••	•••		131	3,500	-	3,500
Масло	•••	•••		•••	•••	•••	560	-	-	_
Japan	•••	•••	•••	•••		•••	329	-	-	
Manila	•••	•••	•••	•••	•••	,	4	207	632	839
Other Foreign Countri	ies	•••	•••	•••	•••		31		25	25
TOTAL	•••	•••	•••	•••	•••	•••	139,666	160,466	1,753	162,219

No. 9.—QUANTITIES and VALUE of PRINCIPAL ARTICLES (including Bullion and Specie)
IMPORTED from VARIOUS COUNTRIES during the Year 1900.

Articles, and Countries whence Imported.	Quantities.	Value.	ARTICLES, AND COUNTRIES WHENCE IMPORTED.	Quantities.	Value.
Apparel and Slops (including Moleskin Clothing: United Kingdom Hong Kong South Australia New South Wales Other Countries	- - - -	£ 542 1,109 500 329 249	Butter: South Australia Victoria New South Wales Other Countries	2,003 1,913 10,385 1,996	£ 144 116 640 104 1,004
Total Beer: United Kingdom Hong Kong South Australia New South Wales Other British Possessions Germany	Gallons. 2,276 8,224 3,382 2,012 448 1,305	306 1,078 627 998 70 189	Coal: New South Wales Coke: Australian Colonies	Tons. 727	927
Total	17,647	2,668			
Boots and Shoes: United Kingdom Hong Kong South Australia New South Wales Other British Possessions		59 214 588 616 116	Cotton Piece Goods: United Kingdom Hong Kong South Australia New South Wales Other British Possessions	÷ - - -	1,256 456 192 517 211
Total		1,593	Total		2,632



QUANTITIES and VALUE of PRINCIPAL ARTICLES (including BULLION and SPECIE) IMPORTED from VARIOUS COUNTRIES during the Year 1900—continued.

ARTICLES, AND COUNTRIES WHENCE IMPORTED.	Quantities.	Value.	Articles, and Countries whence Imported.	Quantities.	· Value,
Drapery and Millinery: United Kingdom Hong Kong South Australia New South Wales Other British Possessions Total	1	£ 276 211 636 715 22 1,860	Iron: Bar, Rod, Sheet, Pipes, Rails, Columns, and Girders: United Kingdom South Australia New South Wales Other British Possessions	= ,	£ 650 366 115 33
Drugs and Chemicals: United Kingdom South Australia New South Wales	<u> </u>	141 324 1,310	Total Galvanized, Plain and Corrugated (including Manufactures):		1,164
Other Countries		1,944	United Kingdom South Australia New South Wales Queensland		344 135 · ' 321 3
	·		Total		803
Fancy Goods: United Kingdom Hong Kong New South Wales Other Countries Total		178 1,224 414 174	Jams, Jellies, and Preserves: Hong Kong South Australia Other Countries	<i>I.bs.</i> 9,194 56,882 . 2,143	138 925 73
			Total	68,219	1,136
Fish, Preserved: United Kingdom Hong Kong South Australia New South Wales Other British Possessions Total	Lbs. 2,755 16,241 4,256 14,268	83 386 135 315 10	Leather, Raw: South Australia New South Wales Other Countries Total	= -	214 208 137
Flour: South Australia Other Countries		3,806	Live Stook (all kinds): Hong Koug New South Wales Queensland		10 30 1,520
Total		3,843	Total		1,560
Government Stores : ¡United Kingdom	;; <u> </u>	2,647 17,777 210 20,634	Machinery (including Engines and Boilers): United Kingdom South Australia Victoria New South Wales Queensland Total		21,419 220 129 708 615 23,091
Grain—Rice: Hong Kong Macassar Other Countries	Zbs. 1,200,209 46,432 12,007	5,552 104 113	Meat, Preserved: Hong Kong South Australia New South Wales Other Countries	Lbs. 14,282 34,930 2,082 1,242	467 966 106
Total	1,258,648	5,769	Total	52,536	1,590
Hardware and Cutlery: United Kingdom South Australia New South Wales Other Countries	 	103 247 185 134	Milk, Preserved, and Compounds: United Kingdom New South Wales Other British Possessions	Lbs. 16,016 15,960 4,710	283 312 98
Total		669	Total	36,686	723

QUANTITIES and VALUE of PRINCIPAL ARTICLES (including BULLION and SPECIE) IMPORTED from VARIOUS COUNTRIES during the Year 1900—continued.

ARTICLES, AND COUNTRIES WHENCE IMPORTED.	Quantities.	Value.	ARTICLES, AND COUNTRIES WHENCE IMPORTED.	Quantities.	Value.
Oil of all kinds : Hong Kong South Australia New South Wales Other Countries		£ 725 319 677 204	Tea: Hong Kong South Australia New South Wales Other Countries	Lbs. 16,671 5,321 5,463 2,519	£ 451 316 263 154
Total		1,925	Total	29,974	1,184
` '					
Opium: Hong Kong Macão	Lbs. 3,243 282	6,684 560	Tobacco of all kinds (including Cigars): Hong Kong	Lbs. 9,587	797
Total	3,525	7,244	South Australia New South Wales Other Countries	17,380 8,260 2,022	2,574 624 218
Saddlery and Harness: United Kingdom South Australia New South Wales Queensland	·	27 259 163 224	Total	• 37;249	4,213
Total Spirits:		673	Tools: South Australia New South Wales Other Countries	=	171 115 120
Genera: United Kingdom Singapore Hong Kong	Gallons. 1,801 607 4,729 58	202 95 661 51	Total	-	406
Total	6,695	1,009	Wine: South Australia New South Wales	Gallons. 2,288 73	914 163
Whiskey: United Kingdom Hong Kong South Australia New South Wales	Gallons. 1,225 389 316 741	518 217 374 388	Other Countries	2,588	1,171
Other British Possessions	404	239	Wood and Timber:		
Other (except Methylated):	3,075 Gallons.	1,736	Singapore and Hong Kong South Australia New South Wales	=	316 290 194
Hong Kong South Australia New South Wales Other Countries	1,378 520 592 97	307 454 262 106	Total		800
Total	2,582	1,129	Bullion and Specie: Specie: Gold:	•	
Sugar :	. Cwts.	22.4	Victoria Now South Wales		5,000 10,000
Hong Kong South Australia New South Wales Queensland Other Australian Colonies	. 985 484 862 584 60	614 • 433 692 497 51		_	15,000
Total	2,875	2,287	TOTAL VALUE OF PRINCIPAL AND OTHER ARTICLES IM-	£139,	666.

Note.—The figures in the above table are inclusive of the Imports from South Australia proper.

No. 10.—QUANTITIES and VALUE of PRINCIPAL ARTICLES of DOMESTIC PRODUCE (including Bullion) Exported to Various Countries during the Year 1900.

ARTIOLES, AND COUNTRIES TO WHICH EXPORTED.	Quantities.	Value.	ARTICLES, AND COUNTRIES TO WHICH EXPORTED.	Quantities.	Value.
Bêche-de-mer: Hong Kong Macassar Total	103	£ 1,039 3,500 4,539	Live Stock—cont. Horses: South Australia Manila Total	No. 497 25 522	£ 2,988 187 3,175
Copper Ore: United Kingdom New South Wales Total	413	1,000 13,095 14,095	Pearl Shell : United Kingdom	Tons. 175	22,674
Hides and Skins : United Kingdom	No. 990	607	Wool: Queensland Other Australian Colonies Total	2bs. 96,048 4,292 100,340	3,202 82 3,284
Singapore New South Wales	2,071	392 1,728 2,727	Bullion: Gold: Hong Kong South Australia	Ozs. 1,420 679	5,067 2,582
Live Stock: Horned Cattle: Western Australia South Australia	1 4'***	5,790 26,762	Victoria New South Wales Total	14,934 3,933 20,366	49,614 10,4 3 1 67,694
Queensland	2,016	89,277	TOTAL VALUE OF PRIN- CIPAL AND OTHER ARTICLES OF DOMESTIC PRODUCE EXPORTED	_ £160,	466

Note.—The figures in the above table are inclusive of the Exports to South Australia proper.

No. 11.—RATES and AMOUNT of CUSTOMS DUTIES LEVIED upon PRINCIPAL DUTIABLE ARTICLES IMPORTED during the Year 1900.

		Pı	RINOII	PAL DI	JTIABI	E AR	rioles.			RATES OF DUTY LEVIED DURING THE YEAR 1900.	Amount Received.
				Імро	rt Du	ries.					£
Beer					•••		•••		per Gall.	18.	697
Frain : Rice	3				•••				per Lb.	1d.	5,443
Oil: Chines	e		•••	•••	•••				per Gall.	18.	275
Opium	•••		•••	•••	•••	•••	•••	•••	per Lb.	308.	6,451
Spirits of al	l kin	ds (excep	t meth	ylated	and pe	erfumed	1)		The strength of which can be a ascertained by Sykes' hydro- meter, 14s. per proof gallon; other, 14s. per liquid gallon.	6,748
Sugar, Trea	ole, a	nd I	Molas	508	•••	•••	•••		per Cwt.	58,	617
rea Pobacco :	•••	•	•••	•••	•••	•••	•••	•••	per Lb.	6d.	696
Manufact	ured.	oxe	ent ci	gars	•••			•••	,,	2s. 6d.	3,080
Cigars	,			•••	•••	•••	•••	•••	1	65.	300
Wine	••		•••	•••	•••	•••	•••	•••	per "Gall.	Sparkling 10s.; other 6s. (a)	122
									İ		
			AMOU		F IMI		DUTY	REOR	IVED ON }		28,410

Note.—The figures in the above table are exclusive of the amount of duties paid in South Australia proper upon goods imported into the Northern Territory. The duties amounted to £2,264.

(a) If containing more than 35% of proof spirit, rated as spirit.

No. 12.—Statistics of the State Railway in the Northern Territory (Palmerston Line), for the Year ended 30th June 1901.

				-					1900-1901.
Le	ngth of Line open a	end of	Year				2	<i>Miles</i>	1451
Tr	ain Milëage		··		•••	•••		Miles	30,277
PA	ssenger and Goo	DS TRAP	FIC.:						
	Passengers carried				•••	•••	•••	No.	4,097
٠	Average distance t	ravelled	per Pas	senger	•••	•••	2	liles :	64.03
	Total Distance tra	velled by	y Passer	igers	•••	•••	i	Viles	262,342
	Average Receipts	per Pass	enger pe	er Mile	•••	•••	•••	d.	2.14
	Weight of Goods	nd Live	Stock c	arried	•••	•••	•••	Tons	2,981
	Ton Mileage of Go	ods and	Live St	ock	•••	•••	1	Liles	325,916
	Average Receipts	(Goods a	nd Live	Stock) p	er Ton	per M	ile	d.	6.55
R	CEIPTS:								,
	Passenger Traffic	•••	•••	• •••		•••	•••	£	2,336
	Mails, Parcels, and	l other C	oaching	Receipts	•••	•••	•••	£	1,079
	Goods	•••			•••	•••	•••	£	8,820
-	Live Stock	•••		••••	•••	•••		£	72
	Other Receipts	•••			•••	•••	•••	£	1,538
		TOTAL	RECEI	ртв	•••		•••	£	13,845
Ex	PENDITURE :								
	Maintenance of W	ay, Work	cs, and I	3uildings	•••	•••		£	18,206
	Locomotive Power	:		• •••	•••	•••	•••	£	3,292
	Carriage and Wag	on—Rep	airs and	Renewals	·	•••	•••	£	1,162
.	Traffic Expenses	•••			•••			£	2,309
İ	Compensation	•••			•••	•••	•••	£	8
	General Charges	•••			•••	•••	•••	£	303
		Morr	ur Tvr	PENDITUR	_			£	25,280

Note.—There are no private railways in the Northern Territory.

No. 13.—Number of each Kind of Live Stock during the Year ended 31st March 1901.

	Description of Stock.										
Horses											12,562
Horned Ca	ttle .		•••	•••	•••	•••		•••			257,667
Sheep					•••		•••	•••			48,027
Pigs			•••	•••	•••	•••			•••		1,450
Gonts		••	•••	•••	•••	•••		•••	•••		9,746

Note.—No statistics relating to production of orops can be given.

215

No. 14.—ABSTRACT of RAINFALL OBSERVATIONS taken at PORT DARWIN during the Year 1900.

			1	Monthe	.					RAINFALL.
January				•••		•••	•••	•••		Inches. 10:37
February	•••	•••		•••			•••	•••		8.74
March	•••	•••		•••	•••	•••	•••	•••		10.00
April	•••	•••	•••	•••	•••	•••	•••	•••		2.87
May	•••	***	•••		•••	•••	•••	•••		0.28
June	•••	•••	•••	•••	•••	•••	•••	•••		0.83
July	•••	•••	•••	•••	•••	•••	•••	•••		2.56
August	•••	•••	•••	•••	•••	•••	•••	***		. 0.00
September	•••	•••	•••	•••	•••	•••	•••	•••		2.31
October	•••	•••	•••	•••	•••		•••	•••	•••	1.23
November	•••		•••	•••	•••	•••	•••	•••	•••	2.94
December	•••	•••	•••	•••	•••	•••	•••	•••	•••	5.74
	TOTAL	FOR	THE	YEAR	٠	***	•••		•••	47.87

AUSTRALIA: - WESTERN AUSTRALIA.

No. 1.—TOTAL AREA, and POPULATION according to the CENSUS taken in each of the Years 1891 and 1901.

TOTAL AREA	POPULATION (Exclusive of Aboriginals).										
IN SQUARE MILES.	Cens	sus of 5th April 1	1891.	Census of 31st March 1901.							
	Males.	Females.	TOTAL.	Males.	Females.	TOTAL.					
975,920	29,807	19,975	49,782	112,875	71,249	184,124					

Note.—The population of Perth and suburbs at the Census of 1901 was 36,274 (19,109 males, 17,165 females), and of Fremantle and suburbs, 20,444 (11,471 males and 8,973 females).

No. 2.-Number of Births and Deaths of each Sex, and Number of Marriages in the Year 1900.

Births	(Exclusive of St	ill-births).		DEATHS.		
Males.	Females.	TOTAL.	Males.	Females.	TOTAL.	Marriages.
12,789	2,665	5,454	1,487	753	2,240	1,781

No. 3.-Number of Immigrants and Emigrants of each Sex during the Year 1900.

	Immigrants. (a)		Emigrants.		
Males,	Females.	TOTAL.	Males.	Females.	TOTAL.	
15,865	9,056)	24,921	12,662	6,359	19,021	

(a) There were 124 immigrants introduced at the Government's expense during 1900.

No. 4.—Number of Government and Private Schools and of Teachers Employed therein with the Number of Scholars of each Sex on the Rolls, and Number in Average Attendance during the Year 1900.

Description of		Number of	Number of		S ON THE ROLL ST SCHOOL WE		AVERAGE ATTENDANCE
Ѕснооь.	L. S		TEACHERS.	Males.	Females.	Total,	SCHOLARS.
Government: State Schools Provisional Schools Half-Time , Special State Schools TOTAL (a)		120 78 14 7 223	297 67 7 9 (b) 380	8,843 798 87 134 9,862	7,769 710 86 130 8,695	16,612 1,508 173 264 18,557	18,140 1,147 157 219
Private: Undenominational Church of England Roman Catholic Presbyterian TOTAL		35 4 37 1 75	79 7 158 4 248	1,804 107 2,341	632 60 2,429 	1,055 67 4,293 107 5,462	824 51 8,275 98 4,248

(a) Exclusive of the Perth Technical School and of various Evening Classes.
 (b) Exclusive of 171 pupil teachers, monitors, and sowing mistresses.

No. 5.—Number of Cases brought before the Magistrates' Courts, and Number of Convictions and Acquittals in the Superior and Inferior Courts, during the Year 1900.

CASES BROUGHT BEFORE TH	E Magistrate	s' Courts				14,863	
		Numi	BER OF CONVIO	TIONS.			
	For Prædial Larceny.	For other Offences against Property.	For Offences against the Person.	For other Offences.	Total.	Acquittals	
In Inferior Courts In Superior Courts	18 —	9 9 9 76	568 37	8,340 43	9,925 156	4,668 71	

Note.—The number of persons charged was 11,461, but details as to the number of persons convicted or acquitted ounnoù be given.

No. 6.—TOTAL GROSS AMOUNT of PUBLIC REVENUE and EXPENDITURE in each of the Years ended 30th June 1898, 1899, and 1900.

		1897–8.	1898-9.	1899-1900.
Revenue (a)	 	£ 2,754,747	£ 2,478,811	£ 2,875,396
Expenditure (b)	 •	3,210,974	2,486,417	2,550,468

(a) Exclusive of loans raised.(b) Exclusive of payments to sinking fund and expenditure from loans.

No. 7.—Gross Amount of the various Branches of the Public Revenue and Expenditure in the Year ended 30th June 1900.

Branches of Revenue,	Gross Amount,	Branches of Expenditure,	Gross Amount.
Customs—Import duties, store charges, &c. Excise Wharfage and Harbour Dues	£ 904,802 28,915 18,920	The Governor, and Salaries, &c., under Constitution Act The Legislative Council and Assembly	£ 18,181 7,717
Stamp Duties	36,866 3,056	Colonial Treasurer's Department: Premier's Department Treasury	888 8,301
Dividend Duty Licences	55,015 26,983	London Agency Gustoms Harbour and Light Government Storekeeper Literary, Scientific and Agricultural (4,608 28,765 16,928 5,527 14,054
Crown Lands:	38,574 899 74,912 11,064 110,666	Grants	6,695 2,150 109,922 31,484 373 91,924
Carried forward	1,327,353	Carried forward	347,467

GROSS AMOUNT of the VARIOUS BRANCHES of PUBLIC REVENUE and EXPENDITURE in the Year ended 30th June 1900—continued.

BRANCHES OF REVENUE.	Gross Amount.	BRANCHES OF EXPENDITURE.	Gross Amount.
Brought forward	£ 1,327,353	Brought forward	£ 347,467
Post Office: Postage and Commission on Money Orders	,	Colonial Secretary's Department: Colonial Secretary's Office Medical Gaols and Penal Establishment Printing Educational Charitable Institutions Audit Registry Friendly Societies Observatory Other Attorney-General's Department: Crown Law Officers Supreme Court Stipendiary Magistracy Official Receiver in Bankruptcy and Curator of Intestate Estates Land Titles Crown Land and Mining Departments: Lands and Surveys Tines Geological Surveys Geological Surveys Langettin Stock	4,765 73,563 27,929 31,657 69,979 23,371
		Fisheries and Forestry Agricultural Bank Agriculture	3,944 1,239 6,304 239,309
		Railways and Tramways—Working } Expenses Public Buildings Public Works, including Roads, } Bridges and Water Supply	884,861 100,916 118,549
		Mint	20,000 10,000 374,618
Тотаь	2,875,396	Тотаь	2,550,468
Loans raised :		Payments to Sinking Fund Expenditure from Loans (for details, see Table No. 8) Redemption of Loans : (a)	65,207 878,329
Inscribed Stock Treasury Bills	1,059,915 1,300,000	Debentures Treasury Bills	8,100 1,050,000

⁽a) Exclusive of Mortgage Bonds and Agricultural Land Purchase Debentures redeemable from Trust Funds.

No. 8.—Amount of Expenditure from Loans for various Purposes, during the Year ended 30th June, 1900.

Harbour Works, Jetties, &c.				•••	•••	 £ 197,488
Railways and Tramways	•••		•••			 151,111
Roads and Bridges		•••				 731
Water Supply and Sewerage						 474,615
Development of Agriculture	•••	•••		•••		 1,843
Development of Goldfields and M	lineral	Resour	rcos		•••	 52,613
Immigration	•••	•••	•••		•••	 338
Miscellaneous		•••	•••	•••		 90
	7	IATO		•••		 878,329

No. 9.—TOTAL AMOUNT of the PUBLIC DEBT outstanding on the 30th June 1900, with the RATES of INTEREST payable thereon.

	RATES OF INTEREST. AMOUNT OF DEBT OUTSTANDING ON 30TH.JUNE-1900. (a)	•
	Funded:— 6 per cent	
i :	Unfunded:— 4 per cent	,

⁽a) The Sinking Fund amounted to £377,161 on 30th June 1900.

No. 10.—Number and Tonnage of British and Foreign Vessels Entered and Cleared in each of the Years 1898, 1899, and 1900.

		-	EN'TE	RED.			OLEARED.						
YEARS.	British.		Foreign.		Total.		Britisii,		Foreign,		Total.		
	Vessels.	Tons.	Vessels.	Tons.	Vessels.	Tons.	Vessels.	Tens.	Vessels.	Топв.	Vessels.	Tons.	
	496 497 587	924,592 999,212 1,270,800	188	275,302 333,840 354,896	685	1,199,894 1,893,052 1,625,696	493 480 577	915,348 971,051 1,267,770	188	274,384 384,545 888,562	631 668 747	1,189,732 1,805,598 1,606,332	

No. 11.—Number and Tonnage of Sailing and Steam Vessels of each Nation Entered and Cleared during the Year 1900.

		•				ENTI	ered.		OLEARED:						
	Vessels.		Sailing.		STEAM.		То	TOTAL.		LING.	ST	ЕАМ.	То	TAI.	
				Vessols.	Tons.	Vessels.	Tons.	Vossels.	Tons.	Vessels.	Tons.	Vessels	Tons.	Vessels.	Tons.
British Russian Swedish Norwegian Danish German Dutch French Italian American Other	•••			47 2 7 57 8 18 1 — 10 7	40,792 2,737 8,076 45,137 3,637 17,725 1,636 10,630 7,227 1,705	540 -	1,230,008 	2 7 57 8 66 2	1,270,800 2,737 8,076 45,137 3,637 197,528 3,975 74,244 10,630 7,227 1,705	2 7 54 3 16	48,197 2,737 7,559 42,074 3,637 15,111 7,409 5,344 1,705	533 ———————————————————————————————————	1,224,578 — 176,403 2,330 74,244 —	2 7 54 3 63 1	1,267,770 2,787 7,559 42,074 3 637 191,514 2,339 74,244 7,400 5,344 1,705
	Тотаь	•••		154	139,302	615	1,486,394	769	1,625,696	140	128,773	607	1,477,559	747	1,606,33

No. 12.—Number and Tonnage of Vessels Entered and Cleared from and to each Country, with Cargoes and in Ballast, during the Year 1900.

Countrie					With (Cargoes.	In Ba	LLAST.	To	PAL.
ENTERED A	WHIOR AND CI		.		Vessels.	Tons.	Vessels.	Tons.	Vessels.	Tons.
							Enti	RED.		
United Kingdom	•••	•••	•••		92	254,452	2	397	94	254,849
British Possessions:										
Cape Colony Natal	•••	•••	•••		21 3	81,110 6,505	62 35	81,843 45,803	83 38	162,953 52,308
Mauritius	•••	•••	•••		5	7,019	6	6,589	11	13,608
India Ceylon	•••	•••	•••		2	3,807	3 4	2,803 4,158	5 4	6,610
Singapore	•••	•••	•••	:::	29	34,551	2	1,764	31	4,158 36,315
South Australia	•••	•••	•••		214	496,025	4	2,017	218	498,042
Victoria New South Wales	•••	•••	•••	:::	88 85	184,029 165,464	_1	1,700	89 85	185,729 165,464
New Zealand	•••	•••	•••		15	32.857	1	703	16	33,560
Queensland Other	•••	•••	•••		2 2	4,820 999		7,000	2 4	4,820
Otner	•••	•••	•••			935		1,806		2,805
Sweden	•••	•••	•••		2	1,625			2	1,625
Germany	•••	•••			32	108,643	-	- .	32	108,648
Java	•••	•••	•••		3	5,891	1	871	4	6,762
Belgium	•••	•••	•••		2	3,083	-	-	2	3,083
France	•••	•••	•••		14	37,654	_	-	14	37,654
Portuguese Possessi	ons	•••	•••		2	4,342	5	4,918	7	9,260
United States	···	•••	•••		17	23,185	-		17	23,185
Argentine Republic	•••	•••	•••		_	-	-	-	_	-
Other Foreign Coun	tries	•••	•••		3	5,004	8	9,259	11	14,263
TOTAL	•••	•••	•••		633	1,461,065	136	164,631	769	1,625,696
-							CLE	ARED.		
United Kingdom	•••	•••			110	270,928	_	_	110	270,928
British Possessions:										
Cape Colony	•••	•••	•••	•••	54	109,143		_	54	109,143
Natal Mauritius	•••	•••	•••	•••	83 2	166,800 774		 876	83 3	166,800 1,650
Mauritius India	•••	•••	•••	•••	4	4,025			í	4,02
Ceylon	•••	•••	•••	•••	4	5,045	_	-	4	5,04
Singapore South Australia	•••	•••	•••	•••	17 153	17,754 446,804	12	21,060	17 165	17,75 467,86
Victoria	•••	•••	•••		49	82,854	28	51,069	77	133,92
New South Wales New Zealand	•••	•••	•••	•••	82	146,501	69 4	108,382 7,379	151 4	254,88 7,37
Queensland	•••	•••	•••	•••	_		1	303 494	1	30
Other	•••	•••	•••	•••	6	6,099	1	494	7	6,59
Sweden	•••	•••	•••	•••	_	_ '	_	_	 	_
Germany	•••	•••	•••	•••	14	62,399	_	_	14	62,39
Java	•••	•••	•••	•••	4	11,866	_	_	4	11,86
Belgium	•••	•••	•••	•••	-	-	 -	_	-	_
France	•••	•••	•••	•••	18	47,905	·-	_	18	47,90
Portuguese Possess	ions	•••	•••	•••	4	10,356	-	-	4	10,35
United States	•••	•••	•••	•••	-	_	1	1,597	1	1,59
Argentine Republi		•••	•••	•••	14	13,647	_		14	13,64
Other Foreign Cou	ntries	•••	•••	•••	11	10,825	1	1,447	12	12,27
TOTAL	•••	•••	•••	***	629	1,413,725	118	192,607	747	1,606,3

Note.—Particulars of the number and tonnage of vessels entered and cleared from and to each country, with cargoes and ballast, cannot be given separately for British and for Foreign vessels.



No. 13.—Number and Tonnage of Vessels Entered and Cleared at each Port, with Cargoes and in Ballast, during the Year 1900.

					ENT	ERED.					CLE	ARED.		
Po	RTS.		WITH (Cargoes.	In B.	ALLAST.	To	Total.		CARGOES.	In B.	ALLAST.	TOTAL.	
			Vessels.	Tons.	Vessels.	Tons.	Vessels. Tons.		Vessels.	Tons.	Vessels.	Tons.	Vessels.	Tons.
Albany			379	917,592	75	114,843	454	1,032,435	349	864,673	71	129,762	420	994,435
Broome		•••	11	11,968	1	14	12	11,982	7	7,330	_	_	7	7,330
Bunbury			12	13,578	21	16,016	33	29,594	44	40,874	-	_	44	40,874
Derby			10	10,131	-	-	10	10,131	9	9,870	_	_	9	9,870
Fremantle	е		212	505,142	22	17,010	234	522,152	203	475,618	44	61,039	247	536,657
Geraldton	1		2	1,287	2	1,727	4	3,014	5	4,819	1	1,447	6	6,266
Yasse		•••	1	574	15	15,021	16	15,595	8	9,776	_	_	8	9,776
Other Po	rts	•••	6	793	_	_	6	793	4	765	2	359	6	1,124
Total		•••	633	1,461,065	136	161,631	769	1,625,696	629	1,413,725	118	192,607	747	1,606,332

No. 14.—Number and Tonnage of Vessels Built and Registered in the State during the Year 1900, and of Vessels remaining on the Register at the end of that Year.

		Register	D DURING		REMAINING (ON THE REGI	STER ON 31st	r December.	
Bt	ILT.		YEAR.	Sail	ing.	Ste	am.	То	tal.
Vessels.	Tonnage.	Vessels.	Tonnage.	Vessels.	Tonnage.	Vessels.	Tonnage.	Vessels.	Tonnage.
_	_	19	1,106	150	7,268	29	5,249	179	12,517

Note.—All the above vessels are registered at the Port of Fremantle, that being the only Port of Registry in the Colony.

No. 15.—Total Value of the Imports and Exports of Merchandise, and of Bullion and Specie, in each of the Years 1898, 1899, and 1900.

				Imports.			Exports.				
Years,			Merchandise.	Bullion and Specie.	Тотаь.	Merchandise.	Bullion and Specie.	Тотац.			
						£	£	£	£	£	£
1898		•••		•••		5,106,336	135,629	5,241,965	954,308	4,005,698	4,960,006
1899	•••	•••	,			4,467,844	5,688	4,473,532	1,438,873	5,546,769	6,985,642
1900	•••	•••			•••	5,958,680	3,498	5,962,178	1,273,953	5,578,101	6,852,054

No. 16.—Total Value of Imports and Exports (including Bullion and Specie) from and to Each Country, distinguishing the Exports of Domestic and other Produce during the Year 1900.

COUNTRIES. IMPORTS. Produce of Western Australia.	Exports.		
United Kingdom 2,225,746 4,191,597	Produce of Other Countries.	TOTAL.	
Cape Colony 422 81,084 Natal 60 123,987 Mauritius 2,475 3,251 India 9,456 513,632 Ceylon 15,513 444,957 Singapore 245,668 23,215 Hong Kong 1,191 20,801 South Australia 915,845 207,157 Victoria 1,195,881 741,904 New South Wales 501,498 134,713 Queensland 22,120 1,365 Tasmania 39,812 178 New Zealand 63,346 204 Canada 4,370 — Other 438 — TOTAL BRITISH POSSESSIONS 3,023,095 2,296,448 Sweden 10,784 — Germany 328,414 1,068 Belgium 122,873 429 France 7,602 41,697 Spain — 3,669 Italy 12,420 — Ohina 3 14,227 United States 226,035 </td <td>£ 76,822</td> <td>£ 4,268,419</td>	£ 76,822	£ 4,268,419	
Cape Colony 422 81,084 Natal 60 122,987 Mauritius 2,475 3,251 India 9,456 513,632 Coylon 15,513 444,957 Singapore 245,668 23,215 Hong Kong 1,191 20,801 South Australia 915,845 207,157 Victoria 1,195,881 741,904 New South Wales 501,498 134,713 Queensland 22,120 1,365 Tasmania 39,812 178 New Zealand 63,346 204 Canada 4,370 — Other 438 — TOTAL BRITISH POSSESSIONS 3,023,095 2,296,448 Sweden 10,784 — Germany 328,414 1,068 Belgium 122,873 429 France 7,602 41,697 Spain — 3,669 taly 12,420 —	 		
Natal G0	3,083	84,167	
Mauritius 2,475 3,251 India 9,456 513,632 Ceylon 15,513 444,957 Singapore 245,668 23,215 Hong Kong 1,191 20,801 South Australia 915,845 207,157 Victoria 1,195,881 741,904 New South Wales 501,498 134,713 Queensland 22,120 1,365 Tasmania 39,812 178 New Zealand 68,346 204 Canada 4,370 — Other 438 — Total British Possessions 3,023,095 2,296,448 Sweden 10,784 — Germany 325,414 1,068 Belgium 122,873 429 France 7,602 41,697 spain — 3,669 taly — 3,669 taly — 3,69 United States 226,035 160 <	40	124,027	
India	- "	3,251	
Ceylon 15,513 444,957 Singapore 245,668 23,215 Hong Kong 1,191 20,801 South Australia 915,845 207,157 Victoria 1,193,881 741,904 New South Wales 501,498 134,713 Queensland 22,120 1,365 Tasmania 39,812 178 New Zealand 63,346 204 Canada 4,370 — Other 438 — Total British Possessions 3,023,095 2,296,448 Sweden 10,784 — Germany 328,414 1,068 Selgium 122,873 429 France 7,602 41,697 Spain — 3,669 taly 12,420 — Dhina 26,035 160 Hulippine Islands 135 4,013 Gram — 7,618 Jruguay — 12,480	59	513,691	
Singapore 245,668 23,215 Hong Kong 1,191 20,801 South Australia 915,845 207,157 Victoria 1,195,881 741,904 New South Wales 501,498 134,713 Queensland 22,120 1,365 Tasmania 39,812 178 New Zealand 68,346 204 Canada 4,370 — Other 438 — TOTAL BRITISH POSSESSIONS 3,023,095 2,296,448 Sweden 10,784 — Germany 325,414 1,068 Belgium 122,873 429 France 7,602 41,697 spain — 3,669 taly — 3,669 taly — 3 14,227 Onited States 226,035 160 Fallippine Islands 135 4,013 Gaun — 7,618 Uruguay — 7,618 <td>117</td> <td>445,074</td>	117	445,074	
Hong Kong	498	23,713	
South Australia	32	20,833	
Victoria 1,195,881 741,904 New South Wales 501,498 134,713 Queensland 22,120 1,365 Tasmania 39,812 178 New Zealand 68,346 204 Canada 4,370 — Other 438 — TOTAL BRITISH POSSESSIONS 3,023,095 2,296,448 Sweden 10,784 — Germany 328,414 1,068 Selgium 122,873 429 France 7,602 41,697 Spain — 3,669 taly 12,420 — Ohine 3 14,227 Jinted States 226,035 160 Hellippine Islands 135 4,013 Guam — 7,618 Truguay — 12,480	16,128	223,285	
New South Wales 501,498 134,713 Queensland 22,120 1,365 Tasmania 39,812 178 New Zealand 68,346 204 Canada 4,370 — Other 438 — Total British Possessions 3,023,095 2,296,448 Sweden 10,784 — Germany 328,414 1,068 Belgium 122,873 429 France 7,602 41,697 Spain 3,669 - taly 12,420 — Jhina 3 14,227 Jhina 226,035 160 chilippine Islands 135 4,013 Guam — 13,163 Hexico — 7,618 Truguay — 12,480	13,884	755,788	
Queensland 22,120 1,365 Tasmania 39,812 178 New Zealand 68,346 204 Canada 4,370 — Other 438 — TOTAL BRITISH POSSESSIONS 3,023,095 2,296,448 Sweden 10,784 — Germany 328,414 1,068 Selgium 122,873 429 France 7,602 41,697 Spain — 3,669 taly 12,420 — Jhina 3 14,227 Jhina 226,035 160 chilippine Islands 135 4,013 Guam — 13,163 Hoxico — 7,618 Truguay — 12,480	8,675	143,388	
Tasmania 39,512 178 New Zealand 68,346 204 Canada 4,370 — Other 438 — TOTAL BRITISH POSSESSIONS 3,023,095 2,296,448 Sweden 10,784 — Germany 328,414 1,068 Belgium 122,873 429 France 7,602 41,697 Spain — 3,669 taly 12,420 — Juitea 3 14,227 Juitea 226,035 160 Philippine Islands 135 4,013 Guain — 13,163 Hoxico — 7,618 Truguay — 12,480	800	2,165	
New Zealand 68,346 204 Canada 4,370 — Other 438 — TOTAL BRITISH POSSESSIONS 3,023,095 2,296,448 Sweden 10,784 — Germany 325,414 1,068 Belgium 122,873 429 France 7,602 41,697 Spain — 3,669 taly 12,420 — Jhina 3 14,227 Jhina 226,035 160 chilippine Islands 135 4,013 Gaam — 13,163 Mexico — 7,618 Jruguay — 12,480	227	405	
Other 438 — TOTAL BRITISH POSSESSIONS 3,023,095 2,296,448 Sweden 10,784 — Germany 325,414 1,068 Belgium 122,873 429 France 7,602 41,697 Spain — 3,669 Italy 12,420 — United States 226,035 160 Philippine Islands 135 4,013 Graun — 13,163 Mexico — 7,618 Uruguay — 12,480	103	307	
Other 438 — TOTAL BRITISH POSSESSIONS 3,023,095 2,296,448 Sweden 10,784 — Germany 328,414 1,068 Belgium 122,873 429 France 7,602 41,697 Spain — 3,669 taly 12,420 — United States 226,035 160 Philippine Islands 135 4,013 Ganu — 13,163 Mexico — 7,618 Uruguay — 12,480	-		
Sweden 10,784 — Germany 328,414 1,068 Belgium 122,873 429 France 7,602 41,697 Spain — 3,669 taly 12,420 — Jhina 3 14,227 United States 226,035 160 Philippine Islands 135 4,013 Ganu — 13,163 Mexico — 7,618 Uruguay — 12,480	-	_	
Germany 328,414 1,068 Belgium 122,873 429 France 7,602 41,697 Spain — 3,669 Italy 12,420 — Ohina 3 14,227 United States 226,035 160 Philippine Islands 135 4,013 Guau — 15,163 Mexico — 7,618 Uruguay — 12,480	43,646	2,340,094	
Germany 328,414 1,068 Belgium 122,873 429 France 7,602 41,697 Spain — 3,669 Italy 12,420 — Ohina 3 14,227 United States 226,035 160 Philippine Islands 135 4,013 Guau — 15,163 Mexico — 7,618 Uruguay — 12,480			
Belgium 122,873 420 France 7,602 41,697 Spain — 3,669 Italy — 12,420 — Dhina — 3 14,227 United States — 226,035 160 Philippine Islands — 13,163 Gnam — 13,163 Mexico — 7,618 Uruguay — 12,480	 		
France 7,602 41,697 Spain - 3,669 Italy 12,420 - Dinina 3 14,227 United States 226,035 160 Philippine Islands 135 4,013 Gunn - 13,163 Mexico - 7,618 Uruguay - 12,480	734	1,802	
Spain — 3,669 taly — 12,420 — Dhina — 3 14,227 United States — 226,035 160 Philippine Islands — 135 4,013 Guam — 15,163 Mexico — 7,618 Uruguay — — 12,480	-	429	
taly 12,420	361	42,058	
Dhine	-	3,669	
Jnited States 226,035 160 Philippine Islands 135 4,013 huam 13,163 loxico 7,618 Jruguay 12,480	-		
Philippine Islands 135 4,013 Juan 15,163 Jest on 7,618 Jruguay 12,480	-,.	14,227	
Guam	15	175	
lexico 7,618 Jruguay	00.040	4,013	
Jruguay — 12,480	90,649	103,812	
	_	7,618	
argenome acpusite — 95,295	-	12,480	
Other Foreign Countries 5,071		53,258	
TOTAL 5;962,178 6,639,827	212,227	6,852,054	

No. 17.—QUANTITIES and VALUE of PRINCIPAL ARTICLES (including BULLION and SPECIE)

IMPORTED from VARIOUS COUNTRIES during the Year 1900.

ÅRTIOLES, AND COUNTRIES WHENÖË IMPORTED.	Quantities.	Value,	ARTICLES; AND COUNTRIES WHENCE IMPORTED.	Quantities.	Value.
Agricultural Implements and Machinery; United Kingdom South Australia Victoria Other British Possessions United States		£ 3,668 13,867 6,798 1,001 1,274	Bacon, Hams, and Tongues: United Kingdom South Australia Victoria New South Wales Queensland Now Zealand Other Countries	Lbz. 132,968 81,807 2,277,773 952,080 95,627 126,198 17,299	£ 4,337 2,500 69,981 20,126 3,010 5,368 513
Apothecaries' Wares (see under "Drugs, &c.").			Total	3,690,252	112,135
Apparel and Drapery: United Kingdom Singapore South Australia Victoria New South Wales Germany Belgium United States Other Countries Total		505,635 31,921 18,656 63,530 25,280 8,201 5,576 1,448 2,782	Bags, Sacks, and Bagging in the piece: India Singapore South Australia Victoria Other Countries		7,656 15,737 1,677 3,612 1,330

QUANTITIES and VALUE of PRINCIPAL ARTICLES (including BULLION and SPECIE) IMPORTED from VARIOUS COUNERIES during the Year 1900—continued.

ARTICLES, AND COUNTRIES WHENCE IMPORTED.	Quantities.	Value.	ARTICLES, AND COUNTRIES WHENCE IMPORTED.	Quantities.	Value.
Beer: In Bottles: United Kingdom Singapore Victoria Other Australian Colonies Germany Belgium	Gallons. 350,037 18,968 30,017 7,133 62,027 8,047	£ 54,519 2,638 4,810 1,122 9,002 1,023	Bran and Pollard : South Australia Victoria New South Wales New Zealand Other Countries	Tons of 2,000 lbs. 3,595 3,293 3,501 729 139	£ 14,075 12,384 12,781 2,722 478
Total	476,229	73,114	Total	11,257	42,440
In Wood: United Kingdom Other Countries Total	Gallons, 52,450 8,226 60,676	3,987 722 4,709	Butter: South Australia Victoria Now South Wales New Zealand Other Countries	Lbs. 189,662 4,330,545 210,636 76,608 27,466 4,834,917	7,218 184,518 8,579 3,053 1,089
Belting for Machinery: United Kingdom		8,094 2,790 1,130 1,842 13,856	Canvas: United Kingdom Singapore Other Countries		15,749 4,486 990 21,225
Bioycles, Trioycles, and parts thereof: United Kingdom South Australia Victoria New South Wales Other Countries Total		24,153 1,375 15,383 2,028 881 49,820	Carpeting, Mats, and Floor Cloths: United Kingdom Singapore Victoria Other Countries Total	 	19,135 2,649 1,743 1,274 25,101
Bisouits: Victoria Other Countries Total Blankets and Rugs of	Lbs. 488,421 60,121 518,842	11,020 1,619 12,669	Carts, Carriages, and Wagons (other than for Railways), in- oluding Materials: United Kingdon South Australia Victoria United States Other Countries Total	- - - -	2,636 1,129 2,471 1,870 1,111
all kinds: United Kingdom Singapore South Australia Other Countries		9,019 1,931 1,582 1,090 13,625	Comont: United Kingdom Viotoria Other British Possessions Germany	Casks, 7,993 2,064 299 19,864	3,132 1,878 172 8,119
Books, Printed: United Kingdom Victoria Now South Wales Other Countries	_ 	19,153 3,381 1,320	Bolgium Total	3,350 33,570 ————————————————————————————————————	14,385
Total	_	24,989	Cheese: Victoria New South Wales New Zealand Other Countries	544,586 118,067 260,319 68,695	12,846 2,494 6,064
Boots and Shoos: United Kingdom Singaporo South Australia Victoria New South Wales Germany United States Other Countries	1111111	69,159 2,199 10,801 21,786 8,120 3,464 1,278 1,088	Clooks and Watches: United Kingdom South Australia Victoria New South Wales Other Countries	991,667	8,294 1,741 3,099 940 1,266
Total	_	108,385	Total		15,343

QUANTITIES and VALUE of PRINCIPAL ARTICLES (including BULL, IN and SPECIE) IMPORTED from VARIOUS COUNTRIES during the Year 1900—continued.

ARTICLES, AND COUNTRIES WHENCE IMPORTED.	Quantities.	Value.	Articles, and Countries whence Imported.	Quantities.	Value.
Coal and Coke: (Sual: New South Wales Canada Other British Possessions Germany	Tons: 151,433 3,495 629 1,370	£ 105,391 3,495 443 1,370	Drugs and Apothecaries' Wares: United Kingdom Singapore South Australia Victoria New South Wales	_ _ _ _	£ 27,370 2,575 2,504 10,045 5,745
Total	156,927	110,699	Germany United States Other Countries	<u>-</u>	1,684 2,756 539
Coke: United Kingdom New South Wales Other British Possessions Germany	Tons. 5,620 2,425 368 584	8,572 4,420 817 1,450	Total Dynamite, Gelignite, and other Blasting _Compounds:		53,218
Total	8,997	15,259	United Kingdom British Possessions Germany	_ _	70,880 4,304 63,813
Cocoa and Chocolate (including Cocoa in stabs): United Kingdom	<i>Lbs.</i> 138,355	8,692	Total	_	138,997
South Australia Victoria Other Countries	15,132 15,449 9,620	836 1,238 1,137	Earthenware and Chinaware: United Kingdom	_	9,087
Total	178,556	11,903	South Australia Viotoria New South Wales Germany	-	1,541 1,482 1,078 1,513
Coffee: Raw: United Kingdom South Australia Victoria Now South Wales Singapore	<i>Lhs.</i> 5,546 2,942 27,331 28,584 41,659	222 107 1,097 819 1,214	Other Countries Total		15,126
Other Countries Total	12,859	3,869	Eggs: South Austrālia Victoria Other British Possessions	Dozen. 1,279,899 54,028 20,986	57,237 2,490 738
Roasted and Ground:	Lb*. 5,993	238	Total	1,954,913	60,465
Confectionery: United Kingdom Victoria Other Countries	Lbs. 172,619 27,587 25,778 225,929	6,487 968 688 8,143	Fanoy Goods and Toys: United Kingdom South Australia Victoria Gormany Other Countries Total		8,254 1,107 1,592 3,785 1,853
Cordage: United Kingdom South Australia Victoria Other British Possessions Foreign Countries	Tons. 183 80 85 80 1	9,195 4,768 4,696 3,847 300	Fish — Dried, Salted, Pickled, and Preserved: United Kingdom South Australia Victoria New South Wales United States Other Countries	Lbs. 535,887 127,344 406,558 489,156 36,633 78,750	9,773 2,462 7,220 7,272 1,029 2,088
Total	429	22,806	Total	1,619,278	29,844
Cyanide.: United Kingdom Singapore South Australia Victoria Germany Other Countries	= = = = = = = = = = = = = = = = = = = =	97,289 17,879 1,877 2,699 10,205 515	Flour: South Australia Viotoria New South Wales Other Countries	Tbns. 7,461 2,044 416 102	48,397 13,647 3,437 897
Total		129,964	Total	10,023	66,378

225

ARTICLES, AND COUNTRIES WHENCE IMPORTED.	Quantities.	Value.	ARTICLES, AND COUNTRIES WHENCE IMPORTED.	Quantities.	Value.
Fruits :		£	Grain—cont.		
Green: South Australia	_	7,502	Rice (including ground rice):	Tons.	£
Victoria	-	2,451	Singapore	928	8,827
New South Wales Italy		1,781 5,599	Victoria Japan	257 80	3,213 950
Other Countries		1,053	Other Countries	97	1,169
Total	_	18,336	Total	1,362	14,159
Bottled and Tinned:					
Singapore South Australia		3,954 1,811	Wheat:	D. 1.1.	
Victoria	_	15,633	South Australia	Bushels. 34,437	4,880
New South Wales,	-	6,621	Victoria	32,892	5,131
Tasmania Other Countries		6,960 410	New South Wales New Zealand	1,993 7,663	219 1,216
Total		35,389	m-4-3		
1000			10ta1	76,985	11,446
Dried Raisins:	<i>Lbs.</i> 306,499	4,582	Hardware, Ironmongery, and Cutlery :		
All Countries	300,200	7,002	United Kingdom		30,215
Other dried, including			Singapore	-	1,459
Dates:	Lbs.		South Australia Victoria		3,616 4,947
United Kingdom South Australia	235,690 74,811	- 2,107 1,355	New South Wales		4,947 1,548
Victoria	130,173	2,230	Germany	-	1,890
New South Wales	67,459	1,109	United States		2,318 231
Tasmania Italy	60,644 131,866	1,331 1,309			251
Egypt	79,512	1,186	Total	-	46,224
Other Countries	137,526	1,731			
Total	917,681	12,308	Harness and Saddlery: United Kingdom		2,599
Furniture (including Bed-			South Australia	- 1	7,138
steads and Wire Mat-	ļ	1	Victoria New South Wales		1,824
tresses): United Kingdom	_	6,922	Other Countries		1,271 217
Singapore	_	1,763	1		
Victoria	_	9,705	Total	:	18,649
New South Wales Germany	=	1,727 2,177			
United States		1,626	Hats, Caps, and Bonnets: United Kingdom		
Other Countries		933	United Kingdom		4,228
Total	m=10	24,853	New South Wales Other Countries	_	934 796
Glass and Glassware			Total		5,958
(including Bottles): United Kingdom	1 _	9,999			
South Australia	_	1,439	Hops:	Lbs.	
Victoria	-	4,876	United Kingdom	62,104	2,406
Germany Belgium	=	4,583 2,592	Victoria	117,499 35,819	5,124 1,575
Other Countries	-	1,979	Tasmania	56,695	1,575 2,471
Total	_	25,468	Germany Other Countries	17,411 28,793	1,243 1,129
Rovernment Stores (other			Total	317,821	13,948
than for Railway) :					
United Kingdom South Australia	_	55,160 2,803	Iron (see also under "Steel"):		
Victoria	=	4,307	Bar and Rod:	Tons.	
New South Wales	-	3,052	United Kingdom	2,308	20,690
Germany Other Countries	=	1,373 338	South Australia Victoria	122	1,734
m . 1		·	Other Countries	83	1,049 961
Total	_	67,033	Total	2,574	24,440
Frain : Oats :	Bushels.				·
South Australia	12,482	1,530	Galvanized (Corrugated):	Ions.	
Victoria Tasmania	290,936 37,831	34,095	United Kingdom South Australia	957	15,98:
New Zealand	330,062	4,200 37,011	Victoria	281 258	5,598 4,959
Other Countries	5,661	717	Other British Possessions	67	1,230
Total	676,972	77,553	Total	1,563	27,769
	1	.	.11	I	

QUANTITIES and VALUE of PRINCIPAL ARTICLES (including Bullion and Specie) Imported from Various Countries during the Year 1900—continued.

Articles, and Countries whence Imported.	Quantities.	Value.	Articles, and Countries whence Imported.	Quantities.	Value.
Iron (see also under "Steel") —cont. Galvan'zed (Plain): United Kingdom Singapore South Australia Victoria New South Wales	Tons. 5,906 220 88 11:1 29 6,362	£ 112,355 4,371 1,634 2,363 622 121,345	Lampware: United Kingdom Victoria New South Wales Germany United States Other Countries	- - -	£ 4,394 1,529 1,538 1,210 2,490 1,192
Gas, Water, and Drain Pipes: United Kingdom South Australia Victoria Now South Wales Belgium		32,859 14,944 5,215 4,269 2,238 218	Lead: Sheet, Pig, Scrap, So.: United Kingdom South Australia Victoria New South Wales Germany	Tons. 54 1 516 120 174 50	1,016 15 8,737 2,230 3,018 1,191
Nails, Sc. (seaunder "Nails, &c."). Tanks: United Kingdom British Possessions Foreign Countries Total	No. 2,272 358 35 2,665	7,009 1,268 51 8,328	Leather (see also "Harness, &c."): **Row and Manufactured:* United Kingdom South Australia Victoria Now South Wales Other Countries		7,539 10,841 12,536 17,173 1,468 49,557
Wire. Iron and Steel, for Eencing, Standards, Sc.: United Kingdom Singapore	- - - - - - -	3,912 3,994 948 2,062 1,42,, 2,198 1,448 4,473	Live Stock: Horned Cattle: United Kingdom South Australia Victoria New South Wales Total	No. 7 7,601 3,434 1,864 12,906	960 62,954 38,172 18,913
Wire rope: United Kingdom Other Countries Total	-	7,114 4,073 11,187	Horses: South Australia Victoria New South Wales Queensland	Av., 268 617 41 5 981	5,114 15,062 835 15
Iron and Steel Rails and Fastenings (see under "Railway Stores"). Jams, Jellies, and Preserves: United Kingdom South Australia Victoria New South Wales Tasmania Other Countries Total	 	7,154 3,676 18,354 3,027 16,067 473	Sheep: United Kingdom South Australia Viotoria Now South Wales Total Machinery:	No. 6 92,762 47,685 14,671 95,074	150 27,431 42,838 7,611 78,090
Jewellery and Electro- plated Ware: United Kingdom South Australia Victoria Now South Wales Other Countries		20,335 1,816 8,431 2,466 718	Mining: United Kingdom Singapore South Australia Victoria Now South Wales Germany Italy United States Total	-	103,022 13,053 94;627 56,611 12,776 29,938 1,448 10,821

QUANTITIES and VALUE of PRINCIPAL ARTICLES (including Bullion and Specie) Imported from Various Countries during the Year 1900—continued.

ARTICLES, AND COUNTRIES WHENCE IMPORTED.	Quantițies,	Value.	Articles, and Countries whence Imported.	Quantities.	Value.
Machinery—cont. Other (except Agricultural Machinery), including parts (a): United Kingdom Singapore South Australia Victoria New South Wales		£ 67,796 8,762 33,323 52,274 14,375	Musical Instruments: United Kingdom South Australia Victoria New South Wales Germany Other Countries	 	£ 4,141 1,224 1,453 1,120 7,534 803
Germany France United States Other Countries	- <u>-</u>	11,658 2,139 14,029 751	Nails, Tacks, Bolts, Rivets, &c.:		16,275
Total Malt:	Bushels.	205,107	United Kingdom	- - - -	11,871 1,317 1,550 4,201 2,453
United Kingdom British Possessions Total	86,580 -6,816 	24,861 1,878 26,739	Other Countries Total		1,234 1,043 23,669
Manure: United Kingdom	Tons. 1,054				
South Australia	1,054 429 1,552 713 350 135	2,709 1,793 7,508 3,727 982 317	Oatmeal: Victoria New Zealund Other British Possessions Other Countries	Tons. 512 144 104 11	8,339 1,780 1,704 159
Total	4,233	17,036	Total	771	11,982
Matches and Vestas: United Kingdom British Possessions Foreign Countries Total		5,120 2,609 1,342 9,071	Oil: Fish and Vegetable: United Kingdom Singapore South Australia Victoria New South Wales Other Countries	Gallons. 39,236 44,885 11,139 45,831 16,309 3,438	4,713 5,935 1,511 6,035 2,236 460
Meat (see also "Bacon, &c."): Preserved: South Australia	Lbs, 243,603	5,594	Total	160,838	20,920
Victoria New South Wales Queensland New Zealand United States Other Countries Total	416,726 1,995,831 401,238 87,205 68,496 17,661 3,230,760	9,832 44,683 7,089 2,177 1,421 662 71,408	Kerosene: United Kingdom Victoria Other British Possessions United States Total	Gallens. 24 151,978 57,680 1,075,600	6,270 2,437 38,036
Salled:	Lbs. 91,754	1,209	Other Mineral: United Kingdom	Gallons, 14,590	1,001
Fresh: United Kingdom Victoria Total	2,940 657,447 660,387	50 8,117	South Australia	15,421 149,300 16,329 20,325 422	1,149 14,185 1,814 1,265 62
Milk and Cream, Pre-	000,887	8,167	Total	216,387	18,979
Sorved: United Kingdom Victoria New Zenland Germany Bolgium Other Countries	11111	13,688 8,710 3,450 48,527 5,437 966	Onions: South Australia Victoria Other Countries	=	2,124 5,468 470
Total		80,778	Totnl		8,062

11541--1

(a) Including sowing and weighing machines, winches and jacks.

H 2

QUANTITIES and VALUE of PRINCIPAL ARTICLES (including Bullion and Specie) Imported from Various Countries during the Year 1900—continued.

1			1	ing the Teat 1500—contri		
	Abtioles, and Countries whence Imported.	Quantities.	Value.	Abtioles, and Countries whence Imported.	Quantities.	Value.
	Paper (including Paper Bags): United Kingdom Singapore South Australia Victoria New South Wales Germany United States Other Countries		£ 20,285 1,510 1,724 6,378 9,661 1,687 3,938 644	Soap (including Powder and Extract): United Kingdom Victoria New South Wales Other Countries	- - -	£ 10,411 2,414 2,710 2,356 17,891
	Total	-	45,827	Spirits: Brandy:	Gallons.	16.004
	Potatoes: Victoria Tasmania Other British Possessions	Tons. 5,518 2,636 331	15,758 7,376 1,436	Gnited Kingdom Singapore South Australia Victoria New South Wales Belgium France	22,141 6,942 1,788 4,902 2,264 2,222 1,760	16,274 4,183 1,058 2,302 1,448 1,580 1,315
	Total Pumps and Apparatus	8,485	24,570	Other Foreign Countries Total	42,583	254
	for raising water: United Kingdom Australia Other Countries	=	1,387 10,352 2,663	Gin, Geneva and Schnapps: All Countries	Gallons. 31,907	8,885
	Total	_	14,402	Whishy:	Gallons.	
	Railway Stores: Government Stores: Carriages and Parts: United Kingdom		24,679	United Kingdom Singapore South Australia Victoria Now South Wales	136,251 28,956 10,438 23,014 5,892 437	55,244 11,364 4,817 9,549 2,422 119
	Rails and Fastenings: United Kingdom Singapore	=	34,173 11,629	Total	204,488	83,515
	Total	-	45,802	Stationery:		
	Other: United Kingdom Australian Commonwealth		19,812 674	United Kingdom South Australia Victoria Now South Wales Other Countries	=	16,212 2,003 7,795 2,652 1,130
	Total Private:		20,486	Total		29,792
	Rails and Fastenings: United Kingdom Singapore Victoria Gormany Belgium Other Countries	- - - -	4,766 4,605 1,568 8,018 1,528 1,083	Stearine: United Kingdom South Australia Other Australian Colonies Germany Belgium Total		16,498 3,724 1,960 1,677 3,687
	Rolling Stock:			TOTAL		27,010
	United Kingdom South Australia Viotoria Germany Other Countries	= = = = = = = = = = = = = = = = = = = =	9,384 2,190 1,216 4,200 1,521	Steel (see also under "Iron"): United Kingdom British Possessions Gormany	Tons. 13,073 812 6,903	100,919 9,448 48,784
	Total	_	18,461	Belgium United States	9,692 9, 8 55	72,780 84,674
	Sauces and Pickles: United Kingdom Victoria Other Countries	=	12,496 5,288 1,759	Total Sugar :	40,335	316,600
	Total		19,548	Mauritius South Australia Victoria New South Wales	233 6,304 725 1,062	2,466 94,539 10,739 15,654
	Smelting Material: South Australia Other Countries Total	=	165,876 65 165,941	Queensland Germany Other Countries	296 90 17	4,080 1,134 277
	Total		100,021	Total	8,727	128,889
			•	···	•	•



QUANTITIES and VALUE of PRINCIPAL ARTICLES (including BULLION and SPECIE) IMPORTED from VARIOUS COUNTRIES during the Year 1900—continued.

ARTICLES, AND COUNTRIES WHENCE IMPORTED.	Quantities.	Value.	Articles, and Countries whence Imported.	· Quantities.	Value.
Tea: United Kingdom Ceylon South Australia Victoria Other British Possessions	<i>Lbs.</i> 33,115 418,807 740,683 496,881 100,363	£ 1,328 14,557 29,264 21,146 4,039	Tools: United Kingdom South Australia Victoria United States Other Countries	:	£ 11,417 2,876 3,825 7,857 2,283
Total	1,789,849	70,334	Total	_	28,258
Tobacco: Unmanufactured: Victoria United States Other Countries Total	Lbs. 27,114 91,435 13,568	1,824 2,246 630 4,700	Wine: United Kingdom South Australia Victoria Germany Belgium Other Countries	Gallons. 23,249 22,403 8,491 1,429 3,500 4,769	8,928 10,194 4,189 2,119 5,750 2,448
Manufuctured: United Kingdom South Australia Victoria New South Wales United States Other Countries	Lbs. 278,980 15,744 217,758 13,757 22,116 8,298	24,414 1,210 16,534 1,168 1,721 909 45,956	Wood and Timber: United Kingdom	63,841 — — — — — — — — — — — — — — — — — — —	33,628 3,578 2,332 4,337 11,025 5,474
Cigars: United Kingdom South Australia Victoria New South Wales Singapore Germany Belgium Other Countries	Lbs. 6,715 7,311 10,596 16,480 16,089 8,770 3,679 3,219	4,602 4,581 8,451 4,259 3,614 2,463 1,073 970	New Zealand		1,549 9,448 14,275 1,256 58,274
Total Cigarettes:	72,850 Lbs.	24,913	Specie: Silver: United Kingdom British Possessions		3,400 78
United Kingdom South Australia Victoria Other Countries	11,944 12,752 38,369 7,688	3,421 3,858 11,509 1,997	Total		3,478
Total	70,753	20,780	TOTAL VALUE OF PRIN- OIPAL AND OTHER ARTICLES IMPORTED	£5,90	32,17S

No. 18.—QUANTITIES and VALUE of PRINCIPAL ARTICLES of DOMESTIC PRODUCE (including BULLION and SPECIE) EXPORTED to VARIOUS COUNTRIES during the Year 1900.

Ore: United Kingdom 481 8,803 United Kingdom 1,600 4,000 South Australia 359 7,599 Other Countries 6 64 177 Total 846 16,462 Hides: No 17,268 16,581 Victoria 1,666 1,728 Now South Wales 2,199 2,022	ARTICLES, AND COUNTRIES TO WHICH EXPORTED.	Quantities.	Value.	ARTIOLES, AND COUNTRIES TO WHICH EXPORTED.	Quantities.	Value,
Total 846 16,462 Hides: 17,268 16,581 Victoria 1,666 1,728 Now South Wales 2,139 2,022 Other Countries 462 472	United Kingdom South Australia	481 859	8,803 7,599	United Kingdom Victoria Other Countries	1,600 1,238 64	4,000 3,350 177
Victoria 1,666 1,728 Now South Wales 2,139 2,022 Other Countries 462 472 462 472	Total	846	16,462		No	***************************************
Onited Kingdom 249 17,475 Total 21,535 20,803	Ingots:			Victoria New South Wales	1,666 2,139	1,728 2,022
	United Kingdom	249	17,475	Total	21,535	20,803

QUANTITIES and VALUE of PRINCIPAL ARTICLES of DOMESTIC PRODUCE (including BULLION and SPECIE) EXPORTED to VARIOUS COUNTRIES during the Year 1900—continued.

ARTICLES, AND COUNTRIES TO WHICH EXPORTED.		Quantities.	Value.	ARTIGLES, AND COUNTRIES TO WHICH EXPORTED.	Quantities.	Value.
Pearls: United Kingdom			£ 20,000 (a)	Wood and Timber—cont. Jarrah: United Kingdom Cape Colony	Loads. 23,148 12,227	£ 92,593 48,908
Other Countries	:: -	Tons. 596 7 603	83,885 951 84,836	Natal	5,513 882 2,294 4,227 812 10,184 460	22,051 3,529 9,176 16,906 3,246 40,739 1,839
From Sharks Bay :	-	Tons. 131	1,592	Germany Spain Philippine Islands Moxico Uruguay Argentine Republic Other Foreign Countries	262 917 1,008 1,399 1,852 9,274 8	1,048 3,669 4,013 5,596 7,408 37,094
Skins: Kangaroo:		Bales.	-	Total	74,462	297,847
South Australia New South Wales		47 216 34	1,802 9,920 1,577	Karri: United Kingdom Cape Colony	Loads. 23,718 5,476	94,871 21,904
Total		297	13,299	India Ceylon Other British Possessions Mexico	1,269 2,693 1,057 505	5,076 10,770 4,280 2,022
		Balcs. 36 8	1,950 287	Uruguny Argentine Republic Other Foreign Countries	1,268 4,041 18	5,072 16,164 71
m 4-1	-	44	2,237	Total	40,045	160,180
South Australia Other Countries		Bales. 3,092 262 85	33,939 3,614 1,010	Wool: United Kingdom Victoria Other Countries Total	Zbs. 8,925,869 90,384 78,490	265,764 2,636 2,318 270,718
Tin: Ora: United Kingdom	 	3,439 Tons. 242	38,568	Bullion and Specie: Bullion: Gold: United Kingdom South Australia Victoria	Ozs. 736,580 29,995 191,632	2,799,006 113,979 728,203
Victoria		195 33 5 owts.	16,136 2,515 20	Now South Wales Queensland France	81,435 355 9,770	119,452 1,350 37,126
Total		470	38;178	Total	999,767	3,799,116
Ingots: United Kingdom Australian Colonies		Tons. 134 8	17,764 1.108	Silver: United Kingdom South Australia Total	Ozs. 28,742 7 28,749	3,593 1 3,594
m.t.)	 	142	18,872	Specie : Gold :	==-	
Wood and Timber: Sandalwood: Singapore		Tons. 631	3,992	United Kingdom Natal India Coylon Singapore	_ _ _ _	720,463 100,000 505,000 425,000 300
Hong Kong		2,761 1,680 23	20,635 14,223 188	Total		1,750,763
Total		5,095	39,038	TOTAL VALUE OF PRIN- GIPAL AND OTHER ARTICLES OF DOMESTIC PRODUCE EXPORTED	£8,639	9,827

(a) Estimated value.

No. 19.—RATES and AMOUNT of CUSTOMS DUTIES LEVIED on PRINCIPAL DUTIABLE ARTICLES IMPORTED and on all DUTIABLE ARTICLES EXPORTED during the Year 1900.

PRINCIPAL DUTIABLE ARTICLES.	RATES OF DUTY LEVIED DURING THE YEAR 1900.	AMOUNT RECEIVED.
IMPORT DUTIES. Apparel and Drapery ad val.	Sewing Cottons, &c., Forfars, Dowlas, and Flax Sheeting, 5 %; Piece Goods, 10 %, (except Blankets and Rugs, Free);	£ 87,468
Bacon, Hams, and Tongues per Lb. Beer, in wood per Gallon	Other, $15^{\circ}l_{o}$. $2d$. $1s$. $3d$.	30,529 4,795
Bicycles, Tricycles, and parts thereof ad val. Biscuits per Lb.	1s. 6d. 15 °/, 2d.	34,637 6,405 4,563
Boots and Shoes	Men's at or under 10s. per pair, 18s. per doz. pairs; Women's at or under 6s. per pair, 10s. per doz. pairs; Children's,	17,662
Bran and Pollard per Ton (2,000 lbs.)	10 % ad val.; Other, 15 % ad val. 20s.	11,303
Butter per Lb. Canvas ad val. Carpeting, Mats, and other Floor Cloth	2d. 5% 10%	40,176 1,072 2,524
Coment per Barrel Chaff per Ton	2s. 30s.	3,359 3,042
Cheese per Lb.	2d. 4d. (Cakes, &c., 15.% ad val.).	8,061 6,206
Drugs and Apothecaries' Wares ad val.	15%	7,998
Fanoy Goods and Toys per Doz. ad val.	2d. 20%.	.11,291 3,329
Fish—Dried, Salted, or Preserved per Lb.	Self-raising, 1d. per lb.; Other, 30s. per l	6,439
Fruit, Bottled and Tinned ad val.	ton (2,000 lbs.).	15,250 5,305
, Dried (including Dates) per Lb.	Dates, 1d.; Currants, 2d.; Other, 3d.	11,458
, Green ad val.	Bedsteads, 5 %. Wire Mattresses, 15%;	1,839 4,014
Crain of all lainds	Dates, 1d.; Currants, 2d.; Other, 3d. 10 % Bedsteads, 5 %, Wire Mattresses, 15 %; { Other, 20 %, { Rice, Free; Barley (excepting Malting), {	1
Hardware, Ironmongery, and Cutlery ad val.	1) Oats, and Ryc. 4d.; Other, 6d. (1)	13,978 6,898
Hops per Lb. Jams, Jellies, and Preserves ad val,	15 % 4d. 15 %	5,090 7,499
Jewellery ,,	(Kip, Sole, and Harness Leather, and Manu-	4,600
Leather, including Saddlery and Harness ,	factured Goods, 15%; Other Leather, 5%; Riding Saddles and Flans, 20%; Other	8,281
Live Stock: Horned Cattle (for Slaughter) per Head Sheep " "	15s. to 4th October 1900, then Free. 1s. 3d, to 4th October 1900, then Free.	7,818 5,206
Machinery, including parts ad val.	Fire Engines, Free; Other, 5% (except for Railways, Free); Parts of machinery,	31,569
Malt por Bushel	38.	16,588
Fresh par Lb. Preserved	$\frac{3}{4}d$, to 4th October 1900, then Free.	1,581 6,883
Milk and Cream, Preserved, &c ad val.	15°/, 20s.	12,119 2,079
Opium por Lb.	30s.	3,247
Pickles and Sauces ad val. Potatoes per Ion	15 ⁷ / ₅ 20 <i>s</i> ,	2,971 8,489
Soap, including Fancy, Powder, and Extract	Fanoy, Powder, and Extract, 20 % ad } ral.; Other, 7s. 6d. per owt.	4,350
Spirits: Brandy por proof Gallon	16s. (a)	31,995
Gin, Geneva, and Schnapps	16s, (a)	25,128
Rum ,, Whisky ,,	16s. (a) 16s. (a)	11,558 147,667
Stationery ad val.	15.%	4,499
Unmanufactured per Lb.	1s. 101d. 3s.	10,222 88,880
Cigars, Cigarettes, and Snuff	68.	40,020
Wine, Still per Gallon	6s. 6d. 10s.	15,868 3,899
Wood and Timber ad val.	In Balks, 5 %; Unworked, Undressed, 10 %; Other, 20 %; Short Lengths for Case-making, Free.	7,362
Monta Assault as Visit De S		
TOTAL AMOUNT OF IMPORT DUTY RECEIVED ON PRINCIPAL AND OTHER ARTICLES:		
Ad valorem Duties Specific Duties	=	670,845 273,897
TOTAL	Name	944,746
EXPORT DUTY,		
Guano (Royalty) per Ton	10s.	Not stated.

(a) No allowance for underproof. If bottled, irrespective of strength.

11541---

No. 20.—QUARTITY and VALUE of GOLD RECEIVED at the PERTH BRANCH of the ROYAL MINT from the GOLDFIELDS of the COLONY and VALUE of GOLD COIN ISSUED, during the Year 1900.

GOLD R	eceived.	VALUE	Gold Coin	
Quantity.	Value.	PER OUNCE.	Issued.	
Ozs. 581,183	£ 2,096,213	£ s. d. 3 12 2	£ 1,945,777	

Note.—For total quantity of gold produced, see Table No. 33.

No. 21,—AVERAGE LIABILITIES and ASSETS of the BANKS in respect of their Transactions within the Colony during the Year 1900.

				1900.
				LIABILITIES,
				£
Notes in Circulation		•••	•••	361,716
Bills in Circulation	•••	•••		31,279
Balances due to other Banks	•••	•••		50,380
Deposits	•••	•••	•••	4,390,511
				.
				Assets.
				£
·Coined Gold, Silver, and other Metals	•••	•••		2,231,438
Gold and Silver in Bullion or Ingots	•••	•••	•••	251,202
Government Securities	•••	•••	•••	66,862
Landed Property and Bank Premises	•••	•••		198,626
Notes and Bills of other Banks	•••	•••		63,457
Balances due from other Banks	•••	•••		178,555
Notes and Bills discounted and all other Assets	•••			2,756,872

No. 22.—Number and Amount of Deposits in and Withdrawals from the Post Office Savings Bank during the Year ended 30th June, 1900, and Number of Accounts remaining Open, and Amount standing to the Credit of Depositors, at the end of that Year.

			URING THE		ALS DUBING	AT EN	O OF YEAR.
	NUMBER OF BRANCHES OF BANK.	YE	AR,	THE	YEAR.	Number of Accounts	Amount standing to Credit of
		Number.	Amount.	Number.	Amount.	Open.	Depositors, including Interest.
•	67	126,881	£ 1,142,099	56,637	£ 962,371	33,646	£ 1,298,144

No. 23.—Number of Letters, Newspapers, Parcels, &c., Posted and received during the Year 1900.

·		Letters.		'Dage G			
	Ordinary.	Registered.	TOTAL.	POST CARDS.	PACKETS.	NEWSPAPERS.	PARCELS.
Inland (posted)	8,254,199	141,206	8,395,405	347,636	2,097,076	2,290,288	_
Posted for Places beyond the Colony.	2,336,265	108,186	2,444,451	76,487	717,970	1,273,629	10,374
Received from Places beyond the Colony.	2,289,077	33,425	2,322,502	35,164	598,170	3,428,361	26,189
TOTAL	12,879,541	282,817	13,162,358	459,337	3,413,216	6,992,278	36,563

No. 24.—Number of Post Offices and Number and Amount of Money Orders (inclusive of Telegraphic Money Orders) Issued and Paid during the Year 1900.

		MONEY ORDERS (inclusive of Telegraphic Money Orders).							
	Number of Post Offices.	Issu	ied.	Paid.					
Name -		Number.	Amount.	Number.	Amount.				
	178	183,667	£ 702,873	86,298	£ 336,557				

No. 25.—NUMBER of TELEGRAPH STATIONS, LENGTH of LINE and of WIRE IN OPERATION, and NUMBER OF MESSAGES sent and received during the Year 1900.

İ	Number	LENGT	и ог		TELEGRAMS.						
	OF STATIONS.	Line.	Wire.	Inland	ľ	ntercolonial		Sent.	Received.	TOTAL.	TOTAL.
		ши.	11110,	(sont).	Sent.	Received.	Тотав,	5040.	1.cooivou,		<u> </u>
	161	Miles. 6,053	Miles, 8,872	No. 859,942(a)	No. 145,569	No. 128,011	No. -273,580	No. 18,543.	Ņo. 15,132	No. 33,675	No. 1,167,197

(a) Of these, 141,825 were official messages.

No. 26.—Number of Telephone Subscribers and Mildage of Wire in operation during the Year 1900.

	Subscribers.		
Private.	Government Departments.	Тотль.	MILEAGE OF WIRE,
No. 2,042		No. 2,445	Miles. 4,006

11541—1 II 5

No. 27.—STATISTICS relating to GOVERNMENT RAILWAYS and TRAMWAYS for the Year ended 30th June, 1900.

								1899–1900.
-	R	AILWA	.Ys.			·		
Length of Line open fo	or Traffic	c at end	d of Ye	ar	•••	·	Miles	1,355
Frain Mileage		•••	•••		•••		-,,	4,216,161
Passengers carried	•••	•••	•••		•••	•••	No.	6,225,068
Weight of Goods carrie	ed	•••	•••	***	•••	•••	Tons	1,384,040
RECEIPTS:								
Passengers		•••	***		***		£	342,469
Parcels	•••	•••	•••		•••	•••	,,	38,347
Goods and Live St		•••						797,438
Wharfage and Jet			•••	•••	•••	•••	"	49,058
Other	.,	•••	•••	•••	•••		"	32,200
Other	•••	•••	•••	•••	•••	•••	"	02,200
TOTAL	RECEIP	rs	•••	•••	•••	•••	"	1,259,512
•								
Per average mile work	ha					•••	£	930
Per train mile run	•••					•••	\tilde{d} .	71.70
Of Many Prioration	•••	•••	•••	•••	•••	•••	۵.	
Working Expenses:							_	
Locomotive and W	agon Cl	arges	•••	•	•••	•••	£	406,564
Permanent Way a	ınd Wo	rks (in	oludin	g Ele	ctrical	and	"	183,097
Interlocking 1								
Traffic and Genera	il Manag	ement	(inclu	ding .	Jetties)	•••	"	271,809
TOTAL '	WORKIN	a Exp	ENSES					861,470
20212	0 23-22			•••	***	•••	"	
	_							
Per average mile work		•••	•••	•••	•••	•••	£	636
Per train mile run	•••	•••	•••	•••	•••	•••	d.	49.04
	r	CHAMW	AYS.					
Length of Line open fo	or Traffi	c at en	d of Y	ear	•••	•••	Miles	81
Receipts		•••			4	•••	£	2 1312
Working Expenses	•••	•••		•••				2,889
" orwing myhoneco	•••	•••	•••	•••	•••	• •••	"	-,000

Note.—There were also 495 miles of private railway lines open at the end of 1900, but for which particulars cannot

No. 28.—EXTENT of CROWN LANDS in TOWN and SUBURBAN and in RURAL DISTRICTS FINALLY ALIENATED during the Year 1900, and TOTAL EXTENT of LAND FINALLY ALIENATED and remaining UNALIENATED at the end of that Year.

	EXTENT OF LA	AND FINALLY	ALIENATED DUI	RING THE YEA	R.	TOTAL EXT	ENT AT END YEAR.
Town A	ND SUBURBAN	LANDS.	_	RUBAL LANDS.		Di11-	. Bamaining
No. of Lots.	Total Extent.	Àmount realized.	No. of Lots.	Total Extent.	Amount realized.	Finally Alienated,	Remaining Unalienated.
1,296	Acres. (a) 872	£ 51,078	122	Acres. (b) 48,089	£ (0)	Acres. 3,462,490	Acres.

 ⁽a) Including 165 acres granted.
 (b) Including 1,674 acres granted.
 (c) The purchase money was paid in previous years under system of deferred payments.
 (d) Of this extent, 3,156,798 acres were in process of alienation and 87,375,981 acres held under leases or licenses.
 For details, see next table.

No. 29.—EXTENT of LAND CONDITIONALLY ALIENATED, and of LAND held under Lease or LICENSE, at the end of the Year 1900.

				•	:	NUMBER OF HOLDINGS.	Total Extent.
Conditionally Alienat Conditional Purel Homestead or Gr Poisoned Land Le Other	hases azing Leases	and F	ree Fa			6,884 1,699 139 506	Acres. 1,209,466 468,042 1,350,551 122,759 3,156.798
Held under Lease or I Pastoral Leases Timber Licenses Mineral Leases Other	License:					2,828 67 Not stated. 1,812	86,429,037 851,820 84,470 10,654

⁽a) Leases and Licenses granted for lands infested with poisonous plants.

No. 30.—EXTENT of LAND under VARIOUS KINDS of CROPS, and TOTAL YIELD thereof and AVERAGE YIELD PER ACRE, together with the AVERAGE WHOLESALE PRICE of PRODUCE,(a) during the Year ended February, 1901.

	Kind	OF (Crors.			LAND UNDER CROP.	Total Produce.	Average Yield per Agre,	Average Wholesale Price of Produce. (a)
Wheat					•••	Acres. 74,308	Bushels. 774,653	Bushels. 10·4	Per Bushel. 3s. to 4s.
Barley				•••	•••	2,536	29,189	11'5	2s. 6d. " 4s.
Oats ····		•••	•••	•••		4,790	86,433	18.0	2s. 9d. " 3s. 6d.
Maize		•••	•••			91	1,399	15•4	Not stated.
Rye			•••			477	3,979	8.3	"
Peas (dry)				•••		358	3,585	10.0	58.
Potatoes				•••		1,794	Tons. 4,836	Tons. 2·7	Per Ton. 71. to 101.
Root crops: Onions Mangel V Other roo	 Vurzels			•••	:::	73 84 88	190 505 232	2·6 6·1 2·6	91. to 121.
Нау	•••			•••		104,254	103,813	1.0	3 <i>i.</i> " 5 <i>l</i> .
Green Forag	ge		•••	•••		1,024	-	-	_
Vines : For wine ,, table Not beari	use	g 			 	(b) 1,469 (b) 888 (b) 968	Gallons. 130,377 -	Gallons. 88·7 —	Not stated. ————————————————————————————————————

⁽a) Average Wholesale Price on the ground, or at the nearest market, in the South Western agricultural portion of the Colony.
(b) Estimated from the number of vines on the assumption that 600 vines are planted to the acre.

No. 31.-NUMBER of EACH KIND of LIVE STOCK in the month of December, 1900.

Horses.	Mules and Donkeys.	Horned Cattle,	Ѕнеер.	Goats.	Camels,	Pigs.
No.	No.	No.	No.	No.	No.	No.
68,253	332	338,590	2,434,311	7,220	3,246	61,740

11541--1 H 6

No. 32.—Number of Manufacturing Establishments, &c., and Average Number of Persons Employed Therein, during the Year 1900.

DESCRIPTION.	Number of Establishments.	AVERAGE NUMBER OF PERSONS EMPLOYED. (a)
Aerated Water and Cordial Factories	 57 54 17 31 24 38 7 18 43 -15 3 5 40 16 3 51 6 80 4	325 310 342 364 339 316 87 99 1,213 212 56 62 859 231 811 3,416 67 944 36

⁽a) Including managers, overseers, and clerks.

No. 33.—STATISTICS of the GOLD FIELDS for the Year 1900.

Leases 1	LEASES IN FORCE.		e Number Imployed.(QUANTITY	QUANTITY OF GOLD OBTAINED.				
No.	Area.	Above Ground.	Under Ground.	Тотаь.			Alluvial and Dollied.	TOTAL.		
2,561 _,	Acres. 36,024	8,150	8,597	16,747	Tons. 1,289,347	Ozs. 1,472,990	Ozs. 40,927	Ozs. 1,513,917		

Note.—The production figures given in the above table show the gross weight of gold obtained as reported to the Mines Department. The quantity of gold bullion entered for export and received at the Perth Branch of the Royal Mint amounted to 1,580,951 ozs. gross weight during the year 1900. See Table No. 20.

No. 34.-AVERAGE WHOLESALE PRICES of VARIOUS ARTICLES at PERTH during the Year 1900.

Bacon Butter Cheese Ducks Figs Flour (Roller) Fowls Hams Hay Potatees Turkeys—Gobblers Wheat	outtor cheese cheese cys cys cowls cese chams lay cotatees curkeys—Go

⁽a) Excluding prospectors and alluvial miners,



No. 35.—MAXIMUM, MINIMUM, and AVERAGE RATES of WAGES for VARIOUS DESCRIPTIONS of LABOUR in the SOUTH WESTERN PORTION of the COLONY during the Year 1900.

DESCRIPTION OF LABOUR. MAXIMUM. MINIMUM. AVERACE.										RATES	OF \	Wages.			
Dairy Maids, Found per Week 0 15 0 0 10 0 0 15 0	DESCR	IPTIC	N OF I	JABOUI	B.		MA	XIMU	JM.	Mı	NIMU	JM.	Av	ERAG	E.
General Farm Labourers, Found " 1 19 0 0 15 0 1 0 0 "" Not found " 2 2 0 0 1 10 0 0 1 16 0 Hand Mowers Found " 1 5 0 0 1 1 0 0 1 3 0 "" Not found " per Acre 0 10 0 0 0 5 0 0 5 0 Hand Reapers, Found " per Week 1 10 0 0 1 1 1 0 0 1 5 0 "" Not found " per Week 1 10 0 0 1 1 1 0 0 1 5 0 Married couples on Farms	AGRICULTURAL AND P	ASTO:	RAL :				£	8.	d.	£	s.	d.	£	s.	d.
## Not found ## 1 16 0	Dairy Maids, Found	•••				per Week	0	15	0	0	10	0	0	15	0
Hand Mowers Found	General Farm Labou	rers,	Found	•••	•••	,,	1	19	0	0	15	0	1	0	0
Hand Mowers Found			Not for	ınd		1	2	2	0	1	10	0	1	16	0
## Not found ## Per Acre ## 1							1	5	0	,	1	0	1	3	0
Hand Reapers, Found	Y., 6					**				-		-	_		-
Not found Per Annum 100 0 7 6 0 0 0 0 0 0 0 0 0	,, ,,		•••	•••	•••	_			-	1	-	-		_	
Married couples on Farms Found	Hand Reapers, Four	.d	•••	•••	•••	per Week	1	10	0	1	I	0	1	ō	0
Not found Not	" " Not	found	l	•••	•••	per Acre	0	10	0	0	7	6	0	7	6
Not found						-									
Shearers, Not found	Ploughmen, Found	•••		•••		per Week	2	0	0	1	0	0	1	5	0
Shearers, Not found	" Not for	nd	•••	•••		**	2	15	0	1	10	0	2	2	0
Shepherds, Found							,	7	0	0	16	0	1	0	0
Stockmen, Found	•					-	_		-			-	1	-	0
Not found	• '	•••	•••	•••	•••	per Annum			-			•		•	
INDUSTRIAL: Bothnakers : Clickers	Stockmen, Found	•••	•••	•••	•••	"	78	0	0.	36	0	-			
Bootmakers :	,. Not four	ıd	•••	•••	•••	"	80	0	0	60	0	0	75	0	0
Brickmakers: Brickers: Brickmakers: Brickmakers: Brickmakers: Brickers:	Bootmakers : Clickers	•••	•••		•••	per Week									
Briokmakers	Makers	•••	•••	•••	•••	n	4	0	0	1	10	0	2	10	0
Coachmakers :	Brickmakers														
Bodymakers	Coachmakers :														
Trimmers	Bodymakers														
Dressmakers (General)	Trimmers						3	5	0	2	10	Ö	3	Ó	Ó
Engineering:— Blacksmiths	Wheelwrights	•••	•••	•••	•••		3	6	0	2	8	-	i -		-
Blacksmiths		al)	•••	•••	•••	"	2	0	0	0	15	0	1	15	0
Boilermakers .					•••		4	0	0						
Fitters															
Furnacemen										2			3	6	0
Machinists		•••	•••	•••	•••										
Turners													1 2		
Printers (Compositors) " 5 0 0 1 15 0 2 15 0 Quarries:— Labourers " 3 0 0 1 16 0 2 8 0 2 11 0 Railways and Tramways:— " 3 0 0 2 8 0 2 11 0 Railways and Tramways:— " 3 6 0 2 8 0 2 14 0 Loco. Engine Drivers " 4 4 0 3 0 0 3 6 0 ", Firemen " 2 14 0 2 8 0 2 11 0 Porters " 2 14 0 2 2 8 0 2 11 0 Shunters " 2 14 0 2 2 0 2 8 0 Signalmen " 3 3 0 2 8 0 2 17 0 Saw-mills:— Benchers, Forest " 4 0 0 2 11 0 3 9 0 "Town " 2 14 0 2 14 0 2 14 0 2 14 0 2 14 0 "Town " 2 14 0 2 14 0 2 14 0 2 14 0 2 14 0 "Town " 2 14 0 2 14 0 2 14 0 2 14 0 <t< td=""><td></td><td></td><td></td><td></td><td></td><td></td><td></td><td></td><td></td><td></td><td></td><td></td><td></td><td></td><td></td></t<>															
Labourers	l ' '	rs)	•••	,			5	0	0	1	15	0	2	15	0
Railways and Tramways :								۸	٥	,	16	0	۱ ,	R	0
Guards								ŏ							
Loco, Engine Drivers	Guards	•••	•••			u									
Porters	Loco, Engine D	river				1)				8					
Shunters	Porters						2			1	16	Ō	2	2	0
Saw-mills:— Benchers, Forest , 4 0 0 2 11 0 3 9 0 "Town , 2 14 0 2 14 0 2 14 0 Sawyers, Forest , 4 0 0 2 2 0 3 3 0	Shunters	•••	•••	•••	•••	**	2	14	0	2	2				
Benchers, Forest , 4 0 0 2 11 0 3 9 0 , Town , 2 14 0 2 14 0 2 14 0 Sawyors, Forest , 4 0 0 2 2 0 3 3 0	Saw-milla												1		
Sawyers, Forest , 2 14 0 2 14 0 2 14 0 3 3 0	Benchers, Fores	st				**									
						>1									
", Town " 3 0 0 2 8 0 2 14 0	I ' ' ' M	•••)1)1	3	ő	ŏ	2	8		2	14	ŏ

Notes.—The information respecting the rates of wages paid for agricultural and pastoral labour has been extracted from Part 5, and for industrial labour from Part 6, of the Statistical Register for Western Australia, 1900.

The term "found" includes both board and lodging.

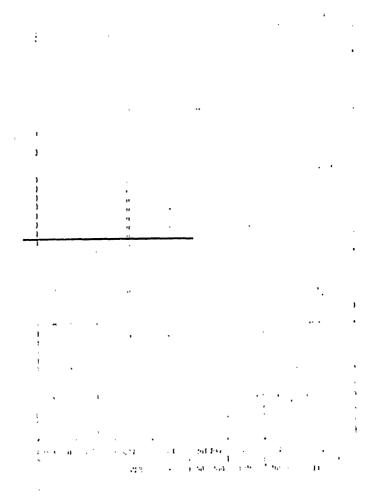
l .

H 7

11541--1

No. 36:—Abstract of Meteorological Observations taken at the Botanical Gardens, Perth (50 feet above sea-level), during the Year 1900.

, Months.	TEMPERATUR	e of the Air in	MEAN HUMIDITY (Complete	Rainpall.	
-	Absolute ' ' Maximur'	Absolute Minimum.	Mean.	Saturation =100).	
January	Deg. Fah.	Deg. Fah.	Deg. Fah. 78	Per cent. 59	Inches. 1.2
February	107	58	78	62	0.0
March	93	48	68	63	0.2
April	83	48	66	68	143
May	81	41 .	59	72	2.9
June	69	42	59	78	11.2
July	68	40	55	. 75'	5'4
August	66	39	56	75	7•9
September	\$8	40	58	• 71	2.5
October	90	47	65	75	2.7
November	97	48	70	68	0.4
December	100	58	72	65	0.6
FOR THE YEAR	107	39	65	69 5 0	36.3



AUSTRALIA:-TASMANIA.

t No. 1.—AREA, and TOTAL POPULATION of EACH SEX according to the CENSUS taken in each of the years 1891, and 1901.

,	Anni	, i		POPULATION.	
	AREA.	YEARS.	Males.	Females. Tor	AL.
	Sq. Miles. 26,215	1891 (Census of 5th April) 1901 (Census of 31st March)	77,560 89,624	69,107 146, 82,851 172,	ie ,

Note-The population of Hobart at the Census of 1901 was 24,654.

No. 2.—Number of Births and Deaths of Each Sex, and of Marriages, during the Year 1900.

	BIRTHS.			DEATHS.				
Males.	Females.	TOTAL.	Males.	Males. Females. TOTAL.				
2,494 2,370 4,864			1,071	832	1,903	1,332		

No. 3 .- TOTAL NUMBER of IMMIGRANTS and EMIGRANTS, of EACH SEX, during the Year 1900.

	T:	mmigrants. (a))		Emigrants, (b)					
	Males. 1	Females.	TOTAL.	Males.	Foundes.	TOTAL.	· • • ·			
•	14,490	8,566	28,056	14,845	8,220 ·	22,574	vs. 2. F13% F2. 1			

(a) No immigrants were introduced at the public expense during the Year 1900.
 (b) Estimated to be under-stated by about 13 per cent.

No. 4.-Number of Public Schools and Teachers, Average Number of Scholars of EACH SEX on the ROLLS, and AVERAGE DAILY ATTENDANCE, during the Year 1900.

Number of Schools.	NUMBER OF TEACHERS (a).		NUMBER OF N THE ROLL		AVERAGE DAILY ATTENDANOR OF SONORARS.			
	i i	Males.	Females.	Тотаь,	Males.	Females.	Total.	
327	528	9,970	8,723	18,693	7,622	6,485	-14,007	

(a) Exclusive of 75 pupil teachers and paid monitors.

		•			•			
:	1		•					
· 115411	•			• •		• .	* *** * *	11.8

No. 5.—NUMBER of PERSONS brought before the MAGISTRATES' COURTS, and NUMBER of PERSONS CONVICTED and ACQUITTED in the SUPERIOR and Inferior Courts, during the Year 1900.

Number of Persons Apprehended or Summoned									
					NUMBER OF				
<u></u>				For Offences against the Person.	For Offences against Property.	For Offences against Good Order.	For other Offences.	TOTAL.	PERSONS ACQUITTED OR DISCHARGED.
Inferior Courts	•••			183	(a) 460	2,762	774	4,179	1,124
Superior Courts	•••	•••	•••	6	13	6		25	14

⁽a) Inclusive of 4 persons convicted for offences against both person and property.

No. 6.—Number of Summonses issued by Magistrates for Civil Offences, Number of Judgments for Complainants, Number of Summonses Dismissed, &c., during the Year 1900.

			Number.
Summonses issued		 	1,391
Maintenance of Relatives	•••	 	878 45 215
Cummanaga diaminand	•••	 :::	8 245

No. 7.—NUMBER of CIVIL CASES TRIED in the SUPREME COURT, and of ACTIONS in COURTS of REQUESTS, and TOTAL AMOUNT AWARDED by JURIES during the Year 1900.

	s	UPREME COUR	Company on Programme					
ORDINARY .	Jurisdiction.	"SMALI	DEBTS" JURIS	DICTION.	COURTS OF REQUESTS.			
Cases.	s. Amount Cases.		Amount sued for.	Amount Awarded,	Cases. Amount sued for.		Amount Awarded.	
No. 10	£ 6,378	No. 110	£ 5,752	£ 2,800	No. 3,490	£ 42,318	£	

No. 8.—NUMBER of PETITIONS and DECREES GRANTED for DIVORCE, &c., during the Year 1900.

Nt	IMBER OF PE	ritions.		Numbe	PROTECTION			
For Dissolution of Marriage.	For Judicial Separation.	For Alimony.	TOTAL.	For Dissolution of Marriage.	For Judicial Separation.	For Alimony.	TOTAL.	ORDERS.
11	1.	_	12	4	_	_	4	1

No. 9.—Number of Coroners' Inquests held on Persons of Each Sex, classified according to the Finding of the Juries, during the Year 1900.

					FINDING OF THE JURIES.										
Sex.		Manslaughter and Justifiable Homicide.	Suicide.	Accidental Death.	Found Dead.	Excessive Drinking.	Natural Deaths (a)	TOTAL.							
Males		•••	•••	2	14	39	7	_	37	99					
Females			•••		1	15	1	_	16	33					
Тот	AL		•••	2	15	54	8	_	53	132					

⁽a) Including deaths from want, cold, exposure, &c.

No. 10.—Number of Persons adjudicated Bankrupt, and Number of Liquidations by Arrangement, with the Total Amount of Assets and Liabilities in each case, during the Year 1900.

Persons	Adjudicate	D BANKRUPT.	LIQUIDATIONS BY ARRANGEMENT.						
Number.	Assets.	Liabilities.	Number of Petitions (a).	Assets.	Liabilities.				
	£	£		£	£				
5	2,079	3,618	50	4,062	21,853				

⁽a) Of these 6 were not proceeded with.

No. 11.—Number and Amoung of Mortgages and of Bills of Sale Registered during the Year 1900.

⁽a) Including Renewals.

No. 12.—Total Gross Amount of the Public Revenue and Expenditure, in each of the Years 1898, 1899, and 1900.

	1898.	1899.	1900.	
	£	£	£	
REVENUE (a)	908,223	943,970	1,054,980	
Expenditure (b)	815,488	852,189	903,913	

House of Commons Parliamentary Papers Online. Copyright (c) 2005 ProQuest Information and Learning Company. All rights reserved.

⁽a) Exclusive of amounts raised by loans.(b) Exclusive of expenditure from loans and payments to Sinking Fund.

No. 13.—Gross Amount of the Various Branches of the Public Revenue and Expenditure during the Year 1900.

BRANCHES OF REVENUE.	GROSS AMOUNT.	BRANCHES OF EXPENDITURE.	GROSS AMOUNT.	
Import Duties Other Receipts Excise—Beer Duty Itamp Duties Probate Duty Itamp Duties Probate Duty Itamp Duties Probate Duty Itam Duties Probate Duty Itam Duties Probate Duty Itam Duties Probate Duty Itam Duties Probate Duty Itam Duties Itam Dutie	1,601 24,698 22,809 7,467 61,123 28,673 2,361 11,670 35,411 19,604 71,574 22,819 202,075 32,087 2,625 5,163 4,780 8,383 16,341	Civil Establishment Legislative Customs and Excise Defence Military Contingents Police Gaois and Penal Establishments Hospitals and Charitable Institutions Judicial and Legal Crown Lands, Surveys, &c. Mines Post and Telegraph Department Public Instruction, Science, &c. Ecclesiastical Public Works: Establishment Maintenance of Roads, Bridges, and Jetties Miscellaneous Public Worksand Repairs Payments to Reserve Fund; towards con- struction of Roads and Streets. Payments to Road Trur's and Town' Boards Railways: Working Expenses Interest on Public Debt Pensions and Compensations Stock Inspection, &c.	£ 34,814 9,868 9,732 17,390 16,344 37,442 5,928 48,908 21,339 19,012 7,241 84,539 52,613 175 2,328 8,652 4,250 4,250 4,250 4,250 4,250 14,220 14,220 3,219	
TOTAL	. 1,054,980	Payments to Sinking Fund Wasto Lands Act, 1870	14,501 	

Note.—Wharfage, pilotage, and harbour dues are credited to marine boards, and net to general revenue—see Table No. 19.

No. 14.—Amounts expended for various Purposes from Loans during the Year 1900, and total amount so expended up to 31st December, 1900; with the Balance of Loan-Moneys raised and unexpended at the end of that Year.

						Amount E	XPENDED.
Branches of	Expen	DITURE	•			During the Year.	Up to 31st December, 1900.
Railways and Tramways	n					 £ 107,389 5,748 73,234 45,748 2,241 — 41,200 7,987	£ 3,910,229 130,197 2,459,156 781,166 ,126,095 146,246 100,000 285,000 30,500 146,871 160,139 71,559
Balance of Loan-moneys raised and	,	COTAL	···	 Voor	•••	 283,537	8,246,158

Note.—The amount expended up to the end of 1899 was revised from 7,969,811l. to 7,962,621l. in the original returns.

243

No.15:—POTAL AMOUNT of the PUBLIC DEBT outstanding on 31st December, 1900, with the RATES of INTEREST PAYABLE THEREON.

		Natu	RE.				RATES OF INTEREST.	Amount of Debt 'Outstanding.	
:		FUNDED	DEBT.				Per cent.	æ	
	Debentures a	nd Inscribed S	Stock	•••	•••		6	103,100	
·	,,	**	,,	•••	•••	•••	5	100	
		97	31		•••		4	4,129,600	
•	. "	32	,•	•••	•••	•••	31	3,527,631	
<u></u>	,,	••	,,	•••	•••	•••	3	750,574	
		Total					_	8,511,005	

Note.-The balance at credit of Sinking Fund on 31st December, 1900, was £169,546.

No. 16.—RECEIPTS and PAYMENTS of MUNICIPALITIES in the COLONY during the Year 1900.

RECEI	PTS.			Amount.	AMOUNT.			
Local Rates Miscollaneous				£ (a) 61,609 17,647	Repayment of Loans Other (not specified)	 		£ 104,208
Total From Government				79,256 7,905				
Total	•••	•••		87,161				
From Loans	•••	•••	•••	15,300	Total	 •••	•••	104,208

Note.—The figures in the above Table include receipts and payments in connection with Special Funds, &c. (a) The Police Rates were not charged locally in 1900, See Table No. 13.

No. 17.—Annual Value of Property, as shown by the Valuation Rolls, during the Year 1900.

		ANNUAL VALUE OF PROPERTY,									
Mu	nicipalities Hobart	(a):							•••	,	£ 196,524
	Launcest	ton	•••	•••			•••	•••	•••	•••	127,538
	Other		•••	•••				•••	•••		396,863
. To	wn Boards			•••		•••	•••	•••	•••	•••	144,054
Po	ico Districts	3 (a)			•••	•••	•••	•••	•••	•••	867,208
			To	TAL					•••	•••	1,232,187

⁽a) The rates levied in these districts were, in 1900, carried to the General Revenue Account of the Colony. See Table No. 13;

No. 18.—Number of Road Trusts, Receipts and Payments of the Trusts, and Length of Roads under their Control, during the Year ended February 1901.

Number of	Approximate Length of		RECEIPTS.							
Trusts.	Number of Doods under		From Government.	From other Sources.	Total.	Payments.				
102	Miles. 6,368	£ 19,609	£ 5,097	£ 708	£ 25,414	£ 24,663				

⁽a) It is stated in the original returns that the officers, in many cases, do not exercise sufficient care in giving the length of the roads in their districts.

No. 19.—RECEIPTS and PAYMENTS of MARINE BOARDS during the Year 1900.

	Receipts.								
Wharfage.	Pilotage.	Harbour Dues.	Government Loan and Subsidy.	Other Sources.	Тотаь.	Payments.			
£ 19,468	£ 1,450	£ 4,868	£ 34,700	£ 4,782	£ 65,268	£ 63,927			

No. 20.—RECEIPTS and PAYMENTS on account of LIGHTHOUSES during the Year 1900.

·		RECEIPTS.				
Light Dues, &c.	Contributions from other Governments,	Treasury Advances.	Miscellaneous,	Тотац.	PAYMENTS.	
£ 6,195	£ 1,239	£ 585	£ 150	£ 8,169	£ 8,410	

No. 21.—NUMBER and TONNAGE of BRITISH and FOREIGN VESSELS, ENTERED and CLEARED in each of the Years 1898, 1899, and 1900.

		ENTERED.						CLEARED.					
Years.	Barr	risu.	For	EIGN.	Тотаі.		British,		Forkign.		Total.		
	Vessels.	Tons.	Vessels.	Tons.	Vessels.	Tons.	Vessels.	Tons.	Vessels.	Tons.	Vessels.	Tons.	
1898	730	569,700	9	5,264	739	574,964	777	578,163	9	5,866	786	584,029	
1899	785	653,668	13	9,434	798	663,102	743	646,152	13	9,449	756	655,601	
1900	731	611,831	10	7,132	741	618,963	734	607,054	9	6,901	743	613,955	
			[!							

No. 22.—Number and Tonnage of Sailing and Steam Vessels of each Nation Entered and Cleared during the Year 1900.

		ENTERED.						CLEARED,					
NATIONALITY OF VESSELS.	NATIONALITY OF SAILING.		STEAM.		TOTAL.		SAILING.		STEAM.		TOTAL.		
	Vessels.	Tons.	Vessels.	Tons.	Vessels.	Tons.	Vessels.	Tons.	Vessels.	Tons.	Vessels.	Tons.	
British: United Kingdom Colonial	7 131	5,671 12,315	46 547	167,407 426,439	53 678	173,078 438,753	6 124	4,877 12,711	43 561	160,991 428,475	49 685	165,868 441,186	
Norwegian	4	2,090	_	_	4-	2,090	3	1,859	_	_	3	1,859	
Germau	2	1,735	-	_	2	1,735	. 2	1,735	نـ ا	-	2	1,735	
Italian	3	2,787	_	_	3	2,787	3	2,787	_	_	3	2,787	
American	1	520	_	_	1	520	1	520	_		1	520	
Total	148	25,118	593	593,845	741	618,963	139	24,489	604	589,466	743	613,955	

No. 23.—Number and Tonnage of Sailing and Steam Vessels Entered and Cleared from and to Each Country, with Cargoes and in Ballast, during the Year 1900.

Countries		With C	Largoes.	`		In Ba	llast.		Wı		OES AND LAST,	IN
FROM AND TO WHICH ENTERED AND CLEARED.	Sail	ING.	STE	AM.	Sailing.		Steam,		Sailing,		STEAM.	
OBBARBD.	Vessels.	Tons.	Vessels.	Tons.	Vessels.	Tons.	Vessels.	Tons.	Vessels.	Tons,	Vessels.	Tons.
				-		ENTI	ERED.					
United Kingdom	9	7,890	31	115,685	_	_	-		. 9	7,890	31	115,685
British Possessions: South Africa Hong Kong South Australia Victoria New South Wales Queensland New Zealand Southorn Whale Fishories. Other Foreign Countries. Totals of Salling	18 89 2 1 4 1	3,122 5,545 430 135 865 313 2,848	ļ	1,492 734 218,632 189,908 59,061	- 2 8 8 1 - 1 - 1	1,238 1,487 995 61 — 159	- 1 - 2 6 2 - 1 - 1	2,186 	26 97 3 1 5 1	1,238 	1 1 6 317 175 — 32 —	2,186 1,492 2,765 222,373 190,007 59,337
AND OF STEAM	128	21,178	581	585,512	20 3,940 12 8,333			148	25,118	598	593,815	
TOTAL { Yessels Tons		606	709 ,690		12,278				741 618,963			
					OLEARED.							
United Kingdom British Possessions: South Africa Hong Kong South Australia Yictoria New South Wales New Zealand Fiji TOTALS OF SAILING { AND OF STEAM }	2	3,248 2,013 	14 ————————————————————————————————————	51,647 330 162,792 173,125 193,436 581,330		 31 1,745 851 457 3,084	18	7,986 150 —	2	3,248 2,013 5,085 3,903 5,408 4,375 457 24,489	14 	51,617
Total Vessels Tons		719 602,735			24 11,220			748 613,955				

Mc.—Particulars distinguishing British from Foreign Vessels entering and clearing from and to various countries cannot be stated.

No. 24.—Number and Tonnage of Vessels Entered and Cleared at each Port, with Cargoes and in Ballast, during the Year 1900.

	•		ENTE	RED.			CLEARED.					
Ports.	WITH C	ARGOES.	In Bailast.		Ton	TOTAL.		ARGOES.	In Ba	LLAST.	TOTAL.	
	Vessels.	Tons.	Vessels.	Tons.	Vessels.	Tons.	Vessels.	Tous.	Vessels.	Tons.	Versels.	Tons.
Hobart Town	218	369,510	17	7,911	235	377,421	234	367,733	. 3	2,085	237	369,818
Launceston	190	97,725	2	2,097	192	99,822	156	83,023	4	1,544	160	84,567
" Sub-Ports : Stanley	54	31,422	7	1,194	61	32,616	48	11,988	15	7,252	63	19,240
Ulverstone	14	793	-	- '	14	793	31	1,721	1	17	32	1,733
Strahan	69	20,925	1	50	70	20,975	88	29,903	1	322	89	30,225
Devonport	89	49,986	5	1,021	94	51,007	106	83,981	-	_	106	83,981
Burnie	75	36,329	-	_	75	36,329	56	24,386			56	21,386
Тотаь	709	606,690	32	12,273	741	618,963	719	602,735	24	11,220	743	613,955

No. 25.—Number and Tonnage of Vessels added to and deducted from the Register during the Year 1900, and of Vessels remaining on the Register at the end of that Year.

	ADDED TO THE REGISTER (including re-registration on sale and transfer). THE REGISTER.		REMAINING ON THE REGISTER on 31st December.							
re-regis			Sailing.		Steam.		Total.			
Vessels.	Tons.	Vessels.	Tons.	Vessels.	Tons.	Vessels.	Tons.	Vessels.	Tons.	
12	1,017	8	d18	157	8,983	47	6,800	201	15,783	

No. 26.—Number, Tonnage, and Crews of Tasmanian Vessels engaged in the Whale Fisheries, Number and Tonnage of such Vessels Entered, and Quantity of Oil brought into Port during the Year 1900.

VESSELS EMPLOYED. Number. Tonnage. Craws.			VESSELS	Entered.	SPERM OIL BROUGHT INTO PORT.		
Number.	Tonnage.	Crows.	Number.	Tonnage.	Quantity.	Value.	
		,			Tuns.	£	
1	343	25	1	343	57	1,710	

No. 27.—TOTAL VALUE of the IMPORTS and EXPORTS of MERCHANDISE and of Bullion and Specie in each of the Years 1898, 1899, and 1900.

		Imports.		Exports.			
YEARS.	Merchandise.	Bullion and Specie.	TOTAL.	Merchandise.	Bullion and Specie.	Total.	
1898 1899 1900	£ 1,636,293 1,740,501 2,032,006	£ 13,725 28,823 41,651	£ 1,650,018 1,769,824 2,073,657	£ 1,553,504 2,376,240 2,406,073	£ 249,865 201,235 204,544	£ 1,803,369 2,577,475 2,610,617	

No. 28.—Total Value of Imports and Exports (including Bullion and Specie) from and to each Country, distinguishing the Exports of Domestic and other Produce, during the Year 1900.

			Exports.	
COUNTRIES.	IMPORTS.	Produce of Tasmania.	Produce of other Countries.	TOTAL.
United Kingdom	£ 628,663	£ 688,447	£ 153	£ 688,600
British Possessions: South Africa India Westorn Australia South Australia Victoria New South Wales Queensland New Zealand Other Total British Possessions	908,722 337,672 120,750 20,578 2,767	11,868 1,097 52,884 12,341 380,445 607,009 4,506 25,279 578	8,468 6,152 24 111 400	11,868 1,097 52,854 12,341 388,913 613,161 4,530 25,390 978 1,111,162
Sweden	3,912 25,253 3,972	139,555 671,300 	15,308	139,555 671,300 — 2,610,617

No. 29.—QUANTITIES and VALUE of PRINCIPAL ARTICLES (including Bullion and Specie) IMPORTED from VARIOUS COUNTRIES during the Year 1900.

Agricultural and Horticultural Implements and Machinory:	ARTICLES, AND COUNTRIES WHENCE IMPORTED.	Quantities.	Value.	ARTIOLES, AND COUNTRIES WHENCE IMPORTED.	Quantities.	Value.
Bags : United Kingdom 41,352 2,949 Victoria 24,439 2,008 New South Wales 10,000 102 India 1,437,518 31,537 New South Wales 124,522 1,915 Total 1,942,580 38,278	oultural Implements and Machinery: United Kingdom Victoria Now South Wales New Zealand	=	2,054 12,860 8,026 203	United Kingdom Victoria New South Wales Other Countries	144,104 76,546 25,681 2,608	22,877 16,995 6,010 823
Bags Corn, Chaff, Gunny, Ore, and Bran No. 1000 102 1011ed Kingdem 10,000 102 14,724 1,487,513 31,537 New South Wales 121,522 1,915			28,302	United Kingdom	41,852	
India	Corn, Chaff, Gunny, Ore, and Bran:	No.		New South Wales	49,158	2,225
Total 1,942,580 38,278 Victoria 699,246 29,696 330 Now Zealand 97,892 3,986	India Victoria	370,540 1,437,513	4,724 31,537			7,218
Lbs. Lbs. Lbs. Victoria 149,705 2,149 Victoria 149,705 2,149 Victoria 149,705 2,149 Victoria 283,004 5,219 Queensland 28,780 607 Victoria 80,948 1,874 Victoria 80,948 1,874 Victoria 80,948 1,874 Victoria 80,948 1,874 Victoria 29,206 620 Candles : 148,226 3,367 Victoria 148,226 3,367 Victoria 148,226 3,367 Victoria 148,226 3,367 Victoria 148,226 3,367 Victoria 148,226 3,465 Victoria 148,226 Victoria 2,190 Victoria 2,190 Victoria 4,645 Victoria 4,265 Vic	Total	1,942,580	38,278	Victoria New South Wales	699,246 13,213	330
Queensland 28,730 607 Candles: Lbs. Lbs. Lbs. 1,874 So.948 1,874 New South Wales 38,072 863 10 New South Wales 38,072 863 20 20 Candles: Lbs. Now So.948 1,874 New South Wales 38,072 863 620 620 Coher Countries 148,226 3,367 7 3,367 Carpets and Rugs: 148,226 3,367 Carpets and Rugs: 10	Victoria	149,705		Total	810,351	34,122
Total 148,226 3,357	Queensland New Zealand	28,780 67,162 336	1,263 19	Victoria New South Wales	80,948 38,072	863
Malt Liquors: Gallons. 3,754 Carpets and Rugs: 40,713 40,713 3,754 Carpets and Rugs: 40,714 Carpets and Rugs: 40,714 <td>Total</td> <td>529,327</td> <td>9,257</td> <td></td> <td></td> <td></td>	Total	529,327	9,257			
Total 85,908 15,027 Total — 7,161	Malt Liquors: United Kingdom Victoria Now South Wales	Gallons. 49,713 18,271 17,738	3,158 3,084	United Kingdom Victoria		4,545 2,190 426
	Total	85,908	15,027	Total		7,161

QUANTITIES and VALUE of PRINCIPAL ARTICLES (including Bullion and Specie) Imported from Various Countries during the Year 1900—continued.

ARTICLES, AND COUNTRIES WHENCE IMPORTED.	Quantities.	Value.	ARTICLES, AND COUNTRIES WHENCE IMPORTED.	Quantities.	Value.
Coal and Coke: Coal (a): New South Wales Other Countries	Ions. 59,151 7	£ 21,710 18	Fencing Wire, Droppers, Standards, and Winders: United Kingdom	Curts. 658	£
Total	59,158	21,728	Victoria New South Wales Other Countries	2,744 8,510 822	1,938 5,199 382
Cohe: New South Wales Other Countries	Tons. 27,913 305	28,374 326	Total	12,734	7,920
Total	28,218	28,700	Fruit: Dried: Victoria New South Wales	<i>Lbs.</i> 580,186 120,337	8,273 1,588
Cocoa and Chocolate: United Kingdom Victoria New South Wales	<i>Lbs.</i> 95,644 12,166 4,425	5,188 1,250 529	Other Countries	146,735 847,258	11,762
Total	112,235	6,967	Green: Victoria	Bušhels. 21.495	8,866
Coffee, Raw or Roasted: Victoria Other Countries	Lbs. 71,990 6,973	3,391 288	New South Wales Queensland Fiji Foreign Countries	17,270 15,894 4,840 302	6,345 4,940 1,801 221
Total	78,963	3,679	Total	59,801	22,176
Confectionery: United Kingdom Victoria Other Countries Total	Lbs. 78,001 271,537 13,785	2,510 7,959 602	Furniture: United Kingdom Victoria New South Wales Other Countries	 	3,546 12,012 3,454 185
Total			Total	_	19,195
Cutlery: United Kingdom Other Countries	=	3,502 558 4,060	Glass: United Kingdom Viotoria Other Countries	=	2,723 2,448 425
Total		4,000	Total		5,59
Dynamite, (see also "Gun- powder"): United Kingdom Victoria New South Wales Germany Total	Lbs. 129,220 251,023 67,041 5,000	7,053 13,085 3,274 225 23,637	Government Stores : United Kingdom Victoria New South Wales Other Countries	. 111	33,56 13,77- 7,12 389
Total Earthen and Glass		<u> </u>	Total		54,85
Ware (except Bottles) (see also "Glass"): United Kingdom Victoria New South Wales Other Countries Total	= = = = = = = = = = = = = = = = = = = =	7,997 8,730 8,118 725 20,570	Grain, Rice: Victoria New South Wales Foreign Countries Total	Lbs. 556,885 128,355 89,794 775,034	3,55 61 47 4,67
Fabrios: Textile and Dress: United Kingdom Victoria New South Wales Other Countries Total	·	25×,339 144,551 35,123 619 436,632	Gunpowder, Blasting (see also "Dynamite"): United Kingdom Victoria Total	Lbs. 25,000 132,4/5 157,475	47 2,85 3,32
Fancy Goods: United Kingdom Victoria New South Wales Other Countries	-	7,014 17,558 3,194 649	Hides and Skins, Raw: Victoria New South Wales New Zealand Italy	Cto/*. 2,318 1,532 1,620 155	3,36 3,30 3,41 39
Total		28,415	Total	5,625	12,47

⁽a) Exclusive of coal imported for the use of the Government, the particulars of which are not separately stated in the original returns.

5.1

QUANTITIES and VALUE of PRINCIPAL ARTICLES (including BULLION and SPECIE) IMPORTED from VARIOUS COUNTRIES during the Year 1900 -continued.

Articles, and Countries whence Imported.	Quantities.	Value.	ARTICLES, AND COUNTRIES WHENCE IMPORTED.	Quantities.	Value.
Iron and Iron Manufactures: Galvanized and Corrugated (including Plain Sheet): United Kingdom Victoria New South Wales	Tons. 1,132 818 234	£ 19,092 15,494 3,803	Live Stock—cont. Sheep: Victoria New South Wales Other Countries Total	No. 25,840 5,317 5	21,692 4,707 326 26,725
Total	2,184	38,389			i
Hardware, Ironmongery, and Hollow-ware: United Kingdom Victoria New South Wales America Other Countries Total		21,304 29,792 10,965 2,071 298	Machinery(b)(see also under "Agricultural and Horti- cultural Machinery"): United Kingdom South Australia Victoria New South Wales America Other Countries Total	- - - - -	20,105 1,332 32,216 11,651 7,631 672 78,607
Nails, Bolts, Nuts, and Rivets: United Kingdom Victoria New South Wales Foreign Countries	Civts. 2,688 6,130 2,910 1,620	2,392 6,181 2,081 943	Machines: Sewing and Knitting: Victoria New South Wales Other Countries	No. 523 1,140 147	2,828 3,625 909
Total	13,348	11,597	Total	1,810	7,362
Pig, Bar, Rod, Hoop, Plate, Sc.: United Kingdom Victoria Now South Wales New Zealand	Tons. 1,043 1,488 176 1	9,546 14,506 1,675 13	Boilers and Boiler Plates: All Countries Manures:	Tons,	2,287
Total	2,708	25,740	United Kingdom Victoria	490 3,736	1,894 14,242
Pipes (a): United Kingdom Victoria New South Wales	Tons. 236 389 460	3,322 9,384 5,131	New South Wales Other Australian Colonies Germany Total	1,895 699 20 6,840	6,786 1,335 49 24,306
Total Wire fencing (See under "Fencing wire, %o"). Jewellery and Platedware:	1,085	17,837	Medicines and Drugs (excluding Opium): United Kingdom Victorin New South Wales Other Countries	= = = = = = = = = = = = = = = = = = = =	6,406 8,307 8,477 317
United Kingdom Victoria New South Wales Other Countries	=	4,151 5,518 3,927 110	Total		23,537
Total		13,706	Opium: All Countries	Lbs., 848	1,486
Live Stock : Cattle : Victoria New South Wales Total	1,286	260 13,505 13,705	Musical Instruments : United Kingdom Victoria Now South Wales Other Countries		4,335 5,969 1,192 524
Ilorsea: Victoria New South Wales Other Australasian Colonies.		1,245 893 360	Oil of all kinds: United Kingdom Victoria Now South Wales Other Countries	=	2,998 13,730 8,539 565
Total	134	2,498	Total	_	25,832

⁽a) Not made of galvanized iron, plain sheeting,(b) Including Engines and parts thereof.

QUANTITIES and VALUE of PRINCIPAL ARTICLES (including Bullion and Specie) Imported from Various Countries during the Year 1900—continued.

Articles, and Countries whence Imported.	Quantities.	Value.	ARTICLES, AND COUNTRIES WHENCE IMPORTED.	Quantities.	Value.
Oilmen's Stores: United Kingdom Victoria New South Wales New Zealand	=	£ 15,365 21,102 5,583 1,806	Seeds, Agricultural, &c.: United Kingdom Australasian Colonies Total	Lbs. 15,085 392,597 407,682	£ 571 4,458 5,029
Other Countries		533 44,389			
Paints: United Kingdom Victoria New South Wales	<i>Lbs.</i> 555,146 110,660 69,668	6,272 1,871 1,034	Spirits: Brandy: United Kingdom Victoria New South Wales Total	Gallons. 4,336 8,825 4,550	1,822 3,501 2,111 7,434
Total Paper: United Kingdom Victoria	735,474	9,177 6,982 9,392	Gin and Genera: United Kingdom Victoria New South Wales	Gallons, 9,867 4,826 8,566	1,457 1,246 2,207
New South Wales Other Countries	=	5,068 965	Total	23,259	4.910
Total	_	22,407	Whiskey: United Kingdom	Gallons. 1,213	4,540
Printing Material: United Kingdom Victoria New South Wales	=	5,881 3,720 541	Victoria New South Wales Total	18,701 13,010 (a) 41,833	5,827 5,431 15,798
Total		10,142	Stationery and Books:		
Railway and Tramway Materials: United Kingdom Victoria New South Wales		37,618 21,840 10,178	(*ce also "Puper"). United Kingdom Victoria New South Wales Other Countries	- - -	10,062 22,241 4,029 466
Total		69,686	Total	_	36,798
Rope, Cordage, and Twine: Harrest Yarn, Rope Yarn, and Binding Wire: United Kingdom Australian Commonwealth Total	Civts. 165 1,626	467 2,452 2,919	Steel, Unmanufactured: United Kingdom Victoria Other Countries Total	Civts. 3,650 5,402 413 9,355	2,501 4,728 324 7,553
Rops, Cordage, and Wire Rope: United Kingdom Victoria New South Wales Germany	Giots. 800 1,527 732 146	1,721 3,739 1,734 316	Sugar: Raw: Mauritius Queensland Other Countries Total	Cwts. 1,142 154,463 922 156,527	909 112,584 619 114,112
Total	8,205	7,540	Louf and Crushed:	Lbs.	387
Tuine, Reaper, Binder, and Sowing: United Kingdom Victoria Other Countries	Lhs. 44,826 226,948 71,447	1,206 5,235 1,464	All Countries Tea: Viotoria New South Wales	Lbs. 1,021,048 58,231	44,078 3,262
Total	343,221	7,905	New Zealand Other Countries	47,561 11,462	1,868
Other Twine (including Whipcord): All Countries		1,311	Total	1,138,302	49,601
Saddlery and Leatherware: United Kingdom Victoria Other Countries	=	2,845 3,763 962	Tin Plates, Unmanufac- tured: United Kingdom New South Wales Other Countries	Cwts. 6,161 7,508 671	5,135 7,148 629
Total	_	7,570	Total	14,340	12,912

(a) Sic in original.



QUANTITIES and VALUE of PRINCIPAL ARTICLES (including BULLION and SPECIE) IMPORTED from VARIOUS COUNTRIES during the Year 1900—continued.

					
ARTICLES, AND COUNTRIES WHENCE IMPORTED.	Quantities.	Value.	ARTICLES, AND COUNTRIES WHENCE IMPORTED.	Quantities.	Value.
Tobacco: Cigars and Cigarettes and Snuff: Victoria Now South Wales Other Countries Total	Lbs. 31,658 12,667 685	£ 10,870 3,139 190	Wines: United Kingdom Victoria New South Wales Other Countries Total	Gallons. 8,071 7,518 1,743 1,704	£ 3,176 3,292 942 533 7,943
Other: Victoria Now South Wales Other Countries	15,014	25,991 1,330 932 28,253	Wood and Timber of all kinds: Victoria	 - - -	8,689 2,647 2,866 10,529 1,646 67
Tools: United Kingdom Victoria New South Wales America Other Countries	: =	5,340 9,076 4,163 2,629 100	Total Bullion and Specie: Bullion:		26,444
Total		21,308	Silver: Victoria	_	6
Watches and Clooks: Victoria New South Wales Other Countries Total	: =	1,946 1,687 969 4,602	Specie: Gold: Victoria	_	26,060
1	Lbs. 571,571 117,828	7,447 1,506	Silver: Victoria		15,645
	689,899	8,958	TOTAL VALUE OF PRIN- OIPAL AND OTHER ARTIOLES IMPORTED	€2,0	73,657

No. 30.—QUANTITIES and VALUE of PRINCIPAL ARTICLES of DOMESTIC PRODUCE (including Bullion) Exported to various Countries during the Year 1900.

ARTIOLES, AND COUNTRIES TO WHICH EXPORTED.	Quantities.	Value.	ARTICLES, AND COUNTRIES TO WHICH EXPORTED,	'Quantities.	Value.
Bark: Victoria New South Wales Now Zealand Other Countries Total	Tons. 951 2,325 1,318 148 4,742	£ 5,657 14,155 8,656 937 29,405	Fruit: Green (including Pulp): United Kingdom Victoria New South Wales OtherAustralasianColonies Other British Possessions Total	- - -	£ 59,283 7,454 135,550 7,142 224 209,653
Copper: Blister: United Kingdom Victoria New South Wales United States Total	Tons. 1,255 51 603 7,284 9,193	117,006 4,590 54,174 662,301 898,071	Preserved (including Jam): India Western Australia Victoria New South Wales South Africa Other Countries Total		1,085 51,864 1,043 9,903 3,096 810
Ore: United Kingdom Australian Commonwealth Total	Tons. 3,751 470 4,221	58,122 5,467 63,589	Gold: Pyrites, Quartz, Ore, and Tailings: Victoria New South Wales Total	Tons. 143 159 302	582 2,036 2,618

QUANTITIES and VALUE of PRINCIPAL ARTICLES of DOMESTIC PRODUCE (including BULLION) EXPORTED to VARIOUS COUNTRIES during the Year 1900—continued.

<u> </u>		i cookiiki	T!		
ARTICLES, AND COUNTRIES TO WHICH EXPORTED.	Quantities.	Value.	ARTICLES, AND COUNTRIES TO WHICH EXPORTED.	Quantities.	Value.
Grain and Pulse:	Bushels.	£	Silver Lead :	Tons.	£
South Australia	12,464	1,246 23,265	New South Wales Germany	206 1,844	5,890 65,539
Victoria New South Wales South Africa	235,332 110,277	11,040	United States	250.	8,485
m., ,	37,198	4,350	Total	2,300	79,914
Total	333,211	39,901			
Peas and Beans:	Bushels.		Silver Ore: United Kingdom	Tons. 2,147	30,905
United Kingdom Victoria New South Wales	10,517 19,110	1,226 2,526	New South Wales Other Australian Colonies	3,744 670	56,314 11,024
m	14,583	1,881	Germany	5,626	73,893
Total	**,210	5,633	Total	12,187	172,166
Wheat: United Kingdom	Bushels.	10 #01	m:	<i>m</i>	
Victoria Other British Possessions	78,753 48,852	10,501 5,837	Tin: United Kingdom	Tons. 1,444	191,891
Total	3,155	358	Victoria New South Wales New Zealand	315 279 1	41,381 36,976
10001		16,696	New Zealand	2,039	270,373
Hay, Straw, and Chaff :	Tons.		2000	-,,,,	
Victoria New South Wales	2,459 3,818	2,618 4,524	Wood and Timber: Blackwood and Blackwood		
South Africa	3	1,021	Logs: Victoria	Sup. Fret. 1,128,325	6,374
Total	6,280	7,148	New South Wales Other Australasian Colonies	253,216	1,983 721
Hides and Skins :			Total	1,578,891	9,078
Rabbit Skins: United Kingdom	No. 1,657,892	10.079			····
Victoria New South Wales	1,133,277 326,365	5,994 2,210	Pailings (including Posts and Rails):	No.	
America	43,200	337	South Australia New Zealand	671,697 477,832	2,651 1,984
Total	3,160,734	18,620	Other Australian Colonies	295,965	1,210
			Total	1,445,494	5,845
Other: United Kingdom	No. 169,829	21,502			
Victoria New South Wales	169,829 157,910 43,803	20,333 7,309	Other Timber, Sawn: South Australia	Sup. Feet. 1,529,000 3,230,102	3,590
America	2,100	177	New Zealand Other Australian Colonies	3,230,102 2,159,914	8,385 5,678
Total	373,942	49,321	South Africa	1,344,298	4,258
			Total	8,263,314	21,911
Hops: Victoria	Lbs. 162,502	6,430			
New South Wales Other Countries	314,851 11,639	12,907 533	Wool, raw : United Kingdom	Lbs. 4,784,559	181,863
Total	488,992	19,870	Victoria New South Wales	716,088 1,303,380	26,716 52,635
			Total	6,754,027	261,214
Live Stock:	No.				
Victoria New South Wales	1,726 3,268	22,553 28,299	Bullion and Specie : Bullion :	j	
New Zealand	15	240	Gold (see also "Gold Quartz, &c."):	Ozs.	,,
Total	5,009	51,092	Victoria New South Wales	37,058 18,262	137,734 66,810
			Total	55,320	204,544
Potatoes: Victoria	Tons. 11,126	24,316	=	l	
New South Wales Other Australasian Colonies	38,201 64	78,778 129	TOTAL VALUE OF PRIN-)	00 =	0= 200
Total	49,391	103,223	ARTICLES OF DOMESTIC PRODUCE EXPORTED.	£2,5	95,309
=					
			!		

253

No. 31.—RATES and AMOUNT of CUSTOMS DUTIES levied on PRINCIPAL DUTIABLE ARTICLES IMPORTED during the Year 1900.

	Рвіксі	PAL :	DUTIA	BLE A	KTICL	ES.		RATES OF DUTY LEVIED DURING THE YEAR 1900.	Amount Received
		Imp	ORT D	JTIES.					£
Boots and Shoes	•••	•••	•••	•••	•••	•••	ad val.	20 °/。	9,005
Butter	•••	•••	•••	•••	•••	•••	per Lb.	2d.	6,761
Coal (a)	•••	•••	•••	•••	•••	•••	per Ton	Coal, Round, 3s.; Coal, Small, 2s.	5,870 2,003
Confectionery	•••	•••	•••	•••	•••	•••	per Lb.	2d.	3,027
Dynamite	•••	•••	•••	•••	•••	•••	ad val.	10%	2,364
Earthenware and	l Glass	ware	•••	•••	•••	•••	,,	20 %	4,079
Fancy Goods, To	ys, and	l Perí	fumery	•••	•••	•••	,,	20°/。	5,681
Fabrics: Cotton	, Wooll	en, ar	nd Silk	•••	•	•••	,,	20°/°	87,078
Fruits, Dried		•••		•••	•••	•••	per Lb.	2 <i>d</i> .	7,050
Furniture						•••	ad val.	20%	3,769
	•••						per Lb.	1 <i>d</i> ,	3,302
Grain, Rice	•••	•••		••	•••		-		1
Hardware, Ironi	,	• •				•••	ad val. per Ton {	20°/ ₂ 21.; Galvanised Plain Sheet,)	12,849 3,669
Iron, Galvanised Live Stock, Shee		orrug	ucea	•••	•••	•••	per Head	Free. { 2s.	3,116
•	-				•••	-13)	per xxente		,,,,,,
Machinery (not ing parts) (b)	Agrici	iitura 		Engin	ies (in	oiua- { }	ad val.	10%	6,866
Malt Liquors in	Wood Bottle	•••	•••	•••	•••	•••	per Gallon	1s. 1s. 6d.	70 5,935
" " Medicines and D		•••					ad val.	20 %	4,705
Musical Instrun	. •		•••	•••	•••	•••		20% (k)	2,425
		•••	•••	•••	•••	***	"		· ·
	•••	•••	•••		•••	•••	per Gallon	6d. Orude Shale or Petroleum (d) ,	8,347
Other (ex	oept M	edioin	al and	Perfu	med) ((0)	" {	3d.; Lubricating, 6d.; Other, 1s. 3d.	3,275
Olimen's Stores	•••	•••	•••	•••	•••	•••	ad val.	20%	8,709
Railway and Tr	amway	Mate	rials	•••	•••	•••	,,	10%	6,964
Saddlery and Le	atherw	are	•••	•••	•••	•••	11	20°/°	1,514
Salt (0)	•••	•••	•••	•••	•••	•••	per Civt.	1s. 6d.	2,547
Spirits :									1
Brandy Geneva		•••	•••	•••	•••	per	Proof Gallon	15s, (f) 15s. (f)	11,861 8,422
Gin	•••	•••	•••	•••	•••		11 17	151. (1)	3,779
Rum	•••	•••	•••	•••	•••		"	15s. (f)	13,776 28,000
Whiskey Stationery and l	Rooks	•••	•••	•••	•••		ad'ral.	15s. (f) 20% (g)	3,781
<u>•</u>	30040	•••	•••	•••	•••			27 18 67	1
Sugar : Loaf and orus	hed	•••	•••	•••	•••	•••	per Lb.	1 <i>d</i> ,	175
Raw	•••	•••	•••	•••	•••	•••	per Cut.	68.	46,892
Molasses (h)	•••	•••	•••	•••	•••	•••	per"Lb.	3s. 6d. 3d.	640 14,289
Tea Tobacco :	•••	•••	•••	•••	•••	•••	per 110.	Ju.	11,200
Cigars, Cigare Other	ttes, ar	id Sn	uff 	•••	•••	•••	"	7s. 3s.	14,386 52,556
		•••	•••	•••	•••	•••	"		· ·
Wines in Wood		•••	•••	•••	•••	•••	per Gallon	62.	5,063 339
" Bottle " Sparkl		•••	•••	•••	•••	7)4)	dozen "Quarts	8s. 20s.	675
Wood and Timb	er—Bo	ards,	&o.	•••	•••	per	100 Sup. Ft.	58.	4,184
								eceived on Principal and (

(a) If for use on Government Railways, Free.
(b) Sowing and knitting machines, machinery for woollen and boot manufactures, agricultural, horticultural, and dairying machinery, and machinery or stills for use solely in manufacturing or distilling from dysodile, Free.
(c) Oil direct from whale fisheries, ecocanut and palm (unrefined), cod, &c., for tanning purposes, refuse shale, and oil to be used exclusively in the proparation of leather, Free.
(d) Imported solely for fuel purposes, or for the manufacture of gas.
(e) Salt rendered unfit for human consumption, and rock salt, Free.
(f) No allowance for under-proof.
(g) Printed books, &c., Free.
(h) Molusses, raw, when rendered unfit for human consumption, Free.
(i) Containing 40% or less of spirits of the strength of proof.
(k) Organs and harmoniums for the use of churches, musical instruments for any Company of the Boys' Brigade, action work and kegs for the manufacture of organs, harmoniums and pianos, also organ pipes and stop knobs, Free.

No. 32.—Amount of the Liabilities and Assets of Banks in respect of their Transactions within the Colony, for the FOURTH QUARTER of the Year 1900.

					- Mg ya - Nay (1900.	•
						Liabilities.	
,	Balances due to other Banks		•••	 	 	£ 144,948 15,478 3,246,671	
	Balances due from other Bank	 s		 	 	ASSETS. 601,374 92,888 234,624 2,459,227	

No. 33.—Amounts Deposited in, and Withdrawn from, the Post Office and Joint Stock Companies' Savings Banks during the Year 1900, with the Number of Depositors and Amount standing to their Credit at the end of that Year.

٠	•	e Savings Ba	NK.	Joint	STOOK COMPA	nies' Savings	Banks. (a)
Number of Depositors at end of Year,	Amount Deposited (including Interest).	Amount withdrawn.	Amount standing to the Credit of Depositors at end of Year (including Interest).	Number of Depositors at end of Year.	Amount Deposited (including Interest).	Amount withdrawn.	Amount standing to the Credit of Depositors at end of Year (including Interest).
14,008	£ 215,918	£ 169,991	ã94,303 €	28,501	£ 398,092	£ 349,983	£ 714,795

(a) For the year ending February 28th, 1901.

No. 34.—STATISTICS of the POST OFFICE during the Year 1900.

OFFICES AND	Persons	LENGTH OF POST	DISTANCE TRAVELLED BY MAIL		RECEIVED AND	DESPATORED.	(a)
RECEIVING Houses.	EMPLOYED.	ROADS,	CONVEY- ANGES,	Letters.	Postoards:	PACKETS.	NEWSPAPERS,
No.	No.	Miles,	Miles.	No.	Nó.	No.	No.
371	828	2,911	1,593,067	10,590,454	317,411	1,899,870	6,636,880

(a) Of local letters, &c., only those "despatched" are taken into account, in order that they may not be twice included.

No: 35. TOTAL NUMBER and AMOUNT of MONEY ORDERS and POSTAL NOTES ISSUED and PAID by the POST OFFICE during the Year 1900.

	Isst	JED.	Paid.		
	Number.	Amount	Number.	Amount.	
Money Orders	 155,911	£ 326,514	272,955	£ 371,319	
Postal Notes	 62,447	19,088	57,667	18,076	



No. 36.—Length of Line, &c., of Covernment and Private Telegraphs and Telephones, and Number of Telegraph, &c., Messages, during the Year 1900.

	Leng	TH OF.			Number of I	íessages.	
GOVERNMENT	Telegraph.	PRIVATE	GOVERNMENT AND PRIVATE	Government	TELEGRAPHS.	PRIVATE	TOTAL
Lines.	Wire.	Cable Lines.	Telephone Wibe.	Paid.	Free.	CABLE.	,
Miles. 2,091	Miles. 3,366	diles. 4	Miles.	No. 194,398	No. 51,395	No. 124,424	No. 370,217

No. 37.—Cost of Construction, &c., and Receipts of Government and Private Telegraphs and Telephones during the Year 1900.

Cost of Co	NSTRUCTION AND	Еопірмейт.	RECEIPTS.			
Government Telegraph.	Private Cable.	Government and Private Telephone.	Government Telegraph.	Private Čable	Telepliöne.	
£ 143,416	£ 160,000	£ 29,827	£ 17,963	£ 12,943	£ 5,148	

Note.—The Working Expenses cannot be given. The expenditure on account of the Government telegraphs is included with that given for the Post and Telegraph Department, for which see Table No. 13.

No. 38.—STATISTICS of GOVERNMENT and PRIVATE RAILWAYS for the Year 1900.

			Government.	Private.	Total.
Total Cost of Construction and Equipment		Miles £	3,659,069· 8,339 }	155 Cannot be	594 givon (a)
Passengers conveyed		No Tons Miles Train Mile	683,015 308,453 815,903 4s. 11.70d. 3s. 11.20d.	67,194 191,103 183,955 8s. 8·41.l. 5s. 1·09d.	750,209 502,556 999,858 5s. 7·91d. 4s. 1·78d.
RECEIPTS: From Passengers	 5	£ £	76,184 111,904 14,871	16,289 61,602 2,141	92,473 173,506 17,012
TOTAL RECEIPTS		£	(b) 202,959	80,032	282,991
Locomotive, Carriage, and Wagon Charges Traffic Charges		£ £ £	58,862 53,865 39,300 8,460	18,174 16,853 11,706 5,088	72,036 70,718 51,006 13,548
TOTAL WORKING EXPENSES		£	(b) 160,487	46,821	207,308
ROLLING STOOK: Locomotives		No.	68 1,392	16 221	84 1,613

(a) The cost of construction of 451 miles of a private line, open towards the end of 1900, was not stated in the original returns.

(b) Inclusive of the revenue and expenditure of a private line, 71 miles in length, worked by the Government.

No. 39.—AREA of LAND held under DEPASTURING LICENSES from the CROWN, and RENTAL RECEIVED therefrom, during the Year 1900.

T	ABMANI	A PROPER.	ISLAND DE	PENDENCIES.	TOTAL.		
Area L	eased.	Annual Rental.	Area Leased.	Annual Rental.	Area Leased.	Annual Rental.	
Acr	es.	£	Aores.	£	Acres.	£	
1,057	,54 4	5,927	149,250	977	1,206,794	6,904	

No. 40.—Number and Area of Allotments Sold, Amount for which Sold, and Average Price per Acre during the Year 1900.

No	MBER OF L	ots.	AREA OF LAND SOLD.		Amoun	T FOR WHI	AVERAGE PRIOR PER ACRE.			
Country.	Town and Suburban.	Total.		Town and Suburban Lots.	Тотаь.	.Country Lots.	Town and Suburban Lots.	TOTAL.	Country Lots.	Town and Suburban Lots.
669	777	1,446	Aores. 39,435 (a)	Aores. 928	Aores. 40,363 (a)	£ 48,960	£ 29,522	£ 78,482	£ s. d. 1 4 93	£ s. d. 31 16 2}

Note.—The total extent of Land alienated up to 31st December, 1900, was 4,834,914 acres, and the area remaining unalienated was 11,943,056 acres.

No. 41.—EXTENT of LAND under the PRINCIPAL KINDS of CROPS, and the PRODUCE thereof, during the Year ended 1st March, 1901.

	1	PRINO	IPAL	Crops.				LAND UNDER CROPS.	PRODUCE,
								Acres.	Bushels.
Wheat	•••	•••	•••	•••	•••	•••		51,825	1,110,421
Barley	•••	•••	•••	•••	•••	•••		4,502	116,911
Oats	•••	•••	•••	•••	•••	•••		45,073	1,406,913
Rye	•••	•••	•••	•••	•••	•••		292	5,233
Peas	•••	•••	•••	•••	•••	•••		9;824	215,078
Beans	•••	•••	•••	•••	•••	•••		119	2,388
Tares	•••	•••	•••	•••	•••	••	•••	77	1,686
Artificial Gr	asses (Seed)	•••	•••	•••	••	•••	2,302	41,251
Fruit:							i	}	
Apples	•••	•••	•••	•••	•••	•••		7,889	551,251
Pears	***	• • • •	•••	•••	•••	•••	•••	1,053	59,480
							ļ		m
							1	20.222	Tons.
Potatoes	•••	•••	•••	•••	•••	•••	. • •	23,068	93,862
Turnips	•••	•••	•••	•••	•••	•••		4,743	38,731
Carrots	•••	•••	•••	•••	•••	•••	• •	318	4,396
Mangold W	ırzel	•••	•••	•••	•••	•••	•••	1,403	23,719
Onions	•••	•••	•••	•••	•••	•••	•••	83	492
Hay	•••	•••	•••	•••	•••	•••	•••	61,541	94,198
į							ľ	·	Lbs.
,,								624	696,679
Hops	•••	•••	•••	•••	• •	•••		021	030,013
ł							l		
Land in per	manen	t (arti	ficiall	v sown) grass			306,180	
					, ,		l	·	
1							İ		
Land under	bare f	allow	•••	•••	•••	•••	•••	29,619	

⁽a) Exclusive of 180 acres selected under the "Immigration Act."

No. 42.—NUMBER of each Kind of LIVE STOCK on 1st March of the Year 1901.

Horses.	CATTLE.	SHEEP.	GOATS.	Pigs.	
31,607	165,516	1,683,956	1,284	68,291	

Note.—The figures are inclusive of the live stock on the Islands in Bass's Straits. The estimated number of sheep on these Islands was 11,927.

No. 43.—Number of Mills, Manufactories, Works, &c., and Number of Persons Employed therein, together with the Value of Products, and Amount of Capital Invested in Buildings, Equipment, &c., during the Year 1900.

		Numbe	er of		CAPITAL INVESTED
DESCRIPTION OF ESTABLISHM	MENT.	Establishments Working.	Hands Employed.	OF PRODUCTS.	IN BUILDINGS, EQUIPMENT, &c.
Bark Mills Boot Factories Broweries Brickyards and Potteries Butter Factories Engineering Establishments (inc Foundries) Flour Mills Fruit-drying Jam Manufactories Oil Distillories Printing Establishments Saw Mills Soap and Candle Factories Transcript Soap and Candle Factories	oluding }	10 5 13 6 19 23 19 27 4 5 3 21 77 6 19 3	18 33 364 97 247 92 358 126 76 499 17 589 920 57 131	# 10,348 24,388 73,627 121,710 23,352. 47,235 70,674 154,000 5,583 79,519 2,962 — 122,359 36,188 60,514 31,800	(a) 622 (a) 4,200 (a) 7,511 (a) 27,580 28,102 (a) 12,698 58,617 74,595 (a) 1,450 7,250 (a) 1,250 (a) 43,656 85,181 11,825 (a) 1,115 27,300

(a) Value of machinery and plant only can be stated.

No. 44.—Number of Persons Employed in Gold Mining and Total Quantity and Value of Gold Produced during the Year 1900.

Average Number of Persons Employed. Total Quantity of Gold produced. Oz. dwts. L	ALLUVIAL AND QUARTZ MINING.												
Oz. dwts. £	Average Number of Persons, Employed.	Total Quantity of Gold produced.											
1,231 81,175 0 316,220	1 021		[

No. 45.—Approximate Number of Tin Mines or Claims and of Persons Employed therein, together with the Quantity and Value of Tin Ore Produced, during the Year 1900.

NUMBER OF	N имвек ор	Оптьпт о	r Tin Ore.	, TIN ORE SMELTE	ed in Tasmania.
MINES OR CLAIMS,	Persons Employed.	Quantity.	Value.	Ore Smelted.	Yield of Metal.
	,	Tons.	£	Tons.	Tons.
Not stated	1,170	2,650	176,802	2,926	2,058

11541—I

No. 46.—APPROXIMATE NUMBER of SILVER (ARGENTIFEROUS LEAD) and COPPER MINES and of PERSONS EMPLOYED therein, together with the QUANTITY and VALUE of SILVER and COPPER ORE PRODUCED during the Year 1900.

	Number of Mines.	NUMBER OF PERSONS EMPLOYED.	QUANTITY OF ORE RAISED.	Value of Ore raised.
•	45		Tons.	£
	47	2,940	446,436	1,583,404

Note.—Particulars as to the production of silver and copper cannot be separately stated.

No. 47.—NUMBER of COAL MINES and of MEN EMPLOYED therein, together with the TOTAL QUANTITY and VALUE of COAL PRODUCED, during the Year 1900.

	Number of	Number of Men	OUTPUT OF COAL.			
	Mines.	EMPLOYED.	Quantity.	Value at the Mine.		
-			Tons.	£		
	8	151	50,811	21,711		

No. 48.—Average Retail Prices of various Articles of Use or Consumption at Hobart during the Year 1900.

	А	RTICLE	s.				AVERAGE RETAIL PRIOES
Ale, English Produce			•••	•••	•••	per Gallon n	4s. 2s. 6d.
Beer " Bread Butter, Fresh Potted	 		•••		 	r 2 Lb. Loaf per Lb.	1s. 6d. 21d. 1s. to 1s. 4d. 8d. to 1s.
Candles, Tallow Wax Cheese, Colonial Coffee	, ,	 				11 11 11	4d. 6d. to 9d. 1s. 4d. 1s. 6d.
Flour, Fine	•••	•••		•••	•••	per Ton	71.
Meat: Beef ,, Mutton Pork Milk		•••	•••	•••		per Lb. " per Quart	4d. to 9d. 4d, 6d. 5d, 7d. 4d.
Oil, Kerosene	•••	•••	•••	•••	•••	per Gallon	1s. 6d.
Potatoes	•••	•••		•••	•••	per Cwt.	2s. 6d. to 5s. 6d
Rice	• •••	,•••	,	•••	•••,	ner Lb.:	3 <i>d</i> .
Spirits: Brandy Rum Whiskey Sugar: Ration and Co	• •••	•••		•••		per Gallon " " per Lb.	26s. 22s. 6d; 26s. `2½d;
" Loaf		•••	•••	•••	•••	"	Ād.
Ten Tobacco		•••	•••	•••	•••	"	1s. to 2s. 6d. 4s. 6d. ,, 5s. 3d
Wine: Port	• •••	•••	•••	•••		per Dozen	50s.

No. 49.—MAXIMUM and MINIMUM RATES of WAGES in the MUNICIPALITIES and POLICE DISTRICTS for VARIOUS DESCRIPTIONS of LABOUR during the Year 1900.

[Extracted from Part II (Interchange) of the Statistics of Tasmania for 1900.]

Maximum. Minimum.		Descr	IPTIO2	(· OF]	LABOU	R.	[RATES O	r Wages.
Ploighmen				,		•	,	Maximum.	Minimum
Ploighmen	Agricultural Tal	1011r (a	<u>-</u> -						
Farm Labourers, ordinary 18s. 8s. 6d.							ner Week	20.	10e
Respers	Farm Lahour	ers or	dinary				1		
Mowers							par "A are		
Shepherds							-		
Shepherds	Pastoral Labour	(a):					İ		{
Shearers Por 100 Sheep 20s. 11s.	Shepherds		•••	•••	•••		per Annum	55 <i>l</i> .	191.
Blacksmiths	Shearers	•••		•••				20s.	11s.
Blacksmiths	Trades (b):								(
Botmakers							per Dan	12s.	6s.
Bricklayers									
Carpenters	Bricklavers						-		
Engineers	Carpenters						1		
Joiners									
Masons, Cutters "10s. 6s. 9d. Builders "10s. 6s. 9d. Painters "10s. 6s. 9d. Plastators "10s. 7s. Plumbers "10s. 7s. Quarrymen "10s. 5s. Wheelwrights "9s. 6s. Day Labourers "10s. 7s. Cards "10s. 5s. Callways (b): Guards "10s. 7s. 6s. Enginomen "10s. 4s. 6d. Enginomen "10s. 6s. 6d. 6s. 6d. Enginomen "10s. 6s. 6d. 6s. 6d. Flatelayers "10s. 7s. 5s. 6d. Gangers "10s. 7s. 5s. 6d. Gards "10s. 7s. 5s. 6d. Gardeners "10s. 7s. 5s. 6d. Gardeners "10s. 7s. 5s. 6d. Gardeners "10s. 7s. 5s. 6d. Firemen "10s. 7s. 5s. 6d. Gardeners "10s. 7s. 5s. 6d. Firemen "10s. 7s. 5s. 6d. Gardeners "10s. 7s. 5s. 6d. Firemen "10s. 7s. 5s. 6d. Firemen "10s. 7s. 5s. 6d. Firemen "10s. 7s. 5s. 6d. Firemen "10s. 7s. 5s. 6d. Firemen "10s. 7s. 5s. 6d. Firemen "10s. 7s. 5s. 6d. Firemen "10s. 7s. 5s. 6d. Firemen "10s. 7s. 5s. 6d. Firemen "10s. 7s. 5s. 6d. Firemen "10s. 7s. 5s. 6d. Firemen "10s. 7s. 5s. 6d. Firemen "10s. 7s. 5s. 6d. Firemen "10s. 7s. 5s. 5s. 5s. Firemen "10s. 7s. 5s. 5s. 5s. Firemen "10s. 7s. 5s. 5s. 5s. Firemen "10s. 7s. 5s. 5s. 5s. 5s. 5s. 5s. 5s. 5s. 5s. 5									
Builders									
Painters " 10x. 6x. Plastorors " 10x. 7x. Plumbers " 10x. 7x. Quarrymen " 10x. 5x. Wheelwrights " 9x. 6x. Day Labourers " 10x. 4x. 6d. Railways (b): " 10x. 6x. Guards per Day 12x. 6x. Portors " 8x. 2x. 6d. Enginomen " 6x. 6d. 6x. 6d. Platolayors " 7x. 5x. 6d. Gangers " 9x. 9x. Drivers " 12x. 9x. 6d. Firemen " 8x. 7x. Bakers (b) " 10x. 5x. Servants (a): " 65d. 20d. Goneral Servants " 40d. 15d. Housemaids " 40d. 15d. Moreaged " 40d. 15d.									
Plastorers " 10s. 7s. Plumbers " 10s. 7s. Quarrymen " 9s. 6s. Wheelwrights " 10s. 4s. 6d. Day Labourers " 10s. 4s. 6d. Railways (b): " 12s. 6s. Guards " 12s. 6s. Portors " 8s. 2s. 6d. Enginemen " 7s. 5s. 6d. Platelayers " 7s. 5s. 6d. Gangers " 9s. 8s. Drivers " 12s. 9s. 6d. Firemen " 8s. 7s. Bakers (b) " 10s. 5s. Servants (a): " 65d. 20f. Goneral Servants " 40f. 15f. Housennids " 40f. 15f. Moreowed 2s. " 40f. 15f.							1		
Plumbers ", 10s. 7s. Quarrymen ", 10s. 5s. Wheelwrights ", 9s. 6s. Day Labourers ", 10s. 4s. 6d. Railways (b): ", 10s. 4s. 6d. Guards ", 10s. 4s. 6d. Porters ", 8s. 2s. 6d. Enginemen ", 6s. 6d. 6s. 6d. Platelayors ", 9s. 5s. Drivers ", 9s. 9s. 6d. Firemen ", 2s. 9s. 6d. Firemen ", 8s. 7s. Bakers (b) ", 10s. 5s. Servants (a): ", 65d. 20d. Gardeners ", 6s. 20d. Goneral Servants ", 40d. 15d. Housennids ", 40d. 15d. Moreowed 2s. ", 40d. 15d.							11		
Quarrymen " 10s. 54. Wheelwrights " 9s. 6s. Day Labourers " 10s. 4s. 6d. Railways (b): " 8s. 2s. 6d. Guards " 8s. 2s. 6d. Portors " 8s. 2s. 6d. Enginomen " 9s. 5s. 6d. Platelayors " 9s. 8s. Gangers " 9s. 8s. Drivers " 12s. 9s. 6d. Firemen " 8s. 7s Bakers (b) " 10s. 5s. Servants (a): " 65d. 18d. Goneral Sorvants " 40l. 15l. Housennids " 40l. 15l. Morrowalds " 40l. 15l. Morrowalds " 40l. 15l.									
Wheelwrights Day Labourers " 9s. 6s. 4s. 6d. Callways (b): " 10s. 5s. 6d. Guards " 8s. 2s. 6d. Portors " 8s. 2s. 6d. Enginomen " 7s. 5s. 6d. Platelayers " 7s. 5s. 6d. Gangers " 9s. 8s. Drivers " 12s. 9s. 6d. Firemen " 8s. 7s. Bakers (b) " 10s. 5s. Servants (a): " 65l. 20l. Goneral Servants " 40l. 15l. Housennids " 40l. 15l. Morrowalds " 40l. 15l. Morrowalds " 10s. 15l.									
Day Labourers " 10s. 4s. 6d. Railways (b): " 12s. 6s. Guards " 8s. 2s. 6d. Portors " 6s. 6d. 6s. 6d. Enginemen " 7s. 5s. 6d. Platolayors " 9s. 5s. Gangers " 9s. 8s. Drivers " 12s. 9s. 6d. Firemen " 8s. 7s Bakers (b) " 8s. 5s. Butchers (b) " 10s. 5s. Gorvants (a): " 65l. 20l. Goneral Sorvants " 40l. 15l. Housennids " 40l. 15l. Normandels " 40l. 15l.									
Guards	Day Labour	ora							
Guards	Railways (b):						}		:
Portors ", " 6s, 6d. 2s, 6d. Enginomen ", " 6s, 6d. 6s, 6d. Platelayors ", 7s. 5s. 6d. Gangers ", 9s. 8s. Drivers ", 12s. 9s. 6d. Firemen ", 8s. 7s Bakers (b) ", 10s. 5s. Sutchers (b) ", 10s. 5s. Servants (a): Gardeners por Annum 65l. 20l. Goneral Servants ", 40l. 15l. Housennids ", 40l. 15l. Morrowalds ", 40l. 15l.							ver Dan	12s.	68.
Enginemen , 6s, 6d. 6x, 6d. Flatelayors , 7s. 6s, 6d. 6x, 6d. 7s. 6x, 6d. 7s. 6x, 6d. 7s. 6x, 6x, 6x, 6x, 6x, 6x, 6x, 6x, 6x, 6x,		,					,		
Platelayers """ 75. 55. 6d. Gangers """ 98. 8. Drivers """ 12s. 9s. 6d. Firemen """ 8s. 7s. Bakers (b) """ 8s. 5s. Butchers (b) """ 10s. 5s. Servants (a): """ 65l. 20l. Gardeners """ 65l. 20l. Goneral Servants """ 40l. 15l. Housemaids """ 40l. 15l. Morrowalds """ 40l. 15l.									
Gangers	Platelayers								
Drivers 9s. 6d. 7s. Bakers (b) 8s. 5s. Butchers (b) 10s. 5s. Servants (a): 65l. 20l. Goneral Sorvants 15l. Housennids Newsonds <td></td> <td></td> <td></td> <td></td> <td></td> <td></td> <td></td> <td></td> <td></td>									
Firemen " 8s. 7s Bakers (b) " 8s. 5s. Butchers (b) " 10s. 5s. Servants (a): Gardeners per Annum 65l. 20l. Goneral Sorvants " 40l. 15l. Housemaids " 40l. 15l. Norwands " 40l. 15l.	Drivers		•••	•••					
Butchers (b) ,, 10s. 5s. Servants (a): Gardeners per Annum 65l. 18l. Cooks , 65l. 20l. Goneral Servants , 40l. 15l. Housennids , 40l. 15l.								8×.	
Gervants (a): Gardeners per Annum Gooks	Bakers (b)	•••				•••	,, .[88.	58.
Gardeners por Annum 65L 18L Cooks , 65L 20l Goneral Sorvants , 40l 15l Housennids , 40l 15l Newsonds , 00l 15l	Butchers (b)				••••		"]	10s.	5×.
Gardeners por Annum 65L 18L Cooks , 65L 20l Goneral Sorvants , 40l 15l Housennids , 40l 15l Newsonds , 00l 15l	Servants (a):						1		
Cooks , 65l. 20l. Goneral Servants , 40l. 15l. Housemaids , 40l. 15l. Normal Servants , 20l. 15l.		•••	•••	•••	•••	•••	per Annum	65 <i>l</i> .	181.
General Servants , 40l. 15l. 15l. 15l. 15l.	Cooks	•••	•••		•••		• I	65 <i>l</i> .	201.
Housemaids , 40 <i>l</i> . 15 <i>l</i> .	General Ser							407.	151.
Numamatan " NOI NI									
							",	201.	1 81.

⁽a) With rations.

No. 50.—Abstract of Meteorological Observations taken at Hobart (160 feet above sea-level) during the Year 1900.

	35			Temperatur	E OF THE AIR IN	THE SHADE.	HUMIDITY (complete	D
_	Mont	118.		Absolute Maximum.	Absolute Minimum.	Mean.	Saturation = 100).	RAINFALL.
January February March April May June July August September October Novomber December				 Deg. Fahr. 105-0 97-5 83-5 75-2 66-7 66-0 63-5 58-9 66-0 77-1 87-5 89-0	Deg. Fahr. 46·0 41·0 41·2 37·5 36·0 81·7 81·5 34·5 34·7 33·1 37·0 42·2	Deg. Fahr. 62:3 62:4 60:2 53:6 49:8 48:0 45:3 46:3 50:8 53:8 57:4 60:2	Por cont. 66 66 66 79 74 83 81 81 76 65 62 62	Inches, 1·59 0·50 0·51 3·02 0·99 1·21 2·SB 1·75 0·74 2·60 0·49 2·82
	For T	не У	ear	 105.0	31.5	54.2	72	19:14

11541-1

⁽b) Without rations.

AUSTRALIA:—QUEENSLAND.

No. 1.—AREA, and POPULATION of EACH SEX according to the CENSUS taken in each of the Years 1891 and 1901.

Area.	YEARS.	POPULATION (exclusive of Aborigines).				
AREA,	I EARS.	Males.	Females.	Total:		
Square Miles.		No.	No.	No.		
668,497	} 1891 (Census) 1901. "	223,779 276,230	169,939 220,366	393,718 496,596		

Note.—It is estimated that there were, in 1901, 25,000 Aborigines in the State of Queensland.

No. 2.—TOTAL NUMBER of BIRTHS, DEATHS, and MARRIAGES during the Year 1900.

	BIRTHS.			DEATHS.		Minne
Males.	Females.	TOTAL.	Males.	Females.	TOTAL.	Marriages.
7,599	7,202	14,801	3,678	2,069	5,747	3,371

No. 3.—Total Number of Immigrants and Emigrants by Sea, and by Train across the Border, from and to various Countries, during the Year 1900.

	Immigrants.							Emigr	ANTS.		
From United Kingdom.	From British Colonies, (a)	From Foreign Countries,	Males.	Females.	TOTAL.	To United Kingdom,	To British Colonies, (a)	To Foreign Countries.	Males.	Females.	Total.
2,386	31,875	2,087	25,053	11,295	36,348	456	82,903	2,074	24,634	10,799	35,4 3 3

(a) The Australasian Colonies contributed more than 95 per cent. of these totals.

No. 4.—NUMBER of PUBLIC and PRIVATE SCHOOLS and of TEACHERS employed therein, and NUMBER of SCHOLARS on the ROLLS, in the Year 1900, with the AVERAGE NUMBER of SCHOLARS in DAILY ATTENDANCE throughout the Year.

Desci	Description or			NUMBER OF NUMBER OF		Number of	THE ROLLS.	AVERAGE NUMBER IN	
S.	оноог	•		Schoors.	TEACHERS.	Males.	Females.	Total.	DAILY ATTENDANCE.
Public (a)		•••	•••	928	(b) 2,213	56,203	51,534	107,787	69,073
Private	•••	•••	•••	163	588	5,795	7,961	13,756	11,619
	Tot	nl	•••	1,091	2,801	61,998	59,495	121,493	80,692

Note.—Grammar Schools (State-aided) are not included in the above table; of such schools there were 10 in the year 1900, with an average daily attendance of 757 students.

(a) Excluding Schools at Benevolent and Reformatory Establishments, at which the average number of scholars in daily attendance was 212.

(b) Including 699 pupil teachers.



No. 5.—NUMBER of PERSONS TRIED for VARIOUS OFFENCES before MAGISTRATES, and NUMBER CONVICTED, DISCHARGED, and COMMITTED to HIGHER COURTS for TRIAL, during the Year 1900.

					Number of Persons.					
Offences (Charg	ED.			Brought before Magistrates' Courts.	Summarily Convicted.	Committed to Higher Courts for Trial.	Remanded, Discharged, or Acquitted.		
Against the Person					1,937	1,031	166	740		
" Property	•••	•••	•••	•••	2,552	1,380	350	822		
Drunkenness	•••	•••	•••	•••	9,254	9,241		13		
Other Offences	•••		•••		10.621	8,460	39	2,122		
TOTAL	٠	•••	•••	•••	24,364	20,112	555	3,697		

No. 6.—Number of Criminal Cases brought before Superior Courts during the Year 1900.

	Supreme	AND CIRCUIT	Courts.			DISTRICT	Courts.	
Number of Cases.	Judgment for Crown.	Judgment for Prisoner.	Cases not Prosecuted; True Bills not found, &c. (a)	Cases Postponed or Remanded.	Number of Cases.	Judgment for Crown. (b)	Judgment for Prisoner.	Cases not Prosecuted; True Bills not found, &c. (a)
194	·98	34	62	_	338	189	82	67

(a) Including cases where the Prisoner was found Insane or the jury did not agree.
(b) Including cases where the Prisoner was "Bound over."

No. 7.-NUMBER of CIVIL CASES TRIED before SUPERIOR COURTS during the Year 1900.

				SUPREME .	AND CIR	OUIT CO	URTS.			
CAUSES 1	CAUSES ENTERED.		CASES TRIED.		Resur	SULT OF TRIALS.				
For			With a	Without a	,	Verdicts.		Amount of Damages laid in Declarations	Amount Awarded,	
Assessment of Damages.	For Tr	ial.	Jury.	Jury.	For Plaintii		For ondant.	in Dooming		
No. —	No. 31		No. 17	No. 10	No. 17		No. 5	£ 86,089	£ 2,002	
,	***********	!		DIS	rrict co	OURTS.		<u>'</u>		
	Cases T		iders).	RE	SULT OF	TRIALS.			Anna de la composición del composición de la composición de la composición de la composición de la composición de la composición de la composición de la composición de la composición de la composición de la composición de la composición de la composición de la composición de la composición de la composición de la composición de la composición de la com	
With a Ju	,,,,	With	iout a Jury.		Věrdic	ts. (a)		Aggregate Amount of Claims brought up for Hearing.	Aggregate Amount Recovered.	
	,.	******		For Plain	itiff.	For Defen	idant.			
No.			No.	No.		No.		*	£	
23			78 .	59		33		19,353	10,713	

(a) Ir addition there were 9 non-suits entered.

11541--3

1 8

No. 8.—NUMBER of Insolvents, Amount of Liabilities and Assets, and Amount distributed in Dividends during the Year 1900.

Nu	mber of Insolvent	s.	Liabilities	Assets	Assets	D: 11.	
Yoluntary.	Compulsory.	TOTAL.	according to Schedules.	according to Schedules.	realised.	Dividends.	
No. 342	No. 21	No. 363	£ 86,135	£ 25,638	£ 7,992	£ 3,637	

No. 9.—Total Gross amount of the Public Revenue and Expenditure in each of the Years ended 30th June, 1898, 1899, and 1900.

. ,	, <u></u>	1897-8.	1898-9.	1899-1900:	
	REVENUE (a)	£ 3,766,735	£ 4,171,982	£ '4,584,732	,
1944 ()	Expenditure (b)	3,747,428	4,024,170	4,540,418	
(,) .	(a) Exclusive of R (b) Exclusive of P	deceipts from Loans ayments from Loan	and advances repaid.		
	•	1			

No. 10.—Gross Amount of the various Branches of the Public Revenue and Expenditure (Consolidated Fund) during the Year ended 30th June, 1900.

Branches of Revenue.	GROSS AMOUNT.	BRANCHES OF EXPENDITURE.	Gross Amount.
		<u> </u>	,
- Gustoms:	£		£
Import Duties	1,461,690	Governor and Establishment	7,087
Export Duties (a)	1,631	Thursday Island—Government Resi-	3,285
1 ' ' '		dent and Government Steamer.	
Harbour Dues and Fees	22,452	Executive and Legislative :	10.000
Excise	146,792	Payments to Members	19,050
Stamp Duty	245,426	Legislative Council and Assembly	14,271 9,246
Dividend Duty	66,477	Salaries of Ministers, &c	10,488
Licences./	62,698	Auditor General Colonial Treasurer's Department :	, 10,100
	l .	1)	5,723
Territorial Revenue:	E0 270		51,490
Land Sales	50,372 139,478	Customs Excise and Distilleries	8,118
Rents under Acts of 1884-97	199,410	Marine Department, Ports, Light-	60,475
Pastoral Occupation:	293,871	houses, Wharves, &c.	
Rent of Runs Occupation Licences Act of 1884	29,394	Marine Board	4,290
Occupation Licences Act of 1004	10,473	Colonial Stores	11,705
Timber Licences, &c	10,110	Endowments to Local Bodies	103,935
Mining Occupation: Miners' Rights and Business	3,164	Commission and Exchange	14,222
Licences.	1	Other	12,151
Mining Leases and other Receipts	53,601	Chief Secretary's Department:	l . ' l
Survey and Transfer Fees	2,942	Public Service Board	3,375
Proceeds of Specimens, Greater		Agent General	4,437
Britain Exhibition.	33,389	Defence Force:	
Miscellaneous	2,059	Land	219,988
Fees of Office	24,865	Marino	16,923
Postal	206,093	Other	24,005
Telegraph Receipts	103,378	Contribution to Australasian Squadron	13,585
Railway Receipts	1,422,852	Home Secretary:	9 079
1		Departmental Expenses	3,673 6,511
Interest:		Registrar General	26,799
On Loans to Public Bodies	73,929	Petty Sessions	
On Public Balances	68,894	Police (including Water Police) Gaols, Penal Establishment, and	
Sale of Government Property	4,979	Reformatory.	1 20,110
GOVERNMENT TIMEST WHE SAME OF	0 200	Lunatic Asylums and Reception	43,568
Pamphlets, Charts, &c	1 100	Houses.	,
Fines and Forfeitures		Board of Health, Medical Officers	93,085
Contributions to Charitable Institu-	7,700	and Hospitals.	
tions, Asylums, &c.		-	
Carried forward	4,543,204	Carried forward	999,581 '
Carried forward	Electrical and an experience of		

(a) Including Royalty on Guano exported.

GROSS AMOUNT of the VARIOUS BRANCHES of the PUBLIC REVENUE and EXPENDITURE. (CONSOLIDATED FUND), during the Year ended 30th June 1900-continued.

BRANCHES OF REVENUE.	GROSS AMOUNT.	BRANCHES OF EXPENDITURE.	GROSS AMOUNT
Brought forward	.£ 4,543,204	Brought forward	£ 999,581
ommission, Interest, and Balances	3,807	1	,
in Insolvency and Intestacy.	•	Home Secretary—continued. Benevolent Asylum and Charitable Allowances (including relief to	32,321
hursday Island Garrison: Contri- butions towards Expenses of.	(b) 7,831	aboriginals). Government Printing and Litho-	38,791
ontributions towards Expenses of Contingents for South Africa.	11,934	graphing. Steamers Advertising (all Departments)	(a) 6,864 6,581
Cántigas	c 20*	Labour Bureau	6,051
,	6,395	Other Administration of Justice:	(c) 28,614
iscellaneous	11,561	Judges	16,725
		Supreme Court	8,137 10,585
1		Sheriffs	5,815
		District Courts	11,487
,	() (Registrar of Titles Commissioner of Stamps Depart.	7,590 . 3,638
		ment. Insolvency, Intestacy, and Insanity	2,593
'		Departments.	•
İ		Department of Public Lands:	2,925
		Departmental Expenses	7,913
		Land Court, Commissioners, and	12,893
	i	Land Agent. Bailiffs and Rangers	5,578
•		Survey of Land	55,434
!		Rabbit-proof Fencing Other Charges	1,377
1	•	Department of Agriculture:	12,929
		Departmental Expenses	6,974
	•	Agricultural College State Farms	9,457
i		Bonus on Export of chilled Meat	11,019 895
		Other Charges Mines:	38,771
		Departmental Expenses (including Analyst).	29,170
		Goldfields	17,810
		Post Office and Telegraphs: Salaries and Wages	155,405
ĺ		Conveyance of Mails	142,325
		Maintenance and repair of Tele- graph Lines.	10,151
İ		Instruments, Batteries, &c	4,086
		Other Charges	50,941
the contract of	•	Public Instruction: Departmental Expenses and Inspec-	12,380
		tion. State Schools	234,930
ļ		Grants to Grammar Schools	10,000
l de la companya de la companya de la companya de la companya de la companya de la companya de la companya de		Schools of Art	3,721
		Schools of Art Orphanages	11,917 21,360
		Museum	1,912
,		Department of Public Works: Departmental Expenses	
		Buildings	12,575 134,288
,		Roads and Bridges	680
		Department of Railways: Railway Commissioner	1,500
		Departmental Expenses	30,266
1		Railway Working Expenditure Interest on Public Debt	916,925
`		Grant to Central Rabbit Board	1,339,149 15,000
· i	ř.	Marsupial Destruction Act, 1897	15,156
200		Retiring Allowances	3,270 13,888
	- , ,	Miscellaneous	75
TOTAL	4,584,732	Тотац	4,540,418
ceipts from:			
Debentures	994,250 115,335] :	
payment of Advances made in aid	3,475	Payments from Loans	1,182,668
of Sugar Mills.		(For details, see Table No. 11.)	

(a) Inclusive of expenses (£3,968) charged to the Chief Scoretary's Department.
 (b) Including £1,759 contributed by New South Wales towards Deficiency of South Australia, Account of Thursday Island Garrison.
 (c) Inclusive of £8,794 expended on roads and bridges, in addition to the sum expended on the same service by the Department of Public Works.

11541-1

No. 11.—Amount of Expenditure incurred for various Purposes chargeable to the Loan Account during the Year ended 30th June, 1900.

 	 £ 45,332 637,676 40,459 36,065 57,222 8,501
 	 18,511 276,280 62,622

No. 12.—TOTAL AMOUNT of the PUBLIC DEBT outstanding during the Year 1900, with the RATES of INTEREST payable thereon.

Purpose for which Incurred.	RATES OF INTEREST.	AMOUNT OF DEBT OUTSTANDING.
Funded Debt outstanding on 31st December: Immigration, Railways, and Public Works To retire Government Debentures and Treasury Bills.	31 % 31 %	£ 21,384,300 8,489,634 4,024,480 2,000,000
TOTAL FUNDED DEBT Unfunded Debt outstanding on 30th June: Treasury Bills: Revenue and other purposes	4 %	1,000
Treasury Notes : Advances to Banks and other purposes	2 %	1,178,583
Total Unfunded Debt		1,179,583

Note.—In addition to the above there were outstanding on 30th June, 1900, stock issued under "The Government Savings Bank Stock Act of 1894," to the amount of £1,066,090; Debentures issued under "The Government Savings Bank (Scourities) Act of 1895," to the amount of £500,000; and Debentures and Inscribed Stock issued under "The Agricultural Lands Purchase Act of 1894," to the amount of £119,100.

No. 13.—Gross Amount of the Receipts and Expenditure of the Municipalities, Municipal Shires, and Divisional Boards of the Colony during the Year 1900.

	Revenue.	-		Expenditure.					
Branches of Revenue.	Muni- cipalities.	Shires.	Divisional Boards.	Branches of Expenditure.	Muni- cipalities.	Shires.	Divisional Boards.		
Rates	£ 130,458	£ 15,994	£ 122,026	·Office Expenses and Salaries.	£ 21,006	£ 2,421	£ 31,532		
Other Receipts	122,368	450	28,401	Public Works	201,164	12,992	187,552		
TOTAL	252,826	16,444	150,427	Other Expenses	62,127	5,510	25,450		
Government Endow- ment and Grant.	45,634	5,168	(a)66,628						
TOTAL	298,460	21,612	217,055	Тотац	284,297	20,923	244,534		
Government Loan	49,250		54,246	Repayment of Govern- ment Loan.	84,708	1,649	(b) 17,075		

⁽a) Including Gold Fields Homestead Rents.

⁽b) Including Interest.

No. 14.—ESTIMATED CAPITAL VALUE of RATEABLE PROPERTY in the MUNICIPALITIES, SHIRES, and DIVISIONAL BOARDS of the COLONY, during the Year 1900.

		Nam	E.					AMOUNT
Municipalities:								£
Brisbane	•••	•••	•••		•••			5,842,28
" South	•••	•••	•••	•••	•••	•••		1,422,63
Bowen	•••	•••	•••	• • •	•••	•••		62,91
Bundaberg	•••	•••	•••	•••	•••	•••		234,17
Cairns		•••	•••	•••	•••	•••		278,40
Charters Towers	3	•••	•••	•••	•••	•••		261,64
Clermont	•••	• • •	•••	•••	•••	•••		72,83
Cooktown	•••	•••	•••	•••	•••	•••	•••	111,13
Croydon	•••	•••	•••	•••	•••	•••		89,59
Gympie	•••	•••	•••	•••	•••	•••		259,41
Ipswich	•••	•••	•••	•••	•••	•••		251,37
Mackay	•••		•••	•••	•••	•••		195,40
Maryborough	•••	•••	•••	•••	•••	•••	•••]	370,98
Mount Morgan		•••	•••	•••	•••	•••	•••	168,37
North Rockham	pton	•••	•••	•••	•••	•••	•••	155,93
Rockhampton	•••	•••	•••	•••	•••	•••	•••	1,064,70
Roma	•••	•••	•••	•••	•••	•••	•••	60,80
Sandgate	•••	•••	•••	•••	•••	•••	•••	147,45
Toowoomba	•••	•••	•••	•••	•••	•••	•••	599,29
Townsville	•••	•••	. •••	•••	•••	•••	•••	874,74
Warwick	•••	•••	, •••	•••	•••	•••	•••	157,24
Other	•••	•••	•••	•••	•••	•••	•••	358,54
	То	TAL	•••	•••		•••		13,039,88
Shires						•••		1,547,10
Divisional Boards				•••	•••			28,135,05
TOTAL (MU	NIOIP	A T.TTT	es Su	TRES	מ מאו	tvisio	NAT.) -	
Boards)			,					42,722,04

No. 15.—Number and Tonnage of British and Foreign Vessels, Entered and Cleared, in each of the Years 1898, 1899, and 1900.

						ENT	ERED.			CLEARED.										
	YEAR	s.		But	ITISH. FOREIGN. TOTAL. BRITISH. FOREIG		Винтын.		Тотаі.		Тотаі		British.		ITISH. FOREIGN.		FOREIGN.		То	T&L.
				Vessels.	Tons.	Vessels.	Tons.	Ve-sols.	Tons.	Vessels.	Tons.	Vessels.	Tons.	Vessels.	Tons.					
1898	•••			575	550,802	40	51,204	dlb	602,006	554	540,908	44	55,405	598	596,318					
1899				611	643,004	51	87,446	662	780,450		647,805	48	85,808	630	783,613					
1900	•••	•••	•••	657	708,629	56	126,726	713	835,955	662	696,781	ŏ 4	122,928	716	819,66					

No. 16.—Number and Tonnage of Sailing and Steam Vessels of each Nation, Entered and Cleared, with Cargoes and in Ballast, during the Year 1900.

			ENTERED.							CLEARED.					
NATIONALITY OF Vessels.		WITH CARGOES.		IN BALLAST.		Тотаь.		WITH CARGOES.		In Ballast.		TOTAL.			
, <u></u>		Vessels.	Tons.	Vessels.	Tons.	Vessels.	Tons.	Vessels.	Tons.	Vessels.	Tons.	Vessels.	Tons.		
British: United Kingdom Colonial Norwegian Danish German Dutch Frenoh Japanese		167 427 1 2 23 1 2 1 2 1 24	334,569 337,222 2,654 1,237 53,180 2,339 1,906 1,435 59,479	11 52 — — 2 —	22,006 14,832 — 4,496 —	178 479 1 2 23 3 2 1 24	356,575 352,054 2,654 1,237 53,180 6,835 1,906 1,435 59,479	141 436 — 20 2 1 1 24	303,195 330,554 ———————————————————————————————————	33 52 1 2 1 1 1	55,274 7,711 2,654 1,237 2,157 681 1,435	174 488 1 2 20 3 2 2 24	358,469 338,265 2,654 1,237 48,296 6,835 1,906 2,510 59,490		
TOTAL	•••	648	794,021	65	41,334	713	835,355	625	748,513	91	71,149	716	819,662		

Note.—The number and tonnage of Sailing and Steam Vessels of each nation entered and cleared cannot be given separately.

11541—1

House of Commons Parliamentary Papers Online. Copyright (c) 2005 ProQuest Information and Learning Company. All rights reserved.

No. 17.—NUMBER and TONNAGE of BRITISH and FOREIGN VESSELS, ENTERED and CLEARED from and to EACH COUNTRY, with CARGOES and in BALLAST, during the Year 1900.

Countrie	s		With C.	ARGOES.			In Ba	LLAST.		W:1		OKS AND	IN
FROM AND WHICH ENTERED A CLEARED	TO ND	Brit	risii.	Fore	IGN.	BRIT	ISH.	Fore	ign.	BRIT	ish.	Fore	IGN.
Olizared		Vessels.	Ţons.	Vessels.	Tons.	Vessels.	Tons.	Vessels.	Tons.	Vessels.	Tons.	Vessels.	Tons.
						,	ËNTE	RED.		,			
United Kingdo	m	43	74,659	8	10,440	3	371	_	_	46	75.030	8	10,440
British Possess Straits Settle Hong Kong British New G Western Au South Austra Victoria New South Tasmania New Zealand Canada Germany New Caledonia China Japan South Sea Islau United States Othor Fore Countries.	ements Guinea stralia alia Wales masses and nds	1 29 57 2 10 162 246 13 6 13 2 ——————————————————————————————————	876 46,418 5,999 2,535 8,955 171,813 296,067 114 1,060 29,046 2,142 		3,408 2,947 — 49,338 — 24,332 — 29,426 — 2,339	2 37 1 1 15 — 1 — 1 — 1	5,581 491 303 230 1,111 23,234 — 546 — 2,476 2,495 —		2,389 ————————————————————————————————————	1 31 94 3 11 153 261 7 13 2 — 1 19 11 2	6,490 2,838 9,189 172,924 319,301 134 1,606 29,046	2 1 - - 21 - - 10 - - - 12 - 1	24,332 2,946 51,667 24,332 29,426 2,339 2,157
TOTALS OF BRI AND OF FORI	itish }	594	671,791	54	122,230	63	36,838	2	4,496	657	708,629	56	126,726
TOTAL {.1	Vessels Cons	-,	791	648 ,021		Para 2000	41,	65 884			88	713 5,355	-
				•			CLEA	RED.					
United Kingdo	m	39	107,568	6	9,425	-	_		_	39	107,568	. 6	9,125
British Possess South Africa India Straits Settle Hong Kong British New-G South Austrr Victoria Now South Tasmania Now Zealand Canada	Juinea alia Wales	1 27 76 1	12,969 31,988 11,192 44,217 3,698 1,168 190,213 183,692 135 1,251 28,151	$ \begin{array}{cccccccccccccccccccccccccccccccccccc$	2,839 3,408 2,947 — 3,200 36,254 —	38. 1 -35 -7	427 70 52,836 8,446		4,877	15 12 1 27 114 2 181 217 1 1 12 13	12,969 81,988 1,192 44,217 4,125 1,238 190,213 236,528 135 9,697 28,151		2,339 3,405 2,947 3,200 41,131
Germany New-Caledonia China Japah South Sea Isla United States Other Fore ' Countries.	inds	7 -22 -5	16,856 5,891 4,760	$\begin{bmatrix} -\frac{8}{12} \\ -\frac{12}{12} \\ -\frac{1}{12} \end{bmatrix}$	22,314 		965 — 42 — 199		2,654 — — — — — 688	- 17 -23. - 7	965 16,856 .5,933 4,959	8 1 12 	22,314 2,654 2,917 29,591 — 2,972
TOTALS OF BR	ITISH }	577	633,749	48	114,7,64	85	62,985	6	8,164	662	696,734	54	122,923
TOTAL {	Vessels Tons	+	74	625 8,518			71	91 ;149			81	716 9,662	# ****

No. 18 NUMBER AND TONNAGE of VESSELS ENTERED and CLEARED at EACH PORT, with CARGOES and in BABLAST, during the Year 1900.

!		- ENTERED.			CLEARED.	
Ports.	WITH OARGOES:	In-Ballast.	Total.	WITH CARGOES.	In Ballast.	TOTAL.
	Vessels. Tons.	1	Vessels. Tons.	Vessels. Tons.	Vessels. Tons.	Vessels. Tons.
Sowen Sristane Sundaberg Sundaberg Sunketown Sairus Sooktown Oungeness Harlstone Jackay Jaryborough Oort Douglus Jooktompton Chursday Island Cownsville	67 106,772 493 685,150 15 3,408 6 3,884 152 207,477 133 142,251 7 2,723 15 37,126 169 187,947 72 48,696 54 71,065 224 257,377 122 188,899 300 407,622 3 423	1 10 12,476 10,265 546 8 8 33,798 1 448 5,746 11,756	68 109,248 503 695,415 16 3,954 6 3,584 152 207,477 134 142,259 7 2,723 28 70,924 169 187,947 73 49,144 54 71,065 224 257,377 165 194,645 307 419,378 3 423	68 108,083 457 650,066 24 11,385 4 2,527 155 201,205 134 135,172 8 8,610 31 75,028 174 187,341 44 28,402 52 67,711 238 274,777 127 177,527 299 401,644 3 374	38 53,333 -	68 108,085 495 703,395 24 11,385 4 2,52' 155 201,200 135 135,173 8 8,544 33 77,17 174 187,34 44 28,40 52 67,71 244 28,11 170 181,65 310 414,17 3 37

Note.—This table includes all vessels entered and cleared at each port, vessels previously entered or cleared at another port within the Colony being also included.

No. 19.—NUMBER AND TONNAGE of VESSELS REGISTERED in the STATE in the YEAR 1900, and of VESSELS REMAINING on the REGISTER at the end of that YEAR.

	REGISTERED DU	ring the Year.	REMAINING ON THE REGISTER ON 31ST DECEMBER.		
	Vessels.	Tons.	Vessels.	Tons.	
Sailing Vessels		490	155	10,285	
Steam Vessels	8	1,328	930 1	10,798	
Total	22	1,818	248	21,083	

No. 20.—Total Value of the Imports and Exports of Merchandise and of Bullion and Specie, by Sea and by Land, in each of the Years 1898, 1899, and 1900.

ĺ		Imports.		'1	Potal Exports	3.
Years.	Merchandise.	Bullion and Specie.	ŤGTAL.	Merchandise.	Bullion and Specie.	Total.
•			By Sea an	ED BY LAND.		<u> </u>
1898 1899 ·· 1900	5,712,998 6,535,479 6,813,834	£ 294,268 228,618 370,278	£ 6,007,266 6,764,097 7,184,112	£ 7,739,848 8,920,807 6,712,667	£ 3,116,279 3,022,051 2,868,895	£ 10,856,127 11,942,858 9,581,562
			By Land (in	icluded above).		
1898 1899 ,1900	187,064 199,118 165,497	231,650 148,000 305,000	418,714 347,118 470,497	925,241 1,033,923 621,111	150,750 161,156 195,388	1,075,991 1,195,079 816,199

Yote.—For the value of the overland traffic in fave. Stock, included above, see Table No. 25.

11541

No. 21.—TOTAL VALUE of IMPORTS and EXPORTS, by SEA and by LAND (including BULLION and SPECIE), from and to EACH COUNTRY, distinguishing the EXPORTS of DOMESTIC and OTHER PRODUCE, during the Year 1900.

								•	EXPORTS. (a)	
		Count	ri ks.				Imports. (a)	Produce of Queensland.	Produce of other Countries.	Тотач.
United Kingd	om			*	•••	•••	£,100,706	£ 3,257,767	£ 13,889	£ 3,271,656
British Posses	sions	•					,			
Gibraltar	•••		•••	•••	•••	•••		4,372		4,372
Malta		•••	•••	•••	•••	•••	-	6,355	-	6,355
Cape Colo	ony		•••	•••	b• ••	•••	167	283,872	15,576	299,448
Natal	•••	•••	•••	•••	•••	•••	_	30,565	_	30,565
India			•••	•••	•••	•••	58,361	35,313	29	35,342
Straits Se	ttlem	ents	•••	···	•••	••	6,520	1,648	-	1,648
Hong Ko	ng	•••	•••	•••	•••	•••	71,130	35,239	24,619	59,858
British N	ew G	uinea	•••	•••	•••	•••	12,457	4,042	10,460	14,502
Western	Austr	alia	•••	•••	•••	•••	713	20,648	638	21,286
South Au	strali	ia		٠	·	•••	185,525	55,241	2,525	57,766
Victoria	•••			•••	•••	,,,	442,161	562,314	9,607	571,921
New.Sou	th Wa	ales	•••	•••	•••	•••	2,451,510	4,628,274	120,482	4,748,756
Tasmania		•••	•••	•••	••.	•••	87,869	13,091	61	13,152
New Zeal	and	•	•••	•••	•••	•••	33,808	73,214	2,033	75,247
Canada	•••	•••	•••	•••	•••	•••	36,627	869	241	1,110
Other	•••	•••	•••	•••	•••	•••	_	398	-	398
TOTAL	L Bri	тівн Р	0861686	BKOI	•••	•••	3,286,348	5,755,455	186,271	5,941,726
Germany	•••	•••	•••	•••	•••	•••	270,823	70,578	1,189	71,767
Belgium	•••	•••	•••	•••	•••	•••	25,714	10,241	367	10,608
Holland	•••	•••	•••	•	•••	•••	4,053	-	_	_
Java	•••	•••	•••	•••	•••	•••	3,002	8,359	51	8,410
France	•••	•••	•••	•••	•••	•••	89,714	35,528	_	35,528
Mozambique			•••	•••	•••	•••		15,264	1,808	17,072
Italy	•••	•••	•••	•••	•••	•••	3,213			_
Austria-Hung	ary	•••		4.	•••	•••	2,816	_		
Greece	•••	•••			•••	•••	8,942	_	_	_
Ohina	•••	•••	•••	•••	•••		35,741	53,571	959	54,530
Japan	•••	•••	•••	•••	•••	•••	84,690	17,414	14,755	32,169
Hawaii	•••	•••	•••	•••	•••	•••	30	14,798	5	14,803
South Sea Isla		•••	•••	•••	•••	•••	83	1,214	6,493	7,707
United States		•••	•••	•••	•••	•••	857,124	2,462	114	2,576
Philippine Isl					···		5,602	106,001	13	106,014
Other Foreign			•••	•••			5,511	ს,037	959	6,996
		Total					7,184,112	9,854,689	226,873	9,581,562

⁽a) Including overland traffic. For particulars respecting Live Stock imported and exported overland, see Table No. 25.

No. 22.—Total Value of the Produce and Manufactures of the Various Countries Imported into Queensland during the Year 1900.

COUNTRY OF P	RODUCT!	ON OR	MANUE	ACTUE	E.		VALUE,
United Kingdom British Possessions:		••.	•••		•••		£ 3,830,572
India		•••	***				220,074
Straits Settlemen		•••		•••	•••		13,475
** **		***			•••		3,574
South Australia		•••	•••				158,999
Victoria		•••		•••	•••		304,841
New South Wale			•••	•••			970,511
Tasmania				•••	•••]	77,620
N 7 1 2		•••		•••	•••		62,720
British New Gui		•••	•••		•••		12,326
Comada			•••				47,400
British West Ind		•••	•••	•••	•••		4,934
O41		•••	•••				6,735
Constant and Manner	•• •••	•••	•••	•••	•••		29,467
Commons	•• •••	•••	•••	•••	•••		327,824
Trálland	•• •••	•••	•••	•••	•••	•••	31,191
Tame	•• •••	•••	•••	•••	•••		3,982
Politina	•• •••	•••	•••	•••	•••		20,645
Thomas	• •••	•••		•••	•••	•••	124,380
Cunin		•••	•••	•••	•••		23,081
Cinthanian 1		***	•••	•••	•••	•••	21,392
Tioly			•••	•••	•••]	13,187
Assaulta TT		•••	•••	•••	•••		7,472.
Change		•••	•••	•••	•••	[26.318
(1)		•••	•••	•••	• • •		- 104,796
T		***	•••	•••	•••		41,641
TT-24-3 CH-4	•••	•••	•••	•••	•••		654,101
TO1. /1/ T. 1 1.		•••	•••	•••	•••		15.054
Other Foreign Countrie	•• •••	•••	•••	•••	•••	,	15,954
Omer Poteign Countrie	s	•••	•••	•••	•••	•••	24,900
	7	LOTAL					7,184,112

Note.—In the above Table the value of goods is shown according to the Country of Origin of the goods, and not according to the countries from which they were experted.

No. 23.—QUANTITIES and VALUE of PRINCIPAL ARTICLES (including Bullion and Specie) Imported from Various Countries by Sea and by Land, during the Year 1900.

ARTICLES, AND COUNTRIES WHENCE IMPORTED.	Quantities.	Value.	ARTICLES, AND COUNTRIES WHENCE IMPORTED	Quantities.	Value.
Acids and Alkalies: United Kingdom Victoria New South Wales Other Countries Total	= =	£ 11,871 833 5,829 1,928	Arms and Ammunition: Cartridges: Sporting and Blasting: United Kingdom Victoria Now South Wales United States Other Countries	=	£ 14,106 , 1,056 1,913 3,866 -89
Agricultural Implements and Dairy Utensils:			Total		20,980
United Kingdom Victoria New South Wales Canada Other British Possessions United States Total Apparel and Slops : United Kingdom Hong Kong	= = = : = :	9,340 12,103 35,669 8,648 1,314 25,671 87,645	Firearms: United Kingdom New South Wales Germany United States Other Countries Total		1,849 8,625 1,648 3,787 401
Victoria		2,297 2,566 42,277 6,664 1,198 1,176 1,568 2,530 2,250	Bagging and Hessian: United Kingdom India Victoria Now South Wales	- - -	14,922 7,268 7 11,580
11541_1			Ì	<i>a</i> .	

11541—1

QUANTITIES and VALUE of PRINCIPAL ARTICLES (including BULLION and SPECIE) IMPORTED from VARIOUS COUNTRIES, by SEA and by LAND, during the Year 1900—continued.

į

ARTIOLES, AND COUNTRIES WHENCE IMPORTED.	Quantities:	Value.	Articles, and Countries-whence- Imported.	-Quantities.	Value.
Bags and Sacks: Bran, Corn, Flour, Gunny		£	Canvas : United Kingdom	_	£ 20,525
and Ore:			New South Wales		1,556
United Kingdom	=	1,992 3,751	Other Countries		802
New South Wales	_	31,255	Total	·	22,883
Other Countries		458	Gaintanai Ganta lata		
Total	-	37,456	Carriages, Carts, and Wagons (including		
Other Bags and Sacks:			parts) : United Kingdom Now South Wales	_	12,732 7,320
All Countries		235	United States	Ξ	7,192
			Other Countries	, 	730
Woolpacks:		*	Total		27,974
India	_	5,494	·		
New South Wales Other Australian Colonies		14,881 899	Cement and Plaster of		
İ			Paris :	Barrels.	
Total`		21,224	United Kingdom	37,475	18,455
ļ			Germany	4,000 28,367	2,666 15,345
Beer:	_		Other Foreign Countries	375	253
Bottled:	Gallons.	F0.400	Total	70,217	36,719
United Kingdom New South Wales	280,484 31,983	50,486 6,083	40mil		
Germany	59,215	9,655			
Germany United States Other Countries	5,594 4,805	1,238 1,090	Chaff: South Australia	Tons.	.570,
			Victoria	11,636	52,348
Total	382,081	68,552	Now South Wales	1,288	5,766
			Total	12,965	58,684
Draught:	Gallons.	0.005	G1	//····	
United Kingdom	100,464 4,213	9,325 345	Coal: New South Wales	Tons. 31,078	30,024
· · · · · · · · · · · · · · · · · · ·	<u></u> -		Victoria	8	39
· Total'	104,677	9,670	Total	31,086	30,063,
Bicycles and Tricycles,					
and parts thereof:	·	,	Cocoa and Chocolate : (a)	Lbs.	S. 19
United Kingdom		5,417	United Kingdom New South Wales	55,777 80,702	7,263 7,472
Victoria New South Wales		10,793 18,964	New South Wales Other-Australian-Colonies	4,682	482.
Canada	-	2,949	Germany	24,176	3,160
United States Other Countries		4,231 132	Holland Belgium	14,950 14,787	2,113· 1,922
Total		37,486	Total	195,074	22,412
			Confectionery and		
Blankets of all kinds:			Succades:	Lbs.	F 100
United Kingdom New South Wales	=	25,592 1,843	United Kingdom Now South Wales	95,279 62,328	5,189 3,830
Other Countries		468	Other Countries	28,092	989
Total		27,903	Total	185,699	10,008
**			Cordage, Rope, and	-	· · · · · · · · · · · · · · · · · · ·
Books, Printed, and			Twine: .		in esé
Newspapers : United Kingdom		26,682	United Kingdom Hong Kong		10,258 1,301
Victoria	-	14,097	New South Wales	-	3.814
New South Wales Other Countries		25,547 769	Other Countries		1,085
Total		67,095	'rotel	<u> </u>	16,458
2000. 111			Cotton Piece Goods:		
Boots and Shoes (includ-			United Kingdom	= '	353,499 1,417
ing Slippers) : United Kingdom		40,840	Victoria New South Wales	=	36,362
New South Wales		12,404	Canada	-	2,137
Canada United States	_	2,786 8,807	Germany United States	= 1	8,568 10,656
Other Countries	_	2,040	Other Countries		3,372
			91	,	

(a) Exclusive of Raw Cocoa of the value of £315.

QUANTITIES and VALUE of PRINCIPAL ARTICLES (including Bullion and Specie) Imported from various Countries, by Sea and by Land, during the Year 1900—continued.

ARTICLES, AND COUNTRIES WHENCE IMPORTED.	Quantities.	, '' Ÿalue.	ARTICLES, AND COUNTRIES WHENCE IMPORTED.	Quantities.	Value.
Cutlery and Flated Ware: United Kingdom New South Wales Germany United States Other Countries		£ 23,791 10,032 1,330 1,749 895	Fish: Preserved: United Kingdom New South Wales Other British Possessions United States	Doz. Lbs. 68,701 43,767 5,493 8,732	£ 17,176 12,054 1,577 2,581
Other Countries Total	==!-	37,797	Other Foreign Countries Total	2,881 129,574	34,583
Jyanide of Potașsium :	Tons.	1,44,00	Dried and Salted:	Lbs.	,
United Kingdom Victoria New South Wales Germany	488 1 47 39	¹ 46,128 60 5,865 4,639	United Kingdom Hong Kong New South Wales Other Countries	92,649 33,392 270,769 108,039	1;832 980 4,065 2;259
Total	575	56,692	Тотаь	504,849	9,136
Drapery and Haberdashery (see also "Gloves"): United Kingdom Victoria		157,912 2,336 53,937 9,192 2,476 1,165	Flour: South Australia Victoria New South Wales Canada Other Countries	Tons. 8,449 8,206 14,735 1,008 154	73,470 64,196 120,622 10,464 1,645
United States Other Countries		1,210 1,671	Fruit:	02,002	210,031
Total Drugs and Druggists'		220,899	Green and in the Pulp: Victoria New South Wales Tasmania		3,177 57,125 21,108
Wares (see also "Acids and Alkalies" and "Cya- nide of Potassium"): United Kingdom	_	\$6,719	Other Countries Total		763 82,173
Victoria New South Wales Germany United States Other Countries	= : = = = = :	6,798 25,141 1,915 4,581 1,545	Dried: United Kingdom Victoria New South Wales Other Australasian	Lbs. 197,048 254,598 1,736,290 64,321	1,926 5,327 -29,763 1,688
Total	— ; ·	76,699	Colonies. Greece United States Other Countries	591,631 97,834 86,428 108,194	1,038 8,942 1,878 1,927 969
Dynamite and Gelignite: United Kingdom Australian Colonies Germany Belgium	Lbs. 4 466,790 7,700 212,472 60,000	32,181 577 14,205 3,550	Total	3,136,344	52,420
Total	746,962	50,513	Furniture: United Kingdom Hong Kong Victoria	=	22,909 1,924 1,808
Earthenware: United Kingdom New South Wales Germany Other Countries	= ;	19,010 2,471 3,764 688	New South Wales Germany Austria-Hungary Japan United States Other Countries	=======================================	9,461 5,552 1,631 1,703 5,796 709
Total	-:	25,883	Total	_	51,493
Fancy Goods: United Kingdom Victoria New South Wales Germany Japan United States Other Countries)	18,757 1,176 16,577 .6,027 2,081 1,228 1,528	Glass and Glassware (including-Bottles): United Kingdom Victoria Now South Wales Germany Belgium United States Other Countries	- - - - - - -	22,697 1,673 12,103 14,935 3,844 3,465 3,77
Total		47,377	Total		59,094

QUANTITIES and VALUE of PRINCIPAL ARTICLES (including BULLION and SPECIE) IMPORTED from VARIOUS COUNTRIES, by SEA and by LAND, during the Year 1900—continued.

Articles, and Countries whence Imported.	Quantities.	Value.	ARTICLES, AND COUNTRIES WHERCE IMPORTED.	Quantities.	Value.
Gloves: United Kingdom New South Wales Germany France Other Countries	. =	£ 18,847 1,912 2,005 1,304 124	Hay : Victoria New South Wales Other Countries Total	Tons. 1,406 992 163 2,561	£ 7,214 4,710 404
Total		24,192			
Government and Military Stores (a): United Kingdom Victoria New South Wales Other British Possessions United States	 	87,681 14,312 3,563 348 2,057	Hops: Victoria New South Wales Tasmania New Zealand Other Countries Total	Lbs. 105,005 164,663 31,314 28,716 28,169	4,683 7,732 1,718 1,431 1,070
Total		107,911	Hosiery: United Kingdom New South Wales Germany	=	48,642 3,690 10,638
Grain, &c.:			Other Countries		1,171
Maize: Victoria New South Wales New Zealand Other Countries	Bushels, 86,073 141,461 18,889 1,026	15,420 23,836 2,947 185	Total Iron: Bar and Rod: United Kingdom	Tons. 4,436	48,481
Total	247,449	42;388	United Kingdom New South Wales United States Other Countries	1,436 133 27	18,536 - 1,378 - 297
Malt:	·Bushels.		Total	6,032	68,687
United Kingdom New South Wales Other Australian Colonies	118,754 • 12,750 2,594	39,264 4,655 805	Galcanized from and from- Ware (except Wire): United Kingdom Victoria		113,403 1,629
Total	134,098	44,724	New South Wales Other Countries	<u> </u>	56,752 612
Oats: Victoria New South Wales New Zealand Other Countries	Bushels. 20,526 104,426 65,875 3,754	2,863 15,360 9,787 749	Total Pipes and Tubing: United Kingdom Now South Wales Victoria		28,238 23,794 2,522
Total	194,581	28,759	Germany United States		13 2,276
			Total		56,848
Rice: Hong Kong Now South Wales China Japan Other Countries	<i>Lbs.</i> 3,813,305 403,107 2,220,791 1,777,736 392,142	20,845 2,683 9,211 11;217 1,812	Wire Netting: United Kingdom New South Wales Germany Other Countries		2,748 16,962 1,014 311
Total	8,607,081	45,768	Total		21,035
Wheat: Viotoria New South Wales New Zealand Other British Possessions	Bushels. 22,120 684,888 11,581 4,776	3,623 107,177 1,938 762	Wire, Plainand Galvanized: United Kingdom New South Wales Germany United States Other Countries	- Tons. 593 1,877 387 1,810 23	8,151 24;942 4,752 22,988 367
Total	723,365	113,500	Total	4,690	61,200
Hats, Caps, and Bonnets (including Bonnet Shapes): United Kingdom New South Wales France Other Countries	· 	47,924 14,368 3,539 3,565	Ironmongery, Hollow- ware, and Hardware (see also "Nails"): United Kingdom		96,349 5,212 48,642 8,114 16,431 632
Total	_	69,396	Total		175,380

(a) Exclusive of Government Dredges and Steam Tugs, valued at £4,583.

QUANTITIES and VALUE of PRINCIPAL ARTICLES (including BULLION and SPECIE) IMPORTED from VARIOUS COUNTRIES, by SEA and by LAND, during the Year 1900—continued.

ARTICLES, AND COUNTRIES WHENCE IMPORTED.	Quantities.	Value.	ARTICLES, AND COUNTRIES WHENCE IMPORTED.	Quantities.	Value.
Jewellery: United Kingdom New South Wales Other Countries		£ 11,818 21,508 760	Malt (see under "Grain &c.").		£
Total		34,086	Matches and Vestas: United Kingdom Germany	=	20,076 1,692
,	***************************************		Belgium Other Countries	=	1,858 857
eather (including Patent Leather): United Kingdom	Lbs. 21,184	3,831	Total		24,483
Victoria New South Wales United States Other Countries	51,929 127,682 11,345 10,839	7,272 23,184 2,208 1,709	Mats and Rugs: United Kingdom India		10,807 983
Total	222,979	38,204	New South Wales Other Countries		1,101 875
			TOTAL	-	13,766
dinen Piece Goods: United Kingdom India New South Wales Other Countries Total		33,297 2,100 4,509 827	Milk, Condensed: United Kingdom New South Wales Germany Other Countries	Lbs. 1,148,136 236,787 86,722 42,107	23,241 4,610 1,582 851
			Total	1,513,752	30,284
ive Stook (2): Horned Cattle: South Australia	No. 7,238 2,117 15	16,518 [°] 13,329 [°] 644	Millinery (excluding Bon- nets, included with Hats and Caps):		
Total	9,370	30,491	United Kingdom New South Wales Germany France Other Countries	=	55,337 8,147 5,164 9,440 1,597
Horses: Victoria New South Wales	No. 8 719	443 12,898	Total		79,685
Total	727.	13,841	Moleskin: United Kingdom Other Countries	_	12,891 630
Steep: United Kingdom South Australia Victoria New South Wales	No. 5 30,000 2,303 71,659	50 15,000 8,084 71,479	TOTAL Musical Instruments: United Kingdom	_	13,521
Total	103,967	94,613	New South Wales Germany United States Other Countries	=	2,419 24,362 15,753 2,859 825
(achinery (except Sewing) Machines):			Total		46,221
United Kingdom Victoria New South Wales Canada Germany United States Other Countries	= .	95,559 22,802 122,039 6,296 12,205 26,352 477	Nails (all kinds): United Kingdom New South Wales Germany	Tons. 295 379 664	5,482 6,701 8,238
Total		285,230	Belgium Other Countries	86 46	1,091 861
iachines, Sewing: New South Wales Germany United States Other Countries		7,009 4,014 8,550 1,180	Total Oatmeal: Victoria New South Wales Canada Other Countries	1,470 Tons. \$6 313 34 93	1,439 6,019 1,023 1,672
Total	_	15,753	Total	526	10,153

⁽a) Including Imports overland, for which see Table No. 25.

QUANTITIES and VALUE of PRINCIPAL ARTICLES (including BULLION and SPECIE) IMPORTED from VARIOUS COUNTRIES, by SEA and by LAND, during the Year 1900—continued.

Artioles, and Countries whence Imported.	Quantities.	Value.	Articles, and Countries whence Imported.	Quantities.	Value.
Oil:	Gallons.	£	Potatoes:	Tons.	£
Kerosène: South Australia	334	46	Victoria New South Wales	5,094 8,904	20,984 35,787
Victoria	125,236	5,551	Tasmania	1,854	7,447
New South Wales	. 421,381	19,177	Other Countries	149	613
United States	1,037,266	44,708	Total	16,001	64,831
Tótal ·	1,584,217	69,482	Total		
			Railway Materials (in- cluding Rails):		
Tinseed:	Gallons.		United Kingdom	-	1,69,346
United Kingdom	105,368	16,166	Victoria		1,372
New South Wales Other Countries	21,130 835	3,594 120	New South Wales Germany	=	55,076 3,970
Other Countries			Belgium	- 1	, 102
Total	127,333	19,880	United States		14,097
			Total	-	243,963
Oil and Floor Cloth: United Kingdom	1	20,267	Saddlary and Harness		
New South Wales		1,928	Saddlery and Harness (including Saddlers' Ma-	ì	
Other Countries		1,454	terials):		
Total		23,649	United Kingdom New South Wales	= : 1	27,584 3,343
r r			Other Countries		950
Dilmen's Stores : United Kingdom	_	45,451	Total	_	31,877
India	-	2,281			
Hong Kong	- 1	1,246 4,014	Salt (except Rock) :	Tons.	•
Victoria New South Wales	=	18,515	United Kingdom	3,648	7,712
France	-	2,130 4,169	South Australia	3,416	6,549
Other Countries		4,169	New South Wales Other Australasian Colonies	4,827 75	9,987 304
Tótal		77,806	Germany	387	956
	بالمحالية المحالية المحالية المحالية المحالية المحالية المحالية المحالية المحالية المحالية المحالية المحالية ا		Total	12,953	25,508
Onions:	Tons.	,			<u>.</u>
Viotoria	34.	15,091	Silk: Piece Goods:		
New South Wales Other Countries	6,4	3,688 309	United Kingdom		24,962
,			New South Wales	-	6,428 2,092
Total	3,55	19,083	France Japan	=	2,092 3,834
			Other Countries	-	2,564
Opium :	Lbs.		m-4-1		39,880
Hong Kong	12,208	20,395	Total	_	33,000
Other Countries	8,586 177	14,360 140		=======================================	
,		·	Manufactures :		712
Tótal	20,971	34,895	All Countries		
Paints and Lead :	Tons.		Spirits: Brandy:	Gallons.	,
United Kingdom	1,223	35,396	United Kingdom	39,745	18,161
New South Wales	803	6,558	Victoria New South Wales	. 13,685 10,166	4,876 5,724
United States Other Countries	25 12	1,465 433	Germany	10,073	2,790
•		 -	France	16,853	9,116
Total	1,563	43,852	Other Countries	228	165
			Total	90,750	40,830
Paper (including Writing): United Kingdom		37,996			
Victoria	- '	1,400	Gin and Geneva:	Gallons.	101
New South Wales		13,142 1,994	United Kingdom New South Wales	14,493 14,325	4,019 4,497
Ganada Germany	=	8,886	Germany	20,926	6,379
United States	-	14,213	Holland	11,659	1,680 1,642
Other Countries		1,143	Other Countries	7,171	
Total		78,774	Total	68,574	18,209
Pipes (Tobacco):		8,364	Rum:	Gallons.	••
United Kingdom New Bouth Wales	=	2,427 811	United Kingdom	19,706	3,900
France	i –	811	New South Wales Other Countries	3,779 195	952 49
Other Countries		526			4,901
Total	1	12,128	Total	23,680	4,000

QUANTITIES and VALUE of PRINCIPAL ARTICLES (including EULLION and SPECIE) IMPORTED from VARIOUS COUNTRIES, by SEA and by LAND, during the Year 1900—continued.

Spirits—cont. Whiskey: United Kingdom		Quantities.	Value.	COUNTRIES WHENCE IMPORTED.	Quantities.	Value,
Whiskey: United Kingdom		Gallons.	£	Tobacco-cont.		,
		228,108	81,879	Cigars, Cigarettes, and Snuff:	Lbs.	£
Victoria		7,900	2,753	United Kingdom	4,565	1,241
New South Wales Germany	•••	22,709 7,324	9,349	Hong Kong	8,217	1,437
Other Countries	•••	6,648	2,566 1,009	Germany	100,577 7,992	28,141 2,464
_				United States	5,282	1,182
Total	***	272,689	97,556	Philippine Islands Other Countries	12,875 4,685	2,502 1,319
Starch : United Kingdom		Lbs. 707,393	7,914	Total	144,193	38,286
Victoria		305,311	2,919	Tools (other than Grindery		
New South Wales	•••	100,972	1,050	Tools):	ľ	
Belgium Other Countries	•••	211,732 99,647	1,573 776	United Kingdom	_	20,747
				Germany	•=	10,915 1,381
TOTAL	•••	1,425,055	14,232	United States	_	6 117
Stationery (exclud	ine		-,	Other Countries		558
Writing Paper, inclu- under "Paper"):	ded	!		Total	_	53,818
under "Paper"): United Kingdom		ľ	0. 000			<u> </u>
Victoria	***		25,936 3,885	Grindery, Tools and		,
New South Wales		_	7,817	Materials: United Kingdom	l _	4,671
United States Other Countries	•••	_ 1	1,937	New South Wales	_	7,489
•	•••		1,347	Other Countries		1,566
Total	•••		40,922	Тотац	_	13,726
Steel:				Toys:	i	PERSONAL PROPERTY.
Univrought: United Kingdom		Tons. 2,172	27,957	United Kingdom	-	2,472
Victoria	•••	2,172	1,450	New South Wales	_	1,093
New South Wales	•••	378	7,499	Germany Other Countries	_	7,144 630
Foreign Countries	•••	85	1,133	ł		<u> </u>
Total		2,713	38,039	Total		11,339
				Watches and Clocks:		
Wire and Wire Rope: United Kingdom		Tons 506	11,671	United Kingdom		8,527
New South Wales	:::	626	10,888	New South Wales Germany	_	13,519
Germany		115	1,405	United States		1,004 3,560
Other Countries		439 58	5,855 1,000	Other Countries	_	197
Total	***	1,744	30,819	Total		26,897
2000 111						
Tea :		Lbs.		Wine: United Kingdom	Gallons. 21,077	11,969
India		700,956	27,849	South Australia	5,062	2,261
Hong Kong Victoria	:::	197,903 669,514	5,591 22,581	Victoria	8,533 17,050	1,550
New South Wales		1,871,277	75,456	New South Wales Germany	17,050 4,634	8,445 2,154
Ohina Other Countries		134,131	9,562 598	Other Countries	2,459	1,582
Total		3,587,177	135,637	Total	53,815	27,961
Tin Plates:		-,,	,	Woollen Piece Goods		
United Kingdom		_	67,399	(including Flannel); see also "Blankets":		
New South Wales		-	14,616	United Kingdom	_	138,909.
Other Countries			109	Victoria		,1,502
Total		_	82,124	New South Wales Germany	_	34,004 5,971
m • / / /			·	France		2,865
Tobacco: ' ' ' ' Unmanufactured:		Lbs.		Other Countries		625
New South Wales		62,020	2,565	Total		183,876
Manufactured:		The		Bullion and Spècie : Bullion :		
United Kingdom		Lbs. 22,804	2,538	Gold:		
Victoria		229,505	17,771	United Kingdom	1 Package.	5;
New South Wales United States		176,315 253,092	12,259 17,724	British New Guinea United States	2,592 Ozs. 1 Package.	9,929 3
Other Countries		8,968	623	United States		
Total		690,684	50,915	Total {	2,592 Ozs. and 2 Packages.	9,937

QUANTITIES and VALUE of PRINCIPAL ARTICLES (including Bullion and Specie) Imported from various Countries, by Sea and by Land, during the Year 1900—continued.

Articles, and Countries whence Imported.	Quantities.	Yalue.	Articles, and Countries whence Imported.	Quantities.	Value.
Bullion and Specie—cont. Bullion—cont. Silver: New South Wales	<i>Ozs.</i> 121	£ 19	Bullion and Specie—cont. Specie—cont, Silver: United Kingdom Hong Kong New South Wales	111	£ 13,795 57 14,425
Specie: Gold: United Kingdom New South Wales British New Guinea	= :	3,000 329,000 45	Total Total Value of Prin- ; CIPAL AND OTHER	£7,18	28,277 4.112
Total		332,045	Articles Imported)		-,

No. 24.—QUANTITIES and VALUE of PRINCIPAL ARTICLES of DOMESTIC PRODUCE (including Bullion) Exported to various Countries, by Sea and by Land, during the Year 1900.

ARTICLES, AND COUNTRIES TO WHICH EXPORTED.	Quantities.	Value.	ARTICLES, AND COUNTRIES TO WHICH EXPORTED.	Quantities.	Value.
Bones and Bonedust: Victoria New South Wales Japan Other Countries Total	Cwts. 54,301 36,555 8,384 4,238	£ 10,942 8,727 1,848 536	Hides, Raw: United Kingdom South Australia Victoria New South Wales Other Countries	No. 18,785 3,384 86,284 354,457 1,554	£ 16,407 3,025 88,666 289,240 1,540
Butter: United Kingdom Cape Colony New South Wales Other Countries Total	Lbs. 872,244 142,756 338,175 35,057	32,513 5,689 12,141 1,819 51,662	Horns and Hoofs: United Kingdom New South Wales Foreign Countries Total	Tons, 104 581 62 747	1,374 11,540 633 13,547
Copper: Ore: United Kingdom South Australia New South Wales Total	Tonz. 186 69 1,715	3,652 3,910 27,668 35,230	Live Stock (b): Hörned Cattle: South Australia New South Wales Other British Possessions China	No. 3,178 65,125 7 1,669	6,470 255,847 92 12,590
Regulus and Matté: Unité i Kingdom New South Wales Total	Tons. 113 22 135	9,007 242 9,249	Total	69,979 No.	274,499
Fruit: Green: South Australia Victoria New South: Wales Other Countries		16,583 42,990 44,715 97	India Cape Colony New South Wales Mozambique China Other Countries	2,458 1,981 5,244 596 1,242 	23,294 19,336 39,064 4,768 15,425 600 102,487
Gold Ore: New South Wales Other Countries	Tons. 724 38	19,031 391	Sheep: South Australia Now. South Wales Other Countries	No. 30,030 457,012 892	15,015 203,360 683
Total	762	19,422 4	Total	487,934	219,058

⁽a) Sic in orginal.(b) Including Exports overland, for which see Table No. 25.

QUANTITIES and VALUE of PRINCIPAL ARTICLES of DOMESTIC PRODUCE (including BULLION) EXPORTED to VARIOUS COUNTRIES, by SEA and by LAND, during the Year 1900—continued.

ARTIOLES, AND COUNTRIES TO WHICH EXPORTED.	Quantities.	Value.	ARTICLES, AND COUNTELES TO WHICH EXPORTED.	Quantities.	Value.
Manures (including Guano): South Australia Victoria New South Wales	Tons. 1 812 4,106	£ 2,423 16,026	Provisions—cont. Chilled Meat: Victoria New South Wales	<i>Lbs.</i> 121,880 3,182	£ 1,728 - 24
New Zealand Japan	1,427 1,224	3,831 5,732	Total	125,062	1,752
Total '	7,570	28,014	Preserved Tongues: United Kingdom New South Wales Other Countries	<i>Lbs.</i> 75,100 45,448 2,016	3,847 1,972 50
Molasses and Syrups: Victoria New South Wales New Zealand Other Countries	Ctots. 21,050 10,167 2,063 393	2,515 4,655 1,823 299	Total Preserved Meat (not otherwise distinguished):	122,564 ————————————————————————————————————	5,869
Total	33,673	9,292	United Kingdom Cape Colony Natal India	9,144,343 1,524,662 843,119 471,241	159,362 29,004 12,277 10,764
Pearl Shells: United Kingdom Hong Kong New South Wales Other Countries	Tons. 937 128 184 2	97,819 12,384 18,117 131	Hong Kong Western Australia Victoria New South Wales Other British Possessions Germany Java	723,465 593,908 1,019,073 5,587,573 645,363 3,433,691 479,169	10,031 12,391 20,266 95,631 6,623 48,555 6,798
Total	1,251	128,451	China Japan Other Foreign Countries	167,062 292,387 202,606	2,217 4,106 3,168
Provisions: Bacon and Hams: India Western Australia	<i>Lb</i> ₃ . 26,609 87,156	961 2,163	Total Shell Fish:	25,127,662	421,193
Victoria New South Wales Java Philippine Islands Other Countries	85,871 1,244,911 39,013 88,665 85,192	2,834 33,573 1,378 2,280 2,642	Oysters: Western Australia Victoria Now South Wales Other British Possessions		905 11,546 1,379 15
Total	1,657,417	45,831	Total	_	13,845
Extract of Beef: United Kingdom Now South Wales United States: Other Countries	<i>Lhs.</i> 592,101 132,478 15,008 18,194	70,184 13,873 2,250 2,704	Silver Ore: United Kingdom New South Wales Total	Tons, 15 46 61	925 927 1,852
Total	757,781	89,011	Skins: United Kingdom Victoria New South Wales Belgium	1111	9,653 11,038 127,274 3,847 1,062
Frozen Heef: United Kingdom Cape Colony Natal Victoria	Lbs. 46,216,968 17,134,042 1,644,113 181,215	559,627 224,012 18,045 14,140	Other Countries		152,874
Victoria Hawaii China Philippine Islands Other Countries Total	1,245,263 1,816,594 7,741,628 1,285,508 77,215,381	13,073 21,770 90,114 13,702	Sugar: Ration (Raw) and Yellow: South Australia Victoria New South Wales Now Zealand Foreign Countries	Tons. 173 15,109 34,108 137 72	1,787 147,541 335,903 1,100 743
Frozen Mutton:	Lbs.	0.150	Total	49,599	487,074
United Kingdom Malta Hawaii Philippine Islands	726,569 135,828 57,536 898,825	9,159 1,415 626 11,195	White: Western Australia Victoria	Tons. 177 4,192 3,379	2,141 56,739 46,834
Total	1,818,758	22,395	New South Wales Tasmania New Zealand Other Countries	8,879 699 4,786 61	9,709 65,883 1,009
Other Frozen Meat: All Countries	<i>Lbs.</i> 215,979	3,435	Total	13,244	182,315

QUANTITIES and VALUE of PRINCIPAL ARTICLES of DOMESTIC PRODUCE (including BULLION) EXPORTED to VARIOUS COUNTRIES, by SEA and by LAND, during the Year 1900—continued.

-cont.	1 i	
ed Kingdom h Australia South Wales anny ium	Lbs. 19,271,622 63,957 2,312,945 11,452,396 196,918 61,373 331,819	£ 676,575 2,051- 65,614, 412,400 9,252 2,915 14,035
Total	33,691,030	1,182,842
on: (see also "Gold Ore"): st and Bars: ed Kingdom South Wales or British Possessions	<i>Ozs.</i> 132,489 566,321 1,021	432,018 2,017,069 2,955
Total	699,781	2,452,042
nide :	<i>0z</i> ×,	000.00
ed Kingdom South Wales	221,070 10,573	306,971 18,472
Total	231,643	325,443
(see also "Silver"): ed Kingdom South Wales	Ozs, 5,970 901	635 68
Total	6,871	703
AL AND OTHER!	Ozs. 29,789	31,253 4,689
	L VALUE OF PRIN- }	L VALUE OF PRIN- AL AND OTHER LICOLES OF DOMESTIO

No. 25.—Number and Value of Live Stock Imported and Exported Overland during the Year 1900.

Colonies	Imports.							Exports.						
FROM AND TO WHICH IMPORTED AND	Horses.		CATTLE,		Ѕнеер.		Horses.		CATTLE.		SHEEP.			
EXPORTED.	No.	Value.	No.	Value.	No.	Value.	No.	Value.	No.	Value.	No.	Value.		
South Australia New South Wales TOTAL	587	£ 3,796	7,238 2,083 9,821	£ 16,518 12,672 29,190	30,000 68,470 98,470	# 15,000 55,458 70,458	4,902	# 33,410 \$3,410	3,178 65,125 68,308	£ 6,470 255,347 261,817	80,000 457,012 487,012	£ 15,000 203,360 210,360		

No. 26:—Ranes and Amount of Customs Dunies: Levied on Principal Dutiable Articles Imported, and on all Dutiable Articles Exported, during the Year 1900.

			Arti	oles.					RATES OF DUTY LEVIED DURING THE YEAR 1900:	Amount Received
		IMI	ORT	Duties	3.				£ s. d.	£
Ale and Bee In wood							per G	,an	0 1 3	0.000
In bottle		•••	•••	•••	,	•••	per o	uu.	0 1 6	6,966 $28,951$
Apparel and		•••	***	•••	•••	•••	Ad.	rål.	25°/。	36,503
	3 m · '							i	(Parts and Accessories rough and un.)	
Bicycles and		-	iciudi	ng par	ts)	•••	•••		finished, Free; Other, 15%, ad val. } 25% 11s. 6d. to 33s. (b) (c)	4,608
Blankets of Boots, Shoe			•••	•••	•••	•••	Ad r doz. Po	ral.	25%	5,704
0000, 5106	s and s	rippera	• • • • •	•••	•••	pe	r 402. F	21/3	118. 00. 60 338. (0) (0)	13,021
Cement and			ris	•••	•••	•••	per Ba		0 2 0	6,658
Chaff, Coal	•••	•••	•••	•••	•••	••	per	Ton	0 15 0 0 2 0	9,724 2,301
Cocoa and C		te		•••	•••	•••	"	Ľb.	0 0 4	3,214
Coffee, Raw			•••	•••	•••	•••	,,	"	Raw, 4d.; Roasted, 6d.	3,438
onfectione				••	. •••	•••	",	",	0 0 4	3,065
lotton Piece Jutlery and	Plated	Ware	•••	•••	•••	•••	Ad		Cutlery, 15%; Plated Ware, 25%	17,543 6,255
-				•••		•••	**	"	i	0,2.70
Orapery, Ha Drugs and	therdas Druggis	hery, a sts' Wa	nd Mi res	llinery	•••	•••	"	"	Part, 15°/ _o ; Part, 25°/ _o (d) Part, 25°/ _o ; Part, Free.	28,485 13,260
		~ 110		•••	•••		•••		į.	,
Earthenwar	e	•••	•••	•••	•••	•••	Ad	ral.	25%, `	4,602
Fancy Good	s and T	ovs.		•••					25%	11,956
Fish, Preser	ved (no	t salte	d)	•••	pe		eputed 1		0 2 0	13,646
Flour	•••	•••	•••	•••		r ton q	f 2,000 J	Lbs.	1 0 0	32,494
Fruits, Drie Furniture	di	•••	•••	•••	•••	•••	per	Lb. val.	0 0 3 25%	34,469 10,577
		•••	•••	•••	•••	•••	2110		1	·
Hass and G	lasswa	re	•••	•••	•••	•••	11	,,	Part, 15%; Part, 25%	. 5,617
loves	•••	•••	•••	•••	•••	•••	"	,,	20″/0	4,995
Frain :								- (
Maize	•••	•••	•••	•••	•••	•••	per Bu	shel	0 0 8	8,226
Malt Oats	••• `	•••	•••	•••	•••	•••	2) 11		0 4 6	28,900 6,477
Rice	•••		•••	•••	•••	•••	" p~"	Lb.	0 0 1	32,681
Wheat	•••	•••	•••	•••	•••	•••	per Bu.		0 0 4	12,073
								ł	[Part, 15% ad val.; Part, 25% ad val.;]	
Hardware a		_	•	•••	•••	•••	•••		Part. Free.	21,019
Hats, Caps, : Hollow-war			inclu	-	onnet	Shape	s) Ad	ral.	Part, 15%; Part, 25%	12,720 2,819
Hops			•••	•••	***	•••	n ner	Ľb.	0 0 8	11,798
Hosiory	•••	•••	•••	•••	•••	•••	Ad.		25%	18,204
Iron, Galvai	nizad (a	roont.	Wiral				per (7.11	0 2 0	17,030
iron, Gaivai	uiseu (e	recobe.	11 110)	•••	•••	•••	per c	100.	0 2 0	11,000
Jams and Je		•••	•••	•••	per	r doz. r	eputed .	Lbs.	0 2 0	1.879
Jewellory	•••	•••	•••	•••	•••	•••	Ad	val.	25°/。	7,567
Lampware	•••		•••	•••	•••		"	,, (25%	2,157
······································	in almai		.t14.	.ual.Tm					Part 95% , Dant Pica	13,251
Machinery (Maizena and	l Cornfl	our					reputed		Part, 25%; Part, Free.	2,482
Matches and			•••	•••	•••	:]	Safety, Free; Other, 25%	4,877
Mats und Ri Milk, Conde		•••	•••	•••	•••	***	Ad		25°/ ₀ 2	2,591 12,306
•	mscu	•••	•••	•••	•••	per	reputed	110.		·
Nails	•••	•••	•••	•••	•••	•••	per l	Twt.	0 3 0	4,251
Datmeal								_	0 4 0	2,038
		•••		•••			"	"	- · · · · ·	
Oil ; Korosine							_	all.	0 0 6	44,341
Linsoed		•••	•••	•••	•••	•••	,, cr	,, a.c.	0 1 0	6,553
				•				- 1	150	0.010
Oil and Flo Opium	or Clot	1	•••	•••	•••	•••	Ad · per		15°/ ₀ 1 0 0	2,918 22,461
•		•••	•••	•••	•••	•••	•	- 1	1	
Paints and I	Lead (V	Vhite a	nd Re	ed)	•••	•••	per C		0 3 0	4,305
Potatoes	•••	•••	•••	•••	•••	•••	"	Ton	0 15 0	11,982
Silk, Manyifi	ictures	1)).	,	mi.	••• .	•••	Ad	ral.	In the Piece, 15%, Other, 25%	5,320
			-							
Spirits : ' Brandy	•••			•••		per	Proof G	all.	. 0 14 0	52,130
	ınd Gir		•••	•••	•••	יייין		11	0 14 0	42,931
O CHOYIL I	ence OTE									
Whiskey Other k		•••	 .	•••	and)	12		,,	0 14 0	192,094

⁽a) Six reputed quarts or twelve reputed pints.
(b) Children's Boots, Nos. 0 to 6, Free.
(c) If made of India-rubber. 25%, ad val.
(d) Buttons, Braids, Tapes, Waddings, Needles, Pins, &c., Free.

RATES and AMOUNT of CUSTOMS DUTIES LEVIED on PRINCIPAL DUTIABLE ARTICLES IMPORTED, and on ALL DUTIABLE ARTICLES EXPORTED, during the Year 1900—continued.

		1	ARTIC	oles.					RATES OF DUTY LEVIED DURING THE YEAR 1900.	AMOUNT RECEIVED.
	Τ,	MPORT	Dum	ESc0	ntinne	л			£ s. d.	£
Starch				•••	•••		•••		In boxes containing less than 1 Lb., per Doz., 1s.; containing 1 Lb. and over 1 Lb., per Doz., 2s.; containing 2 Lbs. and over 1 Lb., per Doz., 4s.; containing 4 Lbs. and over 2 Lbs., per Doz., 8s.; Other, per Lb., 2d.	11,278
Stationery	•••	•••	,	•••	•••		•••		Part, 15%; Part, 25%; Part. Free.	7,502
Tapioca			•••			•••	vei	· Lb.	0 0 1	2,479
Tea	•••	•••	•••	•••	•••	•••		•••	If in packets made up for retail sale of ½ Lb. and under, ¼d. per Packet; over ½ Lb., 8d. per Lb.; Other, ¼d. per Lb.	87,856
Tobacco: Unmanu	fastum	n.a					•10	· Lb .	Entered to be manufactured in the	6,430
Manufac			•••	•••	•••	•••	per		Colony, 2s.	139.535
Cigars a			•••	•••	•••); 12	92 92	0 6 0 0 5 0	40,849 127
Wine	•••	•••	•••	•••	•••	•••	per (Sparkling, 10s.; Other, 6s.	15,941
Woollen Ma	nufact	ures (s	ec als	o " Blar	nkets'	').				
Flannels Piece Go	3	•••	•••	•••	•••	·		ral,	Crimean, 5%; Other, 15%,	2,442 $20,024$
Free GO	ous	•••	•••	•••	•••	•••	"	**	15 /6	20,024
Total Princ				PORT I		RECEI	VED	ON		1,424,279
		Ex	PORT	Dutie	s.				William to the second of the s	
Cedar in log	*0			per 10		foot	1 in. t	liat	0 2 0	762
" sawn Guano (roya	•••	•••	•••	" "	-	,, over		11	0 2 0	1,363
Station Pro Queenslan			lacro	ss the	Bord	er othe	r than	ı by		-
Hides Sheepski Wool	•••	•••		•••	•••	:::}	per	Ton.	2 10 0	tuna

No. 27.—Amount of Liabilities and Assets of Banks within the Colony during the last Quarter of the Year 1900.

	Liz	BILITIES.	,	Assets.							
Notes in Circu- lation.	Bills in Circu- lation.	Balances due to other Banks and to Branches, (a)	Deposits.	Coin,	Bullion.	Govern- ment Securi- ties and Stamp Account,	Landed Pro- perty,	Notes and Bills of other Banks. (b)	Balances due from other Banks and Branches.	Notes and Bills discounted and all other Debts due to the Banks.	
£	£ 101,482	£ 435,303	£ 13,653,775	£ 1,585,875	£ 293,452	£ 72,953	€ 740,489	£ 750,645	£ 214,723	£ 12,599,306	

 ⁽a) Inclusive of sums due to Treasury on account of notes, amounting to £388,833.
 (b) Inclusive of Treasury Notes, amounting to £666,677.

No. 28.—AMOUNT DEPOSITED in and WITHDRAWN from the GOVÉRNMENT SAVINGS BANKS during the Year ending 30th June, 1900, and Number of Depositors and Amount remaining to their Credit at the end of that Period.

1		AMOUNT							
	NUMBER OF DEPOSITORS AT END OF JUNE, 1900.	Deposited.	Withdrawn.	Standing to Credit of Depositors at end of June, 1900 (including Interest).					
	84,796	£ 2,0 3 5,812	£ 1,677,302	£ 3,609,781					

Note.—The figures in the above table are exclusive of transactions on account of the Real Property Act Assurance and Life Insurance and Annuities Funds.

No. 29.—POSTAL STATISTICS for the Year 1900.

Offices.	Persons Employed. (a)	LENGTH OF POST ROADS.	LETTERS POSTED. (b)	News. PAPERS POSTED. (b)	PACKETS AND PARCELS POSTED. (b)	Receipts.	Expenditure. (c)
No.	No.	Miles.	No.	No.	No.	£	£
1,277	2,554	33,798	22,681,798	12,091,809	6,802,369	210,398	370,175

(a) Inclusive of persons employed in the Telegraph Service, but exclusive of Construction Parties.
(b) Inclusive of letters, &c., received from outside the Colony for delivery within the Colony.
(a) Inclusive of Telegraph and Telephone expenditure, not separately shown in the original Returns.

No. 30.—State Telegraphs and Telephones:—Number of Stations, Length of Line and Wire, Number of Home and Foreign Telegraph Messages Transmitted, and Amount of Receipts and Expenditure during the Year 1900.

Number		Telec	RAPHS.		Теь	ephones.				
of Tel Egraph And Telephone	LENGTH	LENGTH OF LINE,		ER OF HES. (a)				RECEIPTS.		
STATIONS.	OF WIRE.	OF HIRE,	Home.	Foreign.	Aerial.	Underground.	Telegraph.	Telephone.		
472	Miles. 19,308	Miles, 10,221	1,225,686	199,605	Miles. 2,200	Miles. 1,371	£ 87,719	£ 16,722	Not stated (b).	

(a) Exclusive of Public Service Telegrams.(b) Included with Post Office Expenditure, shown in the previous table.

No. 31.—STATE RAILWAY STATISTICS for the Year 1900.

Гейсти	LENGTH COST OF CON- Pors	Passenger T	RAFFIO.	QUANTITY			117			
OF LINE OPEN AT END OF YEAR.	Con- struction, (a)	Persons carried (other than season ticket holders).	Season tickets issued.	GF GOODS CONVEYED.	Passenger Traffic.	Goods Traffic.	Live Stock.	Miscellaneous.	TOTAL.	Working Expen- diture,
Miles. 2,801	£ 19,526,370	No. 4,571,217	No. 90,895	Tons. 1,581,296	£ 345,332	£ 713,962	£ 133,694	£ 119,868	£ 1,312,856	£ 1,034,880

Note.—There are no private railways in the State.

(a) Including the cost of the Rolling Stock.

(b) Including Receipts for conveyance of Parcels.

No. 32.—EXTENT of CROWN LANDS ALIENATED during the Year 1900, and EXTENT of Y CROWN LANDS held under LEASE at the end of that Year.

		-			-			Acres.	Ì
Total Area of the Colony	·							427,838,080	
Extent of Crown Lands									1
Granted and Sold in F In previous years	ee Simpi	.e:						13,094 385	ł
During the year		••• •••	•••	•••	,•••	•••	:::	158,400]
zuring uno you,	•••	•••	•••	•••					.i
								13,252,785	1
Granted without payn	nent.:			-			- 1	~	1
In previous years	•••	•••	•••	•••	•••	•••	•••	70,381	1
During the year	•••	•••	•••	•••	•••	•••	•••	358	i
	Tota	L AL	IĖNAT	ED ((a) .,.	,		13,323,524	1
',							- 1		ł
 Leased: Runs in Unsettled I	lintulata							224,869,413	
 Cottled		a)	•••	•••	•••	•••		324,080	1
" Settled	"		•••	•••	•••	•••			1
•	Total	•••	•••	•••	•••	•••		225,193,493	
Area held as Sorub S	Selection	a						243,100	
 22100 2010 00 2010 2	04.00,000	,			•••	•••			
Homesteads on mine	orol fiold	a			•			27,857	ļ. ,
	i			•••	•••	•••		61,419	
Agricultural farms Grazing farms and l	(occupat	ion lie	enses)	•••	•••		34,899,360	į.
Grazing farms and l	nomestea	ds	•••	• • • • • • • • • • • • • • • • • • • •	•••	•••		20,806,351	1 .
Leased for special pu	irposes	•••	•••	••	•••	•••		241	
1					<u>:</u>				

No. 33.—EXTENT of LAND under VARIOUS KINDS of CROP, and PRODUCE raised, during the Year 1900.

		Descr	IPTION	OF (CROP.			Extent.	Рковиов.	
	Wheat Maize Barley Oats Rice Rye							Acres. 79,304 127,974 7,533 385 271 151	Bushels, 1,194,088 2,456,647 127,144 7,855 6,870 1,928	,
	Dry Fodder Green "	(a) (a)				•		42,497° 41,445	Tons. 78,758	,
-	Potatoes: Sweet Other Pumpkins Sugar-cane, Arrowroot	under out for	orop	ing		•••		3,614 11,060 14,232 103,535 72,651 401	18,200 20,014 48,740 	
/4 ··· - 	Coffee							537	Lhs. 102,184	
	Tobacco							665	Civis. Cured leaf, 4,032	
	Vines : Bearing	•••	•••	•••	•••		·	1,734	Gallons. Wino made, 132,489	
-	Not beari	ng		•••				285	Lbs. Grapes, (b)'3,634,949	
	Bananas		•••	;				6,215	Bunohes. 2,321,108	
•	Pine-apples Oranges Gardens and Land in Fal	 Orcha	 rds					939 2,882 3,587 22,975	Догенк. 424,835 2,041,068 —	
	Тo	таь Е	KTENT	ן מַאט	er Cui	LTIVA'	rion	480,372	=	. ;

⁽a) The extent of land originally sown for grain, but mown for hay or green fodder, is included with the acreage for dry or green fodder, as the case may be, and not with the acreage of land under the respective kinds of grain.

(b) These figures represent the number of lbs. of grapes gathered, whether for making wine or not.

No. 34.—TOTAL NUMBER of BACH KIND of LIVE STOCK in the COLONY on the 31st December, 1900.

	Horses.	Honned Cattle.	Shèèp,	Pigs.	11 0 01
,	No.	No. 4,078,191	<i>No.</i> 10,539,185	No. 122,187	

No. 35.—Number and Amount of Liens on Wool and Crops, and of Mortgages Raised on Live Stock, Registered during the Year 1900.

•		Liens									
	on Wool.		on Gr Cro	OWING OPS.			MORTGAG	ES ON LIV	E STOCK.		
Number	Amount.	Number	Number		Number	Amount.	Num	BER OF LI	VE STOOK	Mortga	GED.
of Liens.	(a)	of Fleeces.	of Liens.	Amount.	of Mort- gages.	(a)	Sheep.	Cattle.	Horses.	Pigs.	Goate.
147	£ 282,543	1,330,126	1,216	£ 169,932	520	£ 838,992	1,285,191	256,198	16,065	299	140

⁽a) The Amount of Liens on Wool and Mortgages on Live Stock is stated to be incomplete.

No. 36.—Number of Bills of Sale Registered, with Amount of Liabilities thereon, during the Year 1900.

•	BILLS OF SALE REGISTERED,	Amount of Liabilities thereon.
	No.	£
,	2,055	516,841

No. 37.—Number of Manufactories, Works, &c., in operation during the Year, 1900, and Number of Hands employed therein.

Manufaotories, Works,	, &c.			Number Of Works, &c.	Number of Hands Employed,
Acrated Water Manufactories Bedding, Furniture, &c., Works Biscuit, Bread, and Confectionery Menufactories Boiling-down Establishments. (Sea also Table No. Boot and Shoo Manufactories Breweries Brickfields Butter, Cheese, and Creameries Clothing, Underclothing, &c., Manufactories Cooperage Works Follmengeries and Wool-scouring Establishments Flour and Grain Mills Gas Works Lee Manufactories Jam and Fruit Canning-and Pickle Establishments Lime Works Meat Preserving Establishments. (Sea also Table N Metal Works of all kinds (except Smelting)	· · · · · · · · · · · · · · · · · · ·	 	 	WORKS, &c. 163 79 34 8 46 22 42 199 30 27 26 20 14 21 31 10 17 329 12	660 604 579 39 1,565 444 305 595 1,896 115 289 207 251 94 350 74 2,307 3,931
Printing, Bookbinding, and Stationery Works Saddlery and Harness Manufactories Saw Mills, Joinery, Moulding, &c., Works Soap and Candle Works Soap and Candle Works Sugar Mills and Refineries, (For details, see next t Tanneries Tobacco Manufactories Wagon, Coach and Carriage Works		 		. 149 171 215 3 24 66 40 6	2,064 691 2,797 164 147 3,105 318 243 633

No. 38.—Number of Sugar Manufactures and Rum Distilleries, with the Quantity of Sugar, &c., Manufactured and Rum Distilled, during the Year 1900.

Su	GAR MANUFACTORI	ES.	RUM DISTILLERIES.				
Number of Sugar Manufactories.(a)	Quantity of Sugar Manufactured.	Quantity of Molasses Manufactured.	Number of Distilleries,	Quantity of Rum Distilled.			
5.9	Tons. 92,554	Gallons. 3,534,832	5	Proof Gallons. 150,763			

⁽a) Exclusive of mills for the crushing of cane only.

No. 39.—Total Number of Meat-preserving, Bacon-curing, and Boiling-down Establishments, Number of Workpeople Employed, and of Live Stock Slaughtered for Preservation as Food, for Tallow, &c., and Quantity of Preserved Meat, Tallow, and Lard, &c., Produced during the Year 1900.

			_						l	1900.	
	iber of Meat-pres	erving,	Bacor	1-curin	g, and	Boiling	g•dowr	. Esta	blish-	33	
	age Number of V	Vorkpe	ple ei	nploye	d	•••		•••		2,540	
	ber of Live Stock	c Slaug	htered	l :							
	tle : 'or Preserving		•••	•••	•••	•••	•••			109,975	
- 1	" Freezing … " Boiling down	•••	•••	•••	•••	•••	•••		:::	150,057 21,022	l
	ep : 'or Preserving								1	75,887	
- 1	., Freezing	•••	•••	•••	•••	•••	•••	•••	:::	50,719 25,049	
Но						•••				90,608	
	•									•	
	atity of Produce : eat—Preserved at		d	•••	•••	•••	•••	•••	Lbs.	35,644,360	
B	., Frozen	 ""	•••	•••	•••	•••	•••	•••	"	93,291,949 7,685,446	
Ta	tract and Essenc llow	e of Me	at 	•••	•••	•••	•••	•••	Tons	759,198 9,657	
Lo	rd	•••	•••	•••	•••	•••	•••	•••	Lbs.	381,695	1

No. 40.—STATISTICS of GOLD MINING for the Year 1900.

		_							1900.
Number of Miners' Right " Business Licen	s and acos is	Minin	g Licer or the	nces iss Gold F	ued fo	r the	Gold F	'ields	11,183 159
Mining Companies Regist Number of Compani Number of Shares 'Nominal Capital Subscribed Capital	ered t	t end	of Yea	r: 	•••	•••	•••	 £ £	286 18,296,750 6,813,900 4,110,957
Extent of Gold Workings Approximate extent Ground returns	of A	urifer Vorked	ous, Al l upon	lluvial, 	and C)uartz	} &q	Miles	13,281

		i	i						1	1900.
Machinery	in use on the	Gold F	ields	(princip	al kin	ls) :			i	
Steam	a Engines (Wi	nding,	Pumj	oing, Cr	ushing	, &c.)		•••	No.	690
Crusl	ning Mills, Act	ive	•••	,,,		lggre	gate I	Torse-p	ower No.	12,829 115
	Hu	ng-un				•••	•••	•••	,,	76
	ling Appliance	9	•••		•••	•••	•••	•••	,,	1,140
Stam	р Heads		•••	•••	•••	•••	•••	•••	,,	2,074
Conce	entrators and S	ettlers	•••	•••	***	•••	•••	•••	"	571
Treve	berating and		ng r	urnaces		•••	•••	***	,,	159
	Furnaces	•••	•••	•••	•••	•••	•••	•••	"	72
Cotal Valu	e of Machiner	y	••	• •••	•••	•••	•••	•••		1,484,906
Auriferons	Quartz treate	d :							Ì	
					•		*		j	
	tz Crushed	•••	•••	•••	•••	•••	•••	•••	Tons	641,057
	lield	•••	•••	•••	•••	•••	•••	•••	Ozs.	619,917
	Residues treat	ed	•••	•••	•••	•••	•••	•••	Tons	(a) 613,489
	čield		··· .		•••	•••	•••	•••	Ozs.	303,643
	tz treated at M Zield	letallur	gical		•••	•••	•••	•••	Tons	2,177
-	tield	•••	•••	•••	•••	•••	•••	•••	Ozs.	11,686
Alluvial N	lining :									
,	Zield									07.010
•	.ieitt	•••	•••	•••	•••	•••	•••	•••	Ozs.	27,943
		Тота	, T	ELD		•••	•••		,	963,189
Value of G	old won from	. Quartz	and	Alluvia	l Mini	ng	•••	•••	£	2,871,709
Prions for	Quartz and Ce	mant C		n						
				-6 •						
	ers Towers Go			•••	•••	•••	•••	per	r Ibn	12s. to 14s. 6d.
	pie Gold Field it Morgan, Ro		ton I	lietrict	GAIA E	5014	•••		"	7s. 12s.
	aswood	жиашр	MT T)18triet	Goid E		•••		,,	12s. 10s. to 15s.
Tere A.C.	45 Tr 0004	•••	•••	•••	•••	•••	•••		"	100. (0 10%.
Average P	rices of Gold:								į	£ s. d.
-	•			lluvial	•••	•••	•••	pe	r Oz.	3 13 0
Chart	ers Towers Go	ld Fial		uartz			•••	-	"	$3 \ 8 \ 6\frac{1}{2}$
Omitt.	×0 11 013 CI	101	_ 13	'ailings		de)	•••		,,]	1 18 7
			ξC	oncentr	ates	•••	•••		,,	4 0 0
			, ,	lluvial					ĺ	2 10 0
					***	•••	•••		,,	3 10 0
Moun	t Morgan D	akham			••••				1	4 0 01
Mour	t Morgan, Ro	okham Field	թ. J 🤇)uartz	Coren	•••	•••		,,	4 0 81
Mour ton	it Morgan, Ro District Gold	ockham Field	p.] (T			•••	•••		1	4 0 8 1 1 1 0 4 0 0

⁽a) About 84 per cent. was produced by the Charters Towers Gold Field.

No. 41.—Statistics of Mines (other than Gold Mines) and of Stone Quarries in Operation during the Year 1900.

Descriptio	N OF MINE	S OR	Number of	מיט О	PUT.
	ARRIES.		MINES, &O.	Quantity.	Value.
MINES:				Tons.	£
Opal Silver			 Not stated {	497,132 384 75 — Ozs, 112,990 Tons, 1,123 190 3,888	178,705 28,040 205 7,500 12,712 74,041 6,605 10,547
STONE QUARKIES Blue Stone Polstone Por Freestone or Volcanio Ash	phyry Sandstone		 12 7 12 1	110,276 14,794 6,373 92,510	12,363 1,624 3,920 7,323

No. 42.—Average Retail Prices of various Articles of Use or Consumption in Brisbane during the Year 1900.

				Artio	Les.				Average Prices.	
	Ale and Porte	r:							s. d. s. d.	
ļ	Imported	•••	***	•••	•••	•••	per Do	zèn Quarts	11 0 to 12 6	
- 1	Colonial Arrowroot	•••	•••	•••	•••	•••	"	per"Lb.	6 0 , 7 6 0 2 , 0 4	
i	MIIOWIOO	•••	***	•••	•••	•••	•••	per 110.	02,04	
- {	Bacon;								1	
1	Imported	•••	•••	•••	•••	•••	•••	,,	18,	
1	Colonial Bran	•••	•••	•••	•••	•••	•••	per Bushel	0 8 to 0 10	
- {	Bran Bread	•••	•••	•••	•••		•••	per Dusnet per Lb.	1s. 1d. 1½d.	
Ì		•••	•••	•••	•••	•	•••	10. 2	-2	
- 1	Butter:		•					·	}	
ı	Fresh	•••	•••	•••	•••	•••	***	"	0 9 to 0 11	
- 1	Salt Separator	•••	• •••	•••	•••	•••	•••	"	0 5 , 0 8 0 9 , 1 0	
- {	Separator	•••	•••	•••	•••	•••	•••	"	0 9 ,, 1 0	
١	Candles:							Į.		
Į	Compo.	•••	•••	•••	•••	•••	•••	· ,,	05,07	
- 1	Sperm	•••	•••	•••	•••	•••	•••	12	08,,09	
- 1	Cheese :								!	
l	English		•••	٠	•••	•••	•••	"	10,, 14	
ļ	New-Zealan		•••	•••	•••	•••	•••	"	1s. 2d.	
J	Queensland		•••	•••	•••	•••	•••	,,		
1	Chocolate	•••	•••	•••	***	•••	•••	per Cwt.	2 0 , 2 6	
ł	Coals	•••	•••		, •••	.::	.***	per out.	18.	
1	-Coffee :							1	1	
1	Pure		•••	•••		•••	•••	per Lb.	2s.	
	Mixed	•••	•••		***	••••	•••	- "	1s. 4d.	
- }	-Currants	•••	•••	•••	•••	•••	•••	per Dozen	0 5 to 0 10	
ļ	Eggs	•••		•••	•••	•••		per Dozen	0 10 ,, 1 0 5s. 6d.	
	Firewood Flour	•••	•••	•••	•••	•••	•••	per Load per Lb.	0 1\frac{1}{4} to 0 1\frac{1}{2}	
Į	1041	***	•••	•••	•••	***	•••	po. 20.	-4 , 42	
İ	Hams:							i i	<u> </u>	
1	English	•••	•••	•••	•••	٠	•••	"	1s. 2d.	
	Queensland	•••	•••	•••	•••	•••	•••	"	0 10 to 1 0	
- (How.							1	ſ	
ı	Hay: Oaten				٠			per Cut.	50.66	
-	Lucerne	•••	•••	•••	•••	•••	•••		80,,46	
ì	Hops	•••	***	•••	•••	•••		per Lb.	16,, 18	
1	-							• •	"	
ĺ	Jam :									
Į	English	•••	•••	•••	•••	•••	•••	per Tin	0 6 ,, 0 10 0 2½ ,, 0 5	
-	Queensland Kerosene Oil	•••	•••	•••	•••	ner	Care	f 8 Gallons	9 0 , 12 6	
ł	Maizė	•••	•••	•••	•••	Per	J.,	per Bushel	3 6 , 4 6	
ļ						•		•,	"	
l	Ment:						,			
Ì	Beef	•••	•••	•••	***	•••	•••	per Lb.	$ \begin{array}{c ccccccccccccccccccccccccccccccccccc$	
,	. Mutton	•••	****	***	***	~6	***	'n	$\begin{array}{cccccccccccccccccccccccccccccccccccc$	
ł	Pork Milk, Fresh	•••	•••	•••	•••	•••	•••	per Quart	4d. ·	
ł	Oatmeal	•••	•••	•••	•••	•••	•••	per 7 Lbs.	1 8 to 1 6	
- 1						. •••			1	
Į	Potatoes:									
.4	English	•••	•••	•••	•••	•••	•••	per Çwţ.	6 0 ,, 9 0 2 6 ,, 4 0	
-	Sweet Rice	•••	•••	•••	•••	•••	***	per"Lb.	0 21 0 3	
	Rice Sago	•••	•••	***	•••	***	• • • •		4d.	
1	Salt	•••	•••	•••	•••	•••	•••	"	\tilde{id} .	
Ì	•	•••					•••	"	<u> </u>	
1	Soap:							1	0.04= 3.0	
ļ	Fancy	••• ,	•••	•••	•••	•••	•••	per Bar	0 9 to 1 0 0 5 0 6	
ł	Yellow Spices	•••	•••	•••	· • •	•••	•••	per Bar per Oz,		
- 1	-Dinces	•••	•••	•••	•••	•••	•••	Por Con	02,03	
ı	Spirits:								į	
l	Brandy	•••	•••	•••	***	•••	•••	per Case	68 0 ,, 80 0	
ļ	Geneva		•••	•••	•••	•••	•••	· "	45 0 ,, 54 .0	
ļ	Rum, Impo	rted	•••	•••	•••	•••	;* *	"	56s. 42q.	
1	, Queer Whisky	asland		***	***	•••	•••	per Gallon	24 0 tij 30 0	
i	Starch	•••	•••	•••	•••	•••	•••	per Lb.	0 5 ,, 0 6	
1	Sugar	•••		•••	•••	•••	•••	11		
- 1	Tapioca	•••	•••		•••	•••	•••	,,	0 2 , 0 4 4 d.	
1	Tea	•••	•••	****	•••	•••	•••	"	1 4 to 3 0	
-	Tobacco:							i	, "	
1	Cake, Impo		•••	•••	•••	•••	•••	33	6*.	
	, Queoi	nsland	•••	•••	•••	•••	•••	**	2 0 to 4 0	
	Cut, Import		•••	•••	•••	•••	•••	33	6 0 1 8 0	
	Wheatmeal	•••	•••	•••	•••	***	•••	11	,	
	Wine:								110 0 4: 100 0	
	Champagne		•••	•••	•••	•••	•••	per Dozen	110 0 to 120 0	
	Claret	•••	•••	•••	•••	•••	•••	,,	45 0 70 0	
	Port Sherry	•••	•••	•••	•••	•••	•••	".	{ '86 ·0',, 60' 0 {	
	Colonial	•••	•••	•••	•••		•••)) 1)	83 0 , 86 0	
		•••	•••	•••	•••	•••	•••	17	1	

No. 43.—Average, Maximum, and Minimum Rates of Wages for various Descriptions of Labour during the Year 1900.

[Extracted from Table No. 62 in the Interchange part of the Statistics of Queensland for 1900.]

			_		,	R	ATES OF WAGES.	
	Desor	IPTION	OF LABO	UR.		Махівіты.	MINIMUM.	Average.
ARTISAN LABOUR:						s. d.	s. d.	s. d.
Blacksmiths Bookbinders Brassfounders Brassfounders Bricklayers Brickmakers Cabinetmakers Carpenters Coopers Engine Drivers and		a Pitter			 per Day "" "" "" "" "" "" "" "" "" "" "" "" ""	12 0 10 0 10 0 12 0 9 0 10 6 10 6 10 0	7 0 7 0 8 0 - 5 0 7 6 6 0 8 0	8 6 8 6 10 0 10 0 7 0 9 0 8 3 9 0
Engineers General Labourers Masons Painters Quarrymen Shoemakers Upholsterers Wheelwrights))))))))))))))	12 0 7 6 11 0 10 0 9 0 7 6 9 0 10 0	10 0 4 6 7 6 8 0	11 0. 6 0 8 6 70 60 60 9 60 0. 8 3 90 00
AGRICULTURAL. AN Ploughmen Faim Labourers, Reapers and Thres Shearers { Hand Machin	hers	CORAL- L		2).: 	 per Week ". ver 100 Sheep.	20 0 18 0 ————————————————————————————————————	15 0	15 0 13 6 16 6 20; 0
Married Couples w " " w " " Plain Cooks, Maler Fema Men Cooks, for Ho Gröoms Gardeners	rithout :	,, of	working	 y boys 	 per Anaum. "" pen Weok "" per "Day	£ 80. 60 90 s. d. 30. 0 25 0 0 17 6 7 6	£ 52 40 60 5. d. 25 0 12 0 20 0 12 6 5 6 £	£ 60 50 70 s. d. 27 6 18 6 35 0 15 0 Not stated.
General Servants Housemaids Nursemaids				 	 per Annum per Weck	55 s. d. 15 0 10 0	3. d. 10 0 7 0	11s. per week. s. d. 10 6 8 6

Note.—The above rates of wages are obtained from returns issued by the Queensland Department of Labour, and are applicable to the whole State.

(a) With Board and Lodging in addition to the rates of wages given for agricultural, &c., and domestic labour:

No. 44.—Abstract of Meteorological Observations taken at Brisbane (130 feet above sea-level) during the Year 1900.

						TEMPERATURE THE S	D	
			MONTH	18.		Absolute Maximum:	Absolute Minimum.	RAINFALL.
-	January February, March April May June July August September October November, December			 	 	Deg. Fah. 91 95 92 93 84 80 78 86 85 98	Deg. Fah. .63 .65 .64 .49 .48 .45 .38 .40 .47 .51 .58 .63	Inches, 6:5 5:2 3:4 1:4 5:4 2:7 4:4 0:8 1:5 0:1 2:5 0:5
	FOR TH	e Ye.	AR	•••	 •••	99 ;	. 38	34 4

House of Commons Parliamentary Papers Online. Copyright (c) 2005 ProQuest Information and Learning Company. All rights reserved.

NEW ZEALAND.

No. 1.—AREA, and POPULATION (exclusive of MAORIS (a)) of each PROVINCIAL DISTRICT, according to the CENSUS of April 12th, 1896, and of March 31st, 1901.

PROVINGIAL DISTRICTS.	AREA IN	Cen	sus of April	1896.	Cens	Census of March, 1901.			
· · · · · · · · · · · · · · · · · · ·	SQUARE MILES.			Wajes.	Females.	TOTAL.			
North Island	. 44,467	No. 181,089	No. 159,542	No. 340,631	No. 206,606	No. 183,965	No. 390,571		
Kermadec Islands	. 13	. 4	3	7]	5	3	8		
South Island	. 59,190	190,190	172,298	362,488	199,269	182,664	381,933		
Chatham Islands	. 375	132	102	234	112	95	207		
TOTAL	. (b) 104,471	371,415	331,945	703,360	405,992	366,727	772,719		

Note.—The Chinese population is included in the above figures. The number was 2,857 according to the Census of 1901.

(a) The Maori population, according to the Census of 1901, was 43,112, viz. :—23,097 males and 20,015 females.

(b) Including the areas of various uninhabited islets.

No. 2.—Number of Births and Deaths of Each Sex, and of Marriages, during the Year 1900.

Births. (a)			DEATHS, (a)						
Males.	Females.	Тотар.	Males.	Females.	Total.	MARRIAGES.			
No.	No.	No.	No.	No.	No.	No.			
10,107	9,489	19,546	4,153	3,047	7,200	5,860			

Note.—Returns for the Maori population are not included in this table.

(a) Exclusive of still-births.

No. 3.—NUMBER of IMMIGRANTS and EMIGRANTS of EACH SEX, distinguishing the COUNTRIES from and-to-which they Arrived and Departed, during the Year 1900.

Countries.	; ;	· ·	Immigrants.	• • •	EMIGRANTS.			
OUTAINES,		Males.	Females.	TOTAL.	Males.	Females.	TOTAL.	
i	,	1	,			, .,		
United Kingdom	·	1 473	841	2,314	711	543	1,254	
British Colonies	••• •••	9,942	5,116	15,058	9,766	4,429	14,195	
Foreign Countries	ļ ·	551	- 151	702	566	228	794	
TOTAL	•••	11,966	6,108	18;074	11,048	5,200	16,243	

No. 4.—Number of Schools and of Teachers employed therein, and of Scholars of each Sex on the Books at the end of the Year 1900, and Average Daily Attendance during the Fourth Quarter of that Year.

Description of Schools.	Number of Schools.	NUMBER OF TEACHERS.	Schor	Number of Ars on the End of Yi	Rolls	NUMBER OF SOHOLARS IN AVERAGE DAILY
**	BOHOOLS,	(a)	Males.	Females.	Тотаь.	ATTENDANCE. (b)
Government Primary Schools Colleges, Grammar or High Schools, aided or endowed.	1,674 26	3,586 150	67,848 1,788	62,876	130,724 2,792	110,092 2,665
Private European Schools Private Native Schools Native Schools, aided or endowed	304 7 89	831 18 151	6,175 155 1,756	9,427 88 1,353		13,518 241 †) Cannot be
Industrial Schools and Orphanages Deaf, Dumb, and Blind Schools	2	stated.	387 31	330 32	717 (o) 63	stated.
TOTAL ,,.		-	78,140	75,110	153,250	

(a) Excluding Sewing Mistresses.
 (b) During the fourth quarter of the year.
 (c) Excluding 18 persons receiving technical and industrial training.

No. 5.—Number of Offences for which Persons, other than Maoris, were proceeded against before the Resident Magistrates and Magistrates' Courts, and Number of Offences for which they were Convicted, Acquitted, or sent for Trial before Superior Courts, during the Year 1900.

•								i r	1900.
Number of Offenc	es for which	Person	ns-wer	e Sum	moned	or A	pprehe	nded-	24,690
Number of Offence	es of which I	Persons	were	Convid	eted:	,			
Offences agains "" Drunkenness Other Offences	Property.			:::		•••	•••		724 1,476 7,252 9,537
	Тотал	;··		•••	•••	•••	•••		18,989
Number of Offenc Courts	es for which	Person	s were	sent f	or Tria	l befor	e Supe	rior }	746
Number of Offenc	es of which I	Parson	s were	Acaui	tted. D	ischar	red. &c		4,955

Note.—The number of Offences of which Maoris were convicted was 253.

No. 6.—NUMBER of PERSONS, other than MAORIS, INDICTED in the SUPREME and DISTRICT COURTS, and NUMBER of PERSONS CONVICTED, ACQUITTED, or otherwise dealt with, during the Year 1900.

;		:
,	Persons Indicted	
	Persons Convicted: 79 For Offences against the person	
	TOTAL 369	
	Persons Acquitted or otherwise dealt with 162	

11541-1

No. 7.—NUMBER of CIVIL CASES dealt with by the SUPERIOR COURTS of the COLONY, and AMOUNTS for which JUDGMENTS were recorded, during the Year 1900.

				1900.
SUPREME COURT:				1
Number of Cases tried by Juries ,,,,, before a Judge only ,,, Judgments entered by Default Total Number of Judgments entered				49 96 84 146
Total Amount for which Judgments were re-	corded	•••	£	31,435
Number of Writs of Execution issued		•••		42
DISTRICT COURTS:				
Number of Cases brought before the Courts " Lapsed or Discontinued		•••		34 15
" " Lapsed or Discontinued " " pending		•••		-
" , tried by Juries		•••]	16 16
" " " before a Judge only		•••	}	16 12
" Judgments for Plaintiffs " Defendants	•••	•••		12 2
of Nonmit		•••	:::	3
<i>n n</i>		•••	{	•
Total Amounts sued for		•••	æ	6,269
			, ,	

No. 8.—Number of Civil Cases Heard in Magistrates' Courts, Amounts sued for, and Amounts awarded, during the Year 1900.

								1900.
Number of Cases heard	•••	•••	•••	•••	•••	•••		19,816
Amounts sued for	•••	•••	•••	•••	•••	•••	£	286,719
Amounts for which Judgm	ents we	ere give	en	•••	•••	•••	æ	167,224

Note.—Inclusive of cases in which Maoris were concerned.

No. 9.—Table showing the Transactions in Bankruptcy, under "The Bankruptcy Act, 1892," for the Year 1900.

	1900.
Number of: Petitions by debtors Adjudications on petitions by creditors Cases in which composition was accepted Orders of immediate discharge granted Cases in which orders of discharge were suspended	 268 36 1 121 26
Liabilities as per statement filed (excluding amounts secured creditors)	\$ 170,925 141,800 77,689 78,955

No. 10:—'TOTAL GRCSS AMOUNT of the PUBLIC REVENUE and EXPENDITURE in each of the Years ended 31st March, 1899, 1900, and 1901.

		 -	1898-9.	1899-1900.	1900-1.			
REVENUE Expenditu	 RE	 				£ 5,255,476 4,881,928	£ 5,651,781 5,164,902	£ 5,933,300 5,498,983

Note.—These figures are exclusive of receipts and payments on account of loans.

No. 11.—Gross Amount of the various Branches of the Public Revenue and Expenditure during the Year ended 31st March, 1901.

Branches of Revenue.	Gross Amount.	Branches of Expenditure.	Gross Amount.
Customs—Import duties	£ 2,180,862 85,170 903,935 294,584 173,809	The Governor	£ 5,451 11,194 9,375 7,186 7,613 4,919 5,492 49,990 37,361
Land Sales: For Cash On Deferred Payments (a) Pastoral Rents Perpetual Leases and Small Grazing Runs (b) State Forests Other	78,794 10,575 78,332 81,669 14,915 20,833	Marine (including Harbours and Lights)	44,073 8,925 19,030 7,977 29,375
Railways	1,720,641 4,356 29,553 1,993	Crown Lands and Survey Depart- ment	137,838 531 12,200 6,857
Interest: On Public Moneys On Government Loans to Local } Bodies	35,39 4 49,060	Registration Department: Departmental Expenses Land and Deeds Births, Marriages, and Deaths Defence (Militia, &o.)	3,874 17,331 1,548 229,704
Fees and Fines: Registration Fees Land Valuation Inspection of Sheep and Cattle Other (See also Revenue payable to Local Bodies.)	8,961 16,413 20,750 21,413	Public Instruction (d) Judicial and Legal Police	481,087 88,798 117,744 29 526 69,092 82,487 23,580 76,060
REVENUE COLLECTED ON BEHALF OF LOCAL BODIES: Fees and Fines	3,703 14,285 30,726 16,402 563	Industries and Commerce Machinery Inspection Native Department (including Native Land Court) Land Court) Postal and Telegraph Services Telegrams to places beyond the Colony Tublic Domains and Buildings Railways	12,120 5,889 19,372 416,364 9,750 22,087 1,145,088 4,762
Unclaimed Deposits, &c Refunds from the proceeds of the sale or other disposal of lands opened up for settlement under "Loans to Local Bodies Amendment Act, 1891" Miscellaneous	8,503 21,146 5,960	Water Races	40,691 5,000 5,133 1,699,252 22,121 197,293 2,115
Total	5,933,800	PAYMENTS TO LOOAL BODIES: From Territorial Revenue From Rovenue collected for Local Bodies Subsidies Miscellaneous	86,702 59,787 76,593 53,506 5,498,983
Loans raised: Debentures Stock	1,696,781 580,202	Payments to Sinking Fund	46,364 50,690 509,500 2,246,142

Ř 2

⁽a) One-third of the receipts from Land Sales on deferred payments was paid over to local authorities for road-making, &c.

(b) One-third of the receipts from Perpetual Leases, and one-fourth of those from Small Grazing Runs, were paid over to local authorities for road-making, &c.

(c) Sums collected for and paid over to Counties which have no local authorities raising revenue.

(d) Including expenditure on school buildings, amounting to £25,000.

(c) Including stamp duty and discount on drafts sent to London.

No. 12.—Summarised Statement of Expenditure chargeable to Loan Account during the Year ended 31st March, 1901.

,	Purposes of Expendito	Amount Expended.				
		:			i	£
	Immigration					214
	Railways	•••	•••	•••	[717,723
	Tolograph Detonation					50,101
	Dublic Duildings	•••	•••	•••	{	121,364
	Lange pandings		•••	•••]	121,001
	Land Purchases:					
	Native Lande				1	28,687
	Fototic (for Cottlements)	•••	•••	•••	•••	251,837
	Charlie Bataka	•••	•••	•••	***	8,938
	Cheviot Estate	•••	•••	•••	•••	0,000
	Departmental Public Works					12,933
	1 n - 3 - 4 - 5	•••	•••	•••	•••	315,791
	Lighthouses, Harbour Works, and Harbour Defe	ences	•••	•••	•••	6,517
	[Daniel - 1 1 2 2 2 2 2 2 2 2			•••	•••	15,907
	Lac is first post of t	•••	•••	•••	•••	37,651
4	1 5 4 5 4 5 5 5 5	•••	•••	•••	•••	673
		•••	•••	•••	•••	176,346
	Change and European of poising Loans	•••	•••	•••	•••	
	Charges and Expenses of raising Loans	•••	•••	•••	•••	1,460
	Debentures redeemed and Advances repaid	•••	•••	•••	•••	500,000
	,				,	
	ma					0.0/0.140
	TOTAL	***	•••	•••	•••	2,246,142

⁽a) Exclusive of the sums paid over to local bodies, and expended on roads to open up Crown Lands.

No. 13.—TOTAL AMOUNT of PUBLIC DEBT outstanding on the 31st March, 1901, with the RATES of INTEREST payable thereon.

			,,,,,,,,,,,,,,,,,,,,,,,,,,,,,,,,,,,,,,,	
	NATURE,		RATE OF INTEREST.	AMOUNT OF DEBT OUTSTANDING ON 31ST MARCH, 1901.
i.	Funded Debt: Debentures and Stock outstanding """""""""""""""""""""""""""""""""""		Per cent, Nil 21 3 31 4 4 42 5 6	£ (a) 430 19,000 6,148,810 10,689,203 349,000 31,615,602 52,900 660,300 56,000
	Unfunded Dobt: Treasury Bills		Not stated	700,000 · ·
	Amount of Sinking Fund for Reduction	n of Debt	–	1,033,494

⁽a) Debentures that have matured, but that have not been presented for payment,

No. 14.—RECEIPTS and EXPENDITURE of COUNTIES, BOROUGHS, and ROAD and TOWN DISTRICTS during the Year ended 31st March, 1901.

REVENUE AND RECEIPTS.	Amount.	Expenditure.	AMOUNT.
COUNTIES (OUTSIDE ROAD DISTRICTS): Rates	£ 220,927	COUNTIES (OUTSIDE ROAD DISTRICTS): Public Works	£ 387,209
Rents, Tolls, Licences, &c. ·	· 47,898	Charitable Aid, Hospitals, &c Management	36,253 48,977
Receipts, not Revenue	149,631	Grants to Road, Town, or River Boards.	7,969
From Government (a)	418,456 111,857	Other Expenditure	59,164
TOTAL	530,313	TOTAL	539,572

⁽a) Including Gold Fields Revenue and Duty collected by the Government and paid over to the Local Authorities. See Table No. 11.



RECEIPTS and EXPENDITURE of COUNTIES, BOROUGHS, and ROAD and TOWN DISTRICTS during the Year ended 31st March, 1901—continued.

REVENUE AND RECEIP	TS.	AMOUNT.	Expenditure.	Amount.
BOROUGHS: Rates		 £ 332,135 255,283 587,418 395,581 982,999 17,402 1,000,401	BOROUGHS: Public Works Charitable Aid, Hospitals, &c Management Other Expenditure	£ 461,163 27,372 55,784 354,970
ROAD AND TOWN DISTRICTS: County Council Grant Rates Rents, Tolls, Licences, &c.	 	 8,528 107,921 20,930 137,379	ROAD AND TÓWN DISTRICTS: Public Works Charitable Aid, Hospitals, &c Management	133,093 8,252 17,779
Receipts, not Revenue TOTAL From Government (a) TOTAL		 20,308 157,687 32,655 190,342	Other Expenditure TOTAL	32,844

⁽a) Including Gold Fields Revenue and Duty collected by the Government and paid over to the Local Authorities. See Table No. 11.

No. 15.—RECEIPTS and EXPENDITURE of HARBOUR BOARDS during the Year ended 31st December, 1900, and of RIVER, WATER SUPPLY, and DRAINAGE BOARDS during the Year ended 31st March, 1901.

REVENUE AND RECEIPTS.	1900.	Expenditure,	1900.
HARBOUR BOARDS:	£	Harbour Boards :	£
From Government	6,389 372,381 38,104 41,731	Expenditure out of Loan (a) Public Works and Maintenance Pilot and Harbour Master's Departments. Office Expenses	146,155 120,436 31,116 12,835
Paris In In	458,605	Other Expenditure	261,235
Receipts, not Revenue	241,852 	Тотаь	571,777
103.12	1900-1.		1900-1
RIVER, WATER SUPPLY, AND DRAIN- AGE BOARDS (b):	£	RIVER, WATER SUPPLY, AND DRAIN- AGE BOARDS (b):	£
From Government	482 84,986 4,297	Public Works Management Other Expenditure	17,553 3,010 27,402
	39,715		
Receipts, not Revenue	18,166		A.
Тотаь	57,881	Тотаћ	47,965

⁽a) For the most part upon Public Works,
(b) The figures for the Christchurch Drainage Board are for the calendar year 1900.

кз

No. 16.—Amount of Debts incurred by various Local Bodies outstanding on 31st March, 1900; and Total Value of Rateable Property in Boroughs, Counties, and Road and Town Districts, &c., on that date (so far as can be stated).

						LOANS OUT- STANDING (a) ON 31ST MARCH.	VALUE OF RATE- ABLE PROPERTY ON 31ST MARON,
Counties						 £ 6,714	<u> </u>
Boroughs	•••	•••	•••	•••	•••	 3,251,817	Not stated.
Town Districts	•••	•••	•••	•••	•••	 609	Not stated.
Road Boards			•••	•••	•••	 3,728	}
Drainage Boards : Christchurch			•••			 (b) 200,000	(c) 7,359,501
Other		•••	•••	•••		 _	(d) 1,082,055
Water Supply Boa	rd		•••	•••	•••	 21,200	787,596
River Boards		•••	•••			 43,670	2,680,595
Harbour Boards	•••	•••	•••		•••	 (b) 4,035,331	Not stated.

No. 17.-Number and Tonnage of British and Foreign Vessels Entered and Cleared in each of the Years 1898, 1899, and 1900.

					ENTI	ERED.		•			OLEA	RED.		
Y	EARS.		Brit	rish.	Form	eign.	To	rai,	Barr	rish.	Fore	ign.	To	ran
			Vessels.	Tons.	Vessels.	Tons.	Vessels.	Tons.	Vessels.	Tons.	Vessels.	Tons.	Vessels,	Tons.
1898			551	698,905	69	66,350	620	765,255	553	699,252	69	66,541	622	765,793
1899	•••		537	743,532	72	67,651	609	811,183	531	741,661	73	66,205	601	807,866
1900	•••	•••	549	785,183	67	69,449	616	854,632	546	756,677	67	68,598	613	825,275

No. 18.—Number and Tonnage of Sailing and Steam Vessels of each Nation Entered and Cleared during the Year 1900.

			ENTE	ERED.			OLEARED.							
NATIONALITY OF Vessels.	SAIL	ING.	STE	AM.	To.	PAT.	Saii	JNG.	Ste	AM.	Total.			
	Vessels.	Tons.	Vessels.	Tons,	Vessels.	Tons.	Vessels.	Tons.	Vessels.	Tons.	Vessels.	Tons.		
British: United Kingdom Colonial	41 157	46,181 48,024	115 236	346,483 344,495		392,664 392,519	46 166	54,363 51,844	103 231	313,878 336,592		368,241 388,436		
Russian	1	1,282	_	_	1	1,282	1	1,282	_		1	1,282		
Swedish	8	4,312	_	_	8	4,312	9	5,708	-	-	9	5,708		
Norwegian	21	11,785	_	_	21	11,785	19	9,673	_	_	19	9,673		
Danish	2	955	_		2	955	4	2,114	_	-	4	2,114		
German	4	4,972	_	_	4	4,972	ő	6,545	_	-	5	6,545		
French	1	1,562	1	762	2	2,324		-	1	762	1	762		
Italian	-4	3,994	_	_	4	3,991	3	2,695	-		3	2,695		
American	4	2,801	19	36,841	23	39,642	. 4	2,795	19	36,841	23	39,636		
Other "	2	183	-	_	2	183	2	183	_	_	2	183		
Total	245	126,051	371	728,581	616	854,632	259	137,202	354	688,073	613	825,275		

 ⁽a) Exclusive of loans repayable to the General Government, amounting to £902,769.
 (b) Loans outstanding on 31st December, 1900.
 (c) Approximate only.
 (d) Exclusive of the rateable value of the Upper Plains Irrigation District, for which no return was received.

No. 19.—NUMBER and TONNAGE of BRITISH and FOREIGN VESSELS ENTERED and CLEARED from and to each COUNTRY, with CARGOES and in BALLAST, during the Year 1900.

		With C	ARGOES.			In Ba	LLAST.		Wrrn (Cargoes .	and in B.	Allast,
COUNTRIES FROM AND TO WHICH ENTERED	Brit	risu.	Fore	IGN.	Brit	ısıı.	Fore	ign.	BRI	risu.	Fore	ign.
and Cleared.	Vessels.	Tons.	Vessels.	Tons.	Vessels.	Tons.	Vessels.	Tons.	Vessels.	Tons.	Vessels.	Tons.
						ENTE	RED.					
United Kingdom	79	224,023	-	_	4	1,129	_		. 83	225,152	_	-
British Possessions: Cape Colony Natal India South Australia Victoria New South Wales Queensland Tasmania Fiji Other Pacific Islands (a) United States Other Foreign Countries TOTALS OF BRITISH AND OF FOREIGN	3 7 43 246 4 16 30 6	7,226 4,467 79,374 254,390 1,176 5,891 1,764 26,925 50,701 685,750	2 1 20 1 1 - 5 3 3 18 1	1,590 1,165 23,444 546 231 3,793 3,042 1,745 20,252 993	12 3 1 16 7 — 2 — 2 — 3 — 54	21,227 6,545 2,085 	10 -1 -2 -1 -1 -1 -1 -1	7,446 512 2,582 — 851 329 — 509 — 419	12 3 4 7 47 262 11 16 6 30 8 — 38 25 3	21,227 6,545 9,311 4,467 84,221 296,464 13,514 5,891 29,823 5,211 ———————————————————————————————————	10 1 -4 1 20 1 2 -6 3 4 13 2	7,446 512 - 1,165 23,444 546 1,082 4,122 3,042 2,254 20,252 1,412
TOTAL { Vessels Tons		742	545 2,551			112,	71 081			85	616 1,632	
	Ì					OLEA	RED.					
United Kingdom	104	279,555	10	11,143	_	_	-	_	104	279,555	10	11,143
British Possessions: Cape Colony Natal India South Australia Victoria New South Wales Queensland Tasmania Other Pacific Islands (a) United States TOTALS OF BRITISH AND OF FOREIGN	6 16 7 91 219 5 3 20 5 7	10,726 29,592 2,390 113,386 228,507 861 18,905 3,139 24,449 9,956	4 1 20 -1 -2 8 14	3,558 547 231 22,052 231 1,000 3,407 22,185	1 22 1 2 2 1 2 2 1 1 1 1 1 1 1 1 1 1 1	287 31,846 569 441 — 1,934 —		1,638 	37	29,592 2,890 113,673 259,858 1,430 1,075 18,905 3,139 26,388 9,956	1 22 -1 1 1 4 9 14 67	3,558 547 — 231 23,690 281 486 2,546 3,981 22,185
Total Vessels		786	580 6,454			38	33 ,821			82	618 5,275	

⁽a) Excluding British Possessions.

No. 20.—NUMBER and TONNAGE of VESSELS ENTERED and CLEARED at each PORT, with CARGOES and in BALLAST, during the Year 1900.

				ENTE	RED.		~ <u> </u>			OLEA	RED.		
Ports.		With C	ARGOES.	In Bai	LLAST.	Тот	ral.	With C	Argoes.	In Bai	LLAST.	Ton	TAL.
		Vessels.	Tons.	Vessels.	Tons.	Vessels.	Tons.	Vessels.	Tons.	Vessels.	Tons.	Vessels.	Tons.
Auckland		218	314,601	5	8,828	223	323,429	198	206,871	10	15,394	208	222,265
Bluff Harbour .		54	90,183	7	11,824	61	102,007	58	111,414	5	5,378	63	116,792
Dunedin	'	51	76,447	2	4,819	53	81,266	6	8,592	10	10,908	16	19,500
Kaipara		8	2,042	8	4,457	16	6,499	104	38,808	_	-	104	38,808
Lyttelton		49	50,089	13	17,544	62	67,633	47	104,297	1	287	48	104,584
Napier		18	4,922	3	11,504	21	16,426	15	6,209	-	_	15	6,209
Nelson		4	3,048	_	_	4	3,048	-	_	_	_	_	-
Oamaru		2	426	7	14,915	9	15,341	2	2,412	_	_	2	2,412
Poverty Bay .		5	937	1	1,498	6	2,435	4	4,289	_	-	4	4,289
Timaru		5	4,161	7	9,019	12	13,180	20	24,856	_	-	26	24,856
Wellington		114	192,800	10	21,074	124	213,874	109	271,294	5	6,209	114	277,603
Westport		4	655	8	6,599	12	7,254	10	6,360	1	486	11.	6,846
Other Ports	•••	13	2,240	_	_	13	2,240	7	1,052	1	159	8	1,211
TOTAL	•••	545	742,551	71	112,081	616	854,632	580	786,454	33	38,821	613	823,275

No. 21.—Number and Tonnage of Sailing and Steam Vessels engaged in the Coasting Trade, Entered and Cleared, in each of the Years 1898, 1899, and 1900.

			ENTI	ERED.					OLE	ARED.		
	Sali	ING.	STI	EAM.	To	TAL.	SAII	ING.	ST	EAM.	• То	TAL.
	Vessels.	Tons.	Vessels.	Tons.	Vessels.	Tons.	Vessels.	Tons.	Vessels.	Tons.	Vessels.	Tons.
	4,841	297,329	15,053	5,598,449	19,894	5,895,778	4,683	301,896	15,074	5,599,538	19,757	5,901,434
•••	4,952	326,883	16,402	6,306,051	21,354	6,632,934	4,954	329,400	16,333	6,313,507	21,292	6,612,917
•••	4,535	300,376	16,894	6,571,977	20,929	6,872,953	4,562	300,480	16,300	6,570,175	20,862	6,870,655
	•••	Vessels.	4,841 297,329	SAILING. STI Vessels. Vessels. Vessels. 1,841 297,329 15,053 16,402	Vessels. Tons. Vessels. Tons. 1,841 297,329 15,053 5,598,449 16,402 6,306,051	SAILING. STEAM, TO Vessels. Tons. Vessels. Tons. Vessels. 1,841 297,329 15,053 5,598,449 19,894 4,952 326,833 16,402 6,306,051 21,354	SAILING. STEAM. TOTAL.	SAILING. STEAM. TOTAL. SAIL Vessels. Tons. Vessels. Tons. Vessels. Tons. Vessels. 1,841 297,329 15,053 5,598,449 19,894 5,895,778 4,683 4,952 326,883 16,402 6,306,051 21,354 6,632,934 4,954	SAILING. STEAM. TOTAL. SAILING. Vessels. Tons. Vessels. Tons. Vessels. Tons. Vessels. Tons. 4,841 297,329 15,053 5,598,449 19,894 5,895,778 4,683 301,896 4,952 326,883 16,402 6,306,051 21,854 6,632,934 4,954 329,400	SAILING. STEAM, TOTAL. SAILING. ST. Vessels. Tons. Vessels. Tons. Vessels. Tons. Vessels. Tons. Vessels. 1,841 297,329 15,053 5,598,449 19,894 5,895,778 4,683 301,896 15,074 1,952 326,883 16,402 6,300,051 21,354 6,632,934 4,954 329,400 16,333	SAILING. STEAM. TOTAL. SAILING. STEAM. Vessels. Tons. Vessels. Tons. Vessels. Tons. Vessels. Tons. Vessels. Tons. 1,841 297,329 15,053 5,598,449 19,894 5,895,778 4,683 301,896 15,074 5,599,538 16,402 6,300,051 21,354 6,632,934 4,954 329,400 16,333 6,318,507.	SAILING. STEAM. TOTAL. SAILING. STEAM. TO- Vessels. Tons. Vessels. Tons. Vessels. Tons. Vessels. Tons. Vessels. 1,841 297,329 15,053 5,598,449 19,894 5,895,778 4,683 301,896 15,074 5,599,538 19,757 1,952 326,883 16,402 6,306,051 21,354 6,692,934 4,954 329,400 16,333 6,813,507. 21,292

No. 22.—Number and Tonnage of Sailing and Steam Vessels engaged in the Coasting Trade, Entered and Cleared at each Port, in the Year 1900.

			ENT	PERED.					CLE	ARED.		
Ports.	SAI	LING.	ST	EAM.	To	OTAL.	SAI	LING.	ST	EAM.	To	YTAI.,
	Vessels.	Tons.	Vessels.	Tons.	Vessels.	Tons.	Vessels.	Tons.	Vessels.	Tons.	Vessels	Tons.
Auckland	2,294	103,923	3,786	588,699	6,080	692,622	. 2,325	96,266	3,745	665,099	6,070	761,36
Dunedin	44	12,335	425	437,314	469	449,649	68	27,053	443	487,959	511	515,01
Foxțon	5	265	147	17,745	152	18,010	5	265	147	17,745	152	18,01
Greymouth	20	2,807	600	196,225	620	199,032	21	1,922	602	198,291	623	200,21
Invércargill and Bluff Harbour.	32	3,722	257	168,711	288	172,433	34	4,922	247	177,450	281	182,37
Kaipara	180	34,935	52	13,839	232	48,822	94	12,843	33	1,959	127	14,80
Lyttelton	174	21,515	1,182	1,094,979	1,356	1,216,494	181	22,709	1,179	1,048,836	1,360	! 1,071,54
Mongonui	27	2,732	116	20,893	143	23,626	27	2,732	116	20,894	143	23,62
Napier	7	1,627	614	438,426	621	440,053	8	1,149	614	439,491	622	440,64
Nelson	295	5,160	1,096	221,345	1,491	227,505	400	9,285	1,095	221,942	1,495	231,22
New Plymouth	1	64	402	172,957	403	173,021	1	64	402	172,957	403	173,02
Oamaru	2	1,241	144	119,146	146	120,387	3	547	150	132,769	153	133,31
Onehùnga	28	4,996	394.	110,422	422	115,418	28	4,996	396	110,274	424	115,27
Pieton	12	802	598	251,290	610	252,092	13	1,019	600	251,572	613	252,59
Peverty Bay	84	8,448	347	342,909	431	351,357	85	10,041	348	340,342	433	350,38
Russell	33	1,398	142	37,947	175	39,345	33	1,398	142	37,947	175	39,34
Tauranga	_	_	85	26,180	85	26,180	_	_	85	26,180	85	26,18
Thames	330	16,348	767	117,010	1,097	133,358	330	16,348	770	117,372	1,100	133,72
Timaru	33	11,482	218	241,555	251	253,037	\$0	6,903	215	236,437	245	243,34
Wairau	4	132	290	14,745	294	14,877	4	132	290	14,745	294	14,87
Waitara	21	1,360	158	43,273	179	44,633	19	1,230	157	43,20£	176	44,43
innagueW	13	1,033	475	111,303	488	112,836	18	1,922	477	115,888	495	117,81
Wellington	62	18,284	2,366	1,332,111	2,428	1,350,395	95	31,738	2,326	1,236,617	2,421	1,268,35
Westport	11	1,518	928	334,482	939	330,000	15	1,599	928	335,810	943	337,40
Whangarei	644	34,134	402	58,178	1,046	92,312	614	34,134	402	58,178	1,046	92,31
Whangaroa	57	5,684	155	39,693	212	45,377	58	5,860	155	39,693	213	45,57
Other Ports	23	3,383	248	20,599	271	23,982	23	3,383	236	20,524	259	23,90
Total	4,535	300,376	16,391	6,571,977	20,929	6,872,353	4,562	300,480	10,300	6,570,175	20,862	6,870,65

No 23.—Number and Net Tonnage of Sailing and Steam Vessels added to and deducted from the Register during the Year 1900, and of those remaining on the Register on the 31st December, 1900.

				An	рер то т	HE REGISTA	m. ,	DEDUÖT	ED FROM	REMAINING ON		
				Now 1	essels.	To	tal.	THE RE	GISTER.	THE REGISTER.		
				Vessels.	Tone,	Vessels.	Tons.	Vessels,	Tons.	Vessels.	Tons.	
Sailing Vess Steamers	els	•••	•••	2	214 1,208	10	2,532 5,546	19	1,088	301 219	42,197	
LATOT			···	10	1,422	25	8,078	27	1,818 	520	56,498 98,695	

11541-1

No. 24.—TOTAL VALUE of the IMPORTS and EXPORTS of MERCHANDISE and of BULLION and SPECIE, distinguishing the EXPORTS of DOMESTIC and other PRODUCE, in each of the Years 1898, 1899, and 1900.

				Імровта,	`	Exports.						
	Yra	ns.		IMPORTS.		Merch	andise.	Bullion a	nd Specie.			
			Merchandise.	Bullion and Specie.	Total.	Produce of New Zealand.	Produce of other Countries.	Produce of New Zealand.	Produce of other Countries.	Total.		
			£	£	£	£	£	£	£	£		
	1898	•••	8,212,143	18,457	8,230,600	9,211,190	124,850	1,113,798	68,117	. 10,517,955		
	1899,	•••	8,615,076	124,557	8,739,633	10,245,722	123,617	1,554,018	14,978	(a)11,938,335		
1	1900	•••	10,208,453	437,643	10,646,096	11,576,768	167,943	1,478,481	22,969	(a)13,246,161		

⁽a) Exclusive of the value of horses, forage, &c. shipped to South Africa in connection with the Boer War.

No. 25.—VALUE of the IMPORTS and EXPORTS (including BULLION and SPECIE) at the several Ports during the Year 1900.

		Ports.					Imports.	Exports.
Auckland	•••	•••	•••	•••	•••		£. 2,617, 5 29	£ 2,068,361
New Plymouth	and W	nitara		•••			67,338	503,921
Wellington	•••	•••		•••	•••		2,767,066	2,345,395
Napier	•••	•••		•••			209,418	770,159
Nelson	•.•	•••		•••	•••		140,514	58,303
Lyttelton and C	hristch	urch		٠	•••		1,770,709	2,522,912
Dunedin	•••			٠			2,158,177	1,478,071
Invercargill and	d Bluff	Harbo	ur	`	•••		288,170	741,750
Hokitika	•••	•••	•••	٠	•••		12,693	25,475
Greymouth	•••	•••	•••	•••	•••		69,460	255,885
Oamaru		***		•••		٠.	47,559	324,616
Kaipara		•••	•••	•••	•••		7,883	144,680
Poverty Bay	•••	•••	•••	•••	•••		49,278	450,125
Wanganui	•••	•••	•••	•••	•••		145,267	386,960
Wairau and Pic	ton	•••	•••	•••	•••		17,583	141,039
Westport	•••	•••	•••	•••	•••		37,750	45,897
Timaru	•••	•••	•••	•••	•••		143,090	932,949
Patea		•••	•••	•••	•••	•••	15,561	37,717
Tauranga	•••	•••	•••	•••			3,639	646
Parcels Post	•••	•••	•••	•••	•••		87,662	11,800
	Ţ0	TAL	•••	•••	•••		10,646,096	13,246,161

No. 26.—Total Value of Imports and Exports (including Bullion and Specie) from and to each Country, distinguishing the Exports of Domestic and Other Produce, luring the Year 1900.

					Exports.			
Counte	HES.				Imports.	Produce of New Zealand.	TOTAL.	
United Kingdom				<i>.</i>	£ 6,504,484	£ 10,238,461	£ 20,881	£ 10,259,342
British Possessions:				ĺ				
Cape Colony	•••	•••	•••	•••	487	116,536	2,686	(b)119,222
Natal	•••	•••	•••		15	286,085	112	(b)286,197
India	•••	•••	•••	•••	258,552	8,824	364	9,188
Ceylon	•••	•••	•••	•••	123,333	228	<u> </u>	228
Singapore	•••	•••	*** *	•••	26,292	118		118
Hong Kong Western Australia	•••	•••	•••	•••	20,953 2,811	12,911 59,627	264	13,577 59,891
South Australia	•••	•••	•••	••••	29,116	28,446	453	28,899
372 - L 2 1	•••	•••	•••	•••	552,013	491,380	22,851	514,231
· New South Wales	•••	•••	•••	•••	1,052,792	1,124,217	68,353	1,192,570
A 11.1	•••	•••	•••	•••	99,050	34,549	799	35,348
Tasmania	•••	•••	•••	•	41.196	22,551	5,092	27,643
13121	•••	•••	•••		364,510	34,745	8,811	43,589
Malden Island	•••	•••	•••	•••	12,665	72	168	240
Dominion of Canada	•••	•••	•••	••	41,165	287		287
Other	•••	•••	•••		422	631	921	1,552
,	•••	• •••		•••				
TOTAL BRIT	вн Ро	SSESS!	8KO	•••	2,625,372	2,221,207	111,573	2,332,780
Sweden	•••		,		10,101	5	500	505
Germany	•••	•••	•••	•••	182,074	22,741	1,445	24,186
Holland	•••	•••	•••	•••	. 17,130	869	_	869
Belgium	•••	•••	•••	•••	49,295	222	– ,	222
France	•••	•••	•••	•••	26,326	15,592	9	15,601
Italy	•••	•••	•••	•••	6,975	11	_	11
Greece	•••	•••	•••	•••	15,653	I	. –	- 6
Asia Minor	•••	•••	•••	•••	20,725	6	_	
Japan Philippine Islands	•••	•••	•••	•••	43,404	5,007		5,007
T 10 T 1 C 1	•••	•••	•••	•••	12,474 61,025	83,902	54,385	138,287
Trutted Obstacl	•••	•••	•••	•••	1,061,873	456,677	2,119	458,796
Other Foreign Countries	•••	•••	•••	•••	9,185	10,549	2,110	10,549
omer Loteikir conntries	•••	•••	•••	•••	9,100	10,010	<u> </u>	10,013
TOTAL	•••	•••	•••		10,616,096	13,055,249	190,912	(b)13,246,161

⁽a) Exclusive of the value of horses, forage, &c., shipped to South Africa in connection with the Boer War.

No. 27.—QUANTITIES and VALUE of PRINCIPAL ARTICLES (including Bullion and Specie) Imported from various Countries during the Year 1900.

Victoria	Quantities. Valu	Quantitie	ARTICLES, AND. COUNTRIES WHENCE IMPORTED.	Value.	Quantities.	ARTIOLES, AND COUNTRIES WHENCE IMPORTED.
Apparel and Slops: United Kingdom	452,403 116,0 49,502 12,5 39,776 9,1 183	452,403 49,502 39,776 188	Corn Saoks: India Viotoria New South Wales Queensland	28,312 2,863 5,097 8,121 1,661 1,266		United Kingdom Victoria New South Wales Germany United States Other Foreign Countries
United Kingdom 418,539 Bark for Tanning: Tons. Victoria 4,752 United Kingdom 40 Germany 2,798 South Australia 573 Bolgium 9,706 Now South Wales 103 United States 2,463 Tasmania 1;168				·	· · · · · · · · · · · · · · · · · · ·	Annaral and Glong.
	40 573 2,541 -103 5,3 5,3 21,0	578 2,541	United Kingdom South Australia Victoria Now South Wales	8,267 4,752 2,798 10,854 9,706	· II	United Kingdom Victoria New South Wales Germany Bolgium United States
7 Total 4,425 Total 4,425	4,425 36,0	4,428	Total	451,879	· . —	· Total

House of Commons Parliamentary Papers Online. Copyright (c) 2005 ProQuest Information and Learning Company. All rights reserved.

QUANTITIES and VALUE of PRINCIPAL ARTICLES (including Bullion and Specie) Imported from various Countries during the Year 1900—continued.

ARTICLES, AND COUNTRIES WHENCE IMPORTED,	Quantities.	Value.	ARTICLES, AND COUNTRIES WHENCE IMPORTED.	Quantities.	Value.
Beer:	Gallons.	£	China, Porcelain, and Parianware:		£
United Kingdom Australia	158,427 7,483	31,543 1,761	United Kingdom	_	14,720
Germany	1,294	220	Germany	-	2,032
United States	4,565	772	Other Countries		876
Total	171,769	34,296	Total		17,628
Bicycles and Tricycles, and parts thereof: United Kingdom	_	48,303	Coal: New South Wales Other Countries	Tons. 124,011 22	120,379 27
Victoria New South Wales Dominion of Canada	=	29,141 7,136 8,038	Total	124,033	120,406
United States Other Countries Total		25,578 449 118,645	Coke: All Countries	Tons. 963	2,451
Total					
Books: United Kingdom Victoria	=	101,835 20,207	Cocoa Beans: All Countries	Lbs. 172,132	6,511
New South Wales United States Other Countries	=	9,112 5,296 441	Cocoa and Chocolate: United Kingdom New South Wales	Lbs. 274,973 22,689	26,361 2,897
Total	-	136,891	Holland Other Countries	70,262 10,994	9,427 910
Boots and Shoes:	Doz, Prs.		Total	378,918	39,595
United Kingdom Victoria	69,935 2,331	129,521 5,894			
New South Wales	3,073	7,945	Confectionery (including		
Germany United States	1,434 11,211	2,298 46,807	Fancy Chocolate): United Kingdom	/	23,905
Other Countries	795	2,346	United States	- 1	2,415 923
Total	88,779	194,811	Total		27,243
Candles: United Kingdom Other Countries	Lbs. 1,588,108 21,013	30,030 628	Cotton Piece Goods : Calico, White and Grey :		
m	1,609,121	30,658	United Kingdom Other Countries	= 1	143,359 3,772
Total	1,005,121	30,000	Total		147,131
Canvas: United Kingdom		26,692			
United States		7,429	Shirtings:		51,058
Other Countries		1,283	United Kingdom Other Countries		1,400
Total	_	85,404	Total	-	52,458
Carpeting and Drugget-			Other:		000.07
ing: United Kingdom	'	39,609	United Kingdom New South Wales		289,961 4,308
Other Countries	_	1,169	Dominion of Canada	_	9,565
Total	-	40,778	United States Other Countries	=	7,617 3,567
Carriages and Carts (in-			Total		315,018
oluding materials):		23,367	Cutlour.		
New South Wales	=	6,005	Cutlery: United Kingdom	-	21,634
United States Other Countries	=	13,447 1,259	Other Countries		1,455
Total		44,078	Total	_	23,089
		 	Drapery (u) :		1.
Cement:	Barrels,		United Kingdom	1 = 1	435,8:10 3,194
United Kingdom	77,162	36,753	Victoria New South Wales	=	3,528
Other Countries	4,072	1,995	Other Countries		5,737

⁽a) Inclusive of lace, ribbons, crape, and tailors' trimmings.

QUANTITIES and VALUE of PRINCIPAL ARTICLES (including BULLION and SPECIE) IMPORTED from VARIOUS COUNTRIES during the Year 1900—continued.

ARTICLES, AND COUNTRIES WHENCE IMPORTED.	Quantities.	Value,	Articles, and Countries whence Imported.	Quantities.	Value.
Drugs, Chemicals, and Druggists' Wares: Cram of Tartar: United Kingdom Victoria New South Wales Belgium France United States Total	Lbs. 273,186 58,408 63,867 3,360 276,806 14,000 689,627	£ 10,353 2,186 2,490 127 10,207 518 25,881	Fruit: Dried: Currants and Raisins: United Kingdom Victoria New South Wales Greece Asia Minor United States Other Countries Total	1,479,385 684,866 654,896 998,828 1,052,014 127,617 106,991 5,104,297	£ 17,896 11,624 10,344 15,538 18,697 3,475 1,782
Cyanide of Potassium: United Kingdom Victoria Now South Wales Germany Total	Cwts. 4,545121 393 50 5,109	27,195 752 2,462 294 30,703	Fresh (a): Victoria	1113111	11,461 27,305 5,954 34,087 33,463 3,338 861
Other (including Patent Medicines): United Kingdom Victoria New South Wales Dominion of Canada United States Other Countries Total		87,991 7,594 31,330 1,978 22,440 3,195	Furniture and Upholstery: United Kingdom	 	20,424 2,101 2,219 8,402 16,299 2,198
Sheep Dip: United Kingdom Other Countries Total	=	24,513 541 25,054	Total Glass and Glassware : Bottles, Empty : United Kingdom Victoria New South Wales	=	17,195 1,955 10,319
Dynamite and Blasting Powder (including Lithofracteur and Cor- dite): United Kingdom New South Wales	_	36,458 807	Germany United States Other Countries Total	- - -	1,719 2,638 102 33,928
Total		37,265	Other Glass and Glassware: United Kingdom Victoria New South Wales	=	55,128 3,184 2,590
Earthenware: United Kingdom Other Countries Total	=	47,732 8,281 51,013	Germany Belgium United States Other Countries	=	5,237 3,287 8,367 126
Fanoy Goods:			Total	-	77,919
United Kingdom Victoria New South Wales Germany Japan United States Other Countries	- - - - - - - - - - - - - - - - - - -	89,706 2,279 5,740 16,271 6,158 8,112 1,073	Grain, Rice: India	Civts. 4,908 11,170 5,772 10,689 4,917 25,470	2,918 4,932 3,794 7,659 3,656 17,768
Total	_	128,339	Total	63,146	40,843
Fish, Potted and Preserved: United Kingdom Australia British Columbia United States Other Countries	Lbs. 585,482 154,285 146,651 251,274 29,768	14,049 3,889 3,500 6,272 1,089	Haberdashery (b): United Kingdom Victoria New South Wales United States Other Countries	- - -	97,687 2,063 3,565 1,104 1,032
Ţotal	1,167,460	28,799	Total		105,401

 ⁽a) Exclusive of Lemon and Orange Peel in brine, Fresh Fruits preserved in sulphurous acid, and pulp.
 (b) Inclusive of buttons and sowing cottons.

QUANTITIES and VALUE of PRINCIPAL ARTICLES (including Bullion and Specie) Imported from Various Countries during the Year 1900—continued.

ARTICLES, AND COUNTRIES WHENCE IMPORTED.	Quantities.	Value.	ARTICLES, AND COUNTRIES WHENCE IMPORTED.	Quantities.	Value.
Hardware, Hollow-ware, and Ironmongery (a): United Kingdom Victoria New South Wales Germany United States Other Countries	 	£ 217,936 2,854 5,639 7,074 46,078 609 280,190	Iron and Steel—cont. Fencing Wire (including Barbed Wire): United Kingdom Belgium United Stetes Other Countries	Tons. 2,166 134 4,745 137 7,182	£ 28,189 1,720 59,581 1,921
Hats and Caps: United Kingdom Other Countries Total		64,616 2,183 66,799	Wire Netting:	=	20,765 1,212 2,127 24,104
Hosiery: United Kingdom New South Wales Germany Other Countries		100,804 970 1,080 437	Galranized: Corrugated Sheet: United Kingdom New South Wales Total	Cwts. 227,821 41 227,862	212,731 40 212,771
Total Iron and Steel: In Pig:	Tons.	103,291	Plain Sheet: United Kingdom Other Countries Total	Cwts. 42,615 473 43,088	41,213 497 41,710
United Kingdom Australia United States Total	7,948 613 .665	41,749 3,588 3,133 48,467	Railway Plant: Locomotices: United Kingdom	· No.	1,300
Bar, Bolt, and Rod: United Kingdom Victoria New South Wales Belgium United States	183 345 333	174,556 1,307 3,291 2,471 3,734	Rails: United-Kingdom United States Other Countries Total	Tons. 10,821 625 203 11,649	89,392 5,581 1,853 96,826
Other Countries Total		185,806	Other Railway Plant: United Kingdom New South Wales Other Countries	· =	72,255 9,315 896
Hoop (not Galvanized): United Kingdom Other Countries Total	30	19,471 398 19,864	Jewellery: United Kingdom Other Countries	· _	20,825 2,288 23,113
Pipes and Filtings: United Kingdom Victoria Now South Wales United States Other Foreign Countries Total	86 341 2,649 6	75,096 1,518 6,025 22,658 198	Kapok (Cotton Down): Victoria New South Wales Other British Possessions	Civts. 1,166 2,500 547	3,590 7,663 1,482
Plate and Sheet (not Gal vanized): United Kingdom Now South Wales Belgium Other Countries	Tons. 7,896 224 249 152	75,669 8,190 2,632 1,857	Total Lead, in pigs, bars, pipes, and sheet: United Kingdom Victoria New South Wales United States	4,218	3,153 2,078 21,368 40 26,639

⁽a) See also "Tools and Agricultural Implements."

QUANTITIES and VALUE of PRINCIPAL ARTICLES (including Bullion and Specie) Imported from various Countries during the Year 1900—continued.

Articles, and Countries whence Imported.	Quantities,	Value.	Articles, and Countries whenge Imported.	Quantities.	Value.
Leather, except Chamois (not Manufactured): United Kingdom Victoria New South Wales United States Other Countries	<i>Ibs.</i> 326,302 118,010 52,739 115,087 7,713	£ 41,290 14,039 5,471 17,615 1,481	Machinery—cont. Refrigerating: United Kingdom New South Wales Other Countries Total	## E	£ 20,765 2,690 514 23,969
Total	619,851	79,896	Other machinery (excluding		
Linen Manufactures: United Kingdom India Other Countries Total	 	78,392 3,628 1,186 83,206	Locomotives and parts therwof): United Kingdom Victoria New South Wales United States Other Countries	· _	127,682 4,870 16,429 19,268 1,121
Machinery: Agricultural (including Ploughs and Harrows): United Kingdom Victoria New South Wales Dominion of Canada United States Other Countries		21,074 1,357 1,123 9,012 41,391 24 73,981	Machines: Sewing and Knitting: United Kingdom New South Wales Germany United States Other Countries	No. 748 719 453 1,365 7,132 292	6,353 3,000 1,674 4,003 21,617 782 37,429
Dairying: United Kingdom Victoria New South Wales Sweden United States Other Countries Total		9,557 3,208 1,712 9,708 4,486 696	Manures of all kinds: United Kingdom India New South Wales Queensland Malden Island Germany South Sea Islands Other Countries	- - - - - - -	26,067 7,979 38,961 7,590 12,665 6,349 10,278 2,398
Dredging: United States	=	25,817 42,033 4,423 2,175	Total Millinery: United Kingdom Other Countries Total		112,287 42,170 1,143 43,313
Electria: United Kingdom Now South Wales United States Other Countries Total		74,465 37,942 5,784 2,797 1,997 48,520	Musical Instruments (in- oluding Materials for): United Kingdom		35,575 2,239 51,660 8,489 1,111
Mining: United Kingdom Western Australia Victoria Now South Wales Germany United States Total		86,717 2,365 1,940 2,878 1,609 11,969	Nails: United Kingdom Gormany Belgium United States Other Countries	Civts. 19,449 4,010 9,142 35,955 772 69,928	14,933 2,962 5,916 23,064 1,175
Printing: United Kingdom United States Other Countries Total	·	14,054 7,158 1,575 22,787	Oil: Kerosene: United States Other Countries Total	Gallons. 2,726,856 70,915 2,797,771	106,283 8,280 109,618

QUANTITIES and VALUE of PRINCIPAL ARTICLES (including Bullion and Specie) Imported from various Countries during the Year 1900—continued.

	1		II		
Articles, and Countries whence Imported.	Quantities.	Value.	Articles, and Countries whence Imported.	Quantities.	Value.
Oil—cont. Linseed: United Kingdom India Other Countries Total	Gallons. 171,053 68,497 5,736	£ 24,286 8,594 875 33,755	Seeds: Grass and Clover: United Kingdom United States Other Countries Total	Cwts. 8.477 4,736 560	£ 20,966 11,936 1,231
Oil Cloth and other Floor Cloth: United Kingdom Germany Other Countries		61,346 1,418 1,448 64,212	Other kinds: United Kingdom Australia Other Countries Total		17,015 1,716 916 19,647
Paints and Colours: United Kingdom United States Other Countries Total	Cwts. 50,831 1,170 1,703 53,704	72,202 2,976 2,669.	Silk Manufactures: United Kingdom Victoria New South Wales Japan Other Countries	; · · · · · · · · · · · · · · · · · · ·	79,602 4,115 2,426 10,493 1,399 98.035
Paper: Hangings: United Kingdom Other Countries Total		24,700 719 25,419	Soap (including Soap Powder: United Kingdom Victoria New South Wales United States	: 	12,665 2,775 3,199 4,341
Printing: United Kingdom Victoria Now South Wales Germany United States Other Countries	Cwts. 43,075 1,256 4,569 2,416 67,902 1,091	54,324 1,873 5,152 2,258 50,679 1,362	Other Countries Total Spirits: Brandy:		23,308
Total Writing:	(a) 120,609	115,648	United Kingdom Victoria New South Wales France Other Countries	42,957 15,793 1,960 13,093 2,604	19,093 6,056 1,508 4,473 845
New South Wales United States Other Countries	8,024 444 1,070 162	14,251 1,092 2,360 348	Total	76,407	31,975
Plate and Platedware : United Kingdom New South Wales United States Other Countries	9,700	27,597 3,762 3,608 1,845	Geneva and Gin: United Kingdom	Gallons. 25,790 3,917 96 5,123 30,691	5,837 1,236 28 1,374 6,502
Total Saddlery and Harness (including Saddlers' Ironmongery, Whips, &c.): United Kingdom United States		36,812 	Whiskey: United Kingdom Victoria Now South Wales Other Countries	Gallons, 352,799 9,889 14,102 1,290	124,599 2,838 5,436 572
Other Countries Total		3,384 1,488 60,130	Total Stationery (see also	378,080	133,445
Salt (including Rook Salt): United Kingdom South Australia New South Wales Germany	Tons. 6,548 6,571 1,130 1,455 510	17,783 10,551 2,883 2,926 1,472	"Paper"): United Kingdom Victoria New South Wales Germany United States Other Countries		75,805 4,946 4,562 3,690 6,909 496
Other Countries,,			11		

(a) Sic in original.

 \mathcal{F}_{i}

QUANTITIES and VALUE of PRINCIPAL ARTICLES (including BULLION and SPECIE) IMPORTED from VARIOUS COUNTRIES during the Year 1900—continued.

Articlės, and Countries whence Importėd.	Quantities,	Value.	ARTICLES, AND COUNTRIES WHENCE IMPORTED.	Quantities.	Value.
Sugar: Raw: Fiji	Cwts. 655,198	£ 327,601	Watches: United Kingdom New South Wales United States Other Countries	= = = = = = = = = = = = = = = = = = = =	£ 15,006 2,595 3,000 70
Refined: Victoria New South Wales Queensland Other Countries	Cwts. 16,529 21,131 113,102 2,225	13,668 16,739 87,593 1,648	Total		20,671
Total	152,987	119,648	Wax, Paraffin: United Kingdom India Victoria New South Wales	Lbs. 16,754 140,532 610,607	302 1,668 8,926
Surgical and Dental Instruments: United Kingdom United States Other Countries	. <u>-</u>	12,896 9,949 1,663	Vew South Wales United States Total	121,434 854,614 1,743,941	2,169 11,578 24,643
Total		24,508	Wine: United Kingdom	Gallons. 52,680	28,209
Tea: United Kingdom India Ceylon Victoria New South Wales	Lbs. 15,533 1,212,040 3,082,469 435,021 508,224	740 38,575 120,013 17,934 21,368	South Australia Victoria New South Wales France Other Countries Total	32,578 8,653 18,349 2,301 7,559	11,068 4,147 6,867 1,336 3,471 55,098
Other Countries Total	5,291,146	1,304	Wood and Timber:		
Tin, Block and Sheet: United Kingdom New South Wales Other Australasian Colonies		38,566 20,273 2,289	New South Wales Other Countries Total	= = =	41,528 601 42,129
Total	49,471	61,128	Sawn, Undressed: United Kingdom	Sup. Ft. 308,232	3,220
Todacco: Unmanufactured: All Countries	Lbs. 62,389	3,181	Victoria	215,124 2,958,219 3,590,113 119,978 53,512	2,430 28,675 18,815 1,866 568
Manufactured: United Kingdom South Australia Victoria New South Wales	Lbs. 120,316 40 77,815 49,013	14,417 3 7 424 3,611	Total Woodenware: United Kingdom	7 245,208 —————	55,574
United States Total	1,394,830	103,430	Victorin New South Wales Germany United States Other Countries	_ _ _	2,605 3,905 4,457 15,015 387
Cigars, Cigarettes, and Snuff: United Kingdom Victoria New South Wales Germany Philippine Islands United States Other Countries	Lhs. 36,767 6,289 34,832 15,927 20,083 126,470 11,014	12,583 1,967 9,566 5,161 4,295 29,885 3,888	Total Woollen Manufactures (including Blankets): United Kingdom Victoria	-	290,813 5,153
Total	251,382	66,795	New South Wales Germany Other Countries	- - -	14,489 1,409 884
Tools and Agricultural Implements (except Ploughs and Harrows): United Kingdom Victoria New South Wales United States	- - - -	76,583 8,581 2,152 45,512	Total Woolpacks and Woolpockets: India	Dozen. 49,709	312,608 52,068
Other Countries Total		1,849	Other Countries Total	50,362	555 52,628

QUANTITIES and VALUE of PRINCIPAL ARTICLES (including BULLION and SPECIE) IMPORTED from VARIOUS COUNTRIES during the Year 1900—continued.

ARTIOLES, AND COUNTRIES WHENCE IMPORTED.	Quantities.	Value.	ARTICLES, AND COUNTRIES WHENCE IMPORTED, ;	Quantities.	Value.
Bullion and Specie: Bullion: Silter: United Kingdom Victoria Total	Ozs. 218 1,473	£ 31 192 223	Bullion and Specie—cont. Specie—cont. Silver: United Kingdom Victoria New South Wales	=	& 50,520 4,600 25,200
Specie: Gold:			Total	-,	80,320
Victoria	-	120,000 237,000 100 357,100	TOTAL VALUE OF PRIN-) CIPAL AND OTHER ARTICLES IMPORTED }	£10,6	46,096

No. 28.—QUANTITIES and VALUE of PRINCIPAL ARTICLES of DOMESTIC PRODUCE (including BULLION) EXPORTED to VARIOUS COUNTRIES during the Year 1900.

ARTICLES, AND COUNTRIES TO WHICH EXPORTED.	Quantities.	Value.	ARTIOLES, AND COUNTRIES TO WHICH EXPORTED.	Quantities.	Value.
Bacon and Hams: Western Australia New South Wales Fiji South Sea Islands Other Countries Total	Cwts. 591 3,590 415 279 459 5,334	£ 1,957 11,135 1,333 934 1,418	Coal: United Kingdom Hong Kong New South Wales Fiji Other British Possessions South Sea Islands United States	Tons. 75,448 9,578 5,457 5,644 5,348 9,675 1,557	£ 68,460 5,746 4,359 4,007 5,301 8,674 1,589
			Total	112,707	98,136
Bran, Pollard, and Sharps: Western Australia Victoria New South Wales Fiji Other Countries Total Total	Tons. 1,036 460 2,014 846 136	2,862 1,216 5,722 3,040 492 13,332	Flax (Phormium): United Kingdom Victoria New South Wales Other Australian Colonies Denmark Japan United States	Tons. 11,867 966 1,520 117 1 -260 1,175	249,745 17,934 31,707 2,289 8 4,984 25,515
Button	Quito.		Total	15,906	332,182
Butter: United Kingdom Cape Colony Natal Western Australia Viotoria New South Wales Tasmania Fiji South Sea Islands Other Countries	Cvts. 165,871 830 975 575 396 1,525 1,148 382 748 133	710,105 3,674 4,679 2,517 1,699 6,680 5,287 1,663 3,798 518	Flour: Natal	Tons. 1,155 570 920 492 76 2,613	7,550 3,119 2,019 3,821 535 17,014
Cheese: United Kingdom Western Australia Victoria New South Wales Other Australian Colonies Other Countries Total	Cwts. 81,908 2,314 4,167 13,144 515 801	179,192 5,746 10,021 30,523 1,303 2,326	Grain: Outs: United Kingdom Cape Colony Natal Western Australia Victoria New South Wales Queensland Other Countries	Bushels. 57,247 785,452 2,581,410 268,853 1,089,432 1,017,324 106,807 11;623	5,110 72,499 244,976 24,901 99,808 93,265 10,612 1,199

QUANTITIES and VALUE of PRINCIPAL ARTICLES of DOMESTIC PRODUCE (including BULLION) EXPORTED to VARIOUS COUNTRIES during the Year 1900—continued.

(
ABTICLES, AND COUNTRIES TO WHICE EXPORTED.	t.	Quantities.	Value.	Artioles, and Countries to which Exported.	Quantities.	Value.
Grain—cont. Wheat: United Kingdom Cape Colony Natal India Western Australia		Bushels. 2,501,597 132,320 57,800 55,819 9,525	£ 307,596 16,436 7,504 6,977 1,002	Meat—cont. Frozen Mutton and Lamb: United Kingdom Other Countries Total	Cwts. 1,354,725 5 1,354,730	£ 1,589,716 6 1,589,722
New South Wales Queensland Other Countries Total		84,551 23,787 1,670 2,867,069	9,201 2,570 208 351,494	Potted and Preserved: United Kingdom British South Africa Western Australia	Cwts. 23,854 4,903 1,870	38,826 14,893 .7,916
Gum (Kauri): United Kingdom Germany United States		Tons. 3,630 447 6,002	224,168 17,495 377,992	Victoria Fiji Other British Possessions South Sea Islands Other Foreign Countries	2,093 2,321 2,151 7,201 9	6,838 5,262 5,192 15,573 24
Other Countries Total		10,159	622,293	Total	44,402	94,524
Hides : United Kingdom		No. 346	216	Rabbits and Hares (Frozen in the Skins): United Kingdom	Cwts. 168,702	154,856
South Australia Victoria New South Wales Tasmania United States Total		6,848 14,430 14,920 4,030 6,718	5,788 13,360 11,260 3,527 7,948 42,039	Oatmeal: Western Australia South Australia Victoria New South Wales Queensland	Centals. 5,192 10,929 7,893 25,072 9,940	2,537 4,955 3,541 11,105 4,284
Hops:		Cwts.		Other British Possessions Total	413 59,439	26,622
South Australia Victoria New South Wales Queensland Other Countries		322 667 1,336 454 97	1,469 3,305 6,238 2,362 500	Potatoes : New South Wales Other British Possessions	Tons. 12,114 1,000	21,120 2,786
Total	•••	2,876	13,874	Other Countries	13,422	1,228 25,134
Leather: United Kingdom South Australia Victoria New South Wales Queensland Other Countries		Cwts. 16,699 112 354 762 186 18	95,314 1,431 4,320 9,225 2,460 117	Sausage Skins: United Kingdom United States Other Countries	Cwts. 4,775 4,382 234 9,391	22,580 19,753 825 43,158
Total	•••	18,131	112,867	Seeds, Grass and Clover :	Cwts.	
Live Stock: Horses: United Kingdom India New South Wales Cape Colony	:::	No. 3 69 19 600 65	2,900 1,380 6,154 12,900	United Kingdom	30,163 11,803 4,122 1,284 9,624 1,601 1,294	62,785 12,738 4,783 1,862 6,204 2,669 1,965
Other Countries Total	•••	756	25,450	Total	(a) 62,791	93,006
Malt: Western Australia New South Wales		Bushels. 3,988 216,905	955 49,551	Skins: Rabbit: United Kingdom Other British Possessions United States	<i>Lbs.</i> 715,518 12,110 66,101	37,568 653 3,468
Total	•••	220,893	50,506	Total	793,724	41,689
Meat: Frozen Beof: United Kingdom Tasmania	···	Cwts. 312,278 13	362,878 10	Sheep, in the Wool: United Kingdom Now South Wales Other Australian Colonies	*Lbs. 1,741,767 114,942 5,893	38,121 3,355 111
Total	;	312,291	362,888	Total	1,862,602	41,587

(a) Sio in original.

QUANTITIES and VALUE of PRINCIPAL ARTICLES of DOMESTIC PRODUCE (including Bullion) Exported to various Countries during the Year 1900—continued.

					
ARTIOLES, AND COUNTRIES TO WHICH EXPORTED.	Quantities.	Value.	ARTICLES, AND COUNTRIES TO WHICH EXPORTED.	Quantities.	Value.
Skins—cont. Sherp, without Wool: United Kingdom Australian Colonies United States Total	£bs. 9,181,716 32,812 738,769	£ 221,926 799 15,079 237,804	Wool: In the Grease: United Kingdom Victoria New South Wales Germany France United States	Lbs. 109,656,862 25,889 431,602 43,727 421,062 43,059	£ 3,394,579 747 14,204 1,813 14,000 1,824
Tallow: United Kingdom Victoria	Tons. 16,690 81	326,266 1,222	Total	110,622,101	3,427,167
New South Wales Other Countries Total	449 - 55 - 17,275	8,650 1,183 337,321	Sowered, Sliped, and Washed: United Kingdom New South Wales France	<i>Lbs.</i> 30,026,267 37,915 21,203	1,319,356 1,444 1,229
				(a)30,084,385	1,322,029
Wood and Timber: Sawn, Dressed: United Kingdom Victoria New South Wales Other British Possessions South Sea Islands United States Total	Sup. Ft. 151,700 426,296 1,458,520 484,847 678,770 70	1,023 2,022 7,483 8,757 5,871 5	Bullion: Gold: United Kingdom Victoria New South Wales Queensland Total	Ozš. 183,631 49,067 140,731 185 373,614	675,012 195,188 568,662 740 1,439,602
Sawn, Undressed: United Kingdom South Australia Viotoria New South Wales Oueensland	Sup. Ft. 728,779 2,423,914 19,206,334 26,127,662 798,786	3,735 8,111 81,810 98,369 2,617	Silver: United Kingdom New South Wales Queensland Total	Ozs. 319,323 5,987 1,147 326,457	38,100 649 130 38,879
Other British Possessions South Sea Islands Total	680,074 1,154,250 51,119,799	3,587 5,994 204,223	TOTAL VALUE OF PRIN- CIPAL AND OTHER ARTICLES OF DOMESTIC PRODUCE EXPORTED	£13,0	055,249

⁽a) Sic in original.

No. 29.—Rates and Amount of Customs Duties levied on Principal Dutiable Articles Imported, and on all Dutiable Articles Exported, during the Year 1900.

Artioles,	RATES OF DUTY LEVIED DURING THE YEAR 1900.	AMOUNT RECEIVED.
IMPORT DUTIES.		£
Ale and Beer, in bottle per Gall.	2s.	17,562
Apparel and Slops ad val.	If made to the order of residents, 40%; otherwise, 25%. Bioyeles or Tricycles, finished or partly	112,333
Bioycles and Trioycles, and parts thereof ,,	finished, and machine parts, 20%; fittings,	16,537
Boots and Shoes	221% (a) 2d. until August 17th, then 1d.	41,764 10,955
Candles per Lb. Carpeting and Druggeting ad ral.	20%	8,031
Coment per Barrel China, Porcelain, and Parianware ad val.	2s. 20%	7,673 3,463
Cocon and Chocolate per Lb.	3d. (Ohocolate in retail fancy packets, 20% ad val.).	6,799
Coffee ,, {	Raw, 2d. until 17th August, then Free; Roasted, 5d. until 17th August, then 3d.	.} 1,163
Cotton Piece Goods ad ral.	10°/ ₀ and 20°/ ₀ (b)	86,999
Drapery ,, }	Laces, ribbons, and grape, 25%, other, 20% (Tailors' trimmings, Free).	71,661
Drugs and Druggists' Wares —	Cream of Tartar, 1d. per lb.; Sheep-dip and Potassium Oyanido, Medicinal Barks, &c., Free; Other, 20% ad val. until 17th August, then 15%, ad val. (o)	17,335
Medicines ad val.	Sarsaparilla, 25%; Other, 40% until-17th August, then all kinds 15%.	8,188

⁽a) Children's 0 to 3 sizes; Free.
(b) White and grey calico, cotton sheetings, cordurey, moleskin, and plain beaver skin of cotton, in the piece, coloured cotton shirtings, and butter and cheese cloth, Free.
(c) Tinctures containing more than 50% of spirit, 1s. per lb.; other, 6d. per lb. until 17th August, then 15% ad val.

RATES and AMOUNT of CUSTOMS DUTIES levied on PRINCIPAL DUTIABLE ARTICLES IMPORTED, and on ALL DUTIABLE ARTICLES EXPORTED, during the Year 1900—continued.

	P. Carlotte and D. Carlotte and	l .
. ARTIOLES.	RATES OF DUTY LEVIED DURING THE YEAR 1900.	AMOUNT RECEIVED
IMPORT DUTIES—continued.		£
Earthenware, Glass, and Glassware –	Plate glass, bevelled or silvered, 25% ad ral.; crown, sheet, and window glass, 2s. per 100 sup. ft. Other 20% ad ral. (a)	22,880
Fancy Goods ad ral. Fish, Potted and Preserved per Lb.	sup. ft.; Other, 20°/, ad cal. (a) 20°/, 2d.	25,135 10,203
Fruits, Dried ,, {	Currants and raisins 2d. until August 17th, then 1d.; other 2d.	39,861
Furniture, Cabinetware and Upholstery ad ral.	25°/ _o (b)	11,165
Grain, Rice	6s. per cwt. until 17th Aug.; then, Free. (c) Haberdashery, 20% (d); Millinery, 25%	8,859 14,353
Hardware and Ironmongery —	Haberdashery, 20% (d); Millinery, 25% Iron nails, 2s. per cwt.; Other nails, 3s. per cwt.; Wire, free; Other, 20% ad val. (e)	61,362
Hats and Caps ad ral.	25%	16,967 20,972
Iron—Galvanized, Sheet, Corrugated per Cwt.	28,	22,444
"ipes and Fittings " Plain " " ad val.	1s. 6d. 5°/ ₀	3,208 5,258
	Reapers, binders, ploughs, harrows, and combined threshers, Free; other a ricultural, 5%; locomotives, gas and oil	
Machinery ,, {	engines, sewing and knitting machines, Free; dairying, dredging, mining, re-	28,868
Musical Instruments ,, Oil—Kerosene	10°,; other; 5% and 20°, (f). 20°, (g) 6d. per gall. until 17th Aug.; then, Free.	19,423 40,806
Other Mineral per Gall,	6d.	3,857
Linseed	6d. 20°/ _o	5,871 12,794
Opium per Lb.	40s. Ground in oil or turpentine, 2s. 6d.; mixed	6,426
Paints and Colours per Cwt.	ready for use, 5s.: other, Free.	5,733 3,764
Paper Hangings ad cal. Plate and Plated Ware ,	15%	7,372
Saddlery and Harness ,, Silk Manufactures ,,	20°/ _o (Materials, Free). 25°/ _o	5,874 24,576
Spirits:		_
Brandy per proof Gall.		56,291 47,374
Rum "	16,	13,651 310,091
Other (except Methylated), in- cluding Bitters, Cordials, and Liqueurs ,	AU0.	9,679
Stationery ad val.	25°/ _o (Writing paper, &c., 20°/ _o ; school requisites, printers' and bookbinders' materials, Free).	14,680
Sugar and Molasses per Lb.	$\frac{1}{2}d$.	166,915 68,961
Tea	4d. until 17th Aug.; then, 2d. Unmanufactured, for manufacture in the	
Cigars, Cigarettes, and Snuff	Colony, 2s.; Other, 3s. 6d. (h) Cigars and Snuff, 7s. per lb.; Cigarettes, 17s. 6d. per 1,000 (not exceeding 21 lbs. in	82,357
Wine por Gall.	weight); Other, 6d. per oz. Sparkling, 9a.; Australian (under 35 %	33,614
Woollens (including Blankets) ad val.	proof), 5s.; Other (under 40%), 6s.	63,272
TOTAL AMOUNT OF IMPORT DUTY RECEIVED ON PRINCIPAL AND OTHER ARTICLES		2,170,854
. Export Duties,		
Gold per O:, Troy (20 carats fineness)	2s.	16,634
Oysters (North Island) per Cwt.	6d	_
TOTAL AMOUNT OF EXPORT DUTY RECEIVED		16,634

⁽a) Bottles, empty, glass, being cut or ground; jars up to 3 inches in diameter at the mouth; glass plates (engraved) for photo-lithographic work, Free.

(b) Webbing, hair seating, gimp and cord of wool, cotton, or silk, and tufts and studs, Free.

(c) Undressed, to be cleaned in bond, 4s. per cwt.; if manufactured into starch in bond, 2s. per cwt, until 17th August, then all kinds, Free.

(d) Sewing cottons, silks, and threads, Free.

(e) Metal fittings for portmanteaux, leggings, bags, and satchels, Free.

(f) All agricultural machinery; chamfering, crozing and howelling machines for cask-making; machinery for the manufacture of beetroot sugar; dairying, mining and gold saving machinery; portable engines on four or more wheels, with boiler of locomotive type, also traction engines, Free from 18th-August, 1900.

(g) Action work and keys for manufacture of organs, harmoniums, and pianes, and organ-pipes and stop-knobs, Free.

(h) Tobacco for sheepwash, or for insecticide, rendered unfit for human consumption, Free.

No. 30.—NATURE and AMOUNT of the AVERAGE LIABILITIES and ASSETS of the BANKS in New ZEALAND, in respect of their transactions within the Colony, together with the AMOUNT of CAPITAL and PROFITS, during the Year 1900.

Liabilities	to the Public	•				£
Notes in Circulation					` 	1,299,826
Bills in Circulation		•••	•••	•••		47,230
Balances due to other Banks		•••	•••	•••		46,916
Deposits—Government		•••	•••	•••		777,381
" Not bearing Interest		•••	•••	•••	•••	6,866,376
" Bearing Interest		•••	•••	•••	•••	7,926,853
					-	
·					1	
A	ssets.				ŀ	
Coined Gold and Silver and other C	loined Metals				أ	2,608,737
Gold and Silver in Bullion or Bars				•••		130,460
Notes and Bills of other Banks		•••	•••			54,087
Balances due from other Banks		•••	•••			21,267
Landed Property			.:.			445,087
Notes and Bills Discounted		•••	•••	*		1,730,809
Colonial Government Securities		•••	• • • •	*]	677,345
Debts due to the Banks (a)		•••	•••	•••		9,612,602
Other Securities		•••	•••	•••		2,034,142
					=	
Capital	and Profits.					
Capital paid up					[7,850,000
Amount of last Dividends declared		•••				277,000
Amount of Reserve Profits at time		n of Di	vidend	ls	[3,133,418

⁽a) Exclusive of Debts abandoned as bad:

No. 31.—Number of Joint Stock Companies Registered under the "Companies Act, 1882" during the Year 1900, and Amount of Nominal Capital thereof.

÷	Number Registered.	Amount of Nominal Capital.
		£
	807	8,936,035

No. 32.—Amount Deposited in and Withdrawn from the Post Office and other Savings Banks during the Year 1900, with the Number of Depositors and Amount standing to their Credit at the end of that Year.

		AMOUNT						
DESORIPTION OF SAYINGS BANK,	Number of Depositors at END of Year.	Deposited.	Withdrawn,	Standing to Credit of Depositors at end of Year (including accrued Interest).				
Post Office	197,408 31,47 5	£ 4,170,429 599,770	£ 3,827,416 571,748	£ 5,809,552 855,792				
Тотац	228,888	4,770,199	4,399,159	6,665,844				

⁽a) One of these Savings Banks was in Liquidation from August 18th, 1899.

No. 33.—Number of Letters, Letter Cards, Post Cards, Books, Newspapers, and Parcels Dealt With, and Estimated Postal Revenue during the Year 1900.

	CORRESPONDENCE DEALT WITH, (a)										
Letters.	Letter Cards.	Post Cards.	Books and Packets,	Newspapers.	Parcels.	POSTAL REVENUE.					
No. 38,662,296	No. 1,236,183	No. 1,908,515	No. 17,715,402	No. 17,045,715	No. 233,456	£ 295,867					

(a) The number of letters, &c., posted plus the number received from abroad is given in the above table, and not the number of letters, &c., delivered.
(b) The Revenue given is for the 12 months ended 31st March, 1901, and is exclusive of official postage, valued at £82,238, and of Money Order and Postal Note commission.

No. 34.—NUMBER and AMOUNT of MONEY ORDERS ISSUED and PAID, and AMOUNT of COMMISSION RECEIVED, during the Year 1900.

Money Or	ders Issued.	Money Or	DERS PAID:	Сомміваюх
Number.	Amount.	Number.	Amount.	RECEIVED.
369,834	£ 1,214,853	265,178	£ 1,047,179	£ 16,513

No. 35.—Government Telegraphs: Number of Telegraph Stations, Length of Lines, Number of Private and Government Messages Transmitted, and Amount of Receipts, during the Year ended 31st March, 1901.

	T	Mess	Messages Transmitted.					
STATIONS.	DINES. Pr		ate Government TOTAL.		RECEIPTS. (b)			
No. 991	Miles. 7,249	No. 3,534,444	No. 363,684	No. 3,898,128	£ 137,861			

(a) Excluding Railway Telegraph and Cable Lines.
(b) #35,327, value of Government Telegrams not paid for.

No. 36.—RAILWAYS: LENGTH of GOVERNMENT RAILWAYS OPEN and UNDER CONSTRUCTION, and AMOUNT of REVENUE and EXPENDITURE, during the Year ended 31st March, 1901, with the Cost of Construction of Open Lines to the end of that Year.

			•						1900-1
Length of line : Open for traffic on 31s Under construction	t March	, 1901						Viles	2,212 208
Revenue	•••	•••		•••	•••		•••	£	1,727,236
Expenditure: Maintenance of way Locomotive power and Other expenses		of cari	ringes	and w	 aggons		•••	"	426,405 384,914 816,529
r	otal	•••		•••			•••	"	1,127,848
Estimated capital expen	diture on	onen	lines	to 31st	March	. 1901	•••	,, [17,207,328

Note.—There were also 88 miles of private lines open on the 31st March, 1901. The revenue amounted to £96,270, and the expenditure to £46,662, for the year ended 28th February, 1901 exclusive of the revenue and expenditure of one line about 4 miles in length.

No. 37.—EXTENT of UROWN LANDS DISPOSED OF by SALE or otherwise, and AMOUNT RECEIVED from SALES thereof, with the EXTENT held under PERPETUAL, PASTORAL, AGRICULTURAL, MINERAL, and other LEASES, and RENT derived therefrom, during the Year ending 31st March, 1901.

		•				1	1900-1,
TOTAL AREA OF THE COLONY						Aores	66,861,440
• .	•••	•••	•••	•••	•••	1	
CROWN LAN	os Ali	ENA'T	ED. (l))			
UNCONDITIONALLY: Sold for Cash or Scrip—Ext Am	ent ount r		···	•••		Aores £	58,703 34,019
Granted, &c. without Sale: For Public Purposes						Aores	22,136
Under Native Land Act			•••	•••	•••	"	18,016
Under Deferred Payment Sys							
Taken up during the Year Finally alienated during the Total Area so alienated to 3	Year	 March	 . 1901	•••	•••	Aores	22,569 883,239
OCCUPATION WITH RIGHT OF P			,				ŕ
Number of Holdings taken	up dur		e Yea	r		No. Acres	673 262,729
Rent obtained	ear	•••	•••	•••	•••	Per Acres	4\(\frac{1}{4}\) d. to 11\(\frac{1}{4}\) d. 828,063
TOTAL AREA ALIENATED, by So March, 1901.	ale or	other	wise,	to 31st	t of	,,	23,874,908
CROWN LANDS H	PI D 111	voro	T. 12 4 0 1	e (a)			
	EID O	NDER	TIEVS	20. (11)			
PERPETUAL: Number of Holdings taken Area ,, ,,	-	ing th	e Yea	r	•••	No. Aores	3 2,499
Rent obtained " Total Area held at end of Y	***	"	•••	•••		Per Acre Acres	5d. 267,576
LEASES-IN-PERPETUITY: Number of Holdings taken	ın dur	ing th	o Veni	· (4)		No.	489
Area Rent obtained				(b)	•••	Acres Per Acre	144,205 31 <i>d</i> . to 25s. 8d.
Total Area hold at end of Y		•••	•••	•••	,•••	Acres.	1,158,390
PASTORAL (excluding small grazing Number of Runs held at end Extent	of Yo	ar		 imately	···	No.	903 11,342,747
Rents paid during the Year	• "			•••		£	74,019
AGRICULTURAL: Extent held at end of Year						' Aores	550 57
Rents paid during the Year		•••	•••	•••	•••	£	57
SPECIAL SETTLEMENT ASSOCIATI Extent held at end of Year Rents paid during the Year	•••			•••		Aores B	127,728 7,324
IMPROVED-FARM SETTLEMENTS: Extent held at end of Year						Acres	53,639
Rents and Interest paid dur	ing the	Year	•	•••	•••	£.	2,979
HOMESTEAD LANDS: Extent held at end of Year	•••		•••	•••		Aores	1,636
SMALL GRAZING RUNS: Extent held at end of Year						Aores	1,256,666
Rents paid during the Year	•••	•••	•••	•••	•••	£	38,179
MINERAL, &c. (except for Gold-mi							

Note.—Particulars of lands disposed of for "village settlements" are not included in the above table. The area of land so disposed of up to the first March, 1901, was 55,855 acres, of which 20,126 acres were held on freehold tenure and 35,729 acres on leasehold tenure.

⁽a) The tenure by which laud is held often changes, e.g., under the "Land Act of 1892" 608,315 acres taken up on perpetual lease had been converted into freehold up to 31st March, 1901.

⁽b) Exclusive of exchanges from other tonures.

No. 38.—Acreage under various kinds of Crops, according to Returns collected in January, 1901.

Frain and P	ulse Cr	ons:								
Wheat		-	***	•••	•••	•••	•••	•••		208,084
Barley	•••		•••				•••	•••		35,337
Onts (so	wn for	Grain)		•••	•••	•••	•••	•••		449,534
Maize			•••	•••	•••	•••	•••	•••		15,751
Rye or			•••	•••	•••		•••	•••		3,659
Peas an	d Bean	8	•••	•••	•••	•••	•••	•••		8,960
									-	
7	'OTAL	GRAIN A	AND PU	JLSE CI	ROPS	•••	•••	•••		721,325
Hops Sown Grass	d, Beet es:	, and Ca	•••	•••	•••	•••	•••	•••	:::	528,651 9,353 1,050 68,023
For Ha			•••	** 1	•••	•••	•••	•••		11,013,889
Not for Garden or (•••	•••	•••	•••		•••		43,188
			•••	•••	•••	•••	•••	•••		5,966
Other Crops	• ••	• •••	•••	•••	•••	•••	•••	•••		
	n	UNDER	A	Cnone	Care	. 0000	^]	11,890,151

Note.—The acreage of the corn crops given in the table shows the area of those crops sown for grain, and not cut for threshing only.

No. 39.—ESTIMATED PRODUCE of WHEAT, BARLEY, OATS, MAIZE, RYE, and POTATOES, and AVERAGE YIELD per ACRE, during the Year 1900-1.

	WHEAT.	BARLEY.	OATS.	Maize.	Rye.	Potatoes.
Estimated Produce	Bushels.	Bushels.	Bushels.	Bushels.	Bushels.	Tons.
	6,527,154	1,027,651	19,085,837	502,697	31,169	169,042
	31°37	29:08	42·46	31.92	8:52	5•93

No. 40.—Number of each kind of Live Stock (a) (inclusive of Stock owned by Maoris) during the Year 1900.

	DESCRII	MOIT	or Liv	E STO	ok.				Number.
Horses: Brood Cother	Mares (b) Horses				:::				21,993 214,252
	Total.	÷••	,		•••		•••		266,245
Mules and Asses	3						•••		480
Horned Cattle :	Breeding C Other Catt	ows lę	•••	•••	•••	•••		:::	150,630 1,106,050
	Total	••• ,	•••	•••	•••	••	•••	•••	1,256,680
Sheep: Breedin Other S	g Ewes heep and La	 unbs			,•••	•••		:::	9,257,054 10,098,141
	Total	•••		•••		•••	•••		19,855,195
Pigs		•	•••				•••		250,975

⁽a) Exclusive of Live Stock on the Chatham and adjacent islands, numbering according to the census of 1891—Horses, 717; Mules and Asses, 34; Horned Cattle, 1,919; Sheep, 92,906; and Pigs, 430.

(b) Mares, with foal at foot, or to foal during the season.

NO 41.—NUMBER of the PRINCIPAL MANUFACTORIES and WORKS in OPERATION in NEW ZEALAND in March 1901, with the NUMBER of PERSONS, EMPLOYED and APPROXIMATE VALUE of MACHINERY, &c., during the Year 1900.

		Han	ds Emplo	OYED.	APPRO	XIMATE VAL	UE OF
Manupactories, &c.	Number of Works.	Males,	Females.	Total.	Lands (ex- cept Crown) and Buildings.	Machinery and Plant.	Output (including Repairs) in 1900.
Printing, Bookbinding, and Paper-ruling Establishments. (a) Agricultural Implement Manufactories Coachbuilding and Painting Works Ship and Boat Building Works Furniture Manufactories Woollen Mills Boot and Shoe Factories Tailoring Establishments Clothing Factories Flax Mills Rope and Twine Works Rope and Twine Works Fish-curing and Preserving Establishments Cheese and Butter Factories Fish-curing and Preserving Establishments Grain Mills Jam-making and Fruit Preserving Works Acrated Water Manufactories Boiling-down, Meat-freezing, and Preserving Works. Soap and Candle Works Boiling-down, Meat-freezing, and Woolscouring Works. Shaw-mills and Sash and Door Factories Saw-mills and Sash and Door Factories Gasworks Brick, Tile, and Pottery Manufactories Brick, Tile, and Pottery Manufactories Brick, Tile, and Pottery Manufactories Chagincering Works (a) Quartz Mining (Gold) Works Hydraulic Gold Mining and Dredging	188 33 160 32 144 10 126 175 21 101 17 39 247 28 78 13 125 74 33 48 24 119 55 334 (*) 167 30 108 65 37	No. 2,627 584 1,185 211 1,243 769 1,906 722 431 1,698 192 185 135 513 85 437 145 2,233 224 1,957 265 6,805 2,460 2,460 2,460 1,437 ot be state	No. 507 2	No. 3,134 586 1,186 1,187 2,696 1,621 2,696 1,698 192 1,698 193 194 1,188 137 515 167 452 2,82 2,363 2,460 572 838 1,955 1,4267 (c) 9,235 (c)	154,429 78,841 104,203 90,594	# 289,621 20,244 24,217 2,706 23,254 172,704 49,388 7,067 11,432 28,590 39,450 16,855 202,663 3,440 181,151 5,940 37,266 76,884 10,008 404,707 29,193 80,778 24,000 408,207 be stated, 817,130 85,726 107,079 64,487	£ 704,285 138,094 216,077 45,811 241,024 359,382 529,254 301,356 329,026 203,492 87,863 159,564 1,535,150 25,173 682,884 58,092 151,811 555,627 105,671 3,834,891 1,585,107 169,313 1,268,689 588,778 290,567 122,230 508,906 361,958

No. 42.—QUANTITY and VALUE of the MINERALS PRODUCED during the Year 1900.

N	[INER/	LL OR	METAI	. .	1	QUANTITY.	VALUE.
Gold Silver					 	<i>Ozs.</i> 373,616 326,457	£ 1,439,602 38,879
Coal Manganese Ore Sulphur Other Minerals	•••	•••	•••	•••	 	Thús. 1,093,990 166 1,692 477	588,778 588 13,007

Note.—For the number of persons employed in gold and coal mines, see the next table.

⁽a) Exclusive of the Government establishments.
(b) Number of Colleries worked during the year 1900.
(c) Number employed during the year ended 31st March, 1901.

No. 43.—Number of Persons Employed in the Gold and Coal Mines during the Year 1900.

		Number of Per	SONS EMPLOYED		
	•	In Gold Mines.		7.0	
*	Europeans.	Chinese.	Total,	In Coal Mines.	
	(a) 11,926	(a) 1,576	(a) 13,502	2,460	ļ

⁽a) Number employed during the year ended 31st March 1901.

No. 44.—Average Prices of various Articles of Use or Consumption in the Provincial District of Auckland, during the Year 1900.

		Ar	rioles	3.							Pric	ES.		
Bacon Beef							per Lb.	£ 0 0	0	5	to	0 £	0	à. 7 4
Beer:						n			,.	•		^	10	^
English, bott Colonial		•••	•••	•••			zen Quarts		15 16		22	5	18 1	0 6
	••• •••	•••	•••	•••	•••	•••	per IIhd. er 4lb. Loaf		10		22	ő	ō	6
Dient	•••	•••	•••	•••	•••	••••	er 400. Long	V	v	"	"	v	٧	U
Butter:									_				_	
	•••	•••	•••	•••	•••	•••	per Lb.	0		7	27	Ò	0	81
	•••	•••	•••	•••	•••	•••	,,	0		6 5	17	0	0	7
Candles	•••	•••	•••	•••	•••	•••	"	U	U	o	11	U	U	10
Cheese:														
		•••	•••		•••	•••	,,	0		6	22	0	1	6
		•••	•••	•••	•••	•••	per Ton	0		31	11	0	0	7
		•••	•••	•••	•••	•••		1	0	0	2)	1	5	0
	•••	•••	•••	•••	•••	•••	per Lb.	0		3	"	0	2	8
Eggs		•••	•••	•••	•••	•••	per Dozen	0	U	10	**	0	1	0
Flour:														
		•••	•••	•••			2000 Lbs.	7	0	0	1)		10	
Retail .		•••	•••	•••	pe.	r Bág	of 50 Lbs.	0	3	9	"	0	4	6
Grain :							ł							
Davidson		•••	•••	•••	per.	Bush.	of 47 Lbs.	0	2	3	"	0	2	8
35	•••	•••	•••	•••	•	"	56 ,	Ó			"	0	8	0
Onts	••	•••	•••			"	40 ,,	0		10	"	0	3	0
		•••	•••	•••		"	60 1	0			"	0	3	0
Hay		•••	•••	•••	•••	•••	per Ton	2	17	6	"	3	10	0
Live Stock:														
Horned Cat		•••		•••	•••		Each	6	0	0	"	10		0
	Mile	h Cows	•••	•••	•••	•••	,, [4		0	"	6	0	0
Horses:-D		•••	•••	•••	•••	•••	"	25	0	0	"	40	0	0
	ddle and	Harness	•••	•••	•••	•••	11	7	0	0	"		0	0
Sheep, Fat .		•••	•••	•••	•••	•••	per Quart	0	10	0	17	0	15 0	0
5 F 11	•••	•••	•••	•••	•••		per Quart	0	ŏ	2 21	"	ŏ	Ö	4
* 1	•••	•••	•••	•••	•••	•••	Per 110.	ő	ő	3	"	ŏ	ŏ	5
Pork Potatoes, Retail		•••	•••	•••	•••	•••	per Cwt.	ŏ	4	ŏ	"	ŏ	6	ő
T) !		•••	•••	•••	•••	•••	per Lb.	ŏ	ô	$2\frac{1}{2}$	"	ŏ	ŏ	3
1714	•• •••	•••	•••	•••	•••	•••	- 1	J	٠	-2	Ϊd.	٠	-	-
~	•• •••	•••					per Cwt.	0	5	0	to	0	15	0
· .							1							
Spirits:							non Callor	1	٠5	0		1	10	0
	•• •••	•••	•••	•••	•••	•	per Gallon		10	0	"	ì		0
	•• •••	•••	•••	•••	•••	•••	"	1	2	6	13	i		0
		•••	•••	•••	•••	•••	"	i	8	6	27		50	Õ
~ *	,	•••	•••	•••	•••	•••	per Lb.	ò	ŏ	2	"	ő		$\frac{0}{2\frac{1}{2}}$
m	••	•••	•••	• • • •	•••	•••	- 1	ŏ	ĭ	õ	"	ŏ	2	$\tilde{6}^{2}$
Mahaaaa		•••	•••	•••	•••	•••	"	ŏ	õ	6	"	ŏ	Ĩ	9
							"							
Wine: European .							per Gallon	٥	18	0		2	0	0
	•• •••	•••	•••	•••	•••	••• ;			12	ŷ.	"		10	ŏ
ALUSUAGHAL .		•••	•••	•••	***	•••	,, I	J		-	"	•		*

No. 45.—Average Rates of Wages for various Descriptions of Labour in the Provincial District of Auckland during the Year 1900.

[Extracted from Trade and Interchange (Part III) of Statistics of New Zealand.]

•	DESCR	IPTION O	F LABO	UR.					RA	TES	OF	WAG	E8.	
Farm Labourers, Ploughmen Harvesters Shepherds Stockkeepers Station Labourers Shearers Men Cooks on Stat	11 11 11 11	ard and L			•••	per A	Week n nnum week Sheep Week	0 0 1 39 45 0	s. 12 15 5 0 0 12 15	0 0 0 0 0	to ""	1 2 52 65 1 0	0 0 0 0 0 7	000000000000000000000000000000000000000
Artisans:— Bricklayers Carpenters Musons Plasterers Painters Smiths Wheelwrights						1	Day "" "" ""	0 0 0 0 0	9 8 8 9 7 7 6	0 0 0 0 0))))))))))	0 1 0 1 0 1 0 1 0 1	4 3 0	0 0 0 0 0
Cooks Laundresses General House Nursemaids Needlewomen	es (with Board and " "Servants,	Family), Lodging	with B	soard a	nd }	per	Innum IVeek " " " " " Day	0	0 15 18 10 12 4 3 2	0 0 0 0 0 0 0 6	" 65 <i>l</i> . to " " " " " " " " " " " " " " " " " "	1 1 0	10 10 5 0 15	0 0 0 0 0 0 0
Miscellaneous:— General Labou Stonebreakers Seamen, with Miners Dressmakers Milliners Storekeepers'	Board		•••		por	Oubic per I per per	Day Yard Month Day Week "	ĺ	6 2 0 7 10 15 10	0 9 0 6 0 0))))))))))))))))))))))))))	0 1 2	6 0 12	0

⁽a) Without board and lodging, but lunch always provided.

No. 46.—Abstract of Meteorological Observations taken at Wellington (140 feet above sea-level) during the Year 1900.

No. November	Temperatur	e opathe Air i	N THE SHADE,	MEAN HUMIDITY (Complete	Rainfall.
Months.	Absolute Maximum.	Absolute Minimum,	Mean.	Saturation = 100).	WATATABB
January February March April May June July August September October November December For the Year	Deg. Fahr. 76:0 79:0 75:0 70:0 62:5 61:5 61:0 65:0 68:0 66:5 70:0 78:0	Deg. Vahr. 45-0 44-5 46-0 42-0 37-0 36-0 34-0 37-0 37-0 39-0 40-0 45-0	Deg. Fahr. 61:1 60:2 61:5 58:2 52:5 49:0 47:8 50:9 50:1 55:0 55:7	Per cent. 67 64 68 75 73 71 73 71 76 67 67	Inohes. 2:41 1:92 3:56 5:53 5:66 2:44 8:09 4:50 6:09 4:40 1:83 4:48

BRITISH NEW GUINEA.

No. 1.—ESTIMATED AREA, and POPULATION (a) of each SEX, distinguishing the PRINCIPAL NATIONALITIES, in April, 1891.

	P	OPULATION, (a)	,
AREA.	Nationality.	Males.	Females.	TOTAL.
	British	No. 112	.No.	No. 115
	Other European	31	8	39
Sq. Miles, 90,540	Polynesian	56	33	89
	Malays and Javanese	18		18
	Other	11	_	11
	TOTAL	228	44	272

(a) Exclusive of the native population, estimated to number 350,000 in 1891. No later particulars can be given.

No. 2.—TOTAL AMOUNT of the PUBLIC REVENUE and EXPENDITURE in each of the Years ended 30th June, 1898, 1899, and 1900.

-	1897–98.	1898-99.	1899-1900.	
REVENUE EXPENDITURE	£ 10,281 15,995	£ 11,683 15,962	£ 13,631 21,301	

Note.—The cost of the administration in excess of the Revenue was borne by the Colonies of Queensland, New South Wales, and Victoria, to 1898, after which date the deficit was met from the "Accumulated Revenue Fund." In addition to the above expenditure there was spent during the year ended 31st March, 1898, £7,358, during the 15 months ended 30th June, 1899, £9,016, and during the year ended 30th June, 1900, £7,933, on the maintenance of a Steamer. In the year 1897-98, 3-7ths of this expenditure was borne by the Imperial Government and the remainder by the Colonial Governments. The contributions from the Imperial Government ceased in 1898.

No. 3.—Gross Amount of the various Branches of the Public Revenue and Expenditure during the Year ended 30th June, 1900.

:

BRANCHES OF REVENUE.	GROSS AMOUNT.	Branches of Expenditure.	GROSS AMOUNT.
Customs: Import Duties and Wavehouse Dues, &c. Goldfield Receipts	£ 10,815 1,753 1,266	Salaries: Civil List Other Vessels and Beats Allowances Buildings and Works Special Expenditure: Purchase and Survey of Land Government Agencies Miscellaneous	21,301
Total	13,834	TOTAL (a)	21,301

Note.—Detailed Finance returns are not available.
(a) See note to the previous table.

No. 4.—Total Number and Tonnage of British and Foreign Vessels (other than Coasting Craft) Entered and Cleared in each of the Years ended 30th June, 1898, 1899, and 1900.

			ENTE	RED.		CLEARED.						
YEARS.	British.		For	eign.	TOTAL.		Ввітізн.		Foreign.		TOTAL.	
	Vessels.	Tons.	Vessels.	Tons.	Vessels.	Tons.	Vessels.	Tons.	Vessels.	Tons.	Vessels.	Tons.
1897-8	90	12,362	2	1,280	92	13,642	74	11,629	2	1,280	76	12,909
1898-9	92	19,583	-	-	92	19,583	81	19,191			81	19,191
1899–1900	112	20,733	_	_	112	20,733	95	19,110	-	-	95	19,110

Note.—The number and tonnage of vessels that entered and cleared coastwise were :—

In 1897-8, 531 Vessels of 14,511 tons
. , 1898-9, 568 , , 15,886 , and in 1899-1900, 528 , , , 13,221 ,,

No. 5.—TOTAL VALUE of IMPORTS and EXPORTS in each of the Years ended 30th June. 1898, 1899, and 1900.

	Y	EARS.			Imports.	Exports. (a)	
1897–8		•••			£ 46,971	£ 24,247	
1898-9 1899-1900		•••	•••	•••	52,170 72,286	24,311 23,689	
 1000-1000	····	•••	•••	•••	12,200	23,003	

(a) Exclusive of the exports of gold. The value of the gold recorded as having been imported into Australia from British New Guinea in 1897-8 was £25,612, in 1898-9, £44,185, and in 1899-1900, £32,478.

No. 6.—VALUE of PRINCIPAL ARTICLES IMPORTED (including SPECIE) during the Year ended 30th June, 1900.

Prin	OIPAL .	ARTIO	Les.			Imports.
Alcoholic Liquors Boats						£ 4,697 4,534
Drapery	•••	•••	•••	•••	•••	• 5,630
Flour Hardware Ment, Preserved	•••	•••			•••	Cannot be stated.
Rice	•••	•••	•••	•••	•••	· ·
Timber	•••	•••	•••	•••	•••	J
Tobacco (Trade)	•••	•••	•••	•••		4,970
Specie	•••	•••		•••		8,050
Total Value Articles Imp	or P orted	RINGII 	PAL A	ND OT	HER 	.} 72,286

No. 7.-VALUE of PRINCIPAL ARTICLES EXPORTED (a) during the Year 1900.

		Pri	NCIPA	L ART	ioles.				Value.	
					£					
c	Copra					•••			2,225	
I	India-rubber								1,478	
P	Pearl Shell	•••	•••		•••				5,000 (b)	
S	Sandalwood				•••				Not stated.	
			VALUE LES Ex			AL ANI	OTE	(ER }	23,689	

⁽a) Exclusive of the exports of gold. See Note (a), Table No. 5. (b) Approximate figures.

No. 8.—RATES of CUSTOMS DUTIES LEVIED on the PRINCIPAL DUTIABLE ARTICLES IMPORTED, and TOTAL AMOUNT of CUSTOMS REVENUE paid into the Treasury, during the Year ended 30th June, 1900.

PRINCIPAL DU	ITIABLE AI	TIOLE	es.	RATES OF DUTY LEVIED DURING THE YEAR 1899-1900.
IMPO Ale, Beer, Porter, Cider, a In Wood	RT DUTIES.	•••	per Gallon	£ s. d.
"Bottles …	1	er six	reputed Qts.	909
Bacon and Hams		•••	per Lb.	0 0 1
Butter		•••	ad ral.	5%
Cheese		•••	per Lb.	0 0 1
Cocoa and Chocolate		•••	"	0 0 2
Coffee, Raw and Roasted		•••	"	0 0 2
Drapery, including Appar composed wholly or in I Linen, Wool, or other V	part of Cotte	n, Sill	s, ad ral.	10°/ _o
Glass and Glassware		•••	1)	10°/。
Hardware, Ironmongery,	and Hollow	ware	"	10°/°
Oil, Mineral		•••	per Gallon	0 0 6
Powder, Sporting		•••	per Lb.	0 0 3
Rice		•••	per Ton	0 10 0
Soap		•••	per Cwt.	0 4 8
Spirits		per I	roof Gallon	0 14 0 (a)
Sugar		•••	per Cwt.	0 2 4
Ten		•••	per Lb.	0 0 2
Tobacco: Unmanufactured an	d "Trade"		11	0 1 0
Manufactured			11	0 3 0
Cigars and Cigarette	es (including	g wrap 	opers) " per Gullon	O 4 0 Sparkling, 6s.; Australian, 2s.; Other, 4s.
TOTAL AMOUNT INTO THE TRE.		s Rev	CIAG SUNA	£10,815

⁽a) No allowance for under proof.

No. 9.—NUMBER of LETTERS, PACKETS, and NEWSPAPERS Received and Despatched during the Year ended 30th June, 1900.

Ler	rers.	Page	CETS.	Newspapers.		
Received.	Despatched.	Received.	Despatched.	Received.	Despatched.	
15,516	14,835	Not .	stated.	15,564	Not stated.	

No. 10.—Abstract of Meteorological Observations taken at Port Moresby (60 feet above sea-level) during each of the Years 1899 and 1900.

					TEMPERATURE IN THE		RAIR	RFALL.	
į	Mo	NTHS.			190	00.			
					Absolute Maximum.	Absolute Minimum.	1899.	1900.	
Jar	ưary				Deg. Fah.	Deg. Fah. 75	Inches. 5°5	Inches.	
Fel	ruary	•••	•••	•••		72	6.8	8.0	
Ма	ch			٠		74	13.7	0.8	
Ap	il	•••		.,.		74	3.6	1.2	
Ма	·			•••		72	3.9	8:4	
Ju	į е	•	•••	٠,٠		71	0.0	0.0	
Ju	ÿ	•••		*	Not stated	. 69	0.1	h 1	
Au	gust	•••				68	1.0		
Se	tember	•••		•	}	71	·· 67	11 1	
00	ober	•••	•••			71	0.2	Not stated.	
No	vember	•••	•••	•;•		71 .	5.6		
De	ember		•••	•••,	Į) (73	6.0	-{J	
								_	
	For T	не Үе.	AR	•••		··· 68	47.1		

No. 1.—Area and Population according to the Census taken in each of the Years 1891 and 1901.

Anni		Valan	_		Population.		
AREA.		 YEARS	•	 Males.	Females.	TOTAL.	
Sq. Miles. 7,740	1891	 		 66,367 66,874	54,813 53,250	121,180 120,124	

No. 2.—NUMBER of BIRTHS, DEATHS, and MARRIAGES during the Year 1900.

	-					BIRTHS.	DEATHS.	MARRIAGES.
Europeans						65	28	21
Fijians	•••	•••	•••	•••		3,616	4,385	1,385
Indians	•••		•••	•••		559	344	303
Rotumans	•••	•••	•••			124	103	2
Others	•••	•••	•••		•••	84	66	28
		то	TAL	•••		4,448	4,926	1,742

No. 3.—Number of Indian and Polynesian Labourers introduced into and sent away from-Fiji during the Year 1900.

Arrived.	Departed.	
No.	No.	
2,275	412	

No. 4.—Number of Schools and of Scholars in average Attendance during the Year 1900

	Sоноотs.		Canating to Arminian	
Governr and State-ai	Private.	TOTAL.	SOHOLARS IN AVERAGE ATTENDANCE.	,
No.	. No. 1,613	No. 1,616	No. 27,759	

11541—1

No. 5.—Number of Persons Apprehended or Summoned, Convicted, and Acquitted during the Year 1900.

NUMBER OF PERSONS	Apprehende	D OR SUMMO	NED :				8,853
	For Larceny.	For other Offences against Property.	For Offences against the Person.	For Offences against Masters and Servants Acts, including Acts relating to Indentured Coolies.	For other Offences.	Total.	NUMBER OF PERSONS ACQUITTED OR DISCHARGED.
In Inferior Courts (a) In Superior Courts	231 2	102 2	412 7	2,579	2,506 15	5,830 26	2,969 28

⁽a) Including Provincial Courts held under "Native Regulations."

No. 6.—Total Net Amount of the Public Revenue and Expenditure in each of the Years 1898, 1899, and 1900.

	1898.	1899.	1900.
REVENUE	£	£	£
	94,165	98,621	111,569
	75,894	(a) 97,127	108,375

No. 7.—NET AMOUNT of the various BRANCHES of the PUBLIC REVENUE and EXPENDITURE during the Year 1900.

Bránohés of Revenué.	NET AMOUNT.	Branches of Expenditure.	NET AMOUNT.
Customs: Import duties Export duty on silver coin (a) Warehouse Rents and Wharfage Dues Pilotage, Light, and Shipping Dues General Licenses Native Taxes (a) Yees of Court (including sale of seizures) Officers' overtime and other fees Registration Fees Patent, Marriage, and Divorce Fees Stamp Duty Postal Rent of Government Property Land—Sales and Survey Fees Immigration Depôt, Fees, &c Hospitals and Lunatic Asylum Water Rate (including supply to Shipping). Native Technical School Interest on fixed deposits Indian Return Passages withdrawn Poundage on "Provincial Dept. Deposit Account." Miscellaneous	£ 65,930 3 4,430 1,570 4,920 19,295 607 1,581 475 2,679 491 51 142 2,401 1,460 176 178 470 200 5,440	Governor and Legislature Colonial Secretary Audit Office Treasury Customs Port and Marine Lands, Works, and Survey Department Medical (including Hospital and Lunatic Asylum). Judicial and Legal Police and armed Native Constabulary Prisons Provincial Department Limnigration Department Education Postal Printing Department Clarges on account of Public Debt Transport Clarges on Account of Public Debt Transport Public Works (b) Pensions Miscellaneous	£ 2,714 1,450 682 3,540 2,916 1,877 1,653 8,414 8,609 5,271 3,769 7,425 7,224 1,359 1,192 1,510 9,302 1,493 29,878 2,196 5,906
Тотав	111,569	TOTAL	108,375

Note.—Part of the receipts and expenses connected with the introduction of Immigrant Labourers are accounted for under the "Immigration Fund." Full particulars respecting this Fund are not given in the Blue Books of the Colony.

(a) Export duties on Beche-de-mer are included with "Native Taxes."

(b) Inclusive of a sum of 8,353l, expended from deposits made in 1898 and 1899.

Note.—See note to the following table.
(a) Exclusive of 1,000l. deposited for the purpose of contribution to the Transvaal War Fund.
(b) Inclusive of Payments made towards the Redemption of Debt.

No. 8.—TOTAL AMOUNT of PUBLIC DEBT outstanding on 31st December, 1900, with the RATE of INTEREST payable thereon.

Imperial Loan not paying interest 94,136 4½ per cent 106,100		RATE OF	Inter	est.				AMOUNT OF DEBT OUTSTANDING.
	 _		iterest	•••	•••			
	44 per cent.	TOTAL	•••	•••		•••	•••	200,536

No. 9.—Number and Tonnage of British and Foreign Vessels Entered and Cleared in each of the Years 1898, 1899, and 1900.

					ENTI	ERED.			CLEARED.					
	Years.		Brr	rish.	For	EIGN.	То	TAL.	BRI	TISH,	For	eign.	To	ral.
			Vessels.	Tons.	Vessels.	Tons.	Vessels.	Tons.	Vessels.	Tons.	Vessels.	Tons.	Vessels.	Tons.
-1898			115	129,302	12	4,450	127	133,752	116	128,575	11	4,192	127	132,767
1899			115	120,916	15	7,875	130	128,791	112	119,669	13	6,987	125	126,656
1900	•••	•••	92	85,288	21	11,621	113	96,909	86	81,865	22	12,046	108	93,911

Note.—The decreased shipping in 1900 is stated to be partly due to the plague in New South Wales.

No. 10.—Total Number and Tonnage of Sailing and of Steam Vessels of each Nation Entered and Cleared during the Year 1900.

									<u> </u>	*.*.			
				ENTE	ERED.					CLE	ARED.		
NATIONALI OF VESSELS.		SAII	JING.	Sti	SAM.	To	ral.	SAI	LING.	ST	ЕАМ.	То	TAL.
-		Vessels.	Tons.	Vessels.	Tons.	Vessels.	Tons.	Vessels.	Tons.	Vessels.	Tons.	Vessels.	Tonsį.
British		17	. 8,956	75	76,332	92	85,288	14	8,039	72	73,826	86	81,865
Norwegian		15	9,171	-		15	9,171	16	9,596			16	9,596
German		1	777	-		1	777	1	777	-	_	1	777
Italian		1	436	-	_	1	436	1	436	-	-	1	436
American		3	1,191	-	_	3	1,191	3	1,191	-	-	3	1,191
Tongan	•••	1	46	-	_	1	46	1	46	-	-	1	46
TOTAL		38	20,577	75	76,332	113	96,909,	3è	20,085	72	73,826	108	93,911

No. 11.—TOTAL NUMBER and TONNAGE of SAILING and STEAM VESSELS ENTERED and CLEARED at EACH PORT with CARGOES and in BALLAST, during the Year 1900.

		ENTERED.							CLEARED.				
Ровтя.		SAI	LING.	ST	EAM.	то	TAL.	SAI	LING.	STI	EAM.	То	TAL.
		Vessels.	Tons.	Vessels.	Tons.	Vessels.	Tons.	Vessels.	Tons,	Vessels.	Tons.	Vessels.	Tons,
Levuka	•••	18	5,869	5	6,404	23	12,273	22	8,766	8	9,382	30	18,148
Suva	•••	20	14,708	70	69,928	90	84,636	14	11,319	64	64,444	78	75,763
TOTAL	•••	38	20,577	75	76,332	113	96,909	36	20,085	72	73,826	108	93,911

Note.—The number and tonnage of vessels entered and cleared from and to various countries with cargoes and in ballast cannot be given.

11541—1 L 2

No. 12.—Total Value of the Imports and Exports of Merchandise and of Bullion and Specie in each of the Years 1898, 1899, and 1900.

						Imports.		Exports.			
		YEAI	Rs.		Merchandise.	Bullion and Specie.	Total.	Merchandise.	Bullion and Specie.	TOTAL.	
					£	£	£	£	£	£	
18	398	•••	•••	•••	234,850	4,150	239,000	534,105	45	534,150	
18	399	•••	•••		263,069	18,877	281,946	481,856	80	481,936	
19	900	•••	•••		349,890	22,840	372,730	619,836	125	619,961	
								<u> </u>			

No. 13.—TOTAL VALUE of IMPORTS and EXPORTS (including BULLION and SPECIE) from and to EACH COUNTRY, distinguishing the EXPORTS of DOMESTIC and OTHER PRODUCE, during the Year 1900.

						Exports.	
. Cour	TRIES.			Imports.	Produce of Fiji.	Produce of other Countries.	TOTAL.
India Victoria New South Wales South Australia New Zealand Russia Guam Wallis Island Futuna Azores Samoa United States				£ 11,098 265,400 588 39,157 — 5,107 1,435 — 525 26,068 512 (a) 22,840	773 408 6	\$\frac{\xi}{2}\$,720 250 ,817 ,523 ,700 ,990 ,892 3 ,913 25 3 (b) 125	£ 10,720 250 71,817 408,523 7,700 6,990 4,892 3 108,913 25 3 125
То	TAL	• •••	•••	372,730	613,808	6,153	619,961

⁽a) Value of specie imported.

No. 14.—TOTAL VALUE of IMPORTS and EXPORTS (including BULLION and SPECIE) and AMOUNT of IMPORT and EXPORT DUTIES COLLECTED at EACH PORT during the Year 1900.

]	Ports.			Imports,	Exports.	IMPORT DUTIES COLLECTED.	EXPORT DUTIES COLLECTED.
1	Levuka	•••	•••	••	£ 87,958	£ 111,502	£ 19,910	£
s	Suva	•••			.261,932	508,334	46,019	_
1	Port not stated	•••	•••		(a) 22,840	(b) 125	_	3
		Total	•••		372,780	619,961	65,929	3

⁽a) Value of specie imported, on which no duty was levied, (b) Value of specie exported, on which a duty of $2\frac{1}{2}$ %, ad val. was levied.

⁽b) Value of specie exported.

 $_{\rm No.}$ 15.—Total Value of Prinoipal Airticles (including Bullion and Specie) Imported during the Year 1900.

PRINCIPAL ARTICLES.	VALUE.	PRINCIPAL ARTICLES.	VALUE.
Bacon and Hams Bags and Sacks Beer in Wood and Bottle Books Books Bran and Pollard Breadstuffs and Biscuits Butter and Ghee Casksand Tanks for Exporting Molasses, &c. Coal Copra Cordage Cutlery Dholl and Gram Drapery Drugs Fish Glassware and Crockery Grain: Rice Grase Hardware (see also "Nails," &c.) Hollow-ware. Iron: Bar, Rod, Sheet, Rails, and Pipes Galvanised Manufactures Jewellery Lextherware. Live Stock	£ 1,523 8,586 3,240 1,051 4,185 1,568 21,902 5,982 2,631 2,631 3,019 1,487 67,257 4,158 2,787 2,459 9,245 1,803 23,277 723 10,385 12,058 2,236 3,328 23,358	Manure Meats (see also "Bacon and Hams") Nails, Bolts, and Nuts Oil: Kerosene Other Paints Ship-chandlery Spirits, other than Methylated Stationery Sugar Timber, Rough, Dressed, and "Case" Tobacco of all kinds, including Cigars and Cigarettes and Cigarettes Vegetables and Parasols Vegetables and Green Fruit, including Beans, Pease, and Peasemeal Woodenware, including Furniture Bullion and Specie: Specie	£ 4,678 11,901 2,628 5,208 3,799 2,349 2,888 4,487 3,049 1,503 15,234 3,253 1,023 3,086 1,680 4,291 22,840
Inve Stock	2,976 7,996 770	TOTAL VALUE OF PRINCIPAL AND OTHER ARTICLES IMPORTED	372,730

Note.—The Countries from which the articles were imported cannot be stated.

No. 16.—QUANTITIES and VALUE of PRINCIPAL ARTICLES (including Bullion and Specie) Exported to Various Countries during the Year 1900.

1	Quantities.	Value.	ARTIOLES, AND COUNTRIES TO WHICH EXPORTED.	Quantities.	Value.
	Cwts. 375 16	£ 1,311 37	Peanuts: Now South Wales Now Zealand Sainoa	=	£ 1,326 1,004 1
•••	991	1,010	Total	-	2,331
	=	177 798 298	Pearl Shells : New South Wales		401
•••	_	1,263	Spirits (Colonial Distilled): New South Wales New Zealand	Gallons. 155,241 2,983	28,466 373
	1,072 1,880	10,720 17,448 1,109	Total	158,224	28,839
	770 10,199 699 563 1,060	7,700 98,313 6,990 4,824 10,600	Sugar: New South Wales New Zealand Other Countries	Ions. 456 32,504 1	5,473 388,496 18
	16,361	157,704	Total	32,961	393,987
•••		11,897 16,215	Tea: All Countries	Cwts.	127
•••		28,112	Bullion and Specie:		-
•••	Bushels. 9,408 25	946 4	Silver: Country not stated	_	125
	9,433	950	TOTAL VALUE OF PRIN- GIPAL AND OTHER ARTICLES EXPORTED	. £61	9,961
		Cwts 375 16 391 1,072 1,880 118 770 10,199 669 669 1,060 16,361	$ \begin{array}{c ccccccccccccccccccccccccccccccccccc$	Quantities. Value. COUNTRIES TO WHICH EXPORTED.	Quantities. Value. COUNTRIES TO WHICH EXPORTED. Quantities.

11541--1 L 3

No. 17.—Rates and Amounts of Customs Duties levied upon Principal Dutiable Articles Imported, and on all Dutiable Articles Exported, during the Year 1900.

	Artic	ilet.			RATES OF DUTY EXTIED DURING THE YEAR 1900.	AMOUNT RECEIVED.
IM	PORT	Duties.		-		£
Bacon and Hams	•••	•••		per Lb.	2d.	418-
Beer and Ale		•••	$\{p\}$	er Doz. Qts. gjer Gallon	2s. 1s.	} 1,183
Biscuits	•••			per Lb.	Sweetened and Fancy, 1d.: Other, 1d.	1,769
Boots and Shoes		•••	•••	per Pair	$ \int India-rubber-6d.; Other, 3d. to 2s. (i.e.) $	1,110
Butter and Ghee (a)		•••		per Lb.	cording to size).	686
Breadstuffs	•••	***	***		[Flour, 1l. per ton (2,000 lbs.); Other, 12½]	2,519
Dholl and Gram		•••		per Ton	21.	435
Drapery		•••			Cotton in the piece (b): Not exceeding 36 ins. in width, 1d. per yd. For every additional 36 ins. or portion	14,650
Drugs (other than O	niua)	•••	•••	ad val.	thereof, in width, 1d. per yd. Other, 12½ per cent. ad val. 12½ per cent.	437
	• •				(Dried, Sait, Preserved, and Chilled, 1d. ver)	e19
Fish	•••	•••	•••		lb.; Other, 121 per cent. ad val.	613
Grain, Rice	•••	•••	•••	per Ton	2%	. 2,246
Hardware, Cutlery, Nails, Bolts, and 1		Hollow	ware 	(Including	Nails, exceeding 1 in in length, 3s. per decent; Bolts and Nuts, id. per lb. (c); Other 124 per cent. ad val.	3,574
Iron, Galvanised: Rara, Rods and S	heets			per Ton	2l.	872
Manufactures	•••		•••	***, ***	Fencing, 2s. per cut. Barbed, 3s: Tanks, 10s. each.; Other Manufactures, 12ther per cond. ad val.	394
Merts (see also "Bac	on' and	l Hams')	***	J.Dried, Salt, Preserved, and Chilled, 1.d. per } { lb.; Other, 12½ per cent. ad val }	i 2,582
Oil (d): Kerosene	•••	•••		per Gallon	Not less than 100° test, 0d.; Other, 1s. 3d.	, 5,189
Other	•••				Medicinal, 12½ per cent. ad val.; Other, in bottle, 12½ per cent. ad val.; in bulk, 9d.; per gallon. (g)	1,135
Spirits (other than-	lethyl	nted)·	per .	Proof Gallon	14s. (Under proof, 14s. per liquid-gallon)	7,792
Sugar	•••	•••	•••	per Ļb.	$\frac{1}{2}d$.	429
Timber	•••			•••	Dressed, 2s. per 100 say. ft.; (e) Undressed, 1s. 6d. per 100. say. ft.; (e) (f) Sandalwood, Free.	3,139
Tobreco: Unmanufactured Manufactured	- 			per Lb.	ls. Cigars and Cigarottes, ös. ; Other, 3s.	3,531
Wine: Sparkling))ı	r six	reputed Qt*.	6s.	
Other	•••		•••	per Gallon	1 (Dardson (Claret) and Australian Oc. (410
				OUNT OF IMP ARTICLES	PORT DUTY RECEIVED ON PRINCIPAL AND U	65,929
12:	crour	Duties			ļ.	
Silver Coin over 107					British, 2½ per cent. ad val.; Other, Free.	3
						,

(a) The importation of elemangarine, butterine, or similar substitutes for butter is prohibited.
(b) Including articles undo principally of cotton.
(c) Belts and ants imported with, and belonging to, steel railway sleepers, and iron and steel rails and fish plates, may be imported Free of duty.
(d) The importation of all refined unineral oils (except gasoline or painters' spirit) which give off an inflammable vapour at a temperature of less than 38° Fah. is prohibited.
(d) The duty on timber to be computed on a thickness of 1 inch, and to be in proportion for any greater thickness Any thickness under 1 inch to be reckoned as 1 inch.
(f) Timbor, undressed, out for cases not exceeding 3 feet in length, for exporting fruit, Free.
(g) Mineral oils, used as fuel for oil engines, free of duty.

L 4

No. 18,—ESTIMATED NUMBER of LETTERS, NEWSPAPERS, PARCELS, &c., DEALT WITH during the Year 1900.

	LETTERS AND POST CARDS.	Book Packets, Samples, and Circulars.	Parcels.	Newspapers.
Internal External (from and to places outside the Colony) Total	No. 283,370 146,919	No. 33,853 23,945 57,798	No. — 1,633	No. 180,553 156,464 337,017

Note.—A telephone line is open between Suva and Ba, a distance of 120 miles.

No. 19.—Amount of Money Order Transactions between the Colony and Places Abroad during the Year 1900.

£ .£ 4,804 617		Money C)rders.
£	,	·Issued.	PAID
		£ 4,804	 £

No. 20.—EXTENT OF CROWN LANDS GRANTED and SOLD during the Year 1900, and TOTAL EXTENT ALIENATED up to the ond of that Year.

	1900.
Extent granted deres	Nil. 150
Total area alienated from 1877 to the end of 1900 (exclusive of land resumed by the Government)	424,149

No. 21.—APPROXIMATE AGREAGE under PRINCIPAL CROPS during the Year 1900.

BANAI	YAB.	COCOANUTS.	Matze,	PINEAPPLES.	Rioe,	Sugar Cane.	Tea,	Товассо.	Yams.
Acre 2,30		Aores. 22,858	Acres. 498	Aores.	Acres. 1,001	Aores. 19,877	Acres. 210	Aores. 25	Acres. 248

Note.—The above figures refer to the extent of land under cultivation by Europeans only.

11541—1

No. 22.—Number of various Kinds of Live Stock (owned by Europeans and Indians) during the Year 1900.

Horses,	HORNED CATTLE.	Ѕнеер.	Pigs.	GOATS.
No. 2,413	No. 16,930	No.	No. 1,834	No. 11,070

No. 23.—Average Prices of Various Articles of Use or Consumption during the Year 1900.

Wheat per Imp. Bushel. 6s. Wheaten Flour per 100 Lbs. 12s. 6d. Wheaten Bread per Lb. 2d. Horned Cattle Each. 11. 10s. to 5l. Horses " 100. , 30l. Sheep " 15s. , 30s. Goats " 10s. , 15s. Swine " 20s. , 40s. Eggs per Dat. 1s. 6d. Milk per Quart 34d. to 4d. Butter, Fresh per Lb. 1s. 3d. Cheese " 10d. Potatoes per Cwt. 7s. 6d. to 14s. Bacon and Ham per Lb. 1s. Beef, Salt " 3d. Jeef " 5d. to 8d. Mutton " 3d. Jeef " 3d. Goffee " 3d. " " 3d. " " 3d. "		ARTIC	LES.			Average Prices.
Swine	Wheaten Flour Wheaten Bread Horned Cattle Horses Sheep			· 1	per 100 Lbs. per Lb Each "	12s. 6d. 2d. 1l. 10s. to 5l. 10l. ,, 30l. 15s. ,, 30s.
Salt	Swine Eggs Milk			·	per Doz. per Quart	20s. ,, 40s. . 1s. 6d. 3½d. to 4d.
Beef, Salt " 5d. to 8d. " Fresh " 6d. " 9d. Mutton " 6d. " 9d. Pork " 3d. Rice " 2d. Coffee " 1s. 6d. Tea " 1s. to 2s. 6d. Sugar (Whito) " 2½d. to 3d. Salt 1d. Wine (Port and Sherry) " per Gall. 1l. 5s. Brandy " 1l. 10s. Beer " 6s. 6d. Tobacco " per Lb. 5s. 6d.	" Salt … Cheese Potatoes				per Cwt.	1s. 3d. 10d. 7s. 6d. to 14s. 1s.
Coolie	Beof, Salt ,, Fresh Mutton Pork		•••		33 33	5d, to 8d, 6d. ,, 9d, 8d,
Salt	,, Coolie Coffee Tea		•••		27 37	2d. 1s. 6d. 1s. to 2s. 6d.
Tobacco per Lb. 58. 6d.	Salt Wine (Port and Sherr Brandy	y)	•••		per Gall.	1d. 1l. 5s. 1l. 10s.
"Fijian Leaf	Tobacco ,, Fijian Leaf		•••		per Lb.	5s. 6d. 1s. 6d. 10s.

No. 24.—Average Rates of Wages for various Descriptions of Labour during the Year 1900.

Ľ	ESORIP	TION	OF LA	BOUR.			RATES OF WAGES.		
Prædial (Plantation Polynesians	work)	:				per Annum	71. to 141.		
Indians Fijians	•••		•••	•••	•••	per Day per Annum	1s. 6l. to 8l.		
Domestic: Indians Polynesians	•••	•••	•••	•••	•••	per Annum	18 <i>l. to</i> 30 <i>l.</i> 10 <i>l.</i> ,, 14 <i>l</i> .		
Trades: Carpenters Blacksmiths Painters Native Tinsmiths Native Sailors		•••	•••			per Day " " per Manth	10s. ,, 14s. 12s. 10s. 4s. 10s. 2l. to 5l.		

No. 25.—ABSTRACT of METEOROLOGICAL OBSERVATIONS taken at SUVA (10 feet above sea-level) for the Year 1900.

Months.						TEMPERAT	URE OF THE A	IB IN THE	MEAN HUMIDITY	
	210	ONTHS.				Absolute Maximum,	Absolute Minimum,	Mean.	Raturation = 100).	KAINPALL.
January						Deg. Fahr. 90·1	Deg. Fahr. 71.0	Deg. Fahr. 80	Per cent.	Inches, 14:36
February			•••			93.0	74.0	82	78	12-18
March	•••	•••				91.8	71.5	81	78 .	14.53
April	•••					87.2	68.0	79	78	8.64
Мау			•••	•••		86.6	63.0	75	73	2.43
June	•••	•••	•••			86.2	59-9	75	78	7.80
July	•••		•••		.,,	86.4	62.0	75	78	4.15
August				•••		86.0	61·1	76	78	12.45
September	•••					86.0	61.3	76	70	0.99
October	•••	•••	•••	•••		93.0	63.6	78	73	3.79
November	•••		•••			91.0	66-1	80	72	4.85
December	•••	•••	•••			93.2	67.0	83	63	3.70
	Fo	OR THE	YEAR	•••		93.2	59-9	78	74	89.87

FALKLAND ISLANDS.

No. 1.—ESTIMATED AREA and POPULATION according to the Census taken in each of the years 1891 and 1901.

ESTIMATED	Valva		POPULATION.	
Авил.	Years.	Mulcs,	Females.	Total.
Square Miles.		No.	No.	No.
6,500	1891 (April) 1901 (March)	1,086 1,203	703 840	1,789 2,043

No. 2.--Number of Births, Deaths, and Marriages during the Year 1900.

;	Birtas.	DEATHS.	Marriages.	
	-61	16	6	

No. 3.—NUMBER of GOVERNMENT and PRIVATE SCHOOLS, NUMBER of SCHOLARS of EACH SEX on the ROLLS, and NUMBER in AVERAGE DAILY ATTENDANCE, during the Year 1900.

DESCRIPTION OF SCHOOLS,	Number of	Sono	SCHOLARS ON THE ROLL.			
DESCRIPTION OF SCHOOLS.	Schools.	Males.	Females.	TOTAL.	ATTENDANCE OF SCHOLARS.	
Government	2	67	65	132	103	
Private: Roman Catholio	1	38	31	69	Not stated.	
Baptist	1	Not s	tated.	12	, ,,	
Falkland Islands Company (Darwin)	1	19	17	36	36	
Тотац	5		_	249		

Note.-In addition, there were 82 scholars on the rolls of itinerant schoolmasters.

No. 4.—Number of Persons Apprehended or Summoned, Convicted, and Acquitted during the Year 1900.

			N	UMBER OF PER	BONS CONVICTE	D,	Number
	 		For Offences against Property.	For Offences against the Person,	For other Offences.	Total.	OF PERSONS ACQUITTED OR DISCHARGED.
In Inferior Courts	 	 	5	3	(a) 49	57	8
In Superior Courts	•••			, ,	,	2	

(a) Most of these persons were received from vessels on charges of breaches of discipline, &c.

No. 5.—TOTAL AMOUNT of REVENUE and EXPENDITURE during each of the Years 1898, 1899, and 1900.

	1898.	1809.	1900.	
	£	£	£	
REVENUE (a)	13,039	13,219	15,576	
Expenditure	14,278	13,479	15,502	

Note.—The figures in the above table are exclusive of advances made and repaid.

(a) Exclusive of revenue from land sales; see note (a) to the next table.

No. 6.—Gross Amount of the various Branches of the Public Revenue and Expenditure during the Year 1900.

Branones of Revenue.	Gross Amount.	Branches of Expenditure.	Gross Amount.
Customs: Import Duties Export Port, Harbour, and Tonnage Dues Licences and Internal Revenue Fees of Court and Offices, &c Rents, inclusive of Lands Post Office Interest on Investments: Land Sales Fund Savings Bank Fire Brigade Overpayments recovered Miscellaneous	£ 4,575 1,038 152 671 513 4,995 832 947 1,450 77 66 260	Governor Colonial Secretary's Department Customs Port and Marine Audit Post Office and Conveyance of Mails Judicial Police and Prisons Medical Education Ecclesiastical Pensions Transport Interest on Savings Bank Deposits Public-Works and Buildings Colonial Engineer Miscellaneous	£ 1,452 1,239 98 149 17 2,991 427 806 601 636 455 223 314 1,082 2,628 784 600
Total (á)	715;576	Тотац	15.502
Advances repaid	2,151	Advances made	2,567

(a) Exclusive of revenue from land sales, amounting to £2,038. The proceeds from the sales of Crown lands are invested, and only the interest from the investments or edited to revenue.

PUBLIC DEBT, 1900-Nil.

No. 7.—Number and Tonnage of British and Foreign Vessels Entweel and Cleared in each of the Years 1898, 1899, and 1900.

Ī				ENTE	RED.					OLEA	RED.		,
	YEARS.	Brit	risii.	Fort	eign.	Тот	'AL.	Brit	ush.	For	eign.	Тота	eL. ?
1		Vessels.	Tons.	Vessels.	Tons.	Vessels.	Tons.	Vessels.	Tons.	Vessels.	Tons.	Vessels.	Tons.
	1898	9	14,159	37	47,972	46	62,131	8	14,109	, 36	47,907	44	62,016
1	1899	12	15,787	45	62,445	57	78,232	11	13,671	40	55,029	51	68,700
	1900	17	42,837	31	33,567	48	76,404	20	47,787	33	40,113	53	87,900 .

11541—1 L 6

No. 8.—Number and Tonnage of Sailing and Steam Vessels of each Nation Entered and Cleared during the Year 1900.

					ENTE	RED.					CLEA	RED.		
Nation of Vessi	•		SAIL	ING.	STE	AM.	Ton	AL.	Sair	ING.	STE	EAM.	Тот	AL.
			Vessels.	Tons.	Vessels.	Tons.	Vessels.	Tons.	Vessels.	Tons.	Vessels.	Tons.	Vessels.	Tons.
British			3	3,254	14	39,583	17	42,837	7	8,235	13	39,552	20	47,787
Norwegian	•••	•••	2	968		_	2	968	4	2,775	_		4	2,775
Danish				~			-	_	1	917	_		1	947
German		•••	2	1,865	11	22,357	13	24,222	3	3,559	12	25,206	15	28,765
Italian	•••	•••		_	1	2,500	1	2,500	_	_	1	2,500	1	2,500
American	•••		. 3	3,504	_	_	3	3,504	2	3,401	_		2	3,401
Chilian	•••	•••	7	1,268	5	1,105	12	2,373	5	620	5	1,105	10	1,725
Т	OTAL	•••	17	10,859	31	65,545	48	76,404	22	19,537	31	68,363	53	87,900

No. 9.—Number and Tonnage of British and Foreign Vessels Entered and Cleared from and to Each Country, with Cargoes and in Ballast, during the Year 1900.

Countries from		WITH (Argoes.			In Ba	LLAST.		Wı		OES AND LAST.	IN
AND TO WHICH ENTERED AND CLEARED.	BRIT	nsu.	For	EIGN.	Brit	ush.	Fori	eign.	Brit	tsii.	Form	eign.
	Vessels.	Tons.	Vessels.	Tons.	Vessels.	Tons.	Vessels.	Tons.	Vessels.	Tons.	Vessels.	Tons.
						ENT	ERED.					
United Kingdom	11	24,721	6	11,845			_	_	11	24,721	6	11,845
Germany	_	_	ι	578	_		-	_	_		1	578
United States	-	_	3	3,504	_	_	-	_	-	-	3	3,504
Mexico	-		1	707	-	. —	_	_	-	-	1	707
South America	6	18,116	13	15,408	_	_	7	1,525	6	18,116	20	16,933
TOTALS OF BRITISH }	17	42,837	24	32,042	_		7	1,525	17	42,837	31	33,567
TOTAL Vessels		74.	41 879			1:	7 525			76.	48 404	
				× =			RED.		<u> </u>			====================================
United Kingdom	8	19,107	7	12,890	<u> </u>		_	_	8	19,107	7	12,890
Belgium	1	1,276	_	_ '	-	_	_	_	1	1,276	_	-
United States	1	2,116	2	3,401	_	_	-	-	1	2,116	2	3,401
South America	10	25,288	23	23,278	-	_	1	544	10	25,288	24	23,822
TOTALS OF BRITISH }	20	47,787	32	39,569	-	_	1	544	20	47,787	33	40,113
TOTAL Vessels		87	52 ,356				1 544			87	53 ,900	~ .

No. 10.—Number and Tonnage of Vessels Entered and Cleared at each Port, with Cargoes and in Ballast, during the Year 1900.

				ENT	ERED.					CLEA	RED.		
Ports.		With C	ARGOES.	In Ba	Lī _l ast.	Тот	PAL.	Wirn C	ARGOES.	In Ba	LLAST.	Ton	AL.
		Vessels.	Tons.	Vessels.	Tons.	Vessels.	Tons.	Vessels	Tons.	Vessels.	Tons.	Vessels.	Tons.
Fox Bay		2	345	1	70	3	415	2	548	_	_	2	548
Hill Cove	•••	2	248	2	248	4	496	4	496	_	·	4	496
Port Howard			-	-		_		1	221	-		1	221
Port Stephens		1	221	2	442	3	663	2	442	-	-	2	442
Roy Cove		-	- "	1	221	1	921	2	442	-		2	442
Salvador		-	-	-	-	-	_	1	305	_	_	1	305
San Carlos		-	_	-		-	_	ı	168	_	-	1	168
Stanley	•••	36	74,065	1	544	37	74,609	39	84,734	1	544	40	85,278
TOTAL	•••	41	74,879	7	1,525	48	76,404	52	87,356	1,	514	53	87,900

No. 11.—Total Value of the Imports and Exports of Merchandise and of Bullion and Specie in each of the Years 1898, 1899, and 1900.

						:	Imports.			Exports.	•
	,	YEARS	3			Merchandise.	Bullion and Specie.	Тотац.	Merchandise.	Bullion and Specie.	Total.
						£	£	£	£	£	£
1898	•••		١	•••		71,487	1,500	72,987	106,984	-	106,984
1899	•••	•••	•••	•••	•••	72,348	1,630	73,978	139,203	-	139,203
1900	•••	•••	•••	•••	•••	65,248	1,700	66,948	111,539	-	111,539
							•				

No. 12.—Total Value of Imports and Exports (including Bullion and Specie) from and to each Country, distinguishing the Exports of Domestic and other Produce, during the Year 1900.

			1	Exports.	
Countries.		IMPORTS.	Produce of the Falkland Islands.	Produce of other Countries,	Total.
		£	£	£	£
United Kingdom	•••	59,947	105,912	-	105,912
Chili	•••	4,364	-		-
Uruguay	•••	1,461	-	-	_
Argentine Republic	•••	1,176	2,627	3,000	5,627
Total	•••	66,948	108,539	3,000	111,539

11541—1

No. 13.—VALUE of PRINCIPAL ARTICLES (including BULLION and SPECIE) IMPORTED from VARIOUS COUNTRIES during the Year 1900.

ARTIOLES, AND COUNTRIES WHENOE IMPORTED.	Quantities.	Value.	ARTIOLES, AND COUNTRIES WHENCE IMPORTED,	Quantities.	Value.
Apparel, Wearing:		£ 3,128	Hardware : United Kingdom	_	£ 4,37 <u>,</u> 4
Beer: United Kingdom	-	3,700	Live Stock: Argentine Republic	-	1,176
Boots and Shoes: United Kingdom Chili Total	-	1,592 55 1,6 1 7	Oilmen's Stores, Groceries, &c.: United Kingdom Chili and Uruguay		13,226 152
Building Materials (including Timber): United Kingdom Chili		2,789 528	Total Sheep Dip: United Kingdom	-	13,378
Total Clothing Material: United Kingdom		3,117	Ship's Stores: United Kingdom	-	4,381
Coal: United Kingdom	_	3,696	Spirits: United Kingdom		5,188
Fruit, Fodder, &c.:	_	8,509	Tobacco and Cigars: United Kingdom	—.	1,808
Uruguay, Total		1,352 4,861	Wine: United Kingdom		1,129
Furniture: United Kingdom	_	1,176	Bullion and Specie: Specie: United Kingdom		1,700
Haberdashery: United Kingdom		1,679	TOTAL VALUE OF PRIN-) OIPAL AND OTHER ARTICLES IMPORTED	£66	<u>1</u> 3,948

No. 14.—QUANTITIES and VALUE of PRINCIPAL ARTICLES of DOMESTIC PRODUCE EXPORTED to VARIOUS COUNTRIES during the Year 1900.

ARTIOLES, AND COUNTRIES TO WHICH EXPORTED.	Quantities.	Value.	ARTICLES, AND COUNTRIES TO WHICH EXPORTED.	Quantities.	Value.
Hides: United Kingdom	No. 977	£ 977	Tallow : United Kingdom	<i>Lbs.</i> 221,766	£ 2,500
Live Stock (Sheep, &c.): Argentine Republic	<i>No.</i> 18,319	2,627	Wool:	Lbs.	95,833
Skins: Seal: United Kingdom	No. 707	1,500	United Kingdom TOTAL VALUE OF PRIN-7 OIPAL AND OTHER	4,841,180	30,000
Sheep: United Kingdom	<i>No.</i> 41,000	4,202	ARTIOLES OF DOMES- TIC PRODUCE EX- PORTED.	£10	8,589

No. 15.—RATES of CUSTOMS DUTIES levied on ALL DUTIABLE ARTICLES IMPORTED and EXPORTED during the Year 1900,

Articles.	RATES OF DUTY LEVIED DUBING THE YEAR 1900
IMPORT DUTIES.	£ s, d,
Spirits and strong waters, liqueurs, cordials, and sweetened spirits (a) per Gallon	10s. to 23rd December; then 12s.
Wines: In bottles per Dozen rep. Quarts ,, casks	0 4 6 0 2 0
British Wines and all other unenumerated and unexempted beverages not liable to spirit duty (e)	0 3 0
Malt liquor, mum, spruce, cider, and perry : In bottles per Dozen rep. Quarts	6d. to 10th January
" casks	3d.to 10th January; ther 4d. to 23rd December; then 6d.
Cigars	0 5 0 0 3 0 0 2 0
TOTAL AMOUNT OF IMPORT DUTIES PAID INTO THE TREASURY £	4.575
EXPORT DUTIES.	£ s. d.
Wool	$\begin{array}{cccc} 0 & 0 & 0 & \frac{1}{2} \\ 0 & 0 & 0 & \frac{1}{2} \\ 0 & 0 & 0 & \frac{1}{2} \\ 0 & 0 & 3 \end{array}$
TOTAL AMOUNT OF EXPORT DUTIES PAID INTO THE TREASURY .£	1,038

⁽a) Perfumed spirits and Cologne water, and naphtha, or methylic alcohol in a crude state and not fit for use as a potable spirit or for admixture with a potable spirit, Free.
(b) Tobacco forming an ingredient in sheep wash, or hop powder manufactured in bond in the United Kingdom, Free.
(c) Prior to 11th January, 1900, British wines, orange wine, and orange champagne paid duty as "wine."

No. 16.—Amount Deposited in and Withdrawn from the Government Savings Bank during the Year ending 30th September, 1900, with the Number of Depositors and Amount standing to their Credit at the end of that Year.

	NUMBER OF	Amount.					
	DEPOSITORS ON SOTH. SEPT., 1900.	Doposited. (a) .	Withdrawn.	Standing to Credit of Depositors on 30th Sept. (a)		
	• • • • • •			, .	•		
	• • •	£	4	æ.	£		
	351 -	10,407		. 10,329	44,401		
			, .				

Note.—The above figures include deposits in the Private Penny Savings Bank.
(a) Including accrued Interest.

No. 17.—ESTIMATED NUMBER of LETTERS, NEWSPAPERS, PARCELS, &c., dealt with during 1900.

	Letters and Post Cards.	· Newspapers, Book Packets, Samples, · and Circulars.	Parcels.
Internal	 No. 2,591	No. 300 35,661	No, 35 1,925
TOTAL	 27,847	35,961	1,960

11541-1 L 8

No. 18.—Amount of Money Order Transactions between the Colony and Places Abroad during the Year 1900.

1	Money	ORDERS.
	Issued.	Paid,
	£	£
	7,117	263

No. 19.—TOTAL NUMBER of each DESCRIPTION of LIVE STOCK during the Year 1900.

Horses (a) 3,500 Horned Cattle (a) 7,000 Sheep		DES	Nunber.						
Sheep	Horses	•••				•••			(a) 3,500
(-	Horned Cattle	***	•••	•••	•••	•••	•••	•••	 (a) 7,000
1	Sheep	•••	•••		•••	•••	•••	•••	 .778,026
Pigs (a) 400	Pigs	•••	•••	•••	•••	•••	•••	•••	 (a) 400

⁽a) Estimated number in 1899. Later particulars cannot be given.

No. 20.—Average Prices of various Articles of Use or Consumption during the Year 1900.

		ARTIC	les.				PRIOES.
Wheaten Flour.				p	r Bag	of 100 Lbs.	18s.
Horned Cattle .		•••	•••	•••	•••	Each	11. to 51.
Sheep		•••	•••	•••	•••	"	4s. to 7s.
Horses		•••	•••	•••	•••	"	51. to 201
Swine		•••	•••	•••		"	11. to 51.
Butter, Fresh		•••	•••	•••	•••	per Lb.	2s. 6d.
" Salted			•••	•••	•••	,,	2s. 3d.
Cheese		•••	•••	•••	•••	,,	1s. 4d.
Beef		•••	•••	•••	•••	,,	5 <i>d</i> ,
Mutton		•••	•••	•••	•••	,,	2d,
Pork		•••	•••	•••	•••))	18.
Rice		•••	•••	•••	•••))	2d.
Coffee		•••	•••	•••	•••	"	28.
Tea		•••	•••	•••	•••	"	1s. 10d.
Sugar		•••	•••	•••	•••	17	4 <i>d</i> .
Salt, Common		•••	•••	•••	•••	**	2d,
Wine		•••	•••	•••	•••	per Gallon	15s. to 30s.
Brandy	••• •••	•••	•••	•••	•••	**	30s.
Beer, Bottled		•••	•••	•••	•••	per Quart	Is,
Tobacco	•••	•••	•••	•••	***	per Lb.	78, '

No. 21.—AVERAGE RATES of WAGES for VARIOUS DESCRIPTIONS of LABOUR during the Year 1900.

	ESCRI	ROIT	OF LA	BOUR.			RATES OF WAGES.
Praedial:							
Shepherds	•••	•••	•••	•••	•••	per Annum	60l. to 72l.
Boys		•••	•••		•••	per Month	31. to 51.
Labourers	•••	•••	•••	•••	•••	"	61. to 71.
Shearers		•••	•••	•••	pe	r 100 Sheep	153.
Sailors (Coasting Tr	rade)	•••	•••	•••	•••	per Month	51.
Domestic Servants	•••	•••	•••	•••	•••	,,	11. 10s. to 21.
Trades (in Stanley)	:						_
Blacksmiths	•••	•••	•••		•••	per Day	Town work. Ship work. 8s. 4d. to 16s. 8d.
Joiners	•••	•••	•••	•••	•••	,,	8s. 4d. to 16s. 8d.
Shipwrights	•••	•••	•••	•••	•••	, ,,	8s. 4d. to 16s. 8d.
Stone Masons	•••	•••	•••	•••	•••	"	8s. 4d. to 12s. 6d.
Sailmakers	•••	•••	•••	•••		,,	8s. 4d. to 10s.
General Labour	ers	•••	•••	•••	•••	,	6s. (a)

(a) Or 8d. per hour.

NATAL (including ZULULAND).

No. 1.—AREA and POPULATION as ENUMERATED at the CENSUS of April 6th, 1891, and as ESTIMATED on the 31st December, 1900.

		٠		POPULATION.										
YEARS.	ESTIMATED AREA.		Whites.		Coo	Coolies.		NATIVES.		MILITARY AND THEIR FAMILIES.		TOTAL		
			Males.	Females.	Males.	Females.	Males.	Females.	REFUGEES.		Females.			
1891 } (Census) }	Națal	Sq. miles. 18,750	No. 25,787	No. 21,001	No. 25,686	No. 15,456	No. 216,589	No. 239,394	No. —	No. 992	No. 105	No. 545,010		
1900 {	Națal Zululand	18,750 10,450	34,599	80,352	41,600	28,769	.371,153	423,497	12,435	Not s	stated.	942,405		

Note.-Zululand was annexed to Natal on December 30th, 1897.

No. 2.—Number of Assisted European Immigrants and Number of Coolie Immigrants and Emigrants, during the Year 1900, and Estimated Number of Free and Indentured Coolies in the Colony at the end of that Year.

	•		-					Number.
European Immigra Assisted	ints:	•••	•••	•••		•••		172
Coolie Immigrants		•••	•••	•••	•••	•••	•••	5,435
" Emigrants		•••	•••	•••	•••	•••	•••	665
Estimated Number the returns of	of Coolies the Immig	in the	Colony Departme	(from ent)	{ Free { Inde	 ntured		44,510 21,415
Тотаг	'	•••	•••	•••	•••	•••		65,925

No. 3.—Total Number of Births, Deaths, and Marriages (among the Population subject to European Law) during the Year 1900.

	Births, (a)			Mannage (I)		
Males.	Females.	Total.	Males,	Females.	Total.	MARRIAGES. (b)
No. 1,641	No. 1,525	No. 3,166	No. 1,466	No. 655	No. 2,121	No. 1,132

(a) Excluding births and deaths among Natives subject to Native Law.

(b) By Christian rites.

No. 4.-Number of Schools under Inspection, Number of Scholars on the Registers and in AVERAGE ATTENDANCE, and AMOUNT of FEES collected during the Year ended 31st December, 1900.

	NUMBER OF	Number	OF SCHOLAR REGISTERS.	Number of Scholars IN Average	Amount of Fres		
	Schools.	Males.	Females.	Total.	ATTENDANCE.	Collected.	
European :						£	
Farmhouse	163	257	327	584	494	2,920	
Other	79	5,185	4,742	9,927	8,022	19,200	
Native (State aided)	186	4,454	6,164	. 10,618	. 7,940	Not stated.	
Indian (Government and State aided)	29	2,825	456	3,281	1,754	238	

No. 5.—NUMBER of PERSONS CONVICTED and ACQUITTED in the MAGISTRATES' COURTS during the Year 1900.

N	UMBER OF P	ersons Convi						
Offences against Good Order.		Offences	Offences	Offences against the Master		TOTAL NUMBER OF PERSONS	NUMBER OF PERSONS ACQUITTED	
Municipal By-Laws, Breaches of.	Other.	àgainst Property.	against the Person.	and Servants Law and Indian Immigration Act.	Other Offences.	CONVICTED.	OR DISCHARGED.	
16,913	4,491	1,842	2,249	3,972	9,277	38,744	3,347	

Note .- The number of persons tried under Native Law cannot be stated.

No. 6.—TOTAL GROSS AMOUNT of PUBLIC REVENUE and EXPENDITURE in each of the Years ended 30th June, 1898, 1899, and 1900.

-	·			1898-9.	1899-1900.		
Revenu e Expénditüre			£ 1,964,315 1,799,607	£ (a) 2,081,349 (a) 1,914,725	£ (a) 1,886,710 (a) 1,590,522		

Note.—The above statement does not include receipts from or repayment of loans.

(a) Exclusive of the share of Customs Duties paid over to other Governments under the South African Customs Union Convention amounting to £18,797 in 1898-9 and £17,642 in 1899-1900.

No. 7.—TOTAL GROSS AMOUNT of the VARIOUS BRANCHES of the PUBLIC REVENUE and EXPENDITURE in the Year ended 30th June, 1900.

REVENUE AND RECEIPTS.	GROSS AMOUNT.	· Expenditure.	Gross Amount,
Customs, Import Duties, &c	£ (a) 560,415	Governor	£ 6,474
Port and Harbour Dues	52,106	Colonial Secretary	5,292
Excise	28,909	Agent-General	5,965
Stamps, Licenses, and Dues	154,817	Legislative Council and Assembly	12,530
Land Revenue:	}	Audit	4,346
. Sales	78,366	Customs	15,006
Rents, &c	10,880	Excise	3,035
Fines, Forfeitures, and Fees of Court	29,278	Treasury	398,274
Post Office	69,529	Secretary for Native Affairs	25,420
Telegraph	43,387	Judicial	68,064
Railways	792,384	Education	53,316
Miscellaneous	66,639	Postal and Telegraph	90,365
	}	Hospital and Asylum	16,532
•	j .	Police and Gaols	170,837
	ļ	Port and Harbour Department	23,134
		Agricultural Department	9,370
		Veterinary Department	11,151
	}	Zululand :	
		Chief Magistrate and Civil Commis-	2,327
		Medical Department	3,075
	1	Other	648
	Ì	Immigration '	2,876
		Savings Bank	1,184
		Mines Department	8,780
	}	Public Works Department	128,698
		Harbour Works Department	37,665
		Survey	6,124
	}	Railways	756,044
•		Volunteers	55,640
T.		H.M. Navy and Imperial Troops	35,893
	,	Control and Sale of Arms and Ammunition	7,964
•		Miscellaneous	29,893
TOTAL	(a) 1,886,710	Тотац	(a) 1,990,522
Loans raised	667,446	Expenditure from Loan Funds on Railways, Herbours, Telegraphs, and other Public Works	816,218

⁽a) Exclusive of the share of Customs Duties paid over to other Governments under the South African Customs Union Convention amounting, in 1899-1900, to £17,642.

No. 8.—Total Amount of Public Debt outstanding on the 30th June, 1900, with the Rates of Interest payable thereon.

YEAR ENDED 30TH JUNE.		R	ATES OF INTERES	т.		AMOUNT OF DEBT OUTSTANDING
YEAR ENDED SOTH JUNE.	3 per cent.	3½ per cent.	4 per cent.	4} per cent.	5 per cent.	on 30th June, 1900.
1990	£ 1,000,000	£ 3,714,917	£ 3,397,326	£ 758,700	£ 148,200·	£ 9,019,143

Note.—The accumulated Sinking Funds for the repayment of this Debt amounted to £343,703 on the 30th June, 1900.

No. 9.—Number and Tonnage of British and Foreign Vessels Entered and Cleared in each of the Years 1898, 1899, and 1900.

						ENTI	ered.			CLEARED.						
	YE	ARS.		Bri	TISH.	Foreign.		Total.		British.		For	EIGN.	TOTAL.		
				Vessels.	Tons.	Vessels.	Tons.	Vessels.	Tons.	Vessels.	Tons.	Vessels.	Tons.	Vessels.	Tons.	
1898 .		٠	:	590	1,159,694	100	104,897	690	1,264,591	569	1,140,770	118	121,461	687	1,262,231	
1899 .				608	1,265,350	126	131,956	734	1,397,306	606	1,258,666	110	122,680	716	1,381,346	
1990 .				646	1,280,613	124	136,926	770	1,417,539	625	1,257,026	126	138,154	751	1,405,180	

Note.—The figures given in the Table for 1899 and 1900 are exclusive of the number and tonnage of transports.

No. 10.—Number and Tonnage of Sailing and Steam Vessels of each Nation Entered and Cleared during the Year 1900.

					ENT	ERED.					OL	EARED.		
NATIONA OF Vesse			SATI	ing.	Sti	ean,	т	OTAI.	SAT	LING.	St	геам.	Т	TAL.
			Vessels.	Tons.	Vessels.	Tons.	Vessels.	Tons.	Vessels.	Tons.	Vessels.	Tons.	Vessels.	Tons.
	ited Kingdo	_	.37	39,247	609	1,241,366	616	1,280,613	43	54,247	581	1,211,625	624	1,265,872
	onial .		_	-	_	-	-	_	1	1,154	-		1	1,154
Russian			4	6,277	_	-	4	6,277	8	4,618	1	1,659	4	6,277
Norwegian Swedish.	an	d	40	29,550	10	3,963	50	38,513	37	26,258	13	7,159	50	33,417
Danich			5	3,861	1	2,397	6	6,258	ō	3,420	1	2,397	6	5,817
German .			12	11,509	23	41,552	35	58,061	15	13,014	21	39,821	36	52,835
Datch .			-	_	1	2,370	1	2,370	-	-	1	2,370	1	2,370
French .]	_		13	21,171	18	21,171			12	19,578	12	19,573
l'ortuguese .			-	_	3	160	3	160			3	160	3	160
Spanish .			_	_	1	1,921	1	1,921			2	4,005	2	4,005
Italian .			3	3,542	_	_	3	3,542	1	953	3	3,575	4	4,528
Anstrian .		.	1	1,353	2	3,027	3	4,380	1	1,353	2	3,027	3	4,380
American .		.	4	3,315	1	958	5	4,273	4	3,695	1	1,097	5	4,792
Total	••	.	106	98,654	664	1,318,885	770	1,417,539	110	108,712	611	1,296,468	751	1,405,180

No. 11.—NUMBER and TONNAGE of BRITISH and FOREIGN VESSELS Entered and CLEARED from and each Country, with Cargoes and in Ballast, during the Year 1900.

		With Ca	RGORS.			In Bai	LLAST.		With	Cargoes a	nd in B	LLASZ
COUNTRIES FROM AND TO WHICH ENTERED AND CLEARED.	Bri	тізп.	Fori	eign.	Brit	risn.	Fori	eign.	Bri	ITISH.	For	EIGZ,
AND OLEARED.	Vessels.	Tons.	Vessels.	Tons.	Vessels.	Tons.	Vessels.	Tons.	Vessels.	Tons.	Vessels.	Tora
						ENTE	RED.				,,,,,,,,,,,,,,,,,,,,,,,,,,,,,,,,,,,,,,	
United Kingdom	ฮจี	153,082	13	12,715	1	90		-	96	153,172	13	12,715
British Possessions: Cape Colony Mauritius India Ceylon Western Australia Victoria New South Wales New Zealand West Indies Other Sweden and Norway Java Belgium	282 3 19 5 38 10 41 5 8 —	728,803 4,126 23,590 5,714 87,892 13,738 84,112 15,5503 1,474 — 3,035	8 — 1 — 10 2 4 — — — — — — — — — — — — — — — — — —	10,977	57 -4 1 -1 -1 -1	37,680	-7 -2 	2,205	339 3 23 6 39 10 42 5 9 — 1	766,483 4,126 30,405 7,020 89,752 13,738 86,300 15,550 9,702 — 1,474 — 3,035	15 3 10 2 4 — — 20 —	13,12 2500 5,500 1,605 1,605 1,605 1,605 1,605
Portuguese Possessions: Delagoa Bay Beira Other Madagasear Guam United States Ohli Brazil Argentine Republic Other Foreign Countries	22 5 1 3 - 8 - 16 5	15,539 12,928 1,600 1,976 — 19,173 — 21,514 11,747	31 — — 7 — 12 2	54,423 — 6,210 — 12,424 2,666	4 4 - - - - 3	5,377 8,735 — — — — — — — — — 1,267	2 1 1 - - - -	99 533 1,797 — — — —	26 9 1 3 - 8 - 16 8	20,916 21,663 1,600 1,976 19,173 — 21,514 13,014	33 1 1 7 12 2	61,515 - 553 1,715 - 6,21 - 12,124 - 2,155
AND OF FOREIGN	569	1,214,096	679	129,583	77	66,517	91	7,343	646	1,280,613	770	136,938
TOTAL Vessels Tons		1,343				73,	860		<u> </u>	1,41	7,539	
						OLEA	RED.		,			
United Kingdom	48	99,020	<u> </u>	-	5	12,235	_	<u> </u>	53	111,255	-	-
British Possessions: Cape Colony Mauritius India Coylon Western Australia Victoria Now South Wales Now Zealand West Indies Other Sweden and Norway Java Bolgium	199 17 11 17 15 6 18 17 — 14 5 — 2	444;816 36,653 16,624 28,495 32,870 8,702 32,801 20,784 	- 6 - 2 - 7 - 2 - 6 - 2 1 - 3	1,584- 4,612 4,198 3,041 6,892 1,413 632 1,988	42 5 9 21 5 2 3 6 2 5 1 —	115;069 10;102 20,433 42,374 8,244 1,162 4,781 8,960 3,978 8,828 598 1,976	-4 -3 -8 -5 -5 -3 -4 -1	6;395- 2,054 6,120 4,880 4,859 2,177	241 22 20 38 20 8 21 23 2 19 6	559,884 46,752 37,057 70,869 41,114 9,864 37,582 29,744 3,978 39,352 10,811 5,884	10 5 15 5 2 11 5 1 1 3	7,976 7,976 10,916 1,573 1,573 1,574 1,576 1,576
Portuguese Possessions: Delagoa Bay Beira Other Madagascar Guam United States Ohili Brazil Argentine Republic Other Foreign Countries		65,558 46,536 12,820 16 5,371 36,528 1,154 8,566 21,657 4,016	32 ————————————————————————————————————	58,758 1,083 7,817 2,684 5,626 3,432	1 5 1 1 15 4	7,809 	38 - 3.2	714 7,704 - 3,113 1,178	58 24 7 2 8 14 2 6 27 6	73,367 46,536 12,820 996 13,215 30,928 3,596 10,034 51,352 11,086	32 ————————————————————————————————————	1,53,52 1,53,53 1,53,53 2,63 4,65
TOTALS OF BRITISH)	100	967,578	<u>,"</u>	98,600	139	299,448	⁴	(a)39,494	625	1,267,026	126	(a)i33,15
TOTAL { Vessels Tons		1,06	568 6,238	to of Way	183 338,942				751 1,405,180			

Note:—The Number and Tonnage of Vessels Entered and Cleared at each Port cannot be given.

(a) Sic in original.

343

No. 12.—Total Value of the Imports and Exports of Merchandise, and of Bullion and Specie, by Sea, in each of the Years 1898, 1899 and 1900.

				I	MPORTS BY SEA	۸.	Е	CPORTS BY SE	A.
	7	ears:		Merchandise.	Bullion and Specie.	Total.	Merchandise.	Bullion and Specie.	Total.
1898			•••	 £ 5,323,856	£ 45,816	£ 5,369,672	£ 1,205,365	£ 57,989	£ 1,263,354
1899				 5,354,298 5,911,718	1,359,209 782,783	6,713,507 6,691,501	1,325,052 916,094	560,528 209,273	1,885,580 1,125,367

Note.—Goods in transit for the interior are included in the returns of imports, though not in those of exports. The value of gold (the produce of the South African States) brought into the Colony and shipped at Natal ports is included in the returns of exports, but not in those of imports.

The value of goods imported and exported overland during the undermentioned years was, so far as recorded, as follows:—

		IMPORTS.		Exports.					
· Colonies.	1898.	1699.	1900.	1898,	1899. (b)	1	1900.		
,	1000.	1055.	1300.	1656.	1033. (0)	Dutiable.	Free.		
Transvaal	£	£ 5,011	£	£ 867,575	£ (a)1,122,783	.£ 104,599	£ 41,855		
Orange River Colony	-	-	100 707	53,049	(a) 113,348	28,877	6,245		
Cape Colony	–	-	163,705	17,716	62,174	65,070	13,287		
Other Places	–	-	IJ	377	1,613	_	ĩ		

Note.—A complete record of overland Imports was not kept prior to 1900.

(a) Trade was interrupted with the Transvaal and Orange River Colony for some months, on the outbreak of the war in October, 1899.

(b) Natal entered the South African Customs Union on January 3rd, 1899.

No. 13.—Total Value of Imports and Exports (including Bullion and Specie) from and to Each Country by Sea, distinguishing the Exports of Domestic and other Produce, during the Year 1900.

							Imports		EXPORTS BY SEA	•
£	Coun	TRIES	•				BY Sea.	Produce of Natal,	Produce of other Countries	Total.
United Kingdom				•••			£ 4,218,411	£ 143,390	£ 42,441	£ 184,831
British Possessions : Cape Colony	•••	•••	•••				304,314	286,676	146,351	433,027
Mauritius				•••	•••	•••	7,963	173	2,962	3,135
India				•••	•••		217,062	_	62,517	62,517
Straits Settlements				•••	•••	•••	3,421	_	-	-
Hong Kong				•••	•••		3,417	_	-	
Western Australia		•••	•••		•••		14,601	_	101	101
South Australia			•••	•••	•••		100,379		_	
Victoria					•••		526,213	20	705	725
New South Wales					•••		109,629			
Queensland				•••	•••		3,538	_	-	
New Zealand					•••	•••	58,396	_	-	
Other		•••	•••	•••			1,592	_	297	297
Тотав Ви	ITISII	Possi	ESBION	B			1,350,528	286,869	212,933	499,802

TOTAL VALUE of IMPORTS and EXPORTS (including Bullion and Specie) from and to EACH COUNTRY by SEA, distinguishing the EXPORTS of DOMESTIC and OTHER PRODUCE, during the Year 1900—continued.

	-						Imports	F	EXPORTS BY SEA.	
	Cot	INTRIES	3.				BY SEA.	Produce of Natal.	Produce of other Countries	Total.
	Con	tinued.					.	£	£	
Sweden and Norway	•••			•••	•••		£ 61,681	~_		£_
Germany			•••	•••			163,878	5,189	110	5,299
Holland		•••	•••	•••			31,001	3	75	78
Dutch Possessions in .	Asia	•••	•••	•••			1,852		-	_
Belgium		•••	•••	•••	•••		42,687	1,029	-	1,029
France		•••		•••]	27,665	25	_	25
Italy		•••	•••		•••		6,043	1,206	25	1,231
Africa: Beira		•••	•••	•••	•••		3,113	6,773	170,278	177,051
Delagoa Bay				•••			103,450	2,281	83,013	35,294
Inhambane	•••	•••	•••	•••	•••		4,111	217	6,231	6,448
Madagascar	•••			•••			5,012	241	196	437
Other Foreign par	s		•••	•••		{	13,234	1,215	14,984	16,199
United States	•••			•••			538,499	_	_	_
Brazil	••,		•••	•••	•••		7,656		_	
Argentine Republic		•••	•••	•••	•••		115,686	_	3	3
Other Foreign Countr	ies		•••	•••	•••		4,994	7	10	17
Bunker Coal (a)	•••	•••	•••	•••	•••		_	108,687	21,852	130,539
Ships Stores		•••	•••	•••				_	16,084	16,084
	T	JATO	•••	•••			6,694,501	557,132	568,235	1,125,367

Note.—See notes to the previous table. (a) The Countries to which the bunker coal was exported cannot be stated.

No. 14.—QUANTITIES and VALUE of PRINCIPAL ARTICLES (including Bullion and Specie) Imported by Sea from various Countries during the Year 1900.

Articles, and Countries whence Imported.	Quantities.	Value	ARTIQLES, AND COUNTRIES WHENGE IMPORTED.	Quantities.	Value.
Agricultural Implements: United Kingdom Germany United States Other Countries	=	£ 15,381 975 7,425 1,217	Apothecaries' Wares, &c.—vont. Sheep Dip: United Kingdom Other Countries	=	£ 2,167 812 2,979
Total Apothecaries' Wares, Drugs and Chemicals (including Opium): United Kingdom Cape Colony India Germany United States Other Countries	- - - - - - - - -	95,297 3,970 1,188 7,509 7,017 1,692	Apparel and Slops: United Kingdom		368,469 3,735 8,589 1,791 2,703 1,415 1,128
Total		116,573	Total		387,830

QUANTITIES and VALUE of PRINCIPAL ARTIQLES (including BULLION and SPECIE) IMPORTED by SEA from VARIOUS COUNTRIES during the Year 1900--continued.



345

				<u> </u>	
ARTICLES, AND COUNTRIES WHENCE IMPORTED.	Quantities.	Value.	ARTIOLES, AND COUNTRIES WHENCE IMPORTED.	Quantities.	Value
Bacon and Hams: United Kingdom Cape Colony Victoria United States Other Countries	Lbs. 1,400,540 85,763 71,569 23,247 87,990	\$ 42,566 2,785 2,246 1,078 2,550	Candles: United Kingdom Cape Colony Belgium Other Countries	Lbs. 2,120,212 50,340 160,719 4,643 2,335,914	£ 35,900 1,247 2,416 206
10001	2,000,100		Comicana Contra and		
Bags, Empty: United Kingdom India Other Countries	<u> </u>	916 29,047 544	Carriages, Carts, and other Wheeled Vehicles: United Kingdom United States Other Countries	= = =	9,367 4,816 403
Total		30,507	Total	<u> </u>	14,586
Beer, Ale, and Cyder: United Kingdom Germany Other Countries	Gallons. 301,858 39,760 9,889 351,507	35,141 5,632 1,317 42,090	Cement: United Kingdom Germany Bolgium Other Countries Total	= = = = = = = = = = = = = = = = = = = =	16,009 12,581 5,663 38 34,291
Bioyoles and Trioyoles: United Kingdom Cape Colony United States Other Countries Total		12,562 4,388 1,065 375	Cheese: United Kingdom Cape Colony Victoria Holland Other Countries Total	Lōs. 359,743 36,100 163,263 490,930 70,895	10,412 1,194 3,819 18,225 1,875
Books and Music, Printed: United Kingdom Cape Colony Other Countries		30,159 2,063 1,199 93,421	Clooks and Watches: United Kingdom United States Other Countries Total		10,689 1,883 1,092 13,664
Butter (including Margarine): United Kingdom	**Lbs.** - 281,707 - 48,048 - 13,770 - 1,916,852 - 45,932 - 138,380 - 75,008	10,562 2,663 1,335 80,607 1,984 5,038 2,609	Coal: United Kingdom Capo Colony United States Total Coke and Patent Fuel;	88,443 66 100 88,609	73,096 78 200 78,374
Total ,	2,519,697	110,693	All Countries		1,014
Ghce: India Other British Possessions Total	Lhs. 542,945 4,530 547,475	17.251 177 17,428	Cocoa and Chocolate: United Kingdom Germany Holland Other Countries	Lbs. 172,932 7,413 16,028 6,675	19,576 1,006 1,888 900
	***************************************	-	Total	203,048	23,370
1	1		H	1	l
Cabinetware and Furniture: United Kingdom Cape Colony India Germany United States Other Countries	= = = = = = = = = = = = = = = = = = = =	58,187 2,880 1,139 8,282 9,602 1,483	Coffee (excluding substitutes): United Kingdom Java Chindo Brazil Other Countries	Lbs. 280,431 48,842 42,776 831,548 126,958	6,414 1,628 1,129 7,656 2,670

QUANTITIES and VALUE of PRINCIPAL ARTICLES (including BULLION and SPECIE) IMPORTED by SEA from VARIOUS COUNTRIES during the Year 1900—continued.

ARTIOLES, AND COUNTRIES WHENCE IMPORTED.	Quantities.	Value.	Articles, and Countries whrice Imported.	Quantities.	Value.
Confectionery (a): United Kingdom Other Countries	<i>Lbs.</i> 819,208 54,945	£ 26,373 1,888	Fodder: Cape Colony Victoria United States	Lbs. 22,679,460 15,890,772 1,168,716	£ 13,813 35,486 1,780
Total	874,153	28,261	Argentine Republic Other Countries	27,756,911 2,426,992	47,161 1,772
Cotton Goods:			Total	69,922,851	100,012
Plain: United Kingdom Other Countries	Yards. 950,141 690,723	17,141 1,669	Fruits, Dried and Preserved:	${\it Lbs}.$	
Total	1,640,864	18,810	United Kingdom Cape Colony United States Other Countries	910,182 64,232 540,805 117,598	15,610 1,052 8,204 2,066
Printed and Dyed: United Kingdom	Yards. 2,194,753	36,723	Total	1,632,812	26,932
India Germany Other Countries	100,500 104,760 50,525	3,275 2,069 972	Glass and Glassware (including Bottles): United Kingdom	-	26,284
Ţotal	2,450,538	43,039	Germany Belgium Other Countries	=	6,401 3,428 473
Blankets: United Kingdom	Pairs. 224,764	19,913	Total		36,586
Belgium Other Countries	35,242 8,250	3,194 1,013	Grain : Dholl :	Lbs.	
Total	268,256	24,120	India Other Countries	4,088,885 18,045	(o) 14,735 57
Earthenware (including Bricks and Tiles): United Kingdom		26,745	Total	4,106,930	(o) 14,792
Germany Italy Other Countries		1,863 989 1,485	Maize (in Grain): United States Argentine Republic	Lbs. 24,462,743 19,471,545	44,424 30,473
Total		80,582	Other Countries Total	918,579 44,852,867	1,818 76,745
Essences :					
United Kingdom Other Countries	=	29,538 1,227	Maize (Crushed): United Kingdom Portuguese West Africa United States	Lbs. 883,961 48,860 3,457,848	2,246 125 6,937
Total		24,765	Argentine Republic Total	8,812,825 7,703,494	7,043 16,354
Fish, Preserved: United Kingdom United States Other Countries	7.bs. 1,894,868 198,574 134,925	46,651 6,130 2,973	Oats (b): Cape Colony	Ll·s. 1,121,279 796,001	4,156 1,824
Total	2,228,367	55,754	South Australia Victoria New Zealand	633,098 15,856,585 9,274,747	1,815 50,269 28,609
Flour, Meal, and Bran (Wheaten):	Lbs.	,	United States Argentine Republic Other Countries	1,066,799 3,647,097 360,805	2,476 6,657 1,015
United Kingdom Cape Colony South Australia Victoria	489,342 2,814,631 27,653,108 9,841,769	1,924 8,268 93,409 33,841	Total	32,758,911	96,821
New Zealand Delagoa Bay United States Argontine Republic Other Foreign Countries	2,140,800 468,678 33,929,763 1,573,121 321,344	7,139 1,934 117,992 2,197 880	Rice: United Kingdom India Other Countries	Cwts. 31,939 266,280 537	13,926 (d) 97,718 321
Total	79,282,656	267,584	Total	208,756	(d) 111,968

⁽a) Excluding a small quantity of Fancy Confectionery valued at £979.
(b) Excluding Oats (Seed), valued at £3,169.
(c) Including £342, the value of a quantity for which the weight was not stated.
(d) Including £3,934, the value of a quantity for which the weight was not stated.

QUANTITIES and VALUE of PRINCIPAL ARTICLES (including Bullion and Specie) Imported by Sea from various Countries during the Year 1900—continued.

ARTIOLES, AND COUNTRIES WHENCE IMPORTED.	:	Quantities.	Value.	ARTICLES, AND COUNTRIES WHENCE IMPORTED.	Quantities.	Value.
Grain—cont. Wheat: Victoria New Zealand Other Countries		<i>Lbs.</i> 905,213 1,366,858 140,733	£ 2,868 3,324 372	Iron and Steel—cont. Iron—cont. Bridge Materials: United Kingdom	_	£ 10 647
Total		2,412,804	6,564	Other (Pig, Bar, Hoop,		
Haberdashery: United Kingdom Cape Colony India Gérmany Other Countries Total			392,535 7,423 4,347 3,483 1,594 409,382	Anchors and Chains, —Rivets; Nails; Tanks; Sheets not Corrugated, and Wire Netting): United Kingdom Belgium Other Countries Total		41,484 2,530 1,897 45 911
Hardware and Clery (a): United Kingdom Cape Colony Germany United States Other Countries	Cut-		152,588 ⁴ 1,720 ⁴ 6,204 21,325 1,199	Steel: Bars, Plates, and Girders: United Kingdom Belgium Other Foreign Countries Total	=	21,687 4,441 911 27,039
Total		·· –	183,045	Railway Materials (Government and	1	
Hats: United Kingdom Other Countries Total			26,763 701 27,464	Private) (see under "Railway Materials"). Ironmongery: United Kingdom Germany United States	=	49,520 1,110 4,727
Hops: United Kingdom Other Countries		Civts. 2,800 133	9,953 838	Otlier'Countries Total		56,356
Total	•••	2,933	10,791	Jams:	Lbs.	
Hosiery: United Kingdom Other Countries Total			22,438 491 22,929	United Kingdom Cape Colony Victoria Now South Wales Now Zealand Other Countries	1,183,496 77,550 397,064 113,838 69,464 55,295	17,353 1,576 7,306 1,966 1,252 874
Iron and Steel:	***			Total	1,846,707	30,327
Iron: Piping: United Kingdom Cape Colony Germany United States Total			24,591 2,812 360 3,974 31,707	Leather, Manufactured (except Belting): United Kingdom Cape Colony Germany	<u>-</u>	173,905 1,178 4,127
	•••		.,,,,,,,	United States Other Countries	_ =	9,019 1,264
Sheets, Galvanized Corrugated: United Kingdom Sweden	and 	Tons, 5,646 170	(b) 79,162: 1,880	Total	_	189,523
Total		5,816	(b) 81,012	Leather Belting: All Countries	-	1,925
Fonoing=(including Rope): United Kiagdom Belgium	Wire		13,850 1,768 3,577	Linen Goods (including Sail and Canvas): United Kingdom United States Other Countries	=	13,823\ 1,837 785
United States Other Countries	•••	_	1,246	1		

⁽a) See also "Iron and Steel" and "Ironmongery."(b) Including £756, the value of a quantity for which the weight was not stated.

QUANTITIES and VALUE of PRINCIPAL ARTICLES (including BULLION and SPECIE) IMPORTED by SEA from VARIOUS COUNTRIES during the Year 1900—continued.

Articles, and Countries whence	Quantities,	Value.	ARTICLES, AND COUNTRIES WHENCE	Quantities.	Value.
Imported.			IMPORTED.		
Live Stock:	No.	£	Milk, Condensed:	Lbs.	£
Horses and Geldings: United Kingdom	348	6,600	United Kingdom Cape Colony	71,541	88,898 1,293
Victoria Other British Possessions	4,052 168	43,145 2,074	Victoria New Zealand		3,530 1,799
Argentine Republic	2,084	14,395	Other Countries	1 100,000	2,41
Total	6,652	66,214	Total	5,937,344	97,932
Sheep: Victoria New South Wales Other Countries	No. 12,104 1,420 1,080	9,209 1,486 1,326	Musical Instruments: United Kingdom Germany United States Other Countries	:	9,098 5,155 833 1,047
Total	14,604	12,021	Total	ļ	16,139
			:		
Machinery (excluding Machine Accessories):	i		Oatmeal:	ľ	
United Kingdom	1	184,630	United Kingdom		5,12
Cape Colony Germany	=	7,598 34,580	New Zealand United States		3,601 15,291
Holland Belgium	_	1,000 2,502	Other Countries		96
United States Other Countries		45,381 1,189	Total		24,980
Total	_	276,880	Oilmen's Stores (exclud- ing Painters' Colours) :		
			(See also "Jams.") United Kingdom	_	80,75
Malt:	Lbs.		Cape Colony	l	3,66
United Kingdom	5,161,705	81,220	Germany	i	7,260 1,571
Foreign Countries	373,230	2,420	United States Other Countries		5,75 1,51
Total	5,531,935	33,649	Total		100,512
Manures : United Kingdom Mauritius	_	8,263 1,030	Oil : Paraffin :	Gallons	
Victoria	= !	4,000 1,277	United States Other Countries	1,221,781 820	(a) 41,968 (b) 91
Other Countries	=	961	m	İ	
Total	_	15,584	Total	1,222,601	42,059
Leats: Chilled or Frozen (Beef			Other: United Kingdom	_	13,90
and Mutton):	Lbs. 905,153	12,729	India		6,44° 4,46°
South Australia	27,176	423	Other Countries		1,65
Victoria New South Wales Argentine Republic	8,743,170 7,994,186 228,000	97,120 86,269 2,280	Total	_	26,46
Total	17,897,685	198,821	Painters' Colours :		
D	· · · · · · · · · · · · · · · · · · ·	-	United Kingdom Other Countries	[=	15,409 787
Preserved: United Kingdom Cape Colony South Australia	Lbs. 788,958 40,849 82,900	29,178 1,104 1,534	Total		16,189
Victoria New South Wales	82,900 527,751 94,638	13,318 2,708	_		bor in a lan a
Queensland New Zealand	167,160 185,509	3,524 5,747	Paper, Printing and Type:		
Germany United States	42,708 2,790,097	2,115 65,315	United Kingdom		20,89
Other Foreign Countries	7,601	299	Germany Other Countries	1	4,23 1,09
Total	4,728,171	124,842	Total		26,23
	1		li	1	

 ⁽a) Including £1,902, the quantity for which was not stated,
 (b) Including £58, the quantity for which was not stated.



QUANTITIES and VALUE of PRINCIPAL ARTICLES (including Bullion and Specie) Imported by Sea from various Countries during the Year 1900—continued

ARTICLES, AND COUNTRIES WHENCE IMPORTED.	Quantities.	Value.	ARTICLES, AND COUNTRIES WHENCE IMPORTED.	Quantities.	Value.
Pickles, &c. :	Lbs.	£	Spirits-cont.	Gallons.	£
United Kingdom Other Countries	467,201 12,924	11,021 318	Gin: United Kingdom Holland	19,376 14,631	3,841 1,411
Total	480,125	11,339	Other Countries	3,334	595 5,847
Plate and Jewellery :			Total		
United Kingdom Other Countries	=	30,037 1,475	Whisky:	Gallons.	
Total		31,512	United Kingdom Other Countries	155,620 1,976	64,086 889
Potatoes (including Seed			Total	157,596	64,975
Potatoes): United Kingdom		6,279			
Victoria France Other Countries	=	7,893 5,232 2,604	Stationery: United Kingdom	_	52,785
Total		22,008	Cape Colony Other Countries		1,612 1,548
m 11			Total	_	55,945
Railway Materials (Governmentand Private): United Kingdom		363,868	Sugar :		
Cape Colony Germany	=	684 14,368	Unrefined :	Lbs. 1,023,407 30,936	6,004 226
Holland Belgium	=	1,573 3,934 1,475	Other Countries Total	1071019	6,230
Delagoa Bay United States		4,297	20		
Total	_	390,199	Refined:	Lbs.	2,621
Wooden Sleepers:		10,761	United Kingdom Germany Holland	301,257 216,826 178,269	1,510 1,039
United Kingdom Western Australia	= :	1,599	Other Countries	62,796	705
Total		12,360	Total	759,148	5,875
Rope and Cordage (except Wire Rope) :					
United Kingdom British Possessions		14,200 959	Tea: United Kingdom	Lbs. 170,145	7,993
Foreign Countries		470	India Hong Kong	52,091	1,030 1,114 1,564
Total	_	15,629	China Other Countries	44,896	963
Saddlery and Harness:			Total	410,390	12,664
United Kingdom Cape Colony	=	26,826 3,506	Telegraph and Electrica	1	
Other Countries Total		30,892	Materials: United Kingdom Cape Colony	i	· 32,618 3,807
			Germany United States	=	4,639 2,181 101
Soap:	Libs.		Other Foreign Countries 'Total		43,349
United Kingdom Other Countries		(a) 34,711 677			
Total	4,776,416	(a) 35,388	Tents and Tarpaulins :		23,704
Contact or	,		United Kingdom Other Countries		801
Spirits: Brandy: United Kingdom	Gallens. 16,789	14.285	Total	-	24,505
Cape Colony France	17,276 9,022	14,285 7,041 6,968			
Other Countries	838	28,726	Tobacco: Unmanufactured: All Countries	Lbs. 87,858	4,498
Total	+3,020	20,720	MI Committee		.,

⁽a) Including 3221, the value of a quantity for which the weight was not stated.

QUANTITIES and : VALUE of PRINCIPAL ARTICLES (including BULLION and SPECIE) IMPORTED by SEA from the VARIOUS COUNTRIES during the Year 1900—continued.

ARTICLES, AND COUNTRIES WHENCE IMPORTED.	Quantities.	Value.	ARTICLES, AND COUNTRIES WHENCE IMPORTED.	Quantities.	Value.
Tobacco—cent. Manufactured (including Cigars, Cigarettes and Snuff): United Kingdom Cape Colony India Germany Holland Delagoa Bay Egypt United States Other Countries	Lbs 233,636 142,001 10,189 30,437 4,171 3,706 2,793 199,882 2,665	£ 43,663 26,277 1,532 5,697 979 1,341 1,326 24,256 670	Wood and Timber—cont. Unmanufactured (except Teak): United Kingdom Cape Colony Western Australia Sweden Germany United States Other Countries	Cubic Feet. 903 10,000 1,804 918,661 18,176 501,825 4,727 1,456,096	£ (a) 2,930 2,706 (b) 1,886 (c) 31,763 1,371 19,389 333 60,378
Total	629,480	105,741	Woollen Goods: Cloths: United Kingdom Other Countries	Yards. 87,136 4,278	(d) 6,035
Toys: United Kingdom Cape Colony India		, '24,042 3,676 1,101	Other Countries Total	91,414	(d) 7,030
Germany Other Countries		2,338 2,639	Blankets and Rugs: United Kingdom Other Countries	Pairs. 120,103 3,880	(e) 33,394 658
Total		33,856	Total	123,983	(e) 34,052
Wine (in Wood and Bottle): United Kingdom Cape Colony Germany Belgium France Portugal Other Countries	Gallons 31,665 80,137 2,991 869 11,298 2,609 7,388	24,906 23,061 1,187 1,514 7,730 1,368 2,042	Bullion and Specie: Bullion: Gold: United Kingdom Inhambane Total Silver: United Kingdom Inidia		377 600 977 8,100 3,910
Total	136,857	61,758	Total !		12,010
Wood and Timber: Bores:		4,018 1,105 1,908 476	Specie: Gold: United Kingdom Cape Colony Victoria France Dolagon Bay Total	=	341,689 100,000 100,000 20,000 90,000
Total		7,502			1 '
Planed and Groored (except Teuk): Sweden United States Other Countries	Cubio Feet. 384,094 167,880 974	28,702 10,831 191	Silver: United Kingdom Foreign Countries Total		187,45 63 138,08
Total	552,948	34,724	TOTAL VALUE OF PRIN- OIPAL AND OTHER ARTICLES IMPORTED BY SEA.	£6,89	34,501

⁽a) Including 2,729l, the quantity for which was not stated, (b) Including 1,796l, the quantity for which was not stated, (c) Including 261l, the quantity for which was not stated, (d) Including 203l, the quantity for which was not stated, (e) Including 743l, the quantity for which was not stated.

No. 15.—QUANTITIES and VALUE of PRINCIPAL ARTICLES of DOMESTIC PRODUCE EXPORTED by SEA to VARIOUS COUNTRIES during the Year 1900.

ARTICLES, AND COUNTRIES TO WHICH EXPORTED.	Quantities.	Value.	ABTIOLES, AND COUNTRIES TO WHICH EXPORTED.	Quantities.	Value.
Bark: United Kingdom Germany Other Countries	Tons. 7,926 622 352	£ 41,199 3,385 1,895	Skins: Calf, Sheep, and Goat: United Kingdom Other Countries	<i>Lhs.</i> 214,667 1,718	£ 8,552 35
Total	8,900	46,479	Total ·	216,385	8,587
Beer and Ale: Cape Colony Beira	Gallons. 118,121 1,330	11,108 132	Sugar: Raw: - United Kingdom Cape Colony Africa:	<i>Lbs.</i> 150,670 16,796,665	1,158 139,955
Total	119,451	11,240	Beira Other parts	405,918 39,234	3,537 348
Coal: Cargo: Cape Colony Other Countries	Tons. 4,559 856	7,260 964	Total	17,392,487	144,998
Total	5,415	8,22,4	Refined: All Countries	<i>Lbs.</i> 1,171	11
Bunker	Tons. 89,205	108,687	m		
Coke and Patent Fuel:	Ton#.	37	Tea: United Kingdom Cape Colony Other Countries	Lbs. 45,813 360,054 6,297	1,679 11,397 271
			Total	412,164	13,347
Coffee: All Countries	Lhs. 31,706	1,565	Tobacco: Unmanufactured: Cape Colony	<i>Lbs.</i> 530,065	12,552
Fruit, Fresh: Cape Colony Other Countries	=	6,867 1,168	Beira Total	1,500 531,565	133
Total Grain : 	Lbs.	8,035	Manufactured, including Cigars and Cigarettes; Cape Colony Portuguese East Africa	Lbs. 164,616 8,763	6,066 477
Cape Colony Other Countries	14,878,483 8,400	59,454 54	Total	173,379	6,543
Total	14,886,883	59,508			**. · · · · · · · · · · · · · · · · · ·
Hair, Angora : United'Kingdom	Lbs. 148,482	9,598	Wool, Sheep's: United Kingdom Germany Belgium	<i>Lbz</i> . 2,425,302 64,996 82,043	58,565 1,686 902
Hides, Ox and Cow:	.Vo. 118,010	16,785	Total	2,522,341	61,103
Cape Colony Foreign Countries	412,803 36,063	3,810 1,113	TOTAL VALUE OF PRIN- CIPAL AND OTHER ARTICLES OF DOMESTIC'S	£557	132
Total	566,876	21,658	PRODUCE EXPORTED BY SEA.	2001	,,,,,,,,,,,,,,,,,,,,,,,,,,,,,,,,,,,,,,,

No. 16.—RATES and AMOUNT of CUSTOMS and TRANSIT DUTIES levied upon PRINCIPAL DUTIABLE ARTICLES IMPORTED during the Year 1900.

[Transit Dues only were levied on Goods Imported or removed from any Bonding Warehouse for conveyance to places outside the South African Customs Union.]

	IMPORT DUTIES.	(a)	TRANSIT DUTIES	3.
PRINCIPAL DUTIABLE ARTICLES.	RATES OF DUTY LEVIED DURING 1900.	Amount Received.	RATES OF DUTY LEVIED DURING 1900.	Amount Received.
IMPORT DUTIES, &c.		,		
Ale, Beer, and Cider: In Bottle per Imp. Gall. In Wood ,	1s. 6d. 1s. 3d. (Medicinal Preparations	£ 19,493	3% ad val.	£ 43
Apothecaries' Wares, Drugs and { — Chemicals (including Opium).	20%, Acetic Acid 3s. per gall., other 7½% ad ral. (b)	9,566	3%, " (1)	53
Apparei and Slopsad ral.	7½%	25,677	3% "	311
Bacon and Hams per Lh. Beads, Kafir	2d. 3d. 12¼°/ ₆ 3d.	7,802 2,109 2,077 28,347	3/° " 3/° " 3/° " 3″, "	100 — — 226
Cabinetware and Furnituread val.	School and Church Furniture, Free; other	4.773	School and Church Fur- niture, free; other, 3%	;
Candles <	2d. 20% 6d. 3d. { Raw, 6s. 3d. : Roasted, } or Ground, 16s. 8d. 18s. 9d.	8,595 2,084 5,154 7,740 2,019 7,408	ad val. 39 ad val. 39 39 39 39 39 39	118 — 22 65 43
Cotton Manufactures: Plain ad val. Printed and Dyod	73°/ 73°/ 20°/ _c	1,409 2,689 4,639	3°/0 " 3°/0 " 3°/0 "	20 9 2
Essences ,,	20%	2,363	3% .,	13
Fish, Preserved per Lb. Flour. Meal, and Bran (Wheaten)	1d. (v) (Flour and Meal, 4s. 6d. per 100 lbs.; Bran, 71%	7,079 } 2,910 {	3%, ,, Flour and Meal, Free; Bran, 3% ad val.	143
Fodder per 100 Lbs.	{ ad val. 1s. 6d. { Dates, 4s. 2d. per 100 lbs.; other, 2d. per lb.	17,176 } 5,407	3% ad val. 3% ,,	21
" Preserved per 100 Lbs.	2s. 9d.	, 5,680	3% ,,	13
Grain: Dholl , Maize (in the grain) , , (crushed or prepared) , Oats , Rice , Rice	24, 28, 24, 73°%	3,802 34,863 4,697 7,099	9% " 9% " 9% " 3% " 3% " 3% " Guns, double-barrelled, of an original value in	1 93 -31
Guns and Gun Barrels per Barrel	Single, 11. and 7½°, ad ral.; Double, 15s. and 7½°, ad ral.	720	Europe of 8 <i>l.</i> 6 <i>s.</i> 8 <i>d.</i> or upwards, 5 <i>s.</i> each; Guns, single-barrelled, of an original value in Europe of 4 <i>l.</i> 3 <i>s.</i> 4 <i>d.</i> or upwards, 2 <i>s.</i> 6 <i>d.</i> each; Other, 3 ⁹ / ₁₀ ad eal.	-
Haberdashery ad val.	75%	28,666	of an ent.	196
Hardware and Cutlory "	7,5%	12,692	8°/ ₂ ,,	23
Iron Sheets, Galvanized and Corru- gated (d) " Ironmongery "	73% 73%	5,033 3,785	3° , ,,	6
Jams per 100-Lbs.	18s. 9d.	9,567	.5% ,,	36
Leather, Manufacturedad val. Live Stock: Horses and Geldings	Belting and Bookbinders' leather, also Enamelled leather, Free; Other, 72% Horses, Free; Geldings, 11. 10x. each.	12,064	Belting and Bookbinders' Leather, also Enamelled leather, Free; Other, 30°, ad val. Horses, Free; Geldings, 3°/, ad val.	. (

⁽a) See Note (a) on following page.

(b) Substances for destroying pests and diseases in plants and animals: sulphur, carbonate of ammonia, potash and soda, carbonate, bi-carbonate, caustic, crystals, and silicate, Free.

(c) Not being of South African catching.

(d) Iron sheets, galvanized but not corrugated, Free.

RATES and AMOUNT of CUSTOMS and TRANSIT DUTIES levied upon PRINCIPAL DUTIABLE ARTICLES IMPORTED during the Year 1900-continued.

				IMPORT DUTIES(a).	Amount	TRANSIT DUTIES.	Amount
PRINCIPAL I	UTIABL	E ARTIO	DLES.	RATES OF DUTY LEVIED DURING 1900.	Received.	RATES OF DUTY LEVIED DURING 1900.	Amount Received.
Impor	r Dotii	s, &c.			£		£
Malt		pe	r 100 Lbs.	2s. Of wood, per gross of boxes containing not	4,413	3°/ _o ad val.	32
Matches	• •••	•••		boxes containing not more than 100, 2s.; Fusces or Vestas, per gross of boxes containing not more than 50,	3,264	3°/。 "	21
Meats: Preserved or Sa	lted	•••	per Lb.	28. 2d.	17,113	3%, ,,	167
Milk, Condensed	•••	pe	er 100 Lbs.	4s. 2d.	9,874	3% "	113
0il : Paraffin		1	per Gallon	Fish, 1s.; Other, if in vessels of not less than	11,220	3% "	39
Other (except es and perfumed		chemical	1} "	one Imp. quart, 3d.; otherwise, 7½% ad val.	3,093	3% . "	15
Oilmen's Stores (se	e also Ja	ms, &o.)	ad val.	7½%	6,596	3°/ ₀ "	254
Pickles, &c	•••	·	per Lb	2d.	3,294	3% ,,	20
Saddlery and Harn	ess	•••	ad val.	7½°/ ₆ (4s. 2d. (not including	2,051	3% ,,	9
Soaps	•••	pe	er 100 Lbs.	toilet soap and soap powders).	9,093	3%, "	84
Spirits (a)		•••		Forfumed, 1l. per Imp. gallon; Other, not exceeding the strength of proof, 15s. per Imp. gallon.	$\Bigg\} 107,874 \Bigg\{ \Bigg[$	If of an original value of 16s. 8d. per gallon and upwards, 6d. per gallon; Other, 3% ad val.	74
Stationery (b)	•••	•••	ad val.	7½°/,	3,323	3°/, ad val.	26
Tea	•••	•••	per Lb.	6d.	2,133	3°/ ₀ "	54
Tobacco (o) Unmanufactured Manufactured Cigars Cigarettes Snuff	d		··· ;; ··· ;; ··· ;; ··· ;;	Stemmed, 2s. 6d.; Unstemmed, 2s. Cut, 3s. 6d.; Unout 3s. 6s. and 7½% ad val. 4s.	6,207 8,739 11,475 34,969 43	Manufactured tobacco and cigars, if of an original value of 16s. 8d. per lb. and upwards, 6d. per lb.; Other, 3% ad val.	$ \left\{ \begin{array}{c} 2 \\ 3 \\ 13 \\ 47 \\ \end{array} \right. $
Тоув		•••	ad ral.	73%	2,837	3% ad val.	23
Wine		•••		Claret, not exceeding 20% of proof spirit, 6s.; Other, not exceeding 50% of proof spirit, 9s. per Imp. gallon (d).	27,956	If of an original value of 16s. 8d., per gallon and upwards, 6d. per gallon; Other 3% ad val.	53
Wood (except Teak	i)	por	· oubio foot	Unmanufactured, 1d.; planed or grooved, 11d.	} 5,726	3° ₀ ad val.	3
Woollen Manufact Cloth Blankets and R		•••	ad val. ,,	71% 20%,	440 7,059	3% " 3% "	9
TOTAL AMOUNT OF DUTIES RECEI OTHER ARTICL	VED ON				649,878	_	3,208

Note.—All articles that were imported for the use of the Government of the Transvaal were free of duty.

(a) Natal entered the South African Customs Union on 3rd January, 1899. The other Colonies, &c., constituting the South African Customs Union were the Cape of Good Hope, the Orange Free State (now Orange River Colony), British Bechuanaland, Basutoland, and the Bechuanaland Protectorate. A robate of duties was allowed on goods entered for removal overland to any colony, state, or territory outside the South African Customs Union.

All raw produce of South Africa imported overland and all articles grown, produced, or manufactured within the Customs Union, are free of duty, with the exception of spirits. The duty imposed upon such spirits was the same as the excise duty leviable on spirits, unless a like duty of not less amount had been paid elsewhere in the Customs Union. Should: a less amount have been paid, a duty equal to the difference was leviable.

Flour and meal manufactured from other than South African wheat and intended for consumption in the Colony, shall be free of duty to 30th June, 1903. Flour, not manufactured from South African wheat, imported into and removed from the colony to any other colony, state, or territory in the Union is subject to duty at the rate of 4s. 6d. per 100 lbs.

(b) Paper for Newspaper and Book printing, Free.

(c) Tobacco, the produce of South Africa, imported overland, also materials for sheep dip, Free.

(d) And 7½ or addition on all wines when imported otherwise than in the wood. Wine exceeding 50% of proof spirit to be classed as spirit.

11541-1

No. 17.—Amount Deposited in and Withdrawn from the Government Savings Bank during the Year ended 31st December 1900, with the Number of Depositors and the Total Amount standing to their Credit at the end of that Year.

	Amount.				
Number of Depositors at end of Year.	Deposited (including interest).	Withdrawn.	Standing to Credit of Depositors (including interest credited).		
14,506	£ 354,775	£ 229,900	£ 426,224		

No. 18.—Number of Post Offices, and Number of Letters, &c., Delivered within the Colony during the Year ended 31st December 1900.

Number of Post Offices		DELIVER	ED WITHIN THE	Colonx.		
AND AGENOIES.	Letters.	Post Cards.	Parcels.	Book and Sample Packets.	Papers.	Total.
275	No. 9,024,865	No. 209,498	No. 107,934	No. 1,161,246	No. 2,805,503	No. 18,309,046

No. 19.—Number and Amount of Money Orders Issued and Paid, and Amount of Commission Received during the Year ended 31st December 1900.

	Isst	JED.	PA	ID.	AMOUNT OF COMMISSION
	Number.	Amount.	Number.	Amount.	RECEIVED.
Telegraph Money Orders Other Money Orders	2,651 82,849	£ 14,061 318,937	3,412 40,378	£ 20,118 141,798	£ 3,869

No. 20.—TELEGRAPH STATISTICS for the Year ended 31st December 1900.

Telegraph	Leng	ги ог	Dayway (2)	The same and a same a same a same a same a same a same a same a same a same a same a same a same a same a same		Messages.	
Opploes.	Line.	Wire.	REVENUE (a).	Expenditure.	Forwarded.	Received.	Transmitted.
No. 148	Miles. 1,423	Miles. 3,630	£ 78,953	£ 32,001	No. 716,824	No. 740,352	No. 867,647

⁽a) Including £23,581 receipts from Government messages.

355

No. 21.—MILEAGE of TELEPHONE LINE and WIRE in each of the Years 1898, 1899, and 1900.

DESCRIPTION OF LINE,	Lı	ENGTH OF LI	NE.	Lei	GTH OF W	IRE.
DESCRIPTION OF DIRE.	1898.	1899.	1900.	1898.	1899.	1900.
	Miles.	Miles.	Miles.	Miles.	Miles.	Miles.
Telephone	15	21	28	78	105	176
Private Wires	10	10	10	21	51	51

No. 22.—STATISTICS of GOVERNMENT RAILWAYS during the Year ended 31st December 1900.

	_			1900.
Length of Line open for Traffic		the Year	Miles	5914
Traff Passengers carried (exclusive of		holdow)	No.	1,913,672
Goods carried			Tons	1,092,030
Rover				
Passenger Traffic (including sea		:	. £	335,011
Goods (including Live Stock)			,,	878,505
Rents, Mails, &c			. ,,	28,785
Total			. "	1,242,281
Expond	iture.			
Maintenance Department			£	110,079
Locomotive "			. ,,	452,936
Traffic Expenses		•••	. ,,	212,899
Compensation			. "	5,409
General Charges		•••	. ,,	21,292
Special expenditure		·	. ,,	(a) 88,474
Total		•••	. "	891,089
Train Miles run		•••	· ···	3,119,409
· Receipts per Train Mile				8s. 0d.
7)11	-442. 3 4	77		
Rolling Stock affective Engines	at the end of	Year.	. No.	138
Tenders			٠,,	ō
Coaching Stock (Carriages, &c.)				296
Goods Stock (Waggons, &c.)				2,281

⁽a) Principally on account of the Main Line being relaid during the year.

11541--1

M 2

No. 23.—EXTENT of LAND GRANTED and SOLD, and PURCHASE PRICE, during the Year 1900, with the TOTAL EXTENT of LAND GRANTED and SOLD and EXTENT remaining UNALIENATED at the end of that year.

	1900.
Extent of Land: Granted	76,688 25,861
Amount of instalments payable for the first year in respect of lands purchased at conditional sales (a) \dots \dots \dots \dots \dots	2,845
Amount for which lands "Sold otherwise" were purchased "	Not stated.
Extent of land granted at the end of December, 1900	7,424,620 1,118,245 1,732,230 1,724,905

Note.—The above table gives the extent of land granted and sold in Natal proper. In Zululand the only land grants made were to those Boer settlers who held farms in Zululand prior to the 26th October, 1886.

(a) Rural lands purchased at conditional sales must be paid for in twenty annual instalments, and village lands in four half-yearly instalments.

No. 24.—EXTENT of LAND REAPED belonging to EUROPEANS, NATIVES, and INDIANS under the PRINCIPAL KINDS OF CROP, and PRODUCE therefrom, during the Year 1900.

	Aoı	REAGE REAP	ED.		Ркорт	OE.			
]	Belonging to	-		Belonging	g to			
	Europeans,	Natives.	Indians.		Europeans.	Natives.	Indians.		
	•		NATAI	L, including ZULULAND.					
Wheat	Aores. 303 81,744 2,825 3,533 761 1,253 3,175 1,422 31,737 217 4,162 2,598 31,951 3,521 3,521 640 1,801	Aores.	Aores. 25,983 178 178 2,845 168 958 1,322 3,888 1,322 1,514 349	Muids (a) "" "" "" "" "" "" "" "" "" "" "" "" "	1.836 441,868 15,191 1.804 1,838 4,804 69,354 45,843 331,477 40,686 1,679,600 155,195 1,217 11,901 13,817 28,169 4,548 3,674	744,468 603,517 — 6,201 3,392 584,517 127 — 455,490 — 14,380	134,816 668 ————————————————————————————————		

(a) One muid = 2.972 imperial bushels.

No. 25.—Total Number of each Kind of Live Stock in the possession of Europeans, and Estimated Number in the possession of Natives and Indians, in December 1900.

Регондінд	то-	-	Horses.	Mules and Donkeys.	Horned Cattle.	Sheep.	Goats.	Pigs.	Ostriches.
Europeans		•••	29,222	2,796	202,591	530,754	70,310	16,563	1,326
Natives		•••	24,874	_	145,409	55,701	331,554	24,389	
Indians	•••		389		1,607	34	4,565	1,050	_
Total	•••		54,485	2,796	349,607	586,489	406,429	42,002	1,326

357

No. 26.—COAL MINING STATISTICS for the Year 1900.

Number of	Ave	RAGE NUMBER OF	PERSONS EMPLO	YED.		Value at Pit's
COLLIERIES.	Europeans.	Natives.	Indians.	TOTAL.	Output.	Mouth.
14	160	2,112	905	3,177	Tons. 241,330	£ 241,330

Note.-Coal mining was suspended for about five months in 1900, owing to the Boer War.

No. 27-AVERAGE PRICES of VARIOUS ARTICLES of USE or CONSUMPTION during the Year 1900.

Wheaten Flour Bread Milk Butter, Fresh Salt Oheese Beef Mutton Pork Coffee Tea Sugar Sult Wino (Cape) Brandy Beor Tobacco

No. 23.—AVERAGE MARKET VALUE of LIVE STOCK during the Year 1900.

	L	IVE S	rook.				Average 1	Lark	ET VAL	UE.
Cattle:							£	s.	d	
Horned Cattl	ο	•••			por	Head	16	0	Ú	
Draught Oxe			•••	•••	•••	"	liğ	ō	Ŭ	
Oxen for slav	chtor	•••		•••	•••	"	19 20	Ŏ	Ŏ	
Milch Cows			•••		•••	"	20	Ò	Ŏ	
Horses :										
Saddle		•••			•••		20	0	0	
Draught		•••	•••	•••	•••	11	23	Ŏ	Ŏ	
Mulea	•••	•••	•••	•••	•••	"	19	Ó	Ö	
Sheep	•••	•••	•••	•••	•••	",	198.	to 2	48.	
Goats	•••	•••	•••	•••	•••	"	19s. t	o 20.	. 6d.	
Swine	•••	•••	•••	••	•••	"	2	2	0	

No. 29.—AVERAGE RATES of WAGES for VARIOUS DESCRIPTIONS OF LABOUR, and AVERAGE COST of LABOURERS' BOARD and LODGING, during the Year 1900.

			RATES OF WAGES.
Europeans in Cor Domestic (Femal Trades Waggon Drivers Labourers : " With Food Without Food Average cost of Meel Board and Lodgi	estic (Female) es gon Drivers (White) gon Drivers (White) (Coloured) urers : 'ith Food 'ithout Food cost of Mechanics' or Labourers' }	per Day per Month	16 <i>l.</i> to 25 <i>l.</i> Suropean, 60 <i>s.</i> ; Coloured, 16 <i>s.</i> 11 <i>s.</i> to 14 <i>s.</i> 100 <i>s.</i> 55 <i>s.</i> ropean, 4 <i>s.</i> 6 <i>d.</i> ; Coloured, 1 <i>s.</i> 3 <i>d.</i> , 6 <i>s.</i> 6 <i>d.</i> ; , 1 <i>s.</i> 9 <i>d.</i> 6 <i>l.</i> 5 <i>s.</i> 4 <i>l.</i> 5 <i>s.</i>

11541-1

No. 30.—Abstract of Meteorological Observations taken at Durban (250 feet above sea level) during the Year 1900.

						TEMPERATURI IN THE	e of the Air Shade.	
		Monti	is.			Absolute Maximum.	Absolute Minimum.	RAINFALL
 					j	Deg. Fah.	Deg. Fah.	Inches.
January	•••	•••		•••		96.5	59.8	3.61
February	•••	•••	•••	•••		95.7	61.2	2.57
March		•••	•••	•••		93·4	63-4	2.14
April		•••	•••	•••	}	93.0	59.6	1.55
May	٠,٠	•••	•••	•••		88.0	51.5	0.38
June		•••	•••	•••		87·1	50.2	1.04
July			•••	•••		87:3	49.5	1.62
August	•••	•••	•••	•••		101.5	47.2	1.26
September	• • • •	•••	•••	•••		104.2	50.4	1.87
October	•••		•••	•••		106.2	52.2	4.52
November		•••		•••		100-2	56.9	3.74
December	•••	•••	•••			93·4	58-9	2.84
	Fo	R THE	YEAR			106.2	47.2	27.24

CAPE OF GOOD HOPE.

No. 1.—AREA, and POPULATION of the several parts of the Colony, according to the CENSUS of 1891, and the PRECEDING CENSUS.

			,	189	1.			PRECE	ding Cen	sus.
	AREA. (According to the latest		Colour.			Sex.				
,	Returns.) (1)	European.	Kafir and Bechuana.	Other.	Males.	Females.	TOTAL.	Males.	Females.	TOTAL
The Colony proper, exclusive of the following Terri- tories	Sq. Miles.	336,938	252,359	367,188	485,562	470,923	956,485	369,628 (Cen	351,356 sus of 187	720,984 75.)
Griqualand West	15,077	29,670	31,278	22,427	49,196	34,179	83,375	27,744 (Cen	17,533 sus of 187	45,277 77.)
Native Territories : East Griqualand	7,594	4,150	102,884	45,584	73,425	79,193	152,618	h		
Tembuland	4,382	5,179	150,713	24,523	87,270	93,145	180,415	,, ,,,		
Transkei	2,552	1,019	71,147	81,397	71,553	82,010	153,563		137,130 sus of 187	262,985 9.)
Walfish Bay	430	. 31	75	662	321	447	768	IJ		
TOTALS	221,818	376,987	608,456	541,781	767,327	759,897	1,527,224		_	-

Note.—Pondoland and British Bechuanaland are not included in the above Table. The approximate area of the former (annexed in September, 1894, and now forming part of Tembuland) is 3,735 square miles, and of the latter (annexed to the Colony proper in November, 1895), 51,524 square miles. The estimated population of Pondoland in 1900 was:—Bantus, 201,100; other races, 2,100. The population of Bechuanaland enumerated at the census of 1891 was 12,736 persons of all races, and it was estimated that there were in addition 60,000 natives in the Reserves. The estimated population of the whole Colony (including annexed and native territories) was 2,349,908 persons on 31st December, 1900.

(a) The revised area of the whole colony (including Pondoland and British Bechuanaland) is stated to be 276,995 square miles, but further details cannot be stated.

No. 2.-Number of Births, Deaths and Marriages of Europeans and of Natives, REGISTERED in the COLONY during the Year 1899.

			BIRTHS	•				(all			
	Euro	EUROPEANS.		Natives.		Euro	PĒANS.	NATIVES.		TOTAL.	Marriages Races).
	Males.	Females.	Males.	Females,	Тотаи.	Males.	Fernales.	Males.	Fomales.	ı	MARI Rac
The Colony proper Bechuanaland (a) Native Territories	7,423 149 229	7,087 125 201	13,330 368 6,139	13,198 338 5,885	41,038 980	3,550 55 73	2,918 43 57	11,419 393 4,309	10,140 380 3,835	28,027 871 8,274	(b)8,535
Total	7,801	7,418	19,887	19,421	51,472	3,678	3,018	16,121	14,355	37,172	(b)8,585

Note.—The return of births and deaths for 1900 cannot be given, but the number of marriages solemnized in that year was \$,736.

(a) The births and deaths for Bechuanaland are incomplete.

(b) Revised figures.

M 4

No. 3—NUMBER of SCHOOLS, SCHOLARS on the ROLLS, AVERAGE DAILY ATTENDANCE, and AMOUNT of STATE and LOCAL EXPENDITURE on Education during the Year ended 30th June, 1900.

Number	Number of	Average Number in	Expendi	Expenditure. (b)			
Sonools. (a)	SCHOLARS ON THE ROLLS.	DAILY ATTENDANCE,	State.	Local.			
2,613	144;376	110,483	£ 272,214	No Return.			

⁽a) Excluding Colleges, of which there were 6 in 1899-1900 with 650 Students.
(b) Including Government expenditure on Colleges, which amounted to £13,089 in 1899-1900.

No. 4.--Number of Cases tried in Resident Magistrates' Courts, and Result of Trials, during the Year 1900.

		Nt	JMBER CI	PERSO	NS Acou	SED.		Number	of Perso	ns
NATURE OF OFFENCE.	OF CASES	Whites.		Black or Coloured Persons.		Total.	Con-	Ac- quitted, Dis- missed	Whose Cases were sent on to	Whose Cases were with- drawn or
!	TRIED.	Males.	Females.	Males.	Females.		, riosca.	or Dis- charged.	Superior Courts.	otherwise disposed of,
Offences against the Person	6,607	1,568	71	6,340	536	8,515	5,562	2,004	481	468
Offences against the Person } and Property	405	127	3	417	27	574	248	125	151	50
Offences against Property	8,276	1,039	2,8	10,319	820	12,206	8,064	2,899	640	603
Offences against Good } Order }	30,234	9,674	584	23,403	5,483	39,144	33,425	2,387	114	3,218
Offences relating to carry- ing out Laws	1,292	530	10	873	77	1,490	1,207	171	26	86
Forgery, and Offences against the Currency and against the Revenue	529 .	252	20	329	29	630	482	79	16	5 3
Offences against Public \ Welfare }	9,406	2,328	109	8,718	1,031	12,186	9,457	1,771	42	916
Тотац	56,749	15,518	825	50,399	8,003	74,745	58,445	9,436	1,470	5,391

Notes.—The accused is on the preferment of every fresh charge counted a new, and in the event of being accused simultaneously of the commission of two or more distinct species of crime is separately counted for each.

Owing to the war, the returns from several districts were not received in time to be included.

No. 5.—Number of Cases tried before Special Justices of the Peace, with Result of Trials, during the Year 1900.

									,		
		Nt	MBER OF	PERSO	NS ACOU	SED.	Number of Persons				
NATURE OF OFFENCE.	OF CASES TRIED.		Whites.		ack or oured sons.	TOTAL.	Con-	Ac- quitted, Dis- missed	Whose Cases were sent on to Resident	drawn or	
	TRIED.	Males.	Females.	Males.	Females.		110000	or Dis- charged.	Magis- trates' Courts.	otherwise disposed of.	
Offences against the Person	164	29	1	156	15	201	119	56.	1	25	
Offences against the Person \ and Property	5	-	_	8	-	8	6	_	2	_	
Offences against Property	118	5	_	144	10	159	84	44	1	30	
Offences against Good	547	89	4	570	76	739	602	118	-	19	
Offences relating to carry-	ŏ	-	· -	á	_	9	3	-		6	
Offences against the }	2	_	2	-	_	2	2	_	-		
Offences against Public }	204	23	-	197	22	242	198	34	-	10	
TOTAL	1,045	146	7	1,081	123	1,360	1,014	252	4	90	

Notes.—See note to Table No. 4. Exclusive of the returns from five courts, the particulars for which were not available.

No. 6—Number of Persons Accused before the Superior Courts, and Number Convicted, Acquitted, and otherwise Disposed of during the Year 1900.

NATURE OF OFFENCE.	Number Accused.	Number Convicted.	Number Acquitted.	Number Dismissed or Discharged, not Tried, Postponed, &c.
Offences against the Person	373	236	112	25
Offences against the Person and Property	128	94	28	6
Offences against Property	369	249	98	22
Offences against Good Order	84	68	12	4
Offences relating to carrying out Laws	14	6	5	3
Forgery, and Offences against the Currency and Revenue	7	6	1	-
Offences against Public Welfare	17	12	2	3
, Тотац	992	671	258	63

No. 7.—Number of Insolvencies (distinguishing Compulsory Sequestrations from Voluntary Surrenders), and Amount of Assets and Liabilities during the Year 1900.

	rs.	JUNTARY SURRENDE	Voi	ATIONS.	PULSORY SEQUESTRA	Сомі
	Liabilities (declared)	Assets (declared).	Number.	Liabilities (estimated). (a)	Assets (estimated). (a)	Number.
£ 3,323	£ 216,323	£ 129,844	155	£ 106,645	£ 65, 2 40	58
		£		£	£	

(a) Returns incomplete as to a few of the estates.

Мб

11541-1

No. 8.—Total Gross Amount of the Public Revenue and Expenditure for each of the Years ended 30th June 1898, 1899, and 1900.

	·	1897-8.	. 1898-9.	:1899–1900.	
1.		£	£	£	
4	Revenue (a)	6,402,520	6,188,882	6,236,210	
	EXPENDITURE (a)	6,948,299	6,674,349	6,587,586	

Note.—The figures in this table are exclusive of loans raised and repaid, and of expenditure from loans.

(a) Exclusive of the share of Customs duties paid over to other Governments under the South African Customs Union Convention and under the Rhodesian Customs Agreement. See note (a) to the next table.

No. 9.—Gross Amount of the various Branches of Public Revenue and Expenditure during the Year ended 30th June, 1900.

BRANCHES OF REVENUE.	GROSS AMOUNT.	BRANCHES OF EXPENDITURE.	GROSS AMOUNT.
Customs: Import Duties (a) Warehouse Rent	£ 1,788,392 952	Legislature Civil Establishments (including)	£ 33,160 191,347
Land Revenue: Quit Rents and other Leases Interest on Mortgage Bonds Permits to fell Timber Miscellaneous	97,184 19,532 12,697 2,909	Revenue Services) Pensions Ludicial Police, Convicts and Gaols Hospitals and Poor Relief Education (excluding Native Education) Public Worship Crown Lands, Agriculture, Forests, I Irrigation, and Harbours Harbour Department Railways, Working Expenses Telegraphs:	95,168 171,801 564,395 224,743 278,071
Mines: Diamond Export and Import Fees OtherReceipts(Licenses, Royalties, &c.) Rents (exclusive of Land)	14,022 4,835 10,320	Public Worship	5,472 244,554 3,858 2,017,424
Cther Receipts (Liconses, Royalties, &c.) Rents (oxclusive of Land)	80.331 144,724 30,271 328,789 1,303	Submarine Other	11,065 182,312 148,883 178,246 201,558
Fees of Office	9,392 301,283 27,131 82,576	Of Natives)) Defence Immigration Refunds of Revenue	285,330 223,429 596 32,565
Reimbursements: Interest, &c., on Guaranteed Local } Loans	96,680 5,439 18,058	Public Debt: Interest and Sinking Funds Commission, &c Miscellaneous	1,844,895 71,289 77,925
Loans	(b) 85,816 2,864,880 164,001 3,962 20,000 20,731		
Тотац (а)	6,236,210	TOTAL (a)	6,587,586
		EXPENDITURE UNDER LOAN ACTS: Bridges	4,500 22,013 17,183 798,805 111,097 37,446 6 • 169 100,881
		TOTAL	1,087,160
Loans raised Treasury Bills issued	128,376 1,665,600	Leans repaid	Cannot be given. .720,000 55,000 40,000 110,000 9,000

⁽a) Exclusive of the share of Cu-toms duties paid over to other Governments under the South African Customs Union Convention and under the Rhodesian Customs Agreement, unounting, in 1899-1900, to £90,064.

(b) Including £25,334 interest on expenditure on railways in the Orange River Colony constructed and worked till 1st January, 1897, by the Cape Government.

No. 10:—TOTAL AMOUNT of PUBLIC FUNDED DEBT outstanding on 31st December, 1900, with the RATES of INTEREST payable thereon.

				. !	AMOUNT OF DEBT.		1.
ı	RATES O		REST.	For service of General Government.	For Local Bodies, under guarantee of the Colonial Revenue.	TOTAL DEBT OUTSTANDING.	,
	٠.			. £	£	£	
	Nil (a)			55,300	10,000	65,300	
	3 per cent.			3,698,000	1,159,400	4,857,400	1
, ,	31, , .			6,012,061	657,517	6,669,578	
	4 ,,			15,548,578	1,253,735	16,802,313	
	41, ,,	`	·· ···	1,888,228	152,500	2,040,728	
••	-5. " -		···	′411,780-	250,726.	662,506	
	TOTAL D	EBT		27,613,947	3,483,878	31,097,825	

Note.—In addition to the debt stated above, there were on the 31st December, 1900, outstanding Treasury Bills to the amount of £1,841,808.

No. 11.—RECEIPTS and PAYMENTS of MUNICIPALITIES in the Year 1900.

	RECEIPTS. (a)		PAYMENTS. (a)
Water and other Rates and Taxes Market Dues Pound Fees and Sales, &c Registration and other Fees, Fines, &c Licenses (Trades, Grazing, Timber, &c.) Land Sales, Rents, Leases, &c Loan repaid, Interest received, and } Debts recovered TOTAL	£ 156,555 81,984 2,807 .12,840 12,672 97,258 118,682 125,832 858,130	Salaries and Allowances Waterworks, Roads, Streets, Bridges, Materials, &c Fire-engine Establishment Interest and Repayment of Debt Rent Contribution in aid of Police Miscellaneous (including Refunds)	£ 73,714 602,431 9,364 141,883 1,664 24,125 69,811

Note.—The total amount of loans of Municipalities outstanding on 31st December, 1900, was £2,396,105, including £99,018 bank overdraft. The amount owed by Cape Town was £1,082,950, and by Port Elizabeth £268,676.

⁽a) Debentures drawn for payment but not presented.

⁽a) The figures for 1900 are incomplete, detailed returns not being received for several-Municipalities.

No. 12.—RECEIPTS and PAYMENTS of DIVISIONAL COUNCILS in the Year 1900.

	RECEIPTS.		PAYMENTS.
Road Rates and Taxes Tolls and Ferries Interest received Subscriptions for road purposes, and Grants	£ 141,722 19,021 1,226 8,870	Salaries and Allowances Roads, Streets, Bridges, and Materials Interest paid Miscellaneous	£ 26,062 116,319 2,051 21,925
TOTAL	13,451	TOTAL Loans repaid	166,357 2,544

Note.—The total amount of loans raised by Divisional Councils outstanding on 31st December, 1900, was £36,440, including £7,317 bank overdraft.

No. 13.—Number and Tonnage of British and Foreign Vessels Entered and Cleared, in the Foreign Trade, in each of the Years 1898, 1899 and 1900.

			ENTI	ERED.					ARED.	•		
YEARS.	Bri	BRITISH. FOREIGN.		EIGN.	TOTAL.		British.		Foreign.		Total.	
	Vessels.	Tons.	Vessels.	essels. Tons. Vesse		Tons.	Vessels. Tons.		Vessels.	Tons.	Vessels.	Tons.
1898	726	2,445,572	319	367,394	1,045	2,812,966	720	2,401,772	345	388,217	1,065	2,789,989
1899	795	2,903,572	323	420,575	1,118	3,324,147	757	2,771,925	313	403,930	1,070	3,175,855
1900	1,188	4,306,656	367	496,800	1,555	4,803,456	1,165	4,232,057	841	469,479	1,506	4,701,536

Notes.—Gross tonnage of Steamers entered and cleared is given in all the shipping tables.

The figures given in the table for 1899 and 1900 are inclusive of the number and tonnage of transports carrying stores, but exclusive of those conveying troops.

No. 14.—Number and Tonnage of British and Foreign Vessels Entered and Cleared, in the Coasting Trade, in each of the Years 1898, 1899 and 1900.

·				ENT	ered.					OLEA	ARED.		
Years.		Bai	BRITISH, FOREIGN,				TAI.	British.		Foreign.		Тотаи.	
		Vessels.	Tons.	ns. Vessels. Tons.		Vessels.	Tons.	Vessels.	Tons.	Vessels.	Tons.	Vessels.	Tons.
1000	:	·	3,835,897 4,085,148		61,191 127,931	1,288 1,304	3,897,088 4,213,079	'	3,870,050 4,127,113	ł	57,261 130,863	1,293 1,302	3,927,311 4,257,976
1900	•••	1,190 ·	4,407,807	76	201,086	1,266	4,608,893	1,192	4,367,724	74	191,127	1,266	4,558,851

 $_{0.15}$.—Number and Tonnage of Sailing and Steam Vessels of each Nation Entered and Cleared, in the Foreign Trade, during the Year 1900.

1			ENT	ERED.					CLE	ARED.		
NATIONALITY OF Vessels.	Sai	LING.	ST	EAM.	То	TAL.	Sai	LING.	ST	ели.	Тс	TAL.
	Vessels.	Tons.	Vessels.	Tons.	Vessels.	Tons.	Vessels.	Tons.	Ve-sels.	Tons.	Vessels.	Tons.
British :									:		!	
United Kingdom	184	241,392	1,000	4,064,578	1,184	4,305,970	180	280,231	979	4,001,069	1,159	4,231,300
Colonial	3	501	1	185	4	686	3	501	3	256	6	757
Russian	8	7,787	_		8	7,787	9	9,066	_	_	. 9	9,066
Swedish	27	18,988	-		27	18,988	24	16,177	_	-	24	16,177
Norwegian	136	121,544	9	4,291	145	125,855	131	116,203	6	708	137	116,911
Danish	12	6,318	_	-	12	6,318	10	5,136	_	- 1	10	5,136
German	41	43,721	52	152,608	93	196,332	34	36,178	56	161,183	90	197,361
Dutch	ι	1,740	2	7,287	3	9,027	-	_	1	3,638	1	3,638
French	4	4,914	22	69,461	. 26	74,375	2	1,494	22	69,926	. 24	71,420
Italian	37	36,245	1	4,010	38	40,285	34	84,727	1	4,010	35	38,767
American (U.S.)	11	9,826	-	-	11	9,826	7	6,314		-	7	6,314
Other Foreign Countries.	2	2,635	2	5,392	4	8,027	3	2,871	1	1,818	4	4,689
Total	466	495,614	1,089	4,307,842	1,555	4,803,456	437	458,898	1,069	4,242,638	1,506	4,701,536

Note.—Gross Tonnage of Steamers entered and cleared is given in the above statement.

No. 16.—Number and Tonnage of Sailing and Steam Vessels of each Nation Entered and Cleared, in the Coasting Trade, during the Year 1900.

			ENT	ered.					CLE	ARED.		
Nationality of Vessels.	SAII	ING.	ST	EAM.	То	ፕልቤ.	Sai	LING.	ST	EAM.	то	TAL.
	Vessels.	Tons.	Vessels.	Tons.	Vessels.	Tons.	Vessels.	Tons.	Vessels.	Tons.	Vessels.	Tons.
British :												
United Kingdom.	22	11,113	876	4,830,154	897	4,341,267	22	9,909	878	4,290,458	900	4,300,367
Colonial	36	1,351	257	65,189	293	66,540	34	1,314	258	66,043	292	67,857
Russian	1	1,238	_	_	1	1,238	1	1,238	_	_	1	1,238
Swedish	2	1,133	-	-	2	1,133	2	1,183	_	-	2	1,133
Norwegian	6	6,380	3	316	9	6,696	8	7,535	4	460	12	7,995
German	2	1,160	54	168,385	56	169,545	2	1,160	52	164,453	54	165,613
I'rench	_		6	18,589	6	18,589	-	- 1	5	15,148	5	. 15,148
Other Foreign Countries.	1	236	1	3,649	2	3,885		-				
Тотаі	70	22,611	1,196	4,586,282	1,266	4,608,893	69	22,289	1,197	4,536,562	1,266	4,558,851

Note.—Gross Tonnage of Steamers entered and cleared is given in the above statement.

11541-1

No. 17.—Number and Tonnage of British and Foreign Vessels Entered and Cleared from and to Each Country, with Cargoes and in Ballast, during the Year 1900.

Countries		With C	ARGOES.	*********		In Ba	llast.		With	CARGOES .	AND IN B	ALLAST.
FROM AND TO WHICH ENTERED AND	Bri	TISH.	For	eign.	Bri	rish.	For	eign.	BRI	TISH,	For	EIGN.
CLEARED.	Vessels.	Tons,	Vessels.	Tons.	Vessels.	Tons.	Vessels.	Tons.	Vessels.	Tons.	Vessels.	Tons.
·						ENTE	RED.					
United Kingdom	541	2,089,444	116	126,121	9	4,548			550	2,093,992	116	126,12
British Possessions :						,						,
Gibraltar	8	28,096	_	_	_		_		8	28,096	_	
Natal	259	913,218	9	16,215	21	76,422	9	2,174	280	1,019,640	18	18,38
Mauritius	13	37,200	_		_	_	_		13	37,200	-	_
India	6	18,062	-	_			-		6	18,062	-	-
Ceylon	_	-	-		-	-	_		_	-	_	_
Western Australia	2	4,608	25	22,349	-	` -	-	-	2	4,608	25	22,31
South Australia	10	10,157	14	12,500	_	_	-	-	10	10,157	14	12,50
Victoria `	38	134,694	6	6,360	-	-	-	-	38	134,694	6	6,36
New South Wales	19	112,287	3	5,525	-	-	-		19	112,287	3	5,52
Tasmania	-	-	2	1,662	-	-	-	_	-	_	2	1,66
New Zealand	13	45,810	3	2,707	-	-	-	_	13	45,810	3	2,70
Dominion of } Carada }	16	49,854	-	_	-		-	_	16	49,854	-	-
West Indies	2	3,337	_		_	_	_	_	2	3,337	-	-
Other	4	9,650	1 !	900	1	288	-	-	5	9,938	1	90
Sweden	_	_	42	33,915	-	-	-	_	-	-	42	33,91
Norway	.1	978	14	10,559		-	_	_	1	978	14	10,55
Germany	_	-	32	116,925	_	_	-	-	<u></u>	_	32	116,92
German West Africa	_	_	20	21,351	-	_	-	_	_	_	20	21,35
Dutch Possessions	1	1,501	8	1,400	-	_		-	1	1,501	3	1,40
Belgium	1	1,527	7	15,349	-	_	-		1	1,527	7	15,31
France	1	54	13	39,061	-	-	-	-	1	54	13	39,06
French Possessions	2	6,947	_	_	-	-	-	_	2	6,947	-	-
Portuguese "	3	5,794	6	18,567	8	28,788	-	_	11	34,582	6	18,56
ltaly	1	2,922	1	776	-	-	-	_	1	2,922	1	716
Austria-Hungary	8	29,815	-	_	-	-	-	_	8	29,815	-	-
Ladrone Islands		-	-	-	_	_	_		-	-	-	-
United States	98	380,849	17	25,950	-	_	-		98	380,819	17	25,93
Ohili	–	_	_		-	_	-	ا ـــ ا	-	-	-	-
Brazil	2	410	7	2,346	-	_	-	-	2	410	7	2,34
Argentine Republic	· 95	261,773	15	13,003	-	_	-		95	261,773	15	13,00
Other Foreign Countries	5	17,623	1	752	-	_	_		5	17,623	1	75
Whale Fisheris	-	-	1	324	-	_	_	_	-	-	1	321
TOTALS OF BRITISH }	1,149	1,196,610	358	494,626	20	110,046	9	2,174	1,188	4,306,656	367	496,80
(Vessels		1	507				18			ì	~ ,555	
TOTAL Fons			01,236				,220			-	03,456	
(1008		4,07			<u> </u>	112	,		1	1,00		

NUMBER and TONNAGE of BRITISH and FOREIGN VESSELS ENTERED and CLEARED from and to EACH COUNTRY, with CARGOES and in BALLAST, during the Year 1900—continued.

Couranties		WITH C	ARGOES.			In Ba	LLAST.		With.	CARGOES A	and in Ba	LLAST.
COUNTRIES FROM AND TO WHICH ENTERED AND	BRI	TISII.	For	EIGN.	Brit	usu.	For	EIGN.	Buy	TISH.	For	EIGN.
CLEARED.	-Vessels.	Tons.	Vessels.	Tons.	Vessels.	Tons.	Vessels.	Tons.	Vessels.	Tons.	Vessels.	Tons.
			···········			CLEA	RED.		-			***************************************
		1.010.007	4	0.000	12	*C CD*			223	1,100,300	4	3,386
United Kingdom British Possessions :	211	1,043,665	*	3,386	12	56,635	_		223	1,100,500	1	. 0,000
		_	_		4	13,106	_		4	13,106	_	_
	293	1,224,148	15	22,741	54	77,000	ō	640	347	1,301,148	20	23,38
Natal	3	10,719	1	952	8	12,920			11	23,639	1	955
Mauritius	1		1	302	11		- 6	(000	16	40,273	6	4,838
India	5	8,157	_	_	21	32,116		4,838	21	ì		1,000
Ceylon	_			-		72,948	-	-	}	72,948	-	86,88
Western Australia	8	83,133	13	55,591	19	61,558	33	31,289	27	144,691	46	•
South Australia	12	55,260	1	609	15	26,888	15	13,082	27	82,148	16	13,69
Victoria	15	59,225	14	58,540	21	60,602	10	8,754	36	119,827	24	67,29
New South Wales	5	19,562	10	23,857	90	164,378	39	49,264	95	183,940	49	73,12
Tasmania	-	-	-	_	1	842		-	1	842	_	_
New Zealand	28	169,792	-	-	12	17,011	9	7;923	40	186,803	ម	7,92
Dominion of }	-	i –	-	-	1	5,455	3	2,928	1	5,455	3	2,92
West Indies	-	-	-	-	20	31,848	17	8,374	20	31,848	17	8,27
Other	2	5,863	l –	_	11	32,939	6	3,811	13	38,702	6	3,81
Sweden	_	-	l –	-			-	-	-	_	-	_
Norway	_	_	-	_	_	_	-	_	-	_	-	-
Germany	_	-	∥	_	_	_	1	1,741	-	_	1	1,74
German West Africa	1	54	24	26,459	1	472	1	678	2	526	25	27,19
Dutch Possessions	_	_	1	1,019	1	2,913	2	974	1	2,918	3	1,99
Belgium	1	3,223	_	_	_		∥	_	1	8,223		
France	2	6,947	2	6,531	_	_	1	_	2	6,947	2	6,59
French Possessions	_	_	7	21,991	1	1,761	1	558	1	1,761	8	22,51
Portuguese ,	23	76,190	17	42,279	5 5	181,375	_	_	78	257,565	17	42,27
Italy	_	_	_		_	_	I _	l _	_	_	 	
Austria-Hungary			<u> </u>	_			1	_	_		_	
- ·			l _		16	34,690	. 11	9,076	16	34,690	11	9,07
Marke 1 Charles	5	13,998	- 1	2,248	36	138,054	47	43,300	41	152,052	51	45,54
m n1		10,000	"	2,210	16	52,257			16	52,257		
D*1		4,703	_		8	15,292		1,999	10	19,995	5	1,99
Brazil	2	1		-		· ·	5	4,012	1	333,502	6	
Argentine Republic	3	13,007	_	-	104	320,495	6		107			4,01
Other Foreign Countries,	-	_	2	1,857	8	20,951	9	8,278	8	20,951	11	10,13
Whale Fisheries		_	_									
Totals of British and of Foreign }	619	2,797,646	115	268,060	546	1,434,411	226	201,419	1,165	4,232,057	341	469,47
(Vessels		,	734			7	72		[1,	506	
TOTAL Tons			35,706				5,830				1,536	

11541—1 М 8

No. 18.—Number and Tonnage of Sailing and Steam Vessels, Entered and Cleared at each Port, in the Foreign Trade, during the Year 1900.

		ENTERED.					CLEARED.					
Ports.	SAI	SAILING.		STEAM.		Total.		Sailing.		STEAM.		TAL.
	Vessels.	Tons.	Vessels.	Tons.	Vessels.	Tons.	Vessels.	Tons.	Vessels.	, 1s.	Vessels.	Tons.
Cape Town East London Knysna Mossel Bay Port Elizabeth Port Nolloth Simon's Town St. John's River	298. 42 3 4 115 — 2	348,050 30,514 1 103 2,491 110,477 2,901 78	745 192 14 102 20 12 4	3,083,165 766,218 ————————————————————————————————————	1,013 234 3 18 217 20 14 6	3,431,215 796,732 1,103 28,528 467,640 43,127 34,433 678	276 37 3 8 109 —	312,520 28,326 1,103 5,272 108,682 - 2,901 94		2,253,172 1,237,870 5,834 655,010 48,959 41,793	813 349 3 16 285 22 16 2	2,565,692 1,266,196 1,103 11,106 763,692 48,959 44,694 94
TOTAL	466	495,614	1,089	1,307,842	1,555	4,803,456	437	458,898	1,069	4,212,638	1,506	1,701,536

Note.—The number and tonnage of vessels entered and cleared at each Port, with cargoes and in ballast, cannot be given The tonnage given for steam vessels is gross tonnage.

No. 19.—Number and Tonnage of Sailing and Steam Vessels that Entered and Cleared at each Port, in the Coasting Trade, during the Year 1900.

·		ENTERED.						CLEARED.					
Ports.	SAII	LING.	ST	EAM.	То	TAL.	Sail	ING.	Sti	KAN	То	TAL.	
	Vessels.	Tons.	Vessels.	Tons.	Vessels.	Tons.	Vessels.	Tons.	Vessels.	Tons.	Vessels.	Tons,	
Cape Town East London Knysna Mossel Bay Port Elizabeth Port Nolloth Simon's Town St. John's River Total	37 13 -4 9 -7 7	1,815 6,959 2,692 10,829 — 816	35 181 404 34 6 6	781,467 1,166,637 13,632 726,261 1,837,514 38,243 21,628 900 4,586,282	34 6 13	783,282 1,173,596 13,632 728,953 1,848,343 38;243 21,628 1,216	15 7 1 9 7	13,094 317 	1448 147 34 188 333 32 5 10	1,573,589 662,238 13,205 746,897 1,493,131 31,904 14,048 1,500	493 154 34 189 342 32 5 17	1,586,683 662,605 13,205 747,816 1,501,245 91,904 14,015 1,800	

Note-See note to the preceding Table.

No. 20.—NUMBER and TONNAGE of SAILING AND STEAM VESSELS on the REGISTERS of the Ports of Cape Town, Port Elizabeth, and East London on the 31st December 1900.

Done				Saii	uzg.	STEAM.		
Tok:	Ports.				Tons. (Net.)	Vessels.	Tons. (Gross.)	
•								
Cape Town		•••		5	331	18	2,783	
Port Elizabeth						7	530	
East London	•••	•••				8	2,497	
TOTAL	•••	•••		5	331	33	5,810	
	344		•••	,		30	0,0.0	

No. 21.—Total Value of the Imports and Exports of Merchandise and of Bullion and Specie, in each of the Years 1898, 1899 and 1900.

	37m. m.				Imports.		Exports by Sea.				
_	YEAR	s.		Merchandise.	Bullion and Specie.	TOTAL.	Merchandise.	Bullion and Specie.	Тотаь.		
1898				£ 16,622,217	£ 60,221	£ 16,682,438	£ 9,028,996	£ 16,289,705	£ 25,318,701		
1899		•••		15,371,231	3,836,318	19,207,549	9,431,585	14,230,953	23,662,538		
1900		•••	•••	17,162,610	2,515,726	19,678,336	7,309,887	837,783	8,147,670		

Notes.—The value of goods imported by the Colonial Government (amounting to £1,356,405 in 1898. £309,598 in 1899, and £1,054,827 in 1900) is included in the above table. No account is taken of Colonial Government exports.

The value of the diamonds and of the gold despatched by post from inland stations is included in the value of the exports.

The value of goods exported overland under rebate of duties and under the South African Customs Union Convention, is excluded from the exports. See note to Table No. 24, p. 377.

No. 22.—TOTAL VALUE of IMPORTS and EXPORTS (including BULLION and SPECIE) from and to EACH COUNTRY, distinguishing EXPORTS of DOMESTIC and other PRODUCE, during the Year

									Exports by Sea.	
	Co	מטפ	rries.				Imports,	Produce of Cape of Good Hope.	Produce of other Countries.	Тотаь.
United Kingd	om	· •					£ 13,018,953	£ 6,816,585	£ 50,585	£ 6,867,170
British Posses								00.101	000.050	100 100
Natal	•••	•••	•••	•••	•••	•••	557,596	90,184	338,976	429,160
Mauritius		•••	•••	•••	•••	•••	351,718	1,205	150 200	1,655 211
India : Be	nga: her Par	••• ••	•••	•••	•••	•••	194,330 6,545	8	_ 200	211 8
Cevlon		w	•••	•••	•••	•••	2,782	3	- 53	56 56
Hong Kon	···	•••	•••	•••	•••	•••	2,782 8,334	I _ " i	_ ""	,,
Western A		•••	•••	•••	•••	•••	89,760		188	188
South	**	••••		•••	•••	•••	231,722	7	25	32
Victoria	,,,			•••	•••		1,185,522	775	790	1,565
New South	ı Wales			***	•••	•••	316,696	266	187	453
Tasmania	•••	•••	•••				6,173			
Queenslan		•••	•••	•••	•••		11,847	11 — 1	_ 1	
New Zeala	nd	•••	••		••	•••	56,289	15	20	35
Dominion	of Cana	da		•••	••		4,586	1,970	30	2,000
Other	•••	•••	•••	•••	••	•••	792	795	2,882	3,677
	Тотац	BR	ITISH	Posses	SIONS		3,027,692	95,289	343,801	439,010
Sweden		•••				(140,406	_		
Norway	•••	•••	••	•••	•••		58,133	-	- 1	
Germany	•••	•••	•••	•••	••		551,101	33,447	2,715	36,162
German West	Africa	•••	•••	•••			3,440	9,720	29,196	38,916
Colland	•••	•••	•••	•••	•••		166,639	1,361	862	2,223
Belgium	•••	•••	•••	•••	•••		261,581	585	305	890
France	•••	•••	•••	•••	•••		106,574	19,374	662	20,036
Madagascar	•••	•••	•••	•••	•••		7,520	401	2,020	2,421
Portugal	···	•••	•••	•••	•••		2,720	19017	(2) 201	171 200
Portuguese Po			•••	•••	•••		41,854	43,245	431,384	474,629
Italy Dhina	•••	•••	•••	•••	•••		7,060		_	_
Unina United States	***	•••	•••	•••	•••		27,250 1,772,580	22,057	363	22,420
Onited States Brazil	•••	•••	•••	•••	•••		215,398	22,007	000	<i>الد</i> اردد
Argentine Re	oildia	•••	•••	•••	•••		257,421	95	1,309	1,404
Other Foreign		riog	•••	•••	•••	•••	9,011	249		249
Shipped as St	nreg		•••	•••	•••				242,110	242,110
ar-thor to po	0.03	•••	•••	•••	•••	j		<u> </u> '		
	TOTAL					- 6	19,678,336	7,012,358	1,105,312	8,147,670

Note .- See the notes to the preceding table.

No. 23.—QUANTITIES and VALUE of PRINCIPAL ARTICLES (including Bullion and Specie) Imported from various Countries during the Year 1900.

ARTICLES, AND COUNTRIES WHENCE TMPORTED.	Quantities.	Value.	ARTICLES, AND COUNTRIES WHENGE IMPORTED.	Quantities.	Value.
Agricultural Implements (including Kafir Hoes and Picks): United Kingdom Germany United States Other Countries Total(a)	=	£ 38,801 15,032 22,938 1,198 77,969	Beer and Ale: United Kingdom Natal Germany Belgium Other Countries	Gallons. 743,379 134,410 267,402 44,033 13,518 1,202,742	£ 97,849 14,091 39,626 7,091 2,068
Animals, Living: Horses: United Kingdom Natal United States Other Countries	No. 132 65 130 160	7,589 3,477 3,289 1,483	Bicycles, &c., and parts thereof: United Kingdom United States Other Countries Total		60,819 12,256 2,201 75,276
Oxen and Bulls (including Cows and Calves): United Kingdom Viotoria New Zealand Madagascar Argentine Republic Other Countries	No. 30 1,078 65 646 1,382	1,028 13,274 1,204 7,456 7,548 460	Books, Printed: United Kingdom Germany Holland United States Other Countries	 	105,141 1,836 2,663 4,798 951 115,889
Sheep and Lambs: United-Kingdom Victoria Argentine Republic Other Countries	No. 62 1,510 6,236 731	(h) 30,799 1,483 2,344 6,448 1,042	Boots and Shoes: United Kingdom Natal Germany United States Other Countries	Dozen Pairs. 236,529 1,548 8,738 4,373 491 251,779	544,545 4,214 20,111 14,842 588 584,300
Total Apparel and Slops: United Kingdom Nutal	8,539	708,024 11,821 6,328	Brushmakers' Wares: United Kingdom Gormany United States Other Countries	-	17,608 1,716 3,052 530
Germany United States Other Countries Total		6,328 2,473 1,259 729,400	Total Butter (including Margarine, &c.): United Kingdom	L/ıx. 376,544	19,770
Arms and Ammunition: Dynamite and Blasting Compound and Powder: United Kingdom Germany Bolgium	Lhs. 1,652,500 591,000 10,000	61,782 21,127 498	Natal Victoria Now South Wales Queensland Germany Holland United States Other Countries	119,258 2,621,774 899,965 70,560 84,376 717,118 61,689 85,105	5,293 118,153 40,014 2,975 4,254 19,171 1,430 3,330
Total	2,253,500	86,657	Total	5,035,889	214,423
Bags (excluding Leather Bags): United Kingdom Natal Mauritius India Germany Other Countries	No. 1,673,101 206,460 80,100 4,150,209 267,617 332,560	20,362 4,647 1,417 76,482 1,315 1,057	Cabinetware and Furniture (including Billiardware): United Kingdom British Possessions Germany United States Other Foreign Countries		194,746 3,172 10,897 21,020 4,383
Total	6,710,047	105,310	Total	_	234,168

 ⁽a) Exclusive of Colonial Government Imports, included with "Tools,"
 (b) Sic in original.

QUANTITIES and VALUE of PRINCIPAL ARTICLES (including Bullion and Specie) Imported from various Countries during the Year 1900—continued.

, , , , , , , , , , , , , , , , , , ,		,,;			
ARTIOLES, AND COUNTRIES WHENCE IMPORTED.	Quantities.	Value.	ARTIOLES, AND COUNTRIES WHENOE IMPORTED.	Quantities.	Value.
Candles: United Kingdom Belgium Other Countries	<i>Lbs.</i> 3,893,768 184,727 58,566	£ 68,623 3,492 1,239	Cordage (except wire rope): United Kingdom Natal India	Cwts. 9,610 1,353 2,558	£ 20,672 1,501 2,571
Total	4,137,061	73,354	Germany United States Other Countries	849 1,035 1,272	1,819 2,139 1,728
Carriages, Carts and parts thereof: United Kingdom		7,133	Total	16,677	30,430
Natal United States Other Foreign Countries	=	2,471 14,223 62	Cotton Manufactures:		
Total		23,889	United Kingdom Germany Holland	=	561,310 24,136 1,869
Cement:	Lbs.		United States Other Countries		6,532 2,599
United Kingdom Germany Belgium Other Countries	66,608,280 20,269,300 20,793,975 417,450	56,788 18,052 18,236 478	Total	_	596,446
Total	108,089,005	93,554	Blankets and Rugs: United Kingdom Natal Germany	=	\$1,688 3,055 1,208
Cheese: United Kingdom	Lhs. 402,644	13,46.	Belgium Other Countries		30,151 227
British Possessions Holland Other Foreign Countries	88,240 2,638,463 59,345	2,489 71,714 1,796	Total		116,329
Total	3,188,692	89,467	Hosiery and other kinds (including Shawls):		911 905
Clocks and Watches: United Kingdom		22,855	United Kingdom Natal Germany		311,320 1,554 7,436 2,226
Germany France United States	=	1,598 2,576 11,842	Other Countries Total		322,536
Other Countries Total		39,354	Drugs and Chemicals:	<u>'</u>	
Coal, Coke, and Patent Fuel: United Kingdom	Tons of 2,000 lbs. 567,572	554.045	Potassium, Cyanide and other Compounds of: United Kingdom Germany Belgium	Lbs. 513,204 121,798 7,616	21,869 5,990 94
Natal Now South Wales Germany	5,857 5,171 5,741	8,558 8,612 6,784	Total Sheep Dip :	642,618	27,953
Other Countries	4,589 2,930	5,116 2,737 580,852	United Kingdom Germany United State	=	34,498 10,684 14,501
Total	591,360	000,002	Other Countries		1,787
Coffee, Raw and Roasted: United Kingdom Natal Germany Holland Brazil Other Countries	Lbs. 858,279 1,081,119 1,281,098 374,765 12,487,808 243,898	16,971 15,038 24,542 10,641 215,873 5,705	Other: United Kingdom , Germany United States		124,102 7,140 21,952
Total	16,326,967	288,270	Other Countries Total		(b) 207,007
Confectionery and Preserves (including Jans, Chocolate, and Cocoa): United Kingdom Natal Victoria Germany Holland United States Other Countries		161,423 9,322 2,628 2,333 6,388 4,833 2,408	Earthen and China Ware (including Bricks and Pipes): United Kingdom Germany Belgium France Other Countries		60,542 10,397 2,547 1,823 2,136
1		.	Total	·	77.445

⁽a) Includes imports of "Cotton Manufactures" by the Colonial Government, to the value of £1,759.

(b) Sic in original.

QUANTITIES and VALUE of PRINCIPAL ARTICLES (including Bullion and Specie) Imported from various Countries during the Year 1900—continued.

)	1		 	1	
ARTICLES, AND COUNTRIES WHENCE IMPORTED.	Quantities.	Value.	Articles, and Countries whence Imported.	Quantities.	Value.
Eggs: United Kingdom Portugal Madeira United States Other Countries Total	Dozen. 16,444 20,598 416,204 21,554 12,469	£ 814 663 23,611 888 671 26,547	Grain—cont Oats: United Kingdom Natal India Victoria Now Zealand United States Argentine Republic Other Countries	Lbs. 2,523,369 4,099,255 1,514,981 4,978,607 5,625,161 6,697,790 9,782,045 1,787,570	£ 8,908 13,652 5,003 15,558 18,145 18,784 24,424 5,894
Fish (see under "Provisions").			Total	36,918,778	110,368
Flour and Meal: Flour (of wheat): United Kingdom Natal South Australia New South Wales New Zealand United States Argentine Republic Other Countries	Lbs. 358,679 7,857,325 2,727,310 2,742,331 998,300 282,300 17,521,476 7,253,624 196,363	2,181 28,675 9,768 9,294 3,601 1,135 66,109 32,484 785	Rice: United Kingdom Natal Mauritius India Other Countries Total	Lbs. 1,273,676 434,080 471,500 17,617,499 278,164 257,660 20,332,579	5,937 1,717 1,798 67,806 1,343 1,261
Total	39,942,708	154,035	Samp (a): United States	Lbs. 13,774,416	31,980
Mealie Meal : United States Argentine Republic	Lbs. 11,932,674 1,382,758	26,544 3,282	United States Other Countries Total	162,884	32,334
Argentine Republic Other Countries Total	1,382,758 72,440 13,387,872	30,173	Wheat: Natal Western Australia	3,594,310	7,454 9,700
Furniture (see under "Cabinet Ware"). Glass and Manufactures			South Australia Victoria New Zealand United States Argentine Republic Other Countries	80,603,886 43,928,514 9,849,464 79,020,154 11,502,287	213,959 123,614 29,626 224,920 32,164 1,194
thereof(including Lamps and Lampware):		#0.00U	Total	231,865,820	641,731
United Kingdom Germany Belgium United States Other Countries	= = = = = = = = = = = = = = = = = = = =	72,909 16,482 18,662 6,298 1,418 115,769	Haberdashery and Milli- nory: United Kingdom Natal Germany France	=	1,223,641 20,301 21,291 3,411
			United States Other Countries	_	2,192 4,131
Glycerine: Germany Belgium	Lbs. 202,488 343,549	4,286 7,174	Total		1,274,967
Other Countries	15,170	275	Hardware and Cutlery: Wire and Standards for Foncing (including Wire		
Grain : Maiso:	Lbs.	11,100	Nope): United Kingdom Belgium United States Other Countries	= = =	43,696 14,990 28,500 1,339
Natal United States Argentine Republic Other Countries	15,463,667 21,784,714 66,379,940 184,515	68,649 35,834 123,685 461	Total		88,525
Total Mall : United Kingdom	103,812,836 Lhs. 11,007,087	228,129	Other (except Tools): United Kingdom Natal Germany Belgium Franco United States		618,647 6,444 50,489 13,178 1,536 63,913
Other Countries	61,292	68,051	Other Countries		1,563
Total	11,058,379	18,486	Total		755,670

(a) A preparation of Indian corn.

13

QUANTITIES and VALUE of PRINCIPAL ARTICLES (including Bullion and Specie) Imported from various Countries during the Year 1900—continued.

ARTIOLES, AND COUNTRIES WHENCE IMPORTED.	Quantities.	Value.	ARTICLES, AND COUNTRIES WHENOE IMPORTED.	Quantities.	Value.
Hats and Caps: United Kingdom Other Countries	=	£ 122,455 2,402	Live Stock (see under "Animals"). Machinery:		£
Total	-	124,857	United Kingdom Germany Holland	_	367,861 17,162 1,342
Iron: Bar, Bolt, and Rod: United Kingdom Other Countries	Cwts. 115,865 5,948	55,925 2,464	Belgium United States Other Countries		9,738 140,169 1,174
Total	121,813	58,389	Total		587,496
Pipes and Piping: United Kingdom United States Other Countries Total		119,471 10,522 610 130,603	Malt (see under "Grain"). Manures (Artificial): United Kingdom Germany	<i>Lbs.</i> 17;618,460 2,056,936	`35,238 1,925
Shrit:			Belgium United States	4,760,000 9,100	7,199 35
f zed: United Kingdom Other Countries	Cwts. 274,087 2,766	193,492 2,287	Total	24,444,496	44,397
Total	276,853	195,779	Meat: Fresh (Frozen). United Kingdom Natal	<i>Lhs.</i> 111,681 209,843	4,027 8,077
Not Corrugated: United Kingdom Natal	Cwts. 8,412 109	6,274 80	Victoria Now South Wales Queensland Other Countries	26,804,265 10,130,181 387,034 19,741	380,447 151,886 4,893 392
Total	8,521	6,354	Total 4	37,662,745	544,722
See also "Hardware, &c.," and "Steel." Jewellery (see also Plated-ware): United Kingdom Natal Germany Other Countries Total	 	20,865 2,880 1,465 1,407 26,617	Salted or Cured (a): United Kingdom Natal United States Other Countries Total	2.05. 3,149,670 36,620 273,226 62,198 3,521,714	94,545 1,227 6,023 2,024 104,719
Lard: United Kingdom United States Other Countries Total	Lbs. 74,896 1,391,509 4,475 1,470,880	1,823 26,429 74 25,326	Preserved: United Kingdom Natal Victoria	Lbs. 1,142,004 151,083: 344,674 201,224 102,348 87,594 72,700 4,621,007	51,252 4,832 9,266 5,027 2,588 2,185 3,299 146,119
Leather, Raw and Manu- factured: (Sec also "Boots and Shoes" and "Saddlery and Har-			Other Countries Total	6,755,445	1,176
ness"): United Kingdom Natal South Australia Victoria New South Yales Germany		76,833 3,028 1,838 6,883 1,779 1,803	Milk (see under "Provisions"). Musical Instruments: United Kingdom	_	22,374
United States Other Countries	=	21,910 542	Germany United States Other Countries		28,523 4,017 652
Total Linen Manufactures		114,616	Total	_	55,566
(Piece Goods and other): United Kingdom Natal United States Other Countries		85,601 2,073 4,176 1,102	Oil: Linseed: United Kingdom Other Countries	<i>Gallons</i> . 121,579 4,422	16,799 670
Total		92,952	Total	126,001	17,469

⁽a) Includes Imports by the Colonial Government of "Salt and Preserved Meat," to the value of £625.

QUANTITIES and VALUE of PRINCIPAL ARTICLES (including BULLION and SPECIE) IMPORTED from VARIOUS COUNTRIES during the Year 1900—continued.

ARTICLES, AND COUNTRIES WHENCE IMPORTED.	Quantities.	Value.	ARTICLES, AND COUNTRIES WHENCE IMPORTED.	Quantities.	Value.
Oil—cont. Machine or Engine: United Kingdom United States Other Countries	Gallons. 224,093 144,572 13,138.	£. 17,115 10,193 994	Provisions, &c.—cont. Fruit, Bottled or Tinned: United Kingdom Victoria United States Other Countries	Lbs. 420,594 66,749 613,685 57,319	£ 8,382 1,126 9,011 847
Total	381,803	28,302	Tôtal	1,158,347	19,366
Mineral: United Kingdom Nafal United States Other Countries	Gallons. 91,977 16,827 3,732,983 161	3,550 1,022 119,791 7	Golden Syrup: United Kingdom Natal Other Countries	Lbs. 5,095,698 190,015 9,490	29,948 1,525 86
Total	3,841,948	124,370	Total	3,295,203	31,559
Dilmen's Stores (see under "Provisions"). Paints and Colours (in-			Maizena: All Countries	Lb». 433,947	6,458
cluding Turpentine and Varnish): United Kingdom United States Other Countries	<u>-</u>	58,815 9,807 2,497	Milk (Preserved): United Kingdom Natal Germany Hölland	Lbs. 10,975,488 94,295 136,524 416,098	195,471 2,149 1,740 5,279
Total		71,119	Belgium Other Countries	98,535 124,307	1,526 2,544
Paper: Printing: United Kingdom Germany United States Other Countries		66,546 2,132 963 764	Total Mineral Waters (Natural and Artificial):	11,845,247	208,709
Total		70,405	United Kingdom Germany Holland Belgium	_	1,388 2,298 2,500
Plated-ware: United Kingdom Natal United States Other Countries	— · — — — — — — — — — — — — — — — — — —	27,659 997 1,956 953	Other Countries Total		17,230
Total		81,565	Outmeal: United Kingdom United States Other Countries	Lbs. 1,928,978 2,631,879 38,191	16,090 18,683 250
Potatoes: United Kingdom Victoria Germany		18,689 2,521 2,084	Total	4,594,048	85,08
France Madeira Other Countries	5,822,419 768,628 1,689,717	13,057 1,876 3,567	Oil, Salad: All Countries	Gallons. 26,669	8,69
Total Provisions, &c.:		36,794	Piokles and Sauces: United Kingdom Other Countries	=	25,10 1,44
Condiments (Mustard, Curry Powder, &o,).: All Countries	ļ	8,317	Total	_	26,55
Fish (Preserved): United Kingdom Natal	52,526	184,959 1,926	Salt (Table): All Countries	Lbs. 616,063	1,64
Germany	144,056 130,322 894,012	2,464 4,707 8,872 18,261 1,904	Split Pras and Pearl Barley: All Countries	Lbs. 1,703,789	8,28
Total	0.700.707	168,093	Vegetables (Preserved): United Kingdom Germany	Lbs. 677,419 67,499	11,62 2,09
Food Extracts and Essences United Kingdom Germany Other Countries	: =	33,767 1,066 823	Belgium France United States Other Countries	98,236, 52,067 215,191 105,832	1,35 1,11 1,76 1,46
Total		35,656	Total	1,216,244	19,35

20

QUANTITIES and VALUE of PRINCIPAL ARTICLES (including BULLION and SPECIE) IMPORTED from VARIOUS COUNTRIES during the Year 1900—continued.

ARTICLES, AND COUNTRIES WHENCE IMPORTED.	Quantities.	Value.	ARTICLES, AND COUNTRIES WHENCE IMPORTED.	Quantities.	Value.
Provisions, &c.—cont. Other Provisions (including Oilmen's Stores): United Kingdom Natal	=	£ 207,483 2,863	Spirits—cont. Gin: United Kingdom Holland Other Countries	Gallons. 25,211 15,068 3,002	£ 5,603 1,717 355
Victoria Germany Belgium United States	=	2,406 3,288 1,067 19,760	Total	43,281	7,675
Other Countries Total		3,703 240,570	Rum: United Kingdom Natal Other Countries	Gallons. 6,670 20,516 425	2,474 2,150 204
Railway and Tramway Materials:			Total	27,611	4,828
United Kingdom Natal India Western Australia Tasmania Holland Belgium		653,297 6,315 2,828 71,677 3,681 2,625 51,072	Whishey: United Kingdom Natal Other Countries	Gallons. 371,093 3,898 1,963	163,289 2,094 951
Delagoa Bay United States Other Countries	= -	10,076 170,476 1,753	Total Stationery (see also "Print-	376,954	166,334
Total	_	973,800	ing Paper"): United Kingdom Germany Belgium	=	194,557 10,108 1,662
Saddlery and Harness: United Kingdom Other Countries		82,601 4,128	United States Other Countries		10,459 1,904 218,690
Total		86,729.	Steel:		210,030
Sheep Dip (see "Drugs"). Ship Chandlers' Stores: United Kingdom United States Other Countries Total	_ 	30,409 1,134 661 32,204	Bar, Block, Plate, or Sheet, §c.: United Kingdom Other Countries Total	Civts. 34,779 2,675	29,131 1,304 30,435
Silk Manufactures (Piece Goods and other): United Kingdom Other Countries		14,669 871 15,540	Sugar: Unrefined: Natal Mauritius Gormany Other Countries	<i>Lbx.</i> 17,152,063 55,349,419 295,344 282,866	156,505 844,428 1,661 1,861
Soap: Common Brown, So.: United Kingdom Natal United States	Lbs. 15.648.538 185,730 407,942	126,692 1,495 2,817	Total Refued or Candy: United Kingdom Natal	73,079,722 	504,455 9,069 1,854
Other Foreign Countries Total	16,289,763	131,440	Germany Holland Belgium France United States Other Countries	3,910,852 1,528,331 167,682 294,485 218,903 63,830	23,914 9,912 1,090 1,818 2,367 437
Other: United Kingdom United States Other Countries	<i>Lbs.</i> 254,406 57,743 20,387	13,210 1,538 956	Total	7,697,642	51,391
Total	332,536	15,704	Tea:	Lbs.	
Spirits (a): Brandy: United Kingdom France Other Countries	Gallons. 7,467 44,636 688	6,952 42,007 492	United Kingdom Natal India Coylon Ohina Other Countries	1,403,041 424,300 80,384 58,372 1,330,811 85,318	71,261 16,470 2,386 2,201 26,483 677
Total	52,791	49,451	Total	3,327,221	119,478

⁽a) Exclusive of Colonial Government Imports, the value of which amounted to £28 for all kinds of Spirits,

QUANTITIES and VALUE of PRINCIPAL ARTICLES (including Bullion and Specie) Imported from various Countries during the Year 1900—continued.

ARTICLES, AND COUNTRIES WHENCE IMPORTED.	Quantities.	Value.	Articles, and Countries whence Imported.	Quantities.	Value.
Telegraph Materials: United Kingdom Other Countries	= .	£ 40,118 360	Wire (see under "Hard- ware").		
Total	_	40,478	Wood and Timber: Unmanufuctured, Planed or	a	
Tin: Plate and Sheet: United Kingdom Other Countries	Cwts. 17,889 317	15,020 367	Groored: United Kingdom Natal India Western Australia South ,,	Cubic Feet. 59,835 37,674 54,842 75,129 11,460	£ 7,719 2,397 11,761 8,134 1,782
Total	18,206	15,387	Canada Russia	171,210 56,092	4,207 2,462
Tobacco: Unmanufactured: United Kingdom Natal Germany United States Other Countries	<i>Lb</i> ₄ 126,612 525,975 29,265 120,753 9,353	9,550 13,006 1,882 3,842 585	Sweden Norway Germany United States Other Countries Total	2,017,690 758,496 62,151 1,163,767 24,721 4,493,067	132,975 52,756 4,616 68,670 1,588 299,067
Total	811,958	28,865		No.	
Manufactured: Cigars and Cigarettes: United Kingdom	Lbs. 472,073	136,057	Stares: United Kingdom United States	13,265 411,177	492 8,548
Natal	13,188 22,728 33,785 27,881 278,142 13,434	4,186 2,284 11,247 6,931 82,654 2,294	Total Other (except Furniture): United Kingdom	424,442	9,040
Total	. 861,181	245,653	Sweden Norway Germany	=	5,923 5,089 9,255
Other (including Snuff): United Kingdom Natal United States Other Countries	Lbs. 158,603 197,481 170,615 2,565	18,566 8,049 7,274 199	Belgium United States Other Countries	=	9,816 31,273 1,936 92.054
Total	529,264	34,088	Woollen Manufactures :		
Tobacco Pipes: United Kingdom Germany Other Countries	=	23,467 1,378 1,476	United Kingdom Natal Germany Belgium Other Countries	= = =	297,105 6,958 6,012 1,537 844
Total	_	26,321	Total	_	312,456
Tools : United Kingdom United States Other Countries		20,790 112,855 1,162	Bullion and Specie : Bullion : United Kingdom	_	297
Total (a)		34,807	Specie :		
Toys: United Kingdom Germany Other Countries		28,329 7,649 11,447	Gold: United Kingdom Victoria Now South Wales	=	1,750,029 450,000 100,000
Total	_	37,425	Total		2,300,029
Wine: United Kingdom Holland Belgium France Other Countries	Gallons. 59,704 2,022 9,827 25,956 4,041	44,818 1,186 16,697 22,159 2,407	Silver: United Kingdom TOTAL VALUE OF PRIN-)		: 215,400
Total	101,550	86,767	OIPAL AND OTHER ARTICLES IMPORTED	£19,6	78,336

⁽i) Including Imports of "Implements and Tools" by the Colonial Government, to the value of £721.

No. 24.— QUANTITIES and VALUE of PRINCIPAL ARTICLES of DOMESTIC PRODUCE (including Bullion) Exported by Sea to various Countries during the Year 1900.

ARTICLES, AND COUNTRIES TO WHICH EXPORTED.	Quantities.	Value.	ARTICLES, AND COUNTRIES TO WHICH EXPORTED.	Quantities.	Value.
Copper: **Ore: United Kingdom	Tons (of 2,210 Lbs.). 23,377	£ 307,900	Skins: Goat: United Kingdom France United States	No. 928,263 9,910 63,818	£ \$4,680 1,167 5,561
Regulus and Smelted: United Kingdom	Tons (of 2,240 Lbs.). 6,655	190,652	Other Countries Total	1,002,338	91,474
Diamonds (the produce of South Africa) (a): United Kingdom Other Countries	Carats. 1,882,673 76	3,433,635 196	Sheep: United Kingdom France Other Countries	No. 2,359,323 70.516 4,783	235,021 8,486 441
Total	1,882,749	3,433,832	Total	2,434,622	243,948
Feathers, Ostrich: United Kingdom British Possessions Germany United States	Lbs. 410,598 72 1,148 1,014	873,390 230 1,402 1,779	Spirits: Brandy: Natal Portuguese Possessions in East Africa Other Countries	Gallons. 15,795 15,340 2,400	6,193 4,827 747
Total	412,832	876.801	Total	33,535	11,767
Fish: Preserved: France United States Other Countries Total	Lbs. 358,280 103,900 10.610 472,790	8,027 2,268 289 10,584	Wine: United Kingdom Natal Germany Other Countries	Gallons. 3,550 84,403 8,281 13,616	1;190 22,976 2,276 3,099
Salted or Cured: Natal Mauritius Other Countries Total	Lbs. 50,935 54,573 42 105,550	621 797 1	Wool, Sheep's: In the Grease: United Kingdom Canada Germany United States	Lbs. 21,363,963 51,825 216,246 431,000	519,495 1,960 5,806 10,800
Flowers and Grasses :			Other Countries	23,301	538,581
Dried: United Kingdom Germany Other Countries	260,641 9,453	3,549 19,018 763	Scoured and Washed: United Kingdom	Lbs. 5,537,590	295,690
Total	325,403	23,330	Germany	44,111	3,538
Hair, Angora : United Kingdom	Lbs. 9,027,361	489,905	Total Bullion: Gold (the produce of South Africa) (b):	5,581,701 Ozs.	299,228
Hides, Ox and Cow: United Kingdom Other Countries	No. 26,879 12	11,377	United Kingdom Total Value of Prin- offal and other	92,968	336,795
Total	26,891	11,378	ARTIOLES OF DOMESTIO PRODUCE EXPORTED	£7,01	2,35S (v)

Note.—Imported goods, whether dutiable or free, re-exported overland to States outside the South African Customs Union, or removed to States within the Customs Union, are not included in the above table. The value of the goods entered for removal to States outside the Customs Union, and of dutiable goods removed to other States within the Customs Union, was as follows:—

		1900.
States outsido the Customs Union : Transvaal (d) Rhodesia (e)	 	 £ 188,527 414,918
States within the Cu-toms Union: Natal Orange River Cotony (d) Beohumnland Protectorate	 	 55,724 463,750 37,225 92,576

⁽a) Inclusive of Diamonds transmitted through the Kimberley Post Office.
(b) Inclusive of Gold transmitted by post.
(c) Inclusive of the value of Gold and of Diamonds transmitted by post.
(d) Traffic interrupted owing to the South African War.
(e) Rhodesia entered into a Customs Agreement with Cape Colony on August 1st, 1899. The Agreement was terminated on April 15th, 1901.

No. 25.—RATES and AMOUNT of CUSTOMS DUTIES levied on PRINCIPAL DUTIABLE ARTICLES IMPORTED, and on all DUTIABLE ARTICLES EXPORTED, during the Year 1900.

PRINCIPAL DUTIABLE ARTICLES.	RATES OF DUTY LEVIED DURING THE YEAR 1900. (a)	AMOUNT RECEIVED (including Transit Duties),
Import Duties.		£
Agricultural Implements (including Kafir Picks and Hoes)	Kafir Picks and Hoes, $6d$. each; Other, Free.	3,226
Ale and Beer per Gall. Apparel and Slops ad val.	In bulk, 1s. 3d.; Other, 1s. 6d. Of Blanketing or Baize, 20%; Other, 7½%	70,067 49,035
Butter (including Margarine, &c.) per Lb.	3d.	55,312
Cabinet Ware and Furniture	7 <u>1</u> % 2d. 6d. 3d. 16s. 8d.	15,151 27,005 20,879 35,072 9,928
Coal, Coke, and Patent Fuel per Ton (2,000 Lbs.)	(Row Ge 3d : rossted ground and)	18,375
Coffee per 100 Lbs. Confectionery (including Cocoa and Pre-	mixed, 16s. 8d. 18s. 9d. (except Unsweetened Cocoa, 1d. per Lb.).	50,903 46,337
serves)	Blankets, Sheets, or Rugs. the single article, in pairs or in the piece, and Shawls, 20%, Other, 7½%	86,962
	Medicinal Preparations, 20 %; Other,	24,375
Drugs and Chemicals ad val. Dynamite and Blasting Compounds per Lb.	1 7½% (b) 3d.	14,424
Earthen and China Ware (including Bricks and Pipes) ad val.	Pipes, Firebricks, Bottles and Jars, Free;	7,515
Flour per 100 Lbs.	4s. 6d. (a)	29,345
Grain: Maize per 100 Lbs. Oats ad val. Rico ad val. Samp per 100 Lbs. Wheat Guns and Gun Barrels per Barrel	2s. 2s. (Single 11: Other 15s: and 71 % ad rel)	76,273 19,547 5,404 16,361 216,758 1,920
Haberdashery and Millinery ad val.	71° 71° 71°	89,976 42,037
Hardware and Cutlery ,, Hats (all kinds) ,,	7 1 %	8,571
Iron: Axles, bushes, and springs for carts and carriages ad ral. Sheets, corrugated and galvanized	71°/ ₀ 71°/ ₀ . Free.	1,730 11,491 —
, ,	71%	1,699
71 71.		10,869
Leather and Leather Manufactures: Boots and Shoes ad val.	,	10,875
Saddlery and Harness	Patent, enamelled, roan, morocco, pig skin, fire hose, bookbinders, and bands and belting for Machinery, Free; Other, 7½ %.	5,968 7,458

⁽a) All raw produce of South Africa imported overland, and all articles grown, produced, or manufactured within the Customs Union, Free; except Spirits, and Flour made from other than South African wheat. The duty imposed upon such Spirits was the same as the excise duty leviable in the Cape Colony on Spirits, unless a like duty of not less amount had been paid elsewhere in the Customs Union. Should a less amount have been paid, a duty equal to the difference was leviable.

difference was leviable.

A rebate of duty was allowed on goods entered for removal overland to any Colony, State, or Territory outside the South African Customs Union. By an agreement entered into on 20th July, 1899, between the Cape Government and the British South Africa Company, the duties on goods in transit to Southern Rhodesia were, in cases where the duties were the same as under the South African Customs Union Tariff, collected by the Cape Government during 1900, and, in lieu of rebate, 85% of the amounts collected were, under Act 4 of 1899, paid over to the Government of Southern Rhodesia. This agreement was terminated on April 15th, 1901.

The South African Customs Union constituted the Cape of Good Hope, British Bechuanaland, Basutoland, the Bechuanaland Protectorate, and Natal. The Customs Union Tariff was also in operation in the Orange River Colony.

⁽b) Potash and Soda (carbonate, bicarbonate, caustic, crystals, and silicate), Carbonate of Ammonia and Flowers of Sulphur, Free.

RATES and AMOUNT of CUSTOMS DUTIES levied on PRINCIPAL DUTIABLE ARTICLES IMPORTED, and on all DUTIABLE ARTICLES EXPORTED, during the Year 1900—continued.

PRINCIPAL DUTIABLE A	Articles.	RATES OF DUTY LEVIED DUBING THE YEAR 1900. (a)	AMOUNT RECEIVED (including Transit Duties).
IMPORT DUTIES—con	tinued.		£
Linen and Linen Manufactures	ad val.	712 %	5,488
Malt Meats, Fresh (Frozen), Salted or Preserved	,, Cured and per Lb. ad val.	{ Fresh beef, and chilled or frozen fresh beef, $1d$.; Other, $2d$. (b) $7\frac{1}{2}\%$	11,037 58,624 3,936
Oil, Mineral Lamp " Linseed " Machine or Engine	per Gall "	3d. 3d. 3d.	39,012 1,383 1,393
Provisions: Fish, Preserved (not Dried or Cu Fruit, Bottled or Tinned Dried (including Dates) Milk, Preserved Pickles and Sauces Soap, Common Brown, &c	red) per Lb per 100 Lbs per 100 Lbs per Lb per 100 Lbs.	Dates 4s. 2d. per 100 Lbs.; Other, 2d. per Lb. 4s. 2d. 2d. 4s. 2d.	21,509 6,873 29,830
" Other	ad val.	20 %	2,860
Spirits : Brandy Gin Gin Whiskey Perfumed Sweetened and Mixed Gther sorts Stationery (d) Sugar, Refined, or Candy , Unrefined Unmanufactured Cigarettes Cigars Other Manufactured Wine Wine Wine	per proof Gall " " " " per Gall per proof Gall ad val per 100 Lbs " per Lb per Lb per Gall.	15s. (a) (c) 1l. 15s. (a) 15s. (a) 15s. (a) 15s. (a) (c) (c) 15s. (a) (c) (c) (c) 15s. (a) (c) (c) (c) (c) (c) (c) (c) (c) (c) (c	16,487 92,928 49,585 23,146 89,846 64,006
Wood and Timber	por Cubic Foot	Teak, 3d.; Other, planed or grooved, 11d.; Unmanufactured, 1d. (Blankets, Sheets, or Rugs, the single	24,912
From Goods Entered for Consu Customs Union, and from C Southern Rhodesia under the ment (a)	Goods Removed to Customs Agree-	article, in pairs, or in the piece, and Shawls, 20%; Other, 7½%	2,304,913
From Goods Entered for Removal Customs Union	to places outside the		4,856
TOTAL AMOUNT OF IMPORT I PRINCIPAL AND OTHER ART EXPORT DUTIE	riches }		2,309,769
Ostriches	s. Each	100%.	
Ostrich Eggs		5 <i>l</i> .	Nil.
Diamonds (Registration fee), Act 4:	,, 8 of 1882 ad ral.	} o	(g) 13,421

⁽a) Sec (a) note on previous page.
(b) The duties on fresh mutton and beef and chilled or frozen fresh mutton or beef were suspended during the year.
(c) No allowance for under-proof.
(d) Paper for printing and maps, Free.
(e) If the produce of South Africa and imported overland, Free.
(f) If containing more than 50% of proof spirit, rated as spirit.
(g) Amount paid into the Treasury for the year ended 30th June, 1900.

No. 26.—Amount of the Assets and Liabilities to the Public of Banks in respect of their transactions within the Colony on 31st December, 1900.

ITEMS.	AMOUNT.
Assets.	£
Coin and Bullion	3,365,035
Drafts on Treasury	405
Colonial Government Securities	1,840,140
Notes and cheques of other banks	170,291
Landed property, including bank premises	199,629
Balances due from other banks, &c	5,834,925
Bills and notes under discount and not yet due	4.058,824
Bills and notes overdue and unpaid	80,483
Accounts overdrawn	127,970
Loans and advances	3,140,855
Other debts not included in foregoing	551,849
LIABILITIES TO THE PUBLIC.	
Notes outstanding	1,361,638
Deposits fixed	4,666,709
Deposits floating	9,201,981
Balances due to other banks, &c	3,300,689
Bills payable	74,238
Liabilities other than the foregoing	256,843

No. 27.—Number of Depositors' Accounts opened and closed and Amount Deposited and Withdrawn at the Government and Private Savings Banks during the Year 1900, with the Number of Accounts remaining open, and the Amount standing to the Credit of Depositors at the end of that Year.

		Number ()F	Амоинт.			
SAVINGS BANKS.	Accounts opened during the Year.	Accounts closed during the Year.	Accounts open at end of Year.	Deposited during the Year.	Withdrawn during the Year.	Standing to Credit of Depositors (including Interest credited).	
Post Office Savings Bank (Year onded 30th June).	22,303	13,847	70,812	£ 1,570,291	£ 1,321,988	£ 2,034,997	
Cape of Good Hope Savings Bank (Year ended 31st December).	Not s	tated.	6,174	88,282	70,303	194,037	
King William's Town Savings Bank (Year-ended 31st December).	Not stated.		1,745	25,321	20,897	73,281	

No. 28.—Number of Letters, &c., Despatched from Cape Town to England, and Number and Amount of Money Orders issued, during the Year 1900.

d to England from ffice, Cape Town.	Money Orders					
Papers and	Issued i	in Colony.	Drawn o	n Colony.		
Letters. Papers and Books.				Number.	Amount.	
No. 1,797,540	411,861	.£ 1,312,014	304,564	£ 957,960		
	Papers and Books.	Papers and Books. Number	Papers and Books. Number Amount.	Papers and Books. Number Amount. No.		

797

No. 29.—Number of State Telegraph Offices, Length of Lines, Number of Messages Transmitted, Cost of Construction, and Revenue and Expenditure, during the Year 1900.

Number	Leng	th of	Number of	Actual Cost	Reve	enue.		
of Offices.	Line.	Wire.	Messages Transmitted. (a)	of Construction.	Cash.	Value of Government Traffic.	Expenditure.	
[494	Miles. 7,467	Miles. 22,597	3,562,039	£ 656,847	£ 202,454	£ 244,766	£ 205,986	

(a) Including Government messages.

No. 30.—Statistics of Government Railways for the Year 1900.

									1900.
Length of line oper Capital expended to					:::		1	liles £	2,089 21,842,216
Number of passeng Tonnage of Goods Train miles run				•••	•••	Tons	of 2,000	No. lbs. No.	13,640,414 1,370,248 9,406,530
RECEIPTS: Coaching traffic Goods Miscellaneous				•••	•••		•••	£ ,,	1,023,264 2,400,192 97,081
	To	TAL	•••		•••	•••	•••	"	3,520,537
Earnings per mi	le open vin mil				••			£	1,686 7 s . 5·8 d .
Working Expense Maintenance Locomotive pow	•••	•••	•••			•••	•••	£	399,661 1,153,893
Traffic expenses Other charges	•••	•••	•••		•••	•••		"	(a) 145,799
	To	CAL	•••	•••	•••	•••	•••	"	(a) 2,198,205
Expenses per mi	le open in mil		•••				•••	£	1,052 4s. 8·1d.
Rolling Stock in u Locomotives	se on 3	1st De	cember	r :	•••	•••	•••	No.	487
Carriages Trucks, &c.	•••		•••	•••	•••	•••	•••))))	619 7,963

Note.—There were in addition, 404 miles of private railway, including the Indwe Railway (67 miles in length), which was taken over by the Cape Government on 1st November, 1900. No further particulars are available.

(a) Including £25,002 paid into the Sick Fund.

No. 31.—NUMBER of TITLES to LAND issued, EXTENT of LAND for which TITLES were issued, and Amount of Purchase Money paid and of Annual Quit Rent payable during the Year 1900; and Extent of Crown Land remaining unalienated at the end of that Year.

Titles to Land issued.	Extent of Land for which Titles were issued.	Purchase Money realised.	Annual Quit Rent Payable.	Extent of Land unalienated at end of Year (including Native Reserves and Commonares, &c.). (a)
No.	Acres.	£	£	Acres.
701	385,176	35,958	465	48,310,735

(a) Including the extent of farms transferred to, resumed by, and surrendered to the Government.

No. 32.—ESTIMATED PRODUCE of the PRINCIPAL CROPS, &c., for the Year ending 31st May, 1899.

PRINCIPAL CROPS, &C.							Produce.		
Wheat Oats Barley Rye Maize Kafir Corn Potatoes Tobacco Vines : Wine Brandy Raisins Mohair Ostrich Feath Wool	 						Bushels "" "" "" Lbs. Gallons Lbs. "" ""	2,220,747 1,810,611 830,730 304,491 2,857,809 2,006,601 1,201,038 Not stated. 4,824,432 (a) 1,107,344 (a) Not stated. 6,707,379 278,167 35,179,900	

No. 33.—NUMBER of EACH KIND of LIVE STOCK on the 31st May, 1899.

l	DESCRIPTION OF STOCK.							
Horses Mules and Assec Cattle Sheep and Lamb Gonts Pigs Ostriches	s and Asses o and Lambs		90,379 1,077,044 Cannot be given. 245,947					

Note.—The figures are exclusive of the Vryburg Division of British Bechuanaland. Owing to the War figures for the year 1900 are not available.

No. 34.—Number of Coal, Copper, Diamond, and Gold Mines, Number of Workpeople usually Employed, and Annual Production during the Year 1900.

	1900.					
COAL MINES:						
Number of Employ	ćs				- {	171 Whites 3,286 Natives
Produce Usual price per ton		 outh			Tons	198,451 13s, 3d, to 19s, 4d.
COPPER MINES: Number of Mining	Centres			•••		4
Number of Employ	ćs			•••	- {	272 Whites 1,694 Natives
Produce				•••	Tons	42,678
DIAMOND MINES: Kimberley:						
Number of Mines Number of Empl	in the Ki	mborle	y. Division	•••		4
White Native	´	·· ··			:::	1,593 5,468
Weight Value					Carats	(a) 1,802,670 (a) 3,211,903
GOLD MINES: Number of Mines	,,, ,			•••		1
Produce Value				•••	Ozs.	126 492

⁽a) The output was considerably reduced owing to the South African War.

Note.—The figures are exclusive of the Tryburg Division of British Bechuanaland.
Owing to the War figures for the year 1900 are not available.

(a) An estimate of the year 1899-1900 for Wine was 4,470,784 gallons, and for Brandy 982,144 gallons.



No. 35.—Number of Boats and of Persons Employed, &c., in the Fisheries during the Census Year ended 31st March, 1891.

									1891 (Census).		
Fishing Stations					•••				No.	37	
Boats employed		•••		•••	•••	•••		•••	1)	300	
Gross Tonnage	•••	•••	•••		•••	•••	•••		Tons	867	
Fishermen employ European or W. Other	yed : hite 		•••	•••	•••	•••			No.	142 1,266	
r	otal	•••	•••	•••	•••				"	1,408	
Fish caught	•••		•••	•••	•••	•••			,,	14,185,370	

Note.—Later particulars are not available.

No. 36.—Average Prices of Provisions, Labourers' Clothing, &c., at the Cape, East London, and Kimberley, in November, 1900.

1	Provisio	NS AND	OLOTE	iing.			CAP	E.	EAST L	опрои.	Кімві	ERLEY.
Bacon Beef, English , Colonial Brandy Bread Butter, Fresh Candles Coffec, Raw Flour Coffec, Raw Flour Oatmeal Oatmeal Pork Rico Salt Sugar Tobacco, Colon Blankets Boots, Men's Women Coats, Dooskin Counterpanes Hats, Men's Thirts, Flannel Socks Shirts, Flannel Socks Trousers Waistcoats	s				per B per Ga per Ga per Ga per Ja	ttlo llon b. ttlo in b. shol b.	\$. 10 11 00 11 00 00 00 00 00 00 20 21 20 77 12 56 16 3	d. 2864021068838214662148208080660066006	8. 1 1 1 1 4 0 0 - 1 1 1 1 0 0 0 1 1 0 0 1 1 0 1 1 1 1	a. 40309500361103466066066606660666066606660	0 0 0 0 0 0 0 0 0 0 0 0 0 0 0 0 0 0 0	a.3 10 6 0 0 6 3 0 10 6 9 4 5 7 9 6 0 0 6 0 0 6 0 0 0 0 0 0 0 0 0 0 0 0

No. 37.—Average Rates of Wages for various Descriptions of Labour in November, 1900.

N		EUROPEAN.		Coloured.			
DESCRIPTION OF LABOUR,	Maximum.	Minimum.	Average,	Maximum.	Minimum.	Average.	
Prædial: Farm Overseers, &c., with { Per } Board and Lodging { Month } Farm Servants , " Day Labourers, with Food Domestic (with Board and Lodging):	100s. 40s. 4s.	30s. 15s. 9d.	59s. 6d. 29s. 10d. 2s. 3d.	601. 40s. 2s. 3d.	10s. 5s. Gd.	29s. 10d. 15s. 4d. 1s. 5d.	
Males Per Month Fomales " Trades (without Food): Carpenters and Joiners Per Day Masons and Bricklayers " Tailors and Shoemakers " Smiths and Wagonmakers "	100s. 65s. 18s. 15s. 12s. 15s.	30s. 20s. 5s. 5s. 5s.	44s. 2d. 27s. 10d. 9s. 9d. 9s. 8d. 7s. 11d. 10s.	60s, 30s.	10s. 6s.	20s. 2d. 13s. 7d.	

Note.—The average monthly rental of a labourer's cottage was 29s. 6d. in the country, and 51s. 7d. in the town.

No. 38.—ABSTRACT of METEOROLOGICAL OBSERVATIONS taken at the ROYAL OBSERVATORY, CAPE PENINSULA, during the Year 1900.

Months.								TEMPERATURE OF SHADE (40 feet	RAINFALL (37 feet above sea-level).	
								Mean Maximum.	Mean Minimum,	a dooce sea-tetel).
January	•••		•••					Deg. Fah. 80• 5	Deg. Fah. 59.9	Inches. 0·4
February	•••	•••	•••	•••	•••	•••		80.6	60.2	0-9
March	•••	•••	•••	•••		•••		78*5	58.0	0-6
April	•••	•••	•••		•••	•••	•••	71.9	54.3	1.4
May	•••	•••	•••	•••	•••	•••		66.8	50.4	3-3
June	•••	•••	•••	•••		•••	•••	63-2	48.2	1.6
July	•••	•••	•••	•••	•••	•••		62.2	46.4	4.8
August	•••	•••	•••		•••	•••		63·2	47.5	2.8
September	•••	•••		•••	•••	•••		66:2	49.6	1.4
October	•••	•••	•••	•••	•••	•••		69•8	52·4	2.6
November	•••	•••	•••	•••		•••	•••	73•5	55.0	0.8
December	•••	•••	•••	•••	•••	•••	•••	77•4	58∙2	0.7
	For	тне Ү	EAR		•••			71.2	53.8	21.3

ST. HELENA.

No. 1.—Area, and Population according to the Census taken in each of the Years 1891 and 1901.

		POPULATION.											
Area.				Ce	ensus of 18	91.	Census of 1901.						
				Males.	Females.	Тотап.	Males.	Females.	Total.				
Square Miles.	j	Civil Population Shipping and Garrison		1,775 211	2,102 28	3,877 239	1,534	1,808 —	3,342 1,853				
		Тотаь	•••	1,986	2,130	4,116		_	5,195(a)				

(a) Exclusive of 4,655 Boer prisoners of war.

No. 2.—NUMBER of BIRTHS, MARRIAGES, and DEATHS REGISTERED during the Year 1900.

BIRTHS.	Marriages.	Deaths.		
 116	35	162		

No. 3.—Number of Government and State-Aided Schools, Number of Scholars of each Sex on the Rolls, and Average Attendance of Scholars during the Year 1900.

Description or	Number of	Sone	AVERAGE			
Souoous.	Schools.	Mules.	Females.	Тотлі.	ATTENDANCE OF SCHOLARS.	
Government (a) State-aided	4 5	160 150	162 142	322 202	268 Cannot be given.	

(a) Exclusive of a military school, with 23 adults on the roll.

No. 4.—Number of Persons Apprehended or Summoned, Convicted, and Acquitted during the Year 1900.

UMBER OF PERSONS APPREHENDED OR SUMMONED													
					N	Number of Persons Convicted.							
					For Offences against Pro- perty.	For Offences against the Person.	For other Offences.	Тотаь.	PERSONS ACQUITTED OR DIS- GHARGED.				
In Inferior Courts	•••	•••	•••	•••	10	32	120	162	32				
In Superior Courts	•••	•••	•••		1 .	_	_	1					

11541—1 N

No. 5.—Total Gross Amount of the Public Revenue and Expenditure in each of the Years 1898, 1899, and 1900.

	1898.	1899.	1900.
REVENUE Expenditure (a)	£	£	£
	9,153	11,593	15,392
	11,849	11,422	12,104

⁽a) Exclusive of advances repaid.

No. 6.—Gross Amount of the various Branches of the Public Revenue and Expenditure during the Year 1900.

BRANCHES OF REVENUE.	GROSS AMOUNT.	BRANCHES OF EXPENDITURE.	GROSS AMOUNT.
Customs: Import duties, &c Licences, Taxes, and Auction Dues Fines, Fees of Court or Office, and Reimbursements-in-aid } Post Office Rents of Government Property Interest on Savings Bank Deposits invested } Miscellaneous	£ 10,426 885 . 842 1,471 869 662 237	The Governor	£ 970 596 643 332 599 143 1,218 522 328 184 1,950 1,708 1,323 474 95
Total	15,392	Miscellaneous TOTAL	555 12,104
		Loans repaid	500

Note.—The amounts raised and expended by the Poor Relief Board are not included in the above table. The receipts of the Board (from rates, dog tax, police fines, &c.) amounted in the year ended 31st March, 1899, to £863, and the expenditure to £889.

No. 7.—TOTAL AMOUNT of PUBLIC DEBT outstanding at the end of the Year 1900, with the RATE of INTEREST payable thereon.

RATE OF INTEREST.	AMOUNT OF DEBT OUTSTANDING.
Per cent. Nil.	£ 4,158

Note.—The original loan of £5,158 was advanced, free of interest, from the Imperial Treasury in 1871-72.

387

No. 5.—Number and Tonnage of British and Foreign Vessels Entered and Cleared in each of the Years 1898, 1899, and 1900.

			ENTE	ERED.		CLEARED.								
Years.	s. British.		Foreign.		Total.		British,		Foreign,		TOTAL.			
	Vessels.	Tons.	Vessels.	Tons.	Vessels.	Ţons.	Vessels.	Tons.	Vessels.	Tons.	Vessels.	Tous.		
1898 1599 1900	#1 39 50	101,217 106,868 160,486	1 4 3	201 1,771 1,546	42 43 53	101,418 108,639 162,032	41 39 50	101,217 106,868 160,486	1 4 3	201 1,771 1,546	42 43 53	101,418 108,639 162,032		

No. 9.—Number and Tonnage of Sailing and Steam Vessels of Each Nation Entered and Cleared during the Year 1900.

				ENTE	RED.		CLEARED.						
Nationality of Vessels.		SAILING.		STEAM.		TOTAL.		SAILING.		STEAM.		TOTAL.	
YESSEUS.		Vessels.	Tons.	Vessels.	Tons.	Vessels.	Tons.	Vessels.	Tons.	Vessels.	Tons.	Vessels.	Tons.
British		9	4,944	41	155,542	50	160,486	9	4,944	41	155,512	50	160,486
Norwegian	•••	2	1,178	_	-	2	1,178	2	1,178	-	-	2	1,178
German	•••	1	368	-	-	1	368	1	468	-	-	1	368
TOTAL		12	6,490	41	155,542	53	162,032	12	6,490	41	155,542	53	162,032

No. 10.—Number and Tonnage of British and Foreign Vessels Entered and Cleared from and to each Country, with Cargoes and in Ballast, during the Year 1900.

	EACH C	OUNTIV	1, 111011	Omnoo			<i></i>					
COUNTRIES		Wirn C	ARGOES.			In Ba	Liast.		WITH CARGOES AND IN BALLAST.			
FROM AND TO WHIGH ENTERED AND	British.		Foreign.		British.		Foneign.		BRITISH.		Foreign.	
CLEARED.	Vessels.	Tons.	Vessels.	Tons.	Vessels.	Tons.	Vessols.	Tons.	Vessels.	Tons.	Vessels.	Tons.
***************************************						ENT	ERED.					
United Kingdom British Possessions	37 13	108,007 52,479	3 -	1,546	-	=	=	=	37 13	108,007 52,479	3	1,546
Totals of British }	50	160,486	3	1,546	_	_	_		50	160,486	3	1,546
TOTAL { Vessels		162	58 ,032		58 — 162,032							
						CLE	ARED.					
United Kingdom British Possessions	13 37	52,479 108,007	-3	1,546	=	=	=	=	13 37	52,479 108,007	3	1,546
Totals of British }	50	160,486	3	1,546	_	-	_		50	160,486	3	1,546
TOTAL { Vessuls Tons		162	53 ,032					53 162,032				

Note .- Jamestown is the only port of entry or clearance within the Colony.

No. 11.—TOTAL VALUE of the IMPORTS and EXPORTS of MERCHANDISE, and of BULLION and Specie, in each of the Years 1898, 1899, and 1900.

				Imports.		Exports.				
	YEA	RS.	Merchandise.	Bullion and Specie.	Total.	Merchandise.	Bullion and Specie.	Total,		
			£	£	£	£	£	£		
1898			 41,053	4,000	45,053	645	3,746	4,391		
1899	•••		 51,812	9,000	60,812	998	3,594	4,592		
1900		•••	 61,410	15,000	76,410	430	3,785	4,215		

Notes.—The value of Stores imported by the Colonial Government and of Specie imported by the Imperial Government is included in the Imports, but not the value of the Stores (amounting to £17,932 in 1898, £27,687 in 1899, and £91,872 in 1900) imported by the Imperial Government.

The figures in the table are exclusive of transhipments, the value of which cannot be given.

No. 12.—TOTAL VALUE of IMPORTS and EXPORTS (including BULLION and SPECIE) from and to EACH COUNTRY, distinguishing the EXPORTS of DOMESTIC and other PRODUCE, during the Year 1900.

	•		Exports.	
Countries.	Imports.	Produce of St. Helena.	Produce of other Countries.	Totai.
United Kingdom	£ 69,803	£ 290	. £ 3,785	£ 4,075
British Possessions: South Africa	1,203	140	_	140
Mauritius East Indies	192	_	_	_
Australia,	5,212			
Total British Possessions	6,607	140		140
Тотаь	76,410	430	3,785	4,215

(a) See notes to the preceding table.

No. 13.—QUANTITIES and VALUE of PRINCIPAL ARTICLES (including Bullion and Specie) Imported from various Countries during the Year 1900.

ARTIOLES, AND COUNTRIES WHENCE IMPORTED.	Quantities.	Value.	ARTIGLES, AND COUNTRIES WHENCE IMPORTED.	Quantities.	Value.
Beer: United Kingdom	_	£ 3,082	Drapery and Dry Goods : United Kingdom	_	£ 7,910
Building Material : United Kingdom		1,089	Flour: United Kingdom Australia South Africa	=	160 3,005 96
Coal: United Kingdom	Tons. 648	810	Total		3,261

И 3

QUANTITIES and VALUE of PRINCIPAL ARTICLES (including BULLION and SPROIE) IMPORTED from VARIOUS COUNTRIES during the Year 1900—continued.

ARTICLES, AND COUNTRIES WHENCE IMPORTED.	Quantities.	Value.	ARTICLES, AND COUNTRIES WHENCE IMPORTED.	Quantities.	Value.
Grain, &c.: Rice: United Kingdom	_	£ 2,134	Sugar : United Kingdom East Indies and Mauritius		£ 1,721 83
Seeds, &c. :			Total	_	1,804
United Kingdom Australia South Africa	=	961 1,865 234	Tea: United Kingdom		579
Total	_	3,060)		
Leather, Boots, &c. : United Kingdom	_	1,191	Tobacco of all kinds: United Kingdom	Lbs. 14,650	1,634
Machinery, Hardware, &c.: United Kingdom	_	3,438	Wine: United Kingdom South Africa	Gallons. 8,876 409	2,955 112
			Total	9,285	3,067
Oilmen's Stores: United Kingdom Other Countries	=	14,271 381	Bullion and Specie:	-	
Total	_	14,652	Specie: United Kingdom	_	15,000
Spirits: United Kingdom	Gallons. 6,117	3,619	TOTAL VALUE OF PEIN- OIPAL AND OTHER ARTICLES IMPORTED (a)	£76	i,410

⁽a) See notes to Table No. 11.

No. 14.—QUANTITIES and VALUE of ALL ARTICLES EXPORTED (including BULLION and SPECIE) to VARIOUS COUNTRIES during the Year 1900.

Articles, and Countries to which Exported.	Quantities.	Value.	ARTIOLES, AND COUNTRIES TO WHICH EXPORTED.	Quantities.	Value.
Potatoes: South Africa	Bags. 258	£ 140	Bullion and Specie : Specie : United Kingdom		£ 3,785
Skins: United Kingdom		200	•		
Wool: United Kingdom		90	TOTAL VALUE OF ALL ARTICLES EXPORTED (a)	£4,215	

(a)	Exclusive of	transhipments.

11541—1

No. 15.—RATES and AMOUNT of CUSTOMS DUTIES levied on ALL DUTIABLE ARTICLES IMPORTED for Home Consumption during the Year 1900.

Articles.	RATES OF DUTY LEVIED DURING THE YEAR 1900.	AMOUNT RECEIVED,
IMPORT DUTIES.		£
Beer { per IIhd }	19s.	1,316
Beer per Doz. Qt. Bottles	1s.	1,010
Limejuice (containing Spirit) per Gallon	ls.	4
Spirits per Gallon	10s.	3,059
Tobacco: Manufactured, including } per Lb	ls.	988
Wine per Gallon	2s. 6d.	1,160
TOTAL AMOUNT OF IMPORT DUTY ARTICLES	RECEIVED ON ALL DUTIABLE	6,527

EXPORTS.—A royalty of 10s. per ton is levied on exports of guano.

No. 16.—Amount Deposited in and Withdrawn from the Government Savings Bank during the Year 1900, with the Number of Depositors and the Total Amount standing to their Credit at the end of that Year.

	AMOUNT						
NUMBER OF DEPOSITORS AT THE END OF THE YEAR.	Deposited.	Withdrawn.	Standing to Credit of Depositors at end of Year (including Interest credited).				
206	£ 7,181	£ 4,027	£ 23,501				

No. 17.—AMOUNT of MONEY ORDER TRANSACTIONS between the COLONY and PLACES ABROAD during the Year 1900.

Амоим о	Money Orders.
Issued.	Paid.
£ 8,255	£ 2,004

Note.—The total number of letters, &c., dealt with at the Post Office cannot be given.

No. 18.-Number of various kinds of Live Stock according to the Census of 1891.

Horses.	Asses.	HORNED CATTLE.	Ѕнкер.	GOATS.	Pige,
126	927	1,139	8,115	929	231

.Vote.-Later particulars are not available.

No. 19.—Average Prices of Various Articles for Use or Consumption during the Year 1900.

		A		PRICES.					
Wheaten Flour Wilcaten Bread Horned Cattle Horses Sheep Goats Swine, alive					per Ba		of 196 Lbs. per Lb. Each "" per "Lb.	£ x. d. 1 10 0 0 0 2 15t. to 30t. 20t. to 50t. 30s. to 40s. 5s. to 10s. 0 0 6	
Milk Butter, Fresh	•••		* ***	•••	•••		per Gallon per Lb.	1s. 2d. to 1s. 8d. 2s. to 3s.	•
" Salted Cheese … Beef			•••	•••		•••	" "	0 1 6 0 1 6 9d, to 1s, 4d,	
Mutton Pork		•••					"	0 0 11 7d. to 10d.	
Potatoes (Island Rice Coffee	·	•••	•••		•••		per Cwt. per Lb.	(a) 18s. to 30s. 0 0 1½ 1s. to 1s. 4d.	
Tea Sugar	•••	•••	•••		•••	•••	"	1s. to 1s. 4a. 1s. to 3s. 2d. to 5d.	i
Salt Wine		•••	•••		•••		per Gallon	0 0 1 7%. to 60%.	
Brandy Beer	•••				•••	•••	per Bottle	7 40s.	
Tobacco	•••	•••	•••	•••	•••	•••	per Lb.	2s. 6d. to 5s.	

⁽a) Sic in original.

No. 20.—RATES of WAGES for each DESCRIPTION of LABOUR during the Year 1900.

Domestic, with Food per Annum 121. to 361. Prædial, without Food per Day 2s. ,, 4s. Trades	Description of Labour.	RATES OF WAGES.
	Prædial, without Food per Day Trades, " " "	2s. ,, 4s. 3s. ,, 6s.

No. 21.—Abstract of Meteorological Observations taken at St. Matthew's Vicarage (1,900 feet above sea-level) during the Year 1900.

								TEMPERAT				
	Months.							Absolute Maximum.	Absoluto Minimum.	Moan at 9 a.m.	RAINFALL.	
January February March April May June July August September October November December	•••								Deg, Fah. 74·6 74·6 75·6 75·0 75·0 72·0 68·1 66·0 66·6 67·6 70·0 72·0	Deg. Fah. 65:0 58:0 57:1 58:6 58:1 50:6 51:0 52:0 58:0 58:0	Deg. Fah. 61:7 63:9 64:7 64:2 63:6 58:9 58:1 56:7 57:8 68:8 59:1 59:8	Inches. 1:45 2:06 8:49 8:32 1:81 8:36 5:80 8:42 1:35 2:01 0:89 2:95
			For	тне	Year				75·6	50.6	60.6	30.94

No. 1.—AREA and TOTAL POPULATION, White and Coloured, of EACH SEX, according to the Census taken in the Year 1891.

		Population.											
Area.	Wн	ITE.	Coro	URED.	TOTAL.								
_	Males.	Females.	Males.	Females.	Males.	Females.	TOTAL.						
Sq. Miles. 3,420	134	16	41,666	43,791	41,800	43,807	85,607						

Note.—The area (about 23,280 square miles) and population of the British Protected Districts adjacent to the Colony are excluded from the above table.

No. 2.—Number of Births, Deaths, and Marriages Registered in the Town and Island of Lagos during the Year 1900.

BIRTHS.	DEATHS.	Marriages.
1,940	1,986 (a)	44

(a) Including 21 Europeans.

No. 3.—Number of Schools, and of Scholars of each Sex on the Registers, during the Year 1900.

	Denomination of Schools.				No. of Schools	N имвен ог	Scholars on the	REGISTERS.
Religious Denomin	ATIO	on of 8	0H001	LS.	AND DEPARTMENTS,	Males.	Females	Total.
Church of England		•••	•••	•••	27	1,367	589	1,956
Wesleyan Methodist		•••	•••		18	629	260	889
Roman Catholic		•••	•••	•••	21	423	894	817
United Native African	•••	•••	•••	•••	5	220	62	282
Government	•••	•••	•••	•••	8	187	12	199
Other	•••	•••	•••	•••	8	(a)	(a)	180
Total		•••	•••	•••	87	(a)	(a)	4,323

(a) Complete particulars are not available.

. 15

No. 4.—Number of Persons Apprehended or Summoned, Convicted, and Acquitted during the Year 1900.

NUMBER OF PERSON	кв Аг	PREHE	NDED	or Summon	ED			*** ***	1,720
					Number o	F PERSONS C	ONVICTED.		Number of Persons
	•			For Cattle Stealing and Arson.	For other Offences against Property.	For Offences against the Person.	For other Offences.	Total.	ACQUITTED OR DIS- CHARGED.
In Inferior Courts		•••		29	214	217	780	1,240	409
In Superior Courts	•••	•••	•••	14	9	9	6	38	23

No. 5.—Total Gross Amount of Public Revenue and Expenditure in each of the Years ended 31st December, 1898 and 1899, and for the 1st Quarter of 1900.

				YEARS ENDED	Bist December.	QUARTER ENDED 31ST MARCH.	
	-			1898.	1899.	1900.	
REVENUE (a)				£ (b) 206,444	£ 192,792	£ 46,265	
Expenditure	•••	•••	•••	203,803	223,289	63,039	

No. 6.—Gross Amount of the various Branches of Public Revenue and Expenditure during the Quarter ended 31st March, 1900.

Branches of Revenue.	Gross Amount.	Branches of Expenditure.	Gross Amount.
Customs—Import Dutics Harbour and Lighthouse Dues	£ 40,252 204	Governor	£ 1,278 944
Warehouse Rents, including Petroleum } and Gunpowder Storage	229	Customs, Treasury, Savings Bank, and Audit Departments	2,379
Licences: Liquor	1,923 300 112 98 29 424 28 13	Supreme Court and Queen's Advocate Prisons Department Constabulary and Houssa Force Educational Government Chemists' Department Medical and Sanitary Woods and Forests and Botanical and Agricultural Departments Harbour Department and Government Vessels	1,910 690 10,755 381 344 3,856 578 2,819
Orders	420 88	Land and Survey Department	517
Carried forward	44,120	Carried forward	27,668

Note.—The above figures are for the Quarter ended 31st March, 1900, the Financial Year having been changed during the Year from December to March. N 5 11541-1

Note.—The Financial Year was changed from December to March in 1900.

(a) Exclusive of advances made by Crown Agents.

(b) Inclusive of a Parliamentary Grant of £10,000 for Telegraph Construction.

GROSS AMOUNT of the VARIOUS BRANCHES of PUBLIC REVENUE and Expenditure during the Quarter ended. 31st March, 1900—continued.

BRANCHES OF REVENUE	GROSS AMOUNT	BRANCHES OF EXPENDITURE.	GROSS AMOUNT.
Brought forward Interest on Investments	£ 44,120 710 439 110 99 367	Public Works Printing and Stationery Post Office, Subsidy to Telegraph Company Transport Interior Department—including Allowances to Native Chiefs Pensions, Charitable Allowances, and Gratuities Interest on Public Debt Miscellaneous	£ 27,668 14,139 850 384 250 1,842 2,628 978 13,390 910
TOTAL	46,265	TOTAL	63,039

Note.—The above figures are for the Quarter ended 31st March, 1900, the Financial Year having been changed during the year from December to March.

PUBLIC DEBT.—Up to the 31st March, 1901, a sum of £972,902 had been advanced by Crown Agents to the Government for the purpose of constructing a railway, &c.

No. 7.—NUMBER and TONNAGE of BRITISH and FOREIGN VESSELS ENTERED and CLEARED in each of the Years 1898, 1899, and 1900.

			ENTE	RED.					CLEA	RED.		
Years.	TEARS. BRITISH.		Four	eign.	To	ral.	Burr	rish. Foreign.			Тотав.	
	Vessels.	Tons.	Vessels.	Tons.								
1898 1899 1900	298 300 370	299,771 346,757 415,401	181 191 168	110,333 133,710 120,690	479 491 538	410,104 480,467 536,091	296 315 366	297,158 349,655 414,631	183 204 169	115,116 138,706 119,801	11	412,274 488,361 534,432

No. 8.—NUMBER and TONNAGE of SAILING and STEAM VESSELS of EACH NATION ENTERED and CLEARED during the Year 1900.

			ENTE	RED.					CLEA	RED.	,	
NATION- ALITY OF	Sail	ING.	STE	EAM. TOTAL.		AL.	Sailing.		STEAM.		TOTAL.	
Vessres.	Vesselș.	Tons.	Vessels.	Tons.	Vessels.	Tons.	Vessels.	Tons.	Vessels.	. Tons.	Vessels.	Tons.
British German American	_ _ _ 1,	_ _ _ 383	370 167	415,501 120,207 —	370 167	415,501 120,207 383	_ _ _ 2	_ _ _ 	366 · 167 —	414,631 118,855	366 167 2	414,631 118,855
Тотль	1	383	537	535,708	538 (a)	536,091 (a)	2	946	533	533,486	535 (b)	531,43 (b)

(a) Including 215 British Mail Steamers of 367,639 tons.
(b) "226", "369,384",

395

No. 9.—Number and Tonnage of British and Foreign Vessels Entered and Cleared from and to each Country, with Cargoes and in Ballast, during the Year 1900.

		WITH C	ARGOES.		<u>`</u>	IN BA	LLAST.		WITH C	ARGOES .	and in B	allast.
COUNTRIES FROM AND TO WHICH ENTERED AND CLEARED.	BRIT	risii.	Fori	eign.	Bri	rish.	Fori	eign.	BRIT	risn.	For	eign.
Одимини.	Vessels.	Tons,	Versels.	Tons.	Vessels.	Tons.	Vessels.	Tons.	Vessels.	Tons.	Vessels.	Tons.
		,	•			ENTE	RED.					4
United Kingdom	89	151,034							89	151,034		
Forcados	100	38,140	_		11	3,818			111	41,958		_
			9	12,777		5,010				41,500	9	12,777
Germany	. 29	40,140	29	39,431		_			29	40,140	29	39,431
Cameroons		-	24	36,813	'		_	_			24	36,813
Porto Novo Lagoon	33	2,250	. 79	6,120		_	1 5	394	. 33	2,250	84	6,514
Other African Coast	107	179,717	. 21	24,672	1	402	· _	_	108	180,119	21	24,672
Poris.				000					_			000
United States	_	1	: 1	383			_	1	<u> </u>	_	1	383
Totals of British }	358	411,281	163	120,196	12	4,220	. 5	394	370	415,501	168	120,590
į Vessels			521				17				538	
TOTAL Tons		531	.477			4	1,614		.	53	5,091	
}					<u> </u>		-		i			
			,			OLEA	RED.		•			
United Kingdom	83	148,929	_	_	_	-	_	_	83	148,929	_	_
Forcados	101	37,789	1	383	8	2,541	_		109	40,330	1	888
Bonný	2	826		_			_	· —	2	826	_	
Germany	14	19,121	7	9,929	_	-	- 1		14	19,121	7	9,929
Cameroons	_	-	39	57,346	_	-	_		-	- 1	39	57,346
Belgium	. 6	13,172~		-	-	-]		_	6	13,172	_	_
Porto Novo Lagoon	33	2,250	54	4,428	1	30	30	2,282	34	2,280	84	6,710
Other African Coast Ports,	117	189,833	35	43,958	1	140	2	912	118	189,973	37	44,870
United States	-	-	1	568	_	-			- -		1.	-563
Totals of British }	356	411,920	137	116,607	10	2,711	32	3,194	366	414,631	169	119,801
TOTAL Vessels	493 528,527					ī	42			533	535 ,432	

Note.—All the above vessels entered and cleared at the Port of Lagos.

11541--1

No. 10.—TOTAL VALUE of the IMPORTS and EXPORTS of MERCHANDISE, and of BULLION and Specie, in each of the Years 1898, 1899, and 1900.

	*				Imports.			Exports.	
	YEAR	8.		Merchandise.	Bullion and Specie. (a) TOTAL.		Merchandise.	Bullion and Specie.	Total.
1898		•	•••	£ 759,551 806,244	£ 148,800 160,351	£ 908,351 966,595	£ 821,111 834,358	£ 61,218 81,576	£ 382,329 £15,984
1900		•••	•••	754,960	75,510	830,470	753,298	131,814	885,112

Note.—The above figures include the value of Transhipment Trade.

(a) Including Gold Dust.

No. 11.—Total Value of Imports and Exports (including Bullion and Specie) from and to Each Country, distinguishing the Exports of Domestic and other Produce, during the Year 1900.

			-					Exports.	
	Count	TRIES.				Imports.	Produce of Lagos.	Produce of other Countries.	Produce of ther Countries. # 49,949
United Kingdom	•••	•••			•••	£ 674,855	£ 259,316		
British Possessions Gold Coast	:	•••	•••	•••	•••	32,427	3,923	41,302	45,225
Sierra Leone	•••	•••	•••	•••	•••	1,258	6,712	48	6,760
Southern Nigeria	Prote	otorate	•••	•••	•••	1,226	2,466	16,097	18,563
Total	Briti	вн Pos	3E8810	NS	•••	34,911	13,101	57,447	70,548
Germany	•••	•••	•••	•••	•••	103,260	449,778	1,507	451,280
Cameroons	•••	•••	•••	•••	•••	12	43	_	43
Porto Novo	•••	•••	•••	•••	•••	1,077	4,196	43,742	47,938
Canary Islands	•••	•••	•••	•••	•••	8,016	22	5	27
Little Popo	•••	•••	•••	•••	•••	_	-	4,670	4,670
United States	•••	•••	•••	•••	•••	5,289		-	
Brazil	•••	•••	•••	•••	•••	2,956	1,138	74	1,212
Other Foreign Cour	atries	•••	•••	•••	•••	94	91	88	129
TOTAL	·	•••	•••	•••	•••	830,470	727,680	157,492	885,112

No. 12.—QUANTITIES and VALUE of PRINCIPAL ARTICLES (including Bullion and Specie) Imported (or in Transit) from various Countries during the Year 1900.

ARTICLES, AND COUNTRIES WHENCE IMPORTED.	Quantities.	Value.	ARTIGLES, AND COUNTRIES WHENGE IMPORTED.	Quantities.	Value.
Aerated Waters: United Kingdom Germany Other Countries Total		£ 2,357 1,353 19	Apparel: United Kingdom Other Countries Total	=	£ 6,832 332 7,164
Ale and Porter: United Kingdom Germany Porto Novo Total	-	1,294 1,154 8 2,456	Beads: United Kingdom Germany Grand Canary Other Countries	- -	11,068 3,862 364 96 15,890

QUANTITIES and VALUE of PRINCIPAL ARTICLES (including Bullion and Specie) Imported (or in Transit) from Various Countries during the Year 1900—continued.

ARTICLES, AND COUNTRIES WHENCE IMPORTED.	Quantities.	Value.	Articles, and Countries whence Imported.	Quantities.	Value.
Beef and Pork: United Kingdom Brazil Other Countries	<i>Lls.</i> 96,596 76,687 1,152	£ 2,415 11,917 29	Gunny Bags: United Kingdom Germany Porto Novo	=:	£ 4,164 1,765
Total	174,435	4,361	Total		5,948
Books: United Kingdom Other Countries		1,919	Guns: United Kingdom Germany Other Countries	No. 5,000 5,360 6	2,085 1,575 25
Total	-	1,952	Total	10,366	3,685
Bread and Biscuit: United Kingdom Other Countries Total	Lbs. 269,649 299	2,954	Gunpowder: United Kingdom Germany Porto Novo	Lbs. 45,885 119,460	744 1,676
	. 269,948	·2,958	Porto Novo	165,456	2,422
Building Materials (except Cement): United Kingdom Germany Grand Canary Other Foreign Countries	:: - - - 1	30,551 405 1,820 61	Haberdashery: United Kingdom Germany Other Countries		15,733 489 458
Total	-:	32,837	Total		16,680
Cement: United Kingdom Germany		5,544 589 6,133	Hardware: United Kingdom Germany Other Countries		19,771 4,238 55
x -4		-1,	Total	_	24,064
Chemicals and Drugs: United Kingdom Other Countries Total		2,859 82 2,941	Hats and Caps: United Kingdom Germany Other Countries		3,819 272 46
Total		2,511	Total		4,197
Germany Forcados River	Tons 1,784 1,043 100	2,098 442 83	Kola Nuts: Gold Const Other Countries	<i>Lbs.</i> 1,370,167 16,881	26,152 301
Total	2,927	2,623	Total (a)	1,387,048	26,453
Cotton Goods: United Kingdom Germany Other Countries	-	329,088 2,717 261	Lamps: United Kingdom Germany Other Countries		1,552 789 26
Total	·	332,066	Total	-	2,317
Earthenware: United Kingdom Germany Other Countries	<u>-</u> -	6,045 358 9	Machinery: United Kingdom Germany Other Countries		2,671 250 4
Total		6,412	Total		2,925
Flour: United Kingdom Foreign Countries		3,719 25	Matches: United Kingdom Germany	_	2,598 1,616
Total		3,744	Total	_	4,214
Grain: Rice: United Kingdom Germany Porto Novo	Civits. 11,612 2,557 1	5,806 1,278 1	Oil, Kerosine: Canary Islands United States Other Countries	Gallons, 176,728 137,495 150	5,156 5,208 9
Total	14,170	7,085	Total	314,373	10,373

⁽a) In addition, 16 packages of bitter Kola Nuts were imported, valued at £45.

11541-1

QUANTITIES and VALUE of PRINCIPAL ARTICLES (including Bullion and Specie) Imported (or in Transit) from various Countries during the Year 1900—continued.

ARTICLES, AND COUNTRIES WHENCE IMPORTED.	Quantities.	Value.	ARTIOLES, AND COUNTRIES WHENCE IMPORTED.	Quantities, Value.
Pipes, Tobacco: United Kingdom Germany Porto Novo	·	£ 1,240 146 3	Sugar of all kinds: United Kingdom Germany Porto Novo	Civits. £ 2,111 2,164 1,891 1,331 6
Total	-	1,389	Total	4,008 - 3,499
Potash: Southern Nigeria Protectorate.	Cwts. 385	402	Tobacco: Cigars: United Kingdom Germany Other Countries	317 - 1,283 74
Provisions: United Kingdom Sierra doone Germany Other Countries		7,428 504 341 179	Total	— 1,674
Total	-	8,512	Other: United Kingdom Germany Brazil	Lbs. 860,040 17,334 5,787 119 33,650 783
Railway and Bridge Materials: United Kingdom		31,838	Other Countries Total	5,209 163 (a) 904,986 18,399
Salt: United Kingdom Germany	. Tons. 3,959 1,019	5,131 1,019	Twine: United Kingdom Germany Porto Novo	
Total	4,978	6,150	Total :	3,522
Shooks and Hoop Iron: United Kingdom Germany Other Countries	-	7,433 8,281 123	Umbrellas: United Kingdom Other Countries	1,329 7 1,336
Total	— .	15,837	Total	1,000
Silk Goods: United Kingdom Other Countries Total		12,864 22 12,886	Wines: United Kingdom Germany Porto Novo Other Countries	Gallons, 5,124 2,306 1,072 223 1,984 164 292 46
Soap: United Kingdom		4,037	Total Woollen Goods :	8,472 2,739
Other Countries		4,046	United Kingdom Germany Other Countries	3,865 - 2,289 - 39
Spirits: Genera: United Kingdom Germany	450,429	915 . 83,995 8	Total Bullion and Specie:	6,193
Other Countries	450'517	34,913	Bullion : Gold Dust : Cape Coast	10
Rum: United Kingdom Germany Brazil Other Countries	452,689 1,197	273 18,755 136 36	Specie: Silver: Great Britain Gold Coast	- 70,300 - 5,200
Total	458,111	19,200	Total	170,000
Whiskey: United Kingdom Other Countries	358	1,896 158	TOTAL VALUE OF PRIN- OIPAL AND OTHER ARTICLES IMPORTED	£ 830,470
Total		2,054	Of which, in transit	3,268

⁽a) Sio in original.

LAGOS. 399 (1)

No. 13.—QUANTITIES and VALUE of PRINCIPAL ARTICLES (including BULLION and SPECIE) EXPORTED (or in Transit) to Various Countries during the Year 1900.

Auticles, and Countries to which Exported.	Qu	antities.	Value.	ARTICLES, AND COUNTRIES TO WHICH EXPORTED.	Quantities.	Value.
Porto Novo		_	£ 1,547 551 462	Matches: Porto Novo Other Countries		£ 471 11
± . •		_	2,560	Total		482
Other Countries			600 57 657	Oil, Palm: United Kingdom Germany Bahia	Gallons. 1,568,182 1,409,534 210	108,400 81,740 25
TOTAL	"			Total ·	2,977,926	190,165
Germany		Lbs. 97,843 158,391 256,284	2,236 3,677 5,913	Palm Kernels: United Kingdom Germany	Tons. 6,254 42;260	49,187 354,427
Total	"	200,20.1		Total	48,514	403,614
	-	Lbs. 22,280 1,800	433 20	Potash: Southern Nigeria Protectorate.	Tons. 23 25	1,377
Total		24,080	453	Porto Novo Other Countries	1	1,509 43
Gold Coast Porto Novo			836 465 9,102 863	Total Provisions: Siorra Leono		2,929 136 176
	—		10,266	Southern Nigeria Protectorate. Perto Novo	_	1,211 209
,	-			Other Countries Total		1,732
Country Cloths: Sierra Leone Southern Niger Protectorate. Other Countries	ia 	=	4,329 681 1,038	Rubber, Raw: United Kingdom Germany	Lbs. 555,480 40,852	44,406 3,833
Total		_	(a) 5,748	Total	596,332	48,239
Guns : United Kingdom Porto Novo		. No. 3	4 78	Shea Butter: (b) Gold Coast Other Countries	T.bs. 90,220 32,043	3,109
Total	•••	209	82	Total	122,268	8,523
Haberdashery: Porto Novo Other Countries		=	1,141 1,160	Spirits: Genera: Southern Nigeria Protectorate. Porto Novo	Gallons. 7,962	633
Total		` `	2,301	Total	7,968	635
Ivory: United Kingdom Germany		Lbs. 1,967 1,812	336 843	Rum: Porto Novo	Gallons. 32,793	1,532
Total		8,779	679	Tobacco: Cigars: All Countries	No. 24,700	105
Kola Nuts: Bahia Other Countries		<i>Lbs.</i> 18,059 12,043	428 116	Other: Porto Novo	Lbs. 16,711	455
Total		30,102	544			

(a) Sio in original.
(b) A solid fat obtained from the seed of the Bassia Parkii.

11541—1

QUANTITIES and VALUE of PRINCIPAL ARTICLES (including BULLION and SPECIE) EXPORTED (or in TRANSIT) to VARIOUS COUNTRIES during the Year 1900—continued.

Articles, and Countries to which Exported.	Quantities.	Value.	Antioles, and Countries to which Exported.	Quantities.	Value
Wood and Timber: Mahogany: United Kingdom Germany Total	: :	£ 52,860 5,514 58,874	Bullion and Specie—cont. Specie—cont. Silver: United Kingdom Gold Coast Porto Novo Southern Nigeria Protec-		£ 48,890 38,613 22,951 5,409
Bullion and Specie: Specie: Gold: United Kingdom Gold Coast Southern Nigeria Protec-		510 1,687 6,391	torate. Other Foreign Countries Total		4,591 120,454
torate. Germany Other Foreign Countries Total		1,372 1,400 11,360	TOTAL VALUE OF PRIN- OIPAL AND OTHER ABTIOLES EXPORTED AND IN TRANSIT	. £888	5,112

No. 14.—RATES and AMOUNT of CUSTOMS DUTIES LEVIED on PRINCIPAL DUTIABLE ARTICLES IMPORTED for HOME CONSUMPTION or in TRANSIT during the Year 1900.

PRINCIPAL DUTIABLE A		RATES OF DUTY LEVIED 1	OURING THE YEAR 1900.	AMOUNT
PRINCIPAL DUTIABLE &	ETIOLES.	Home Consumption Entries.	Goods in Transit.	Redrived.
IMPORT DUTIES	١.		-	
Beer and Malt Liquors:	••	s. d.		£
In Bottles	per Doz. Qts.	0 9	h	350
In Casks	per Gall.	0 41	.	360
Cigars	per 1,000	10 0	If in transit to Porto Novo, or to places	849
Gunpowder	per Lb.	0 6	inland beyond the Western limit of	4,086
Guns, Pistols, and Revolvers	Each	2 6	the Colony or Pro-	1,296
Salt	per Ton	20 0	tectorate of Lagos,) or to parts beyond	4,865
Cotton Goods (b)	ad val.	5%	the seas, other than Northern and	16,558
Haberdashery	· "	5%	Southern Nigeria (d), one quarter the	827
Hardware and Cutlery	,,	(a) 5°/ ₀	full duty	1,094
Wines	per Gall,	Sparkling, 3s.; Claret, 1s.; Other, 2s.		609
Spirits of all kinds	per Gall.	(a) 3 0	14 <i>d</i> .	134,810
Tobacco (except Cigars)	per Lb.	Manufactured, 8d.; Un- manufactured, 4d.	Manufactured, $\frac{1}{2}d.;$ Communication $\frac{1}{2}d.$	14,852
	,	TOTAL AMOUNT OF IMPORT RECEIVED ON PRINCIPAL		£191,853

⁽a) No allowance is made for under proof.

(b) No folded cotton woven goods (except handkerchiefs) are allowed to be imported into the Colony or Protectorate unless folded in folds of not less than 36 inches in length, and each piece being marked with the number of yards and inches (if any) contained therein.

(c) Building materials and surgical, &c., instruments, Free.

(d) No dutiable goods may be exported from the Colony or Protectorate of Lagos to Northern and Southern Nigeria until the full duty has been paid, no drawback being allowed. No further duty is leviable on the goods on their importation into Northern and Southern Nigeria.

No. 15.—Amount Deposited in and Withdrawn from the Government Savings Bank during the Year 1900, with the Number of Depositors and the Total Amount standing to their Credit at the end of that Year.

'Number of	AMOUNT.						
DEPOSITORS AT END OF YEAR.	Deposited. (a)	Withdrawn.	Standing to Credit of Depositors at end of Year. (a)				
	£	£	£				
1,173	9,419	9,856	16,117				

(a) Including accrued interest.

POSTAL STATISTICS.—Cannot be given.

GOVERNMENT RAILWAY.—There were $123\frac{1}{2}$ miles of line open for traffic at the end of the year 1900. Particulars as to receipts and working expenses cannot be given.

No. 16.-Number of various Kinds of Live Stock and Poultry in the Year 1900.

Horses.	HORNED CATTLE.	Sheep.	Goats.	Pigs.	Fowls.	Ducks and Turkeys.
No.	No.	No:	No.	No.	No.	No.
270	939	1,764	1,819	2,259	47,745	2,589

No. 17.--AVERAGE PRICES of VARIOUS ARTICLES for USE or CONSUMPTION during the Year 1900

		Δī	TIOLE	8.		_		Average Prices
								£ s. d.
Wheaten Flour	•••	•••	•••	•••	ner	Barrel i	of 196 Lbs.	1l. to 1l. 10s.
Read	•••	•••		•••	70.	•••	per Lb.	0 0 6
Horses	•••	•••	•••	•••	•••	•••	Each	6l, to 30l.
Horned Cattle	•••	•••	•••	•••		•••		2l. 10s, to 5l.
Sheep	•••	•••	•••	•••	•••	•••	"	7s. 6d. to 1l.
Goats	•••	•••	•••	•••		•••		4s. to 15s.
Swine	•••	•••	•••	•••			"	10s, to 1l, 10s.
Milk	•••	•••	•••	•••			per"Tin	0 0 9
Butter, Salted	•••	•••		•••	•••		per Lb.	0 2 6
Ohecse	•••	•••		•••			_	0 1 9
Beef	•••	•••	•••	•••	•••		"	0 0 9
Mutton	•••	•••	•••	***	•••		"	0 0 9
Pork				•••			"	0 0 9
Rice	•••	•••		•••			"	11d. to 3d.
Coffee	•••			•••			9	0 2 6
Tea						•••	"	2s, 6d, to 3s,
Sugar	•••	•••	•••			•••	"	3d. to 6d.
Salt		•••					per"Ton	8 10 0
Wine				•••		•••,	per Doz.	16s. to 3l.
Brandy							_	3 0 0
Beer		•••		•••			"	7s. 6d. to 15s.
Tobacco		•••		•••			of 50"Lbs.	2 10 0
Farina	•••	•••	•••	•••			of 50 Lbs.	5s, to 7s, 6d
Cassava		•••	•••			,,,	per Cwt.	0 2 6
Yams	•••	•••	•••				per 120	10s. 6d. to 1l.
Fowls	•••	•••					asket of 20	0 11 0
Turkeys	•••				•••	10. 25	Each	5s. to 15s.
Ducks	•••	•••	•••					0 2 6
Guinea Fowls	•••	•••	•••	•••			"	1s. to 2s. 6d.
Pigeons	•••	•••	•••	•••		•••	per Pair	1s. to 2s.
Pineapples	•••	•••	•••			•••	Each	0 0 1
Bananas	•••	•••	•••	•••			per Bunch	ŏ ŏ ō
Plantains	•••	•••		•••	•••		25, 25,010,0	0 0 9
Potatoes (sweet)	•••	•••	•••	•••		•••	per Basket	ŏĭŏ

No. 18.—Average Rates of Wages for various Descriptions of Labour during the Year 1900.

	DESCRIPTION OF LABOUR.												
Prædial (a)						{	per Annum per Day	9l. to 18l. 9d. to 1s. 3d.					
Domestic	•••		•••	•••	•••	•••	per Annum	91. to 301.					
Trades:							-						
Builders	•••	•••	•••	•••	•••	•••	per Day	4s. 6d. to 7s. 6d.					
Carpenters	•••	•••	•••	••	•••	•••	"	1)					
Masons Blacksmiths	•••	•••	•••	•••	•••	•••	**	} 1s. 6d. to 4s. 6d.					
Printers	•••	•••	•••	•••	•••	•••	23						
Painters	•••	•••	•••	•••	•••	•••	27	1s. 6d. to 3s. 6d. •					
Shoemakers	•••	•••	•••		•••	•••	?? 27	[{					
Tailors	•••	•••	•••	•••	•••	• • •	"	1s. 6d. to 3s.					
Coopers	•••	•••	•••	•••	••	•••	")					
Canoemen	•••	•••	•••	•••	•••	•••	17	9d. to 1s. 6d.					

⁽a) All field labourers and gardeners are generally hired by the month; if paid by the day they get higher wages.

No. 19.—ABSTRACT of METEOROLOGICAL OBSERVATIONS taken at LAGOS (22 feet above sea-level) during the Year 1900.

	,	Гомтн				TEMPER.	ATURE OF THE THE SHADE.	MEAN HUMIDITY	Diramies		
	<u> </u>	IONTH				Absolute Maximum.	Absolute Minimum.	Mean.	(Complete Saturation = 100)	RAINFALL.	
						Deg. Fah.	Deg. Fah.	Deg. Fah.	Per Cent.	Inches.	
January ·	•••	•••	•••	•••	•••	94	60	72.2	91	1.40	
February	•••	•••	•••	•••	•••	96	72	85.1	90	3.80	
March	•••	•••	•••	•••	•••	96	76	85.1	91	2.55	
April	•••	•••	• > •	•••		98	72	85.5	[97 [[10.92	
Мау	***	•••	•••	•••		95	70	80.2	85	11.85	
June .:.	•••	•••	•••	•••	1	93	69	84.3	80	10.68	
July	•••	•••	•••	•••		87	69	75.9	81	17.05	
August	•••	•••	•••	•••		85	72	78·5	84	1.10	
September	•••	•••	•••	•••		85	73	79.4	88	2.90	
October	•••	•••	•••	•••		89	60 i	80.1	89	6.87	
November	•••	•••	•••	•••		91	74	82.0	88	3.60	
December	•••	•••	•••	***	•••	60	70	80.8	79	1.25	
	For '	гна Ү	EAR	•••		98	.60	81.2	88	73-97	

GOLD COAST.

No. 1.—AREA and POPULATION of the GOLD COAST, including PROTECTED TERRITORIES, according to the Census of 5th April 1891.

							A	POPULATION.			
		Distri	icts.				AREA.	Males.	Females.	· TOTAL:	
										Ì	
Eastern Wass	aw	•••	•••	•••,		•••	Square Miles.	49,977	73,706	123,683	
Axim	•••	•••	•••	•••	•••]	25,506	29,364	54,870	
Chama, Sekor	ndi and	l Dixco	ve	•••	•••			17,214	17,649	34,863	
Cape Coast	•••	•••	•••	•••	•••	•••		63,502	64,371	127,873	
Salt Pond	•••	•••	•••	•••	•••			65,776	83,052	148,828	
Winnebah	•••	•••	•••	•••	•••	•••		42,995	47,169	90,164	
Accra ,	•••	٠.	•••	•••	•••	•••		58,636	62,976	121,612	
Prampram	•••	•••		•••	•••		39,060 (a) }	8,013	7,895	15,908	
Ada ;	•••	•••	•••	•••	•••	•••		23,753	33,116	56,869	
Kwitta	•••	•••	•••	•••	•••	•••		21,192	25,038	46,230	
Volta River		•••	•••	•••	•••			71,839	76,769	148,608	
Protected Tex Attabut		es : •••		•••	•••			1,968	2,406	4,374	
British	Krepi	and Kv	vahu.	•••	•••			(b) 225,000	(b) 275,000	(b) 500,000	
•	ני	COTAL	•••	•••		•••		675,371	798,511	1,473,882	

⁽a) Exclusive of the area of Ashantiland (about 32,200 square miles) proclaimed a British Protectorate on August 27th, 1896, and of the Northern Territories in the "hinterland" of Ashantiland (about 48,000 square miles) which was constituted a separate district in 1897.

(b) Estimated figures.

No. 2.—Number of Government and State-Aided Schools, Number of Scholars of each Sex on the Rolls, and Number in Average Attendance, during the Year 1900.

. Denomination.			NUMBER OF	Number o	THE ROLLS.	NUMBER IN			
DENC	MINA	TION.			Schools.	Males.	Females.	TOTAL.	AVERAGE ATTENDANCE
Roman Catholic			•••		12	1,250	121	1,371	1,100
Mohammedan	···	•••	•••		1	40		40	39
Wesleyan	; ;•••	•••	•••		(a) 51	4,182	569	4,751	3,531
Basel Mission		•••	•••		53	2,689	1,128	3,817	3,043
Zion Mission	•••	•••			1	122	5	127	99
Undenominationa Government	l		······································		. 7	1,655	249	1,904	1,028
Total		•••	•••	•••	(a) 125	9,938	2,072	12,010	8,840

Note.—In addition to the above there were 64 private schools open during the year, complete particulars for which were not returned.

(a) Exclusive of three schools the particulars for which were not returned.

No. 3.—Number of Persons Apprehended or Summoned, Convicted, and Acquitted during the Year 1900.

Number of Persons Apprehender	or Summon	NED				5,158
		Number o	F PERSONS C	ONVICTED.		NUMBER OF
	For Slave Dealing.	For Offences against Property.	For Offences against the Person.	For other Offences.	Ţotal.	PERSONS ACQUITTED OR DIS- OHARGED.
In Inferior Courts	3	496 27	574 53	2,578 (a) 55	3,651 135	1,282 44

⁽a) Including 49 prisoners convicted together of riot.

No. 4.—Total Gross Amount of Public Revenue and Expenditure in each of the Years 1898, 1899, and 1900.

 ' 	 <u> </u>	1898.	1899.	1900.	
	 	£ .	£	£	
REVENUE (a)	 •••	 258,822	322,796	333,283	
Expénditure	 •••	 877,976	309,658	(b) 515,65 7	

⁽a) Exclusive of Parliamentary Grants-in-aid amounting to £45,000 in 1898, £100,000 in 1899, and £252,300 in 1900.
(b) Inclusive of £243,453 expended on account of the Ashanti disturbances.

No. 5.—Gross Amount of the various Branches of the Public Revenue and Expenditure during the Year 1900.

BRANCHES OF REVENUE.	Gross Amount.	BRANGHES OF EXPENDITURE.	Gross Amount.
Customs Revenue :	£	Governor and Legislative Council	£ 5,303
Import Duties	281,359	Secretariat	4,249
Warehousing of Goods	479	Customs	29,157
Störage of Gunpowder, Firearms, and	} 144	Treasury	4,758
Misoellaneous: :::	670	Audit Office	1,375
Light Dues	1,496	District Commissioners	8,896
Licences-Liquor	10,215	Judicial	7,603
, Other	140	Constabulary (Armed Hausa Force)	19,634
Postal Revenue (except Stamps)	584	Volunteers	516
Stamps (Postage, Telegrams and	,	Police	12,514
Revenue).	17,847	Prisons	7,471
Probate Duty	- 208	Ecclesiastical	603
Ferry Tolls	404	Educational	7,038
Fines and Forfeitures	2,717	Botanical	1,650
Carried forward	315,763	Carried forward	110,767

117 405

GROSS AMOUNT of the VARIOUS BRANCHES of the PUBLIC REVENUE and EXPENDITURE during the Year 1900—continued.

Branches of Revenue.	GROSS AMOUNT.	BRANCHES OF EXPENDITURE.	GROSS AMOUNT.
Brought forward	£ 815,768	Brought forward	£ 110,767
Fees (Court, School, Sheriff, and Hospital).	} 671	Medical	15,109
Sale of Government Property	1,086	Sanitary	2,645 370
Reimbursements	381 42	Lighthouses and Signal Stations	565
Interest on Investments	450	Public Works: Establishment	10,457
Royalties	1,080	Works, Buildings, Roads, and Bridges (Repairs and Maintenance).	29,857
Revenue from Ashanti	3,406 7,736	New Roads	4,119
Miscellaneous	2,668	Post Office and Telegraphs (a)	14,839
Total	333,283	Transport	17,038 1,383
		Pensions and Gratuities	6,293
Imperial Grants-in-aid on account of :		Ashanti : Ordinary	2,578
Expenditure in Northern Territories Ashanti Disturbances	50,000 [202,300	Special	243,453
Ashanti Disturbances	, , , , , ,	Northern Territories	37,441 1,190
		Printing Office in the Colony	1,502
		Printing in England	248
		Stationery for all Departments Specie burnt at Kintampo	2,111
		Interest on Advances	3,600 7,7 1 2
		" " Savings Bank Deposits …	214
		Miscellaneous	2,136
Тотат,	585,583	TOTAL	515,657

⁽a) Including a subsidy of £2,200 to the Telegraph (Cable) Companies.

PUBLIC DEBT.—An Ordinance was passed in 1900 providing for the raising of a loan of £676,000 for railway construction, &c., in addition to the £220,000 authorised in 1898. Neither loan has yet been subscribed, but the sum expended on railways from advances up to the end of 1900 amounted to £389,869.

No. 6.—Number and Tonnage of British and Foreign Vessels Entered and Cleared in each of the Years 1898, 1899, and 1900.

				ENT	ERED.					OLEA	RED.		
YEAT	RS.	Bri	risii.	For	Foreign,		ral.	Bri	rish.	Fori	eign.	Ton	ral.
		Vessels.	Tons.	Vessels.	Tons.	Vessels.	Tons.	Vessels.	Tons.	Vessels.	Tons.	Vessels.	Tons.
1898 1899 1900		237 253 292	358,987 416,385 492,914	162 160 153	216,997 219,564 220,686	399 413 445	575,984 635,949 713,600	227 247 287	836,620 408,100 483,744	158 150 149	209,412 206,361 217,420	385 397 436	546,032 614,461 701,164
	- /-		, ,		,		,		,		,		

No. 7.—NUMBER and TONNAGE of SAILING and STEAM VESSELS of EACH NATION ENTERED and CLEARED during the Year 1900.

			ENTE	ERED.		, <u>,</u>	OLEARED.						
NATIONALITY OF Vessels.		ing	Ste	AM.	Ton	Ţ.	SAIL	ing.	STE	AM.	Tótál.		
, ,,,,,,,,,,,,,,,,,,,,,,,,,,,,,,,,,,,,,	Vessels.	Tons.	Vessels.	Tons.	Vessels.	Tons.	Vessels:	Tons.	Vessels.	Tons.	Vessels.	Tons.	
British German Belgian French Spanish American			292 84 . 22 . 34 . 1	492,914 115,599 60,660 39,187 382	292 84 22 84 1	492,914 115,599 60,660 39,187 382 4,858		 4,570	287 82 22 33 1	483,744 113,164 60,660 38,644 382	287 82 22 33 1	483,744 113,164 60,669 38,644 382 4,570	
TOTAL	12	4,858	• 433	708,742	445	713,600	11.	4,570	··· 425	696,594	436	701,16	

No. 8.—Number and Tonnage of British and Foreign Vessels Entered and Cleared from and to each Country, with Cargoes and in Ballast, during the Year 1900.

		With C	Argoes.			In Ba	LLAST.		With C	Argoes .	and in B	ALLAST.	
Countries from and to which Entered	Brit	risii.	Font	ign.	Brit	eish.	For	ion.	Brit	rish.	Fore	eign.	
and Cléared.	.V.essols.	Tons.	Vessels	Tons.	Vessels.	Tons.	Vessels.	Tons.	Vessels.	Tons.	Vessels.	Tons.	
,						ENTE	CRED.						
United Kingdom	145	239,102		_	_	_	-	_	145	289,102	-	-	
Lagos	84	150,387	21	36,911	4	2,083	_	_	88	152,470	21	36,911	
Southern Nigeria	21	35,658	1	1,119	-	_	-		21	95,658	1	1,119	
Protectorate. Cape of Good Hope	4	18,136	_	_	-	_	_	_	4	18,136	-	, –	
Other British Posses-	1	759	1	882	_	_	_		1	759	1	38	
sions. Germany	_		36	49,911	_	_	_		-	_	36	49,911	
Lomé	24	30,157	50	62,150	_	-	_	_	24	80,157	50	62,1%	
Belgium	_	_	4	11,112	_	_	-	-	-		4	11,113	
France	 - '	_	6	7,219	-		-	-	-	-	6	7,211	
Kotonu	4	5,040	12	14,593	_	-	_	_	4	5,040	12	14,555	
Assince	3	5,289	1	1,030	_	-			3	5,289	1	1,03	
Congo River	_	_	12	32,539	-	-	_	-	-	-	12	32,53	
United States	-	_	9	3,720		-	_	_		_	9	3,1%	
Other Foreign	2	6,303	-	-	-		-		2	6,303		<u> </u>	
Countries. TOTALS OF BRITISH \ AND OF FOREIGN	288	490,831	153	220,686	4	2,083			292	492,914	153	220,68	
TOTAL Vessels	441				4 2,088					.145 713,600			

GOLD COAST.

NUMBER and TONNAGE of BRITISH and FOREIGN VESSELS ENTERED and CLEARED from and to each COUNTRY, with CARGOES and in BALLAST, during the Year 1900—continued.

		<u> </u>			<u> </u>				1				
Countries	- •	With C	ARGOES.			In Ba	LLAST		With C	ARGOES .	and in B	ALLAST.	
PROM AND TO WHIOH ENTERED AND	Brr	risu.	For	eign.	Brit	пви.	Fori	ign.	Brit	rish,	Fori	eign.	
CLEARED,	Vessels,	Tons.	Vessels.	Tons.	Vessels.	Tons.	Vessels.	Tonș.	Vessels,	Toṇṣ.	Vessels,	Tons.	
					,	CLEA	RED.				** .		
United Kingdom	133	222,018	_	_	_	_	_	_	133	222,048	-	_	
Lagos	72	131,943	10	14,234	3	1,080	_	-	75	133,023	10	14,234	
Southern Nigeria Protectorate.	6	8,330	-		2	1,354	-	-	8	9,684	_	ŀ –	
Cape of Good Hope	1	4,160	_	-	1	4,155	_	_	2	8,315	_	_	
Other British Posses-	2	8,357	-	_	3	8,526	3	1,539	5	16,883	3	1,539	
Germany	_		42	57,232	-	-	_	_	—	_	42	57,232	
Lomé	19	26,527	36	46,306	-	-	-	-	19	26,527	36	46,300	
Belgium	_	-	19	49,548	· _		-	-		· -	18	49,548	
France	_	-	11	13,150	-	-	-	-	-	-	11	13,150	
Kotonu	44	65,551	17	20,315	-	-	-	-	44	65,551	17	20,315	
Assinco	1	1,713	2	1,705	_	-	-	_	1	1,713	2	1,709	
Congo River		-	4	11,112	_	-	-	-	-	-	4	11,112	
United States	_	-	3	1,127	-	-	2	766	-	-	5	1,898	
Other Foreign Countries.			1	382						_	1	382	
TOTALS OF BRITISH (278	468,629	144	215,115	9	15,115	5	2,305	287	483,744	149	217,420	
TOTAL { Vessels Tons		683	422 ,744			17,	14 120		701,164				

No. 9.—Number and Tonnage of Vessels Entened and Cleared at each Port, with Cargoes and in Ballast, during the Year 1900.

			ENTE	RED.					CLEV	RED.		
Ports.	With O	argoes.	In Ba	LLAST.	То	rau,	WITH C	ARGOES.	In Ba	LLAST.	Total.	
	Vessels.	Tons.	Vessels.	Tons.	Vessels.	Tons.	Vessels.	Tons.	Vessels.	Tons.	Vessels.	Tons.
Accra Ada Adjun Adjun Axim Beyin Cape Coast Dance Dixcovo Elmina Half Assince Frampram Quitah Salt Pond Sekundi Winnebah Other	112 22 1 80 2 38 15 - 1 29 2 110 5 20 2 2	209,978 33,216 1,713 129,813 2,278 70,400 17,874 — 277 45,758 3,581 151,347 7,071 33,700 2,376 2,140	3	1,680 	113 22 1 80 2 41 15 - 1 29 2 110 5 20 2	210,381 33,216 1,718 129,818 2,273 72,080 17,874 ————————————————————————————————————	111 20 2 84 5 37 3 3 3 2 2 25 11 103 4 7	203,738 23,743 2,206 145,450 64,871 3,354 3,738 2,866 30,487 14,756 149,553 9,865 2,418 2,801	- 6 - 7 - 7 - 1 - 1 	2,657 ————————————————————————————————————	117 20 2 84 54 14 3 3 25 11 103 4 7	206,395 23,748 2,206 145,450 6,453 77,479 3,354 3,738 7,021 39,487 14,756 149,553 5,952 9,865 2,418 2,894
Total	441	711,517	4	2,088	445	713,600	422	683,744	14	17,420	436	701,164

No. 10.—Total Value of the Imports and Exports of Merchandise and of Bullion and Specie, in each of the Years 1898, 1899, and 1900.

							Imports.	•		Exports.	
			YEAR	ss.		Merchandise.	Bullion and Specie.	TOTAL.	Merchandise.	Bullion and Specie.	TOTAL.
	1898				•••	£ 857,180	£ 238,684	£ 1,095,864	£ 901,973	£ 91,025	£ 992,998
ł	1899		•••	•••	•••	1,066,503	248,419	1,314,922	1,031,758	79,980	1,111,738
	1900	•••	•••		•••	1,099,041	190,302	1,289,343	826,319	59,127	885,446

No. 11.—Total Value of Imports and Exports (including Bullion and Specie) from and to EACH COUNTRY, distinguishing the Exports of Domestic and other Produce, during the Year 1900.

								Exports.	
	Count	RIES.				Imports.	Produce of Gold Coast.	Produce of Other Countries.	TOTAL.
United Kingdom	•••		***			£ 916,906	£ 501,522	£ 8,258	£ 509,780
British Possessions	•••		•••	•••		18,626	141	41	182
Lagos	•••	•••	•••	•••	•••	57,525	43,754	6,052	49,806
Total B	RITISH	Poss	ESSION	s		76,151	43,895	6,093	49,988
Germany	•••	•••	•••			172,861	147,216	1,061	148,277
Holland	•••	•••	•••	••	•••	37,881	604	_	604
Belgium	•••	•••	•••	••	•••	364	3,455		3,455
France	•••	•••	•••		•••	16,639	136,223	85	136,308
Portuguese Possessi	ons	•••	•••	•••	•••	1,023	·	ľ – l	_
Spanish "			•••	•••		1,629	_	_	_
Itely	•••	•••	•••	•••	•••	3	_	-	_
African Ports (a)	•••	•••	•••	•••	•••	15,042	81	17,581	17,662
United States	•••	•••	•••	•••	•••	50,844	19,372		19,872
TOTAL		•••	•••	•••	•••	1,289,848	852,368	33,078	885,446

⁽a) So described in the original returns, the countries in which such ports are situated not being stated.

No. 12.—QUANTITIES and VALUE of PRINCIPAL ARTICLES (including BULLION and SPECIE) IMPORTED from VARIOUS COUNTRIES, during the Year 1900.

ARTICLES, AND COUNTRIES WHENOS IMPORTED.	Quantities.	Value.	ARTICLES, AND COUNTRIES WHENCE IMPORTED.	Quantities.	Value.
Agricultural Implements and Tools of all kinds: United Kingdom Germany Other Countries	=	£ 8,261 4,199 296	Apparel, Wearing: United Kingdom Lagos Germany Other Countries	-	£ 31,734 746 3,768 1,250
Total		12,756	Total	-	37,488

QUANTITIES and VALUE of PRINCIPAL ARTICLES (including BULLION and SPECIE) IMPORTED from VARIOUS COUNTRIES, during the Year 1900—continued.

ARTICLES, AND COUNTRIES WHENCE IMPORTED.	Quantities.	Value.	ARTICLES, AND COUNTRIES WHENCE IMPORTED.	Quantities.	Value.
Bags and Sacks: United Kingdom Germany Other Foreign Countries	_	£ 3,097 2,885 266	Carriages and Carts: United Kingdom Other Countries	=	£ 2,352 117
Total		6,248	Total	-	2,469
Beads: United Kingdom British Possessions Germany Other Foreign Countries		13,537 554 8,985 440 23,546	Cartridges: Filled: United Kingdom British Possessions Foreign Countries Total	No. 2,118,489 50,918 6,969 2,176,376	11,829 401 36 12,266
Beef and Pork: United Kingdom United States Other Foreign Countries	=	4,446 529 117	Unfilled: All Countries	No. 4,050	11
Beer and Ale: United Kingdom Germany Other Foreign Countries	Gallons. 13,863 9,933 1,050	2,246 1,787 186	Coal: United Kingdom Germany France Total	Tons. 972 119 143	3,360 275 431 4,066
Total	24,846	4,219			
Blue (Indigo): United Kingdom Other Countries	Lbs. 93,602 7,321 100,923	3,388 228 3,616	Coopers' Stores: United Kingdom Germany Holland France African Ports	= = =	16,297 5,037 1,125 7,319
Total	100,323		Total	_	29,779
Boats, Canoes, and Steam Launches: United Kingdom British Possessions Germany Other Foreign Countries		7,202 460 1,463 245 9,360	Cordage: United Kingdom Germany Other Countries Total	Civits. 3,465 255 36 3,756	14,330 792 94 15,216
Books, Printed: United Kingdom Germany Other Countries Total	= -	2,874 555 26 3,455	Cotton Goods: Picce Goods: United Kingdom Lagos Germany Other Countries	Yards. 17,918,560 51,779 2,263,657 51,518	190,368 794 35,581 1,078
Brassware: United Kingdom Other Countries	_	2,749 805	Total	20,285,514	227,821
Total		3,054	Yarn, Twist, and Thread: United Kingdom	_	6,586
Bread and Bisouits: United Kingdom Foreign Countries	Cwts. 8,597 846	8,584 698	Germany France Other Countries Total		14,884 3,212 12 24,594
Total	9,443	9,277	Other:		
Building Materials: United Kingdom Germany Other Foreign Countries		19,906 2,417 269	United Kingdom Lagos Germany African Ports Other Countries	=	28,047 1,129 3,055 4,930 991
Total	_	22,592	Total	_	33,152

QUANTITIES and VALUE of PRINCIPAL ARTICLES (including Bullion and Specie) Imported from various Countries during the Year 1900—continued.

Artioles, and Countbies whence Imported.	Quantities,	Value.	ARTIOLES, AND COUNTRIES WHENCE IMPORTED.	Quantities.	Value,
Drugs and Chemicals: United Kingdom Germany Other Countries		£ 8,425 942 345	Machinery (all Mining): United Kingdom Germany		£ 29,133 64
Total	-	9,712	Total		29,197
Earthernware: United Kingdom Germany Other Countries Total	-	4,704 1,277 241 6,222	Mineral Waters: United Kingdom Germany Other Foreign Countries Total	Doz. Bots. 10,915 23,679 3,923 38,517	2,231 4,155 512 6,898
Firearms: United Kingdom Germany Holland Other Countries	No. 5,037 1,385 2,430 52	4,682 596 1,318 152	Musical Instruments: United Kingdom Germany Other Countries Total		2,363 1,431 92 3,886
Flour: United Kingdom United States Other Foreign Countries	Barrels. 11,996 2,432 570	14,769 2,660 492	Oil: Kervsina: United Kingdom Germany Portuguese Possessions United States Other Foreign Countries Total	Gallons, 12,944 50,720 12,620 225,258 15,455	527 1,850 468 6,650 561
Furniture: United Kingdom Gormany Other Countries	14,998	9,649 2,696	Other: United Kingdom Other Countries Total		1,250 136 1,386
Total		1,478	Perfumery:		
Galvanized Iron and Slates: United Kingdom Germany		11,513 36	United Kingdom Germany Other Countries Total		6,652 8,205 1,098 15,955
Total	_	11,549	Produce (bonû fide of West Africa): Lagos	_	11,119
Gunpowder: United Kingdom Germany	Lbs. 82,370 53,628	1,788 1,015 857	Other African Ports Total Provisions:		11,390
Other Foreign Countries Total ,	14,080	3,110	United Kingdom Germany Holland France United States	- - - -	86,881 6,869 584 658 581
Hardware: United Kingdom British Possessions Germany Other Countries		21,757 809 10,226 513	Other Countries Total	- -	96,471
Total	_	88,805	Railway Plant and Rolling Stook: United Kingdom	_	32,120
Lend : United Kingdom Foreign Countries	Lbs. 105,440 15,032	1,075 184	Salt ; United Kingdom Foreign Countries	Cwts. 30,078 2,899	3,880 276
Total	120,472	1,209	Total	32,977	4,156

425

QUANTITIES and VALUE of PRINCIPAL ARTICLES (including BULLION and SPECIE) IMPORTED from VARIOUS COUNTRIES during the Year 1900—continued.

ARTICLES, AND COUNTRIES WHENCE IMPORTED.	Quantities.	Value.	ARTIOLES, AND COUNTRIES WHENCE IMPORTED.	Quantities.	Value.
Silk Goods: United Kingdom Germany Other Countries Total		£ 23,990 1,662 188 25,840	Tobacco: Unmanufactured: United Kingdom Germany United States Other Countries	<i>Lbs.</i> 461,796 302,862 120,284 3,806	£ 10,799 7,214 2,748 91
			Total	888,748	(a) 20,859
Soap: United Kingdom Other Countries Total	Lhs. 1,791,123 10,745	10,731 145	Manufactured: United Kingdom	Lbs. 8,824 7,795	1,875
Total	(a)1,781,868	10,876	Germany Other Countries	7,795 3,201	1,557 850
Spirits: Brandy: United Kingdom Other Countries	Gallons. 823 167	1,134 · 129	Total Umbrellas :	19,820	4,282
Total	990	1,263	United Kingdom Other Countries	=	3,291 674
			Total		3,965
Gin: United Kingdom Germany Holland African Ports Total	Gallons. 4,995 39,155 262,725 156 307,031	1,295 4,144 29,666 57 35,162	Wine: United Kingdom Germany France Other Countries	Gallons. 13,379 3,310 3,911 456	7,888 1,227 745 262
			Total	21,056	10,122
Rum: United Kingdom Germany United States Other Foreign Countries Total	Gallons. 312,117 101,830 300,614 4,836 722,427	29,085 7,089 27,879 399 	Wood and Timber: Lumber: United Kingdom Gormany United States Other Foreign Countries	#cet. 602,084 296,121 1,102,300 147,759	6,350 1,596 7,584 1,371
Whiskey:	Gallons.		Total	2,148,264	(a) 16,811
United Kingdom Other Countries	13,981 295	8,119 144	Woollen Goods: United Kingdom		12,239
Tousl	14,276	8,263	Germany African Ports Other Countries	=	2,162 812 392
Stationery: United Kingdom Germany	=	5,097 813	Total		15,605
Other Countries		105	Bullion and Specie: Specie: United Kingdom		126,111
Total		6,015	Sierra Leone Lagos Germany		16,798 41,900 91
Sugar: United Kingdom Germany Other Countries	Cwts. 7,195 4,084 897	7,457 4,146 514	African Ports Total		5,402 190,302
Total	11,676	12,117	TOTAL VALUE OF PRIN- OIPAL AND OTHER ARTICLES IMPORTED,	£1,2	89,343

(a) Sio in original.

No. 13.—QUANTITIES and VALUE of PRINCIPAL ARTICLES of DOMESTIC PRODUCE (including Bullion) Exported to various Countries during the Year 1900.

ARTICLES, AND COUNTRIES TO WHICH EXPORTED.	Quantities.	Value.	ARTICLES, AND COUNTRIES TO WHICH EXPORTED.	Quantities.	Value.
Cocoa: United Kingdom Germany France	Lbs. 242,064 816,196 142,534	£ 5,647 17,803 3,830	Ivory: United Kingdom Germany	Lbs. 5,027 1,091 6,118	£ 1,276 232
Total	1,200,794	27,280	Total		
Coffee: United Kingdom Germany Other Foreign Countries Total	7.75. 24,608 56,355 2,238 83,201	249 790 123 1,162	Palm Nut Kernels: United Kingdom Germany Holland France	Tons. 1,887 7,367 88 3,469	13,859 54,656 569 26,852 (a) 96,936
Cola*Nuts: Lagos Other Countries Total		43,049 84 43,133	Palm Oil: United Kingdom Germany Holland France United States	Gallans. 1,560,084 557,668 520 1,757,336 362,977	86,168 30,212 36 103,024 19,372
Copra: United Kingdom Gormany France Total	Tons. 39 76 253 368	316 695 2,394 3,405	Total Skins: Monkey: United Kingdom Germany	Av. 8,897 358	238,812 538 14
			Total	9,255	552
Guinea Grains: United Kingdom Other Countries Total	10s. 63,727 30,634 94,361	1,469 563 2,032	Wood and Timber: Lumber: United Kingdom Germany	Feet. 6,614,127 829,860	59,277 8,470
			Total	7,443,987	67,747
Gum Copal : United Kingdom Germany Total	Lbs. 6,716 76,488 83,204	147 940 1,087	Bullion and Specie: Bullion: Gold and Gold Dust: United Kingdom Germany	Ozs. 10,466 91	87,677 930
Indiu-rubber, Raw: United Kingdom Germany Belgium Total	3,063,657 332,009 56,774 3,452,440	292,256 32,445 3,455 328,156	Total Total Value of Principal and Other Antioles of Domestic Produce Exported	£8	52,368

(a) Sio in original.

GOLD COAST.



No. 14.—RATES and AMOUNT of CUSTOMS DUTIES LEVIED upon PRINCIPAL DUTIABLE ARTICLES IMPORTED during the Year 1900.

PRINCIPAL DU	mrinen A	lemror pe	RATES OF DUTY LEVIED	DURING THE YEAR 1900.	AMOUNT	
PRINCIPAL DO	LIABLE A	ATTOMES.	East of the Volta.	WEST OF THE VOLTA.	RECEIVED.	
Impor	T DUTIES					
Ale and Wines Apparel, Wearing			4°/ ₀ ad ral. 4°/ ₀	ls. 3d. per Imporial gallon. 10%	£ 1,535 2,573	
Beads		,,	4%	10%	2,046	
Cartridges and Perc	ussion Cap	ps	4°/, ad val.	Cartridges: Filled, 5s. per 100. Unfilled, 1s. ,, Percussion Caps, 1s. per 100.	289	
Cordage Cotton Goods		ad val. · ,,	1°/, 4°/,	10 ⁻ /,	1,335 23,124	
Fire-arms		each	2s.	2s.	880	
Gunpowder		per lb.	6d.	6d.	3,642	
Hardware		ad val.	4°/, (d)	10% (Tools, free)	2,267	
Lead			4°/, ad val.	ld. per lb.	215	
Oil, Kerosine		ad ral.	40%	10%	630	
Perfumery Provisions		,,	4°/, 4°/,	10°/ 10°/°	1,293 5,803	
Silk Goods Soap		,,	4°/, 4°/, 1°24d. per old wine gallon(a)	10°/, 10°/,	2,310 845	
Spirits (except Liqueurs	Methy	rlated) and	to July 27th, 1900; then 2s. 2d. per Imperial gallon of a strength of 125 degrees under proof	4s. 6d. per Imperial gallon (b) (c)	202,001	
Sugar	•••	ad val.	40%	10%	840	
Tobacco, Snuff, and	l Cigars	per lb.	21d. {	Unmanufactured, 4d. Other, 1s.	16,834	
Wines Wood and Timber,	Lumber		4% ad val.	1s. 3d. per Imperial gallon. 10%	1,284 954	
			MOUNT OF IMPORT DUTY INTERPRETATION OTHER ARTIOLES	RECEIVED ON PRINCIPAL)	281,315	

Note.—All merchandise upon which duties of Customs have been paid in the German Possessions on the Gold and Slave Coasts may be imported into those parts of the Colony and the Protected Territories lying to the castward of the river Volta without additional payment of Customs Duties.

No. 15.—Amount Deposited in and Withdrawn from the Government Savings Bank during the Year 1900, with the Number of Depositors and Amounts standing to their Credit at the end of that Year.

		Amount.					
Number of Branches.	Number of Depositors at end of Year.	Deposited, including Interest.	Withdrawn.	Standing to credit of Depositors at end of Year, including Interest credited.			
10	271	£ 4,481	£ 4,914	£ 4,456			

⁽a) Irrespective of strength.

⁽b) No allowance is made for underproof, but an additional duty was levied of 2d. per Imparial gallon for every degree or part of a degree above proof.

⁽c) If the strength cannot be ascertained, Gin and Liqueurs, 4s. 6d.; other Spirits 10s. to 27th July, 1900, then 15s. per Imperial Gallon.

⁽d) Tools and iron cooking utensils, free.

⁽a) With an additional duty or reduction of $\gamma_0 d$. per Imperial gallon for every degree or part of a degree above or below 125 degrees under proof.

No. 16.—NUMBER of POST and TELEGRAPH OFFICES, and ESTIMATED NUMBER of LETTERS, NEWSPAPERS, PARCELS, &c., and TELEGRAMS DEALT WITH during the Year 1900.

Number o	r Offices.	Degivery,	Letters.	Post	Book Packets,	News-	Parcers.	Tele- grams.
Postal.	Telegraph.		2 111 12 113.	CARDS.	Samples, and Circulars.	PAPERS.		
		Internal	No. 175,000	No. 768	No. 5,200	No. 5,120	No.	No. 132,499
44	33	External (from and to places outside the Colony)	834,000	7,488	810,950	852,480	7,995	7,816
		Total	1,009,000	8,256	816,150 .	857,600	7,995	140,315

No. 17.--Number of Money Order Offices and Amount of Money and Postal Orders Issued and Paid within the Colony during the Year 1900.

Number of Money Order		AND POSTAL ORDERS.
Oppices.	Issued.	Paid.
	£	£
9	24,146	11,795
ĺ		i

GOVERNMENT RAILWAY.—The Sekundi-Tarkwa Railway was under construction in 1900. No part of the line was opened for traffic during the Year.

MINING.—The quantity of gold produced cannot be stated. For the quantity exported, see Table No. 13, p. 412.

No. 18 .- AVERAGE PRICES of VARIOUS ARTICLES of USE or CONSUMPTION during the Year 1900.

	AVERAGE PRIOR								
Bananas					•••			per Dozen	£ *. d. 0 0 1}
Beef:									•
Fresh								per Lb.	0 0 6
Salt	•••					•••	•••	•	8d. to 9d.
Beer	•••	•••	•••				•••	per Bottle,	9d. to 1s.
Butter, Salt						•••	•••	per Lb.	2s, 3d, to 2s, 6
Cheese		•••	•••					•	0 1 6
Once so	•••	•••	•••	•••	•••	•••	•••	"	• • •
Coffee:									
Ground (in tin	e)		•••			•••	12	0 2 6
Raw (nat		.,		•••	•••		•••	**	0 0 9
Ducks		•••		•••	•••	•••	•••	per Dozen	78. 6d. to 15s
Fowls		•••		•••		•••	•••	•	9s. to 18s.
Milk								per"Tin	71d. to 9d.
Mutton				•••		•••	•••	per Lb.	0 0 9
rincon	•••	•••	•••	•••	•••	•••	•••	101 2301	
Pork:									1
Fresh								17	0 0 3
Salt	•••	•••	•••	•••	•••	•••	•••	"	0 0 6
Rice		•••	•••	•••			•••	,,	0 0 3
Salt			•••	•••		•••	•••	per Cwt.	33. 6d. to 5s.
2	•••	•••	•••	•••	•••	•••	•••	por oteri	
Spirits :									
Brandy	•••	•••	•••	•••	•••	•••	per	Quart Bottle	48, 6d, to 78, 6
Rum	•••	•••	•••	•••	•••	•••	•••	per Gallon	4s. 6d, to 5s.
Whiskey	•••	•••	•••	•••	•••	•••	per	Quart Bottle	2x. 6d. to 3s. 6
Sugar	•••	•••	•••	•••	•••	•••	·	" per Lb.	41d. to 6d.
Tea (in tins	s)		•••	•••		•••	•••	15	2s. to 3s. 6d.
•				-				"	j
Tobacco:									1
Unmanu		ėd	•••	•••	•••	•••	•••	"	1s. 1d. to 1s. 3
Manufac	tured			•••			•••	"	0 5 0
Turkeys	•••	•••						Éach	5s. to 10s.
Wneaten B		•••	•••	•••	•••	•••	•••	per Lb.	0 0 3
	lour	•••			•••			l of 196 Lbs.	2l. to 2l. 5s.
Wine						7,0,		Quart Bottle	1s. 6d. to 9s.
Yams		• • • •					-	per Dozen	3s. to 12s.
	•••	•••	•••	•••	•••	•••	•••	Por Dozon	1 50.00 120.

415

No. 19.—Average Rates of Wages for various Descriptions of Labour, during the Year 1900.

	DESCRIP	rion of	Labou	r.		RATES OF WAGES.
Domestic Trades Canoemen Hammock men	and Carr	iers—in			per Annum { per Day per Trip per Day "	Males Adults, 12l. to 36l. Lads, 4l. to 12l. and food. Females, 2l. 10s. to 4l. and food and clothing. 9d. to 2s. 6d. 6d. 9d. to 1s. 1s. 3d. and upwards.

No. 20.—Abstract of Meteorological Observations taken at Accra during the Year 1900.

Months.						TEMPERATURE IN THE		HUMIDITY (Complete Satura-	Rainfall.
						Mean Maximum.	Mean Minimum.	tion = 100).	
January February March April May June July August September October November Decembor						Deg. Fah. 88·1 88·2 92·8 90·5 88·7 83·4 82·5 79·8 84·2 86·1 87·8 88·9	Deg, Fah. 71:7 75:4 77:3 74:6 74:8 74:7 72:6 64:1 73:9 47:0 75:9 76:5	Per cent. 76:2 78:8 75:6 71:9 75:1 82:7 86:3 79:9 81:2 91:3 88:2 84:2	Inches, 0-62 0-02 1-27 4-89 3-98 3-55 0-90 0-30 0-20 5-35 2-20 0-00
For T	HE Y :	EAR		•••	•••	86.2	71.5	80.5	23.28

SIERRA LEONE.

No. 1.—ESTIMATED AREA of the COLONY, and TOTAL POPULATION of EACH SEX and COLOUR ENUMERATED at the Census taken in each of the Years 1891 and 1901.

		Population.										
ESTIMATED AREA.	YEARS.	White.		Coro	URED.	TOTAL.						
			Males.	Females.	Males.	Females.	Males.	Females.	TOTAL,			
Square Miles. 4,000 (a)	{ 1891 { 1901	191	33 Cannot 1	39,684 be stated.	34,927	39,875 41,856	34,960 34,799	74,835 76,655				

Note.—The figures in the table are exclusive of the area and population of the Territory adjacent to the Colony, proclaimed a British Protectorate on 21st August 1896. The area of such territory is estimated to be about 30,000 square miles and the population about a million.

(a) Inclusive of the area (about 1,000 square miles) of certain outlying Districts of the Colony, to which the Census enumeration did not apply.

No. 2.-Number of Births, Deaths, and Marriages registered during the Year 1900.

	Births.	Deaths.	Marriages.	
ì	1,435	1,626	268	

No. 3.—Number of Persons Apprehended or Summoned, Convicted, and Acquitted during the Year 1900.

			l			
Number of Persons Convicted.						
other rences.	То	otal.	OF PERSONS ACQUITTED OR DISCHARGED			
	1,0		1,198 22			
	483 3					

No. 4.-NUMBER of SCHOOLS of VARIOUS DENOMINATIONS, and NUMBER of SCHOLARS on the ROLLS and in AVERAGE ATTENDANCE during the Year 1900.

	Number of	Number of	Scholars on	THE ROLLS.	Number of Soholars in
Denomination,	SCHOOLS.	Males.	Females.	Total.	AVERAGE ATTENDANCE.
Anglican Roman Catholic Wesleyan Methodist United Methodist Free Churches African Methodist Episcopal Other	3 17	1,794 153 1,323 No Rete 285 332	1,566 223 1,146 arns. 168 229	3,360 376 2,469 403 561	2,208 299 1,795 249 398

Note.-There are no Government Schools in the Colony.

0

7 1121

No. 5.—Gross Amount of Public Revenue and Expenditure in each of the Years 1898, 1899, and 1900.

	 _		1898.	1899.	1900.
REVENUE Expenditure	 	 	£ 117,682 (a) 120,609	£ 168,382 145,089	£ 168,668 156,421

⁽a) Exclusive of loans repaid, and payments to the Sinking Fund.

No. 6.—Gross Amount of the various Branches of Public Revenue and Expenditure during the Year 1900.

BRANCHES OF REVENUE.	Gross Amount.	Branches of Expenditure.	GROSS AMOUNT.
Customs:	£ 102,969	Governor and Legislature	£ 3,550
Lighthouse Dues	2,483	Colonial Secretary's, Treasury, and	5,990
Harbour Dues	589	Audit Departments }	9,47,1
Licences:		Harbour and Lighthouse	933
Liquor	4,105	Provincial Administration	1,390
Other	772 398	Legal Department	5,333
Fines		Police:	,
Fees of Court or Office Post Office and Savings Bank	2,247	Givil	8,396
0.1. (1.7	2,877 115	Frontier	22,127
	110	Gaols	4,022
7	1,653	Botanical and Agricultural Department	1,199
Interest, Savings Bank, &c Rents:	1,000	Education	2,946
Warehouse and Shed	860	Medical Department, Hospitals, Dis- pensaries, and Nursing Home	8,573
Other	328	Poor Relief	401
Intestate Estates Escheated	196	Transport	1,030
Unclaimed Deposits written off	69	Public Works Department	2,319
Sale of Unclaimed Goods, Old Stores, }	253	Public Works	11,446
Railway:		Post Office and Conveyance of Mails	4,431
Refund of Expenditure	3,557	Telegraph Cable Subsidy	1,300
Annual Receipts i	10,273	Printing and Stationery	1,242
Hospital and Nursing Home	539	Pensions and Allowances	4,681
Receipts		Colonial Steamer	1,762
Overpayments recovered	382	Interest:	10,082
Quarantine Receipts	192	Savings Bank	1,110
Protectorate: House Tax	30,046	Grant-in-aid to City Fund (Freetown)	1,800
Store and Spirit Licences	3,197	Protectorate	17,000
Fines, Forfeitures, and Fees of Court	225	Railway Expenditure	22,320
Miscellaneous	343	Miscellaneous	1,567
Тотац	168,668	Тотаь	156,421
Advance from Crown Agents for } Construction of Railway	63,039		

11541—1

No. 7.—Public Debt.—On 31st December, 1900, the Colony was indebted to the Crown Agents for the Colonies in the sum of £307,539, advanced for the construction of the Sierra Leone Railway pending receipt of loan of £621,000 from the Imperial Government, under the Colonial Loans Act.

The Colony also owed the Imperial Government the sum of £44,766 on account of Military Expenditure incurred in suppressing disturbances in the Protectorate in 1898 and 1899.

No. S.—Number and Tonnage of British and Foreign Vessels Entered and Cleared in each of the Years 1898, 1899, and 1900.

<u> </u>			ENŤI	ERED.		CLEARED.						
Ÿears.	BR	ITISH.	Foreign.		TOTAL.		British.		Foreign.		Total.	
	Vessels.	Tons.	Vessels.	Tons.	Vessels.	Tons.	Vessels.	Tons.	Vessels.	Tons.	Vessels.	Tons.
1898 1899 1900	. 307	433,316 461,314 495,796	164 234 237	123,596 131,625 146,745	513 541 721	556,912 592,939 642,541	346 306 481	431,036 458,457 498,532	147 214 211	122,280 130,352 149,860	493 520 692	553,316 588,809 648,392

No. 9.—Number and Tonnage of Sailing and Steam Vessels of each Nation Entered and Cleared during the Year 1900.

					ENTE	RED.			CLEARED.						
0	NATIONALITY OF VESSELS.		Sailing.		STEAM.		TOTAL.		SAIL	ING.	Ste	AM.	TOTAL.		
V Los	EUS.		Vessels.	Tons.	Vessels.	Tons.	Vessels.	Tons.	Vessels.	Tons.	Vessels.	Tons.	Vessels.	Tons.	
British			140	495	344	495,301	484	495,796	167	574	314	497,958	481	498,532	
German			_		19	18,385	19	18,385	-	_	23	21,994	23	21,994	
Belgian			_	_	40	102,786	40	102,786	_	_	39	102,661	39	102,661	
French			138	1,185	5	3,895	143	5,080	106	983	5	3,895	111	4,878	
Portugues	e	•••	13	175	_	_	13	175	15	193	2	250	17	443	
Spanish	•••	•••	_	_	11	14,366	11	14,366	_	_	11	14,366	11	14,366	
Italian		•••	_	_	1	1,018	1	1,018	_	-	-1	1,018	1	1,018	
American	•••	•••	9	4,898	1	37	10	4,935	. 8	4,463	1	37	9	4,500	
Тота	AL	•••	300	6,753	421	635,788	721	642,541	296	6,213	396	642,179	692	648,392	

No. 10.—Number and Tonnage of British and Foreign Vessels Entered and Cleared from and to Each Country, with Cargons and in Ballast, during the Year 1900.

	With (DARGOES.			In Ba	LLAST		WITH (TARGOES	AND IN I	RAT.T.AST
Brr		1	EIGN.	BRIT			eign.	ļ		1	EIGN.
Vessels.	Tons.	Vessels.	Tons.	Vessels.	Tons.	Vessels.	Tons.	Vessels.	Tons.	Vessels.	Tons.
					ENTE	ERED.					
144 40 5 96 144 1 	200,463 2,195 51,621 — — — 903 — — 334 236,487 444 —	1 12 18 18 4 1 13 6 5 122 2 8 	1,018 168 11,116 51,161 51,161 3,304 591 385 7,855 6,511 1,117 2,058 4,813 —	- 1 - 2 1 41 50	2,972 95 -63 95 124 3,849	1 - 1	37 	149 5 40 2 5 - 1 137 144 1 *484	203,435 2,290 51,621 63 — — 903 — 95 458 236,487 444 — 495,796	2 1 12 18 18 18 4 1 17 6 5 139 2 8 — 4 237	1,055 168 11,111 51,161 3,304 591 661 7,855 6,511 1,248 2,058 4,813 5,048
 '				76 8,841							<u>'</u>
					CLEA	ARED.					
107 4 41 - 1 - 1 7 - 112 144 - 1 - 1418	189,859 1,926 52,492 2,804 — 952 1,339 — 311 236,294 — 3,369 —		591 13,756 45,347 56,975 2,478 — 803 6,511 9,271 5,243 3,801 — 1,603	27 	1,851 4,149 ————————————————————————————————————		2,737 113 156 435 37 3,478	109 11 41 - 1 - 1 7 - 1 163 144 1 2 - 481	191,710 6,075 52,492 — 2,301 — 952 1,339 — 95 535 236,294 1,934 4,802 —		3,328 13,756 45,347 56,975 2,478 — 916 6,511 9,271 5,399 3,804 433 367 1,603
		l 606		1		86		692			
	144 40 — — — 5 — 96 144 — 1 — 1 12 144 — 1 — — 112 144 — 1 — — — — — — — — — — — — — — — —	BRITISH. Vessels. Tons. 144 200,463 2,195 40 2,195 51,621 ————————————————————————————————————	Vessels. Tons. Vessels. 144 200,463 1 4 2,195 1 12 18	British Foreign	British Foreign British Vessels Tons Vessels	British Foreign British	British Foreign British Foreign Vessels Tons Tons T	British	British Foreign Foreign Fore	British	British

⁽a) It is stated in the original returns that "vessels which had called (in case of those arriving in the Colony) or which intended to call (in case of those leaving the Colony) at more ports than one on the West Coast of Africa are said to have come from or to have left for the Windward Coast when the ports are to the verth of Sierra Leone, or the Leoward Coast when the ports are to the South; excepting when the port of ultimate destination, or from which the vessels originally came, is not one on the West Coast of Africa."

11541-1

No. 11.—NUMBER and TONNAGE of VESSELS ENTERED and CLEARED at EACH PORT, WITH CARGOES and in BALLAST, during the Year 1900.

			ENTI	ered.		CLEARED.								
Ports.	WITH CARGOES.		In Ballast.		TOTAL.		With Cargoes.		In Ballast.		TOTAL.			
	Vessels.	Tons.	Vessels.	Tons.	Vessels.	Tons.	Vessels.	Tons.	Vessels.	Tons.	Vessels.	Tons.		
Freetown	572	633,369	34	3,664	606	637,033	534	629,847	49	13,064	583	642,911		
Sherbro'	3	60	4	5,048	7	5,108	3	60	-	_	3	60		
The Isles de Los	54	145	36	116	90	261	55	168	37	100	92	268		
Mahela	16	126	2	13	18	139	10	105		_	10	105		
Mano Salijah	_	-	_	_	-	_	3	3,632	_	_	3	3,632		
Sulymah	_		-	_	_	_	1	1,416	_	_	1	1,416		
TOTAL	645	633,700	76	8,841	721	642,541	606	635,228	86	13,164	692	648,392		

No. 12.—Total Value of the Imports and Exports of Merchandise, and of Bullion and Specie, in each of the Years 1898, 1899 and 1900.

					Imports. (a)		Exports. (a)				
Ì	-YEARS	3.		Merchandise.	Bullion and Specie (b) .	TOTAL.	Merchandise.	Bullion and Specie (b) .	Total.		
1898			•	£ 561,195	£ 45,154	£ 606,349	£ 266,806	£ 24,185	£ 290,991		
1899		•••		656,988	32,818	689,806	307,929	28,082	336,011		
1900	•••	•••	•••	553,142	5,129	558,271	317,980	44,491	362,471		

 ⁽a) Excluding transhipments. The value of the goods entered for transhipment amounted to 128l. in 1899 and 47l. in 1900. The value for 1898 was not stated.
 (b) Including Gold Dust.

No. 13.—TOTAL VALUE of IMPORTS and EXPORTS (including Bullion and Specie) from and to EACH COUNTRY distinguishing the EXPORTS of DOMESTIC and OTHER PRODUCE during the Year 1900.

1				EXPORTS (a).	
Countries.		IMPORTS (a).	Produce of Sierra Leone.	Produce of Other Countries.	Total.
United Kingdom		£ 425,245	£ 7,948	£ 117,616	£ 125,559
British Possessions: Gambia Gold Coast Lagos Other Possessions		2,917 578 9,040 676	94 23 38 9	44,758 12,324 1,566 463	44,852 12,347 1,604 472
TOTAL BRITISH POSSESS	акол	13,211	164	59,111	59,275
Germany		51,987 2,516 7,819 74 13 1,479 599 6,097 2,211 44,374 2,646	38 	112,042 10,595 9,354 4,671 5,591 18,511 9,142 4,526 2,534	112,076 10,584 9,395 4,674 5,621 18,830 9,306 4,556 2,596
TOTAL		558,271	8,838	853,633	362,471

⁽a) See note (a) to the preceding table.

	1				
ARTICLES, AND COUNTRIES WHENCE IMPORTED.	Quantities.	Value.	ARTICLES, AND COUNTRIES WHENCE IMPORTED.	Quantities.	Value.
Ammunition (see also "Cartridges"): United Kingdom Foreign Countries	_	£ 1,283 2	Building Materials : United Kingdom Germany Windward Coast of Africa	=	£ 11,686 52 36
Total		1,285	Total	_	(b) 11,581
Apparel (see also "Hats and Caps"): United Kingdom British Possessions Germany Other Foreign Countries Total		11,799 103 1,669 431	Butter: United Kingdom Germany Other Countries Total	Cwts. 272 147 11	2,103 1,081 71 3,255
Bags, Empty: United Kingdom Other Countries Total		4,949 \$59 5,808	Cartridges (a) (see also "Ammunition"): United Kingdom Other Countries Total		4,649 26 4,675
Beads: United Kingdom Lages Germany Other Countries		1,618 1,447 768 59	Carts and Carriages: United Kingdom Other Countries Total		3,316 38 3,383
Beer and Ale: United Kingdom Germany Other Countries		3,892 4,422 700 20	Cement: United Kingdom France Other Countries Total	=	1,870 600 280 2,750
Total Boats:		5,142	Coal and Patent Fuel: United Kingdom	Tons. 19,034	29,439
United Kingdom Germany Total	9	2,282 550 	Cotton Goods (exclusive of Country Cloths):		100 (07
Books and Stationery: United Kingdom British Possessions Foreign Countries Total		6,707 102 232 7,041	United Kingdom British Possessions Gormany France Windward Coast Other Foreign Countries	- - - - -	123,427 461 6,848 1,099 1,787 1,051
Boots and Shoes: United Kingdom Other Countries Total		3,659 227 3,879	Country Cloths: Lugos Other British Posse-sions Foreign Countries Total	= = =	6,52İ £76 16
Bread: United Kingdom America Other Countries		3,199 514 386	Earthenware: United Kingdom Germany Other Countries	=======================================	4,389 408 186
Total		4,129	Total		4,983

(a) Exclusive of "Gunpowder" imported to the value of £63.

(b) Sio in original.

11511---,

QUANTITIES and VALUE of PRINCIPAL ARTICLES (including Bullion and Specie) Imported from Various Countries (excluding Transhipments), during the Year 1900—continued.

ARTICLES, AND COUNTRIES WHENCE IMPORTED.	Quantities.	Value.	Articles, and Countries whence Imported.	Quantities.	Value.
Flour: United Kingdom America Other Countries	Cwts. 12,460 18,209 35	£ 8,139 9;923 23	Military Stores: United Kingdom	-	£ 22,007
Total	30,704	18,085	Oil, Kerosine: America Other Countries	Gallons. 141,061 10,752	3,666 411
Eurniture (including Wood, Manufactured): United Kingdom America	_	4,095 480 350	Total	151,813	4,077
Other Countries Total	_	4,925	Perfumery: United Kingdom Germany Other Countries		1;096 2,316 416
Grain: Rice: United Kingdom	Cwts. 8,241	4,497	Total	_	3,828
Germany France Windward Coast Leeward Coast Other Countries	582 688 1,852 1,163 53	309 263 582 544 26	Provisions (including Bacon, Hams, Beef, and Pork): United Kingdom America Other Countries	=	'13,007 1,816 1,287
· Total	12,579	6,221	Total		16,110
Haberdashery: United Kingdom British Possessions Germany Other Foreign Countries Total	_ _ _	17;111 147 1,118 626	Salt: United Kingdom Other Countries Total	7ons. 5,039 127 5,166	12,627 368 12,995
Hardware and Cutlery (a): United Kingdom Germany Other Countries	_ _ _ _	29,847 4,252 973 35,072	Spirits: Genera: United Kingdom Germany Holland Other Countries Total	Gallons. 5,519 103,439 14,385 54	1,511 12,775 1,910 19
Hats and Caps: United Kingdom Germany Other Countries		5:248 637 183 6,083	Rum: United Kingdom Germany Other Countries	Gallons. 72,572 60,948 7,672	4,584 5,920 640 10,514
Lard: United Kingdom America Other Countries	Cwts. 1,226 243 170	2,682 517 378	Other: United Kingdom Germany Other Countries	Gallons, 17,096 15,056 880	5,128 (1,318 862
Total	1,639.	3,572	Total	33,032	6,808
Lumber: United Kingdom America Windward and Leeward Consts.	Feet. 7,327 1.820,629 3,720	146 10,075 35	Sugar, Rawand Refined: United Kingdom Germany Other Countries	W 080	(b) 5,569 1,760 588
Total	1,831,676	10,256	Total	8,790	(b) 7,917
Medicines: United Kingdom America Other Countries		5,300 581 224	Tobacco: Unmanufacturéd: United Kingdom	<i>Ibs.</i> 471,753 818,615 37,480	£ (c) 9,895 14,058 935
Total	_	6,105	Total	1,327,318	(0) 24,888

⁽a) Including lamps of all kinds and electro-plated goods, but excluding tools and agricultural implements.
(b) Including 30l., the value of a quantity of which the weight was not stated.
(c) Including 48l., """, ""

QUANTITIES and VALUE of PRINCIPAL ARTICLES. (including Bullion and Specie) IMPORTED from VARIOUS COUNTRIES (excluding TRANSHIPMENTS), during the Year 1900—continued.

ARTIOLES, AND COUNTRIES WHENCE IMPORTED.	Quantities.	Value.	ARTICLES, AND COUNTRIES WHENCE IMPORTED.	Quaptities.	Value.
Tobacco—cent. Manufactured (including Cigars): United Kingdom Germany Other Countries Total	Lbs. 7,708 3,319 1,401	(a) 1,686 418 353	Woollen Goods: United Kingdom Germany Other Countries Total		£ 5,676 1,102 128 6,906
Umbrellas: United Kingdom Germany Other Countries		2,465 458 66 2,989	Bullion and Specie: Bullion: Gold: Windward Coast	- -	2,470
Wine: Great Britain Germany France Other Countries	Gallons. 5,097 4,910 4,683. 2,469	(b) 2,248 921 1,115 452	Gambia Dakar Liberia Other Foreign Ports in l West Africa } Total	 	877 1,387 229 156
Wood and Timber:	17,159	4,736	TOTAL VALUE OF PRIN- OIPAL AND OTHER ARTICLES [MPORTED] (excluding tranship- ments)	£558	3,271

 ⁽a) Including 3l., the value of a quantity of which the weight was not stated.
 (b) Including, 15l., for which the quantity was not stated.

No. 15.—QUANTITIES and VALUE of PRINCIPAL ARTICLES (including Bullion and Specie, Exported to various Countries (excluding Transhipments), during the Year 1900.

ARTICLES, AND COUNTRIES TO WHICH EXPORTED.	Quantities.	Value.	ARTIOLES, AND COUNTRIES TO WHIGH EXPORTED.	Quantities.	Value.
Senni Seed : United Kingdom Germany Franco Total	Civts. 355 5,518 3,740 9,613	£ 180 2,491 1,888 4,559	Ginger: United Kingdom Other Countries Total	Cwts. 9,725 37 9,762	£ 6,208 25 6,233
cola Nuts: Gambia	Cwts. 7,267 1,638 926 1,121 3,525 173 297	40,432 9,178 4,621 5,607 17,866 570 1,045	Grain: Hice: Windward Coast of Africa Other Countries Total Gum Copal: United Kingdom Germany Total	Civts. 2,194 98 2,292	6,433 6,433 520 6,953
otton Goods (exclusive of Country Cloths): Windward Coust of Africa Liberia Other Countries Total		876 788 816 2,430	Hidos: United Kingdom Germany France	No. 1,300 1,237 253 2,790	274 209 18 501

House of Commons Parliamentary Papers Online. Copyright (c) 2005 ProQuest Information and Learning Company. All rights reserved.

QUANTITIES and VALUE of PRINCIPAL ARTICLES (including Bullion and Specie) Exported to various Countries (excluding Transhipments), during the Year 1900 -continued.

ARTICLES, AND COUNTRIES TO WHICH EXPORTED.	Quantities.	Value.	Articles, and Countries to which Exported.	Quantities.	Value.
Palm Oil: United Kingdom Germany Other Countries Total	Gallons. 85,949 28,619 14,041	£ 4,832 1,653 951 7,436,	Tobacco—cont. Manufactured (including (Figars): All Countries		£ 39
Palm Kernels: United Kingdom Germany Windward Coast of Africa Total	Tons. 8,835 12,680 2 21,517	68,497 103,263 14 171,774	Bullion and Specie: Specie: United Kingdom	- - - - - -	10,703 3,775 11,101 600 8,505 5,132 3,944
Rubber: United Kingdom Germany	Cwts. 2,181 271	22,335 3,406	Liberia Total		731
Total Tobacco: Unmanufactured: Liberia Other Countries Total	2,452 Lbs. 11,541 14,618 26,159	25.741 222 245 467	TOTAL VALUE OF PRIN- CIPAL AND OTHER ARTICLES EXPORTED (excluding TRANSHIP- MENTS)	£36	2,471

No. 16.—RATES and AMOUNT of CUSTOMS DUTIES levied on PRINCIPAL DUTIABLE ARTICLES IMPORTED during the Year 1900.

A :	RTICLES	3.				RATES OF DUTY LEVIED DURING THE YEAR 1900. (a)	Amount Received.
IMPO Ale, Beer, and Porter	RT DU	ries.		per G	Gallon	£ a, d. 0 0 6	£ 816
n n n n		pe	r doz.	Qt. I	Pottlex	0 1 0	
Apparel (see also "Hats	and Ca	ps")	•••	a	d val:	10%	866
Bags, Empty	•••	•••	•••	-	-	If for use in exportation of West African produce, free; otherwise 10% ad val.	430
Beads	•••	•••	•••	а	d val.	10°/,	232
Books and Stationery		•••		_	-	Bibles and newspapers, free; other, $10^{0}l_{0}$ ad val. (except when certified to be for educational purposes, free).	876
Boots and Shoes	•••	•••		a	d val.	10°/ _°	333
Bread, or Biscuits: In barrels In other packages			•••		0 Lhs. id val.	0 0 3	148
Building Materials	•••	•••	•••		"	10%,	17
Butter	•••	•••			"	10%,	309
Cartridges (Ball) for Rif	ies volvers	and oth	er Pis		er 100 "	0 5 0 0 2 6	35
Cotton Goods	•••	•••		•		Country cloths, free to 6th October 1900, then 10% ad val.; other, 10% ad val.	12,569
Earthenware	•••			a	ıd ral.	10°/ ₀	302
Flour: In barrels or half bar In other packages	rels			per 5	0 Lbs. ad val.		866

⁽a) West African produce is free of duty.

4.1

RATES and AMOUNT of CUSTOMS DUTIES LEVIED on PRINCIPAL DUTIABLE ARTICLES IMPORTED during the Year 1900—continued.

	ARTIC	LES.			RATES OF DUTY LEVIED DURING THE YEAR 1900. (b)	Amount Received.
Iмя Haberdashery	ort Dut	'IES—co	nt	ad val.	£ s. d. 10%	£ 1,715 .
Hardware and Electro-plated Go	Cutlery ods and I	(includ amps)	ing }	-	Mathematical, scientific and surgical instruments, Free; sword blades, 5s. each; hardware, 3s. per cwt. to 18th January, 1900, then 10% ad val.; other, 10% ad ral.	1,823
Hats and Caps			•••	ad val.	10% .	512
Lumber	•••	,	p	er 1,000 fect	080	732
Medicines		•••		ad val.	10%	430
Oil, Kerosene	•••	•••	per O	. W. Gallm	0 0 6	3,795
Provisions (include Beef, and Pork)	ling Bac	on, Ha	ms, }	ad val.	10°/,	1,330
Rice			•••	n	10%	503
Salt			•••	per Ton	0 8 0	2,066
Spirits : The strength ascertained by	of whic Sykes' hy	h can dromete	be }	per Proof Gallon	0 3 0(a)	42,554
The strength of ascertained by	which Sykes' hy	cannot Iromete	be }	per Gallon	0 3 0	12,001
Sugar : Refined		•••	•••	per Cwt.	0 7 6	1,612
Unrefined		•••	•••	11	0 2 6	572
Tobacco : Unmanufactured				per Lb.	0 0 4	20,698
Manufactured, of	all kinds		•••	22	0 2 0	1,240
Wine : Claret				per Gallon	0 1 0	572
Other		•••	•••	n	0 1 6	406
Wood and Timber (see "Lum	ber '').				
Woollen Goods		•••	•••	ad val.	10%	620
				NT OF IMPO	RT DUTY RECEIVED ON PRINCIPAL AND }	102,968

Note.—The rates of Customs Duty are the same for the British Protectorate as for the Colony of Sierra Leone. Goods that have paid duty on importation into the Colony may be removed into the British Protectorate without payment of further duty.

(a) No allowance for under-proof.(b) West African Produce is free of duty.

No. 17.—AMOUNT DEPOSITED in and WITHDRAWN from the GOVERNMENT SAVINGS BANK during the Year 1900, with the NUMBER of DEPOSITORS and AMOUNT standing to their CREDIT at the end of that Year.

		- AMOUNT.	
Number of Depositors at end of Year.	Doposited.	Withdrawn.	Stauding to Credit of Depositors at end of Year (including interest credited),
	£	£	£
3,950	24,664	24,687	48,922

No. 18. Number of Post Offices and Estimated Number of Letters, Newspapers, Parcels, &c., dealt with during the Year 1900.

Number of Post Offices.	Deńtycky,	Letters,	Post Cards,	NEWSPAPERS, BOOK-PACKETS, SAMPLES, AND CIRCULARS.	Parcels.
32	Internal External (from and to places)	No. 98,746	No. 1,281	No. 19,308	No. 1,763
	outside the Colony) }	272,882	10,639	117,787	8,381

No. 19.—Number of Money Order Offices and Amount of Money Order Transactions between the Colony and Places Abroad during the Year 1900.

Number of Money	AMOUNT OF M	ONEY ORDERS.	
ORDER OFFICES.	Issued.	Paid.	
5	£ 28,241	£ 9,448	

No. 20,—STATISTICS of the GOVERNMENT RAILWAY for the Year 1900.

4	LENGTH OF LINE OPEN AT END		REVENUE.		Working	TOTAL COST OF
	OF YEAR.	Passenger Receipts.	Other Receipts.	Тотаь.	Expenditure.	CONSTRUCTION TO 31ST DEC. 1900.
	Miles.	£ 7,376	£ 2,969	£ 10,345	£ 14,284	£ Not stated.

Note.—There are no private railways in the Colony.

No. 21:-Average Prices of various Articles of Use or Consumption during the Year 1900.

	•		ARTIC	LES.					Average Prices
,									£ 2, d,
Wheaten Flour	***	•••	•••	•••	•••	per 1	Barrel (of 196 Lbs.	2 2 0
Wheaten Bread	•••	•••		•••	•••	•••	•••	per Lb.	0 0 21
Horned Cattle	•••	•••	•••	•••	•••	•••	•••	Each	3l. to 4l.
Horses	•••	•••	•••	•••	•••	•••	•••	,,	201. to 301.
Sheep	•••	•••	•••	•••	•••	•••	•••	,,	15s. to 1l.
Goats	•••	•••	•••	•••	•••	•••	•••	"	7s, 6d, to 15s.
Swine	***	•••	•••	•••	•••	•••	•••	per"Pint	1l. to 1l. 10s.
Milk (fresh)	•••	•••	•••	•••	•••	•••	•••		0 0 4
Butter, Fresh	•••	•••	•••	•••	•••	•••	•••	per Lb.	0 1 8
" Salt (in	tins)	•••	•••	•••	•••	•••	•••	"	0 1 8
Oheese	•••	•••	•••	•••	•••	•••	***	11	0 1 6
Beef :	,							j	0 6 0
Fresh	***	•••		***	•••	•••	•••	"	008
Salt	•••	•••	•••	•••	•••	•••	•••	n j	0 0 0
Mutton	•••	•••	•••	•••	•••	•••	•••	**	0 0 5
Pork (fresh)	•••	•••	•••	•••	•••	***	•••	" [0 0 3
(salt)	1	•••	• •	•••	•••	•••	•••	per Cut.	0 12 0
Rice, Indian or		au	•••	•••	. •••	•••	•••	per Bushel	0 8 0
, African	•••	•••	•••	•••	•••	•••		ner Lb.	0 0 23
Potatoes, Irish		•••	•••	•••	•••	•••	•••	4	0 0 03
		•••	•••	•••	***	•••	•••	"	0 0 5
Coffee, Raw Rossted	and Gr	····	;··	•••	•••		•••	"	0 1 3
m. P			•••	•••	•••	•••	•••	"	2s, to 3s, 6d.
1	•••	•••	•••	•••	•••		•••	"	0.06
l a-ii	•••	•••	•••	•••		•••		ner Bushel	0 2 7
Wine, Port, or	Sherry	•••	•••	•••	•••	•••		per Bottle	3s. 6d. to 4s.
(1)		•••	•••	•••	•••	•••	***	,	Is. to 1s. 3d.
Brandy	•••	•••		•••			•••		0 5 9
Beer in Bottle		***	•••	100	•••	•••		per Dozen	0 9 0
Tobacco. Unm								per Lb.	0 1 2

No. 22.—Average Rates of Wages for various Descriptions of Labour during the Year 1900.

			I)esoriptic	N OF	LABOU	JR.				:	RATES OF WAGE	18.
Doi	mestic:	•											
*x -	Male—servan	ts emplo	yed-k	oy-Europea	ns. •	•••	•••	•••	•••	per Month		20s. to 30s.	
	" cooks	**				•••	•••	•••	•••	**		30s. to 40s.	!
	Women Serva	ints emp	loyed	by Native	s	•••	•••	•••	•••	11		10s. to 15s.	1
	Children (a)	•	12	,,,	•••	•••		•••	•••	11		4s. to 5s.	- 1
			10										
1.	Ordinary Labo Near town In more r	ıs or vill ural pla	lages ces	,	•••		•••	•••	:::	"	1	8s. 4s.	
1.	Near town In more r	ural-pla	ces	`	•••	•••	•••	•••	'	"	1	48.	
1.	Near town In more r ides: Blacksmiths	ural pla and Mas	ces ons						: 	" per Day	1	4s. 2s. to 3s.	
1.	Near town In more r ides: Blacksmiths a Carpenters	ural pla and Mas	ons							" per Day "	1	2s. to 3s. 2s. 6d. to 3s. 6d	
1.	Near town In more r ides: Blacksmiths a Carpenters Coopers	ural-pla- and Mas 	ons						: 	" per Day	1	4s. 2s. to 3s.	

No. 23.—Abstract of Meteorological Observations taken at Freetown (224 feet above-sea level) during the Year 1900.

					Temperatur	E OF THE AIR I	n the Shade.	MEAN HUMIDITY,	-
	Mo	nths.			Absolute Maximum.	Absolute Minimum,	Mean.	(Complete saturation = 100.)	RAINFALL.
January February March April May June July August September October November December					 Deg. Fah. 88-0 90-0 89-8 90-9 90-0 88-6 86-9 - 87-0 90-0 90-5 90-0 90-5	Deg. Fah. 67.0 72.8 70.0 68.4 70.0 68.4 67.0 67.9 68.0 69.0 69.0	Deg. Fah. 78-4 79-9 80-2 80-8 78-6 76-3 76-9 78-1 79-6 80-3	Per Cent. 65-6 67-5 61-0 67-0 71-5 81-5 83-0 82-0 79-5 73-5 74-0 68-5	Inches, 0.00 0.00 2.88 4.30 14.55 41.36 37.97 32.12. 22.70 8.79 10.42 0.34
For the	YÉAR		•	•••	 92.0	67.0	78.9	73·1	175:43

⁽a) With food and clothes.
(b) With food, viz., about a bushel of rice per month.

No. 1.—Area and Population of the Several Districts of the Settlement, according to the Census taken in 1891 and 1901.

					Рориц	ATION.	ف		
DISTRICT. AREA			Ce	Census of 1901,					
		White.	Coloured.	Males.	Females.	TOTAL.	Males.	Females.	TOTAL.
Bathurst	Sq. Miles.	No. 62	No. 6,177	No. 2,841	No. 3,398	No. 6,239	No.	No.	No.
Ceded Mile	42		4,207	1,806	2,401	4,207			
British Combo	15	-	1,705	846	859	1,705	7,383	6.073	13,456
McCarthy's Island	7	2	904	499	407	906			,
Total,	. 69	64	12,993	5,992	7,065	13,057			

Note.—The figures in the table are exclusive of the area and population of the Protected territories adjacent to the Colony. The area of this Protectorate is about 3,550 square miles, and the population was estimated at 200,000 souls in 7899.

No. 2.—Number of Births, Deaths, and Christian Marriages registered during the Year 1900.

	Births.	Deaths.	Christian Marriages.	
	No. 353	No. 481	No. 24	

No. 3.—Number of Primary Schools and of Scholars of each Sex on the School Registers, and Average Attendance at Schools during the Year 1899.

	Number of	Soi	IOLARS ON REGIST	ERS.	AVERAGE	
	Schools.	Males.	Females,	TOTAL.	ATTENDANCE.	
!	6	, No. 474	No. 387	No. 861	No. 675	

Note.—Educational returns for the year 1900 were not made.

No. 4.—Number of Persons Apprehended or Summoned, Convicted, and Acquitted during the Year 1900.

Tumber of Persons Apprehended or Summoned										
		Number of Persons								
	For Larceny.	For other Offences against Property.	For Offences against the Person.	For other Offences.	Тотањ.	OF PERSONS ACQUITTED OR DISCHARGED				
In Inferior Courts	9		20	63	92 (a) 5	43				
In Superior Courts	2		2		(")"	"				

(a) Inclusive of persons remitted direct from the Protectorate.

No. 5.—TOTAL GROSS AMOUNT of the PUBLIC REVENUE and EXPENDITURE in each of the Years 1898, 1899, and 1900.

	_			1898.	1899.	1900.
Revenue		•••	,	£ 46,718	£ 46,840	£ 49,161
Expenditure		•••		29,035	50,405	29,818

No. 6.—Gross Amount of the various Branches of Public Revenue and Expenditure during the Year 1900.

Branches of Revenue.	Gross Amount.	Branohes of Expenditure.	Gross Amount.
Customs: Import Duties	£ 27,399 11,836 805 400 493 215 298 174 460 229 1,498 771 1,136	The Administrator Protectorate (Administration) Treasury Audit Department Customs Department District Manager of Kommbo Administration of Justice Police and Gaols Education Medical and Hospitals Agriculture, Encouragement of Charitable Allowances Pensions and Gratuities Grant in aid of Board of Health Patriotic War Fund Transport Colonial Engineer's Department Public Works Yellow Fover Epidemic Government Vessels Telegraph Cable Subsidy Post Office and Convoyance of Mails Nativo Affairs Expenses on Remittances Interest on Savings Bank Deposits Printing and Stationery for Depart- monts Miscellaneous	£ 2,455 2,300 1,034 345 1,923 151 1,406 4,712 417 1,663 238 89 1,031 200 500 575 933 5,439 5,94 1,580 500 370 139 2255 118 861
Тотац	49,161	Тотац	29,818

PUBLIC DEBT. Nil.

No. 7.—Number and Tonnage of British and Foreign Vessels Entered and Cleared in each of the Years 1898, 1899, and 1900.

				ENTE	RED.			CLEARED.						
Ye.	ARS.	BRIT	rish,	Foreign.		Тотль.		British.		Foreign.		TOTAL.		
	,	Vessels.	Tons.	Vessels.	Tons.	Vossels.	Tons.	Vessols.	Tons.	Vessels.	Tons.	Vessels,	Tons.	
1898	•••	94	112,680	100	51,282	194	163,962	95	112,705	100	51,478	195	164,183	
1899		78	105,873	99.	37,065	177	142,938	77	104,817	95	36,880	172	141,697	
1900	•••	69	101,269	81	31,570	150	132,839	66	96,880	80	31,600	146	128,430	

11541-1

No. 8.—Number and Tonnage of Sailing and Steam Vessels of Each Nation Entered and Cleared during the Year 1900.

NATIONALITY OF VESSELS.	Tons. Ves	STEAM. SSSOR Tons. 68 101,187	Vessels.	Tons.	SAIL Vessels.	ING. Tons.	STE Vessels.	Tons.	Tor Vessels,	AL.
British 1 Russian — Swedish — Norwegian — German — Belgian — French 36 Spanish —	<u> </u>	<u> </u>	<u> </u>	Tons.	Vessels.	Tons.	Vessels.	Tons.	Vascale	
Russian	82 6	68 101,187	1					1	1 Coscis.	Tons.
Total 10 10 10 10 10 10 10 1	1,082 - 1,100 -	1 774 1 811 2 1,976 3 2,735 4 500 16 13,577 1 1,198 2 1,896 3 4,249 01 128,903	1 2 3 4 52 1 10	101,269 774 811 1,976 2,735 500 15,249 1,198 1,082 1,896 4,249 1,100	1 	82 1,579 1,019 1,100 3,780	65 1 1 2 3 4 16 1 — 2 3 —————98	96,748 774 811 1,976 2,736 500 13,578 1,198 - 1,896 4,433 -	66 1 1 2 3 4 51 1 10 2 3 2	96,830 774 811 1,976 2,736 15,157 1,198 1,019 1,896 4,433 1,100

No. 9.—Number and Tonnage of British and Foreign Vessels Entered and Cleared from and to each Country, with Cargoes and in Ballast, during the Year 1900.

Countries		Wixh C	ARGOES.			In Ba	LLAST.		WITH (CARGOES	AND IN B	ALLAST.
FROM AND TO WHICH ENTERED AND	Bri	rish.	Foreign.		BRIT	NSH.	For	EIGN.	Brit	rish.	Form	SIGN.
CLEARED,	Vessels.	Tons.	Vessels.	Tons.	Vessels.	Tons.	Vessels.	Tons.	Vessels.	Tons.	Vessels.	Tons.
					ENTERED.							
United Kingdom Sierra Leone Germany Holland	20 28 5	32,883 46,917 5,451	1 2 1 -	811 715 801	8 1 —	9,597 553 —	- 4 	3,940	28 29 5 —	42,480 47,470 5,451	5 2 1 —	4,751 715 801
France Portugal Italy Rufisque Foundiongue Other parts of West		1,087 — — 980 82	12 — 4 1 29	11,841 — 249 826 1,593	_ _ _ _		- 3 - 2 - 8	4,274 2,003 — — 363	= 1 1 1 1	1,087 — — 1,477 980 82	15 2 4 1 37	16,115 2,003 249 826 1,956
Coast of Africa. United States Other Countries	- 1	781	2 10	1,100 1,082	- 2	 1,461	- 2	1,972	- ₃		2 12	1,100 3,054
TOTALS OF BRITISH AND OF FOREIGN	57	88,181	62	19,018	12	13,088	19	12,552	69	101,269	81	31,570
$ ext{ToTAL} \left\{ egin{array}{l} ext{Vessels} \ ext{Tons} \end{array} ight.$		107,	119 199		31 25,640				150 132,839			
:					CLEARED.							
United Kingdom Sierra Leone Gormany Holland France Portugal Rufisque Foundiongue Cother parts of West Coast of Africa. United States Other Countries	25 21 1 2 14 — —	41,971 84,742 1,445 2,147 15,456	3 1 -20 2 2 2 2 30 -3	2,453 988 20,671 488 2,303 59 1,738	2 	987 		17 826 423 790	25 23 1 2 14 — 1	41,971 35,729 1,445 2,147 15,456 82	3 1 -20 22 3 38 38	2,453 988 - 20,671 488 2,323 885 2,161 790 841
TOTALS OF BRITISH AND OF FOREIGN	63	95,761	68	29,087	3	1,069	17	2,513	66	96,830	80	31,600
Total { Vessals { Tons		1				20 3,582				146 128,430		

Note.—Bathurst is the only port of entry in the Colony.

No. 10.—Total Value of the Imports and Exports of Merchandise, and of Bullion and Specie, in each of the Years 1898, 1899 and 1900.

	Impo	ORTS.	Exports.				
YEARS.		on and cotal.	Merchandise.	Bullion and Specie.	Total.		
1898 1899 1900	187,062 59 171,572 69	£ £ £ 246,092 (a) 246,092 (b) 277,659	£ 245,110 234,497 240,705	£ 2,722 7,439 41,271	£ 247,832 241,936 281,976		

⁽a) Imports for Home Consumption.(b) Total Imports.

No. 11.—Total Value of Imports and Exports (including Bullion and Specie) from and to Each Country, distinguishing the Exports of Domestic and other Produce, during the Year 1900.

							Exports.	
Counti	RIES.				IMPORTS.	Produce of Gambia.	Produce of Other Countries.	Total.
United Kingdom					£ 124,126	£ 4,267	£ 37,911	£ 42,178
British Possessions : Sierra Leone Other		•••			44,051 18	=	2,269 14	2,269 14
Total British	Possi	essions	•••	•••	44,069		2,283	2,283
Germany			•••		5,916	13,821	_	13,821
Holland	•••	•••				13,333	_	13,333
France	•••	•••			94,157	189,674	16,472	206,146
French Colonies	•••	•••	•••		3,009	13	3,505	3,518
Portuguese Colonies	•••		•••		1,409		689	689
America		•••	•••		4,978	-	_	
Other Foreign Countries	•••	•••	•••		-	8	-	8
Total	•••	•••			277,659	221,116	60,860	281,976

No. 12.—QUANTITIES and VALUE of PRINCIPAL ARTICLES (including BULLION and SPECIE) IMPORTED from VARIOUS COUNTRIES during the Year 1900.

ARTIOLES, AND COUNTRIES WHENCE IMPORTED.	Quantities.	Value.	ARTIOLES, AND COUNTRIES WHENCE IMPORTED.	Quantities.	Value.
Apparel (See Wearing Apparel): Bags, empty: United Kingdom	_	£ 1,872 488	Beads: United Kingdom Germany France Other Countries	= = = = = = = = = = = = = = = = = = = =	£ 1,624 84 842 8
Total:		2,360	Total	_	2,558
115:1	'	•	•	'	0.8

11511—1

QUANTITIES and VALUE of PRINCIPAL ARTICLES (including BULLION and SPECIE) IMPORTED from VARIOUS COUNTRIES, during the Year 1900—continued.

ARTICLES, AND COUNTRIES WHENCE IMPORTED.	Quantities.	Value.	ARTICLES, AND COUNTRIES WHENCE IMPORTED.	Quantities.	Value.
Beef and Pork ; All Countries		£ 380	Oil: Ground Nut: United Kingdom France	9,556	£ 1,512 980 234
Beer and Porter: United Kingdom Other Countries	Gallons. 3,808 416	511 73	Total		2,726
Total	4,224	584	Provisions :		3.00*
Bread and Flour: United Kingdom France America	=	1,677 774 159	United Kingdom France Other Countries Total	=	1,835 472 95 2,402
Total	_	2,610		<i></i>	
Coal: United Kingdom	Tons. 469	619	Salt: France Portuguese Colonics Total	1,000	214 972 1,186
Cola Nuts: Sierra Leone	Lbs. 824,399	39,937	Soap . United Kingdem France America	3,107	375 2,636 15
Cotton Goods: United Kingdom Germany France Other Countries	=	58,881 947 1,251 184	Tetal	3,507	3,026
Total		61,263	Spirits. Brandy: All Countries	Gallons. 268	205
Grain: Rico: United Kingdom Germany France Other Countries	Cwts. 18,138 5,842 29,512 109	7,372 2,889 14,871 60	Cordials: All Countries	Gallons. 2,571	736
Total	58,601	25,192	Gin: United Kingdom Germany		166 691
Gunpowder: All Countries	Barrels, 126	339	Total	4,858	860
Guns and Pistols : United Kingdom France		800 49	Rum: United Kingdom Germany Other Countries	4,737	910 201 16
Other Countries Total		850	Total	. 13,083	1,127
Haberdashery: United Kingdom		4,247	= Whiskey: All Countries	Gallons. 891	458
Germany France Fronch Colonies Other Countries		77 401 307 180 5,212	Sugar : - United Kingdom France	. 3,557	49 3,17
Hardware and Cutlery :		,	Other Countries	. 534	3,99
United Kingdom France Other Countries		4,760 751 164	- Tea:	Lbs.	
Total		5,675	All Countries		4

QUANTITIES and VALUE of PRINCIPAL ARTICLES (including BULLION and SPECIE) IMPORTED from VARIOUS COUNTRIES during the Year 1900—continued.

ARTICLES, AND COUNTRIES WHENOF IMPORTED.	6	Quantities.	Value.	ARTIOLES, AND COUNTRIES WHENCE IMPORTED.	Quantities.	Value.
manufactured. United Kingdom America Other Countries	<i>Un-</i>	<i>Lbs.</i> 24,443 178,204 4,632	£ 642 8,903 223	Wood and Timber—cont. Other, Unmanufactured: France Other Countries Total	= -	£ 896 436
Total Wearing Apparel: United Kingdom	•••	207,279 	4,768 ====================================	Manufactured: All Countries	_	463
France Other Countries Total	•••		281 157 1,460	Woollen Goods: All Countries	_	532
Wine.: United Kingdom France Other Countries Total		Gallons. 2,534 9,553 1,042	439 1,232 108 1,779	Bullion and Specie: Specie: United Kingdom Sierra Leone France Portuguese Colonies Total		22,005 2,965 58,225 56 83,251
Wood and Timber: Lumber: America		Feet. 4,490	38	TOTAL VALUE OF PRIN- CIPAL AND OTHER ARTICLES IMPORTED.	AL AND OTHER \ £277.6	

No. 13.—QUANTITIES and VALUE of PRINCIPAL ARTICLES (including Bullion and Specie Exported to various Countries, during the Year 1900.

ARTICLES, AND COUNTRIES TO WHICH EXPORTED.	Quantities.	Value.	ARTIOLES, AND COUNTRIES TO WHIGH EXPORTED.	Quantities.	Value.
Cola Nuts: French Colonies Other Countries	<i>Lbs.</i> 51,089 1,147	£ 2,244 36	Rubber, Raw: United Kingdom France	<i>Lbs.</i> 100,637 24,809	£ 7,946 2,271
Total	52,236	2,280	Total	125,446	10,217
Cotton Goods: All Countries	-	488	Wax: United Kingdom	<i>Lbs.</i> 21,996	923
Ground Nuts: United Kingdom Germany Holland France Other Countries	Tons. 378 2,178 2,222 31,026 1 35,805	3,284 18,821 19,883 191,445 8	Bullion and Specie: Specie: United Kingdom Sierra Leone France French Colonies	=======================================	27,851 543 12,867 510
•			Total	_	41,271
Palm Kernels: United Kingdom France Total	Gwts, 3,117 60 3,177	1,003 18 1,021	TOTAL VALUE OF PRIN-) OIPAL AND OTHER ARTIGLES ENPORTED	£261,976	

No. 14.—RATES and AMOUNT of CUSTOMS DUTIES LEVIED on PRINCIPAL DUTIABLE ARTICLES IMPORTED and EXPORTED during the Year 1900.

PRINCIPAL DUTIABLE ARTICIES.	RATES OF DUTY LEVIED DURING THE YEAR 1900.	AMOUNT RECEIVED.
IMFORT DUTIES. Cola Nuts	# s. d. 0 0 2 0 0 6 1 0 0 6 1 0 0 4 0 0 4 0 0 1 0 0 1 0 Paints, Turps, Kerosine, and other burning oils, not being edible, 3d.; other (in bulk not less than 20 gallons, 6d.); otherwise 5%, ad val. 0 5 0 0 3 0 (a) 0 2 0 (a) 0 3 0 0 0 1 0 0 3 0 1 6 0 0 3 0 1 6 0 2 0 Claret in bulk, 1s.; otherWines, 2s. 5%,	£ 6,993 1,407 146 94 171 876 347 6,045 2,078 3,337 824 4,717
EXPORT DUTY. Ground Nuts per Ton	(b) 0 6 8	11,836

No. 15.—Amount Deposited in and Withdrawn from the Government Savings Bank during the Year 1900, with the Number of Depositors and Amount standing to their Credit at the end of that Year.

	Amount.						
NUMBER OF DEPOSITORS AT END OF YEAR.	Deposited.	Withdrawn.	Standing to Credit of Depositors at end of Year, including Interest.				
	£	£	£				
219	1,856	2,279	4,477				
		<u> </u>					

No. 16.—ESTIMATED NUMBER of LETTERS, NEWSPAPERS, PARCELS, &c., DEALT with during the Year 1900.

- :	Letters.	Post Cards.	NEWSPAPERS, BOOK PACKETS, SAMPLES, AND CIRCULARS.	Parcels.
Internal	No. 7,118 40,618	No. 7 792	No. 189 17,898	No. — 782
TOTAL	47,736	799	18,087	782

Note.—There is one Post Office within the Colony, but no Telegraph Office.

Note.—No duties are levied on goods passing between the Gelony and the Protectorate on which import duties have A already been paid.

(a) Irrespective of strength.

(b) No export duty is levied on the ground nuts imported from places beyond the seas, and re-exported within twelve months from the date of importation.

GAMBIA, 435

No. 17.—Number of Money Order Offices and Amount of Money Order Transactions between the Colony and Places Abroad during the Year 1900.

NUMBER OF MONEY ORDER	AMOUNT OF MONEY ORDERS,					
Oppioės.	Issued.	PAID.				
	£	A				
1 .	9,653	. 176				

No. 18.—Average Prices of various Articles of Use or Consumption during the Year 1900.

	•		Artic	LES.				AVERAG	E PRICES	3.
Wheaten	:Flour			J	er Ba	rel of	196 <i>Lbs</i> .	£ 2	s. ā. 5 0	
1)	Bread	•••	•••		•••		per Lb.	0	Q 3 .	
Horned	Cattle		•••	•••			per Head	21.	to 61.	
Horses	•••		•••			•••	,,	5 <i>l</i> . 1	to 25 <i>l</i> .	
Sheep	•••	•••		•••			"	12s.	to 21.	
Goats	•••		•••		•••		,,	0	10 0	
Swine	•••		•••				,,	6s, 1	to 60s.	
Milk	•••		•••		per	Bottle	e (1 pint)	0	0 3	
Butter,	Salt		•••	•••	•••		per Lb.	0	2 6	
,, 1	Fresh		•••		•••	1	er Bottle	0	1 0	
Cheese	•••		•••	•••	•••		per Lb.	0	1 6	
Beef			•••		•••		"	0	0 9	
Mutton	•••		•••		•••		,,	0	1 0	
Pork	•••		•••		•••	•••	,,	0	0 9	
Rice	•••	•••	•••		•••		,,	0	0 11	
Coffee	•••	•••	•••	•••	•••	•••	"	0	1 3	
Tea	•••		•••	•••	•••		"	3s. 6a	l. to 4s.	
Sugar	•••		•••	• •	•••		23	6 <i>d</i> .	to 9 <i>d</i> .	
Salt, Tal	ole (in l	ottle)) .	•••	•••	•••	>>	0	1 0	
Brandy	•••		•••	•••	•••	1	oer Bottle	48.	to 6s.	
Beer	•••	•••	•••	•••	•••	•••	,,	0	1 0	
Tobacco	(Unma	nufac	tured)	•••	•••		per Lb.	9 <i>d</i> . t	o 1s. 6d.	

No. 19.—AVERAGE RATES of WAGES for VARIOUS DESCRIPTIONS of LABOUR during the Year 1900.

DESCRIPTION	RATES OF WAGES.	
Domestic Prædial Trades :	per Month	10s, to 60s, 1s, to 1s, 6d;
Carpenters, Printers, and Blacksmiths	Masons ,,	2s, 6d, to 6s. 2s, 6d, to 5s. 3s, to 4s. 1s, to 2s.

No. 20.—Abstract of Meteorological Observations taken at Bathurst (6 feet above Sea Level) during the Year 1900.

						TEMPERATURE THE S	OF THE AIR IN HADE.	
		Иоктн	6.			Average Maximum at 3 p.m.	Average Minimum at 7 a.m.	Rainfall.
January				-;		Deg. Fahr. 85·3	Deg. Fahr. 58·2	Inches. 0.00
February	•••	•••				86.9	62.9	0.05
March	•••	•••	•••	•••		84-1	66:3	0.00
April	•••	•••	•••	•••	•••	82.7	66·1	0.00
May		•••	•••	•••		82.0	66.5	0.00
June		•••	•••			83•9	71•3	1.89
July	•••	•••	•••	•••	•••	85.0	72.6	20.53
August	•••	•••	•••	•••		86·1	74.0	7.68
September	•••	•••	•••	•••		86.6	72.7	11.93
October	•••	•••	•••	•••		88.9	74.5	1.30
November	•••	•••	•••			88.2	70:7	0.00
December	•••	•••	•••	•••		85.2	64•9	0.00
For 7	HE Y	EAR				85.4	68.4	43.38

DOMINION OF CANADA.

No 1.—Area, and Population of Each Sex in each Province of the Dominion of Canada. according to the Census taken in each of the Years 1891, and 1901.

			4.5				Popul	ATION.				
Province	ES.		An	ARIA.		1891.				1901.		
			Land.	Water.	Males.	Females.	TOTAL.	Males.	Females.	TOTAL.		
Ontario	•••		Sq. Miles. 219,650	Sq. Miles. (a) 2,350	1,069,487	1,044,834	2,114,321	1,096,641	1,086,306	2,182,947		
'Quebec	•••	•••	344,450	(a) 2,900	744,141	744,394	1,488,535	824,454	824,444	1,648,898		
Nova Scotia	•••	•••	20,550	50	227,093	223,303	450,396	233,642	225,932	459,574		
New Brunswick	•••	•••	28,100	100	163,739	157,524	321,263	168,639	162,481	331,120		
Prince Edward Isla	ınd	•••	2,000	-	54,881	54,197	109,078	51,959	51,300	103,259		
Manitoba	•••	•••	64,066	9,890	84,342	68,164	152,506	138,332	116,615	254,947		
British Columbia	•••		382,300	(a) 1,000	63,003	35,170	98,173	114,081	64,576	178,657		
The Territories: Assiniboia Alberta Saskatchewan Yukon Keewatin Athabaska Mackenzie Ungava Franklin Great Lakes and	 	 	89,340 99,255 108,000 196,300 498,000 239,500 481,200 276,000 Not k	1,000 745 6,000 2,000 258,000 11,800 82,000 180,000 cnown.	17;184 14,649 5,793 16,159	13,188 10,628 5,357 16,009	30,372 25,277 11,150 32,168	37,302 36,901 13,250 23,084 13,188	30,083 28,975 12,429 4,135 12,302	67,385 65,876 25,679 27,219 25,490		
included in abov	e areas	}		47,400								
TOTAL	•••		_	_	2,460,471	2,372,768	4,833,239	2,751,473	2,619,578	5,371,051		

(a) Exclusive of the area of the territorial seas.

No. 2.—Number of Immigrants (declared settlers) in each of the Years 1899 and 1900.

	N.	TION	Luties	3.			1899.	1900.
From United	States				•••		No. 11,945	No. 15,500
British : English (Scotch Irish	and We	olsh 	•••	•••	•		8,576 1,337 747	8,184 1,411 765
	T	'OTAL	Britis	зн	•••		10,660	10,360
Galicians				•••	•••		6,700	6,593
Germans		•••	•••		•••		780	705
Scandinavian	в	•••	•••	•••	•••		1,526	2,380
French and B	elgian	8	•••	•••	•••		413	483
Doukhobors	•••	•••	•••	•••	•••		7,350	8,676
Other Nations	llities	•••	•••	•••	•••		5,169	
т	OTAL,	all N	ATION	ALITIE	s		44,543	44,697

No. 3.—NUMBER of ELEMENTARY and HIGH SCHOOLS and NUMBER of SCHOLARS on the ROLLS, and in AVERAGE ATTENDANCE, in the PROVINCE of ONTARIO during the Year 1900.

(Publi	ELEMENTARY SOHOOLS (Public and Protestant and Roman Catholic Separate Schools).				HIGH SCHOOLS (a) (including Collegiate Institutes).				
Number			AVERAGE	Йимвек	Scноь	Average			
Schools.	- Males.	··Females:-	-Тотат	ATTENDANCE.	усноотз' Эсноотз'	Males:	Females:	Тотац.	ATTENDANCE.
6,010	238,605	223,889	462,494	263,181	131	10,565	11,158	21,723	.12,956

⁽a) Exclusive of the normal college, and normal and model schools for teachers-in-training.

No. 4 .-- NUMBER of ELEMENTARY and SUPERIOR SCHOOLS, and of SCHOLARS on the ROLLS, and in AVERAGE ATTENDANCE, in the PROVINCE of QUEBEC during the Year ended 30th June 1901.

	Elementary. Schools,				Superior Schools.(a)				
			Average	No. or	SCHOLA	Average			
Sonools.	Males.	Females.	TOTAL.	ATTENDANCE.	Schools.	Males.	Females.	TOTAL.	ATTENDANCE.
5,245	99,440	101,684	201,124	138,787	786	54,862	60,256	115,118	94,582

⁽a) Including high schools, normal schools, model schools, and academies, but not colleges, schools for the deaf, dumb, and blind, schools of arts and manufactures, nor agricultural and dairy schools,

No. 5,--Number of Public Schools, of Scholars on the Rolls, and in Average Attendance, in the Provinces of Nova Scotia, New Brunswick, Prince Edward Island, British COLUMBIA, MANITOBA and the NORTH-WEST TERRITORIES during the Year 1900.

		Number	Schony	Rolls.	Average		
Provinces.	Period,	Schools.	Males.	Females.	TOTAL.	ATTENDANCE.	
Nova Scotia.(a)	Term ended 31st July, 1900 Term ended 30th June, 1900 Year 1900 Year onded 30th June, 1900 Year 1909 Year 1909 Year 1900		11,076	49,184 29,894 stated. 1 10,455 stated. 9,630	-100,129 -61,444 21,289 21,531 50,460 20,343	.56,224 - 37,529 13,167 18,667 27,870 9,439	

⁽a) County academies, and normal and model schools, at which there were 2,002 registered pupils are not included.
(b) Grammar schools are included, but not normal schools, at which 256 pupils were enrolled.
(c) Graded and high schools are included.
(d) Normal schools for the training of teachers are not included.

No. 6.—Number of Patents Applied for, of Patents and Certificates Granted, of Caveats FILED, and of ASSIGNMENTS OF PATENTS REGISTERED, with AMOUNT of FEES received, during the Year ended 31st October 1901.

Applications for Patents.	PATENTS GRANTED.	CERTIFICATES GRANTED.	CAVEATS FILED.	Assignments of Patents Registered.	FEES RECEIVED ON ACCOUNT OF PATENTS.
No.	No .	No	No.	No.	. 8
.4,817	4,766	551	302	2,828	120,064
			* '		



No. 7.—NUMBER OF CONTRIGHTS, TRADE MARKS, INDUSTRIAL DESIGNS, TIMBER MARKS, and ASSIGNMENTS of the same REGISTERED, with TOTAL AMOUNT of FEES received, during the Year ended 31st October 1901.

COPYRIGHTS REGISTERED.	TRADE MARKS REGISTERED.	Industrial Designs Registered.	TIMBER MARKS REGISTERED.	Assignments. Registered.	FEES RECEIVED.
No.	No.	No.	No.	No.	\$
888	521	146 .	24	183	16,823

No 8.—Number of Persons convicted of various Indictable Offences, and Total Number charged with such Offences, and Number of Persons Summarily Convicted of various Offences in the Several Provinces and in the Territories during the Year ended 30th September 1900.

		SANGER - PROPER OF	~~ ~~	Prov	inces and	l Terri	TORIES.			
NATURE OF OFFENCES.	Ontario.	Quebec.	Nova Scotia.	New Bruns- wick.	Prince Edward Island.	Mani- toba.	British Colum- bia.	The Terri- tories.	Yukon.	TOTAL.
Indictable Offences.										
Persons convicted for offences:	537	313	113	. 44	5	28	131	59	9	1,239
" property with vio- lence	173	164	25	1	3	16	17	9	_ `	413
,, property without violence	1,861	910	151	87	17	214	218	90	83	3,631
Malicious offences against i	25	19	9	1	_	~	17	3	_	74
property (Forgery and offences against }	44	20	11	_	1	6	7	2	_	91
the currency { Other offences	124	61	16	4	1	5	99	7	3	320
Total number of persons convicted	2,769	1,487	325	137	27	269	489	170	95	5,768
Total number of persons charged !	4,289	1,771	412	213	45	335	699	418	237	8,419
<u> </u>				O-BETTERN		in water				r ensure
OFFENCES TRIED SUMMARILY. Persons convicted for offences:							İ			
Assaults	1,689 188	· 623	199	167	17	80	75 25	103 19	32 8	2,985 728
Cruelty to animals	172	162	166 2	88 3	_	5 6	17	4	17	. 383
Game laws, breaches of Gambling Acts, breaches of	29 34	6 54	_	9		47	4 34	21 2	970	73 1,107
. Larceny	98	59	_ 5	_ "	_	í	9	26		198
Liquor laws, breaches of	749	458	153	301	9	34	122	105	17	1,948
Malicious and other wilful injury to property	354	167	41	31	11	19	22	21	2	668
Masters and Servants Acts, breaches of	250	11	_		_	62	_	47	293	663
Municipal Acts and by claws, breaches of	2,946	700	171	68	18	165	327	97	69	4,561
Exercising various callings without license	123	. 92	10	10	_	8	24	2	9	278
Health byelaws, breaches of	61	1	1	1	2	4	68	10	55	203
Highways, offences relating to Threats and abusive language	94 185	31	21	7	2	5 15	17	8 7	- 2	185 321
Trespass	736	48 28		23	_	14	13 5	ıí	*	794
Vagrancy, and being loose, idle, and disorderly	2,922	1,743	55	58	8	128	254	77	23	5,268
Insulting, obscene, and pro-	423	20	104	28	3	_	11	11	_	600
Drunkenness	3,370	3,209	1,255	1,288	327	776	1,227	422	341	12,215
Keeping, frequenting bawdy houses and immates thereof	501	578	2	38,	1	66	206	30	14	1,436
Fishery Acts, breaches of	77	19.	3,	20	_	-		3	1	123
Railway Acts, breaches of Other offences	152 445	. :179	19 35	26	- 4	7 17	 45	60 42	15	250 808
Total	15,598	8,429	2,270	2,172	402	1,423	2,505	1,128	1,868	35,795
Persons found insane	52	1	_	. 2	_	_	_	26	9.	90
TOTAL	15,650	8,430	2,270	2,174	.402	1,423	2,505	1,154	1,877	35,885

No. 9.—Total Net Amount of the Public Revenue and Expenditure (Consolidated FUND) in each of the Years ended 30th June 1899, 1900, and 1901.

		1898-9.	1899-1900.	1900-01.
REVENUE (a)	} \$	48,140,482 9,891,880	52,493,723 10,786,381	54,169,821 11,130,785
Expenditure (b)	{ \$ £	40,806,982 8,384,996	41,954,875 8,620,865	46,022,279 9,456,633

Note.—In this and subsequent tables, dollars have been converted into sterling at the rate fixed by the Canadian Currency Act (34 Vict. c. 4), which provides that the English sovereign shall be legal tender for §4.86§.

(a) Exclusive of receipts from loans.

(b) Exclusive of payments to sinking funds and repayment of loans.

No. 10.—NET AMOUNT of PUBLIC RECEIPTS and PAYMENTS during the Year ended 30th June, 1901.

RECEIPTS.	NET AMOUNT.	Payments.	NET AMOUNT
Consolidated Fund.	\$	CHARGED TO CONSOLIDATED FUND.	\$
Customs :	\$	Governor-General's Office	78,009
Import Duties	28,740,543	Lieutenant Governors (8) of Provinces—	71,000
Chinese Immigration Fees	131,354	High Commissioner's Office, London	31,199
Other Receipts	44,517	-	•
Excise	10,318,266	Privy Council Office	50,430
Dominion and Ordnance Lands	1,533,189	Legislature: Senate and House of Commons	774,605
Cullers' Fees	8,271	Election expenses	219,041
Patent Fees	130,894	Other Charges	180,080
Electric Light Inspection	15,363	Auditor-General's Office	40,720
Steamboat "	33,877	Customs Department	1,198,392
Ins "	22,164	Inland Revenue Department : Controller and Departmental	50,458
Insurance "	11,355	Controller and Departmental Expenses.	00,400
Weights and Measures Inspection	54,351	Excise	458,333
Other Fees	83,127	Culling Timber	18,448
Law Stamps	5,126	Woights and Measures	71,279
Post Office Receipts	4,609,783	Gas and Electric Light	32,446
l'elegraph "	122,363	Inspection of Staples and adulteration of Food, &c.	39,918
Railway "	5,213,381		63,275
Canals, Hydraulic Rents, &c	315,426	<u>"</u>	•
Wharfs, Docks, Slides, Lighthouse Service, &c.	118,154	Secretary of State's Department and Civil Service Board.	52,390
B 1.1 (1)	19,527	Dominion and Mounted Police	993,108
		Penitentiaries	456,351
Fisheries	88,145	Department and Administration of Justice.	934,209
Interest on Investments	1,784,834		
Premium, Discount, and Exchange	• 64,922	Interior Department : Salaries and Contingencies	127,475
Sale of Ammunition, &c., and Fees of Royal Military College.	47,694	Immigration (a)	448,225
Penitentiaries, Sale of Goods produced, &c.	30,211 .	Government in N.W. Territories and Keewatin.	505,807
Carried forward	59,546,787	Carried forward	6,895,248

⁽a) Including cost of Chinese Immigration (\$ 3,495) chargeable to Trade and Commerce Department.



NET AMOUNT OF PUBLIC RECEIPTS and PAYMENTS during the Year ended 30th June 1901-continued.

Receipts.	NET AMOUNT.	Payments,	NET AMOUNT.
Consolidated Fund—cont.	\$	CHARGED TO CONSOLIDATED FUND-cont.	\$
Brought forward	53,516,787	Brought forward	6,895,218
Department of Agriculture:		Interior Department—continued.	
Receipts (Experimental Farm Sales, &c), except Cattle Inspection Fees.	24,846	Government of the Yukon Provisional District.	274,951
Fines, Forfeitures, and Seizures, except Customs Seizures.	1,119	United States Boundary Survey	22,172
Contribution to Superannuation Fund	(a) 62,443	Yukon and British Columbia Boundary Survey.	13,943
Sick Mariners' Fund	59,783	Dominion Lands	133,417
Canada Gazette	4,701	Baníf Springs	12,711
Profits on Coinage	291,371	Quarantino	170,166
Repayments on Account of Seed Grain	(a) 15,942	Indian Affairs Department	1,075,383
advances.	170.000	Militia and Defence	2,124,151
Miscellaneous	159,829	Arts, Agriculture, and Statistics	783,653
		Post Office:	
:		Disbursements (b)	1,163,228
		Other Charges	4,189,503
		Telegraphs (Maintenance and Construction).	276,746
		Public Works Department :	
		Buildings	1,195,847
		Harbours, Rivers, and Dredging, &c.	1,823,085
		Other Charges	414,093
		Railways and Canals:	
		Canals, Working Expenses	638,910
		Railways " "	5,739,052
		Other Charges	265,753
		Marine and Fisheries :	
	,	Departmental expenses	75,777
		Ocean and River Service	233,162
		Lighthouse and Coast Service	578,618
		Marino Hospitals and Distressed Scamen.	36,111
		Steamboat Inspection	29,218
		Fisheries (except Fishing Bounties)	332,549
		Care and Cleaning of Departmental	27,268
		Buildings, &c. Mail Subsidies and Steamship Subventions.	629,198
		Trade and Commerce Department :	
		Bounties on Ores smolted in Canada	30,000
,		Other Charges (o)	29,971
		Bounties on Manufacture of Pig-iron	351,259
Carried forward	54,169,821	Carried forward	29,575,506

(a) Inclusive of small sums not brought to the account of the Consolidated Fund.
(b) In the Canadian Accounts the expenditure under this head is not included, and the Post Office receipts are given less the disbursements.
(c) Except cost of Chinese immigration (3,495\$), included with Immigration Expenditure chargeable to the Department of Interior.

NET AMOUNT of PUBLIC RECEIPTS and PAYMENTS during the Year ended 30th June 1901—continued.

R ЕОВІРТВ.	NET AMOUNT.	PAYMENTS.	NET AMOUNT,
1	\$	CHARGED TO CONSOLIDATED FUND —continued.	\$1
Brought forward	54,169,821	Brought forward	29,575,506
		Bounties on Manufacture of Iron- Puddled Bars.	16,703
		Bounties on Manufacture of Steel Ingots.	100,038
		Fishing Bounties	158;802
		Printing and Stationery Departmentals Expenses. (a)	70,752
		Plant for Printing Office	4,914
		Scientific Institutions and Hydrographic Surveys.	90,551
		Geological Survey	113,378
		Superintendence of Insurance	12,824
		Pensions and Superannuation Allow-	418,058
		ances. Relief of distressed people along the Liard and Dease Rivers.	5,915
		Public Dobt :	
		Interest (b)	10,807,955
		Premium Discount and Exchange	39,033
		Charges of Management	162,828
		Subsidies to Provinces	4,250,607
		Half-breeds Claims Commission	27,361
		Ottawa Improvement Commission	60,000
		Chinese and Japanese Commission	14,000
		Conciliation Act	24,759
		Seed grain to settlers	29,901
		Miscellaneous	38,374
	54,169,821	(8	46,022,279
TOTAL (CONSOLIDATED FUND) (0) {	11,130,785	TOTAL (CONSOLIDATED FUND) (c) \mathcal{L}	9,456,633
·			70
Loans raised	Nil.	Redemption of Public Debt	\$ 123,169
		Dominion Notes paid	927,474
		Nova Scotia Notes paid	4
)		Sinking Funds	2,480,337
3 2 1		Railway Subsidies	2,512,329
: 1 !		South African Contingent	908,681
• • •		Capital Expenditure (Gross):	•
		Railways	3,922,989
		Canals	2,360,570
+	\$	Public Works	1,006,983
Dominion Notes issued	2,504,003	Dominion Lands	269,061
1	_,,	Militia	135,885

⁽a) Including Miscellaneous Printing; the printing and stationery required in connection with the various departments are included in the expenses of those departments.
(b) Including Interest on Deposits in the Government and Post Office Savings Banks.
(c) Conversions into sterling have been made at the rate of \$4.863 to the £.

No. 11.—Public Debt:—Rates of Interest and Amount of the Liabilities of the Dominion of Canada, on the 30th June, 1901.

					NATU	RE OF	ДЕВТ.						RATES OF INTEREST.	Amount of Debt Outstanding on 30th June, 1901.
	Intercolonia Imperial Gu	ıl Ra	ilway	Loan		le in L	iondon 	,				• **	Per Cent.	\$ 2,483,333
li	Imperial Go Dominion L	oons	11874		•••	•••	•••	•••	•••	•••	•••	•••	4	31,633,333
1	1)	11	(1884							•••	•••	•••	31	109,223,263 24,333,333
1		"	(1888	, 1892,							•••	•••	3	50,602,241
11	Loan" (1897)	"		•••	•••	•••	•••		•••				21	9,733,333
1					Danah	le in (Tavada						•	1,100,000
1				•	Luyuv	ie in C	unauu	•						
	New Bruns Canada (Old				•••	•••	•••	•••	•••	•••	•••	•••	_	(a)600
1,	Dominion B	londe	nus		•••	•••	•••	•••	•••	•••	•••	•••	4	(a)400
	Dominion S			•••	•••	•••	•••	•••	•••	•••	•••	•••	6	1,198,000
1					•••	•••	•••	•••	•••	•••	•••	•••	4	8,000
ı	"	"	and B		•••	•••	•••	•••	•••	•••	•••	•••	33	1,654,000 3,299,365
Ιī	ndemnity t					•••			•••	•••	•••	•••	62	77,876
1^			wnshi		•••							•••	5	153
l P	Provincial I						1						5	16,672,677
	uebec Rail				•••	•••		•••	•••	•••	•••	•••	5	2,394,000
ÌÌ	ost Office	Savir	igs Ba	nks	•••	•••	•••		•••	•••	•••	•••	1	39,950,811
10	ther Gover	rnme	nt Say	rings B	nnks	•••	•••	•••	•••	•••	•••	•••	} 3 }	16,098,146
T	frust Fund:	9	•••		•••		•••	•••	•••	•••	•••	•••	6	1,097,056
1	22		•••	•••	•••	•••	•••	•••	•••	•••	•••		5	5,476,179
			•••	•••	•••	•••	•••	•••		•••	•••	•••	3	4,732,376
N	lotes, Domi			•••	•••	•••	•••	•••	•••	•••	•••	•••		27,671,452
١.	" Nova				···.	•••	•••	:::.	•••	•••	•••	•••		39,420
B	Banking Ac	coun	its and	other	Misce!	llaneou	s Liabi	litics	•••	•••	•••	•••	Not stated.	6,403,085
		,	Тотал	.	•••		•••	•••	•••	•••		\\$ £	<u>-</u>	354,732,432 72,890,226

Note.—Conversions into sterling have been made at the rate of $\$4\cdot\6^4_5 to the £. (a) Amount outstanding, and on which interest is no longer paid.

No. 12.—Total Amount of the Liabilities of the Dominion of Canada (classified according to the Rates of Interest payable thereon), and of the Investments on account of the Sinking Fund, on the 30th June, 1901.

	•							Amount.
Liabilities :								
At 6 per cent. Inte					•••			\$ 1,258,954 26,976,589
n 6 n n		•••	•••	•••	•••	•••	:::	143,767,498
,, 81, ,,	•	•••	•••	•••	•••	•••		143,767,498 27,682,698 113,275,927 9,783,333
21 " "		•••	•••	•••	•••	•••	:::	9,733,333
Not bearing Intere	st	•••	•••	•••	•••	•••		32,087,433
							(\$	354,732,432
ΥΤ	'OTAL	•••	•••	•••	•••	•••	{æ	72,890,226
SINKING FUND:							, ,	48,804,619
Amount Invested		•••	•••	•••	•••	•••	{\$	9,925,607

Note.—Conversions into sterling have been made at the rate of \$4.863 to the £.

No. 13.—Total Number and Tonnage of British and Foreign Vessels Entered and Cleared, distinguishing the Ocean and River and Lake (a) Trade, in each of the Years ended 30th June 1899, 1900 and 1901.

			ENT	ERED.					CLE	ARED.		
	BRIT	ısn. (b)	For	REIGN.	To	TAL.	BRIT	ısн. (b)	For	REIGN.	То	TAL.
	Vessels.	Tons.	Vessels.	Tons.	Vessels.	Tons.	Vessels.	Tons.	Vessels.	Tons.	Vessels.	Tons.
						1899	3-9.			•		
Ocean Trade,	8,100	4,407,495	5,809	2,325,656	13,909	6,733,151	7,673	4,110,418	5,539	2,393,485	13,212	6,503,903
River and Lake Trade {	10,131	3,610,346	10,032	2,375,786	20,163	5,986,132	10,405	3,806,721	9,128	2,390,203	19,533	6,196,924
. Total (0)	18,231	8,017,841	15,841	4,701,442	34,072	12,719,283	18,078	7,917,139	14,667	4,783,688	32,745	12,700,827
				•		1899-	-1900.					
Ocean Trade	8,177	4,484,283	6,430	2,778,438	14,607	7,262,721	7,957	4,162,836	5,982	2,749,564	13,939	6,912,400
River and Lake Trade }	10,561	3,820,859	11,138	2,618,065	21,699	6,438,924	10,528	3,778,207	10,667	2,521,843	21,195	6,300,050
TOTAL (0)	18,738	8,305,142	17,568	5,396,503	36,306	13,701,645	18,485	7,941,043	16,649	5,271,407	35,134	13,212,450
						190	0-1.					
Ocean Trade	7,332	4,466,741	6,420	3,017,991	13,752	7,514,732	6,897	3,904,530	6,036	3,123,800	12,953	7,025,33)
River and Lake Trade {	10,373	3,489,378	10,441	2,231,197	20,814	5,720,575	9,928	3,373,573	10,385	2,392,598	20,313	5,766,171
Total (6)	17,705	7,956,119	16,861	5,279,188	34,566	13,235,307	16,825	7,278,103	16,441	5,516,898	33,266	12,794,501

No. 14.—Total Number and Tonnage of British (distinguishing Canadian) and of Foreign Vessels, with Cargoes and in Ballast, Entered and Cheared by Sea (exclusive of River and Lake Trade), during the Year ended 30th June, 1901.

	· · · · · · · · · · · · · · · · · · ·		ENT	ERED.					OLE	ARED.		**;
NATIONALITY.	With (Cargoes.	In B.	Allast.	То	TAL.	With	Oargoes.	In B.	апларт,	To	TAI.
	Vessels.	Tons.	Vessels.	Tons.	Vessels.	Tons.	Vessels.	Tons.	Vessels.	Tons.	Vessels.	Tons.
British Canadiau Foreign	1,242 2,955 2,814	2,380,524 492,116 1,471,435	1,102 2,033 3,606	1,258,722 335,379 1,576,556	2,344 4,988 6,420	3,639,246 827,495 3,047,991	1,743 3,315 4,130	2,839,719 696,041 2,539,902	232 1,607 1,926	215,169 153,602 583,898	1,975 4,922 6,056	3,054,88 849,643 3,123,80
TOTAL	7,011	4,344,075	6,741	3,170,657	13,752	7,514,732	9,188	6,075,662	3,765	952,668	12,953	7,028,33)

⁽a) See Table No. 19.
(b) Including Canadian vessels.
(c) Exclusive of the Coasting Trade, for which see Table No. 15.

445

No. 15.—TOTAL NUMBER and TONNAGE of BRITISH and FOREIGN SAILING and STEAM VESSELS ENTERED and CLEARED, in the COASTING TRADE,(a) in each of the Years ended 30th June 1899, 1900, and 1901.

			ENT	ERED.					CLE	ARED.		
Nationality.	Sat	LING.	ST	EAM.	То	TAL.	Sai	LING.	ST	EAM.	To	TAL.
,	Vessels.	Tons.	Vessels.	Tons.	Vessels.	Tons.	Vessels.	Tons.	Vessels.	Tons.	Vessels.	Tons.
						189	8-9.				·	
British	31,849	3,158,637	39,093	12,634,125	70,942	15,792,762	31,650	2,987,644	36,021	11,537,772	67,671	14,525,416
Foreign	327	54,104	108	82,459	435	136,563	230	38,357	91	61,333	321	99,690
TOTAL	32,176	3,212,741	39,201	12,716,584	71,377	15,929,325	31,880	3,026,001	36,112	11,599,105	67,992	14,625,106
						1899	-1900.	,				
British	32,023	2,826,240	40,953	14,153,490	72,976	16,979,730	31,610	2,780,395	37,600	13,309,452	69,210	16,089,847
Foreign	309	41,460	218	224,504	527	265,964	307	47,276	209	248,913	516	296,189
TOTAL	32,332	2,867,700	41,171	14,377,994	73,503	17,245,694	31,917	2,827,671	37,809	13,558,365	69,726	16,386,036
						190	0-1.					
British	29,186	3,076,526	41,295	14,274,167	70,481	17,350,693	29,609	3,047,200	38,212	12,912,581	67,821	15,959,784
Foreign	511	106,193	812	471,073	1,323	577,266	472	95,344	809	461,709	1,281	557,053
TOTAL	29,697	3,182,719	42,107	14,745,240	71,804	17,927,959	30,081	3,142,544	39,021	13,374,293	69,102	16,516,837

⁽a) Exclusive of River and Lake Trade, for which see Table No. 19.

a 16.—NUMBER and TONNAGE of SAILING and STEAM VESSELS of each NATION ENTERED and CLEARED by SEA (exclusive of River and Lake Trade) at Ports in the Dominion of Canada during the Year ended 30th June 1901.

			ENT	ERED.					CLE	ARED.		
NATIONALITY OF VESSELS.	SAI	LING.	STI	EAM.	То	TAL.	SAI	LING.	ST	EAM	То	ral.
	Vessels.	Tons.	Vessels.	Tons.	Vessels.	Tons.	Vessels.	Tous.	Vessels.	Tons.	Vessels.	Tons.
bitish (a) assian redish and Nor- wegian bernan buch kernan franch panish astro-Hungarian spanese alied States alian ther	4,265 2,903	545,089 700,170		3,921,652 2,847,821	7 79 5 4 115 4 60 15 24	4,466,741 7,723 885,401 12,328 149,980 5,531 7,754 41,961 57,914 17,194 57,914 14,204 66,761 1,892,527 6,408 2,905	4,105	480,338 844,069		5,424,192 2,279,781	6,897 770 8 64 5 3 129 1 65 19 13 4,949 5	3.904,530 43,443 928,658 11,913 122,529 8,295 5,939 43,371 93 62,339 21,780 31,912 1,831,925 4,116 1,487
TOTAL	7,168	1,245,259	6,584	6,269,473	18,752	7,514,732	7,048	1,324,407	5,905	5,703,923	12,953	7,028,330

⁽a) Including Canadian.

No. 17.—Number and Tonnage of British and Foreign Vessels Entered and Cleared by Sea (exclusive of River and Lake Trade), from and to Each Country, with Cargoes and in Ballast, during the Year ended 30th June 1901.

		With C	ARGOES.	· · · · · ·		In Ba	LLAST.		Wітн	CARGOES A	AND IN B	ALLAST.
COUNTRIES FROM AND TO WHICH ENTERED AND CLEARED.	Bri	rish.	For	eign.	Bri	TISH.	For	EIGN.	Bri	TISH.	For	EIGN.
1	Vessels.	Tons.	Vessels.	Tons.	Vessels.	Tons.	Vessels.	Tons.	Vessels.	Tons.	Vessels.	Tons.
						ENT	ERED.					
United Kingdom	874	1,742,603	35	34,353	348	634,809	264	213,496	1,222	2,377,412	299	247,819
British Possessions: "British Africa"	_		_	_	18	49,199	8	9,381	18	49,199	8	9,331
Australia	26	57,341	_	_	5	11,235	_	_	31	68,576	_	-
Newfoundland	354	113,474	49	79,353	466	106,637	35	19,722	820	220,111	84	99,07\$
West Indies	141	47,464	13	9,099	5	3,280	3	732	146	50,744	16	9,831
Guiana	19	20,373	7	6,699	_	_	1	93	19	20,373	8	6,722
Other	2	3,709	-	_	2	3,289	_		4	6,998	_	_
Russia	_	_	-	_	3	5,129	-	_	3	5,129	-	-
Sweden and Norway	_		-		13	10,312	57	46,794	13	10,312	57	46,794
Germany	6	11,971	36	90,580	3	4,791	15	22,032	9	16,762	51	112,611
Holland	3	7,140	2	2,958	-	_	17	18,349	3	7,140	19	21,307
Bolgium	35	79,595	4	9,186	5	14,349	5	4,801	40	93,944	9	13,957
France	10	8,970	6	12,499	10	15,360	22	16,203	20	24,330	28	28,70
St. Pierre	26	2,026	35	12,664	70	6,376	50	9,550	96	8,402	85	22,214
Portugal	4	442	4	1,871	2	3,199	2	1,676	6	3,641	6	3,517
Madeira	_		_		8	13,759	_	_	8	13,759	-	
Other Portugese Possessions	_	_	_	-	_	_	-	_	_	_] -	-
Spain	14	15,348	1	550	3	3,801	5	4,537	17	19,149	6	5,987
Canary Islands	٠ _	_	_	-	4	6,676	-	_	4	6,676	-	-
Italy	5	8,246	15	11,094	3	5,558	30	34,288	8.	13,804	45	45,38
China	14	30,584	23	54,973	18	48,233	3	4,246	32	78,817	26	59,211
Japan	18	52,222	_		8	16,062	3	5,863	26	68,284	.3	5,80
Hawaii	_	-	_	_	3	3,942	13	15,266	3	3,942	13	15,2%
United States	1,701	598,321	2,236	1,115,257	1,586	562,609	2,600	1,084,279	3,287	1,160,930	4,836	2,199,53
Cuba and Porto Rico	43	6,522	2	4,549	2	1,128	3	2,540	45	7,650	5	7,00
Mexico	_	_	-	_	4	5,657	4	5,256	4	5,657	4	5,2%
South America:		•00		,		0.100	3	0 100	24	9,365	3	2,103
Brazil	1	199	-		23	9,166	3	2,108	24	1,720		
Argentine Republic	-	F 000	-	0.714	2	1,720	10	11 001	5	8,367	13	14,343
Other	3	5,869	3	2,514	2	2,498	10	11,834	1,406	93,462	787	58,329
Sea Fisheries	892	54,130	343	23,236	514	39,332	444 3	35,163 2,928	1,406	7,134	3	2,92
"Sea"	2	3,198	-	-	4	3,936	6	· '	5	4,952	1	5,419
Other Foreign Countries	4	2,893	_	_	1	2,059	. "	5,419	L."	7,002	<u>. </u>	
Totals of British }	4,197	2,872,640	2,814	1,471,435	3,135	1,594,101	3,606	1,576,556	7,332	4,466,741	6,420	3,017,991
/ Wassala			7.011				6,741			1	3,752	
$ ext{Total} \left\{ egin{array}{l} ext{Vessels} \\ ext{Tons} \end{array} \right.$			7,011 4,075				0,657				4,732	

NUMBER and TONNAGE of BRITISH and FOREIGN VESSELS ENTERED and CLEARED by SEA (exclusive of RIVER and LAKE TRADE), from and to EACH COUNTRY, with CARGOES and in BALLAST, during the Year ended 30th June, 1901—continued.

		With O	ARGOES.			In Ba	LLAST.		WITH	Cargoes .	AND IN E	a Clast.
COUNTRIES FROM AND TO WHICH ENTERED AND CLEARED.	Bri	тієн.	For	eign.	Bri	rish.	For	eign.	Bri	tisn.	For	eign.
опельы.	Vessels.	Tons.	Vessels.	Tons.	V÷ssels.	Tons.	Vessels.	Tons.	Vessels.	Tons.	Vessels.	Tons.
						CLE	ARED.				•	
United Kingdom	931	1,836,666	488	128,797	29	15,395	10	11,912	960	1,852,061	498	440,709
British Possessions : "British Africa"	26	58,501	7	8,962	_	_	_	_	26	58,501	7	8,962
Australia	27	54,552	28	34,282	9	21,479	-		36	76,031	28	34,282
Newfoundland	644	176,561	77	107,420	. 95	24,760	53	5,284	739	201,321	130	112,704
West Indies	149	52,751	14	10,064	_	-	_		149	52,751	14	10,064
Guiana	1	99	1	957	-	-	_		1	95	1	957
Other	1	199	2	ს 92	-	_	-		1	199	2	692
Russia	_	_	2	1,551	-	-	-	_	-	-	2	1,551
Sweden and Norway	-		28	27,955	-		-	_	-	-	28	27,955
Gérmany	2	4,813	20	39,711	2	2,643	-		4	7,456	20	39,711
Holland	2	3,135	-	-	3	4,448	_	_	5	7,583	-	_
Belgium	37	80,691	3	3,846	-	-	-	_	37	80,691	3	3,846
France	15	22,199	34	29,175	-		1	1,919	15	22,199	35	31,094
St. Pierro	101	8,039	97	26,784	. 2	165	4	1,520	103	8,204	101	28,304
Portugal	6	852	4	2,638	· -	-	-	-	6	852	4	2,638
Madeira	4	737	1	166	-	_	_	-	4	737	1	166
OtherPortuguesePossessions	2	3,285	2	1,662	-	_	-	_	2	3,285	2	1,662
Spain	4	1,684	15	16,732	1	229	1	1,407	5	1,913	16	18,139
Carary Islands	-	-	-	_	-	_	-		-	-	-	-
Italy	2	170	4	2,199	-	_	-	_	2	170	4	2,199
China	9	28,922	12	21,727	22	63,128	12	30,690	31	87,050	24	52,417
Japan	17	47,094	-	_] -		_	-	17	47,094	-	-
Hawaii	3	4,095	6	8,352	-	_	-	-	3	4,095	6	8,352
United States	2,523	1,087,170	2,807	1,686,935	583	168,198	1,194	476,938	3,106	1,255,368	4,001	2,163,863
Cuba and Porto Rico	75	13,665	21	18,678	-	-	1	1,185	75	13,665	22	19,863
Mexico	-	_	ő	3,564	-	_	-	-	-	-	5	3,564
South America : Brazil	21	4,576	1	564	_	_	_	_	21	4,576	1	564
Argentine Republic	30	17,671	10	7,366	_	_	_	_	30	17,671	10	7,366
Other	8	3,661	13	12,586	1	1,407	_	_	9	5,071	13	12,586
Sea Fisheries	415	27,035	417	28,583	1,092	66,918	650	53,043	1,507	93,953	1,067	81,626
"Sea."		_	_		_	_	_	_	_	_	_	
Other Foreign Countries	3	1,934	11	7,984	-	_	-	_	3	1,934	11	7,964
TOTALS OF BRITISH }	5,058	3,535,760	4,130	2,539,902	1,839	368,770	1,926	583,898	6,897	3,904,530	6,056	3,123,800
(Vessels		(),188		1	;	3,765			1:	2,953	
TOTAL Tons		6,078	•				2,668				8,330	

No. 18.—NUMBER and TONNAGE of VESSELS ENTERED and CLEARED at the PRINCIPAL PORTS in each PROVINCE by SEA (exclusive of River and Lake Trade), with CARGOES and in BALLAST, during the Year ended 30th June 1901.

			ENT	ERED.					CLE	ARED.		
PRINCIPAL PORTS.	With	Cargoes.	In B	ALLAST.	T	OTAL.	With	CARGOES.	In B.	ALLAST.	Т	OTAL.
	Vessels.	Tons.	Vessels	Tons.	Vessels	Tons.	Vessels	Tons.	Vessels	Tons.	Vessels	Tons.
Quebec: Chicoutimi Gaspé Matane Montreal Paspebiae Quebec Rimouski River du Loup Sorel Three Rivers	-8 -324 14 196 - - 2 1	676 829,059 3,721 526,024 — 396 2,059	15 8 7 101 18 80 19 11 69	19,353 6,120 7,810 220,665 5,808 137,499 18,371 13,912 8,417 22,302	15 16 7 425 32 276 19 11 71	19,353 6,796 7,810 1,049,724 9,529 663,523 18,371 13,912 8,813 24,361	18 31 8 438 66 184 21 10 4 25	20,695 10,585 7,166 1,053,584 16,568 407,854 20,561 12,397 8,455 49,278	- - 6 - 6 - 1	6,467 7,790 ————————————————————————————————————	18 31 8 444 66 190 21 10 4 25	20,695 10,585 7,160 1,060,051 16,568 415,644 20,561 12,397 8,455 49,278
New Brunswick: Baie Verte Bathurst Campobello Chatham Dalhousie Harvey Moncton Newcastle North Head Richibucto Shediac St. Andrews St. John St. Stephen	5 271 16 2 1 1 9 104 5 3 233 736 19	1,436 8,773 11,412 939 1,924 1,267 1,267 2,579 1,794 11,901 448,535 2,045	22 14 2 249 62 53 5 86 16 52 63 8 15 227 927 82	13,011 15,500 2,908 18,671 55,981 36,051 4,232 40,308 10,353 50,374 7,268 3,852 8,009 7,610 219,692 8,963	22 14 7 520 78 55 6 86 25 52 167 13 460 1,663	13,011 15,500 4,344 27,444 67,393 36,990 6,156 40,308 11,620 50,374 20,910 6,431 9,803 19,511 668,227 11,008	25 17 34 51 82 39 15 135 21 62 56 19 252 1,274 8	14,563 17,877 23,099 2,744 71,391 25,271 10,566 53,817 12,647 51,745 3,802 7,065 10,223 7,347 447,645 114	57 	5,280 	25 17 34 108 82 39 16 135 62 165 16 19 464 1,465 97	14,553 17,577 23,099 8,024 71,391 25,271 11,264 53,817 12,647 51,745 20,672 7,065 10,233 17,409 478,613 10,835
Nova Scotia: Annapolis Baddeck Bear River Bridgowater Canso Choverie Halifax Tlantsport Liscombe Liverpool Lockeport Louisburg Lunenburg North Sydney Parrsboro' Pictou Port Gilbert Hawkesbury Mulgrave Pubnico Pubnico Sydney Tusket Wedge Weymouth Windsor Yarmouth	22 6 22 7 6 8 856 ———————————————————————————————	2,808 577 2,928 854 97 1,410 706,300 — 12,932 4,703 30,593 21,216 62,940 410 12,979 3,114 73,019 7,899 17,540 — 11,800 151,976 1,201 1,731 2,502 226,390	9 14 22 485 42 104 35 48 30 72 27 16 27 18 33 146 172 6 60 202	2,726 3,897 13,839 46,916 16,208 100,795 12,052 7,190 2,059 112 321,244 732 140,532 31,640 3,687 1,537 	31 636 29 491 500 960 35 48 185 86 292 208 719 47 159 18 33 296 265 22 21 77	5,584 577 6,825 14,693 47,823 17,618 807,095 12,052 7,190 14,991 4,815 351,837 21,948 202,572 32,050 16,666 4,651 4,651 4,651 4,651 10,772 17,540 14,267 5,320 24,323 866,307 6,032 3,271 36,259 252,629	45 26 42 45 54 1,029 6 9 169 94 246 332 7 70 14 86 233 22 26 233 22 130 107 27 36 111	13,290 6,533 7,545 15,686 544 9,298 788,151 4,936 6,453 13,514 6,576 81,185 38,844 13,469 3,844 39,164 7,576 9,656 16,210 8,763 16,7052 16,924 6,837 54,088 232,093	1 456 1 33 23 8 15 183 280 25 21 159 4 282	79 42,775 42 779 42,775 42 82,287 5,359 2,934 1,241 1,688 16,623 69,304 1,095 10,992 7,552 10,992 11,973	45 262 46 461 55 1,062 29 47 184 264 229 612 70 14 36 107 51 222 289 111 27 36 111 27 36	13,290 6,535 7,545 15,765 43,319 9,340 820,438 10,295 9,387 14,755 5,913 419,266 23,194 150,489 38,824 19,469 3,844 9,700 10,751 16,210 6,837 164,694 6,837 164,698 251,066
British Columbia: Chemainus Comox Ladysmith Nannimo New Westminster Port Simpson Stickeen Vancouver Victoria	38 3 13 31 108 - 9 321 1,081	48,299 3,219 14,493 52,608 5,758 	248 168 47 100 28 45 	151,998 166,844 42,420 165,150 6,973 18,844 ——————————————————————————————————	286 171 60 181 136 45 9 596 1,441	195,297 170,063 56,913 217,758 12,726 18,844 3,384 458,578 991,756	229 192 58 146 27 — 415 693	206,163 180,217 58,297 221,707 7,827 — 419,416 462,502	94 8 8 4 120 35 9 187 758	9,312 4,668 659 781 5,905 14,636 3,384 71,548 515,738	323 200 66 150 147 85. 9 602 1,451	215,475 184,885 58,956 222,488 13,732 14,636 3,384 490,964 978,240
Prince Edward Island: Charlottetown Souris Summerside	58 3 1	57,021 723 120	11 37 3	4,011 -1,904- 853	69 40 4	61,032 2,627 973	76 19 12	72,336 1,476 4,832	20 	30 671 —	78 39 12	72,366 2,147 4,832
TOTAL OF ALL }	7,011	4,344,075	6,741	3,170,657	13,752	7,514,732	9,188	6,075,662	3,765	952,668	12,953	7,028,330

No. 19.—NUMBER and TONNAGE of CANADIAN and UNITED STATES VESSELS trading on the RIVERS and LAKES between CANADA and the UNITED STATES (exclusive of FERRIAGE), which ENTERED and CLEARED at ports in the DOMINION of CANADA, during the Year ended 30th June 1901.

				ENTE	RED.							OLEAT	RED.			
NATION- ALITY.	ONT	ARIO.	Qui	BBEC.	BRIT COLU AI YUK	MBIA VD ON.	FOR	TAL THE INION.	Ont	ARIO.	QUE	BEC,	BRIT COLU AN YUE (a	MBIA D ON.	FOR	TAL THE INION,
	Vessols.	Tons.	Vessels.	Tons.	V Gasels.	Tons.	Vessels.	Tons.	Vessels.	Tons.	Vessels.	Tons.	Vessels.	Tons.	Vessels.	Tons.
Canadian : Sailing	1,384	296,196	340 169	116,148 49,797	- 8	- 3,101	1,724 8,649	412,344	1,429	425,712	·: 308	104,758	-		1,737	530,470
Steam	9,856	3,420,332	509	105,945	8	3,101	10,373	3,077,034	8,018 9,445	2,791,941 8,217,653	471	46,665 151,423	12	4,497	9,928	2,843,103 3,373,573
Crited States:								====								
Sailing Steam	1,610 7,259	350,646 1,697,243	1,416	149,017 12,582	16 34	6,085 15,624	5,042 7,399	505,748 1,725,449	1,638 7,312	442,732 1,781,342	1,279	135,415	16 34	7,084 15,064	2,033 7,452	585,231 1,807,367
TOTAL	8,869	2,047,880	1,522	101,599	50	21,702	10,441	2,231,197	8,950	2,224,074	1,385	148,376	50	22,148	10,385	2,392,598
TOTAL: Salling Steam	2,991 15,731	640,812 4,721,379	1,756 275	265,165 62,379	16 42	6,085 18,725	4,766 10,048	918,092 4,802,483	3,067 15,328	868,444 4,573,283	1,587 269	240,173 57,626	16 48	7,084 19,561	4,670 15,813	1,115,701 4,650,470
TOTAL	18,725	5,368,221	2,031	337,541	58	24,810	20,814	5.720,575	18,595	5,441,727	1,856	297,799	62	26,645	20,313	5,766,171

(a) Two Canadian steam vessels with a tonnage of 1,002 entered and cleared at Rossland, British Columbia; the remainder entered and cleared at Arron, Yukon.

10. 20.—Number and Tonnage of Sailing and Steam Vessels Built in the various Provinces during the Year ended 30th June 1901.

						Sai	LING.	ST	елм.	То	TAL.
	Pro	VINCE.				No.	Tons,	No.	Tons,	No.	Tons.
Ontario			,		•••	 1	76	41	1,695	42	1,771
Quebeo				•••		 21	1,477	15	2,420	36	3,897
Nova Scotia						 99	9,611	4	78	103	9,689
New Brunswick		•••		• • •	•••	 21	1,175	4	85	25	1,260
British Columbia		•••		•••		 10	1,022	19	4,011	29	5,033
Manitoba	•••		• • •		•••	 	-	-	-	-	_
Prince Edward Island						 4	302	1	4	5	306
TOTAL						 156	13,663	84	8,293	210	21,956

11811-1

No. 21.—Number and Tonnage of Sailing and Steam Vessels on the Registers in the various Provinces on the 31st December 1900.

					s	TEAM.	SAILING	and Steam.
PRO	VIN	OE.			No.	Gross Tonnage.	No.	Net Tonnage.
Ontario					1,064	111,083	1,610	141,112
Quebec	•••				330	83,530	1,247	138,133
Nova Scotia					155	18,243	2,121	226,817
New Brunswick				• • •	122	10,247	927	78,708
British Columbia	•••	•••			314	56,234	515	51,095
Manitoba	٠.,	•••			84	6,146	128	7,147
Prince Edward Isla	nd				21	3,066	176.	14,251
Yukon District					11	3,647	11	2,268
TOTAL			•••		2,101	293,096	6,735	659,534

No. 22.—Total Value of the Imports and Exports of Merchandise and of Bullion and Specie (distinguishing Imports for Home Consumption and Exports of Domestic Produce) into and from the various Provinces, in each of the Years ended 30th June 1899, 1900, and 1901.

YEARS ENDED 30TH JUNZ.		(exc	IMPO luding Inter-l		ndo).	EXPORTS (excluding Inter-Provincial Trade).				
		Merchandise.	Bullion and Specie.	Total.	Total Entered for Home Consumption.	Merchandise.	Bullion and Specie. (a)	Тотај.	Total Exports of Produce of the Dominion.	
					ONT	rario.				
1899 1900 1901		\$ 59,443,496 69,754,499 Not s	\$ 864,561 1,504,045 tated.	\$ 60,308,057 71,258,544 73,490,379	\$ 60,204,694 70,221,464 73,047,975	\$ 48,045,543 55,958,272 Not s	\$ 92,869 158,484 tated.	\$ 48,137,912 56,116,756 36,490,028	\$ 47,102,850 55,027,311 Not stated.	
			QUEBEO.							
1899 1900 1901	•••	68,481,564 72,896,912 Not s	3,749,175 6,611,710 tated.	72,230,739 79,508,622 76,716,290	64,085,651 72,313,856 68,422,416	66,994,835 69,465,542 Not s	8,316,736 7,326,126 tated.	70,311,571 76,791,668 93,510,609	51,588,842 57,357,925 Not stated.	
			NOVA SCOTIA.							
1899 1900 1901	•••	7,384,320 10,568,248 Not a	40,820 78,468 tated,	7,425,140 10,646,716 12,146,882	7,191,191 10,869,949 12,041,185	11,070,290 12,205,545 Not a	409,830 403,428 stated.	11,480,120 12,608,973 12,720,343	11,261,241 12,415,605 Not stated.	
		NEW BRUNSWICK.								
1899 1900 1901	•••	5,440,728 6,658,709 Not	5,000 stated.	5,440,733 6,673,709 6,741,848	5,408,930 6,580,895 6,704,258	10,470,567 14,092,005 Not	21,762 78,501 stated.	10,492,329 14,165,506 14,886,454	10,456,395 14,123,724 Not stated.	

⁽a) Exclusive of "Gold-bearing Quartz, Dust, Nuggets, &c.," and of "Metallic Silver contained in ore, concentrates, &c.," included with Merchandisc.



TOTAL VALUE of the IMPORTS and EXPORTS of MERCHANDISE and of BULLION and SPECIE (distinguishing IMPORTS for HOME CONSUMPTION and EXPORTS of DOMESTIC PRODUCE) into and from the VARIOUS PROVINCES, in each of the Years ended 30th June 1899, 1900, and 1901—continued.

	YHARS ENDED 30TH JUNE.		(excl	IMPG luding Inter-I		ndo).	EXPORTS (excluding Inter-Provincial Trade).			
			Merchandise.	Bullion and Specie.	Total.	Total Entered for Home Consumption.	Merchandise.	Bullion and Specie. (a)	Total.	Total Exports of Produce of the Dominion.
					,	BRĻTISH	COLUMBIA.			
	1899 1900 1901		\$ 8,651,775 10,528,275 Not st	\$ 35,446 37,257 rated.	\$ 8,687,221 10,560,532 11,137,438	8,447,432 10,332,819 10,805,794	\$ ` 14,573,704 17,156,281 Not s	\$ 175,328 695,531 tated.	\$ 14,749,032 17,851,812 21,648,191	\$ 14,390,186 17,459,922 Not stated.
		,				PRINCE EDV	WARD ISLAND.			
, , , , ,	1899 1900 1901	•••	465,243 502,565 Not st	tated.	465,243 502,565 526,617	473,602 506,374 543,130	1,289,659 1,349,529 Not s	tated.	1,289,659 1,349,529 681,403	1,286,989 1,347,446 Not stated.
						MAN	ІТОВА.			
	1899 1900 1901		5,680,615 • 6,640,906 Not at	15,100 50,958 tated.	5,695,715 6,691,864 5,396,189	5,724,116 6,699,144 5,438,874	2,092,988 3,568,675 Not s		2,092,988 3,568,675 1,084,992	2,036,730 3,504,050 Not stated.
				•		YUF	CON.			
	1899 1900 1901		1,651,427 2,678,121 Not st	tated.	1,651,429 2,678,121 2,828,633	1,651,429 2,671,540 2,791,287	9,095,954 Not s		9,095,954 13,914,676	(b) Not stated.
				i	N	ORTH WEST	TERRITOR	IES.		·
	1899 1900 1901	•••	860,006 1,101,840 Not si	25 tated.	860,031 1,101,840 1,486,249	861,548 1,108,281 1,448,069	343,294 345,850 Not s	tated.	313,294 345,850 1,520,936	339,304 (b) 9,406,386 Not stated.
1		,	TOTAL (excluding Inter-Provincial Trade).							
	1899 1900 1901	\$ # \$ # \$ # \$ # \$ # \$ # \$ # \$ # \$ # \$ #	158,059,174 32,477,918 181,325,075 37,258,577 186,878,231 38,399,637	4,705,134 966,808 8,297,438 1,704,953 8,537,294 726,841	162,764,308 33,444,721 189,622,513 38,963,530 190,415,525 39,126,478	154,051,593 31,654,437 180,804,316 37,151,572 181,237,988 37,240,682	154,880,880 31,824,838 183,237,653 37,651,578 194,509,297 39,967,664	4,016,025 825,211 8,657,070 1,778,850 1,978,335 406,507	158,896,905 32,650,049 191,894,723 39,430,423 196,487,632 40,874,171	138,462,037 28,451,103 170,642,369 35,068,500 177,431,386 36,458,504

11541---]

Note.—Conversions into sterling have been made at the rate of \$4.863 to the £.

(a) Exclusive of "Gold-bearing Quartz, Dust, Nuggets, &c.," and of "Metallic Silver contained in ore, concentrates, &c.," included with Merchandise.

(b) The value of the exports of produce of the Dominion from the Yukon District is included with the figures given for the North West Territories.

No. 23.—TOTAL VALUE of IMPORTS, IMPORTS for HOME CONSUMPTION, and EXPORTS (including Bullion and Specie) from and to each Country, distinguishing the Exports of Domestic and other Produce during the Year ended 30th June 1901.

		IMPORTS FOR	Exports.			
Countries.	Total Imports.	HOME CONSUMPTION.	HOME Produce of		Total.	
United Kingdom	\$ 43,164,297	\$ 43,018,164	\$ 92,857,525	\$ 12,471,431	\$ 105,328,956	
British Possessions: Africa	90,695 1,374,776 38,547 164,416 625,610 1,280,798 125,682 2,952	90,687 1,370,860 42,181 426,467 625,668 1,198,868 77,387 2,722	1,085,033 23,606 41,693 2,297,521 2,142,877 1,898,262 370,063 31,517	1,932 56 656 13,884 117,622 26,785 2,694	1,086,965 23,662 42,349 2,311,405 2,260,499 1,925,047 372,757 31,517	
Total British Possessions	3,703,476	3,834,740	7,890,572	163,629	8,054,201	
Russia Sweden and Norway Denmark Denmark Dauish West Indies Germany Holland Untch East Indies "West Indies Belgium Franco Fronch Possessions in Africa St. Pierre French West Indies Portugal Cape de Verde Islands Spain Spain Spain Spain Hossessions in Africa Italy Switzerland Austria-Hungary Greece Turkey Persia China Japan Philippine Islands Hayti and San Domingo Mexico Cuba Croto Rico Central American States Republic of Colombia Venezuela Peru Chile Brazil Uruguay Argentine Republic Other Foreign Countries	61,570 58,682 11,367 1,878 6,679,264 239,995 324,797 121 23,788,919 5,503,405 69,778 61,23 100,775 ———————————————————————————————————	55,569 58,342 11,325 2,383 7,021,405 797,462 147,259 3,828,450 5,338,021 69,650 4,916 96,304 742,539 327,361 602,658 226,237 155,662 163,366 18,034 830,917 1,619,103 10,635 7,210 110,485,008 331,122 269,351 110,485,008 291,022 947,555 60,309 291,022 347,555 62,600 263,358	45,681 45,500 55,902 9,618 1,374,716 186,932 10,336 1,728,484 1,436,628 28,236 212,094 32,641 85,375 24,362 155,229 32,975 315,063 4,025 1,045 1	70 766,836 446 422 1,077,658 144,703 15,100 2° 125 - 107 56 - 5,692 750 2,648 1,611 4,398,557 2,431 2,063 385 765 47 - 653 653	45,681 45,500 55,902 9,688 2,141,552 187,378 — 10,758 2,806,142 1,581,331 28,236 227,194 32,641 32,641 32,641 32,641 32,975 316,063 1,101 — 510,886 188,693 20,740 24,862 24,862 1,551,364 32,975 316,063 1,101 — 4,025 — 510,886 188,693 20,740 24,845 72,882,230 47,476 72,498 33,327 25,900 1,018 32,934 208,067 572,361 23,551 23,551 279,660	
TOTAL { \$	190,415,525 39,126,478	31,937 	9,945 177,431,386 36,458,504	19,056,246 3,915,667	9,957 196,487,632 40,374,171	

Note.—Conversions into sterling have been made at the rate of \$4.86 $\frac{2}{3}$ to the £..

No. 24.—TOTAL VALUE of MERCHANDISE (including BULLION and SPECIE) IMPORTED for HOME CONSUMPTION from the UNITED KINGDOM, BRITISH POSSESSIONS, and FOREIGN COUNTRIES, during the Year ended 30th June 1901, distinguishing DUTIABLE GOODS entered under the General, and under the Preferential Tariffs.

		IMPORTS FOR HOME CONSUMPTION,					
Countries.		Dutiabi	LE Goods.				
OUUNINIS,		General Tariff.	British Preferential Tariff. (a)	FREE Goods.	Total.		
United Kingdom British Possessions Foreign Countries		\$ 5,795,938 148,186 72,522,700	\$ 25,905,721 1,597,216	\$ 11,316,510 2,089,338 61,862,384	\$ 43,018,164 3,834,740 134,385,084		
TOTAL	{ £ }	78,466,819 16,123,319	27,502,937 5.651,288	75,268,232 15,466,075	181,237,988 37,240,682		

Note.—Conversions into sterling have been made at the rate of \$4.862 to the £.

(a) The British Preferential Tariff came into force on August 1st, 1898, and entitled goods, the produce or manufacture of the United Kingdom and of certain British Possessions, to be imported into the Dominion at a reduced rate of duty. See Note (a), Table No. 28, page 476.

No. 25.—TOTAL VALUE of EXPORTS of VARIOUS CLASSES of GOODS to the UNITED KINGDOM, the UNITED STATES, and to other COUNTRIES during the Year ended 30th June 1901.

		Total Ex	PORTS TO	
	UNITED KINGDOM.	United States.	OTHER COUNTRIES.	Total.
Products of the Mines	\$82,274 3,113,376 15,912,474 49,686,767 28,840,253 6,859,123 34,689	\$ 38,501,207 4,230,538 12,205,764 5,613,606 3,210,827 6,350,619 289,439	\$ 1,147,835 3,387,090 2,157,942 993,909 6,616,972 4,541,762 27,838	\$ 40,531,314 10,730,999 30,276,180 56,299,282 38,568,052 17,751,504 351,966
TOTAL	105,328,956 —	70,406,995 1,975,235 No estim	18,773,346 3,100 ate made.	194,509,297 1,978,335
GRAND TOTAL \ \$	105,328,956 21,642,936	72,382,230 14,873,061	18,776,446 3 858,174	196,487,692 40,374,171

Note.—Conversions into sterling have been made at the rate of \$4.863 to the £.

No. 26.—QUANTITIES and VALUE of PRINCIPAL ARTICLES (including BULLION and SPECIE) IMPORTED from VARIOUS COUNTRIES during the Year ended 30th June 1901.

ARTICLES, AND COUNTRIES WHENGE IMPORTED.	Quantities.	Value.	Artioles, and Countries whence Imported.	Quantities.	Value.
Agricultural Implements (See "Tools and Implements").			Bacon and Hams, Shoulders and Sides: United States Other Foreign Countries	<i>Lbs.</i> 6,474,847 1,167	\$ 726,004 221
Aniline and Coal - tar	Lbs.	8	Total	6,476,014	726,225
United Kingdom Germany France United States Other Foreign Countries	61,411 341,513 63,464 347,599 37,981	16,690 116,167 16,368 116,004 14,653	Beer, Ale and Porter: United Kingdom United States Other Foreign Countries	Galls. 149,504 238,472 641	114,387 93,063 548
Total	851,968	279,882	Total	388,617	207,998
11511—1		210,002	Total	388,017	

QUANTITIES and VALUE of PRINCIPAL ARTICLES (including BULLION and SPECIE) IMPORTED from VARIOUS COUNTRIES during the Year ended 30th June 1901—continued.

Hom various	COUNTRIOO	during one i	ear ended both buile 1:	701 0010011011	
ARTIOLES, AND COUNTRIES WHENCE IMPORTED.	Quantities.	Value.	ARTICLES, AND COUNTRIES WHENCE IMPORTED.	Quantities.	Value.
Bioycles and Trioycles (including parts thereof): United Kingdom British West Indies France United States Total	-	\$ 8,660 25 314 357,134 366,133	Carpets, &c.—cont. All other kinds (a) (See also "Oil Cloth"): United Kingdom German Japan United States Other Foreign Countries	- - - -	\$ 350,601 6,372 4,979 45,066 28,674 10,299
Books: United Kingdom British Possessions Germany France United States Other Foreign Countries Total	-	302,212 2,026 15,972 83,454 825,364 6,938 1,235,966	Cement, Portland: United Kingdom Germany Belgium United States		226,776 69,922 142,930 217,683
Boots and Shoes of Leather: United Kingdom United States Other Foreign Countries	=======================================	18,694 619,996 4,100	Other Foreign Countries Total Cheese :	8,425 1,614,666	3,233 660,544
. Total		642,790	United States Other Countries	Lbs. 5,515,447 66,217	599,015 11,112
Brass (See "Metals").			Total	5,581,664	610,127
Brimstone and Sulphur, crude (roll or flour): United Kingdom Spain Italy United States Total	£0s. 8,796,746 162,400 6,113,763 1,771,606 6,972,136 23,816,651	119,276 1,826 56,677 20,180 72,649	Clocks (see "Watches"). Coal and Coal Dust: Anthracite: United Kingdom United States Total	Tons (2,000 lbs.) 13,442 1,919,841 1,933,283	52,544 7,871,406 7,923,950
Broom Corn (b): United States Other Foreign Countries Total		209,140 2,597 212,037	All other kinds: United Kingdom Australasia United States	Tims (2,000 lbs.) 47,436 98 3,050,157	106,263 316 5,449,674
Brooms, Brushes and Whisks: United Kingdom Germany France United States Other Foreign Countries	= = =	16,070 26,678 67,972 79,462 4,656	Total Total Coal of all kinds	3,097,691 	5,556,253 13,480,203
Total	-	194,833			
Butter: United Kingdom Australia United States Total	Lbs. 12,432 24,640 1,408,555	3,742 4,580 327,310 395,682	Coke : United Kingdom United States Total	7bns (2,000 lbs.) 43 308,743 308,786	223 679,915 680,198
Carpets, Rugs, &c. Brussels (Woollen): United Kingdom Foreign Countries	Yds. 645,689 5,889	406,145 4,702,	Cocoa and Chocolate, and Preparations thereof- (including Cocoa Paste and Cocoa Butter)		
Total Tapestry (Wosllen): United Kingdom Foreign Countries	951,578 Yds. 1,388,766 21,717	410,847 460,679 9,181	Croca beans, not roasted, crushed, or ground: United Kingdom British Possessions Germany Holland United States	Lhs. 99,784 506,637 2,594 116,507 294,333	20,518 69,101 521 23,849 49,227
Total	1,410,483	469,860	Total	1,019,855	163,216
(a) Including Door and (35.4	177	Toogs and Strom Corneting Ru	- Mate and M	atting

⁽a) Including Door and Carriage Mats, and Hemp, Jute, Cocoa, and Straw Carpeting, Rugs, Mats and Matting.
(b) The Sorghum dora, which is cultivated for its brush to make brooms. The grain of the panieles is used as poultry-food.



QUANTITIES and VALUE of PRINCIPAL ARTICLES (including BULLION and SPECIE) IMPORTED from VARIOUS COUNTRIES during the Year ended 30th June 1901—continued.

ARTICLES, AND COUNTRIES WHENCE IMPORTED.	Quantities.	Value.	ARTICLES, AND COUNTRIES WHENCE IMPORTED.	Quantities.	Value.
Cocoa and Chocolate, &c. —cont. All other kinds: United Kingdom Germany Holland France United States Other Foreign Countries	Lbs. 579,677 113,744 44,824 25,354 483,923 10,242	\$ 102,336 25,123 15,916 6,043 123,356 2,427 275,201	Cotton and Manufactures thereof—cont. Embroideries, White: United Kingdom	= = = = = = = = = = = = = = = = = = = =	\$ 58,950 17,425 20,119 202,177 10,369 7,433 316,473
Coffee, Green: United Kingdom British East Indies Other British Possessions Dutch Possessions Arabia United States Central American States Venezuela Brazil	Lbs. 584,895 102,962 106,470 100,097 88,992 466,324 318,505 645,284 1,363,999	79,458 12,682 11,733 13,776 13,716 54,520 29,338 60,133 114,089	Handkerchiefs: United Kingdom Switzerland Other Countries Total	= -	176,675 16,921 7,001 200,597
Other Foreign Countries Total All other kinds, including	122,370 3,850,838	15,998	Piece Goods (including Vel- reteens and Cotton Velvets, Jeans, and Coluved and Uncoloured Fabrics): United Kingdom Gormany France Switzerland		3,603,457 70,949 86,148 25,425
Chicory, Extracts, Imitations, Substitutes, and Coffee condensed with Milk: United Kingdom United States Other Foreign Countries		5,087 82,878 367	Other Countries Total	=	917,056 3,438 4,706,473
Total Total, Coffèe, &c	•	88,332 493,775	Hosiory, Shirts, Drawers, Shawls, Clothing (except Cotton Collars and Cuffs): United Kingdom Germany France	=======================================	231,115 96,854 6,185
Copper (see "Metals").			United States Other Countries Total	=	292,691 9,238 636,183
Cotton and Manufactures thereof: Raw (including Cotton Wood): United Kingdom United States Other Foreign Countries Total	Lbs. 197,205 48,763,489 104,265 49,064,959	28,916 4,731,812 13,265 4,773,993	Cuffs and Collars of Cotton, Linen, Xylo- nito, Xyolite, or Cellu- loid: United Kingdom Germany Austria-Hungary United States Other Foreign Countries	=	25,344 26,916 10,315 25,087 1,238 88,900
Wasta: United Kingdom United States Other Foreign Countries	1,bs. 689,505 4,247,210 2,805	16,461 250,918 57	Curtains and Shams when made up, Trimmed or Untrimmed:		
Yarus: United Kingdom Germany United States	4,939,020	267,431 211,067 5,745 68,163	United Kingdom France Switzerland United States Other Countries Total		301,598 30,138 40,113 55,437 5,519 435,805
Sewing and Crochet Thread: United Kingdom Belgium United States Other Foreign Countries	=======================================	284,975 516,222 12,755 125,075 4.823	Cutlery (excluding Knife Blades in the Rough): United Kingdom Germany United States Other Foreign Countries	=======================================	288,353 122,443 68,319 4,384
i		-	Total	1	483,499

QUANTITIES and VALUE of PRINCIPAL ARTICLES (including BULLION and SPECIE) IMPORTED from VARIOUS COUNTRIES during the Year ended 30th June 1901—continued.

Articles, and Countries whence Imported.	Quantities.	Value.	ARTIOLES, AND COUNTRIES WHENCE IMPORTED.	Quantities.	Value.
Cutlery—cont. Knife Blades and Forks in the Rough: United Kingdom United States Total	 	\$ 682 200 882	Fancy Goods: Braids, Bracelets, Cords, Fringes, Tassels, &c.: United Kingdom Germany France United States Other Foreign Countries	= = = = = = = = = = = = = = = = = = = =	\$ 128,438 110,034 43,192 105,069 5,397
Diamonds, Unset: (a) United Kingdom Holland Belgium United States	=	382,498 135,112 49,027 38,896	Total Feathers, Fancy:		392,130
Other Foreign Countries Total		6,445 611,978	United Kingdom Germany France United States Other Foreign Countries	=	136,630 6,546 32,194 43,005 547
Earthen and China Ware (except Drain Tiles and Pipes): United Kingdom Germany France	-	702,086 178,396 54,671	Total		218,922
Japan United States Other Countries		25,023 1£2,369 16,513 1,139,058	Flowers, Artificial: United Kingdom France United States Other Countries	<u>-</u>	56,190 20,965 58,676 5,203
			Total	-	141,039
Drain Tiles and Pipes: United Kingdom Australia United States Total	1	9,489 23 46,594 56,106	Laces, Lace Collars and similar goods, Lace Nets, and Nottings: United Kingdom Germany	=	534,463 70,792
Eggs: Hong Kong China United States	Doz. 4,670 11,433 937,772	277 777 193,468	France		135,584 12,471 11,051 31,982 1,154 797,497
Total	953,875	194,522			
Electric Apparatus (b): United Kingdom United States Other Countries		8,480 952,298 7,041	Toys and Dolls: United Kingdom Germany France United States Other Countries	= = = =	10,470 135,788 11,218 69,161 3,732
Total		967,819	Total '		230,369
Electro - plated Ware and Silver Ware: United Kingdom France United States Other Foreign Countries		60,747 18,807 231,577 11,860	Fire Brick and Clay and Stove Linings: United Kingdom Germany United States Other Fereign Countries	- - - -	68,462 17,829 443,937 594
Total		322,491	Total	<u>-</u>	530,822
Extract of Logwood, Fustic, Oak, Oak Bark, and Quebracho: United Kingdom British West Indies United States Other Foreign Countries	<i>Lbs.</i> 918,425 129,284 4,894,344 29,689	47,541 8,760 151,550 1,784	Fish: Cod, Haddwck, Ling, and Pollock: Fresh: United Kingdom Newfoundland United States	Lbs. 3,659 21,578 857,897	109 1,994 82,209.
Total	5,471,742	209,585	Total	883,134	34,312

⁽a) Including diamond dust, or bort, and black diamonds for borers.
(b) Including telephones and telegraphic instruments, and galvanic batteries.

457

QUANTITIES and VALUE of PRINCIPAL ARTICLES (including Bullion and Specie) Imported from Various Countries during the Year ended 30th June 1901—continued.

ARTIOLES, AND COUNTRIES WHENCE IMPORTED.	Quantities.	Value.	ÅRTIOLES, AND COUNTRIES WHENCE IMPORTED.	Quantities.	Value.
Fish—cont. Salted, Smoked and Piokled: Newfoundland United States Other Countries Total	Lbs. 2,711,200 122,452 99,657 2,938,309	\$ 84,921 7,148 3,613 95,682	Fruit—cont. Dried—cont. Dates, Figs, and Prunes: United Kingdom France Portugal Turkey Persin	=	\$ 25,193 16,127 19,236 33,181 17,121
Herrings: Fresh: Newfoundland Foreign Countries	<i>Lbs.</i> 2,689,330 32,141	26,962 1,159	United States Other Foreign Countries Total		146,642 12,870 270,370
Total	2,721,471	28,121	Raisins :	Lbs.	
Pickled, Smoked and Salted: United Kingdom Newfoundland Other Countries	Lbs. 23,402 7,839,141 117,389	1,485 102,370 6,062	United Kingdom Spain Turkey United States Other Foreign Countries	510,708 8,833,478 334,536 3,435,825 17,116	24,949 467,313 28,474 232,295 767
Total	7,979,932	109,917	Total	13,131,663	753,798
Oysters: Shelled in bulk: United States	Gallons. 166,096	183,686	Furniture (including parts): United Kingdom France United States		21,263 9,641 402,396
All other kinds: United Kingdom United States	=	305 58,398	Other Countries Total		10,906
Total	_	58,703	Then China		
Flour and Meal: Wheat Flour: United States Other Countries Total	Barrels. 49,252 151 49,403	155,500 509 156,009	Fur Skins: Undressed (including the Produce of Marine Animals): United Kingdom	=	275,899 18,322 11,167 20,023
Indian or Corn Meal: United States	Barrels, 27,219	57,684	Germany Algeria United States Other Foreign Countries Total	= = = = = = = = = = = = = = = = = = = =	232,020 21,901 809,129 10,464 1,898,925
Fruit: Green: Bananas: United States Other Countries Total	Bunches. 479,368 2,256 (a) 581,624	578,239 1,240 579,479	Dressed (wholly or partially): United Kingdom Russia Gormany Bolgium	=	348,499 16,713 277,747 15,245
Oranges, Lemons, and			France United States	= .	15,245 125,615 102,855
Limes: United Kingdom British West Indies Italy United States Other Countries	= =	181,895 83,548 871,219 594,852 14,349	Total		2,550 889,224
Total	_	1,145,363	Glass and Glassware: Bottles, Flasks, Tableware and Lamp Chimneys,		
Dried: Currants: United Kingdom Spain Greece United States Other Foreign Countries	168,816 1,918,590 849,526	8,670 9,702 132,450 65,553 2,697	Shades, and Globes: United Kingdom Germany France Austria-Hungary United States Other Countries	= = = = = = = = = = = = = = = = = = = =	33,920 151,683 13,102 30,392 394,190 12,345
Total	3,121,722	219,072	Total	_	635,632

11541--1

(a) Sic in original.

P 5

QUANTITIES and VALUE of PRINCIPAL ARTICLES (including BULLION and SPECIE) IMPORTED from VARIOUS COUNTRIES during the Year ended 30th June 1901—continued.

Articles, and Countries whence Imported.	Quantities.	Value.	ARTICLES, AND COUNTRIES WHENCE IMPORTED.	Quantities.	Value.
Glass and Glassware— cont. Common Window Glass: (a) United Kingdom Germany Belgium France United States	Sq. Feet. 5,080,426 366,715 10,453,486 247,820 410,367	\$ 155,884 10,443 272,824 8,715 20,453	Grain · Barley : United Kingdom United States Total	Bushels. 246 66,276 66,522	\$ 451 32,346 32,797
Total	16,558,814	468,319	Indian Corn: United States Other Foreign Countries	Bushels. 14,773,564 668	3,647,735
Plate Glass (except bent): United Kingdom Germany Belgium France	Sq. Feet. 517,125 35,670 245,783 38,104	123,818 7,302 57,959 9,700	Ţotal	14,774,232	6,648,081
United States Total	923,278	205,414	Oats: United Kingdom Australasia United States	Bushels. 73 307 2,522,712	65 133 946,313
Silvered Glass and German Looking Glass (thin			Ţotal ;	2,523,092	946,511
plate), unsilvered, &c.: United Kingdom Germany France United States Other Foreign Countries	- - - -	9,962 72,547 9,806 18,217 2,823	Rice (including Paddy): United Kingdom British East Indies Hong Kong China Japan Other Foreign Countries	Lbs. 5,661,991 10,984,224 30,174 8,450,839 4,706,374 264,660	123,121 1 1 8,601 887 127,675 116,290 8,993
		110,000	Total	30,048,262	495,567
All other kinds of Glass and Glassware: (b) United Kingdom Germany Austria-Hungary United States Other Foreign Countries	11111	27,888 15,450 10,665 67,951 10,489	Ryc: United States	Bushels. 557,022	310,160
Total		132,443	Wheat: Turkey United States	Bushels. 1 8,416,579	1 270 212
Total, Glass and } Glassware	_	1,555,163	Total	8,416,580	6,370,313
Gloves and Mitts of all kinds: United Kingdom Germany France Austria-Hungary	=	213,989 192,339 203,258 49,440	Grease of all kinds: United States Other Countries Total		368,774 16,249 385,023
United States Other Foreign Countries Total	=	38,913 4,808 702,747	Hardware,viz.,Builders', Cabinetmakers', Up- holsterers', Harness- makers',and Saddlers'		
Glue, yowdered, sheet, and liquid: United Kingdom Germany Franco United States Other Foreign Countries	=======================================	25,382 59,695 22,144 80,017 1,009	(including Curry Combs, Horse Boots, Carriage Hardware, &c.): United Kingdom United States Other Countries Total	= -	39,016 501,983 1,282 542,281
. Total Glycerine :		188,247	Hats, Caps, and Bonnets (excluding Fur Caps): United Kingdom France United States		864,860 17,710 728,320
United Kingdom					

⁽a) Including plain, coloured, opaque, stained, tinted, or muffled glass.
(b) Including bont plate glass, not separately distinguished. The value of glass bulbs for electric lights (§29,759) is included with the figures shown for "Electric Apparatus."

- 11

QUANTITIES and VALUE of PRINCIPAL ARTICLES (including Bullion and Specie, Imported from various Countries during the Year ended 30th June 1901—continued.

ARTICLES, AND COUNTRIES WHENCE IMPORTED.	Quantities.	Value.	ARTICLES, AND COUNTRIES WHENCE IMPORTED.	Quantities.	Value.
Hats, Caps, and Bonnets —cont. Caps, Hats, Muffs, Tippets, fr., of Fur: United Kingdom United States Other Countries Total	<u>-</u> -	\$ 45,288 47,096 5,530 97,914	Iron and Steel: Pig Iron and Iron or Steel Ingots, Slabs, Blooms, Loops, Jo.: (d) United Kingdom Germany Belgium United States Total	Tons (2,000 lbs.) 6,136 1,319 274 40,258	\$ 106,267 23,272 4,638 616,718 750,895
Hemp, undressed: United Kingdom United States Total Hides and Skins (not in-	Cwts. (100 lbs.) 61,299 47,000	376,849 299,626 676,475	Bars, Plates, Sheets, and Ilwops (other than Rail- way Bars and Bridge Plate as shown elsewhere): (b) United Kingdom United States Other Foreign Countries	Cwts. (100 lbs.) 411,048 1,026,845 12,990	1,007,065 1,921,613 32,200
eluding Fur Skins), undressed: United Kingdom British East Indies Australasia British West Indies Other British Possessions Germany Holland France Algeria	111111111111111111111111111111111111111	680,730 48,243 26,880 31,851 44,338 12,651 40,956 262,074 17,672	Total Beam. Sheets, Plates, Sv., for ressels: United Kingdom British West Indies United States Total	1,450,883 Civts. (100 lbs.) 4,061 67 98,984 103,112	12,249 165 280,544 252,958
China United States Brazil Argentine Republic Other Foreign Countries Total		35,426 2,432,345 233,166 201,307 16,447 4,117,106	Bridges or parts thereof, including Plates, So., for Bridges, or Structural Work: United Kingdom United States Other Foreign Countries Total	Civts. (100 lbs.) 9,346 647,973 3,084	12,769 (c) 1,369,147 4,392 (c) 1,386,308
'Hops: United Kingdom Germany United States Total India-rubber and Gutta	Lbs. 76,595 57,448 660,727 794,770	19,040 15,651 115,037 149,728	Chains, Linhs and Shaokles: United Kingdom United States Other Countries Total		27,009 122,179 1,518 150,706
Percha: Grade: United Kingdom Belgium United States	3,006,608	7,750 1,761,014 1,768,862	Castings, malleable and in the rough: United Kingdom Nowfoundland United States	=	3,919 24 175,823
Manufactured: Clothing (including Boots and Shoes): United Kingdom United States Other Foreign Countries Total	=	118,273 122,560 133 240,966	Fittings for Iron or Steel Pipes: United Kingdom United States Total		2,910 199,220 202,130
Other kinds: (a) United Kingdom Germany United States Other Countries Total	: =	101,221 26,314 533,228 7,170 667,983	Pipes and Tubing: (e) United Kingdom United States Other Foreign Countries Total		46,750 674,975 5,975 727,700

(a) Inclusive of fillets of cotton and rubber used by card clothing manufacturers, and powdered and wasto rubber, recovered rubber, and rubber substitutes.

(b) Exclusive of stove plates; sheets and plates for vessels; and hammered iron or steel bars not separately distinguished; but inclusive of skelp iron, sheared or rolled in grooves.

(c) Including \$196,489, for which no weight was given.

(d) Exclusive of steel billets to be used, exclusively in the manufacture of springs for carriages and not separately distinguished.

(e) Exclusive of wrought-iron tubing for use in mining, smelting, &c., not separately distinguished.

P 6

QUANTITIES and VALUE of PRINCIPAL ARTICLES (including Bullion and Specie) Imported from Various Countries during the Year ended 30th June 1901—continued.

ARTICLES, AND COUNTRIES WHENCE IMPORTED.	Quantities.	Value.	ARTICLES, AND COUNTRIES WHENCE IMPORTED.	Quantities.	Value,
Iron and Steel—cont. Railway and Tramway Materials (see also under) "Railway Cars"): Bars and Rails: (a) United Kingdom Germany Belgium United States Total	Cwts.! (100 lbs.) 331,884 5,833 42,227 2,233,781 2,613,725	\$ 439,251 6,671 45,266 2,981,321 3,472,509	Jewellery: United Kingdom Germany France Austria-Hungary United States Other Countries Total	- - - - -	\$ 67,619 24,959 14,087 10,886 421,223 342 539,116
Fish Plates and Tie Plates: United Kingdom Germany United States Total	Tons (2,000 lbs.) 221 1 4,394 4,616	7,315 24 158,621 165,960	Jute Cloth (unfinished, and bleached or calendered): United Kingdom British East Indies St. Pierre United States	Yards. 14,913,027 793,361 276 288,597 15,995,261	663,632 29,978 440 15,562 709,612
Scrap and Old for re- manufacture: United Kingdom British Possessions United States Other Foreign Countries Total	Cwts. (100 lbs.) 122,904 32,770 284,673 13,510	87,411 9,621 186,996 8,233 292,261	Lamps, Side Lights, &c. of Metal (not including Electric Light Fixtures): United Kingdom Germany United States Other Countries		4,078 7,723 233,185 9,856 254,842
Steel for Saws and Straw Cutters, cut to shape but not further manufactured: United Kingdom France United States Total	Cuts. (100 lbs.) 3,124 70 12,288	21,648 399 109,215 131,262	Fixtures for Gas, Cval, Oil, and Electric Light (f Metal): United Kingdom United States Other Foreign Countries Total	-	3,193 129,105 1,968 134,266
Tin Plates and Sheets (not decorated): United Kingdom Australasia United States Other Foreign Countries Total	(wts. (100 lbs.) 512,166 6,000 21,962 3,162 543,290	1,353,445 16,608 87,913 8,999 1,466,965	Lead. See "Metals." Leather: (alf, Kid, or Goat, Lamb and Sheep Skirs, lanned, dressed, waxed, or glazed: (o) United Kingdom France	<i>Lhs.</i> 52,721 14,602	34,145 12,061
Wire Rods (rolled round in the Coil not above & inch in diameter) for making Wire: United Kingdom	Cwts. (100 lbs.) 8,930 10,960 53,200 337,004	26,450 15,841 71,433 531,412	United States Other Foreign Countries Total Glave Leather: (d) Germany United States	194,178 1,703 263,204 ————————————————————————————————————	171,464 1,761 219,431 16,391 159,874
Total Wire of all kinds, Wire	410,094	645,136	Other Countries Total	2,856 254,361	180,186
Fencing and Wire Rope: (b) United Kingdom Germany United States	= =	203,081 21,846 1,219,915 4,751	Harnes and Belting Leather: United Kingdom United States	<i>Lbs.</i> 121,404 20,345	38,911 8,537
Other Foreign Countries			- h:		

⁽a) Exclusive of axle bars for railway and tramway vehicles not separately distinguished.
(b) Including brass and zino wire used in the manufacture of boots and shoes; also including steel strip and flat steel wire for the manufacture of buckthorn and plain strip fencing.
(c) Not including Glove, Harness, or Belting Leather.
(d) Imported by glove manufacturers for use in their own factories in the manufacture of gloves.

QUASTITIES and VALUE of PRINCIPAL ARTICLES (including Pullion and Specie) Imported from various Countries during the Year ended 30th June 1901—continued.

ARTICLES, AND COUNTRIES WHENCE IMPORTED.	Quantities.	Value.	ARTICLES, AND COUNTRIES WHENCE IMPORTED.	Quantities.	Value.
Leather—cont. Upper Leather (including Dongola, Cordoran, Kan- garoo, Alligator, and			Machines and Machinery —cont. Locomotives for Railways: United States	No.	\$ 497,401
Chamois Skins) dressed,	Lbs.	\$	0 mood 5 dates		
waxed, or glazed: (a) United Kingdom Newfoundland Germany	32,680 75 12,902	25,708 51 17,569	Sewing Machines and parts: United Kingdom United States	_	2,760 235,267
France United States	6,537 251,186	5,287 227,731	Other Foreign Countries	-	474
Total	303,380	276,346	Total		238,501
Sole leather: United Kingdom United States	Lbs. 50,545 222,313	9,754 65,238	All other (including Type- writing Machines) and parts: (c) United Kingdom Germany	_	585,078 33,162
Total	272,858	74,992	United States Other Countries	_	5,373,259 15,820
Linen Piece Goods (in- cluding Linen Handker- chiefs and Towels):			Total		6,007,319
United Kingdom Germany France United States Other Countries		1,227,319 29,385 19,084 30,186 13,258	Meats, &c. (see also "Bacon and Hams" and "Pork"): Canned (including Poultry and Game): United Kingdom	<i>Lhs.</i> 101,309	11.182
Total		1,319,232	British Possessions United States Other Foreign Countries	87,123 1,953,227 8,363	8,809 227,211 1,948
Live Stock : Horses :	No.		Total	2,150,022	249,150
United Kingdom Newfoundland	116	65,978 7	Dried, Smoked, and Salted:	Lbs.	
United States	10,072	606,221	United States Other Countries	2,782,728 48,147	155,3 26 3,604
Total	10,189	672,206	Total	2,830,875	158,930
Horned Cattle: United Kingdom United States Other Foreign Countries	No. 560 8,526 26	104,096 210,580 3,213	Medicines, Proprietary: United Kingdom France	=	76,758 24,643
Total	9,112	317,889	United States Other Countries	=	268,440 8,876
Sheep: United Kingdom	No. 661	22,329	Total		378,717
United States	83,350	163,646	Metals (other than Iron or Steel):		
Total	84,011	185,975	Brass and manufactures thereof: (d) United Kingdom British Possessions	_	112,032 1,157
Machines and Machinery Cream Separators and Steel Bowls for same: United Kingdom United States Other Foreign Countries	=	61,079 193,811 6,079	Germany France United States Other Foreign Countries	=	8,098 17,669 702,810 3,880
Total	_	260,969	Totel		845,646
Engines of all hinds (except Locomotives) and Boilers: (b) United Kingdom		50,712	Copper and manufactures thereof: Ingots, Bolts, Bars, and Rods, unmanufactured. United Kingdom	Cwts. (100 lbs.) 1,540	
United States		450,559	United States	38,631	644,336
Total		501,271	Total	40.171	669,149

⁽a) Including Japanned, Patent, or Enamelled Leather, and Morocco Leather.
(b) Including "ships' boilers, &c." but excluding blast furnace blowing engines included with "all other machinery."
(c) Including type-making accessories for lithographic presses and blast furnace blowing engines not separately distinguished.
(d) Excluding brass wire used in manufacturing boots and shoes, included with iron or steel wire.

QUANTITIES and VALUE of PRINCIPAL ARTICLES (including BULLION and SPECIE) IMPORTED from VARIOUS COUNTRIES during the Year ended 30th June, 1901—continued.

Artioles, and Countries whence Imported.	Quantities.	Value.	ARTICLES, AND COUNTRIES WHENCE IMPORTED.	Quantities.	Value.
Metals—cont.			Molasses and Syrups—		
All other kinds: United Kingdom United States	=	\$ 15,325 414,495	cont. Glucose and Glucose and Corn Syrups:	Lbs.	\$
Other Countries		3,834	United Kingdom United States	110,538 9,052,894	1,725 155,694
Total		433,654	Total	9,163,432	157,419
Lead, old, scrap, pig, block, bars, and sheets (excluding Tea Lead): (a) United Kingdom United States (a)	Cwts. (100 lbs.) 24,376 75,068	86,852 81,338	Musical Instruments: Pianofortes (including parts thereof): United Kingdom		2,498
Total	99,444	168,190	United States Other Foreign Countries	=	230,748 12,133
			Total		245,379
Tea Lead: United Kingdom Foreign Countries	Lbs. 831,690 27,260	40,523 1,253	Nets, &co.: Fishing Nets and Lines and Twine for the same (other		
Total	85 8,9 50	41,776	than sportsmen's, not separately distinguished):		990.454
Tin in blocks, pigs and bars:	Cirts. (100 lbs.)		United Kingdom Newfoundland United States	=	280,454 5,157 304,007
United Kingdom British East Indies	9,980 1,620	183,567 44,882	Other Foreign Countries		2,500
Australasia Germany United States Other Foreign Countries	2,536 901 13,876 460	64,566 25,591 367,016 12,042	Total		592,118
Total	29,823	697,664	Nuts (edible) of all kinds: British West Indies	_	35,198
Tin plates and sheets (see under "Iron and Steel").			France Spain United States Other Countries	=	136,292 75,601 195,664 9,617
, , , , , , , , , , , , , , , , , , ,			Total	-	452,372
Zinc or Spelter, in blocks, pigs, sheets, and plates: United Kingdon	Cwts. (100 lbs.) 7,486 2,571 8,907 16,131 53	32,391 15,459 43,937 69,684 269	Oil: Lubricating: United Kingdom United State Other Foreign Countries	Gallons. 25,131 1,359,405 209	9,033 204,285 341
Total	35,148	161,740	Total	1,384,745	213,659
Milk, condensed: United Kingdom Switzerland United States	<i>Lbs.</i> 21,124 7,800 1,089,693	1,516 507 97,411	Mineral (other than Lubricating Oils): United Kingdom United States	Gallons. 7,163 10,682,924	2,879 8 7 5,920
Total	1,118,617	99,434	Total	10,690,087	878,299
Molasses and Syrups (excluding Glucose and Corn and Maple Syrup): United Kingdom $\left\{ egin{array}{c} Lbs. \\ Galls. \\ Galls. \end{array} \right.$	471,026 5,437 2,237,543	99,688 209 481,663	Vegetable: Vatton Seed (orude and reflued): Germany United States	Gallons. 3,621 838,729	1,151 249,867
Indies Lbs. Other British Galls.	11,516 19,839	416 5,360	Total	842,350	251,018
$ \begin{array}{c c} \textbf{Possessions} & \textit{L.bs.} \\ \textbf{United States} & \textit{Galls.} \\ \textbf{Porto Rico} & \textit{Galls.} \\ \textbf{Other Foreign} & \textit{Galls.} \\ \textbf{Countries} & \textit{Lbs.} \\ \end{array} $	560 733,733 1,754,901 869,335 8,720 80	26 212,080 32,737 237,215 1,695	Linseed (raw and boiled): United Kingdom Foreign Countries	Ciallons. 756,864 22,118	431,801 9,247
$\begin{array}{c} \textbf{Total} \; \left\{ \begin{array}{c} \textit{Galls.} \\ \textit{Lbs.} \end{array} \right. \end{array}$	4,340,196 1,772,494	1,071.090	Total	778,982	441,048

⁽a) Including Canadian lead ore sent to the United States for refining—imported at price of refining only.

P 8

QUANTITIES and VALUE of PRINCIPAL ARTICLES (including BULLION and SPECIE) IMPORTED from VARIOUS COUNTRIES during the Year ended 30th June 1901—continued.

ARTICLES, AND COUNTRIES WHENCE IMPORTED.	Quantities.	Value.	ARTICLES, AND COUNTRIES WHENCE IMPORTED.	Quantities.	Value.
Oil Cloth (including Cork Matting or Carpet and Linoleum): United Kingdom	Sq. Yards. 859,757	\$ 317,667	Paper, and Manufactures thereofort. Playing Cards: United Kingdom	Packs. 48,073	\$ 4,998
Germany United States	4,187 84,181	1,531 24,839	United States Other Foreign Countries	321,683 2,929	29,422 225
Total	948,105	344,037	Total	372,685	34,645
Oilmen's Stores: Jellics, Jams, and Preserces: United Kingdom United States Other Countries	=	58,473 12,491 4,097	Printing Paper: United Kingdom United States Other Foreign Countries	Lbs. 1,715,930 5,727,916 32,451	98,199 252,580 2,816
Total		75,061	Total	7,476,297	353,595
Pickles and Sauces: United Kingdom British Possessions United States Other Foreign Countries		144,355 6,918 80,536 10,194 242,003	All other: (a) United Kingdom Germany Belgium France United States Other Countries		263,691 59,468 13,821 11,449 936,702 11,740
			Total	-	1,296,871
Spices and Mustard: United Kingdom British East Indies British West Indies United States Other Foreign Countries		197,623 2,778 15,544 83,881 10,675	Pork, barrelled in brine : United States Other Countries	Lhs. 6,75‡,756 10,538	459,517 760 460,277
Total	-	310,496	Total	6,765,294	100,211
Opium, crude: United Kingdom British East Indies Foreign Countries	Lbs. 43,432 37,847 4,234 85,513	157,689 142,461 9,708 309,858	Rags, paper waste clippings, and waste of any kind (except mineral): United Kingdom Germany United States	111	67,748 25,101 133,075
			Total		225,924
Ores of Metals, all kinds (including Cobatt Ore): United Kingdom Newfoundland Spain United States Cuba Fotal	_ _ _ _	165,032 31,220 330,659 71,103	Railway Cars of all kinds and parts thereof (ex- cept springs, tyres, axles, &c., not separately distinguished): United Kingdom Germany United States	=	5,871 48,533 458,185
			<u> </u>		
Paints, &c.: Dry White and Red Lead, Orange Mineral and Zim White: United Kingdom	<i>L5s</i> , 3,132,287	135,256	Total Rice, See "Grain."		512,589
Germany Belgium Franco United States	2,312,215 558,346 55,458 4,249,242 10,307,548	99,189 25,780 2,418 199,765 462,358	Salt: United Kingdom British West Indies Italy United States	Lbs. 150,177,017 11,188,641 26,153,440 30,113,273	289,239 12,172 16,439 47,487
		**************************************	Other Foreign Countries	9,888,920	7,969
Paper, and Manufactures thereof: Albumenized and other Papers and Films for Photographers' Use: United Kingdom Other Foreign Countries	_ _ _	5,469 106,095 8 4 5	Total Seeds: Flax: United Kingdom United States Other Foreign Countries	227,521,291 Lhs. 1,321,047 13,950,589 56,724	373,306
Total		112,409	Total	15,328,360	700,480

⁽a) Including card, paste, felt, straw, mill, and leather board, papeteries, papier maché ware and all descriptions of paper manufactures except hemp paper for cartridges (to the value of \$215).

House of Commons Parliamentary Papers Online. Copyright (c) 2005 ProQuest Information and Learning Company. All rights reserved.

11541-1

QUANTITIES and VALUE of PRINCIPAL ARTICLES (including BULLION and SPECIE) IMPORTED from VARIOUS COUNTRIES during the Year ended 30th June 1901—continued.

ARTICLES, AND COUNTRIES WHENCE IMPORTED.	Quantities.	Value.	Articles, and Countries whence Imported.	Quantities.	Value.
Seeds—cont. All other kinds (not including Bulbs or Roots, Mushroom Spawn and			Silverware (see "Electro- plated Ware.")		
Aromatic Seeds):		\$	Soap:	Lbs.	\$
United Kingdom France	=	41,988 20,736	Common or Laundry: United Kingdom	1,754,729	88,190
United States Other Countries	_	580,146 14,404	United States Other Foreign Countries	1,012,737 11,975	43,626 515
Total		657,274	Total	2,779,141	132,331
Bulbs or Roots, Musicroom Spawn and Florist Stock (viz. Palms, Corms, Tubers,			All other kinds (including Soap Powders): United Kingdom	_	32,249
\$c.):		2 001	France	- !	32,425
United Kingdom Holland	_	3,021 $22,218$	United States Other Foreign Countries	= 1	167,307 1,867
United States Other Foreign Countries	_	24,707 11,844	Total		233,848
.		61,790	20002 111		
Total Settlers' Effects:			Soda, Nitrate of, Soda Ash. Soda Caustic, Bichromate of Soda, Sal Soda, and Silicate of Soda:	Lha.	
United Kingdom	_	801,538	United Kingdom	20,985,336	223,798
British Possessions United States	_	6,771 2,915,603	Chins United States	3,715,729 18,031,788	62,649 246,625
Other Foreign Countries		16,718	Other Foreign Countries	154,655	5,614
Total		3,740,630	Total	42,887,508	538,686
Ships and other vessels and all appurtenances			Control o		
except machinery :		250.021	Spirits: Rrandy (including imita-		
United States Peru	=	258,061 500	tions thereof):	Gallons. 21,412	51.261
Total		258,561	France	222,415 1,958	338,621 3,674
•				245,785	393,536
Silk, and Manufactures			Total	240,700	0,0,000
thereof: Fabrics (including Velrets,			Gin:	Gallons.	
Velveteens and Plush Fabrics):			United Kingdom	80,630	76,883
United Kingdom		1,485,525	Holland Other Countries	592,447 635	239,992 798
Germany France	_	273,151 426,804		679 710	
Switzerland		109,403	Total	673,712	317,673
Japan United States	_	160, 2 52 116,925			
Other Countries	_	24,591	Whiskey: United Kingdom	Gallons. 476,220	679,356
Total		2,596,651	United States	6,826	18,646
- · · · · · · · · · · · · · · · · · · ·			Other Countries	1,189	1,737
Ribhons:			Total	484,235	699,739
United Kingdom Germany	=	374,748 61,287	Sugar of all kinds above		
France	_	114,419	and below No. 16 Dutch standard (in-		
Switzerland United States	_	32,899 34,182	cluding Melado, Tank	}	
Other Foreign Countries	-	281	Bottoms, Sugar Concrete,	Lbs.	
Total		617,816	and Maple Syrup): United Kingdom	27,832,501	649,252
			Hong Kong	341,638 44,800	10,549 1,598
All other kinds: (a)	_	1	British West Indies	23,096,207	517,385 96,136
United Kingdom		251,858	Germany	4,912,964 68,375,218	1,520,423
Germany France	=	13,437 18,622	Holland	5,697,504	165,289
Japan	=	109,410	Dutch East Indies Belgium	13,204,888 125,617,996	311,675 2,854,508
United States	-	376,219	France	34,903,162	786,625
Other Countries		10,592	China	882,577 19,827,104	26,913 591,647
Total	-	780,138	United States Peru	15,001,837	412,873 19,695
			Other Foreign Countries	660,747	
Total, Silk &c		3,994,605	Total	340,399,143	7,964,558

⁽a) Including cosoons and waste, but excluding bolting cloths (to the value of \$6,709).

4:7

QUANTITIES and VALUE of PRINCIPAL ARTICLES (including BULLION and SPECIE) IMPORTED from VARIOUS COUNTRIES during the Year ended 30th June 1901—continued.

ABTICLES, AND COUNTRIES WHENCE IMPORTED.	Quantities.	Value.	Articles, and "Ountries whence Imported.	Quantities.	Value.
Tea: United Kingdom British East Indies (including Ceylon).	Lbs. 4,769,470 6,723,398	\$ 691,999 925,428	Vegetables (including Melons and Tomatoes): United Kingdom British Possessions	_	\$ 32,481 1,696
Other British Possessions	83,178	9,666	France	=	19,325
France China	11 3,963,148	468,386	China United States	=	8,578 377,394
Japan	7,412,627	1,064,459	Other Foreign Countries		5,911
	144,106	29,621	Total		445,385
Total	23,095,938	3,189,567	Watches and Clocks and		
Fin. See "Metals." Fobacco: Unmanufactured (including samples): United Kingdom United States Other Foreign Countries	<i>Lbs.</i> 14,858 10,121,095 20,102	1,708 1,694,898 5,862	parts thereof (including keys and watch glasses): United Kingdom Germany France Switzerland United States Other Countries	= = = = =	20,439 18,050 14,577 90,103 685,937 2,926
Total	10,156,055	1,702,468	Total	-	832,032
Manufactured: Cigars and Cigarettes: United Kingdom Egypt Philippine Islands United States Cuba Mexico Other Countries	——————————————————————————————————————	12,630 10,059 14,987 21,270 263,116 9,584 7,393	Wine: Other than sparkling (including Ginger, Orange, Elder, &c. wines): Containing 26°/c of spirit or less: United Kingdom	Gallons 6,928 9,739 123,985 95,519 25,908	8,701 9,659 102,047 37,211 15,120
Total		339,019	Other Countries	23,326	9,494
All Other (including			Total	285,405	182,232
Snuff): United Kingdom United States Other Countries		68,319 60,378 2,236	Containing more than 26 % of spirit: United Kingdom	Gallons 19,944	30,416
Total		130,933	Portugal Spain	29,399 74,384	40,038 75,468
Tools and Implements (including Agricultural Implements): Harvesters', self-binding and without binders:	No.		Italy China United States Other Countries Total	4,471 29,158 11,152 10,789	2,441 6,304 10,528 5,917 171,112
United States	7,920	831,204	G		
Mowing machines: United Kingdom United States		62 427,689	Sparkling: United Kingdom France Other Foreign Countries	=	17,183 213,680 3,740
Total		427,751	Total	-	234,603
All Other Kinds: United Kingdom Germany United States Other Foreign Countries		77,286 21,012 1,303,745 4,291	Wood and Timber: Fonce Posts and Railroad Ties: United States Other Foreign Countries		238,877 1,684
Total		1,406,334	Total	-	240,561
Turpentine, Spirits of :	Gallons,	-,200,002	Logs, and round unmanufac- tured Timber: United States		261,585
United Kingdom	446	240	Other Countries		1,278
United States	808,588	309,095	Total		262.863
Total	809,037	309,339	Planks, Boards, Sc. (not otherwise manufactured		
Twine for Harvest Binders (Hemp, Jute, Manilla, or Sisal): United States	Lbs. 9,674,268	928,096	than Rough Sawn or Split or cressited, vulcanized, §c.): Oak: United States	M. Feet 27,643	804,180

QUANTITIES and VALUE of PRINCIPAL ARTICLES (including BULLION and SPECIE) 1MPORTED from VARIOUS COUNTRIES during the Year ended 30th June 1901—continued.

ABTICLES, AND COUNTRIES WHENCE IMPORTED.	Qu ant ities.	Value.	ARTICLES, AND COUNTRIES WHENCE IMPORTED.	Quantities.	Value.
Wood and Timber—cont. Pitch Pine: Australia United States	.W. Feet 3 23,593	\$ 167 444,565	Woollen Manufactures— oost. Hosicry, Shirts and Under- wear:		8
Total	23,596	444,732	United Kingdom Germany United States Other Countries	=	707,342 66,168 40,030
Other planks, &c.: United States	-	365,381	Total		824,267
Other Countries		369,777	Shawls:		
All other kinds: (a)			United Kingdom Germany Other Countries	Ξ	76,730 12,513 4,411
United States Other Countries		1,104,309 3,707	Total	_	93,656
Total	_	1,108,016	Yarns: (c) United Kingdom	_	293,637
Laths, Pulings, Pickets, Staves, and Shingles:			Germany Belgium		75,624 24,337
United States	_	112,694	France	_	510
Other Countries Total		476 113,170	United States Total		15,756
7771 () 1 11 × 37-110			Articles for the use of		
Wool (excluding Noils): United Kingdom	<i>Lbs.</i> 3,875,544	565,907	the Government, Army and Navy:	1	
British Africa	468,678	60,841	United Kingdom	· —	1,068,026
Other British Possessions France	76,205 844,854	18,620 187,239	Germany United States		65,592 1,124,951
United States	2,823,882	398,289	Other Countries	= ,	20,384
Uruguay Argentine Republic	41,720 443,722	5,260 61,739	Total	_	2,278,953
Total	8,574,605	1,292.895	Zinc (Sec " Metals ").		
Noils: (b) United Kingdom United States Other Foreign Countries	=	57,813 · 17,863 14,671	Bullion and Specie : Bullion : Gold :		
_		<u></u>	France	_	228
Total		89,847	United States Total		288,287
Woollen Manufactures: Dress and Piece Goods (in- cluding Flannels):			Total Silver:		
United Kingdom	-	5,457,009	United Kingdom	, - ;	339
Germany France	=	271,533 592,515	Germany United States		1,305 228,581
United States Other Foreign Countries	_	99,536 18,243	Total		230,225
Total		6,438,836	-		
Ready-made Clothing (ex- copt Militury and Naval):			Sperie: United Kingdom United States Other Countries	=	197,830 2,868,815 1,909
United Kingdom Germany	=	464,214 288,924	Total		3,068,554
United States Other Countries	_	33,962 161,584			
Total		951,395	TOTAL VALUE OF (\$ PRINCIPAL AND) OTHER ARTICLES IMPORTED &	190,41	15,525 26,478

Note.—Conversions into sterling have been made at the rate of \$4.863 to the £.

(a) Including timber squared or sided, but excluding laths, palings, pickets, staves, and shingles.

(b) The short wool which falls from the combs in worsted factories.

(c) Including yarn spun from the hair of the alpaca or angora goat and mohair yarn.

No. 27.—QUANTITIES and VALUE of PRINCIPAL ARTICLES of DOMESTIC PRODUCE (includin Bullion) Exported to various Countries during the Year ended 30th June 1901.

ARTICLES, AND COUNTRIES TO WHICH EXPORTED.	Quantities.	Value.	ARTICLES, AND COUNTRIES TO WHICH EXPORTED.	Quantities.	Value.
Agricultural Imple-			Bicycles (including parts		
ments:	1	\$ 201	thereof):	i	\$ 55,0 5 1
United Kingdom Australasia	-	375,594 437,217	United Kingdom Australasia		303,421
Other British Possessions		18,007	France	_	14,595
Russia	l - i	39,806	Japan	·	17,696
Germany	-	474,249	United States	-	6,806
Holland France		89,907 217,897	Other Countries		3,412
United States		35,085	Total	_	400,981
Uruguay		10,599			
Argentine Republic Other Foreign Countries	_	27,571 17,014			
_		<u>-</u>	Boots and Shoes of		
Total		1,742,946	Leather:		92.109
			United Kingdom Newfoundland	_	35,103 37,500
	1 1		Other British Possessions	_	40,292
Asbestos:	Tons (2,000 lbs.)		China		74,821
United Kingdom	3,324	136,294	United States	_	13,105
Germany Belgium	2,235 2,211	85,345 161,468	Other Foreign Countries		8,321
France	2,211	25,397	Total		209,142
United States	18,117	447,086			
Other Countries	588	8,983			
Total	26,715	864,573			
	<u> </u>	·	Bran:	Cuts. (100 lbs.)	
			United Kingdom	86,673	63,499
Ashes, Pot and Pearl:	Barrels,		British Africa Other British Possessions	30,001 14,098	21,001 10,025
United Kingdom	1,193	38,595	United States	204,910	137,957
United States	237	7,097	Other Foreign Countries	13,673	9,763
Other Countries	103	2,887		 -	
Total	1,533	48,579	Total	349,355	242,245
D					
Bacon (See also "Hams"): United Kingdom	Lbs. 102,709,560	11,458,235			
United States	290,204	33,343	Butter:	Lbs.	•
Other Countries	20,897	2.290	United Kingdom	15,602,445	3,142,353
m-4-1	100,000,001	11 400 000	Newfoundland British West Indies	246,370 256,850	44,986 59,396
Total	103,020,661	11,493,868	Other British Possessions	15,104	3,622
	*************		St. Pierre	151,365	30,569
	i		Other Foreign Countries	63,394	14,737
Bark for tanning: United Kingdom	Cords 73	306			
United Kingdom United States	16,964	61,718	Total	16,335,528	3,295.663
					
Total	17,037	62,024			
Bark, Hemlock (Extract			Cheese:	Lbs.	
of):	Barrels.		United Kingdom	195,125,317	20,609,361
United Kingdom	4,125	52,190	Newfoundland British West Indies	159,231 134,042	16,603 16,340
Other Countries	670	5,131	Other British Possessions	117,619	11,648
Total	4,795	57,321	United States Other Foreign Countries	345,933 44,255	37,601 5,398
D				107.000.007	
Boans: United Kingdom	Bushels. 8,550	11.010	Total	195,926,397	2 0, 6 96,951
British Possessions	6,735	11,049 9,325	1		
France	37,004	50,321			
United States	250,267	338,261	Clothing and Wearing		
Other Foreign Countries	7,860	9,205	Apparel:		000 ====
Total	310,416	418,161	United Kingdom		282,512 19 222
****			Hong Kong Australasia		19,222 21,731
			Newfoundland		20,590
Beef:	Lbs.		Other British Possessions	- 1	2,329
United Kingdom	8,819,213	725,737	China		259,690 31,986
British Africa Newfoundland	530,740 250,522	62 290 17,329	United States Other Foreign Countries	=	31,986 3,936
Other Countries	109,983	7,987			
Total	9,710,458	813,343	Total		641,996

QUANTITIES and VALUE of PRINCIPAL ARTICLES of DOMESTIC PRODUCE (including Bullion) EXPORTED to VARIOUS COUNTRIES during the Year ended 30th June 1901—continued.

ARTICLES, AND COUNTRIES TO WHICH EXPORTED,	Quantities.	Value.	ARTICLES, AND COUNTRIES TO WHICH EXPORTED.	Quantities.	Value.
Coal: United Kingdom British Africa Newfoundland British West Indies Guiana St. Pierre Japan Hawaii United States Mexico Other Foreign Countries	7ons. (2,000 lbs.) 135,233 3,121 99,102 5,720 9,139 10,801 2,062 2,186 1,604,203 6,796 10,175	\$ 473,539 12,460 242,184 21,288 38,837 27,047 8,228 8,744 4,418,503 27,184 29,046 5,307,060	Fish—cont. Dry Salted Cod, Haddook, Ling, and Pollock: United Kingdom Newfoundland British West Indies Other British Possessions Portugal Italy United States Cuba Porto Rico Hayti Republic of Colombia Brazil	(100 lbs.) 22,359 5,358 198,119 43,361 760 10,856 12,593 183,913 78,775 60,761 11,697 3,413 95,740	\$ 61,023 22,440 749,958 167,179 3,296 51,604 53,278 669,807 227,606 246,033 46,820 12,551 434,189
Coke : United States	Tons. (2,000 lhs.) 60,094	192,830	Other Foreign Countries Total	732,944	2,761,481
Other Foreign Countries Total	60,129	192,910	Lobsters: Canned: United Kingdom Sweden and Norway	Lbs. 3,115,508 59,356	697,743 12,616
Copper, fine, contained in Ore, Matte, Re- gulus, &c.: United States	<i>Lbs.</i> 26,312,38 9	2,655,467	Denmark Germany Belgium France United States Other Countries	89,220 306,255 143,395 3,079,732 4,362,073 23,108	22,363 64,438 32,590 608,343 840,237 5,600
Cotton Manufactures :			Total	11,178,647	2,283,930
United Kingdom	- - - - - -	54,333 234,734 43,681 30,834 13,117 118,560 9,241	Fresh: United States Other Countries Total	Barrels, 49,240 263 49,503	299,257 2,190 301,447
Total	-	504,500			
Eggs: United Kingdom Other Countries Total	Duz. 11,273,452 89,612 11,363,064	1,677,727 13,913 1,691,640	Salmon, Canned: United Kingdom Australasia Other British Possessions Japan United States Other Foreign Countries	Lbs. 28,107,945 2,121,234 106,434 477,557 4,510,848 19,406	2,322,111 182,281 8,778 38,921 335,683 1,706
Fish :			Total	35,343,424	2,889,480
Fresh or Frozen: United States Other Countries		1,506,048 13,694	Flax: United States	Cwts. (100 lbs.) 32,140	235,080
Total		1,519,742	Flour and Mool.		
Pickled Herring: United Kingdom British West Indies Guiana United States Porto Rico Othor Countries	Barrels. 1,564 36,682 1,832 23,538 3,462 3,217	6,735 135,614 6,790 83,359 13,087 11,344	Flour and Meal: Oatmeal: United Kingdom Newfoundland Other Countries Total	Barrels. 147,307 2,740 1,804 151,851	453,326 8,843 5,638 467,807
Total	70,295	256,929	Wheaten Flour: United Kingdom	Barrels. 770,714	2,702,132
Pickled Mackerel: British West Indies United States Other Countries	Barrels. 4,628 32,766 2,736	35,437 227,089 20,631	Australasia	47,484 234,259 33,722 2,530 6,640 14,682 8,669	209,947 885,846 115,356 8,151 22,752 43,579 27,463
Total	40,130	283,157	Total	1,118,700	4,015,226

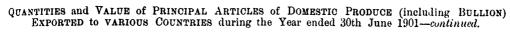
2 6 h

QUANTITIES and VALUE of PRINCIPAL ARTICLES of DOMESTIC PRODUCE (including BULLION) EXPORTED to VARIOUS COUNTRIES during the Year ended 30th June 1901—continued.

ARTICLES, AND COUNTRIES TO WHICH EXPORTED.	Quantities.	Value.	ARTICLES, AND COUNTRIES TO WHICH EXPORTED.	Quantities.	Value.
Fruit: ('anned or Preserved: United Kingdom British Africa United States Other Countries	_ _ _	\$ 130,202 16,683 29,627 4,926	Grain—cont. Outs: United Kingdom British Africa Newfoundland British West Indies	Bushels 6,611,396 25,258 182,999 410,881	\$ 1,996,298 9,140 58,689 132,822
Total		181,438	, Guiana Belgium France	25,277 688,370 133,676	9,498 219,608 40,775
Apples, dried: United Kingdom Germany Holland	<i>Lbs.</i> 656,247 1,783,867 1,300,124	23,543 78,191 59,957	United States Other Foreign Countries Total	63,446 13,760 8,155,063	18,598 5,093 2,490,521
United States Other Countries	447,148 138,468 4,325,854	23,451 6,051 191,193	Rye: United Kingdom Germany	Bushels, 521,555 23,791	327,472 14,168
Apples, green or ripe :	Barrels.		Belgium United States	141,709	83,233
United Kingdom Newfoundland Germany	643,945 12,309 5,668	1,422,665 20,353 11,902	Total	687,059	424,877
United States Other Countries Total	12,502 4,808 678,651	18,188 9,819 1.482,927	Wheat: United Kingdom Germany Belgium France	Bushels 8,630,066 28,369 652,530 91,550	6,112,230 19,568 454,413 62,309
Furniture (See under "Wood and Timber"):			Italy United States Other Countries	278,140 53,186 5,917	184,544 34,989 3,886
Furs: Produce of Animals (un-			Total	9,739,758	6,871,939
dressed): United Kingdom United States Other Countries	=	1,237,869 368,367 6,042	Gypsum or plaster, crude: British Possessions United States	Tons (2000 lbs.) 46 171,964	57 185,151
Total		1,612,278	Total	172,010	185,208
Furs and Skins: Produce of Fish and Marine Animals: United Kingdom		260	Hams (See also "Bacon"): United Kingdom Other Countries	Lbs. 2,420,448 108,396	274,550 10,028
United States Total		322	Total	2,528,844	284,578
Gold bearing Quartz, Dust, Nuggets, &c.: Unit.d Kingdom Australasia China United States	=	181,125 100 32,041 24,231,890	Harness and Saddlery (See under "Let ther"). Hay: United Kingdom British Africa Guiana Other British Possessions	Tonx (2,000 lbs.) 51,644 36,677 3,880 2,327	459,235 383,168 42,191 22,313
Total	-	24,445,156	United States Cuba Other Foreign Countries	155,221 2,164 1,064	1,158,108 21,713 11,154
Grain: Barley: United Kingdom Belgium United Stotes Other Countries	Bushels, 2,009,708 176,515 190,547 9,601	947,964 85,020 85,927 4,144	Total Hides, Skins (other than Fur) and Sheep Pelts: United Kingdom	252,977	171,473
Total	2,386,371	1,123,055	United States Other Countries Total		2,038,841 6,529 2,216,843
Buckwheat: United Kingdom Germany Belgium Other Countries	Bushels 180,669 100,722 143,870 4,073	93,798 51,159 80,730 2,030	Iron and Steel, scrap: United Kingdom United States	Cwts. (100 lbs.) 29,595 129,598	19,331 119,463
	429,334	227,717	Total	159,193	138,794

QUANTITIES and VALUE of PRINCIPAL ARTICIES of DOMESTIC PRODUCE (including BULLION) EXPORTED to VARIOUS COUNTRIES during the Year ended 30th June 1901—continued.

ARTICLES, AND COUNTRIES TO WHICH EXPORTED.	Quantities.	Value.	ARTICLES, AND COUNTRIES TO WHICH EXPORTED.	Quantities.	Value,
Lead, Metallic, contained in Ore, &c. : United Kingdom Germany United States Chili	Lbs. 130,510 5,308,700 57,912,613 2,210,000	\$ 3,931 174,000 2,267.830 66,800	Matches and Match Splints: United Kingdom United States Other Countries		\$ 81,387 5,012 2,531
Total	65,561,823	2,512,061	Total		88,930
Leather: Sole and Upper: United Kingdom Newfoundland Other British Possessions Germany France United States	Lbs. 7,173,880 297,848 10,480 67,192 11,821 153,062	1,817,979 85,608 2,304 15,773 3,871 41,428	Meats, Canned: United Kingdom British Africa Other Countries Total	Lbs. 3,103,864 575,702 47,431 3,726,997	357,047 56,359 6,553 419,959
Total	7,714,283	1,966,963	Musical Instruments:	Nυ.	
Harness and Saddlery: United Kingdom British Africa Other Countries		119,547 8,955 7,695	United Kingdom Australasia Other British Possessions Germany Other Foreign Countries	6,913 442 133 393 253	891,457 26,595 8,139 16,880 14,817
Total		136,197	Total	8,134	457,888
Live Stook: Horses: United Kingdom British Africa Other British Possessions St. Pierre United States	Av. 2,143 3,063 300 15 2,088	230,295 328,125 23,109 23,70 337,294	Nickel, fine (contained in Ore, Matte, or Speiss): United States	<i>Lbs.</i> 9,537,558	958,365
Total	7,608	910,278	Oil Cake: United Kingdom Belgium Other Foreign Countries	Cwts. (100 Lhs.) 161,809 6,941 7,829	166,685 8,791 7,683
Horned Cattle: United Kingdom Newfoundland Belgium St. Pierre United States Other Countries	119,050 2,015 4,1 1,2,34 46,244 235	\$ 028.4.6 \$4,531 \$5,270 22,171 891,340 16,074	Total	176,579	183,159
Total	169,279	9,064,562	Peas, whole or split: United Kingdom Newfoundland	Bushels. 3,108,205 18,621	2,062,071 17,302
Sheep: United Kingdom Newfoundland Other British Possessions United States Other Foreign Countries	No. 77,632 3,445 1,063 308,820 3,721	435,335 11,906 5,954 1,158,069 14,438	British West Indies Other British Possessions Germany	102,921 38,457 72,124 331,264 35,976 151,813 5,546	98,828 35,902 54,737 226,276 56,457 118,590 4,549
Total	394,681	1,625,702	Total	3,864,927	2,674,712
Machinery: Sewing Machines: All Countries	No. 728	16,512	Potatoes: British West Indies , Guiana Other British Possessions St. Pierre	Bushels. 139,172 46,414 38,028	64,198 22,647 8,806
All other Machinery: United Kingdom Australasia Newfoundland Other British Possessions		143,980 54,755 46,719	United States Cuba Porto Rico Other Countries	24,499 232,101 385,418 10,113 11,664	7,717 68,151 181,103 6,486 5,279
Belgium France	=	23,010 10,524 11,910	Total	887,409	364,387
United States Mexico Chili Argentine Republic Other Foreign Countries.		113,522 5,078 24,927 12,818 12,507	Poultry, dressed or undressed: United Kingdom Other Countries	_	131,089 10,429
Total		459,750	Total		141.518



ARTICLES, AND COUNTRIES TO WHICH EXPORTED.	Quantities.	Value.	ARTICLES, AND COUNTRIES TO WHICH EXPORTED.	Quantities.	Value.
Seeds, Clover and Grase: United Kingdom British Possessions Penmark Germany United States		\$ 371,980 17,416 13,517 61,749 119,243	Wood and Timber—cont. Elm (Logs): United Kingdom British Possessions United States	M. Feet. 17,825 316 8,677	\$ 122,631 2,060 69,058
Other Foreign Countries Total		6,658 590,563	Total	26,818	193,749
Ships sold to other Countries: United Kingdom Italy United States Total	No. Tons. 1 1,198 1 2,984 2 208 4 4,390	9,000 49,000 7,768 65,768	Elm (Square): United Kingdom United States Total	Tons. (40 cub. ft.) 12.815 313 13,128	216,693 3,511 220,204
Silver. Metallic, contained in Ore, Concentrates, &c.: United States Chili	Ozs. 3,954,019 68,000 4,022,019	2,379,950 40,800 2,420,750	Firewood: United States Other Countries Total	Cords. 44,139 112 44,251	90,(··) 22 90,905
Spirits: Whiskey: United Kingdom Australasia Other British Possessions China Philippine Islands United States	Gallone. 11,947 5,624 7,328 1,644 5,711 92,956	32,739 15,299 14,794 4,700 16,851 255,976	Joists and Scantling: United Kingdom United States Argentine Republic Other Countries Total	M. Feet. 29,270 9,242 1,742 1,599 41,853	262,791 85,869 19,255 19,235 387,150
Mexico Central American States South America Other Foreign Countries Total	3,309 7,366 3,565 3,949 143,399	9,723 20,660 9,946 11,752 392,440	Laths, Palings, and Piokets: United Kingdom Australasia United States Other Countries	M. 10,385 4,460 304,459 6,314	46,618 9,461 536,852 10,789
Sugar, Maple : United States Other Countries	Lhs. 890,099 9,720	70,953 926	Total	325,618	603,720
Total	899,819	71,879	Oak (Square): United Kingdom Foreign Countries	Tons. (40 cub. ft.) 11,152 207	210,667 2,741
Wood and Timber: Birch (Square): United Kingdom United States Other Foreign Countries	Tons. (40 cub. ft.) 24,475 648 64	213,123 5,430 655	Total	11,359	213,408
Total	25,187	219,208	Pine (Logs): United Kingdom Australasia United States	M. Fect. 50 1,092 30,239	533 11,717 273,548
Butternut: United Kingdom	M. Feet. 11,679	344,374	Total	31,381	285,798
Deals and Deal Ends: United Kingdom Australasia Other British Possessions Holland Belgium France French Possessions in Africa Portugal	St. Hund. 383,172 1,517 1,711 254 3,454 8,844 867	10,429,532 55,940 41,748 7,683 83,851 236,179 25,998 24,862	Pine, Red (Square): United Kingdom United States Total	Tons. (40 cub. ft.) 8,245 688 8,933	131,279 12,251 143,530
Spain Italy United States Argentine Republic Other Foreign Countries	5,773 708 27,917 339 127	146,383 15,748 612,630 9,413 3,554	Pine, White (Square): United Kingdom Foreign Countries	Tons. (40 cub. ft.) 48,690 704	880,669 10,690
Total	435,273	11,693,516	Total	49,394	891,359

QUANTITIES and VALUE of PRINCIPAL ARTICLES of DOMESTIC PRODUCE (including BULLION) EXPORTED to VARIOUS COUNTRIES during the Year ended 30th June 1901—continued.

ARTICLES, AND COUNTRIES TO WHICH EXPORTED.	Quantities.	Value.	ARTICLES, AND COUNTRIES TO WHICH EXPORTED.	Quantities.	Value.
Wood and Timber—cont. Planks and Boards: United Kingdom British Africa Australasia	M. Feet. 117,074 6,010 31,142	\$ 1,532,860 58,063 287,475	Wood and Timber—cont. Staves and Headings: United Kingdom United States Other Countries	=	\$ 71,112 362,139 5,722
British West Indies Other British Possessions Belgium	13,236 2,276 3,673	156,701 23,584 59,038	Total		438,973
France Spanish Possessions in Africa	3,295 1,854 1,203 5,000 1,899 504,579 6,625 2,562	41,919 23,200 21,123 65,586 21,423 6,582,695 91,468 29,015	Manufactured: Doors, Sashes, and Blinds: United Kingdom British Possessions United States Republic of Columbia Total	, = = = . =	164,903 8,299 20,887 73
Peru Chili	2,806 2,806 7,338 5,307	29,015 27,762 71.345 59,866	t		
Brazil Uruguay Argentine Republic Other Foreign Countries Total	873 17,124 1,819 735,695	10,866 189,125 27,391 9,380,505	Furniture, Household: United Kingdom Australasia Newfoundland Other British Possessions	1	163,538 20,352 26,117 6,517
			United States Other Foreign Countries		18,968 4,779
Shingles: United Kingdom British West Indies United States Other Countries Total	M. 47,920 8,037 563,440 3,692 623,089	88,782 13,614 1,037,335 5,719 1,145,450	Total Wood (blocks and other for pulp): United Kingdom United States Total	-	32,198 1,364,821 1,397,019
Shooks: United Kingdom British West Indies Other British Possessions Cape Verde Islands United States Mexico Other Foreign Countries Total	-	211,420 19,442 5,811 20,000 95,738 8,972 14,995	Wood Pulp: United Kingdom	· =	934,722 11,063 18,736 15,362 10,380 937,350 9,614
Sleepers and Railroad Ties: United Kingdom Italy United States Total	70. 30,368 4,689 799,760 834,817	8,848 703 142,658 152,209	Wool: United Kingdom Newfoundland United States	2bs. 93,300 4,750 945,623 1,043,673	19,040 945 166,555 186,540
Spruce (Logs): United Kingdom British Possessions St. Pierre United States	M. Fect. 25,115 1,004 2 6,241	186,255 7,763 20 41,788	Bullion: (a) TOTAL VALUE OF PRINCIPAL AND \$		7il. 31,386
Total	32,362	235,826	other Articles of Domestic Free buoe Exported	36,44	58,504

Note.—Conversions into sterling have been made at the rate of \$4.863 to the £. (a) See also under "Gold" and "Silver."

No. 28.—RATES and AMOUNT of CUSTOMS DUTIES levied on PRINCIPAL DUTIABLE ARTICLES IMPORTED during the Year ended 30th June 1901.

DOMINION OF CANADA.

Principal Dutiable Articles.	RATES OF DUTY LEVIED DURING THE YEAR ENDED 30TH JUNE 1901. (a)	AMOUNT COLLECTED.
IMPORT DUTIES.		
Bacon and Hams per lb.	2 cts.	\$ 125,360
Bicycles and Tricycles (including parts) ad val.	30°/, (b)	109,772
Books	Novels &c. 20% ad ral.; other, part 10% ad ral. part Free.	84,934
<u>.</u>	Old and scrap; bolts, bars and rods, not less than 6 feet in length, unmanufactured, strips, sheets, or plates not polished,)
Brass, and manufactures thereof	planished or coated; tubing, not less than 6 feet in length, not polished, bent, or otherwise manufactured, Free; plain wire 10°, ad ral., woren and twisted	128,428
	wire 25% ad val.; other wire 20% ad val.; screws 35% ad val.; other 30% ad val. (c)	
Butter per lb.	4 cts.	45,452
Cement, Portland per 100 lbs.	(Butterine prohibited.) 12½ cts.	179,550
	Watch actions, movements and filled gold)
Clocks and Watches (including parts and keys) ad ral.	watch cases, 10%; other watch cases 30%; other 25%.	142,176
Coal and Coal Dust	Bituminous (except slack) 53 cts. per ton of 2,000 lbs.; bituminous slack, such as will pass through a half-inch screen, 20°/ _o ad val.; but not to be over 13 cts. per ton of 2000 lbs.; other kinds, Free.	1,369,812
Cotton Manufactures:	2000 ton., Other kinds, Free.	P
Yarns ad val.	25% (d). White or grey, bleached or unbleached, 25%; printed, dyed, or coloured, 35%; duck, white or grey, 221%; jeans, sateens	
Piece goods , ,	and coutils when imported by corset or dress stay makers for use in their own factories, 20%; velvets and velveteens, 30%.	1,623,610
Other (except Cuffs and Collars and Sail)	Clothing, 35%; other cotton goods, part, Free; part, 15% to 35%.	[]
Cuffs and Collars of cotton, linen, xylonite,	35°/0	28,393
xyolite or celluloid ,, } Curtains and shams made up ,,	35°/ ₀	120,908
Earthen and China Ware ,, {	Drain-pipes, chimney-tops, &c., and tiles, 35%, unglazed drain tiles, 20%, other 30%.	287,860
Electric apparatus (not including glass shades and metal fittings for electric light) ,,	Glass bulbs for electric light, 10%; carbons over 6 inches in diameter, 15%; other carbons, 35%; machines for treating iron ores, Free; other; including telegraph and telephone instruments, 25%.	284,133
Fancy Goods:	Bullion or gold fringe, Free; other, 35%) 1300 000
Braids, bracelets, cords, fringes, tassels, &c }	ad val.	129,562
Flowers, artificial ad val.	Undressed 20%; other 30%.	53,883 31,380
Laces, lace collars and similar goods, lace nets	l'	236,184
and nettings of whatever material ,, Toys and Dolls ,,	35°/ 35°/	80,216
Flour:		
Wheat	60 cts. per barrel (if damaged by water in	(e) 27,982
Fruit:	transit 20%, ad val.)	1) (3)2.45.2
Currents and Raisins, dried per lb.	In boxes not exceeding 2½ cubic feet, 25 cts. per box; in ½ boxes not exceeding 1½	157,917
Oranges, Lemons and Limes	cubic feet, 13 cts. per half box; in barrels, 55 cts. per barrel; in other packages 10 cts. per cubic foot holding capacity;	113,322
Furniture ad val.	in bulk, \$1 50 cts. per 1,000.	131,330
Fur Skins	Not dressed in any manner, Free; other 15% ad val.	120.828
	Bent, and German looking-glass, 20%;	j
Glass and manufactures thereof: Plate glass ad ral.	rough rolled, 30%; sheets not exceeding 25 sa, ft. and not beyelled, 25%; other 35%.	
	rough rolled, 30%; sheets not exceeding 25 sq. ft. and not bevelled, 25%; other 35%.	377,183

⁽a) See note (a) to this Table, p. 476.

(b) If the property of settlers, and having been used by them for at least six months before removal to Canada, free.

(c) Cups, being rough blanks, for the manufacture of paper shells or cartridges, brass-trimmings for bedsteads, wire for the manufacture of boots and shoes, and umbrella ribs, caps, &c., when imported by manufacturers of these articles for use in their own factories, free.

(d) Cotton yarn, polished or glazed, when imported by manufacturers of sloe laces, for use in their own factories, and No. 40, and finer, free.

(e) Exclusive of the duty collected on damaged flour.

RATES and AMOUNT of CUSTOMS DUTIES levied on PRINCIPAL DUTIABLE ARTICLES IMPORTED during the Year ended 30th June 1901—continued.

Paino	DU LAGI	Tịable	Arti	CLES.		RATES OF DUTY LEVIED DURING THE YEAR ENDED 30TH JUNE 1901. (a)	AMOUNT COLLECTED.
1	MPORT D	OUTIES-	-cont.				
Gloves and Mitt	s of all ki	nds .	•	•••	ad val.	35°/ ₅	232,294
Grain : Indian corn	•••		••	•••	, {	For purposes of distillation; 71 cts. per bushel; other, Free.	27,926
Rice	•••	;	••	•••	per lb. {	Uncleaned, unhulled, or paddy, ½ ct.; cleaned, 1½ cts. (b)	229,734
Hats, Caps, and I	Bonnets (e	xcludin	gFur	Сарв,	&c) ad val.	30°/ _° .	403,356 25,076
Fur Caps, Hats,	Muffs, &c		•••	•••	"	30%	1,0.0
India-rubber at thereof	nd Gutta	percha	and	manu:	factures	Crude or unmanufactured, Free; manufactured, waterproof clothing, mats, matting, packing, elastic, and hose, 35%, adval.; other, part Free; part 25%, adval.	183,443
Iron and Steel a	nd manu	facture	there	of : Ton ((2,000 lbs.)	\$2 50 cts.	,
Iron bars	•••	•••	•••	•••	}	Hammered, 30% ad val.; puddled, \$2 per ton (2,000 lhs.); other, \$7 per ton (2,000 lbs.).	ī
Railway bars	ór rails (d	;)	•••	•••	ad val.	30°/ ₀	
Hardware and	l tools (d)) 	•••	•••	, }	Hardware, 30%,; knife blades or blanks, 10%,; spades and shovels, 35%; other tools, 25%, and 30%.	
Machines and Sewing mad			•••	•••	" (30%; attachments, Free. Printing, &c., 10%; agricultural, 20%, and 25%; fire engines and locomotives, 35%;	4,073,216
Òther	•••	•••	•••	•••	" {	root sugar, Free; smelting, mining, and reducing, generally Free; other, 25% and 30%. Barbed and fending, Free; wire cloth or-	
Wire (e)	•••	•••	•••	•••	, {	wove wire, wire netting, and wire covered with cotton, linen, silk, &c., 30°/o; wire rope, stranded or twisted wire, and uncovered cable, 25°/o; other, 20°/o and 35°/o.	
Other	•••	•••	•••	•••	ri (t	Various rates	J
Jewellery (not	inçluding	unset p	recio	16 stor	106) j,	30°/;	157,209
Leather : Sole leather	•••	•••	•••	•••	11 .	15°/6.	١
Other kinds	•••	•••	•••		, {	Upper (dressed, waxed, or glazed), 171°/o; japanned and morocco, 25°/o; glove, 10°/o. (f); harness leather and chamois skin, 174°/o; other, 15°/o; (g)	
Leather Manufa Boots and sho		•••	•••	•••	"	25°/0	340, 379
Other	•••	•••	•••	•••	·n }	Harness and saddlery, 30°/o; other, 20°/o to 35°/o.]
Linen Manufac Thread and p	tures : iece goods	8	•••	•••	,,	Sheeting, 30°/o; other, 25°/o	. 126,33
Damask and		·••	••	•••	· · · ·	30°/₀	125,40
Handkerchie		•••		•••	rit	35°/ _e	40,42
Medicines, Prop	rietary	•••	•••	•••	" {	In liquid form and containing alcohol, 50%; other, 25%.	106,53
Milk, condense	ı	***	•••	•••	per lb.	31 cts. Cocoanuts, imported direct by vessel from place of growth, 50 cts. per 100; other	35,69
Nuts, edible	•••	•••	•••,	•••	{	cocoanuts, \$1 per 100; almonds, walnuts, brazils, pecans, and shelled pea nuts, 3 cts. per ib.; other, shelled, 5 cts. per ib.;	136,92

⁽a) See note (a) to this Table, p. 476.

(b) If imported by makers of rice starch for use in their factories, \(\frac{1}{2}\) cent per lb.

(c) Steel rails for railways, weighing not less than 46 lbs, per lineal yard, provided that they are not for use for railways for private purposes or for street railways and tramways, free.

(d) If the property of settlers, and having been used by them for at least six months before removal to Canada, free.

(e) Crucible cast steel wire, wire rigging for ships and certain kinds of wire imported by manufacturers for use only in their own factories in the manufacture of the following articles,—boots and shoes, wire mattresses, wire fencing, dress stays, and crinoline or corset wire, free.

(f) When imported by glove manufacturers for use in their own factories.

(g) Raw-hide centres and textile leather when imported by whip manufacturers for use in their own factories, free.

(h) See note (h), p. 475.



RATES and AMOUNT of CUSTOMS DUTIES levied on PRINCIPAL DUTIABLE ARTICLES IMPORTED during the Year ended 30th June 1901—continued.

1	PRINC	IPAL]	DUTIA	BLR A	RTÍC:	LES.	RATES OF DUTY LEVIED DURING THE YEAR ENDED 30TH JUNE 1901. (a)	Amount Collected.
	1	MPOR	r Dur	ies—co	nt.			
Oils : Lubricat	ing		•••			}	Composed of petroleum, costing under 25 cts. per gall., 5 cts. per gall.; other,	\$ 74,123
Coal, ker thereo: Cotton-se Linséed (f (b) eed (c	rude a	nd refi	•••	 	and products { } ad val "	25 cts. per gall., 5 cts. per gall.; other, 25°, ad val. For illumination, costing more than 30 cts. per gall, 25°, ad val.; other, 5 cts. per gall. 20°, 25°,	488,024 49,680 74,499
Paper and books, playing	papers	for p				luding e, and }	Union collar cloth paper, not glossed or finished 15%, glossed or finished 20%; millboard, not strawboard, 10%; printing paper, 25%; other, 25% and 35%; (c) Playing cards, 6 cts. per pack; other, 30%.	443,837
Papers fo	or pho	tograp	hers' t	ise and	play	ring cards {	ad val.	54,125
Pork, barre	elled <u>i</u>	n brine				per lb.	2 cts.	128,214
Railway Ća	ars an	d parts	there	o f	•••	ad val.	30%	152,225
Silk and m In the g than zine no Sewing s Velvets Other	gum, single ot cold ind en	or spi s, trai	m, not	throv		ranced } ,,	15%. (d) 25% 30% 15%, 30% and 35% (e) Common or arbits 2 ct. per lb.; Castile,	1,099,691
Soap	•••	•••	••••	•••			mottled or white, 2 ets. per lb.; other soap, 35% ad val.; pearline and other soap powders, 30% ad val. (h)	92,445
Spirits : Brandy (tations	(inclu of)	ding â	rtificia	land"	imi-	per proof gail.		548,558
Gin	•••	•••	•••	•••	•••	· " · }	\$2 40 cts. (f)	1,374,170
Rum	•••	•••	•••	•••	•••	,,		254,865
Whiskey	•••	•••	. •••	•;•	•••	إ "		1,011,545
Sugar : Refined No. 1 Unrefi	16.`Du					per 100 lbs.	If not testing more than 88 degrees by the polariscope), \$108 ets. (g.) Not above No. 16 Dutch Standard in colour (if not testing more than 75 degrees by	2,467,805
Maple		onto e	***	•••	•••	" } ad val.	the polariscope), 40 cts. (y.)]
obacco:	anu n	anpre o	yrup	•••	•••	tut.	20 10	1,718
Manufaci Cigars			3 8	•••		•••	\$3 per lb, and 25% ad ral.	381,551
Cut		,,,	•••	•••		per lb.	55 cts.	61,325
Unmanui	factur	ed; for	Excise	purpo			Free.	
Other (in		•				per lb.	50 cts.	50,925
Vines: (h)							2000 1 2000 1 1 0 11	
Sparkling	3		•••	•••	•••	per doz, qts.	\$3 30 cts. and 30°/, ad val. (bottles containing 1 pint or less, 82 cts. per doz, bottles and 30°/, ad val.).	50,341
Other	•••	•••	•••			$per\ gall.$	Ginger wine, 90 ots. (i): Other, 25 cts. if containing not more than 26% of spirit (and 3 cts. per gallon additional for each higher degree of strength to 40 degrees (k), and 30% ad val.	207,719

(a) See note (a) to this Table, p. 476.

(b) Crude petroleum fuel and gas oils (other than naphtha, benzine and gasoline) when imported by manufacturers (other than oil refiners) for use in their own factories for fuel purposes or for the manufacture of gas, 2½ ots, per gall.

(c) Hemp paper, under certain conditions, for the manufacture of shot shells, when imported by manufacturers for use in their own factories, album insides, paper waste olippings and papier-maché shoe buttons, Free.

(d) Silk in the gum or spun, when imported by manufacturers of silk underwear, free.

(d) Silk in the gum or spun, when imported by hat manufacturers for use in their own factories, and silk, raw or as recled from the cocoon, not being doubled, twisted or advanced in manufacture in any way, and waste silk, free.

(f) Spirits below 16% under proof rated as if at 15%.

(g) For each additional degree 1½ ots. per 100 lbs. (fractions of a degree above ½ dutiable as a degree).

(h) By the Commercial Treaty of 1894 between France and Canada, non-sparkling wines when of French origin and containing not more than 26% of spirit, and all sparkling wines of French origin were exempted from the additional duty of 30%, ad val. By the same treaty, the duties charged on common saps and Castile scaps of French origin were reduced by one-half; and the duties on nuts of French origin were reduced by one-half; and the duties on nuts of French origin were reduced by one-half; and the duties on nuts of French origin were reduced by one-half; and the duties on nuts of French origin were reduced by one-half; and the duties on nuts of French origin were reduced by one-half; and the duties on nuts of French origin were reduced by one-half; and the duties on nuts of French origin were reduced by one-half; and the duties on nuts of French origin were reduced by one-half; and the duties on rounts of French origin were reduced by one-half; and the duties on rounts of French origin were reduced by one-half; and the duties on rounts of French origin were red

RATES and AMOUNT of CUSTOMS DUTIES levied on PRINCIPAL DUTIABLE ARTICLES IMPORTED during the Year ended 30th June 1901—continued.

PRINCIPAL DUTIA	ABLE ARTICLES.	RATES OF DUTY LEVIED DURING THE YEAR ENDED 30TH JUNE 1901. (a)	AMOUNT COLLECTED.
IMPORT DUT	ries—cont.	•	-
Woollen manufactures: Yarns(b) Piece goods: Cassimeres, cloths, co tweeds, blankets, and description, &c. Other kinds Clothing, ready made Socks and stockings Carjiets 3hawls Other	ad val. patings, doeskins, and the state of every and the state of	30°/ _o (c) 35°/ _o 25°/ _o 35°/ _o 35°/ _o 30°/ _o 30°/ _o 15°/ _o and 20°/ _o	2,556,336
Тот	AL AMOUNT OF IMPORT DITHER ARTICLES	DUTY COLLECTED ON PRINCIPAL AND \ \ \ \ \ \ \ \ \ \ \ \ \ \ \ \ \ \ \	29;106,980 5,980,886

Notes.—The importation of goods manufactured or produced wholly or in part by prison labour, or which have been made within or in connection with any prison, jail, or penitentiary is prohibited:

Conversions into sterling have been made at the rate of \$4*86\{ to the £.}

(a) In accordance with the provisions of the British Preferential Tariff:—

Articles, the growth, produce or manufacture of any of the following countries, when imported direct from any of the said countries and entered for duty or taken out of warehouse for consumption in Canada, were entitled to a reduction of one-third of the duties given in the above table.

British India.

British India.

Bermuda.

Straits Settlements.

Ceylon.

The reduction of duty did not apply to wines, malt liquors, spirits, spirituous liquours, liquid medicines and articles containing alcohol, tobacco, cigars, and cigarettes, nor to refined sugar, unless it was manufactured wholly from raw sugar produced in the British Colonies or Possessions, nor to results unless it was imported direct from any British Colony or Possession.

(b) Wool or worsted yarns, when genapped, dyed or finished, and imported by manufacturers of braids, cords, tassels and fringes; yarn spun from the hair of the alpaca or of the angora goat when imported by manufacturers of cashmere socks and stockings for use in their own factories; free.

(c) Yarns costing 30 cents per lb. and over when imported on the cop or tube or in the hank by the manufacturers of woollen goods, 20° and valorem.

No. 29.—Total Amount of Customs Duty collected upon Goods Imported (and Entered for Consumption) from Various Countries during the Year ended 30th June 1901.

<u>+</u> ;		Coun	TRIES	3 <i>i</i>					AMOUNT COLLECTED.
United Kingdon British Possessio	1	•••		•••	•••	•••	•••		7,845,406
East Indies		•••	•••	•••	•••				72,832
Hong Kong			•••	•••	•••	•••	•••		19,530.
Australasia		•••	•••	•••	•••	•••	•••		57,147
West Indies	•••	•••	•••	•••	•••	•••	•••		194,968
Guiana		•••	•••	•••	•••	•••	•••		115,751
. Other		• •••	•••	•••	•••	•••	•••	•••,	2,553
4	TOTAL	BRITISH	Poss	SESSIONS	•••	•••	•••	-	462,781
Sweden and Nor	way	•••		•••	•••	·	•••	-	8,825
Germany	•••	•••	•••	•••	•••	•••	•••		1,811,975
Holland		•••	***	***	•••	•••	•••		1,350,098
Dutch East Indi	es	•••	•••	•••	•••	•••	•••	•••	41,428
Belgium		•••	••••	••••	•••	•••	•••	•••	1,081,163
France		***	•••	•••	•••	•••	•••	•••	1,794,456
Portugal	•••	***	•••	•••	•••	•••	•••	•••	37,139 191,527
Spain Italy	•••	•••	•••	•••	•••	•••	••	***	45,172
Switzerland	•••	•••	•••	· • • •	•••	•••	•••	*** }	159,148
Austria-Hungar	*** ***	•••	•••	•••	•••	•••	•••		87,404
Greece	y,		•••	•••	•••	•••	•••		28,720
Turkey		•••	•••	·	•••	•••		·	31,317
Egypt	•••	•••		•••	•••	•••	• • • •	\	13,699
China	*** ***	•••	•••	•••		•••	•••	•••	161,459
Japan		***	•••	÷	•••	•••	•••	J	180,015
Philippine Islan	ds	,.,	•••	•••	•••	•••	.4.	•::	22,106
United States	•••	•••	•••	•••	•••	•••	•••	- *** 1	13,311,750
Cuba	•••	•••	•••	(***	•••	•••	•••	•••	260,574
Porto Rico	•••	•••	•••	•••	•••	•••	•••	•••]	16,094 17,942
Mexico Peru	•••	•••	•••	•••	• •	•••	•••		89,220
Other Foreign C	onntrios		•••	•••	•••	•••	•••	•••	14,556
Additional Duti		tries &c.	•••	•••	•••	•••	•••	:::	43,006
treatmonner Dadi	m¹ ∓ oan cí		•••	•••	•••	•••	•	· ''' }_	
		CAT				•••		} &	29,106,980

Note.—Conversions into sterling have been made at the rate of \$4.862 to the £.



No. 30.—Assets, Liabilities, and Capital of Chartered Banks in the Dominion in the Month ended 30th June 1901.

ı	LIABILITIES.	
3	11	
- 1	Capital paid up	67,095,718
l	Reserve	36,437,736
	Notes in Circulation	49,119,479
- 1	Deposits payable on demand in Canada	92,897,813
- 1	" after notice or on a fixed day in Canada	222,877,616
- 1	" made by, and Balances due to, other banks in Canada	2,539,758
1	" elsewhere than in Canada	21,638,289
1	Balance, due to Dominion Government	3,647.790
	,, Provincial Governments Balances due to agencies of the banks, or to other agencies and banks in \	2,869,298
i	TT:::1.3 TZ:::::3.::::	6,906,088
ľ	Balances due to agencies of the banks, or to other agencies and banks	
	elsewhere than in Canada and the United Kingdom	2,855,151
i	Loans from other banks in Canada, secured, including bills re-discounted	1,415,336
- 1	Other liabilities	10,554,143
	· · · · · · · · · · · · · · · · · · ·	
	(\$	520,854,215.
1	TOTAL	107 004 000
l	(3)	107,024,839
-		
	ASSETS.	
		İ
J	· · · · · · · · · · · · · · · · · · ·	
1	Specie	11,695,053
J	Dominion notes	19,088,896
!	Notes and cheques on other banks	11,880,928
- 1	Balances due from agencies of the bank or from other agencies and	4,440,719
	banks in United Kingdom	-1.
- 1	Balances due from agencies of the bank or from other agencies and banks elsewhere than in Canada and the United Kingdom	11,446,617
1	Investments in Dominion and Provincial Government Securities	12,318,007
- [Canadian Municipal and in other than Canadian, British,	'1 "
٠ ١	Foreign, and Colonial Public Securities	13,031, 35
	Railway and other Securities	31,618,845
- 1	Loans to Provincial Governments	3,167,483
	,, other banks in Canada, secured, including bills re-discounted	1,360,911
	pourrent, in Canada	282,872,134
	,, elsowhere than in Canada	23,226,982
	Call and short loans on Stocks and Bonds in Canada	33,573,539
	elsewhere than in Canada	41,199,281
- 1	Overdue debts	1,794,876 2,442,124
	Deposits with Government for security of Note Circulation and balances due from other banks in Canada	3,808,555
1	Bank premises, real estate, and mortgage on real estate	8,099,855
	Other agets	(a) 11,232,220
-		(.) 2-1-0-1-0
	,	528,304,110
	TOTAL	100 555 630
	(*)	108,555,639
	· .	
	1	74,875,332
	Capital authorised	** ***
	(£	15,385,342
	1 0	68,156,427
	., subscribed	

Note.—Conversions into sterling have been made at the rate of \$4.863 to the £.

(a) Including bullion purchased at Dawson City for two of the banks.

No. 31.—POST OFFICE SAVINGS BANKS.—NUMBER of OFFICES, NUMBER and AMOUNT of DEPOSITS and WITHDRAWALS, during the Year ended 30th June 1901, and NUMBER of ACCOUNTS OPEN and TOTAL AMOUNT CREDITED to DEPOSITORS on 30th June of that Year.

Number of Savings Banks at end of Year.	Number of Deposits received.	Amount of Deposits received.	Number of Withdrawals.	Amount Withdrawn,	Number of Accounts open at end of Year.	Amount to Credit of Depositors at end of Year, including accrued interest.
895	212,217	\$ '11,091,099	102,083	\$ 9,774,695	157,368	\$ 39,950,813

No. 32.—Dominion Government Savings Banks.—Amount of Deposits and Withdrawals during the Year ended 30th June 1901, with NUMBER of DEPOSITORS, and AMOUNT standing to the CREDIT of DEPOSITORS on 30th June that Year.

	Number of	AMOU	Amount standing to credit of Depositors at	
	Depositors at end of Year.	Deposited.		end of Year, including accrued interest.
:		8	\$	
:	48,569	2,881,477	2,888,405	16,098,146
		·		professor (, e.e.

No. 33.—STATISTICS of the POST OFFICES of the SEVERAL PROVINCES during the Year ended 30th June 1901.

	Ontario.	QUEBEC.	MANITOBA, NORTH-WEST TERRITORIES, AND YUKON.		Nova Scotia.	BRITISH COLUMBIA.	PRINCE EDWARD ISLAND.	Total
Number of Post Offices (30th } June 1901) }	3,311	1,830	933	1,217	1,754	375	414	9,83
Letters, Newpapers, &c. Posted: Letters No.	96,000,000	42,000,000	17,750,000	9,200,000	13,900,000	10,950,000	1,850,000	191,650,00
Post Cards ,,	17,500,000	4,330,000	1,500,000	1,110,000	1,500,000	750,000	152,000	26,842,00
Registered Letters "	2,140,000	1,060,000	441,000	214,000	840,000	286,000	47,000	4,528,00
Free Letters ,,	4,745,000	875,000	395,000	211,000	835,000	236,000	42,000	6,839,00
Newspapers and Peri- dicals (a) "	22,100,000	6,400,000	2,500,000	980,000	1,100,000	1,110,000	280,000	34,470,00
Parcels (b) ,,	18,151	8,017	3,854	1,471	2,981	4,827	67	39,36
Miscellaneous Articles "	4,350,000	1,500,000	385,000	359,000	415,000	325,000	39,000	7,364,00
Postal Revenue (Net) }	}	Revenue an	d Expenditure	not separately	stated for ea	ch Province.	{	3,442,26 707,31 3,954,29 812,37
Number of Money Order } Offices (30th June 1901) }	843	899	178	137	211	115	21	1,90
\ No.	546,860	157,766	124,276	61,019	139,573	112,351	9,179	1,151,0
Money Orders issued 8	7,705,065	2,528,417	2,706,710	926,226	2,002,531	1,951,289	136,020	17,956,23
{ <u> }</u>	1,583,250	519,538	556,173	190,320	411,479	400,950	-27,949	-3,689,61
(No.	576,935	169,318	. 67,139	53,652	94,465	46,045	8,485-	1,016,03
" " paid { \$	8,465,991	2,862,101	1,542,823	914,238	1,702,081	1,175,898	167,209	16,830,34
ا ع	1,739,587	588,103	817,018	187,857	349,743	241,623	34,358	3,458,23
Postal Notes paid (c) }	958,746	228,356	125,296	45,713	49,831	45,255	5,819	1,459,016
Postal Notes paia (o)	197,003	46,922	25,746	9,393	10,239	9,299	1,196	299,75

TELEGRAPHS AND TELEPHONES.—There were 34,623 miles of telegraph lines and 13,542 miles of telephone lines open in 1900.

Note.—Conversions into sterling have been made at the rate of \$4.863 to the £.

(a) Including Book Packets, Circulars, Samples, Patterns, &c.

(b) Number for the United Kingdom and other Countries only.

(c) The total number of Postal Note Offices in operation on 30th June 1901 was 3,756.

No. 34.—STATISTICS of STEAM and ELECTRIC RAILWAYS in the Dominion for the Year ended 30th June 1901.

. =	STEAM RAILWAYS.	ELECTRIC RAILWAYS.
CAPITAL:	_	
Share capital, paid up	291,340,773	22,421,449
(Preference "	133,073,541	1,135,166
Bonded debt ,,	391,696,523	13,280,427
Government Aid, paid up ,,	(b) 198,554,254	. 60,800
Municipal Aid, paid up ,,	16,310,253	178,000
Paid up Capital from other sources ,,	11,810,195	2,005,177
(\$	1,042,785,539	39,076,019
ŢĊŢAĻ CAPITAL PĂID UP }	214,271,001	8,029,319
LENGTH OF LINE on 30th June 1901 :		
Constructed (c) Miles	18,294	675
Under construction "	852	18
Government "	(d) 1,543	_
Open for traffic Private "	16,597	672
	18,140	672
TOTAL NUMBER OF PASSENGERS CARRIED	18,885,722	(e) 120,934,656
TOTAL FREIGHT CARRIED Tons of 2,000 lbs.	36,999,371	287,926
RECEIPTS Per Train Mile	136.64 cts.	h
Working Expenses , ,	94.41 "	Cannot be stated.
Receipts:	- · · · · · ·	
Passenger traffic \$	19,396,302	5,529,687
Freight traffic ;	46,665,104	95,082
Mails and express freight	3,105,457	33,136
Other sources	3,731,886	110,378
Tomax.	72,898,749	5,768,283
TOTAL		5,.00,00
WORKING EXPENSES:		
Maintenance of line, buildings, &c ,,	11,195,401	310,893
Working and repairs of engines ,,	16,467,768	502,102
Working and repairs of cars ,,	4,420,473 ·	322,700
General working expenses ,,	18,285,084	2,299,468
TOTAL ,,	50,868,726	3,435,163
Train Miles run :		
Passenger trains Miles	19,115,472	31,667,628
Freight ,, ,,	23,888,302	83,126
Mired	10,345,620	
TOTAL	53,849,394	(f) 31,750,754

Notes.—Conversions into sterling have been made at the rate of \$4.862 to the £.

The above particulars for railways are for both Government and private lines.

(a) An Act was passed on July 18th 1900, requiring the same statistics from street railway companies as from ordinary railway companies, consequently the returns for the year 1900-1 are, for the first time, inclusive of electric street railways.

(b) Including the cost of construction of Government lines, but excluding land grants to railway companies.

(c) Excluding sidings (2,710 miles for steam railways and 14 miles for electric railways on 30th June 1901).

(d) Inclusive of the length (169 miles) leased to the Government from the Grand Trunk and Drummond County Companies.

(e) Exclusive of the number of passengers carried on 54 miles of line.

(f) Exclusive of the miles run on 72 miles of line for which no returns are available.

STATISTICS of STEAM and ELECTRIC RAILWAYS in the Dominion for the Year ended 30th June 1901—continued.

	•		,						STRAM RAILWAYS.	ELECTRIC RAILWAYS,
First-class, palace, Second-class and I Baggage, mail and Conductors' vans Refrigerator, cattl Platform cars Tool cars Coal and dump ca	mmigi l expre le and l rs	box fre		 ars	 ***		 	No.	2,433 1,417 649 815 1,040 46,905 16,348 955 6,775 304	9 2,029 (b) 13 7 56 7 16
ACCIDENTS: Persons killed Persons injured	•••	•••		 	 ' '	<i>f</i>	 Empl Other	ngers oyés	16 * 118 183 185 970 212	3 1 11 158 58 98

Note.—The above particulars for railways are for both Government and private lines.

(a) See Note (a) on previous page.

(b) Motor cars and trailers.

No. 35.—TONNAGE of GOODS and VESSELS (including their repeated voyages) that PASSED through the undermentioned CANALS during the SEASON of NAVIGATION ended 31st December 1900.

		Q					, Tor	NAGE OF GO	ods.	Toni	AGE OF VES	SELS.
1		CANA	LS:				Up.	Down.	TOTAL.	Up.	Down,	TOTAL.
Welland		•••		•••	•••		118,230	601,130	719,360	508,170	504,642	1,012,812
St. Lawrence	•••,	•••	•••	•••	•••	•••	193,895	1,115,171	1,309,066	1,155,845	983,012	2,138,357
Chambly	•••	•••			•••	•••	226,386	122,175	348,561	137,774	162,981	300,755
Murray	•••	•••		•••	•••	•••	11,189	7,878	19,067	124,563	88,616	213,179
Ottawa	.,.	•••	٠	•••	•••	•••	299	388,846	389,145	52,433	217,683	270,110
Rideau	•••	•••		•••	•••	•••	36,590	38,842	75,432	93,996	97,519	191,510
St. Peters	•••	•••	•••	•••	•••	•••,,	32,705	41,108	73,813	60,726	55,057	115,78
Trent Valley	•••	•••	:	•••	•••		31,886	11,686	43,572	49,996	50,974	100,970
Sault Ste. Mari	e	•••	•••	•••		•••	604,406	1,431,271	2,035,677	1,316,611	878,137	2,194,748
	To	ral	•••	•••	•••	•••	1,255,586	3,758,107	5,013,693	3,499,614	3,038,621	6,538,235

No. 36.—Number and Tonnage of Canadian and American Sailing and Steam Vessels, which Passed through the undermentioned Canals during the Season of Navigation ended 31st December 1900.

		Canadian.						American.						Total.	
Canals,	Sail	ing.	Ste	am,	То	tal.	Sail	ing.	Ste	am.	To	otal.	10	TAI	
	Vessels.	Tons.	Vessels.	Tons.	Vessels.	Tons.	Vessels.	Tons.	Vessels.	Tons.	Vessels.	Tons.	Vessels.	Ton.	
Welland	94	17,799	88	24,800	182	42,599	51 '	19,831	8i	41,199	132	61,030	314	103,629	
St. Lawrence	435 .	75,206	218.	28,552.	653	103,758	:185	26,901	39.	11,803	224	38,704	877	142,462	
Rideau, Ottawa) and Chambly }	465	22,029	157	5,784	622	27,813	560	55,367	39	581	599	55,948	1,221	83,761	



No. 37.—TONNAGE of GOODS of VARIOUS KINDS paying TOLLS and NUMBER of PASSENGERS that PASSED through the CANALS of the DOMINION, and AMOUNT of TOLLS charged thereon during the SEASON of NAVIGATION ended 31st December 1900.

							Tonnage (or Goods.	
							Sault Ste. Marie Canal. (a)	Other Canals.	Tolls Charged. (a)
Forest Produce				•••			37,008	896,933	54,179
Farm Stock			•••			·	220	2,638	159
Animal Products			•••	•••	•••		108	13,494	1,388
Agricultural Produc	ts		•••		•••		382,142	1,113,857	58,630
Manufactures	••		•••	•••	•••		27,743	156,413	16,852
Miscellaneous Merch	andi	se		•••	•••	•••	1,588,456	794,681	81,406
•	Тот	AL	•••	•••			2,035,677	2,978,016	212,614
Passengers			•••				No. 22,280	No. 194,756	5,036

⁽a) Vessels and freight pass through Sault Ste. Marie Canal free of tolls.

No. 38.—TOTAL AMOUNT of the GROSS REVENUE from FREIGHT and WAY-TOLLS (a) of the several CANALS in the DOMINION during the SEASON of NAVIGATION ended 31st December 1900.

			. Ca:	NALS.				
Welland.	St. Lawrence.	Chambly.	Murray.	Ottawa.	Rideau.	Trent Valley.	St. Peters.	TOTAL. (a)
\$ 104,117	\$ 96,906	\$` ,24.20;	\$ 830	\$ 25,625	\$ 6,079	\$ 1,174	\$ 5 3,056	\$ 261,993

⁽a) Including tolls on vessels and passengers.

No. 39.--Statistics of Life Insurance Companies in the Dominion for the Year ended 31st December 1900, distinguishing Canadian, British, and American Companies.

	Canadian.	British.	American,	Тотлі.
Number of companies Income from Premiums \$	18	(a) 15	(a) 14	j2'006'81i
	9,878,405	1,872,355	4,261,181	(%) 42
New and Taken up Policies { No. Value \$	40,545	2,018	64,644	107,207
	38,545,949	3,717,997	26,632,146	68,896,092
Policies in force at date of \{\begin{array}{ll} No. & Net \\ Net \text{Value } \end{array}\}	223,422	20,019	152,799	396,240
	} 267,151,086	39,485,314	124,433,416	431,069,846
Policies become claims { No. Net Value \$	2,452	382	2,566	5,400
	' 3,207,161	897,922	2,427,028	6,532,111
Claims paid (b) \$	8,099,918	901,699	2,427,706	6,429,323

Q

11511--1

Note.—These figures relate only to business done within the Dominion.

(a) Inclusive of six British and of four American companies that have ceased doing new business in Canada.

(b) Including matured endowments.

No. 40.—STATISTICS of INLAND MARINE INSURANCE COMPANIES in the DOMINION for the Year ended 31st December 1900, distinguishing CANADTAN, BRITISH, and AMERICAN COMPANIES.

	Canadian.	British.	American,	TOTAL.
Number of Companies	2	1	2	5
Net Cash received for Premiums \$	36,645	_	6,006	42,651
Gross amount of Policies, New and Renewed 8	5,999,022		2,344,813	8,343,835
Net losses paid \$	8,146	10,938	420	19,504
" " incurred during the year \$	13,029	_	420	13,449

Note.—These figures relate only to business done within the Dominion.

No. 41.—STATISTICS of FIRE INSURANCE COMPANIES in the DOMINION for the Year ended 31st December 1900, distinguishing CANADIAN, BRITISH, and AMERICAN COMPANIES.

	CANADIAN:	British.	AMERICAN.	TOTAL.
Number of Companies	9	21	8	38
Net Cash received for Premiums (a) \$	1,298,751	5,846,020	1,187,177	8,331,948
Gross Amount of Policies, New and } \$	154,851,897	540,448,980	108,127,777	803,428,654
Net Amount at risk at date of Return \$	190,577,768	681,751,373	120,003,219	992,332,360
Net Amount of losses incurred during the year \$	1,081,244	5,725,397	1;272,290	8,078,931
Not Amount paid for losses 8	1,013,087	5,515,231	1,215,975	7,774,293

Note.—These figures relate only to business done within the Dominion.

(a) Excluding premiums received for re-insuring the fire risks of other companies.

NO 42.—TOTAL VALUE of the YIELD of the FISHERIES of the DOMINION, and RECEIPTS and EXPENDITURE on behalf of the FISHERIES' SERVICE (except Civil Government), during the Year ended 30th June 1901.

TOTAL VALUE	EXPENDITURE FOR	тик Fisheries' Si	ERVIOE (EXCEPT CIV	VIL GOVERNMENT).	Duarusana
OF THE YIELD OF THE FISHERIES. (a) (b)	General Service.	Fish Breeding.	Fishing Bounties.	Fisheries Protection Service.	RECEIPTS (LICENCES, FEES, FINES, &c.)
\$ 21;557,639	\$ 189,594	\$ 68,961	\$ 158,808	\$ 124,211	\$ 88,145

(a) For year ended 31st December 1900.
(b) Exclusive of the Home Consumption of Fish by the Indians of British Columbia, and of the remote parts of the North-west Territories, for which no Returns are available.

Q 2

No. 43.—Statistics of the Fisheries in the various Provinces of the Dominion for the Year ended 31st December 1900.

·	Ontario.	QUEBEC.	New Bruńs- wick.	Nova Scotia.	PRINCE EDWARD ISLAND.	British Columbia.	MANITOBA AND N.W. TERRI- TORIES.
Vessels employed :	91 1,339 252,589 420	29 982 18,000 160	299 4,058 135,100 1,080	557 26,064 947,640 5,816	19 750 13,850 99	(a) 195 (a) 6,591 (a) 445,050 (a) 1,507	22 1,523 128,100 123
Boats employed: Number Value \$ Men employed on board No.	1,187 66,317 2,082	7,483 195,131 12,937	7,050 257,752 11,559	14,766 302,219 19,396	2,330 64,167 4,895	(b) 5,227 (b)325,720 (c) 19,787	571 21,065 1,203
Steamers and Smacks \ No. Value \$		20 2,800	104 41,300	211 88,195	3 500	=	=
Canoes { No. Value \$	_	=	156 1,560	_	-	316 15,800	_
Scows \ No \ Value \$	_	_	70 4,000		=	Not stated. 17,750	_
Gill-nets and Seines Value \$	247,116	167,573	750,609	556,196	35,482	626,084	22,800
Weirs $\left\{ egin{array}{ll} No. & \\ Value \end{array} \right\}$	=	634 60,310	434 183,910	173 23,890	=	= -	=
Lobster Traps $\left\{ egin{array}{ll} No. \\ Value \ \$ \end{array} \right.$	_	134,895 76,300	246,861 222,710	698,972 430,723	302,117 164,645	=	=
Other Nets and Lines Value \$	173,350	77,959	141,776	222,593	19,316	10,200	300
Produce of Fisheries :			·	10.100			
Bass \{\ \begin{aligned} Lbs. \ Value \\$ \end{aligned}	374,712 29,977	114,895 9,192	327,600 32,760	10,100	=	=	_
Cod (except Tongues Cuts. and Sounds) Valua \$	· =	196,666 789,634	85,947 343,788	571,315 2,285,260	38,352 153,408	548,500 27,425	=
Cod Tongues and Barrels Sounds Vilue \$	=	290 2,900	183 1,830	890 8,900	163 1,630	=	=
Tom Cod or Frost Fish { Lbs. Value \$	=	780,000 18,340	1,877,500 93,875	236,420 11,821	10,050 503	=	=
Eols • { Lbs., Burrels Value \$	43,490 	1,153,091 206 71,245	2,245 22,450	2,364 23,640	551 5,510	=	=
Herring, salted { Barrels Value \$	1,032 4,126	43,744 174,976	181,696 726,78 1	\$82,732 330,928	35,664 142,656		=
Do. fresh $\left\{ egin{array}{ll} Lbs, & Value \$ \end{array} ight.$	7,971,738 159,435	2,064,960 20,650	3,723,500 37,235	8,055,240 30,552	469,110 4,691	Lbs. 1,145,000 \$48,350	=
Do. smoked { Libr. Value \$	=	112,900 2,258	6,639,000 132,780	749,800 14,996]	, ,	=
Do. kippered Value \$	-	_	22,820	_	_	_	_
Mackerel, salted $\left\{ egin{array}{ll} Barrols \\ Value \ \$ \end{array} \right.$	=	7,951 119,265	1,430 21,450	57,442 861,630	3,613 54,195	=	=
Do. fresh $\{Lhs.\ Value \}$	=	=	786,000 94,320	3,224,972 386,996	96,600 11,592	=	=
Haddock, dried Value \$	=	2,286 6,858	7,108 21,324	87,964 263,892		=	=
Do. fresh Lhs. Value \$	_	29,200 876	571,900 17,157	4,650,750 189,522	4,625	=	
Do. smoked (Fin- f. Lhz.) nan haddies) Vulue \$	=		866,600 52,140	1,437,550 86,253	_	=	_
Hake, dried { Gwts. Value \$	_	738 1,660	29,350 66,038	161,726 363,883	15,263	=	=
Do. sounds { L.hx. Value \$			26,612 13,306	51,549 25,775	31,000	=	=
Halibut $\{Lhs.\}$	ľ _	190,028 19,003	91,100	1,639,501	8,500	4,261,000 213,050	

 ⁽a) Including 37 vessels (2.641 tons) employing 1,032 men, and valued at \$120,000 engaged in fur seal fishing.
 (b) Including 114-beats valued at \$11,400 employed in fur seal fishing.
 (c) Including hands employed in curing and canning salmon.

11541-1

STATISTICS of the FISHERIES in the VARIOUS PROVINCES of the DOMINION for the Year ended 31st December 1900—continued.

	·	· 200014131	3r 1300—0				
	Ontario.	QUEBEC.	New Bruns- wick.	Nova Scotia.	PRINCE EDWARD ISLAND.	BRITISH COLUMBIA.	MANITOBA AND N.W. TERRI- TORIES.
$egin{array}{lll} ext{Produce of Fisheries} &cont. \ ext{Sardines} & & \begin{cases} Barrels \ Value \ \$ $	=	4,692 14,076	101,116 200,444	· <u></u>	=	=	
Do. preserved { Cans Value \$	_	=	1,870,000 93,500	<u> </u>	= .	, =	Ξ
Salmon, salted { Lbs. Barrels Value \$	Ξ	 581 8,715	_	155 2,325	, <u> </u>	5,700,000 4,950 277,500	=
Do. fresh $\left\{ egin{array}{ll} Lhs. & Value \ \$ \end{array} ight.$:-	693,707 138,741	1,223,650 244,730	511,604 102,321	_	1,728,000 172,800	_
Do. smoked \ Lbs. \ Value \\$	=	=	1,100 220	9,038 1,807	500 100	301,000 30,100	
Do. preserved in \ Lbs. cans \ Value \\$	·=	<u>-</u>	10,600 1,590	6,160 924	= .	29,113,440 2,911,344	_
Sturgeon (including \ Lbs. Caviare) \ Value \\$	967,109 '98,061	504,899 30,294	10,350 875	=	=	106,500 6,000	1,057,000 70,540
Lobster, preserved in { Lbs. cans } Value \$	=	1,022,106 204,421	2,038,692 407,738	5,263,780 1,052,754	2,223,712 444,742	=	=
Do. fresh, in shell $\left\{ \begin{array}{ll} Cwts. \\ Value \ \$ \end{array} \right.$	_	80 400	19,729 98,645	169,195 845,975	135 675	<u>-</u> '	=
Trout Llis. Barrels Value \$	5,159,993 1,586 581,854	446,687 	232,600 23,260	109,200	40,700	839,750 — 33,975	170,000 8,500
Alewives Burrels Value \$	<u>-</u>	_	26,500 106,002	11,923 47,692	2,080 8,320	_	_
Smelts \ \ \ \ \ \ \ \ \ \ \ \ \ \ \ \	=	460,400 23,020	7,863,050 393,152	385,830 19,291	704,325 85,216	86,500 4,825	. =
Whitefish $\{Lbs, Barrols, Value \}$	2,683,058 141 216,055	50,600 	=	=	=	=	9,704,400 485,220
Pickerel \\ \lambda Lbs. \\ Valuo \\$	2,605,618 130,281	352,111 17,606	146,000 7,300	=	=	=	2,952,100 88,56
Pike Lbs. Value \$	1,285,839 51,434	330,550 13,222	_	=		=	1,562,30 31,24
Pollock (Chots. Value \$	_•	=	19,544 39,088	88,581 177,162	=	=	=
Oysters { Barrols Value \$	=	=	.19,240 -76,960	1,855 7,420	17,825 71,300	3,000 12,000	=
Fish used as Bait { Barrols } `alue \$	_	44,903 67,354	88,823 138,335	103,858 155,787	23,341 35,011	=	_
Other Fish and Products (including Fish Guanoand Fish used as Manuro)	109,462	109,759	212,587	277,614	9,229	178,010	29,80
Fish taken for Home Value \$	(a)	(a)	(a)	(a)	(a)	(6)365,000	(b) 4,28
Seal Skins (Fur and (No. Hair) Value \$	=	25,762 32,202	77 110	24 30			=
Fish Oil Gallons	_	146,317 43,895	-58,630 16,089			128,100 35,227	=
TOTAL VALUE OF PRODUCE $\begin{cases} \$ \\ \pounds \end{cases}$	1,333,294	1,989,279 408,756	3,769,742 774,605	7,809,152	1,059,193		
TOTAL VALUE OF PRODUCE SFOR THE DOMINION	,			(b) 21,557,63 (b) 4,429,66			

Note.—The Canadian cut. contains 100 lbs. \$4.863 = £1 sterling.

(a) Included in the details given above.

(b) Exclusive of the Home Consumption of fish by the Indians of British Columbia, and of the remote parts of the North West Territories, for which no Returns are available.

No. 44.—ESTIMATED ACREAGE under the PRINCIPAL CROPS and PRODUCE of those CROPS in the PROVINCES OF ONTARIO, NEW BRUNSWICK, MANITOBA and NORTH WEST TERRITORIES during the Year 1900.

Crops.	Окт	ARIO.	New Br	unswick.	MANI	TOBA,	North Terri	I-WEST FORIES.
(0.107.11	Acreage.	Produce.	Acreage.	Produce.	Acreage.	Produce.	Acreage.	Produce.
Wheat '	1,445,545	Bushels. 30,310,070	26,867	Bushels. 504,301	1,457,396	Bushels. 13,025,252	412,864	Bushels. 4,028,294
Barley	577,810	16,909,751	5,053	120,222	155,111	2,939,477	17,044	353,216
Maize :								
For Husking	330,772	27,093,561)					
" Silo and Fodder	179,798	Tons. 2,147,532	}	•	(i	り 		I
Oats	2,398,834	Bushels. 89,693,327	178,992	5,281,690	429,108	8,814,312	175,439	4,226,152
Rye	142,213	2,357,635	. (<i>b</i>)	2,480	25,792)	
Buckwheat	102,570	1,874,261	69,165	1,527,610	(b) ·		
Potatoes	163,754	21,476,439	38,010	4,797,769	16,880	2,226,880		
Turnips	156,583	59,330,395	7,082	1,950,424	h			
Carrots	10,320	3,469,123	ו		(a) 7,482	(a)1,452,780	} (50
Mangolds	54,543	24,728,525			ِ ا			,,
Peas	661,592	14,058,198	$\left.\right \right\} \qquad \left.\left \right.\right $	8)	780	9,048		
Beans	44,053	820,373)			
Hay and Clover	2,526,566	Tons. 3,133,045)		}	b) 		

Note.—There are no more recent Agricultural Returns for the remaining Provinces of the Dominion later than those for 1891, which were published in Part XXI. of the "Statistical Tables relating to the Colonial and Other Possessions of the United Kingdom."

(a) Roots of all kinds.(b) Information not available.

No. 45.—ESTIMATED NUMBER of each description of LIVE STOCK in the PROVINCES of ONTARIO · and Manitoba in July of the Year 1900, and in the Province of Prince Edward Island during 1898.

Descri	PTION	or Li	VE STO	ock.	Ontario.	Manitoba,	PRINCE EDWARI ISLAND. (1808). (a)
Horses		•••			 <i>No.</i> 617,309	No. 118,629	No. 44,060
Horned Cattle	•••	•••	•••		 2,429,330	237,560	110,031
Sheep	•••	•••	•••	•••	 1,797,213	25,816	176,800
Pigs	• ,•	•••	•••	•••	 1,771,641	77,912	51,100

Note.—There are no more recent Returns relating to Live Stock for the remaining Provinces of the Dominion later than those for 1891, which were published in Part XXI, of the "Statistical Tables relating to the Colonial and Other Possessions of the United Kingdom."

(a) Later information is not available.

11541--1

No. 46.—Number of Distilleries and Breweries, and Quantities of Various Articles subject to Excise Duties Produced and taken for Consumption, during the Year ended 30th June 1901.

					·					
Distilleries .		•••		•••			•••	•••	No.	10
Breweries .		•••	•••			•••		•••	,,	131
Spirite, Disti	lled	•••	•••		•••	•••	Imp.	Proof	Galls.	2,652,709
" taken	for Con	sumption	a	•••	•••	•••		,,	"	2,863,950
Malt, Liquor	Brewed	•••.	•••.	•••,	•••	••••	•••,	•••	Galls.	25,108,254
Total Malt M	lanufact	ured	•••	•••		•••	•••	•••	Lbs.	64,095,899
" " t	aken for	Consum	ption		•••	•••	•••	•••	,,	64,723,616
Malt used for	r Brewin	ıg		•••	•••	•••	•••	•••	,,	62,993,536
Grain and M	alt wood	for Disti	llation							
35 11	useu			•••	***		***		Lbs:	3,584,301
Indian Co			•••	•••	•••	•••	•••	•••		33,265,288
D						•••			"	7,572,749
7777		•••	•••	•••	•••	•••	•••	•••	. ,,	12,775
D1		•••	•••	•••	•••	•••	•••	•••	"	37,380
A-1- *		•••	•••	•••	•••	•••	•••	•••	"	399,130
ours .	•• •••	•••	•••	•••	•••	•••	•••	•••	"	300,130
			Total	•••	•••	•••	•••	•••	"	44,871,623
Tobacco, Mai	nufactur	ed	•••	•••	•••	•••	•••	•••	Lbs.	11,368,791
Cigarettes	,,	•••	•••			•••	•••	•••	No.	125,073,134
Cigars	,,		•••		•••	•••	•••	•••	"	141,430,454
J	"									• • • • • • • • • • • • • • • • • • • •
Snuff	"	•••	•••	•••	•••	•••	•••	•••	Lbs.	199,795
Tobacco, Snu	iff, and C	digarette	s, taken	for (Consum	ption	***	•••	17	21,543,301
		sumption	_						No.	141,096,889

No. 47.—QUANTITIES of SPIRITS, BEER, WINE, and TOBACCO subject to EXCISE and CUSTOMS DUTIES taken for CONSUMPTION per Head of Population during the Year ended 30th June 1901.

SPIRITS.	BEER.	Wine.	Товассо.
Galls.	Galls. 4:74	<i>Galls.</i> 0·10	Lbs. 2·40
 077	414	010	240

No. 48.—QUANTITIES and VALUE of VARIOUS METALS and MINERALS, &c., produced in the DOMINION of CANADA during the Year ended 31st December 1900.

			Pre	DUCT.			QUANTITIES	VALUE.
Asbestos						{ Tons } { (2,000 lbs.) }	30,641	\$ 763,431
Conl	•••	•••	•••	•••	•••	**	5,332,197	12,668,475
Coke	•••	•••	•••		•••	11	157,134	649,140
Copper.	•••	•••	•••	•••	•••	Lbs.	18,919,820	3,063,119
Gold ,	•••	•••	•••	•••	•••	Value		27,916,752
Gypsum	•••	•••	•••			{ Tons (2,000 lhs.). }	252,001	259,009
Iron : Pig Iron	n.£ror	n Cana	dian d	ore		, ,	35,387	583,158
27	**	Fore	ign	,,	•••	"	61,188	918,540
Lend's	•••	•••	•••.	•••	•••	Lbs.	63,169,821,	2,760,521
Mica	•••	•••	•••	•••		Value		166,000
Nickel	•••	•••	•••	•••	•••	Lbs.	7,080,227	3,327,707
Petroleum	ı	•••				{ Barrels of } 35 Imp. galls. }	710,498	1,151,007
Salt		•••	•••	•••	•••	{ Tons { (2,000 lbs.) }	62,055	279,459
Silver	•••	•••		•••		0:8.	4,446,505	2,730,598



No. 49.—RETAIL PRICES of VARIOUS ARTICLES OF USE or CONSUMPTION at MONTREAL during the Year 1900.

Artici	LES.	RETAIL PRICES.	ARTIOLES.	RETAIL PRICES.
Bacon Beef Beer	per Lt per Quart.	\$ cts. \$ cts. 0 12 to 0 15 0 04 , 0 15 0 10	Second ,,	s cts. 3 cts. 5 50 to 6 00 4 50 , 5 50 100 Lbs. 2 50 ,, 2 75
Bread : Best White	per 4 Lb, loaf per 6 Lb, loaf. per Lb , , , per Ton per Gallon per Ll.	0 15 ,, 0 16 0 15 ,, 0 16 0 18 ,, 0 25 0 20 ,, 0 30 0 20 ,, 0 15 5 50 ,, 6 00 0 18 ,, 0 28 0 20 ,, 0 40	Mustard	per Lb. 0 08 to 0 12 er Quart. 0 05 " 0 08 per Lb. 0 30 " 0 50 10 "Lbs. per Lb. 0 20 " 250 per Lb. 0 20 " 0 40 er Bushel. per Lb. 0 55 " 0 60 per Lb. 0 50 " 0 60 "" 0 01 "" 0 03 " 0 08
Cornmeal Eggs Firewood Fish : Cod, Dry or Green Herrings	per 100 Ibs per Do: per Cord per Cwt per Barrel.	2 00 " 3 00 0 12 " 0 25 4 00 " 6 50 2 50 " 5 00 5 00 " 6 00	Sugar: Brown White Tea, Black and Green Tobacco Veal	" 0 03½ " 0 04 " 0 04½ " 0 05 " 0 20 " 0 40 " 0 15 " 1 00 " 0 10 " 0 15

No. 50.—Average Market Prices of various Agricultural Products in the Province of Ontario during the Six Months ended December 1900.

	Spring Wheat.	Barley.	Oats.	PEAS.	Beans.	Rye.	BUCK- WHEAT.	CORN (in ear.)	HAY.	Potatoes.	Wool.
Per Bshl. 1	Per Bshl.	Per Bshl.	Per Bshl.	Per Bshl.	Per Bshl.	Per Bshl.	Per Bshl.	Per Bshl.	Per Ton.	Per Bshl.	Per Lb.
Cts.	Cts.	Cts.	Cts.	Cts.	Cts.	Cts.	Cts.	Cts.	\$ Cts.	Cts.	Cts.
66.4	67.5	3S·9	26•5	57:1	99·7	48.5	43.7	31·7	8 48	26·1	15.4

Note.—Similar particulars for other Provinces are not available.

No. 51.—AVERAGE RATES of WAGES PAID at MONTREAL for VARIOUS DESCRIPTIONS of LABOUR during the Year 1900.

[Extracted from the "Annual Report of the Department of the Interior for the Year 1900."]

DES	SCRIPTION	s of L	ABOUI	.		RA	TES	OF	WÀG	ES.
Carpenters Electricians Electricians Engine Drivers General Labourers Laundresses Masons Mill Hands Mill Hands Mill Hands Shipwrights Shipwrights Shipwrights Shipwrights Triiors Triiors and Plun Wheelwrights					per Month "" "" "" "" "" "" "" "" ""	\$ 10 6 6 8 6 12 15 2 1 1 1 1 1 2 1 1 1 1 2	cts. 00 00 00 00 00 50 50 00 00 00 00 00 00	to "" "" "" "" "" "" "" "" "" "" "" "" ""	\$ 18 10 15 12 20 25 3 2 2 2 1 1 1 2 2 2 2 2 2 2 2 2	6ts. 000 000 000 000 000 500 500 50

Note.—The average cost of board and lodging for working-men at Montreal is from \$3 to \$3 50 cents per week. The rent of working-men's dwellings, three to four rooms, is from \$6 to \$8 per month. In the tuburbs cheaper rents are obtainable.

11541-1

No. 52.—ABSTRACT of METEOROLOGICAL OBSERVATIONS taken at the UNDER-MENTIONED PLACES in CANADA during each month of the Year 1900.

<u> </u>	1	· · · · ·								1 ear		·					_
						STATI	ONS AN	D HEI	GHT I	FEET	ABOVI	SEA.	LEVEL	•			
	Months.	Toro Or (350	ıt '	Q.	treal, ue. 37.)	N.	ifax, S. 8.)	N.	John, B. 16.)	town,	lotte- P.E.I. 8.)	M	nipeg, an. 54.)	N. 1	onton, W. T. 158.)	Vict B.	oria, C.
		Highest in Shade.	Lowest in Shade.	Highest in Shade.	Lowest in Shade.	Highest in Shade.	Lowest in Shade.	Highest in Shade.	Lowest in Shade.	Highest in Shade.	Lowest in Shade.	Highest in Shade.	Lowest in Shade.	Highest in Shade.	Lowest in Shade.	Highest in Shade.	Lowest in
		<u></u> -				<u> </u>	DEGR		AHREN	·		<u> </u>	<u> </u>	<u> </u>	I		
	January	46	0	42	<u> </u>	52	1	54	i_ 2	45	2	42	-31	48	—2 5	52	31
	February	48	—10	44	13	47	— 1	47	—10	47	_ 7	30	-35	40	-40	53	В
	March	44	— 3	39	– 6	48	0	49	 5	43	<u> </u>	47	-24	55	-20	67	3;
	April	71	21	73	22	72	23	63	23	65	22	79	19	78	26	75	3;
	May	87	30	80	28	83	31	87	31	80	31	91	14	78	33	66	12
TEMPERA-	June	89	44	86	47	82	39	83	41	78	35	101	33	86	37	77	45
	July	94	48	87	49	87	47	78	48	84	49	86	41	82	38	80	50
	August	98	51	88	49	91	48	89	48	84	51	88	45	80	33	79	44
	September	92	44	89	46	84	36	74	35	85	38	79	30	76	12	77	29
	October	83	26	76	30	74	28	71	23	69	29	68	23	68	22	54	33
	November	65	14	59	10	66	21	58	15	62	20	51	-19	62	-16	57	20
	December :	48	— 1	39	-12	47	2	47	7	39	— 2	36	26	44	-10	55	31
į	FOR THE }	98	10	89	-13	91	_ 1	89	10	85	_ 7	101	-35	86	-40	80	19
ſ					•	·		Inoi	HES.	<i></i>	•				<u> </u>		
	January	1.	0	5	·8	8	·5	-	_	2	·8	1	·0	0	·8	;	3.6
	February	51	2	6	.3	5	3	6	.3	2	•6	0	·2	2	•2	1	2:7
1	March	3.4	4	5	.3	. 6	6	4	•3	4	•0	0)·7	1	•0	:	3.6
	April	1.	8	1	·õ	4	0	4	•0	4	•8	0	.3	2	•6	()-9
	May	1.0	0	3	•1	4	·2	6	•1	2	•6	0	·1	2	•7	1	10
TOTAL PRECIPI-	June	2.	4	4	•3	2	6	5	•0	2	•2	1	·8	8	*8		1.6
TATION (a)	July	2.			•4		9	1	•3		.0	İ	•1		•9	ł)· 1
	August	2.			·1		0	l	•2	ĺ	·õ	ļ	1.7		.2	L)·6
	September	1.		i	•6	l	•0		13	Į	.0	l	•2	1	·1	ļ	l•1
	October	2.		l	.2	l	·4	1	r1 	1	·1 .0	l)·1	1	·1	i	2·1 2·3
	November	0. 3.		2	·6 ·8	1	·3		·3 ·7	ļ	·8 ·3)·8)·7	1	·2 ·2		23 11
	TOTAL FOR }	29.	3	59	·0	59	·7	-		44	.7	17	··7	27	·s	2	1.6

⁽a) Ten inches of snow have been considered as equivalent to one inch of rain.

NEWFOUNDLAND.

 N_0 . I.—Area, and Population of Each Sex, according to the Census taken in each of the Years 1891 and 1901.

1	,	·		POPULATION.			
•	AREA.	Years.	Males.	Females.	TOTAL.		
•	Sq. Miles.	·	,				
	42,734 (a) {	1891	100,775	97,	197,934		
•		1901	111,240	105,375	216,615		

⁽a) Exclusive of Labrador, with estimated area of 120,000 square miles, and a total population of 3,634 in 1901.

CRIMINAL STATISTICS.—No complete returns are available.

No. 2.—NUMBER of STATE-AIDED SCHOOLS, and of SCHOLARS on the ROLLS during the Year ended 30th June 1900.

Description of	Number	Number of	SCHOLARS ON	THE ROLL
Schools.	OF Schools,	Males.	Females.	Тотаі
Board Schools	644	16,132	13,658	29,78
Aided Private Schools	48	2,080	3,627	5,70
Secondary Schools	7	787	252	1,039
Total	699	18,999	17,532	36,53

No. 3.—TOTAL GROSS AMOUNT of PUBLIC REVENUE and EXPENDITURE in each of the Years ended 30th June 1899, 1900, and 1901.

	1898-9.	1899-1900.	!	1900-1.		
 \\$ \\$ \\$	1,758,785 860,857 1,789,824 867,772	2,111,637 483,898 1,853,031 380,760	1	2,060,581 423,407 2,024,952 416,086		

Note.—In this, and subsequent tables, dollars have been converted into sterling at the rate fixed by the Newfoundland Currency Act, No. 4, of 1895, which provides that the English sovereign shall be legal tender for \$4.863.

(a) Exclusive of Loans raised.

(b) Exclusive of Loans repaid, and of amounts expended from Loans on public works.

No. 4.—Gross Amount of the various Branches of Public Revenue and Expenditure in each of the Years ended 30th June 1900 and 1901.

	Gross 2	MOUNT.		Gross Amount.			
BRANCHES OF REVENUE.	1899-1900. 1900-01.		Branches of Expenditure.	1899–1900.	1900-01.		
Customs:	\$	\$	Civil Government	\$ 91,697	\$		
Import duties (a)	<u>]</u> .		Customs Department	79,665			
Light dues	1,906,891	1,897,951	Administration of Justice	141,865			
Harbour masters' dues (in- \cluding examiners' fees)			Legislature	31,554			
			Pensions	17,309			
Licenses:		. !	Public Charities (relief of poor)	189,702			
Publican's	4,645	}	Post Office	246,555			
Fishing (Foreign)	6,583		Education	155,621			
Other	(b)	1	Public works :		2011073		
Fines and forfeitures	1,814		Lighthouses and Signal	43,223	2,024,952		
Fees of office, &c	1,120	162,630	Stations f	'			
Crown lands	9,505		Roads, Bridges, &c	107,555	1		
Post Office	57,210		Encouragement of mining and agriculture	10,584			
Penitentiary receipts from the sale of brooms	4,641		Marine and Fisheries Department	30,318			
Interest on Municipal Debt	20,000	ļj	Interest on public debt and payments to sinking fund	670,595			
Stamps (Revenue)	11,226		Expenditure under 33rd Sec. of }	2,404			
Miscellaneons	88,002	ال	Audit Act }	1			
ļ			Miscellaneous	34,086	J		
Тотап } \$	2,111.637 433,898	2,060,581 423,427	Total { \$	(<i>a</i>) 1,853,034 380,760	2,024,952 416,086		
	,		Expenditure from loans on { \$ public works { £	130,410 26,797	83,777 17,214		

Note.—Conversions into sterling, have been made at the rate of \$4.863 to the £.

(a) Including Labrador receipts.

(b) Included with "Miscellaneous."

(c) Sic in original.

No. 5.—TOTAL AMOUNT of PUBLIC FUNDED DEBT at VARIOUS RATES of INTEREST outstanding on 30th June of each of the Years 1900 and 1901.

	AMOUNT OUTST	ANDING. (a)
RATES OF LITEREST.	1899-1900.	1900-01,
Per cent.		
4 +1	Cannot	be given.
4 }		٠.
TOTAL } &		17,378,420 3,570,908

Note.—Conversion into sterling, have been made at the rate of \$4.86 $\frac{3}{4}$ to the £.

(a) Including municipal loans guaranteed by the Colonial Government.

No. 6.—Number and Tonnage of British and Foreign Vessels Entered and Cleared in each of the Years ended 30th June 1899, 1900 and 1901.

Ī	,				ENT	ERED.		CLEARED.							
	YEARS.		BRITISH		Foreign.		TOTAL.		British.		Foreign.		TOTAL.		
			Vessels.	Tons.	Vessels.	Tons.	Vessels.	Tons.	Vessels.	Tons.	Vessels.	Tons.	Vessels.	Tons.	
	1898-9 1899-1900 1900-1		1,870	549,411 582,845 504,453	254 287 337	89,291 157,350 213,115	2,007 2,157 1,994	638,702 740,195 717,568	1,552 1,564 1,490	516,213 556,059 475,576	185 237 239	86,575 151,227 215,149	1,7 3 7 1,801 1,729	602,788 707.286 690,725	
				,											

No. 7.—Number and Tonnage of Sailing and Steam Vessels of each Nation Entered and Cleared during the Year ended 30th June 1901.

		•	ENTE	RED.		CLEARED.							
NATIONALITY OF VESSELS.	SAILING.		STEAM,		Total.		SAILING.		STEAM.		TOTAL.		
	Vessels.	Tons.	Vessels.	Tons.	Vessels.	Tons.	Vessels.	Tons.	Versels.	Tons.	Vessels.	Tons.	
British : United Kingdom	148	20,633	135	243,890	283	264,513	134	18,639	150	275,045	284	293,684	
Colonial	993	67,923	374	161,362	1,367	229,285	90 9	61,141	297	120,651	1,206	181,792	
Norwegian	20	2,269	100	168,209	120	170,478	19	2,308	100	168,209	119	170,517	
Danish	7	950	8	19,606	15	20,556	10	1,259	8	19,606	18	20,865	
German	_		1	2,166	1	2,166	_	-	1	2,166	1	2,166	
French	12	457	_		12	457	5	232	3	106	8	338	
Italien	_		6	1 3 ,261	6	13,261	-	_	6	13,261	6	18,261	
American (U.S.)	189	16,693	-		189	16,693	84	7,665	<u> </u>		84	7,665	
Other	1	159	-	_	• 1	159	3	437	_	_	3	437	
TOTAL	1,370	109,084	624	608,484	1,994	717,568	1,164	91,681	565	599,044	1,720	690,725	

Note.—Certain unexplained discrepancies exist between the country and nationality Tables in the original returns in regard to the number and tonnage of British and Foreign vessels entered, and the tonnage of British and Foreign vessels cleared, during the Year 1900-1.

No. 8.—NUMBER and TONNAGE of BRITISH and FOREIGN VESSELS ENTERED and CLEARED from and to EACH COUNTRY, with CARGOES and in BALLAST, during the Year ended 30th June 1901.

Consumer		With C	ARGOES.	· ,	IN BALLAST. WITH CARGOES AND IN BALLAST.										
COUNTRIES. FROM AND TO WHICH ENTERED AND CLEARED.	BRIT	rish.	For	Foreign.		ish.	Foreign.		Ввітівн.		Fore	zięx.			
AND CLEARED.	Vessels.	Tons.	Vessels.	Tons.	Wessels.	Tons.	Vessels.	Tons.	Vessels.	Tons.	Vessels.	Tons			
• • • •															
United Kingdom	88	115,666	17	19,061	14	9,456	16	32,287	102	125,122	33	51,3			
Dominion of Canada	. 755	225,297	19	19,260	116	28,759	53	74,282	871	254,056	72	93,5			
Other British }	. 40	6,877	1	79	3	648	- ,	-; .	.43	7,525	1				
Norway		<u> </u>		+	. 1	21	1	2,797	. 1.	21	. 1	2,			
Denmark, including }	_	-	-	_	-	-	6	1,364	-	_	6	1,3			
Germany	1	1,728	-	_	1	154	_	-	2	1,882	_	-			
Holland		_	_	_	1	1,941	2	4,221	1	1,941	2	4,			
French Possessions	348	10,656	3	86	46	8,299	18	1,038	394	18,955	21	1,			
Portugal	53	5,466	6	42 ‡ .	8-	740	. 2	,4,376 ,	61	6,206	. 8	.4,			
Spain	98	16,304	16	:6,141	i i1 -	180,	· · · · · · :	e s e ,	99	16,434	16	6,			
Italy	. 3	512	-		, 1	114	. 1	2,242	4,	626	1.	2			
United States	34.	54,876	81	20,656	4	8,554	' '95	24,801	38	63,430	176	45,			
Brazil	<u> </u>			<u>:-</u>	41	8,255			41	8,255		_			
TOTALS OF BRITISH AND OF FOREIGN	1,420	437,382	143	65,707	207	67,071	194	147,408	1,657	504,453	337	213			
Vessels		1	,563	i			431	,	1,994						
TOTAL Tons			,089								717,568				
,				·			, 	15-1-15-	1.						
V +						CLE	ARED.		· 						
United Kingdom	88	107,443	18	19,411	5	10,571			93	118,014	18	19			
Dominion of Canada	437	222,602	43	87,320	321	5 2 ,012	20	13,594	758	274,614	63	100			
Other British Possessions	,52	6,274	14	1,667	·	_	_	-	52	6,274	14	1			
Germany	1	149	1	991	_	÷	_	- `	1	149	1				
Holland	2	5,504	12	27,320	_	_	-	-	2	5,504	12	27			
France	4	608	1	159	-	_	_	 	4	608	1				
French Possessions	62	3,378	1	48	290	10,611	5	232	352	13,989	6				
Portugal	88	9,498	9	724	_	_] -	-	88	9,498	9				
Spain	25	2,833	1	91	_) <u>-</u>	- '	25	2,833	1				
Italy	2	242	-	-	-	_	-	-	2	242	-	.			
United States	14	21,011	73	59,568	2	2,203	39	3,553	16	23,214	112	63			
Brazil	97	20,637	2	471	-	_	-	-	97	20,637	2				
TOTALS OF BRITISH AND OF FOREIGN	872	400,179	175	197,770	618	75,397	64	17,379	1,490	475,576	239	215			
(Vessels		1 597	,047				682 2,776		1,729 690,72						

Note .- See note to the preceding Table.

No. 9.—NUMBER and TONNAGE of VESSELS ENTERED and CLEARED at EACH PORT, with CARGOES and in BALLAST, during the Year ended 30th June 1901.

·		EARED.	,									
Ports.	WITH C	Argoes.	In Ba	LLAST.	Total.		WITH C	ARGOES.	In Ba	LLAST.	To	rai.
	Vessels.	Tons.	Vessels.	Tons.	Vessels.	Tons.	Vessels.	Tons.	Vessels.	Tons.	Vessels.	Tons.
Bay Bulls	11	1,294	12	1,261	23	2,555	_	_	11	863	11	863
Bay of Islands	75	10,328	6	1,268	81	11,596	54	5,013	6	2,405	60	7,418
Bay St. George	35	2,766	2	106	37	2,872	29	1,891	1 1	86	- 30	1,977
Bell Isle	15	17,703	72	158,628	87	176,331	100	204,312	6	3,015	106	207,327
Belleoram	29	1,538	4	648	33	2,186	7	181	23	941	30	1.122
Black River	3	137	3	276	6	413	12	2,560	14	1,007	26	3,567
Blanc Sablon	12	924	-		12	924	7	598	ll i	<u> </u>	7	598
Bonavista		1 - 1	! - !	-	l		10	925	1 — '	_	10	925
Bonne Bay	30	5,482	3	209	33	5,691	30	5,408	4	306	34	5,714
Burgeo	34	2,434	25	2,013	59	4,417	17	1,190	14	603	31	1,793
Burin	24	1,692	28	2,641	52	4,333	10	711	9	436	19	1,147
Carbonear	22	2,262	5	405	27	2,667	3	291	11	1,018	14	1,309
Channel	72	6,834	46	3,862	118	10,696	29	4,593	45	2,017	74	6,610
Codroy	23	5,234	3	1,794	26	7,028	3	93	5	413	8	506
Fogo	5	397			5	397	9	1,994	1 — 1	l —	9	1,994
Fortune	39	3,652	22	5,441	61	9,093	7	492	42	6,825	49	7,317
Grand Bank	42	2,691] 7	382	49	3,073	17	1,491	42	2,534	59	4,025
Harbour Breton	44	1,963	7	295	51	2,258	12	802	26	742	38	1,544
Harbour Grace	27	3,087	1	197	28	3,284	14	2,780	12	1,041	26	3,821
King's Cove	7	649	3	285	10	934	2	151	 	_	2	151
Labrador E.C	13	1,843	6	1,223	19	3,066	47	6,274	D - 1	!	47	6,274
Lamaline	170	1,719	4	62	174	1,781	-	- '	164	1,290	164	1,290
Lewisport	3	2,412	l —		3	2,412	1	1,221	3	2,412	4	3,633
Little Bay	l —	—	! —	-	_		2	1,326	j i] —	2	1,326
Placentia	44	16,958	3	87	47	17,045	24	7,729	23	8,472	47	16,201
Port-aux-Basques	121	49,938	2	679	123	50,617	103	33,960	6	2,037	109	35,997
Pushthrough	52	1,664	9	574	61	2,238	20	533	27	461	47	994
Rose Blanche	33	1,735	26	2,197	59	3,932	10	503	36	2,173	46	2,676
St. Jacques	36	2,538	18	2,620	54	5,158	16	1,653	19	881	35	2,534
St. John's	470	314,427	78	23,786	548	338,213	404	272,402	76	46,500	480	318,902
St. Lawrence	22	1,577	2	169	24	1,746	4	368	9	417	13	785
St. Mary's	3	394	28	2,701	31	3,095	1	99	27	2,593	28	2,692
Tilt Cove	30	35,367	l	l	30	35,367	29	35,157	l —		29	85,157
Trepassey	8	541	6	670	14	1,211	2	182	8	597	10	779
Twillingate	l		'				3	260			3	260
Other	9	909	-	-	9	909	9	806	13	691	22	1,497
Тотаь	1,563	503,089	431	214,479	1,994	717,568	1,047	597,949	682	92,776	1,729	690,725

No. 10.—Number and Tonnage of Sailing and Steam Vessels on the Register on the 31st December of the Year 1901.

SATI	LING.	ST	EAM.	Total.		
Vessels.	Tons.	Vessels.	Tons.	Vessels.	Tons.	
2,637	105,161	47	9,392	2,684	- 114,553	

No. 11.—TOTAL VALUE of the IMPORTS and EXPORTS of MERCHANDISE and of BULLION and SPECIE-in each of the Years ended 30th June 1899, 1900, and 1901.

					Imports. (a)			Exports. (a)			
Years,				Merchandise.	Bullion and Specie.	Total.	Morchandise.	Bullion and Specie.	TOTAL.		
1898-9			{ \$ £	6,258,117 1,285,914	53,128 10,917	6,311,245 1,296,831	6,833,684 1,404,182	102,631 21,088	6,936,315 1,425,270		
1899-1900			{ \$ £	7,235,987 1,486,847	261,160 53,663	7,497,147 1,540,510	8,598,929 1,766,780	29,247 6,010	8,627,576 1,772,790		
1900-1	•••	•••	{ \$ £	7,359,442 1,512,214	117,061 24,054	7,476,503 1,536,268	8,320,809 1,709,755	39,169 8,049	8,359,978 1,717,804		

Note.—Conversions into sterling have been made at the rate of \$4.86 $^{\circ}_3$ to the £. (a) Including imports into and exports from Labrador.

11541-1

No. 12.—Total Value of Imports and Exports (including Bullion and Specie) from and to Each Country distinguishing the Exports of Domestic and other Produce during the Year ended 30th June 1901.

		,	٠.	···		ļ	·	EXPORTS. (a)	
	a								-,
	. COUN	TRIES.				IMPORTS. (a)	Produce of Newfoundland.	Produce of Other Countries.	Total,
United Kingdo	omia,		•••	•••	,,,	\$ 2,328,622	\$ 1,777,199	\$ 54,742	\$ 1,831,941
British Posses Gibraltar Ceylon Dominion West Indi Other	of Canada				···	36,848 2,489,499 322,538	592,402 		592,402 — 711,746 321,196
	L Britisi	 Possės	sions		·	2,819,346	1,568,193	57,151	1,625,344
Sweden Norway Denmark Germany Holland Belgium France St. Pierre Portugal Spain United States American Wes Republic of Co Brazil Other Foreign	olombia					4,966 2,044 33,467 15,451 373 6,453 16,441 28,169 99,646 1,902 2,088,466 2,088,548 —	1,250 — 4,950 111,096 98,100 19,431 77,660 4,624 1,87,676 364,256 30,000 869,708 8,475 6,578 2,100,031 3,127	771 — — — — — 14,860 —	1,250 4,950 111,696 98,100 19,431 77,660 5,395 1,87,676 364,256 30,000 884,068 8,475 6,578 2,100,031 3,127
	-	TOTAL	•••	•••	{ \$ }.£	7,476,503 1,536,268	8,232,954 1,691,703	127,024 26,101	8,859,978 1,717,804

Note.—Conversions into steriling, have been made at the rate of §4.863 to the £. (a) Including imports into and exports from Labrador.

No. 13:—QUANTITIES and VALUE of PRINCIPAL ARTICLES (including Bullion and Specie)

AMPORTED from VARIOUS COUNTRIES during the Year ended 30th June 1901.

	ARTIOLES, AND COUNTRIES WHENCE IMPORTED.	Quantities.	Value.	Articles, and Countries whence Imported.	Quantities.	Value.
1	Agricultural Implements (included in " Hardware, &c.").			Beer and Ale: United Kingdom Other Countries	Gallons. 9,287 563	\$ 6,157 431
	Anchors and Chains: United Kingdom Other Countries	=	\$ 20,119 1,140	Total	9,850	6,588
	Total	_	21,259	Books, Printed: United Kingdom Canada Italy	- -	19,220 6,527 100
	Bacon and Hams: United Kingdom Canada United States	Lbs. 27,235 40,289 200,417	4,308 4,841 20,462	United States Total		15,890
1	Total	267,941	29,611	Butter (including Oleo- margarine co.):	·	3,072
	Beef, Salted: Canada United States Other Countries	Barrels, 1,452 18,927 15	14,542 168,775 178	United Kingdom Canada Holland United States Other Foreign Countries	=	45,990 6,983 43,303 58
}	Total	20,394	183,495	Total		99,406

QUANTITIES and WALUE of PRINCIPAL ARTICLES (including Bullion and Specie) Imported from Warious Countries during the Year ended 30th June 1901—continued.

ARTICLES, AND COUNTRIES WHENCE IMPORTED.	Quantities.	Value.	Articles, and Countries whence Imported.	Quantities:	' Value.
Butter—cont. Oleo for Butterine: United States: Other Countries	_	\$` -100,515 5,874	Flooreloths: United Kingdom Foreign Countries	=	\$ 16.127 327
Total		106,389	Total		16,454
Cabinet_Ware.(a): United Kingdom Canada UnitediStates; Other Countries		30,225 27,753 5,439 248	Flour and Meal: Flour: Canada United States Other Foreign Countries	Barrels, 261,044 68,013 103	934,689 265,928 504
Total	- .	63,665	Total	329,160	1,201,121
Canvas, Sail: United Kingdom Canada Norway United States Total		9,036 11,078 10 30,055	Indian Meal: Canada St. Pierre United States Total	Barrels, 2,259 5 882	5,347 11 1,867 7,225
Cheese: Canada Other Countries Total	Lbs. 191,191 9,852 201.043	20,876 1,177 22,058	Fruit: Fresh, Dried, and Preserved: United Kingdom Canada Spain United States Other Countries Total		38,548 36,884 8,223 38,739 176
Coal: United Kingdom Canada United States Total	Tons. 12,061 76,859 9,983	49.945 242,600 37,552 330,097	Glass and Glassware : United Kingdom Canada United States Other Foreign Countries		14,646 4,358 9,011 546
Coffee (Green and Roasted): United Kingdom	7.hs. 34,542 2,176 5,861 2,355	4,376 358 632 199	Total		28,561
Total	44,934	5,565	United Kingdom Other Countries	=	19,034 525
Cordage: , United Kingdom Canada United States Other Foreign Countries	T.hs. 246,816 42,948 70,585 2,068	19,780 4,985 7,237 239	Total Grain: Oats: Canada	Bushels. 192,904 700	68,157 231
Total	362,417	32,241	United States Total	193,604	69,388
Cotton (see under "Textiles"). Earthen and Chinaware: United Kingdom	=	31,388 2,332 1,863	Hardware and Cutlery (including Nails, Agri- cultural Implements, and Tools): United Kingdom Canada United States Other Foreign Countries		66,811 29,538 63,146 233
Fishing Tackle (Hooks, Trawls, Nets, Lines and Twines): United Kingdom Canada United States Other Foreign Countries		42,946 8,297 42,908 2,526	Total Tinware and Hollow-ware: United Kingdo.u Unnada United States		9,194 4,525 3,667
Total		96 677	Total	1 -	17,386

⁽a) Including Fancy Writing Desks, &c. and Billiard Tables.

QUANTITIES and VALUE of PRINCIPAL ARTICLES (including Bullion and SPECIE) IMPORTED from VARIOUS COUNTRIES during the Year ended 30th June 1901—continued.

,-			- to	T I		
	ARTIOLES, AND COUNTRIES WHENCE IMPORTED.	Quantities.	Value.	Articles, and Countries whence Imported.	Quantities.	Value.
	Hats and Caps of all kinds (including fur): United Kingdom Canada St. Pierre United States		\$ 52,196 3,785 9 3,279	Machines and Machinery: Cranes, Derricks, &c.: United Kingdom Canada United States Other Foreign Countries	-	\$ 22,493 80,610 36,242 5,337
	Total		59,269	Total		144,682
,	Hemp and Manufactures of Hemp (see also "Cordage"): United Kingdom United States Other Countries		133,042 61,354 929	Electric Motors: United States Other Countries Total		16,825 438 17,263
	Total	_	195,325	Sewing Machines and parts: United States Other Countries	= ,	6,212 1,722
	India Rubber Goods: United Kingdem Canada St. Pierre	=	10,176 15,729 2	Total	-	7,934
	United States Total		37,374	All other Machines and Machinery, including Boilers and Engines (except Locomotives):		
	Iron and Steel, including. Boiler Plates, Hoop and Pig, (see also "Anchors and Chains"): United Kingdom		E1 000	United Kingdom Canada United States Other Foreign Countries		6,585 17,755 23,017 441
	United Kingdom Canada Holland United States	=	51,666 33,312 107 10,605	Total Meat (see also "Bacon,	<u>-</u>	47,798
	Total		(a) 95,681	Meat (see also "Bacon, &c.," "Beef" and "Pork"): Canned: United States Other Countries	=	22,481 3,131
	Lard: Canada United States Other Countries	=	3,467 38,404 906	Total :	_	25,612
	Total		42,777	Fresh: Canada Other Countries	Lbs. 255,104 470	16,643 59
	Leather: United Kingdom Canada Norway	=	24,016 62,728 8	Total Medicines (including Drugs, Chemicals and Apothecaries' Wares).	255,574	16,702
	United States Total		86,228 172,975	United Kingdom Canada United States	111	15,262 32,228 11,866 494
	Leatherwares: United Kingdom Canada St. Pierre	=	11,216 61,897 53	Total		59,350
	United States Total		12,684 85,850	Molasses : Canada British West Indies	Gallons. 49,903 1, 22 0,954	17,195 805,032
	Live Stock : Horses : Canada	No. 209	14,193	Foreign Countries: Total	1,270,948	29 322,256
	Oxen and Cows (excluding Calves): Canada St. Pierre	No. 2,459 5	76,233 63	Nails (included with "Hardware, &c.").		
	Total	2,464	76,296	Coal, Kerosene, &c.: Canada United States	Gallons, 9,733 654,369	1,452 73,711 666
	Calves: All Countries	No. 32	132	Total	1,089	75,829
١			f	II.	i	l

(a) Sic in original.



QUANTITIES and VALUE of PRINCIPAL ARTICLES (including BULLION and SPECIE) IMPORTED from VARIOUS COUNTRIES during the Year ended 30th June 1901—continued.

ARTIOLES, AND COUNTRIES WHENCE IMPORTED.	Quantities.	Value.	ARTICLES, AND COUNTRIES WHENCE IMPORTED.	Quantities.	Value.
Oil—cont. Cotton Seed: United States	_	\$ 3,229	Ready - made Clothing (see also "Oiled Clothes"): United Kingdom Canada United States	_	\$ 226,345 29,954
Linseel: United Kingdom Canada Foreign Countries	=	22,452 2,474 101	United States Other Foreign Countries Total		44,834 1,065 302,198
Total		25,027	a		
Oil Cake: United Kingdom Canada United States Total		55 5,782 28,276 34,113	Salt: United Kingdom Canada St. Pierre Portugal Spain Italy United States	 - - -	528 11,048 4,246 13,678 87,553 1,543 9,287
Oiled Clothes (a) (see	 		Total	_	127,988
also "Ready - made Ciothing"): United Kingdom Canada St. Pierre United States Total	= = = = = = = = = = = = = = = = = = = =	6,030 19,735 123 12,615 38,503	Soap (including Soap Powders): United Kingdom St. Pierre United States Total		16,617 13,651 36 6,560 36,864
"Oleo" (see under "Butter"). Paint: United Kingdom	_	28,745	Spirits: Brandy: United Kingdom	Gallons, 1,478	2,004
Canada St. Pierre United States	<u> </u>	8,610) 91 7,276	France	2,174	2,260
Total		44,722	Total	3,652	4,264
Paper Hangings: United Kingdom Canada Foreign Countries Total	·	14,657 4,920 861 20,438	Rum: United Kingdom Canada British West Indies Foreign Countries Total	Gallons. 7,580 4,665 37,562 66 49,873	4,242 2,309 14,900 99.
Peas: Canada Other Countries Total		19,691 1,891 21,582	Whiskey: United Kingdom Other Countries	Gallons. 17,550 330	25,677 488
Pork: Canada United States Other Countries	Barrels. 2,544 25,529 15	31,704 328,999 215	Total Stationery (o):	17,880	26,165
Total	28,088	360,918	United Kingdom Canada St. Pierre	-	21,895 28,868 2
Potatoes: Canada Other Countries	Bushels, 37,952 626	9,367 335	United States Total		17,929 68,194
Total Railway Cars, Locomo-	38,578	9,702	Sugar: Loaf, Cube, &c.: United Kingdom	Lbs. 94,624	2,881
tives, and Materials: United Kingdom Canada	=	19,221 21,744	Other Countries Total	6,655	3,103
Holland United States	=	2,883 2,775	Maple:		
Total		(b) 46,573	All Countries		400

(a) Including oiled cloth.
 (b) Sio in original.
 (c) Inclusive of Printing Paper, Paper Bags, Millboard and Strawboard and Playing Cards.

QUANTITIES and VALUE of PRINCIPAL ARTICLES (including Bullion and Specie) Imported from Various Countries during the Year ended 30th June 1901—continued.

ARTICLES, AND COUNTRIES WHENCE IMPORTED.	Quanțițieș,	Value.	ARTICLES, AND COUNTRIES WHENCE IMPORTED.	Quantities.	Value.
Sugar—cont. All other kinds: United Kingdom British Possessions Germany United States'	Lbs: 2,151,336 39,089 1,040,569 1,002,808	\$ 59,590 1,431 27,874 32,418	Tinware (see under "Hardware"). Tobacco: Unmanufactured (Leaf and Stems):	Lbs.	\$
Other Foreign Countries	763	39	Canada	584.	6
Total	4,234,565	121,352	United States	260,917	15,926
	1		Total	261,501	15,932
Cea: United Kingdom Coylon Canada Foreign Countries	Lbs. 721,046 286,992 105,178 10,481	114,429 36,678 17,423 1,7.12	Manufactured (other than Cigars and Cigarettes): Canada United States Other Countries	Lhs. 51,527 201,447 8,241	10,064 34,315 1,359
Total	1,123,697	170,272	Total	256,215	45,738
Pextiles: (See also "Canvas" and "Hemp, &c."). Cotton Subrics: United Kingdom Canada St. Pierre United States Total		176,985 14,261 38 32,645 223,929	Cig.re and Cigarettes: United Kingdom Canada British West Indies Holland United States Other Countries Total		4,582 1,329 1,758 1,221 3,413 1,545
Dress Goods: United Kingdom Canada St. Pierre United States Total		95,525 9,225 5 2,424	Wine: United Kingdom Portugal Spain Other Countries Total	Gallons. 1;361 4,126 3,437 571	2,997 10,517 2,703 638
Flannels: United Kingdom Canada United States Total Thread, Twines (other than Fishing) and Marlins:		47,594 8,301 4,647 55,542	Wood and Timber: Lumber: Canada United States Other Countries Total	M. Ecct 897 743 47	12,657 16,096 2,107 30,870
United Kingdom Canada United States	=	29,807 2,332 1,533	Masts, Spars and Staves : Canada United States	-	14,984 7,852
Total		33,672	Other Countries		707
Tweeds: United Kingdom Canada United States		68,785 10,708 1,825	Yarn of all linds (other than Hemp):	_	23,548
Total		81,318	United Kingdom Canada United States	=	17,515 489 1,977
United Kingdom		170,403 13,477 12,251	Total		20,331
Other Foreign Countries Total		196,227	Bullion and Specie: United Kingdom Canada United States	=	100,535 16,365 161
Tin (Block and Sheet): United Kingdom Canada Sheet		22,635 5,564	Total		117,061
United States Total		28,262	TOTAL VALUE OF- PRINCIPAL AND \$ OTHER ARTICLES & IMPORTED (a)		6,503 6,268

Note.—Conversions into sterling have been made at the rate of \$4.86 $\frac{2}{3}$ to the £.

(a) Including imports into Labrador.

NEWFOUNDLAND.

No. 14.—QUANTITIES and VALUE of PRINCIPAL ARTICLES of DOMESTIC PRODUCE EXPORTED to VARIOUS COUNTRIES during the Year ended 30th June 1901.

·					
ARTICLES, AND COUNTRIES TO WHICH EXPORTED.	Quantities.	Value.	ARTICLES, AND COUNTRIES TO WHICH EXPORTED.	Quantities.	Value.
Copper Ore: United Kingdom Canada United States	Tons. 35,438 150 35,073	\$ 212,599 2,200 175,380	Iron: Ore: United Kingdom Canada Gormany	Tons. 17,080 243,444 2,300	\$ 17,080 243,444 2,300
Total	70,661	390,179	Germany Holland United States	72,025 120,705	72,025 120,705
Fish: Dried Cod:	Quintals.		Total	455,554	455,554
United Kingdom Gibraltar Canada British West Indies Portugal Spain Italy United States American West Indies Brazil Other Foreign Countries	95,559 181,625 21,921 67,425 276,647 84,112 6,500 37,594 1,941 458,249 1,534	358,784 583,601 78,783 298,994 1,187,026 364,213 30,000 154,719 8,275 2,099,981 7,004	Oil: Cod: United Kingdom Gibraltar Canada Germany United States Total	Tuns. 3,010 62 161 1,870 5,103	223,509 4,092 13,206 30 144,492
Total	1,233,107	5,171,910	Cod Defined Cod Times	Gallons.	
Herrings: Frozen: Canada	Barrels. 14,635	18,291	Cod Refined (Cod Liver): United Kingdom Canada Foreign Countries	11,414 10,261 1,295	4,330 7,773 607
United States	25,423 40,058	62,132	Total	22,970	12,710
Pickled: United Kingdom Ganada British West Indies United States Republic of Colombia	Barrels. 2,880 41,350 3,539 24,223 45	8,489 95,532 11,662 53,298 300	Seal Oil : United Kingdom Canada Germany Franco United States Total	Tuns. 2,659 2,47 350 878 518 4,652	246,492 24,197 33,200 75,770 44,973 424,632
Total	72,037	169,281			
Salmon (Pickled): United Kingdom Canada British West Indies United States	Tierces. 2,877 1,753 580 1,130	71,528 29,767 9,400 22,972	Whate Oil: United Kingdom Seal Skins: United Kingdom	No. 251,920	220,188
Other Countries Total	6,647	5,434 189,101	Other Countries	74,722 521	62,217
Lobstors (preserved): United Kingdom Canada	Cases, 17,391, 6,692	217,379	Wood and Timber:	327,163	282,895
Donmark	400 6,147 2,100 1,612	79,701 4,950 76,123 26,075 19,431	Lumber: United Kingdom United States Other Countries		57,736 2,607 1,809
United States Other Foreign Countries	1,529 400	19,991 4,851	Total	-	61,652
Total	36,271	448,501	Pulp Wood: United Kingdom	Bales. 22,322	37,820
Furs: United Kingdom	=======================================	27,697 17,148 925 4,081	Total Value of Principal and OTHER ARTICLES		2,954
Total		49,851	OF DOMESTIC PRODUCE EXPORTED(a)	1,69	1,703

Note,—Conversions into sterling have been made at the rate of \$4.863 to the £. (a) Including exports from Labrador.

No. 15.—RATES and AMOUNT of CUSTOMS DUTIES levied on PRINCIPAL DUTIABLE ARTICLES IMPORTED during the Year ended 30th June, 1901.

PRINOI	PAL DU	TIABI	e Àrt	HOLE	3.	RATES OF DUTY LEVIED DURING THE YEAR ENDED 30TH JUNE 1901. (a)	Amount Received
	IMPOR	T Du	TIES.			\$ Cta.	\$
Bacon and Hams	•••	•••	•••	•••		Smoke-cured, 3 cts. per Lb. and 10% ad val.; Dry, salted, or pickled, 2 cts. per Lb.	10,790
Beef, Salted	•••	•••	•••	•••	per Barrel.	\$1, including duty on the barrel.	20,394
Beer and Ale:							·
In the Bottle	•••	per	· Gallo	n or 6	reputed Qts.	40 cts.)
In the Cask	•••	•••	•••	•••	per Gallon.	35 cts.	4,345
Butter and Oleom	argarine		•••	•••	per Lb.	3 cts. (b)	16,614
Cabinetware, Fanc	y Writi	ng De	sks, &	o., and		35%	-
Billiard Tables Canvas, Sail	•••	•••	•••	•••	ad val.	5°/ _c .	22,283 2,519
Cheese	•••	•••	•••	•••	per Lb.	3 cts.	5,808
Clothing, Ready-n	ade	•••	•••	•••	ad val.	30°/ _o to 40°/ _o	108,112
Coffee	•••		•••	•••	per Lb.	Green, 5 cts.; roasted, 7 cts.	2,984
Cordage	•••	•••	***		•	0 014	•
Cotton (sce under '	·Tertil	ריי			**	J 012	5,414
Earthen and Chin		~ ,.			ad val:	30°/ ₀ and 35°/ ₀	12,128
Fishing tackle		•••	•••	•••		10°/ ₀ to 35°/ ₀ (c)	·
Floorcloths	•••	•••	. ***	•••	29	35%	7,938
	•••	•••	•••	•••	non Ronnel		5,759
Flour	•••	•••	•••	•••	per Barrel	25 cts. including duty on the barrel (b) Fresh: Apples, 50 cts. per barrel; Other 10% ad val. Dried: Apples, 2 cts. per	79,744
Fruit, Fresh, Drie	i, and P	reserv	red	•••		{ lb.; Other, 3 cts, per lb. Fruit in air-	40,688
a. t				n •	1 . 6 9 4 33	tight packages 30%, ad val.; preserved in spirits, 40%, ad val.]
Grain:—Oats			•		el of 34 lbs.	0 05 (b)	9,631
Hardware and Cut Agricultural Im	lery, in plement	ciudin ts, and	ig Nail l Tools	8, }	ad val.	10°/ _o to 35°/ _o	43,377
Tinware and Ho	llowwa	re	•••	•••	,,	35°/,	6,085
Hats, Caps and Bo	nnets	•••	•••	•••	,,	35°/ ₀	20,744
fron and Steel (in	cluding	Ноор)	•••	,,	5% to 30% (d)	7,496
Leather	•••		•••	•••	,,	20°/ ₀ to 30°/ ₀	35,623
Leather Wares	•••	•••	•••	•••	"	Belting, 10%; Other, 35%	29,921
Live Stock :						, ,	,
Oxen, Cows, and	Buļls ((exclu	ding C	alves]) "	20°/,	15,259
Meats: Canned		•••	•••	•••		30%	7,388
Fresh		•••	•••	•••	per Ļb.	0 02	5,111
Medicines (includi	no Den	gg and	l Chem	icala	' '	20°/ ₀ and 30°/ ₀ (e)	17,632
Molasses	6 22 44	Po with	- OMOM	-	per Gallon	(If the produce of sugar cane, 7 cts. per lb. ;	} 50,539
Oil :—Coal, Kerose	mo ke	•••	•••	•••	-	Other, 35% ad val. 0 06 (b)	39,620
					,,		

⁽a) An additional charge of 10% on the duty, leviable at the rates given, was imposed on all articles subject to duty (except flour, molasses, and coal).

(b) With an additional duty when imported from countries the fishermen of which have the privilege of taking codfish on all parts of the coast of Newfoundland and its Dependencies, and in which countries duties are or shall hereafter be levied upon fish, or the produce of the fisheries, exported from this Colony to such countries, as follows:—

							•
Pork	•••	•••	•••	•••	•••	per barrel	0.75
Flour	•••	•••	•••	•••	•••	1)	0.75
Butter	•••	•••	•••	•••	•••	per 100 lbs.	
Tobacco	•••	•••	•••	***	•••	"	5.00
Oil, kerosene	•••	•••	•••	•••	•••	per gallon	0.02
Oats	•••	•••	•••	•••	•••	per bushel	0.10

⁽c) Lines and Twines used in connection with the fisheries (not including sporting tackle) free.
(d) Boiler and ships' plates, pig-iron, and hoops for herring-barrels, free.
(e) All medicinal preparations containing over 30% of alcohol pay an import duty of 50% ad val.

RATES and AMOUNT of CUSTOMS DUTIES levied on PRINCIPAL DUTIABLE ARTICLES IMPORTED during the Year ended on the 30th June, 1901—continued.

	PRINCI	PAL D	JTÌABL	e Ar	ricre	S.	RATES OF DUTY LEVIED DURING THE YEAR ENDED 30TH JUNE 1901. (a)	AMOUNT RECEIVED.
		Імро	ŔŦ DU	riés.	-cont.		\$ Cts.	\$
Paint	•••	•••	•••	•••	•••	ad val.,	20°/ ₀ to 40°/ ₀	13,997
Pork	· •••	•••				per Barrel	Bolly, Back, Family Mess and Loin, \$2, including duty on the barret; Pigs' Heads, Hocks, Feet, and Ribs, \$1: Other, \$150 cts., including duty on the barret. (b)	42,940
Salt	•••	•••					Dairy and Table, 10% ad val.; Other, 20 cts. per Ton.	10,288
Soap (inc	luding S	oap`Po	wders)	•••	`	ad val.	Harness Soap, 20%, ; Soap Powders, 30%, ; Other, 35%,	12,920
Spirits: Brandy	·		per	Gall.	. not e:	ccecd. Proof	3 20	10,801
Gin	•••	•••		**	,,	2)	2 40	4,881
Rum	•••	•••		:,	27	**	2 20	87,271
Whiske	у	•••		23	29	**	2 80	47,385
Sugar (L	onf, Cube	, and (Castor)	•••		per Lb.	0 04	2,371
" Ot	her (excl	uding	Maple.S	Sugar):		0. 02	86,004
Tea	•••	•••	•••	•••	•••	ad ral.	30°/ _o	48,736
	(sec also '	Canvo	ıs ") :					٠.
Cotton	Fabrics	•••	•••	•••	•••	27	30°/。	67,146
Dress 6	aboods	•••	•••	•••	•••	32	30°/。	32,123
Tweeds	· · ·	•••	•••	•••	•••	**	30%	24,395
All oth	er Textil	es	•••	·,•		"	10° ₆ .tv 35° ₆ (c)	92,544
Tobacco: Unman	wfacture	d	•••		•••		Leaf and Stems 40.cts. per lb. (if stripped or partly manufactured an additional 5% ad ral.). Stems for the manufacture of Snuff, 50 cts. per 100 lb.	33
Manufa	cțured	•••	•••	•••	•••	•••	30 cts, per Lb. and 5% ad val. (b)	81,529
Cigars	and Ciga	rettes	•••	•••	•••		Cigars, \$9 per M. and 20% ad ral.: Cigarettes, \$5 per M. and 30% ad ral.(b)	} 12,241
Wood :—	Lumber	•••,	110	r M. j	feet (1	inch thick)	Grooved or planed, \$5; Beech, Oak, Pitch Pine, Elm, Greenheart, Wych Hazel, and Ironwood, \$1; Other, \$3 and \$3.50.	4,286
Amount o	of "Addi	tional :	Dut y' '	(a)	•••			146,282
					"		NT OF IMPORT DUTY RECEIVED UPON	1,752,125
						PRINCIPA	L AND OTHER ARTICLES ' (£	360,026

Note.—The importation of prison-made goods is prohibited.

Conversions into sterling have been made at the rate of \$4.863 to the .c.

(a) See note (a) on previous page.

(b) See note (b) on previous page.

(c) Cotton and hemp yarn, free:

No. 16.—Amount Deposited in and Withdrawn from the Government Savings Bank during the Year ended 31st December 1900, with the Number of Depositors and the Amount standing to their Credit at the end of that Year.

	AMOUNT.						
NUMBER OF DEPOSITORS AT END OF YEAR.	Deposited (including interest).	Withdrawn.	Standing to Credit of Depositors at end of Year, including accrued interest,				
3,747	\$ 318,274	\$ 228,354	\$ 1.193,708				

No. 17.—ESTIMATED NUMBER of LETTERS, &c., dealt with during the Year ended 30th June, 1900.

	LETTERS AND POST CARDS	Newspapers, Book Packets, Circulars, &c.	Parcels,
Internal	1,130,000	1,000,000	7 200
Tomas	570,000	2,760,000	20,171

Note.—Particulars as to Money Orders Issued and Paid are not available.

No. 18.—RAILWAYS. There were 638 miles of line belonging to the Government, and 18 miles of private line open for traffic at the end of the Year 1900, but no returns of the working of the lines are available. The Government railways are leased for a term of years to a private individual.

No. 19.—EXTENT of LAND under CROP and PASTURE, with PRODUCE of PRINCIPAL CROPS, according to the Census taken in each of the Years 1891 and 1901.

							1891.	1901.
LAND UNDER	Orop	AND]	Pastu	RE:				
Crop	•••	***	•••	•••	•••	Aores	20,524	
Pasture	•••	•••	•••	•••	•••	,,	48,970	ved.
PRODUCE OF I	PRINC	IPAL (CROPS :	:				Information not received.
Oats	•••	•••	•••	•••	•••	Bushels	12,900	not
Hay	•••	•••	•••	•••	•••	Tons	36,032	ion
Potatoes	•••	•••	•••	•••	•••	Barrels	481,024	ra a s
Turnips	•••	•••	•••	•••	•••	,,	60,235	Info
Cabbage	•••	•••	•••	•••	•••	,,	81,370	
Other roo	t crop	s		•••	•••	"	5,011	

No. 20.—Number of each description of LIVE STOCK, according to the Census taken in each of the Years 1891 and 1901.

Î		К	INDS (cĸ.			j	1891.	1901.
Horses									No. 6,138	No. 8,718
Horned	Cattle			•••	•••	•••			23,822	32,494
Sheep	•••			•••	•••		•••]	60,840	75,685
Swine			•••		•••		•••	!	32,011	34,279
Goats			•.•	•••	•••	•••	•••		8,715	. Cannot be given.

NEWFOUNDLAND.

No. 21.—Average Prices of various Articles during the Year ended 30th June, 1900.

		AF	TICLI	cs.		,		Average Prices during 1899-1900.
Wheaten Flou	ır		•••	per	Barre	el of 1	96 <i>Lhs</i> .	\$3 30 cts. to \$5
Wheaten Bres	vd.	***	•••	•••	•••	•••	per.Lb.	4 cts. to 5 cts.
Horned Cattle	3	•••		•••		•••	Each	\$30 ,, \$60
Horses		•••	•••	•••	•••		12	\$40 ,, \$100
Objective	•••	•••	•••	•••	•••	•••	",	\$3 ., \$5
A	•••	•••	•••	•••	•••	•••	•,	\$3
O-2	•••	•••	•••	•••	•••		•4	\$8 to \$14
Milk	•••	•••		•••	•••	ner	Gallon	27 ets. to 30 ets.
Butter, Fresh		•••	•••	•••	•••		per Lb.	30 cts.
' C 1	•••	•••	•••	•••	•••	•••	,,,	22 cts. to 25 cts.
Chann	•••	•••	•••	•••	•••	•••	**	15 cts. ,, 30 cts.
D 4 D 1	•••	•••	•••	•••	•••	•••	**	1)
Mutton	•••	•••	•••	•••	•••	•••	**	} 15 ets. ,, 17 ets. (a)
- '	•••	•••	•••	•••	•••	•••	**	II · " · "
Rice	•••	•••	•••	***	•••	•••	,,	4 cts.
Coffee (Green)	•••	•••	•••	•••	•••	"	20 cts. to 25 cts.
M's -	•••	•••	•••	•••	•••	***	**	40 cts. ,, 80 cts.
Sugar	•••	•••	•••	•••	•••		er Civt.	\$8 ,, \$12
	•••	•••	•••	1)0	er Ion	of 2,2	40 Lbs.	\$6
Wine, accordi	ng t	o sort	•••	•••	•••	per	Gallon	\$3 to \$18
Brandy	•••	•••	•••	•••	•••		**	\$6
Beer	•••	•••	•••	•••	•••	•••	**	60 cts. to \$1
Tobacco		•••	•••	•••	•••		per Lb.	40 cts. ,, 70 cts.

⁽a) In early winter these articles are imported largely from Prince Edward Island, the prices ranging from 4 cts. to 7 cts. per 1b. per quarter or carcase.

No. 22.—AVERAGE RATES of WAGES for VARIOUS DESCRIPTIONS of LABOUR during the Year ended 30th June, 1900.

	Descr	WAGES DURING 1899- 1900.				
Domestic	e, with board	and lodging	•••	•••	per Annum {	Male, \$120 to \$140 Female, \$40 to \$50
Prædial	ditto	ditto	•••	•••	"	\$100 to \$120 (a)
Trades			•••	•••	Per Day	\$1 20 cts. to \$2

⁽a) These rates apply to Spring and Summer only; at other seasons the work is paid for at the rate of 80 cts. per day.

No. 23.—ABSTRACT of METEOROLOGICAL OBSERVATIONS taken at St. John's (125 feet above Sea-level) during the Year 1900.

							THE AIR IN THE	n
	•	Monti	is,			Absolute Maximum.	Absolute Minimum.	RAINFALL.
						Deg. Fah.	Deg. Fah.	Inches.
January		•••	•••	•••		1 54	_ 2	6.2
February	•••	•••	•••	•••		40	12	3.2
March	•••	•••	•••	•••	•••	40 45 54	_ 2 '	อ้'อี
April	•••	•••	•••	•••	•••	54	20	6.2
May	•••	•••	•••	•••	•••	60	30	2.2
June	•••	•••	• •	•••	•••	81	31	3.4
July	•••	•••	•••	•••	•••	79	31 43 37	4.4
August	•••	•••	•••	•••	•••	77	37	2.4
September	•••	•••	•••	***	•••	81 79 77 84 65	1 31	2·4 5·7
October	•••	•••	•••	•••	•••	65	l 29 li	2.4
November	•••	•••	•••	•••	•••	. 60	18 9	5.3
December	•••	•••	•••	•••	•••	37	9 1	0.2
For 7			•••	•••	•••	84	- 2	47:4

BERMUDA.

No. 1.—AREA, and TOTAL POPULATION of EACH SEX and COLOUR, according to the Census taken in each of the Years 1891 and 1901.

		POPULATION. (Exclusive of Naval and Military Forces.)										
Area.	YEARS.		WHITE. COLOURED.) .	TOTAL.				
		Males.	Females.	Total.	Males.	Females.	Total.	Males.	Females.	Total.		
Square Milcs 19	{ 1891 1901	2,739 3,149	2,951 3,234	5,690 6,383	4,297 5,457	5,026 5,695	9,323 11,152	7,036 8,606	7,977 8,929	15,013 17,535		

No. 2.—Number of Births, Deaths, and Marriages during the Year 1900.

Віктнѕ.	DEATHS.	Marriages.
681	423	.152

No. 3.—Number of State-Aided Primary and Secondary Schools and of Scholars on the Registers, and Amount of Receipts from Government Grants and School Fees, during the Year 1900.

		Зонова	RS ON THE RE	RECEIPTS.			
DESCRIPTION OF SOROOL.	STATE-AIDED SCHOOLS,	Males.	Fomales.	TOTAL.	Government Grants-in-aid,	School' Fees,	
Primary	No. 23 2	No. 698 78	No. 622	No. 1,820	£ 1,184 (a) 97	£ 559 (a) 185	

Note.—In addition, there were 30 primary and 4 secondary schools receiving no Government grants.

(a) The receipts for one of the schools were for five months only.

No. 4.—Number of Persons apprehended or Summoned, Convicted, and Acquitted during the Year 1900.

	- 7						<u> </u>			
		Number of Persons Convicted.								
		For Pradial Larceny.	For other Offences against Property.	For Offences against the Person.	Other Offences.	Total.	PÉRSONS ACQUITTED OR DISCHARGEI			
In Inferior Courts			. 11	56-	77	144	65			
In Superior Courts	•••	_	2	3		5	10			

No. 5.—TOTAL GROSS AMOUNT of the PUBLIC REVENUE and EXPENDITURE in each of the Years 1898, 1899 and 1900.

	1898.	1899.	1900.
REVENUE (a) Expenditure (b)	£ 38,923 37,603	£ 39,956 37,443	40,125 (o) 43,682

No. 6.—Gross Amount of the various Branches of Public Revenue and Expenditure during the Year 1900.

BRANCHES OF REVENUE.	GROSS AMOUNT.	Branches of Expenditure.	GROSS AMOUNT.
Customs:	£	Gevernor	£ (a) 690
Import Duties	32,360	Legislature	2,518
Import Duties	02,000	Colonial Secretary	495
Landing Tax on Spirits	34	Receiver-General	2,060
Lighthouse Tolls	1,602	Colonial Surveyor's Department	7,010
Lighthouse Tolls	1,002	Administration of Justice	1,922
Auction Duty	72	Police and Gaols	3,355
Fees of Office	107	Ecclesiastical	1,113
rees of Office	107	Education	1,902
Fines of Court	116	Lunatic Asylum	1,162
D. 1.1.D.	4 000	Public Health	923
Postal Revenue	4,339	Registration of Births, &c	265
Reimbursements	1,126	Library, Public	59
<u>.</u>	***	Lighthouses	658
Immigration	113	Pilotage	293
Savings Bank	138	Immigration	86
		Post Office	4,800
Miscellaneous	118	Powder Fund	449
		Savings Bank, Management	(b) 6,272
		Annuities, Gratuities, &c	851
		Refunds of Duty	998
		Interest	1,970
		Encouragement of Agriculture	2,625
		Rents	77
		Miscellaneous	1,629
_			
TOTAL (a)	40,125	Тотац (а)	43,6 /2
		Loan to the Savings Bank	2,000
Loan raised	5,500	Loans repaid from Revenue	700
		Payments to Sinking Funds	1,150

Note.—The Military and Naval establishments are maintained by the Imperial Government.

(a) Exclusive of an annual Grant of £2,200 from the Imperial Government in part payment of the Governor's Salary,

(b) Inclusive of £6,000 refunded to the Savings Bank, which, owing to a defective audit, had been previously paid from the Savings Bank Funds into the Treasury.

Note.—The figures in the above table are exclusive of an annual grant of £2,200 from the Imperial Government in part payment of the Governor's salary.

(a) Exclusive of loans raised.

(b) Exclusive of Loans repaid and of payments into the Sinking Fund.

(c) Exclusive of a loan of £2,000 to the Savings Bank, but inclusive of a refund of £6,000 to that bank. See note (h) to the next Table.

506. BERMUDA.

No. 7.—TOTAL AMOUNT of PUBLIC DEBT outstanding at the end of the Year 1900, with the -various-RATES of finterest payable thereon.

RATES OF INTEREST.	AMOUNT OF DEBT OUTSTANDING.
4 per Cent	£ -5,500
44 "	140,000
Various rates from 318 to 45 (average 48)	4;100
TOTAL	49,600

No. 8.—Number and Tonnage of British and Foreign Vessels Entered and Cleared in each of the Years 1898, 1899, and 1900.

				-	ENTE	RED.			CLEARED.						
YEARS.		BRIT	BRITISH. FORE		EIGN. TOTAL.		BRI	rish.	For	Foreign.		TAL.			
3			Vessels.	Tons.	Vessels.	Tons.	Vessels.	Tons.	Vessels.	Tons.	Vessels.	Tons.	Vessels.	Tons.	
1898		•••	174	201,604	37	29,991	211	234,595	173	205,147	37	32,214	210	237,361	
1899		•••	187	239,064	45	44,393	232	283,457	187	244,366	42	40,956	229	285,325	
1900	•••	•••	210	289,792	62	76,186	272	365,978 I	211	289,327	59	74,527	270	363,854	

No. 9.—Number and Tonnage of Sailing and Steam Vessels of Each Nation Entered and Cleared during the Year 1900.

			!		ENT	ERED.					OLEA	RED.		
NATION OI VESSI	F	:	SAIL	ing.	STEAM.		To	rai.	SAII	iling. Steam. T		To	Total	
7 1300			Vessels.	Tons.	Vessels.	Tons.	Vessels.	Tons.	Vessels.	Tons.	Vessels.	Tons.	Vessels.	Tons.
British		•••	20	6,482	190	283,310	210	289,792	21	6,074	190	283,253	211	289,327
Rușșian	•••		3	1,560	_	-	3	1,560	1	345	_	_	1	345
Norwegian	•••	•••	1	364	6	6,090	7	6,454	1	364	6	6,090	7	6,454
Danish	•••		2	660	2	3,198	4	3,858	2	660	2	3,198	4	3,858
German		•••	_	-	15	17,839	15	17,839	_		14	16,882	14	16,882
Spanish	•••		-	-	4	8,892	4	8,892	-	-	4	8,892	4	8,892
Italian	•••	•••	-		8	16,639	8	-16,639-	_		8	16,639	8	16,639
Austro-Hu	ngaria	ın	_	-	. 5	10,540	5	10,540	_		5	10,540	5	10,540
Amèrican		•••	11	4,469	4	3,729	15	8,198	11	4,984	.4	3,727	15	8,711
Uruguayan	ı	•••	_	_	1	2,206	1	2,206	-	-	1	2,206	1	2,206
TOTAL	·	•••	37	13,535	235	352,443	272	365,978	36.	12,427	234	351,427	270	363,854

Yo. 10.—NUMBER and TONNAGE of BRITISH and FOREIGN VESSELS ENTERED and CLEARED from and to EACH COUNTRY, with CARGOES and in BALLAST, during the Year 1900.

COUNTRIES FROM		With C	ARGOES.			In Ba	LLAST.		WITH C	Argoes .	and in B	allast.
AND TO WHICH ENTERED AND CLEARED	Brit	nar.	Fore	ign.	Brit	ish.	Fore	ign.	BRIT	usu.	Fore	ign.
	Vessels.	Tons.	Vessels.	Tons.	Vessels.	Tons.	Vessels.	Tons.	Vessels.	Tons.	Vessels.	Tons.
					ENTERED.							
United Kingdom	20	29,272	5	1,653	10	18,586	1	1,552	30	47,858	. 6	3,205
3ritish Possessions	59	56,645	12	11,439	1	1,745	-		60	58,390	12.	11,439
Russia	3	5,308~	-	<u> </u>	_	_	-	_	3.	5,308	-	_
Danish Possessions	1	2,270	_		_	_	_	_	1	2,270		
Germany	3	5,188	7	13,082	1	2,657	_	_	4	7,845	7	13,08
Dutch Possessions	3	6,543	3	5,730	_	_	_		3	6,543	3	5,730
French ,,		-			2	3,810	_		2	3,810	. —	_
Portuguese Posses- {	_	_	_		2	4,384		_	2	4,384	l	
sions \$. 6	9,833	5	9,806	1	1,402			7	11,235	 5	9,806
Spanish Possessions	Ů	0,000	١	3,000	4		_	_	4] ''	"	5,000
-		0.700	[_		6,298			· ·	6,298		
Italy	3.	3,783	3	6,461	. 9	17,608	2	5,090	12	21,391	5	11,55
Japan	1	2,190	_	_	-	-	-	_	1	2,190	_	
United States	69	91,018	20	16,741	-1	7,152	2	500	73	98,170	22	17,24
Chile	2	4,962	-	-	-	-	-		2	4,962	_	_
Other Foreign Countries	6	9,133	2	4,132	-	-	-		6	9,138	2	1,13
OF BRITISH AND OF FOREIGN	176	226,150	57	69,011	34	63,612	5	7,142	210	289,792	62	76,18
(Vessels		29	3			3	9				72	
TOTAL Tons		295,1	194			70,	784			368	,978	
					CLEARED.				•			
United Kingdom	3	6,303	_		1_	_	1_	l	. 3	6,803	 -	<u> </u>
British Possessions	62	61,761	5	5,084	5	3,288	2	1,241	67	65,049	7	6,32
Russia	1	2,086	_ "		_ "				1	2,086	_	"
Danish Possessions	9	18,077		3,828	_	_	1	276	9	13,077	5	4,10
•	, ,	10,077	1			_	1	210	ľ	10,077	,	1,68
Germany	_	_	1	1,682	-	_	-	_	-		1	1,08
Dutch Possessions		_	-		-	_	-	_	-	_		-
French " Portuguese Posses-	-		1	334	-	_	∥ —	_	-	_	1	33
sions }	-	-	-	-	-	-	-	-	-	- `	r —	-
Spain	_	-	-	-	-	-	-	-	-	-	-	-
Spanish Possessions	_	-	-	_	-	-		-	-	-	-	-
Italy	-	-	2	3,952	-	-	-	-	-	-	. 2	3,98
Japan		-	-	-	-	-	-	-	-	-	-	-
United States	76	119,916	24	42,419	51	75,427	15	12,944	127	195,843	39	55,36
Chile Other Foreign }	- 4	7,469	- 3	2,383	-		-	384		7,469	, -	2,70
TOTALS OF BRITISH AND	ļ	210,612		59,682	56	78,715		14,845	<u> </u>		59	74,55
	I				75				270			
of Foreign) (Vessels			95		į.	,	7 -		1		70	

No. 11.—Number and Tonnage of Vessels Entered and Cleared at each Port, with Cargoes and in Ballast, during the Year 1900.

			ENTE	RED.				CLEA	RED.	-	·	
Ports.	WITH CARGOES.		In Ba	LLAST.	To	ral.	WITH C	ARGOES.	In Ballast.		TOTAL.	
	Vessels.	Tons.	Vessels.	Tons.	Vessels.	Tons.	Vessels.	Tons.	Vessels.	Tons.	Vessels.	Tons.
Hamilton	164	184,777	11	20,090	175	204,867	135	166,110	43	42,664	178	208,774
St. George	69	110,417	28	50,694	97	161,111	60	104,184	32	50,896	92	155,080
TOTAL	233	295,194	39	70,784	272	365,978	195	270,294	75	93,560	270	363,854

No. 12.—TOTAL VALUE of the IMPORTS and EXPORTS of MERCHANDISE and of BULLION and SPECIE in each of the Years 1898, 1899, and 1900.

,		Years.			Imports (a).		Exports.			
,		YEARS.		Merchandise.	Bullion and Specie.	Total.	Merchandise.	Bullion and Specie.	Total.	
	1898 1899 1900			£ 351,274 394,388 397,136	£ 199 218 153	£ 351,473 394,606 397,289	£ 106,104 119,151 93,769	£ 7,799 6,666 5,712	£ 113,903 125,817 99,481	

⁽a) Exclusive of Government Stores.

No. 13.—TOTAL VALUE of IMPORTS and EXPORTS (including BULLION and SPECIE) from and to EACH COUNTRY, distinguishing the EXPORTS of DOMESTIC and other PRODUCE, during the Year 1900.

				EXPORTS.	
Countries.		IMPORTS. (a)	Produce of Bermuda.	Produce of other Countries.	Total.
United Kingdom	 •••	.£ 104,009	£ 4,313	£ 370	£ 4,683
British Possessions: Dominion of Canada	 	31,488 2,668 3,462 2,087 1,868	845 208 202 319 86	1,226 143 126 245	2,071 351 202 445 331 3,400
United States Other Foreign Countries	 	250,729 978	83,505 37	7,776 80	91,281 117
Тотац	 •••	397,289	89,515	9,966	99,481

⁽a) Exclusive of Government Stores.

No. 14.—QUANTITIES and VALUE of PRINCIPAL ARTICLES (including Bullion and Specie) Imported from various Countries during the Year 1900.

	,			,	
ARTICLES, AND COUNTRIES WHENCE IMPORTED.	Quantities.	Value.	ARTICLES, AND COUNTRIES WHENCE IMPORTED.	Quantities.	Value.
Beer and Ale: United Kingdom Foreign Countries	=	£ 15,887 815	Cotton Goods: United Kingdom United States Other Countries	. =	.c 10,972 8,692 66
Total	_	16,702	Total		19,730
Bicycles and Acces-					
sories : United Kingdom	_	49	Drugs:		
British Possessions United States		154 4,529	United Kingdom Canada	_	1,661 204
. Total	_	4,732	United States Total	<u> </u>	3,859 5,724
			Total		0,121
Box Material : Canada	_	3,351	Earthenware and Glass- ware:		
United States		168	United Kingdom Canada	_	2,837 2
Total	_	3,519	United States		1,438
			Total		4,277
Bran: United States		3,166			***************************************
			Fancy Gocds: United Kingdom		3,457
Bread :			British Possessions United States	_	75 1,988
United Kingdom Canada		740 407	Total		3,520
United States		2,506			
Total	_	3,653	Fertilizers.		
			United Kingdom Canada	_	104 68
Building Materials: United Kingdom		1,190	United States		5,060
Canada United States		86 3,416	Total	_	5,232
Total		4,692			
			Fish, Preserved: United Kingdom	_	298
Butter:	Crots.	,	Canada United States	=	3,396 1,498
Canada United States		3,300 12,554	Total		5,192
Total	8,190	15,854		***************************************	CTNESANIEWO
		 			
Oheese:	Crots.	90	Flour and Meal:		1,187
United Kingdom Canada United States	220	28 608	United States Total		17,295
United States Total	7 010	3,487	Total		18,482
2002		0,101	Fruit:		
Clothing			Dried: United States Other Countries	_	2,138 202
Clothing: United Kingdom British Possessions	1	5,064 167	m		2,340
United States		3,102	Total		4,040
Total	-	8,333	Ilman I.		
			Fresh: British Possessions United States		2,451 1,859
Coal (a): United States	Tons. 10,667	4,684	m		- 4,310
United States	10,007	*,004	Total		4,010

⁽a) Exclusive of coal imported for the use of the Government (25,309 tons) the value of which was not stated.

510 BERMÜDA.

QUANTITIES and VALUE of PRINCIPAL ARTICLES (including BULLION and SPECIE) IMPORTED from VARIOUS COUNTRIES during the Year 1900—continued.

ARTICLES, AND COUNTRIES WHENCE IMPORTED.	Quantities.	Value.	ARTICLES, AND COUNTRIES WHENCE IMPORTED.	Quantities.	Value.
Furniture : United Kingdom Canada United States	=	£ 624 430 3,212	Lumber: Canada Demerara United States	Feet 241,231 2,000 2,640,529	£ 966 9 8,813
Other Countries Total		4,339	Total	2,883,760	9,788
Grain: Curn: United States	_	4,586	Machinery: United Kingdom United States		161 1,764
Outs: Canada United States	Bushels, 53,098 120,175	3,092 6,286	Total Meat: Beef:		1,925
Total	173,273	9,378	United States	-	6,109
Groceries : United Kingdom British Possessions United States		257 143 6,167	Metal Manufactures (see also "Hardware" and "Machinery"): United Kingdom United States	=	1,037 2,132
Total		6,567	Total	-	3,169
Hardware: United Kingdom British Possessions United States	=	1,822 -111 7,533	Oil : Kerosina : United States	Gallons 303,609	7,034
Total		9,466	Other oil and Paints: United Kingdom Canada United States Other Countries	= =	1,134 124 790
Hay: Canada United States	Bales, 9,405 10,941	1,518 1,581	Total ·		2,053
Total	20,346	8,099	Oilmen's Stores (exclud- ing Groceries, Oils and		
Jewellery and Plated Ware:		9.610	Paints): United Kingdom Sierra Leone	=	8,200 22
United Kingdom Canada United States		2,913 550 2,101	Total		8,222
Total		5,564	Paper and Stationery : United Kingdom		973
Leather, Manufactured : United Kingdom Canada United States	= .	1,588 931 11,460	Canada United States Total		752 2,201 3,926
Total		18,979	Ditta		
Live Stock: Oxen and Cours: United States Other Countries	.Vo. 1,932 28	29,622 282	Potatoes: Canada Other British Possessions United States Total	-	3,650 375 1,676
Total	1,960	29,904			Elizabe auderii
Sheep: Canada United States	Na. 68 2,780	63 3,823	Provisions: United Kingdom British Possessions United States		25 64 17,635
Total	2,848	3,886	Total	-	17,724

511

QUANTITIES and VALUE of PRINCIPAL ARTICLES (including Bullion and Specie) Imported from various Countries during the Year 1900—continued.

		<u> </u>			
ARTICLES, AND COUNTRIES WHENCE IMPORTED.	Quantities.	Value.	ARTICLES, AND COUNTRIES WHENCE IMPORTED.	Quantities.	Value.
Silk Goods: United Kingdom United States Total		£ 5,587 244 5,831	Tobacco (including Cigars and Cigarettes): United Kingdom		£ 1,117 370 1,675 4,268
Spirits (including Cordials): United Kingdom Canada Demerara	Gallon* 14,442 1,240 10,442	5,188 336 1,111	Total		7,810
United States Other Countries Total	3,951 845 30,920	1,359 183 8,177	Wine: United Kingdom Other Countries Total	= ,	2,462 303 2,765
Sugar: United Kingdom Barbados Demerara Other British Possessions United States Total	Cwts. 6,331 2,383 863 363 7,225	5,275 2,153 601 233 5,374	Woollen Goods : United Kingdom United States Total		16,948 178 17,126
Tea : United Kingdom Canada United States	Lbs. 28,052 20,906 39,835	1,117 790 1,780	Bullion and Specie : Specie : Turk's Islands	_	153
Total	88,793	3,687	TOTAL VALUE OF PRIN-) CIPAL AND OTHER ARTICLES IMPORTED (a)	£ 39	7,289

⁽a) Exclusive of Government Stores.

No. 15.—QUANTITIES and VALUE of PRINCIPAL ARTICLES of DOMESTIC PRODUCE EXPORTED to VARIOUS COUNTRIES during the Year 1900.

ARTICLES, AND COUNTRIES TO WHICH EXPORTED.	·	Quantities.	Value.	Artioles, and Countries to which Exported.	Quantities.	Value,
Arrowroot : United Kingdom Canada United States	:::	Cwts, 360 2 44	£ 2,242 12 125	Vegetables—cont. Potatoes: United States		£ 25,207 529
Total		406	2,879	Total	_	25,786
Bulbs: United Kingdom British Possessions United States Total		-	560 21 11,382 11,963	Other (including Tomatoes): British Possessions United States	= .	29 2,515
Vegetables:				Total	-	2,544
Onions: Canada United States Other Countries Total			447 43,039 184 43,670	TOTAL VALUE OF PRIN- GIPAL AND OTHER ARTICLES OF DOMESTIG PRODUCE EXPORTED	£89,515	

512 BERMUDA.

No. 16.—RATES and AMOUNT of CUSTOMS DUTIES levied on PRINCIPAL DUTIABLE ARTICLES IMPORTED during the Year 1500.

PRINCIPAL DUTIABLE ARTICLES.	RATES OF DUTY LEVIED DURING THE YEAR 1900.	AMOUNT PAID INTO THE TREASURY.
IMPORT DUTIES. Malt Liquor	£ s. d. 1 0 0 0 1 0 0 1 0 0 4 0 0 5 0 (u) 0 15 0 (b) 0 1 6 0 0 6 20°/ _o	£ 4,689 328 392 8,056 1,578 948 502
TOTAL AMOUNT OF IMPORT DUTY RECEIVED ON PRI ARTICLES.	NCIPAL AND OTHER	32,360

⁽a) In addition to the duty of 5s. per gallon on apirits, there was a landing tax of 3d. per cask or other package (b) Or 1s. 6d. per lb., at the option of the Importer.

No. 17.—AMOUNT DEPOSITED in and WITHDRAWN from the GOVERNMENT SAVINGS BANK during the Year 1900, with the NUMBER of DEPOSITORS and AMOUNT standing to their credit at the end of the Year.

•	AMOUNT.					
Number of Depositors at END of the Year.	Doposited.	Withdrawn.	Standing to Credit of Depositors at end of Year, including Intorest oredited.			
1,486	£ 14,133	£ 10,849	£ 35,339			

No. 18.—ESTIMATED NUMBER of LETTERS, NEWSPAPERS, POST CARDS, &c., dealt with during the Year 1900.

	Letters.	Posr Cards.	Newspapers,	BOOK PACKETS, SAMPLES, AND CIRCULARS.	Paroris.
Internal	No. 191,672	No. 8,034 ·	No. 48,360	No. 18,616	No.
External (from and to Places Abroad)	732,050	9,150	352,650	73,600	6,385
Точаь	923,722	17,184	401,010	92,216	6,385

Note -There were 20 Post Offices open in the Colony in the year 1900.

No. 19.—NUMBER of MONEY ORDER OFFICES and AMOUNT of MONEY ORDER TRANSACTIONS between the COLONY and PLACES ABROAD during the Year 1900.

Number of	AMOUNT OF MONEY ORDERS.					
Money Order. Offices,	Issued.	Paid,				
No.	£ 12,752	£ 1,947				

513

No. 20.—AVERAGE PRICES of VARIOUS ARTICLES of USE or CONSUMPTION during the Year 1900.

No. 21.—AVERAGE RATES of WAGES for VARIOUS DESCRIPTIONS of LABOUR during the Year 1900.

DESCRIPTIONS OF LABOUR.									AVERAGE RATES OF WAGES.
Domestic: Men: Conchmen, Gardeners, Women, with Prædial: Men (viotual) , (fed by o Women (viotual) Boys (viotual)	withou Board ling the employ	t Boa and I emselvers)	rd Lodging ves) selves)	•••			per Ann " " per Da per Ann por D	ay num	30 <i>l.</i> 36 <i>l.</i> 15 <i>l.</i> to 18 <i>l.</i> 3 <i>s.</i> 6 <i>d.</i> 36 <i>l.</i> 2 <i>s.</i>
Trades: Blacksmiths Carpenters Caulkers Masons Painters Stone-cutters	•••		•••	•••	•••	•••	" " " " " " " " " " "		6s. 6s. 6s. 6s. 6s.

No. 22.—ABSTRACT OF METEOROLOGICAL OBSERVATIONS taken at HAMILTON (30 feet above sea-level) during the Year 1900.

		Mo	nths.				MEANTEMPERATURE OF THE AIR IN THE SHADE, (a)	Rainfall,
	***************************************						Deg. Fah.	Inches.
January	•••	***	•••	•••	• 1 •	•••	67.2	6.92
February	•••	•••	•••	•••	•••	•••	66.0	4.93
March	•••	•••	•••	•••	•••	•••	66.0	4.74
April	•••	•••	•••	•••	•••	•••	67.7	1.47
May	•••	•••	•••	•••	•••	•••	71.8	6.94
June	•••	•••	•••	•••	•••	•••	76·1	4.08
July	•••	•••	•••	•:•	•••	•••	81.5	2.19
August	•••	•••	•••		•••	•••	83.0	5:25
September	•••	•••	•••	•••	•••	•••	81.0	7.95
October	•••	•••	•••	•••	•••	•••	78.6	4.07
November	•••	•••	•••	•••	•••	•••	75.0	3.60
December	•••	•••	•••	•••	•••	•••	69.4	8.74
		For	THE :	YEAR	·	٠	73.6	60.88

⁽a) The Mean Temperatures were obtained from observations taken at 10, 12, and 3 hours, respectively.

11541-1

BRITISH HONDURAS.

No. 1.—AREA, and ESTIMATED POPULATION of EACH DISTRICT for the Year 1900.

District.	STRICT. AREA.		Wu	ITE.	Coro	URED.	Тотаь,			
District.		13 10 26.04	Males.	Females.	Males.	Females.	Males.	Females.	TOTAL.	
Belize		Sq. Miles. 1,732	180	105	6,395	6,893	6,575	6,998	13,573	
Cayo		800	10	4	1,518	1,318	1,528	1,322	2,850	
Corosal		697	8	õ	3,043	2,875	3,051	2,880	5,931	
Orange Walk		1,433	9	÷	3,566	2,844	3,575	2,848	6,423	
Stann Creek		2,000	43	11	1,882	2,098 .	1,925	2,109	4,034	
Toledo		900	75	45	2,160	1,907	2,235	1,952	4,187	
Тотац		7,562	325	174	18,564	17,935	18,889	18,109	36,998	

Note.—The population, according to the Census of 1901, was 37,479 (19,140 males and 18,339 females).

No. 2.—TOTAL NUMBER of BIRTHS, DEATHS, and MARRIAGES registered during the Year 1900.

Births.	DEATHS.	Marriages.
1,478	890	389

No. 3.—Number of State-Aided Primary Schools and of Scholars on the Rolls, and in Average Attendance, and Amount of Government Grants, of Fees and Voluntary Contributions received, during the Year 1900.

Number of	Numb	ER OF SCHOLA THE ROLLS.	RS ON	AVERAGE NUMBER IN	AMOUNT OF		
Schoops.	Males.	Females.	Total.	DAILY ATTENDANCE.	Government Grants.	Fees.	Voluntary Contributions.
38	1,832	1,559	3,391	. 2,383	\$· 11,246	\$ 2,313	\$ 9,101

Note.—There were, in addition, 8 Private Primary Schools with 204 scholars on the Rolls, and an average attendance of 153. There are no Government schools.

No. 4.—Number of Persons Apprehended or Summoned, Convicted, and Acquitted during the Year 1900.

Number of Pérsons Apprehender	or Summo	ŃED	,		•••	1,623
		Number o	r Persons C	ONVICTED.		Number of
	For Prædial Larceny,	For other Offences against Property.	For Offences against the Person.	For other Offences.	TOTAL.	PERSONS ACQUITTED OR DISOHARGED.
In Inferior Courts In Superior Courts	6	47	136 15	1,020 7	1,209 29	369 36

No. 5.—Total Gross Amount of Public Revenue and Expenditure in each of the Years 1898, 1899, and 1900.

		1898.	1899.	1900.	
REVENUE	j\$	274,690	250,458	289,728	
) £	56,521	51,535	59,615	
Expenditure (b)	j \$	301,414	262,413	246,201	
		62,019	53,994	50,659	

Note.—Conversions into sterling have been made at the rate of \$4.56 to the £.

(b) Including payments into the Sinking Fund for the redemption of the debt.

No. 6.—GROSS AMOUNT of the VARIOUS BRANCHES of PUBLIC REVENUE and EXPENDITURE during the Year 1900.

Branches of Revenue.	Gross Amount.	Branches of Expenditure.	GROSS AMOUNT.
Customs: Import Duties	\$ 147,999	Governor	\$ 11,679
Export Duties	22,252	Colonial Secretary's Department	8,836
Light-Dues	5,921	Treasury and Customs House	15,027
Wharf Dues	358	Audit Department	2,067
Rents:	4,416	Administration of Justice	28,465
Other (except Land)	1,026	Constabulary	28,608
Excise Duty (Spirits)	51,642	Police	23,980
Distillery Licences	850	Gnols	12,402
Land and Property Tax: Mahogany and Logwood Works	10,158	Ecclesiastical	437 13,192
Other	1,801	Public Health and Hospitals	25,233
Court Fines and Fees and Stamp Duties	11,642	Light Houses, &c	3,569
Hospital and Asylum Fees	1,553	Surveyor General's Department	7,489
Land Revenue: Timber Licences	6,415	Post Office	24,073
Rents and Sales of Crown Lands	5,709	Colonial Engineer's Department	3,195
Post Office Receipts	11,055	Public Works :	
Interest on Savings Bank and Colonial Government invested funds	2,255	Recurrent	11,345
Reimbursements	277	Extraordinary	3,733
Sale of Government Property	720	Interest and Sinking Fund, Public Debt	11,134
Gain on Remittances	926	Volunteer Force (Belize)	1,588
Contribution from Town of Belize towards payment of interest on and repayment of loan	2,400	Botanic Station	1,742 5,202
Miscellaneous	353	Miscellaneous	3,205
(\$	289,728	i 8	246,201
TOTAL { £	59,615	TOTAL £	50,659

Note.—Conversions into sterling have been made at the rate of \$4.86 to the £.

11541--1

No. 7.—TOTAL AMOUNT of PUBLIC DEBT outstanding at the end of the Year 1900, with the RATES of Interest payable thereon.

RATES OF INTEREST.	AMOUNT OF DEBT OUTSTANDING.	
41 per cent. (sterling loan)	29,000	
5 " ғ	27,875 £ 5,736	

Notes.—Conversion of the 5 % loan into sterling has been made at the rate of \$4.86 to the £.

The amount standing to the credit of the Sinking Fund was £9,688 at the end of 1900.

No. 8.—Number and Tonnage of British and Foreign Vessels Entered and Cleared in each of the Years 1898, 1899, and 1900.

					ENTE	RED.					CLEA	RED.		
	YEARS.		Brit	rish.	For	rign.	TOTAL.		Brit	eish.	For	eign.	Ton	ral.
			Vessels.	Tons.	Vessels.	Tons.	Vessels.	Tons.	Vessels.	Tons.	Vessels.	Tons.	Vessels.	Tons.
189	98 99 00		 259 226 159	94,724 79,620 60,283	359 358 393	88,608 111,564 110,634	618 584 552	183,332 191,184 170,917	263 227 165	93,719 76,899 60,197	346 361 369	86,833 114,175 108,983	609 588 534	180,553 191,074 169,180

No. 9.—Number and Tonnage of Sailing and Steam Vessels of Each Nation Entered and Cleared during the Year 1900.

		•	ENTE	RED.					OLEA	RED,		
Nationality of Vessels,	SAII	ing.	STE	STEAM.		ral.	SAIL	Sailing.		AM.	TOTAL.	
T ISSUES,	Vessels.	Tons.	Vessels.	Tons.	Vessels.	Tons.	Vessels.	Tons.	Vessols.	Tons.	Vessels.	Tons,
British	124	8,617	85	51,666	159	60,283	129	8,774	36	51,423	165	60,197
Swedish	2	709	-	_	2	709	2	709	_	_	2	709
Norwegian	26	10,334	69	33,905	95	44,239	24	9,479	69	33,904	93	43,383
German	1	245	4	4,316	5	4,561	-		4	4,316	4	4,316
French	1	318	_		1	318	1	318	_	_	1	318
American ·	51	990	104	56,627	155	57,617	44	841	103	56,586	147	57,427
Mexican	9	328	_	-	9	328	7	202	-	-	7	202
Honduranean	117	2,498	_	-	117	2,498	106	2,294	-	-	106	2,294
Other	7	332	2	32	9	364	7	302	2	82	9	334
Total	338	24,371	214	146,546	552	170,917	320	22,919	214	146,261	534	169,180

No. 10.—Number and Tonnage of British and Foreign Vessels Entered and Cleared, from and to each Country, with Cargoes and in Ballast, during the Year 1900.

		WITH C	argoes.			In Ba	LLAST.		With C	ARGOES A	and in B	ALLAST.		
COUNTRIES FROM AND TO WHICH ENTERED AND CLEARED.	Brit	rish.	Fori	eign.	Brit	eish.	For	eign.	Brit	rish.	For	EIGN.		
And Obbition	Vessels.	Tons.	Vessels.	Tons.	Vessels.	Tons.	Vessels.	Tons.	Vessels.	Tons.	Vessels.	Tons.		
						ENTE	RED.							
United Kingdom	14	26,447			9	13,366	2	772	23	39,813	2	772		
British Possessions:		20,111				10,000				00,010	_			
l'arbados	_	_	1	324			5	1,826		_	6	2,150		
Other	_	_	_			_	2	697	_	_	2	697		
Germany	_	_		_	_	_	1	389		_	1	389		
France	_	_	_		_		3	1,219	_	_	3	1,219		
United States	10	5,899	90	53,530	_	_	5	758	10	5,899	95	54,278		
Mexico	5	83	11	472	-		_	_	5	83	11	472		
Guatemala	18	1,119	32	4,191	15	3,172	92	35,843	33	4,291	124	40,034		
Honduras, Republic	54	3,722	62	1,262	20	2,243	65	2,627	74	5,965	127	3,889		
of S Venezuela	_	_	_	_	_	_	1	399	_		1	399		
Brazil		_	_	_	10	3,686	12	4,715	10	3,686	12	4,715		
Other Foreign Countries	-	-	1	20	4	546	8	1,600	4	546	9	1,620		
TOTALS OF BRITISH AND OF FOREIGN	101	37,270	197	59,789	58	23,013	196	50,845	159	60,283	393	110,634		
$ ext{ToTAL} \left\{ egin{array}{l} ext{Vessels} \ ext{Tons} \end{array} ight.$		97,	298 059				254 858			170,	552			
			<u> </u>		<u> </u>	OLE	ARED.			\				
United Kingdom	13	15,577	8	8,269		_	_	_	13	15,577	8	3,269		
British Possessions:		,		,						·				
· Barbados	_	_		_	_	-		_	-		_	_		
Other		_	6	120	_	_	_	_	-	_	6	120		
Germany	5	1,910	4	1,430	_	-	_		5	1,910	4	1,430		
France	2	735	11	3,994		1	_	_	2	735	11	3,994		
United States	6	3,837	92	54,252	1	591	_	_	7	4,428	92	54,252		
Mexico		_	2	96	18	24,281	8	416	18	24,281	10	512		
Guatemala	20	1,978	28	6,249	13	3,961	97	33,837	33	5,939	125	40,086		
Honduras, Republic)	39	1,675	49	1,468	38	4,552	41	1,411	77	6,227	90	2,879		
of }		_	_				_	_	_	_		_		
Brazil		_				_	_	_	_			_		
Other Foreign }	6	947	20	2,384	4	153	3	57	10	1,100	23	2,441		
TOTALS OF BRITISH AND OF FOREIGN	91	26,659	220	73,262	74	33,538	149	35,721	165	60,197	869	108,988		
/ 371-			311		228						534			
$ ext{Total} \left\{ egin{array}{l} ext{Vessels} \ ext{Tons} \end{array} ight.$		99,9					259			169,				

No. 11.—NUMBER and TONNAGE of VESSELS ENTERED and CLEARED at EACH PORT, with CARGOES and in BALLAST, during the Year 1900.

	•		ENTI	ERED.		,			CLE	ARED.		
Ports.	rs. With Cargoes.		In Ba	LAST. TOTAL.		ral.	WITH C	ARGOES.	In Ba	llast.	Тот	ral.
	Vessels.	Tons.	Vessels.	Tons.	Vessels.	Tons.	Vesseis.	Tons.	Vessels.	Tons.	Vessels.	Tons.
Belize	264	96,786	207	73,098	471	169,884	295	99,744	183	68,849	478	168,593
Stann Creek	5	42	11	296	16	338	3	64	3	15	6	79
Punta Gorda	29	231	36	464	65	.695	13	113	37	395	50	508
TOTAL	298	97,059	254	73,858	552	170,917	311	99,921	223	69,259	534	169,180

No. 12.—TOTAL VALUE of the IMPORTS and EXPORTS of MERCHANDISE and of BULLION and SPECIE in each of the Years 1898, 1899, and 1900.

Ì						Imports.		-	Exports.	
		YEARS.			Merchandise.	Bullion and Specie.	Total.	Merchandise.	Bullion and Specie.	Total.
	1898	•••		\	1,177,211 242,224	71,699 14,753	1,248,910 * 256,977	1,230,072 253,101	52,521 10,807	1,282,593 263,908
	1899			{	972,679 200,140	58,794 12,097	1,031,473 212,237	1,225,379 252,136	53,238 10,954	1,278,617 263,090
	1900	•••	•••	{	1,083,190 222,879	115,582 23,782	1,198,772 246,661	1,148,546 236,326	152,019 31,280	1,300,565 267,606

Nate.—Conversions into sterling have been made at the rate of \$4.86 to the £.

No. 13.—TOTAL VALUE of IMPORTS and EXPORTS (including BULLION and SPECIE) from and to EACH COUNTRY, distinguishing the EXPORTS of DOMESTIC and other PRODUCE during the Year 1900.

-					Exports.	
Countries.			Imports.	Produce of British Honduras.	Produce of Other Countries.	Тотан.
United Kingdom	•••		\$ 376,172	\$ 533,831	\$ 79,784	\$ 613,565
British Possessions	•••		2,069		_	
Russia	•••			25,803	10,796	36,599
Germany	•••		11,128	69,919	21,465	91,384
Holland	•••]	231	40,721	_	40,721
France	•••		3,686	116,061	5,000	121,061
United States	•••		708,403	183,074	169,284	352,858
Mexico	•••		16,417	_	-	
Central American States: Guatemala Honduras, Republic of Nicaragua:	•••		17,621 59,376, 480,	744 5,712 1,295	10,720 24,633 1,773	11,464 30,345 3,068
Other Foreign Countries	•••		3,289	_		
TOTAL	•••	}\$ }£	1,198,772 246,661	977,160 201,062	323,405 66,544	1,300,565 267,606

Note -Conversions into storling have been made at the rate of \$4.86 to the £.

1

No. 11.—QUANTITIES and VALUE of PRINCIPAL ARTICLES (including Bullion and Specie)
IMPORTED from VARIOUS COUNTRIES during the Year 1900.

ARTICLES, AND COUNTRIES WHENCE IMPORTED.	Quantities.	.Value.	Articles, and Countries whence Imported.	Quantities.	Value.
Bacon and Hams: United Kingdom United States	=	\$ 78 19,674	Coffee: Jamaica United States Guatemala	Lbs. 652 40,432 - 41,875	\$ 10 3,701 3,189
Total	. –	19,752	Guatemala Honduras, Republic of Other Countries	31,843 936	2,942 98
Beef and Pork : United States	Barrels 5,898	73,635	Total	115,788	9,940
Beer, Porter, Cider and Perry: United Kingdom United States	Gallons. 6,831 12,259	5,103 7,431	Confectionery: United Kingdom United States Other Foreign Countries	=	5,113 2,030 10 7,153
Other Foreign Countries Total	19,477	12,810	Total	_	
Books and Stationery: United Kingdom United States Other Foreign Countries		4,076 4,809 475	Cotton Goods: United Kingdom United States Other Foreign Countries Total		72,194 92,040 1,692 165,926
Total		9,360			
Boots and Shoes: United Kingdom Gormany United States Other Foreign Countries		2,314 1,126 58,832 955	Drugs and Chemicals: United Kingdom United States Other Countries		2,502 13,034 400
Total		58,227	· Total : 		15,936
Butter: United Kingdom France United States Total		2,965 293 20,415 23,673	Earthenware and Glass Ware: United Kingdom Gormany United States Other Countries Total		4,346 1,303 1,315 399
Candles of all kinds: United Kingdom United States Other Foreign Countries	Zhs. 20,811 38,709 1,856	1,793 4,179 205	Firearms : Guns, Pistols, Revolvers, and Rifes :		
Total	60,876	6,177	United Kingdom Belgium United States		2,079 1,637 1,396
Oheese: United Kingdom United States	_	2,791 7,519	Total		5,112
Other Countries		10,562	Fish, Salted: United States Other Countries	· =	5,119 272
Clothing: United Kingdom United States	_	23,411 5,831	Total	_	5,391
, Other Countries Total		29,629	Flour: United States	Barrels. 17,092	72,717
Coal and Coke : United Kingdom United States Brazil	Tons. 142 670 18	879 8,210 64	Government Stores: United Kingdom United States		4,922 402
Total	825	4,153	Total		5,324

QUANTITIES and VALUE of PRINCIPAL ARTICLES (including Bullion and SPECIE) IMPORTED from VARIOUS COUNTRIES during the Year 1900—continued.

ARTICLES, AND COUNTRIES WHENCE IMPORTED.	Quantities.	Value,	Articles, and Countries whence Imported.	Quantities.	Value.
Grain: Indian Corn: United States		\$ 5,122	Machinery (including Sewing Machines): United Kingdom United States Honduras, Republic of	=	\$ 893 5,582 6
			Total		6,481
Rice: United Kingdom Foreign Countries	_	22,968 522	Malt Liquors (See "Beer, &c.").		
Total		23,490			
Hardware and Cutlery	•		Oils, Mineral: United States	Gallons. 149,209	22,836
(including Lamps and Lampware): United Kingdom United States Other Foreign Countries	=	22,133 17,334 603	Paints: United Kingdom United States	_	6,659 1,292
Total	-	40,070	Total		7,951
Hats of all kinds: United Kingdom United States Honduras, Republic of Guatemala		6,038 2,799 2,588 1,053	Perfumery: United Kingdom United States Other Foreign Countries Total	- - -	2,502 4,040 749 7,297
Other Foreign Countries		334	Provisions (See also		
Total	-	12,812	Provisions (See also "Bacon and Ham," "Beef and Pork," and "Lard"): United Kingdom		
Hay and Oats :	Lbs.		"Lard"): United Kingdom United States Other Countries	=	59,037 47,142 1,611
United States Honduras, Republic of	509,832 300	4,439	Total	_	107,79
VERS BUEN CONTROL CONT	510,132	4,442	Rope and Twine:		
Tron\Roofing:			Rope and Twine : United Kingdom United States Mexico	-	4,97 7,33 19
United Kingdom United States Honduras, Republic of		13,022 36 24	Total		12,50
Total		13,082	Rubber, Raw: Guatemala Honduras, Republic of	- 1	26 3,28
			Total		3,54
Lard: United States Other Foreign Countries	Lbs. 158,749 3,421	9,449 194	Silks: United Kingdom		2,78
Total	162,170	9,643	China United States	=	73
			Total		3,53
Live Stock: Cattle: Honduras, Republic of Other Foreign Countries Total	No. 1,588 57	42,046 431 42,477	Soap: United Kingdom United States Honduras, Republic of	<i>Lbs.</i> 676,493 195,165 25	2 0,05 5,56
ZVIAST *** ***		12,111	Total	871,683	25,62
Horses and Mules: United States Guatemala Honduras, Republic of	No. 1 36 26	112 1,515 725	Spirits: Brandy: United Kingdom France Other Foreign Countries	Gallons. 1,125 206 78	2,57 62 7
[Total	63	2,352	Total	1,404	3,27



QUANTITIES and VALUE of PRINCIPAL ARTICLES (including Bullion and Specie) Imported from various Countries during the Year 1900—continued.

ARTICLES, AND COUNTRIES WHENCE IMPORTED.	Quantities.	Value.	Artioles, and Countries whence Imported.	Quantities.	Value.
Spirits—cont. Gin: United Kingdom Germany	Gallons. 1,198 258	\$ 866 152	Vegotables: United Kingdom United States Other Foreign Countries	· =	\$ 1,928 4,433 97
Total	1,456	1,018	Total		6,458
Whisky: United Kingdom Canada United States Total	Gallons. 2,797 390 2,039 5,226	4,148 1,000 2,039 7,187	Wines: United Kingdom Germany United States Other Foreign Countries Total	Gallons. 4,108 759 2,075 601	4,519 892 1,461 1,077 7,949
Sugar: Refined: United Kingdom Germany United States Total	Lbs. 7,853 2,500 70,677 81,030	305 106 3,468 3,879	Wood and Timber: Lumber, rough: United States	Fect. 592,235	10,315
Ünrefined: All Countries	<i>Lbs</i> . 1,995	89	Lumber, dressed: United States	Feet. 537,433	11,102
Tea: United Kingdom Foreign Countries Total	2bs. 32,878 323 33,201	7,136 136 7,272	Woollen Goods : United Kingdom Foreign Countries Total	=	6,071 328 6,399
Tobacco: Manufactured (except Cigars, &c.) and Unmanufactured: United States Other Countries	Lbs. 118,934 754 119,688	10,591 407 10,998	Bullion and Specie : United States Guatemala Honduras, Republic of	=	103,700 9,500 2,382
Cigars and Cigarettes: United States Mexico Other Countries Total	·	2,818 5,982 1,820 9,620	Total TOTAL VALUE OF PRIN-; \$ CIPAL AND OTHER ARTICLES IMPORTED } £	 1,198 240	115,582 3,772 5,661

Note.—Conversions into sterling have been made at the rate of \$4.86 to the £.

11541---1

No. 15.—QUANTITIES and VALUE of PRINCIPAL ARTICLES of DOMESTIC PRODUCE EXPORTED to VARIOUS COUNTRIES during the Year 1900.

ARTICLES, AND COUNTRIES TO WHICH EXPORTED.	Quantities.	'Value.	Articles, and Countries to which Exported.	Quantities.	Value.	
Bananas: United States	Bunches, 365,972	\$ 91,105	Tortoise Shell: United Kingdom United States	Lbs. 2,588 104	\$ 11,983 .560	
Cocoanuts: United States	No. 2,085,630	22,818	Total	2;692	12,543	
Honduras, Republic of Other Countries Total	2,407,130	3,226 - 26,044	Wood and Timber: Cedar: United Kingdom Foreign Countries	Feet. 383,822 16,789	18,785 929	
		=======================================	Total	400,611	19,714	
Gum, Sapodilla : United States i United Kingdom	<i>Lbs.</i> 260,448 400	33,928 50	Logwood: United Kingdom Russia	Tons. 5,158 1,142	101,759 25,803	
- Total	260,848	33,978	Germany Holland France United States	3,479 2,119 5;202 33	66,891 40,721 114,734 990	
Plantains: United States	<i>No.</i> 2,010,300	17,515	Total	17,133	350,808	
Honduras, Republic of Total	96,000 2,106,300	17,995	Mahogany: United Kingdom Gormany France	Feet. 7,519,930 50,374 36,632	399,814 2,853 1,204	
Sugar :			United States	178,826	11,881	
Raw: United Kingdom	Lbs. 171	6	Total	7,785,262	415,252	
Honduras, Republic of Nicaragua	27,500 2,048	550 260	TOTAL VALUE OF PRIN-	\$977,	160	
Total	29,719	816	ARTICLES OF DO- MESTIC PRODUCE EXPORTED	£201,062		

Note.—Conversions into sterling have been made at the rate of \$4.86 to the £.

No. 16.—RATES and AMOUNT of CUSTOMS DUTIES levied upon PRINCIPAL DUTIABLE ARTICLES IMPORTED and EXPORTED during the Year 1900.

	Pri	NOIPAL	. Duri	ABLE	Artio	les,		RATES OF DUTY LEVIED DURING THE YEAR 1900;	AMOUNT RECEIVED.
Bacon and Har Beef and Pork Beer, Porter, C Boots and Sho Butter Clothing Coffee Cotton Goods	(Wet	Salted	ı)	DUTIE	•••	r barr	ad val. rel of 200 Lbs. per Gallon ad val " " per Lb ad val.	\$ CTS. 10%, to 22nd June, then 12½%, 1 00 0 25 \$\begin{cases} 10\circ\circ\circ\circ\circ\circ\circ\cir	2,259 5,893 4,713 6,276 2,584 4,124 2,466 19,174
Flour	•••	•••	•••	per	barrel	or sa	ok of 106 Lbs.	0 50	8,977
Grain : Indian (Rice	•••	•••	••• •••	,	•••		ad val.	Free to 22nd June, then 121%,	250 1,314
Hardware and	Cutie	ry (inc	nuang	Lamp	s and .	Lamp	ware) ad rai.	10% to 22nd June, then 12½%	4,295
Lard	•••	•••	•••	•••	•••	•••	per Lb.	0 1	1,578
Oils, Mineral	•••	•••	•••	•••	•••	•••	per Gallon	0 03 (a)	4,476
Provisions		•••	•••	•••	•••	•••	ad ral.	10% to 22nd June, then 121%	12,189
Soap	***	•••	•••	•••	•••	•••	per 100 Lbs.	0 25	1,999

(a) If below 130° flash test, 6 cts. per gallon.

1.1.

RATES and AMOUNT of CUSTOMS DUTIES levied upon PRINCIPAL DUTIABLE ARTICLES IMPORTED and EXPORTED during the Year 1900—continued.

	1	PRINOIPA	L DUTIA	ABLE ARTIC	oles.	RATES OF DUTY LEVIED DURING THE YEAR 1900.	AMOUNT RECEIVED.
Spirit	s: Brandy Gin Whisky	IMPOR	:	5-continue	d. per Proof Gallon """"	\$ cts. 2 50 (a) 2 50 (a) 1 2 50 (a)	\$ 3,680 3,529 10,289
Sugar	• • • • • • • • • • • • • • • • • • • •	•••		:	per Lb.	Refined 2 cts., unrefined 1½ cts.	1,382
Tea		•••			*** *** 91	0 05	1,648
Wines	Leaf Other (exc Cigars Cigarettes , Sparkling Still en Goods .				,, per 1,000 ,, per Gallon , ad val.	0 08 0 50 6 00 0 75 1 50 0 50 10°/o to 22nd June, then 12½°/o	9,963 563 2,297 1,103 221 4,368 687
T	;	F	Export I	OUTIES.	m	. \$ cts	30,453
Logwo	:	•••	••• •	•• •••	per Ton	.0 50	(b) 11,991
Mahog	gany	•••	•••	•• •••	per 1,000 Sup. Feet	1 50.	(b) 10,261
7	Potal Am	OUNT OF	Export :	DUTY REC	eived on all Artion	ES { \$	22,252 4,578

Note. Conversions into sterling have been made at the rate of \$4.86 to the £.

(a) No allowance for under proof, but the duty was increased in proportion to the increase of strength over proof.

(b) Amount paid into the Treasury.

No. 17.—AMOUNT DEPOSITED in and WITHDRAWN from the GOVERNMENT SAVINGS BANK during the Year 1900, with the NUMBER of DEPOSITORS and AMOUNTS standing to their CREDIT at the end of that Year.

			Number		AMOUNT.			
	•	YEAR, 0		of Depositors.	Deposited (including Interest oredited).	Withdrawn.	Standing to Credit of Dopositors at end of Year (including Interest credited).	
1900	•••	•••	•••	•••	878	14,789	\$ 7,288	\$ 88,926

No. 18 .- NUMBER of LETTERS, &c., DEALT WITH during the Year 1900.

	Letters.	Post Cards.	Newspapers, Book Packets, Samples and Circulars.	Parcels.
Internal	58,579	1,279	7,890	223
External (from and to places abroad)	150,128	4,271	97,989	2,063
TOTAL	208,707	5,550	105,879	2,286

Note.—There were 11 Post Offices open in the Colony in the Year 1900.

11541-1

No. 19.—Number of Money Order Offices and Amount of Money Order Transactions between the Colony and Places abroad during the Year 1900.

Number of Money O	RDER	AMOUNT OF MONEY ORDERS.				
Offices.	•	· Issued.	Paid.			
1	{	£1,720 and \$3,462	£343 and \$832			

No. 20.—Average Prices of various Articles of Use or Consumption during the Year 1900.

						Average	PRICES in
	AR	TICLE	S.			Belize.	Districts. (a)
Wheaten Flour Bread Horned Cattle Horses			per 1	Barrel	of 196 Lbs. per Lb. Each per Lb. per Lb. per Lb. per Lb. per Quart per Lb. per Guart per Bottle per Lb. per Lb.	\$ Cts. 6:00 to 6:75 0:06 20:00 to 40:00 25:00 to 50:00 4:00 to 8:00 1:50 to 10:00 1:50 to 10:00 0:35 to 0:40 0:45 0:36 0:10 to 0:15 0:06 0:15 0:00 0:00	\$ Cts. 600 to 8:00 006 30:00 to 40:00 50:00 to 10:00 10:00 3:00 to 5:00 2:00 to 10:00 0:40 to 0:50 0:25 to 0:40 0:10 to 0:50 0:25 to 0:40 0:10 to 0:15 0:06 to 0:16 0:15 to 0:30 0:40 to 0:50 0:50 to 1:50 0:50 to 1:50 0:50 to 0:50 0:25 to 0:50

⁽a) It is stated in the original returns that prices in the Cayo District are generally higher than those in the other Districts.

No. 21.—AVERAGE RATES of WAGES for VARIOUS DESCRIPTIONS of LABOUR during the Year 1900.

DESCRI	PTION	8 of	LABOU	JR.	AVERAGE RATES OF WAGES.
Domestic: .					
Female	•••	•••	•••	per Month	\$5.00 to \$ 8.00, and found.
Male	•••	•••	•••	11	\$10.00 to \$15.00 "
Plantation Labo	ur	•••	•••	1)	\$6.00 to \$12.00) With rations, valued at
Wood Cutting	•••	•••	•••	19	\$10.00 to \$12.00 (a) \$1.00 per week.
Trades:					
Blacksmiths	•••	•••	•••	per Day	\$2.20
Carpenters		•••	•••	1)	\$1·50
Masons	•••	•••	•••	"	\$2·00
Casual Labour i	n Tow	n	•••	;,	\$0.75 to \$1.00, without rations.

⁽a) From \$4.00 to \$25.00 per month, with rations, in the Cayo District.



No. 22.—Abstract of Meteorological Observations taken at the Public Hospital, Belize (2 feet above sea-level) during the Year 1900.

	Months.						TEMPERATURE (OF THE AIR IN SHADE.	Mean	Rainfall
		MONTES.					Absolute Maximum.	Absolute Minimum.	Humidity.	RAINFALL
							Deg. Fah.	Deg. Fah.	Per Cent.	Inches.
January	•••	•••	•••	•••	•••		83.5	56∙0	80	5.58
February	•••	•••	•••	•••	•••		84.9	51.8	63	1.79
March	•••	•••	•••	•••	•••		88.2	56∙8	'73	3.35
April	•••	•••	•••	•••	•••	•••	89·8	65·8	77	5.21
May	•••	•••	•••	•••			94.8	67·8	73	14.38
June	•••	•••	•••	•••	•••		91.2	70.0	75	6.13
July	•••	•••	•••	•••	•••	•••	91.5	68·2	76	7-13
August	•••	•••	•••	•••	•••	•••	90.2	67·8	98	6.64
September	•••	•••	•••	•••	•••	•••	93.8	67.2	97	13 67
October	•••	•••	•••	•••	•••	•••	93.2	66.2	78	20.64
November	•••	•••	•••	•••	•••		93.0	57.0	77	14.96
December	•••	•••	•••	•••	•••	•••	85•5	56.8	77	14.64
	For T	не Үе	AR	•••	•••	•••	94.8	51.8	79	114-12

WEST INDIES:—BAHAMAS.

No. 1.—Area, and Total Population of each Sex, according to the Census taken in each of the Years 1891 and 1901.

		Transition			A 20.22		POPULATION.				
		YEAR	is.		AREA.	Males	Females.	Total.			
					Square Miles.						
`	1891	***	103		4,466	22,555	25,010	47,565			
•	1901	•••	•••	•••	1.100	25,000	28,785	53,785			

No. 2.—NUMBER of BIRTHS, DEATHS, and MARRIAGES during the Year 1900.

Віктнѕ.	DEATHS.	Marriages.	
. 2,030	1,234	502 .	

No. 3.—Number of Schools, and of Scholars on the Rolls, and in Average Attendance during the Year 1900.

Daywar an Sassas		Number of	Sono	SCHOLARS			
DESCRIPTION OF SC	HOOL	•	Schools.	Males.	Females.	TOTAL.	ATTENDANCE.
Government		•	43	2,984	2,792	5,776	3,917
Aided Private	•••		11	486	493	919	569
Church of England	•••		29	812	851	1,663	1 1
Roman Catholio	•••		3	152	258	410	Cannot be stated.
Private	•••	•••	23	162	248	410]
TOTAL			169	4,596	4,582	9,178	

No. 4.—Number of Persons Apprehended or Summoned, Convicted, and Acquitted during the Year 1900.

NUMBER OF PERSONS	APP	REHEN	DED	or Summonei	D			,	2,686	
					Number	of Persons C	ONVICTED.		Number	
			- 412	For Prædial Larceny,	For other Offences against Property.	For Offences against the Person.	Other Offences.	TOTAL.	OF PERSONS ACQUITTED OR DISCHARGED	
ln Inferior Courts	•••		•••	31	76	237	1,600	1,944	664	
In Superior Courts	•••	•••	•••		12	7	2	. 21	8	

` !---! ,

No. 5.—TOTAL GROSS AMOUNT of PUBLIC REVENUE and EXPENDITURE in each of the Years 1898, 1899, and 1900.

	1898.	1899.	1900.		
REVENUE Expenditure (a)	 £ (b) 86,760 64,872	76,698 72,483	£ 78,860 82,837		

(a) Inclusive of payments into the Sinking Fund.
(b) Includes £12,377 received from the Florida East Coast Railway and Hotel Company for the Victoria Hotel, and as compensation for the loss of the police barracks required for the erection of a new hotel.

No. 6.—Gross Amount of the various Branches of the Public Revenue and Expenditure during the Year 1900.

Coustoms Country Council and House of Assembly Colonial Secretary's Department 1,110 Assembly Colonial Secretary's Department 1,110 Colonial Secretary's Department 1,110 Recoiver-General's Department 3,474 Judicial Department 3,474 Judicial Department 6,115 Registrar's and Audit Department 6,115 Registrar's and Audit Department 6,115 Registrar's and Audit Department 6,115 Registrar's and Audit Department 6,115 Registrar's and Audit Department 6,169 Prisons 1,569 Prisons 1,569 Prisons 1,569 Prisons 1,569 Tolograph and Tolophone Department 1,072 Ecolosiastical Dep	Branches of Revenue.	Gross Amount.	BRANCHES OF EXPENDITURE.	Gross Amount
Act, 1897 4,570	Customs: Import Duties	£ 67,959 34 120 641 106 14 1,109 1,036 678 700 472 1,064 1,237 630 1,440 62 205 135 456 431 208	Governor and Staff Legislative Council and House of Assembly Colonial Secretary's Department Receiver General's Department Judicial Department Registrar's and Audit Departments Constabulary and Police Prisons Post Office Department Telegraph and Telephone Department Education' Department Port and Marine Department Medical Department Public Libraries Surveyor General's Department Public Works: Erection of New Barracks Other Charjes on Account of Public Debt Pensions Charitable Institutions	1,245 747 1,110 3,474 6,115 855 5,934 1,569 6,969 1,072 757 6,000 4,832 583 484 .327 314 12,111 16,614 4,234 5,806
Тотац 78,860 Тотац 82,837			Act, 1897	
	Тотац	78,860	Тотаь	82,837

No. 7.—TOTAL AMOUNT of PUBLIC DEBT OUTSTANDING at the end of the Year 1900, with the RATES of INTEREST payable thereon.

•		,	Yrab.		R	ATES OF INTERES	T.	AMOUNT OF DEBT
			I KAK.		3 Per Cent.	4 Per Cent.	4½ Per Cent.	OUTSTANDING.
	1900			 •••	£ 6,000	£ 78,126	£ 28,100	£ 112,226

No. 8.—Number and Tonnage of British and Foreign Vessels Entered and Cleared in each of the Years 1898, 1899, and 1900.

	ENTERED.										CLEARED.								
Yaz	us.	•	Ввітізн.		Ввітівн.		Fori	FOREIGN. TOTAL.		Ввітізн.		Foreign.		TOTAL.					
			Vessels.	Tons.	Vessels.	Tons.	Vessels.	Tons.	Vessels.	Tons.	Vessels.	Tons.	Vessels.	Tons.					
			817	195,054	278	176,824	595	371,878	321	195,758	276	173,886	597	369,644					
		•••	. 311	220,108	346	269,041	657	489,149	307	210,817	348	279,853	655	490,670					
•••	•••		262	256,587	361	300,624	623	557,211	263	256,657	356	299,998	619	556,655					
	•••			Vessels 317 311	317 195,054 311 220,108	Vessels. Tons. Vessels. 317 195,054 278 311 220,108 346	YRARS. BRITISH. FOREIGN. Vessels. Tons. Vessels. Tons. 317 195,054 278 176,824 311 220,108 346 269,041	YRARS. BRITISH. FOREIGN. Toronamental Toronament	YRARS. BRITISH. FOREIGN. TOTAL. Vessels. Tons. Vessels. Tons. 317 195,054 278 176,824 595 371,878 311 220,108 346 269,041 657 489,149	YRARS. BRITISH. FOREIGN. TOTAL. BRITISH. Vessels. Tons. Vessels. Tons. Vessels. 317 195,054 278 176,824 595 371,878 321 311 220,108 346 269,041 657 489,149 307	YRARS. BRITISH. FOREIGN. TOTAL. BRITISH. Vessels. Tons. Vessels. Tons. Vessels. Tons. Vessels. Tons. 317 195,054 278 176,824 595 371,878 321 195,758 311 220,108 346 269,041 657 489,149 307 210,817	YRARS. BRITISH. FOREIGN. TOTAL. BRITISH. FOREIGN. Vessels. Tons. Vessels. Tons. Vessels. Tons. Vessels. 317 195,054 278 176,824 595 371,878 321 195,758 276 311 220,108 346 269,041 657 489,149 307 210,817 348	YRARS. BRITISH. FOREIGN. TOTAL. BRITISH. FOREIGN. Vessels. Tons. Vessels. Tons. Vessels. Tons. Vessels. Tons. 317 195,054 278 176,824 595 371,878 321 195,758 276 173,886 311 220,108 346 269,041 657 489,149 307 210,817 348 279,853	YRARS. BRITISH. FOREIGN. TOTAL. BRITISH. FOREIGN. TOTAL. Vessels. Tons. Vessels.					

No. 9.—Number and Tonnage of Sailing and Steam Vessels of each Nation Entered and Cleared during the Year 1900.

				ENTE	RED.			OLEARED.								
NATIONALITY OF	07		ING.	STEAM.		TOTAL.		Sailing.		STEAM.		TOTAL.				
VESSELS.		Vessels.	Tons.	Vessels.	Tons.	Vessels.	Tons.	Vessels.	Tons.	Vessels.	Tons.	Vessels.	Tons.			
British		244	10,439	118	246,148	262	256,587	145	10,512	118	246,145	263	256,657			
Norwegian			-	135	120,983	135	120,983	· _		134	120,139	134	120,139			
German				19	23,142	19	23,142	_	_	20	24,343	20	24,343			
Dutch		_		. 4	3,970	4	3,970	_	_	- 4	3,970	4	3,970			
Spanish		1	25	_	_	1	25	1	25	_	-	1	25			
American		79	10,587	101	141,677	180	152,264	. 77	10,534	·100	140,759	177	151,293			
Háytian		22	240	_	-	-22	240	20	228		_	20	228			
TOTAL		246	21,291	377	535,920	623	557,211	243	21,299	376	535,356	619	556,655			

No. 10.—NUMBER and TONNAGE of BRITISH and FOREIGN VESSELS ENTERED and CLEARED from and to EACH COUNTRY, with CARGOES and in BALLAST, during the Year 1900.

		With C	ARGOES.		Parkerbanderhamma, regar ag	In Ba	LLAST.		With (Cargoes .	and in B.	AÎLAST,
COUNTRIES FROM AND TO WHICH ENTERED AND CLEARED.	Brr	risn.	Fori	EIGN.	Bri	rish.	For	EIGN.	Bri	risit	Fon	EIGN.
AND VALLED	Vessels.	Tons.	Vessels.	Tons.	Vessels.	Tons.	Vessels.	Tons.	Vessels.	Tons.	Vessels.	Tons.
		ENTERED.										
United Kingdom British Possessions :	1	248	-	_	-	-	_	-	1	248	_	-
West Indies Other United States Foreign West Indies:	44 1 163	28,443 124 147,028	15 184	15,509 — 163,424	7 1 7	320 1,252 13,567	36	<u></u>	51 2 170	28,763 1,376 160,595	15 220	15,509 — 168,495
Danish American Hayti Central America Mexico South America	 1 18 9 1 1	75 4,981 50,719 2,215 1,000	- 35 72 - - 1	57,824 45,167 — — 392	1 5 1 -	1,095 3,315 11 — 2,194	- 14 4 - -	11,988 1,249	1 6 19 9 2	1,095 3,390 4,992 50,719 4,409 1,000	- 49 76 1	69,812 46,416 — — 392
TOTALS OF BRITISH AND OF FOREIGN.	239	234,833	307	282,316	23	21,754	54	18,308	262	256,587	361	300,624
TOTAL Vessels		517,	546		77 40,062				557,	623		
(1015	23 11				GLEARED.							
						CLEA	KED.					
British Possessions : West Indies Other United States	33 110	49,712 103,622	11 	11,028 — 152,307	28 1 34	431 248 7,298	1 	36 12,362	61 1 144	50,143 218 110,920	12 - 207	11,064 — 164,669
Foreign West Indies: American Hayti Central America Mexico	2 35 6 2	162 43,355 37,218 4,294	40 61 — 3	63,990 46,980 — 2,309	3 7 2	165 2,854 7,298	. 26 1	663 9,138 1,185	5 42 8 2	327 46,209 44,516 4,294	46 87 1 3	64,653 56,118 1,185 2,309
TOTALS OF BRITISH AND OF FOREIGN.	188	~88,363	295	276,614	75	18,294	61	23,384	263	256,657	356	299,998
TOTAL Vessels		483				136			619			
Tons		514,9	977			41,6	378		556,655			

No. 11.—NUMBER and TONNAGE of VESSELS ENTERED and CLEARED, at EACH PORT, with CARGOES and in Ballast, during the Year 1900.

				ENTI	ERED.			CLEARED.						
	Ports.	With C	Argoes,	In Ba	LLAST.	To	ΓΑΙ.	WITH C	ARGOES.	In Ba	LLAST.	To	ΓΑÌ	
		Vessels.	Tons.	Vessels.	Tons.	Vessels.	Tons.	Vessels.	Tons.	Vessels.	Tons.	Vessels.	Tons,	
-1-	Abaco Biminis Grooked Island Bienthera Hatbour Island Inagua Long Island Nassau Ragged Island Rum Cay St. Salvador	 18 6 47 25 4 239 1 206	1,196 78 83,916 3,749 459 262,350 51 164,355	- 1 3 27 - 28 - 15 - 2 1		18 7 50 52 4 267 1 221 — 2	1,196 119 86,338 7,698 459 293,789 51 167,178 408 25	13 4 41 63 8 211 1 131 2	957 57 85,603 10,205 749 270,739 51 145,963 32 621	11 1 7 -14 53 -48 -1	705 13 271 1,753 23,327 15,570 14 25	24 5 48 63 22 264 1 182 2 7	1,662 70 85,874 10,205 2,502 291,066 51 161,533 32 635 25	
	Тотат,	 546	517,149	77	40,062	623	557,211	483	514,977	136	41,678	619	556,655	

No. 12.—Total Value of the Imports and Exports of Merchandise and of Bullion and Specie, in each of the Years 1898, 1899, and 1900.

				Imports.		Exports.			
Yeárŝ.			Merchandise.	Bullion and Specie.	TOTAL.	Merchandise.	Bullion and Specie.	Total.	
1898			 £ 224,920	£ 13,417	£ 238,337	£ 174,860	<u>*</u>	£ 174,860	
1899 1900		•••	 308,614 307,602	20,583 27,667	329,197 335,269	169,148 207,223	_ _	169,148 207,223	

No. 13—TOTAL VALUE of IMPORTS and EXPORTS (including Bullion and Specie) from and to EACH COUNTRY, distinguishing the EXPORTS of DOMESTIC and OTHER PRODUCE, during the Year 1900.

•					,	Exports.	
Countr ,	HES.			Imports.	PRODUCE OF BAHAMAS.	PRODUCE OF OTHER COUNTRIES.	Total.
United Kingdom				£ 75,403	£ 11,612	£ 297	£ 11,909
British Possessions : Canada		•••	, 	1,047	890	-	890
West Indies	•••	•••		5,314	84	61	145
Total British	Possessions	3		6,361	974	61	1,035
Germany				901	1,316	_	1,316
Holland	··· ···	•••	•••	1,576	7,494		7,494
France		•••		183	11,281	_	11,281
United States		•••		247,282	166,075	5,459	171,534
Hayti		•••	•••	898	5	925	'930
Other Foreign Countries		•••	•••	533	1,724		1,724
Wrecks				2,637		_	
TOTAL		•••	•••	385,269	200,481	6,742	207,223

No. 14.—QUANTITIES and VALUE of PRINCIPAL ARTICLES (including BULLION and SPECIE) IMPORTED from VARIOUS COUNTRIES during the Year 1900.

ARTICLES, AND COUNTRIES WHENCE IMPORTED.	Quantities.	Value.	ARTIOLES, AND COUNTRIES WHENCE IMPORTED,	Quantities.	Value.
Beer and Ale: 'In the Buttle: United Kingdom United States Total	2,939	£ 955 996 1,951	Butter: Canada United States Total	Lbs. 1,232 136,218 137,450	£ 69 6,485 6,544
In the Wood: United Kingdom United States	264	472 13 485	Coal: United Kingdom United States Total	1,595	300 978 1,278

QUANTITIES and Value of PRINCIPAL ARTICLES (in-luding Bullion and Specie) Imported from various Countries during the Year 1900—continued.

ARTICLES, AND COUNTRIES WHENCE IMPORTED.	Quantities.	Válue.	Articles, and Countries whence Imported.	Quantities.	Value.
Coffee (Raw and Roasted): United States British Wost Indies Other Countries Wrecks	Lbs. 92,957 8,655 8,354 195	£ 1,821 138 154 8	Oil, Kerosene · United States Wrecks Total	Galls. 106,104 2,520 108,624	£ 3;283 75 3,358
Total	(a) 110,151	2,121			
Corn Meal and Hominy : United States	Barrels. 16,012	8,414	Rope and Canvas : United Kingdom United States Total	=	4,643
Electrical Appliances: United Kingdom United States Total		26 6,880 6,906	Spirits: Rum: British West Indies Other Countries	Gallons 25,401 39	2,973
Flour, Wheat and Rye: United States Canada Wrecks	Barrels. 40,721 150 362	27,878 95 291	Total Whiskey: United Kingdom { Gallons Doz. Qts. Other Countries { Gallons Doz. Qts.	215 466	2,991 22 1,426 93 581
Total	41,233	28,264	Total { Gallons Doz. Qts.	334 2,266	115 2,007
Grain, Rice: United Kingdom United States Wrecks	Lbx. 1,553,086 155,310 2,620 (a)1,709,016	6,168 723 20 6,911	Brandy, Gin, &c.: Holland Other Countries Wreeks		1,559 451 3 2,013
Lard: United States Wreeks	Lhs. 284,917 10,062 291,979	3,571 162 3,788	Sugar: Ilefined: United Kingdom United States Wreeks	226,149 300,560 866 527,575	1,535 2,914 11 4,460
Live Stock, Cattle: United States Hayti Total	No. 125 10	1,738 43 1,781	Unrefined: United Kingdom British West Indies Cuba United States Total	Lbs. 971,630 145,565 15,948 2,092	5,966 855 122 22
Machinery (see also " Electrical Appliances"): United Kingdom United States		284 8,628	Tea: All Countries	Lbs. 10,660	770
Total	_	8,012	Tobacco: Cigars: All Countries	No. 67,510	470
Manures: United States	<u> </u>	2,565	Other: United States Other Countries Wreeks	<i>Lbs.</i> 135,021 3,686 788	5,112 307 24
Meats (Salted or Cured): United States Other Countries Wrecks	Lhs. 931,110 1,547 25,551	18,830 46 292	Total	189,495	5,443
Total	958,208	13,668	Wood and Timber: Lumber: Canada	Feet. 116,000 2,969,897	290 8 1155
Meats (Fresh) including Poultry and Game: United States	Lbs. 148,164	4,038	United States Wrecks	2,969,897 105,106 3 191,003	8,955 - 374 5,619

(a) Sic in original.

QUANTITIES and VALUE of PRINCIPAL ARTICLES (including BULLION and SPECIE) IMPORTED from VARIOUS COUNTRIES during the Year 1900—continued.

ARTICLES, AND COUNTRIES WHENCE IMPORTED.	Quantities.	Value.	Articles, and Countries whence Imported.	Quantities.	Value.
Wood and Timber—cont. Skingles: United States	<i>No.</i> 3,136,850	£ 3,070	Goods subject to general ad valorem duties—cont. Tinware, Hardware, Soc.: United Kingdom	_	£ 1,903
Goods subject to general ad valurum duties (a): Cotton, Woullen, Linen and			United States Other Countries Wrecks		14,305 130 19
Silk Gords: United Kingdom British West Indies	=	29,101 238	Total Preserved Fruits, Fish,	_	16,357
Other Countries Wrecks	=	26,430 195 564	Meats, So.: United Kingdom United States Other Countries	=	4,163 14,020 331
Total	_	56,528	Wreeks Total		18,630
Earthenware, Glassware, Furniture, Sc. : United Kingdom	_	7,292	Bullion and Specie: United Kingdom United States	_	11,000 16,667
United States Other Countries Wrecks	-	38,918 723 169	Total	_	27,667
Total		47,102	TOTAL VALUE OF PRIN- CIPAL AND OTHER ARTICLES IMPORTED	£335	5,269

⁽a) A further classification of the articles subject to ad valurem import duties is not stated.

No. 15.—QUANTITIES and VALUE of PRINCIPAL ARTICLES of DOMESTIC PRODUCE EXPORTED to VARIOUS COUNTRIES during the Year 1900.

ARTICLES, AND COUNTRIES TO WHICH EXPORTED.	Quantities.	Value.	Articles, and Countries to which Exported.	Quantities.	Value.
Bahamas Hemp : United Kingdom United States	1 2000,000	£ 779 15,467	Turtle Shell: United Kingdom Russin United States	Lbs, 5,182 10 1,712	£ 3,353 10 1,028
Total	. 1,276,037	16,246			
Fruit:			Total	6,904	4,891
Oranges: United States	No. 1,264,057	2,033			
Pine-apples: United States	No. 7,233,012	59,191	Wood and Timber : Logwood : United States	Tons. 313	427
Preserved Pine-apples: United States	Cases. 37,854	7,004			
Sponge: United Kingdom' Germany	14,165	7,461 1,272	Makogany : United States	Logs. 36	. 67
Holland France United States Other Countries	85,561 850,141	7,494 11,274 74,237 2,481	TOTAL VALUE OF PRIN- GIPAL AND OTHER ARTICLES OF DOMESTIC	£200	A81
Total	(a)1,165,406	104,219	PRODUCE EXPORTED		

⁽a) Sic in original,



No. 16.—RATES and AMOUNT of CUSTOMS DUTIES LEVIED on PRINCIPAL DUTIABLE ARTICLES IMPORTED during the Year 1900.

1	Princi	PAL D	UTIAI	SLE AT	TICLE	es.		RATES OF DUTY LEVIED DURING THE YEAR 1900.	AMOUNT RECEIVED
		IMPO	ort D	UTIES.					
Ale and Porter,	bottled	ı		•••	per	doz.	reputed Qts.	£ s. d. 0 2 0	£ 593
,, ,, ,,	in woo	d		•••	•••	•••	per Gall.	010.	270
Butter	•••	•••	•••	•••		•••	ud val.	20°/。	1,309
Coffee	•••	•••	•••	•••	•••	•••	per 100 Lbs.	Raw, 8s.; Roasted or Prepared, 12s.	462
Corn Meal and	Homin	y	•••	•••	•••	•••	per Barrel	0 2 0	1,601
Flour, Wheaten			•••	•••	•••	** ·		2s. 6d. per Barrel and 10% ad val. to 30th April, then 3s. 6d. per Barrel.	7,206
Grain, Ricel	•••	•••	•••	•••	•••	•••	per 100 Lbs	0 2 0	1,711
Lard	·	•••	•••	•••	•••	•••	per Lb.	0 0 1	1,229
Meat, Salted or	Cured	•••		•••	•••		per 100 Lbs.	0 6 0	2,857
Oil, Kerosene	•••	•••	•••	•••	•••	•••	per Gall.	4d. (a) to 30th April, then 3d. (a)	1,351
Spirits :									
Brandy	•••	•••		•••	•••	•••	per Gall.	0 10 0	143
Rum	•••	•••	•••	•••	•••	pe	r proof Gall.	0 5 0(b)	7,569
Whiskey	•••	•••	•••	•••	{		·1)	0 · 6 · 0 (b) 0 12 · 0	1,436
							. reputed Qts.	0 5 0(b)	3,264
Gin and oth		numer	atea s	pirits	•••	pe	r proof Gall.		1,433
Sugar, Refined		***	•••	•••	•••	•••	per 100 Lbs.	1	1,703
" Unrefin	ed	•••	•••	•••	•••	***	"	5s. 6d. to 30th April, then 3s.	1,100
Tobacco:	_						71	0 0 3	659
Unmanufact		•••	***	•••	•••	•••	per Lb.		055
Manufacture	•		•••	•••	•••	•••	ad val.		2,195
	Oth	or	•••	•••	•••	•••	per Lb.	i .	
Cigars	•••	•••	•••	***	•••	•••	per 100	0 4 2	141
Wood and Tim		-							
Lumbor, dre	ssed, gr	ooved.	or to	ngued	•••		per 1,000 Ft		1,420
Lumber, Otl		٠	•••	•••	•••		**	0 10 0	
Goods, Unenu	merate	i in T	riff :					(Glass bottles, diving apparatus,	
Cotton, Woo	llen, L	inen, e	nd Si	k Good	ls	•••	·]	scientific and electrical ap-	10,011
Earthenwar	e, Glas	sware,	Furn	ituro, &	:c	••	ad ral	paratus, bolts, nails, machin- ery, railway materials, rail-	7,724
Tinware, H	ırdwar	e, &c.	••	•••	•••	••	3	dead poultry or game, metal	1,000
Preserved F	ruits, l	Fish, D	feats,	&c	•••	••	.)	roofing, and windmill pumps, Free; all other, 20%, (d)	3,732
Tom	1 T. AW	OT NO	ov Is	TOADT	Durv	Rec	BIVED ON P	 RINGIPAL AND OTHER ARTIGLES	67,959

Note.—Exports of Guano, Cave or other Earths are charged a Duty of 2s, per ton, and almost all articles imported free of duty when re-exported are liable to a duty of 14% at al. Cargoes of vessels entering in distress, if re-exported, are exempt.

(a) A drawback of 90% was allowed upon kerosene oil, when used as fuel for working steam engines.

(b) And 4d. per gall, for every degree over proof.

(c) A rebate of the duty was allowed upon lumber used in fitting up vessels for the reception of native fruit to be exported from the Colony.

(d) Goods "not originally shipped with the intention of being brought into the Colony, however subsequently they "may be imported, and when the requisite information for perfect entry of the same as to the cost or value in the country "of production or place at which they were originally shipped cannot be ascertained or obtained," were charged a duty of 331% on the value at the port of entry.

No. 17.—AMOUNT DEPOSITED in and WITHDRAWN from the GOVERNMENT SAVINGS BANK during the Year 1900, with the NUMBER of DEPOSITORS and AMOUNT standing to their CREDIT at the end of that Year.

	Amount.						
Number of Depositors.	Deposited.	Withdrawn.	Standing to Credit of Depositors at end of Year (including Accrued Interest).				
1,350	£ 7,598	£ 5,753	£ 15,238				

No. 18.—ESTIMATED NUMBER of LETTERS, POST CARDS, &c., dealt with during the Year 1900.

	Letters.	Post Cards.	NEWSPAPERS.	BOOK PACKETS, SAMPLES, AND CIROULARS,	Parcels.
Internal	No. 44,115	No. 306	No. 9,362	No. 7,367	No.
External (from and to places abroad)	197,828	4,371	53,951	42,773	4,151
TOTAL	241,943	4,677	63,313	50,140	4,151

Note.—There were 30 Post Offices open in the Colony in 1900.

No. 19.—Number of Money Order Offices and Number and Amount of Money Order Transactions between the Colony and Places Abroad during the Year 1900.

		Money Orders.									
Number of Offices.	Iss	SUED.	PAID.								
	Number.	Amount.	Number,	Amount.							
1	1,788	£ 2,487	306	£ 783							

No. 20.—Average Prices of Various Articles of Use or Consumption during the Year 1900.

		ARTI	OLES.				AVERAGE PRICES
Beef Beer Bread, Wheaten Butter, Fresh , Salt Cheese Coffee Flour, wheaten	 			 per	•••	per Lb. Qt. Bottle per Lb. ""	£ s. d. 9d. to 10d. 1s. to 1s. 3d. 0 0 3 0 2 0 1s. to 1s. 3d. 1s. to 1s. 3d. 1s. to 2s. 23s. to 28s.
Live Stock: Goats Horned Cat Horses Sheep Swine Milk Mutton Pork Rice Spirits, Brandy Sugar Tobacco Tutle Wine	 ive)			 	<i>per</i> 	Each " " per Lb. per Qt. per Lb. per Lb. per Lb. per Bushel Qt. Bottle per Lb. " " Qt. Buttle	4s. to 14s. 4l. to 10l. 6l. to 20l. 5s. to 16s. 0 0 3 8d. to 10d. 7d. to 8d. 3ld. to 4d. 0 0 9 6s. to 8s. 3d. to 4d. 3s. 6d. to 4s. 1s. to 6s. 4d. to 9d. 2s. to 8s.

No 21.—AVERAGE RATES of WAGES for VARIOUS DESCRIPTIONS of LABOUR during the Year 1900.

Дı	SORIP		RATES OF WAGES.			
Prædial	•••		•••	•••	per Day	1s. 3d. to 2s.
Domestic	•••	•••	•••	pe	r Annum	6l. to 10l.
Trades	•••	•••	•••	•••	per Day	5s. to 6s.

No. 22.—Abstract of Meteorological Observations taken at Nassau (25 feet above mean sea-level) in each month of the Year 1900.

-				TEMPERATUR	E OF THE AIR IN	THE SHADE.	HUMIDITY. (Complete	D
MO	NTHS.			Absolute Maximum.	Absolute Minimum.	Mean.	saturation == 100).	RAINFALL.
January				Deg. Fah. 83·3	Deg. Fah. 61.8	Deg. Fah. 73 [.] 6	Per Cent. 70.0	Înches. 0.91
February	•••	•••		84.0	54.0	72·1	71.0	1.47
March	•••			. 87•7	59.0	74.2	68.0	3.27
April	•••			91.0	64.0	74.2	76.0	0.49
May	•••	•••		93.0	69-0	80·1	74.0	7:37
June	•••	•••		96.0	72.5	86.8	72.0	2.51
July	•••			93.7	69.7	84.8	72.0	6.68
August		•••		95.0	73.0	86.7	63.0	2.64
September		•••		95.7	69.0	85.4	65.0	14.51
October	•••	•••		89.0	69.4	82.2	72 ·0	8.32
November	•••	•••		90.0	57.0	78·1	65.0	1.41
December	•••	•••		86.8	55.5	75.0	67·1	1.74
For	THE	Year		96.0	54.0	79.4	69.6	51.32

WEST INDIES:—TURK'S AND CAICOS ISLANDS.

No. 1.—Area, and Total Population of Each Sex according to the Census taken in each of the Years 1891 and 1901.

			POPULATION.											
YEARS.	AREA.		White.			Coloured.			Black.			TOTAL.		
		Males.	Females.	Total.	Males.	Females.	Total.	Males.	Females.	Total.	Males.	Females.	Total.	
1891	Sq. miles.	∫ 164	205	369	631	735	1,366	1,416	1,593	3,009	2,211	2,533	4,744	
1901	200	1			C	annot be	stated.				2,408	2,879	5,287	

No. 2.—NUMBER of BIRTHS, DEATHS, and MARRIAGES during the Year 1900.

BIRTHS.	DEATHS.	Marriages.	
198	133	43	

No. 3.—NUMBER of PUBLIC SCHOOLS and of SCHOLARS on the ROLL and in AVERAGE ATTENDANCE during the Year 1900.

Number of		SCHOLARS ON THE ROLL.							
Schools.	Males.	Females.	Total.	Attendance.					
7	375	309	684	345					

Note .- Two of the above schools were closed during part of the year.

No. 4.—Number of Persons Apprehended or Summoned, Convicted, and Acquitted during the Year 1900.

NUMBER OF PERSON	s Ar	PREHE	NDED	or Summoni	ΣD		•••		128
					Number of				
				For Prædial Larceny.	For other Offences against Property.	For Offences against the Person.	For other Offences,	Total.	PERSONS ACQUITTED OR DISCHARGED
In Inferior Courts In Superior Courts				6 —	10	30 2	57 10	103 12	22 3



No. 5.—Total Gross Amount of Public Revenue and Expenditure in each of the Years 1898, 1899, and 1900.

		1898.	1899.	1900.	
Evnnynynyny		£ 7,232 8,061	£ 8,033 7,644	\$ 9,190 8,053	

No. 6.—Gross Amount of the various Branches of Public Revenue and Expenditure during the Year 1900.

BRANCHES OF REVENUE.	GROSS AMOUNT.	Branches of Expenditure.	Gross Amount.
Customs: Import Duties	£ 3,280 2,634 824 247 461 1,283 180 261 20	Commissioner's Department Public Works Department Administration of Justice Police Gaols Medical Expenses Poor Relief Education Public Works, Recurrent Extraordinary Post Office and Conveyance of Mails Drawbacks and Refunds Pensions Lighthouse, Up-keep Miscellaneous	2,847 398 553 487 181 545 308 600 746 40 749 42 400 238 419
Тотац	9,190	TOTAL	8,053

PUBLIC DEBT-1900-Nil.

No. 7.--Number and Tonnage of British and Foreign Vessels Entered and Cleared, in each of the Years 1898, 1899, and 1900.

					ENTI	ered.			CLEARED,							
1	CEARS.		BRITISH.		Foreign,		TOTAL.		Вкітівн.		FOREIGN.		Tor	AL.		
			Vessels.	Tons.	Vessels.	Tons.	Vessels.	Tons.	Vessels.	Tons.	Vessels.	Tons.	Vessels.	Tons.		
1898	•••	•••	270	46,793	100	73,485	370	120,278	274	46,854	105	75,975	379	122,829		
1899	•••	•••	290	37,502	98	81,530	388	119,032	287	37,377	95	81,495	382	118,872		
1900	•••	•••	247	34,758	114	111,271	361	146,029	251	34,776	111	109,834	362	144,610		

No. S.—Number and Tonnage of Sailing and Steam Vessels, of each Nation, Entered and Cleared during the Year 1900.

				ENTE	RED.					OLE	ARED.		
NATIONALITY OF Vessels,	¥	SAII	ING.	STEAM.		Total,		SAILING.		STEAM.		TOTAL.	
		Vessels.	Tons,	Vessels.	Tons.	Vessels.	Tons.	Vessels.	Tous.	Vessels.	Tons.	Vessels.	Tons.
British		223	18,510	24	16,248	247	34,758	227	18,528	24	16,248	251	34,776
French		6	755	_		6	755	6	755	-	_	6	755
United States		44	23,607	42	85,782	86	100,389	44	23,124	42	85,782	86	108,906
Haytian		7	106	_	_	7	106	6	53		_	6	53
Dominican Repu	blic	15	1,021	-	-	15	1,021	13	120	_	_	13	120
Тотац		295	43,999	66	102,030	361	146,029	296	42,580	66	102,030	362	144,610

No. 9.—NUMBER and TONNAGE of BRITISH and FOREIGN VESSELS ENTERED and CLEARED from and to EACH COUNTRY, with CARGOES and in BALLAST, during the Year 1900.

		With C	ARGOES.			In Ba	LLAST.		WITH C.	ARGOES A	AND IN B	ALLAST.
COUNTRIES FROM AND TO WHICH ENTERED	Brit	ısu.	Fore	IGN.	BRIT	isн.	Fori	eign.	BRIT	ish.	Form	EIGN.
AND CLEARED.	-Vessels.	Tons:	Vessels.	Tons.	Vessels.	Tons.	Vessels.	Tons.	Vessels.	Tons.	Vessels.	Tons,
						ENTE	ERED.					
British Possessions: Canada Bermuda Bahamas Jamaica Brinidad Demerara Other Danish West Indies French Possessions	2 -12 -11 20 3 7 2 -	270 - 8,124 118 8,340 362 703 330 		124	1 24 8 2 10 5 2	91 367 838 1,270 1,268 713 336 90	- 8 - 1 (a) 2	5,230 -235 (a) 1,32: -656 1,721	2 13 35 28 5 17 7 2	270 8,215 485 9,178 1,632 1,971 1,043 336 180	8 -1 (a) 2 4	5,230 235 (a) 1,32 656 1,845
77 11 3 01-1			21	42,891	3	2,444	11	8,391	3	2,444	32	51,282
Cuba	_	_			2	264			2	264		
Porto Rico	1	148		1	28	3,469	9	4,045	29	3,617	9	4,045
	61	474	7	106	. 1	13	<u> </u>	_	62	487	7	106
St. Domingo	27	529	34	43,005	3	29	2	907	30	558	86	43,912
South America	_		_		3	1,119	2	841	3	1,119	2	841
Other Foreign Countries. (b)	-	_	_		5	2,157	. 4	1,792	5	2,157	4	1,799
TOTALS OF BRITISH AND OF FOREIGN.	147	19,488	63	86,126	100	15,270	51	25,145	247	34,758	114	111,271
Vessels			10			ì	ől				361	
TOTAL (Tons		105	,614		40,415				146,020			
,				•	OLEARED.							
British Possessions: Canada Bermuda Bahamas Jamaica Barbados Trinidad Demerara Other	51 18 19 26 —	6,572 8,215 297 8,842 ————————————————————————————————————		384 ————————————————————————————————————	= 17	187 — — —			51 13 36 26 — — —	6,572 8,215 484 8,842 — — — —	- = 1	33
French Possessions	_	-	6	755	-	-	-	-	-	-	6	75
United States	28	9,402	64	65,681	-	-	-	-	28	9,402	64	65,68
Hayti	-85.	377	6	53	34	222	-	-	69	599	1	ŀ
St. Domingo	25	485	30	42,979	. 2	10	- 4	32	27	495	84	48,01
TOTALS OF BRITISH AND OF FOREIGN.	198	34,357	107	109,802	53	419	4	32	251	34,776	111	109,83
\mathbf{ToTAL} $\left\{egin{array}{l} \mathbf{Vessels} \\ \mathbf{Tons} \end{array}\right.$	8 305 144,159					.,	55 151		362 144,610			

 ⁽a) Stated in the original returns to have entered from "Λfrica."
 (b) Including St. Martin's, which is partly French and partly Dutch.



No. 10.—Number and Tonnage of Vessels Entered and Cleared at each Port, with Cargoes and in Ballast, during the Year 1900.

			ENTE	ERED.					CLEA	RED.		
Ports.	WITH C	argoes.	In Ba	LLAST.	Ton	TAL.	WITH C	Argoes.	In Ba	LLAST.	Ton	PAL.
	Vessels.	Tons.	Vessels.	Tons.	Vessels.	Tons.	Vessels.	Tons.	Vessels.	Tons.	Vessels.	Tons.
Grand Turk	145	104,733	63	14,722	208	119,455	155	118,240	47	390	202	118,630
Salt Cay	21	375	50	12,849	71	13,224	60	11,432	4	20	64	11,452
Cockburn Harbour	44	506	38	12,844	82	13,350	90	14,487	6	41	96	14,528
TOTAL	210	105,614	151	40,415	361	146,029	305	144,159	57	451	362	144,610

No. 11.—TOTAL VALUE of the IMPORTS and EXPORTS of MERCHANDISE and of BULLION and Specie, in each of the Years 1898, 1899, and 1900.

					IMPORTS.		1	Exports.	
	Yеан	s.		Merchandise.	Bullion and Specie.	TOTAL.	Merchandise.	Bullion and Specie.	Total.
1898				£ 26,967	£ 100	£ 27,067	£ 24,811	£	£ 24,811
1899	•••	•••	•••	25,656	52	25,708	31,910	1,797	33,707
1900	•••	•••	•••	29,359	205	29,564	34,421	163	34,584

No. 12.—TOTAL VALUE of IMPORTS and EXPORTS (including Bullion and Specie) from and to EACH COUNTRY, distinguishing the EXPORTS of DOMESTIC and other PRODUCE, during the Year 1900.

						Exports.	
Coun	rries.			Imports.	Produce of Turk's and Caicos Islands.	Produce of other Countries.	Total.
United Kingdom				£ 3,385	£ 291	£	£ 293
British Possessions: Canada Bermuda Bahanas Jamaica Trinidad Other			•••	1,713 237 182 1,437 298 72	3,738 70 2,736 790 — 50	55 95 5 8 —	3,793 165 2,741 798 — 50
Total Britis	su Posse	eroiee		3,989	7,384	163	7,547
United States		•••	•••	20,401	24,556	732	25,288
Hayti		•••	•••	645	336	262	598
St. Domingo		•••	•••	1,023	256	35	291
Other Foreign Count	ries	•••	•••	155	567		567
Deteliots	• •••	•••		16	_		
Тотаь			çı,	29,564	33,390	1,194	34,584

No. 13.—QUANTITIES and VALUE of PRINCIPAL ARTICLES (including Bullion and Specie) Imported from Various Countries during the Year 1900.

ARTICLES, AND COUNTRIES WHENCE IMPORTED.	Quantities.	Value.	ARTICLES, AND COUNTRIES WHENCE IMPORTED,	Quantities.	Value.
Bacon and Hams:	Lbs.	£	Fish, Smoked, Dried, and Pickled:		£
British Possessions United States	274 23,150	472	Canada United States	_	128 151
Total	23,424	479	Other Countries		289
Beans and Peas:	Bushels.	.27	Total		203
United States	628	286	Flour and Meal: Wheat Flour:	Barrels.	
Total	724	313	United States Other Countries	2,174 248	1,733 230
D			Total	2,422	1,963
Beer and Ale: All Countries	Gallon:. 1,133	172			
Bran, Oats, and Feed:			Corn Meal: British Possessions	Barrels. 18	10
Canada United States	_	162 544	United States	.810	371
Total		706	Total	,510	301
			Fruit and Vegetables (Fresh):		
Bread and Biscuit:	Lbs.	369	Canada United States	=	126 111
United States Other Countries	31,400 9,225	110	Hayti St. Domingo	=	436 491
Total	40,625	479	Other Countries Total		1,224
		•	Total		
Butter:	Lbs. 14,748	633	Government Stores: United Kingdom	_	170
Other Countries Total	1,896	88	Jamaica United States	. =	99 63
Total	16,644	121	Total		332
Cocoa and Chocolate: United States	_	201	GIn		
Other Countries		5	Grain: Corn: United States	Bushels. 1,532	153
Total		206	Other Countries	189	31
Confectionery:		219	. Total	1,721	181
United States Other Countries		18		71-	
Total	_	237	Rice: United States Other Countries	Zbs. 163,400 14,500	714 80
:			Total	100,000	791
Cordage: British Possessions	_	1			
United States		204	Hay:	Bales.	
20002 444			United States	1,786	215
Cutlery and Hardware:				Dannelo	
United Kingdom United States	_	73 214	Hominy and Samp:		387
Other Countries Total		313	United States Total	7/1	389
TOMI					
Drugs and Medicines:			Lard:	Lbs.	cao
United States Other Countries		301 111	United States Other Countries	1 100	679
Total		412	Total	46,960	687
		=	=		

QUANTITIES and VALUE of PRINCIPAL ARTIOLES (including BULLION and SPECIE) IMPORTED from VARIOUS COUNTRIES during the Year 1900—continued.

ARTIOLES, AND COUNTRIES WHENOE IMPORTED.	Quantities.	Value.	ARTICLES, AND COUNTRIES WHENCE IMPORTED.	Quantities.	Value.
Leather Manufactures : United States	·	£ 992	Sugar : Refined :	Lbs.	£
Other Countries		47	United States Other Countries	. 36,436 2,338	(109 25
Total		1,039	Total	38,774	4;4
Machinery: United States		1,644	Other: Jamaica Trinidad Hayti and St. Domingo	Lbs. 40,844 37,688 22,664	305 242 168
Materials of Wrecks: United States Derelict	=	157 16	Other Countries	9,826	78
Total	_	173		ا کے حسید	
Meat, Salted (Beef and Pork): United States Other Countries	Lbs. 97,750 2,210	1,317 29	Tea: All Countries	Lbs. 2,485	168
Total	99,960	1,346	Textile Fabrics: United Kingdom British Possessions United States	=	1,688 316 2,860
Milk, Condensed: United States Other Countries	=	567 28	Hayti and St. Domingo Total		4,873
Total		595	Tobacco :		
Oil: Keroseno: United States Other Countries	' Gallons. 13,282 141	407 6	Unmanufactured, Hayti and St. Domingo Manufactured (cxocpt.	Lbs. 2,254	35
Total	13,423	413	Cigars): United Kingdom British Possessions	Lbs. 818 20	40 3 326
Paper and Stationery: United States Other Countries	_	15 4 56	United States Total	9,688	369
Total		210	Cigars : Jamaica Porto Rico	No. 14,900 1,200	53 8
Provisions, Tinned: United Kingdom United States Other Countries		71 534 10	St. Domingo Total	27,600	80
Total	_	615	Wood and Timber: Lumber: British Possessions	Feet. 162,798	500
Soap: United States Other Countries	Lbs. 34,528 4,662	271 31	United States Other Foreign Countries Total	65,905 3,627 232,330	363 16 . 879
Total	39,190	302			
Spirits: Brandy, Gin, Rum, and Whiskey: United Kingdom British Possessions Hayti and St. Domingo	Gallons. 1,706 1,827	274 257 3	Bullion and Specie: Specie: United States Total Value of Prin-		205
Total	3,548	534	OIPAL AND OTHER ARTICLES IMPORTED		,564

No. 14.—QUANTITIES and VALUE of PRINCIPAL ARTICLES of DOMESTIC PRODUCE EXPORTED to VARIOUS COUNTRIES during the Year 1900.

ARTIOLES, AND COUNTRIES TO WHICH EXPORTED.	Quantities.	Value.	ARTIOLES, AND COUNTRIES TO WEIGH EXPORTED.	Quantities.	Value.
Salt: Canada Other British Possessions United States Other Foreign Countries	Bushels 238,438 68,881 1,432,458 66,497	\$ 3,738 886 17,899 969	Sponge: Bahamas United States Total		£ 2,151 1,800 3,951
Total	1,806,274	23,492	Turtle Shell: Bahamas United States	Lbs. 585 84	585 67
Sisel Hemp: United Kingdom United States	Lbs. 20,800 328,682	291 4,790	Total Total Value of Prin-)	669	652
Total	349,482	5.081	OIPAL AND OTHER ARTICLES OF DOMESTIC PRODUCE EXPORTED	£38	3,390

No. 15.—RATES and AMOUNT of CUSTOMS DUTIES LEVIED on PRINCIPAL DUTIABLE ARTICLES IMPORTED and EXPORTED during the Year 1900.

• •			Arti	CLES.				RATES OF DUTY LEVIED DURING THE YEAR 1900.	AMOUNT RECEIVED.
		Im	PORT	DUTIE				1	
Butter Flour, Wheat	'		•••	•••	•••	•••	per 100 Lbs. per Barrel	8s. 4d. 3s. 9d.	£ 69 454
Grain: Rice Lard Leather Manufac Lumber—Pitch 1 Other Meat, Salted (Ber Milk, Condensed Provisions, Tinne	Pine of and	 Pork) 					per 100 Lbs ad val per M fect per 100 Lbs ad val y	4x. 2d. 10°/. 9s. 6s.	90 98 104 8 64 208 59 62
Spirits: Brandy, Gin, Sugar, Refined Other Tea Textile Fabrics	Rum,	nnd W! 	niskey 			•••	per Gallonper 100 Lbs per Lb ad val.	4x. 6d. (a) 8x. 4d. 4x. 2d. 6d. 10°/ ₀	610 162 225 62 487
Salt (Royalty)		07	HER .	ARTIO	LES	IMPORT	DUTY RECEIV	,	3,280 2,634 (o)

(a) Irrespective of strength.
(b) Levied on the value of the salt, which is fixed by Ordinance at 3½d. per bushel of 35 imperial quarts.
(c) Amount paid into the Treasury.

No. 16.—Amount Deposited in and Withdrawn from the Government Savings Bank during the Year 1900, with the Number of Depositors and Amounts standing to their Credit at the end of the Year.

,	:		AMOUNT.	
	Number of Depositors	Deposited.	Withdrawn.	Standing to credit of Depositors (including Interest credited).
	186	£ 417	£ 378	£ 1,050

No. 17.—ESTIMATED NUMBER of LETTERS, &c., RECEIVED from and DESPATCHED to PLACES ABROAD during the Year 1900.

	LETTERS AND POST CARDS.	PARCELS.	Newspapers AND OTHER ARTICLES.
External (from and to Place Abroad)	No. 28,122	No 281	No. 24,153

Note.-There was no internal delivery of letters, &c.

No. 18.—Amount of Money Order Transactions between the Colony and Places Abroad during the Year 1900.

AMOUNT OF MONEY ORDERS.										
Issued.	Paid.									
£	£									
2,465	202									

TELEGRAPHS.—The Island of Grand Turk is in telegraphic connection with Bermuda and Jamaica by the cables of the Direct West India Cable Company, which opened its Grand Turk station in January, 1898. There is no telephone service.

No. 19.—AVERAGE PRICES of VARIOUS ARTICLES of USE or CONSUMPTION during the Year 1900.

		1	Artioi	LES.				AVERA	GE F	RICES.
								£	s.	d.
Wheat Flour			•••		per	Barre	of 196 Lbs.	1	10	0
Wheaten Bread				•••	•••		per Lb.	0	0	4
Horned Cattle		•••		•••		•••	per Head	5	0	0
Horses					•••	•••	"	15	0	0
Gonts			•••	•••	•••	•••	,,	0	10	0
Swine		•••	•••	•••	•••	•••	per Lb.	0	0	6
Milk	•••						per Quart	0	1	0
Butter, Salt		•••	•••	•••	•••	•••	per Lb.	0	1	9
Cheese		•••	•••	•••	•••	•••	"	0	1	0
Beef			•••	•••	•••	•••	"	0	0	10
Mutton		•••	•••	•••	•••	•••	"	0	1	0
Pork		•••			•••	•••	"	0	0	9
Rice		•••	•••	•••	•••	•••	per Quart	0	0	4
Coffee	•••	•••	•••	•••	•••	•••	per Lb.	0	0	9
Tea	•••	•••	•••	4.	•••	•••	"	0	3	0
Sugar		•••	•••	•••	•••		"	0	0	4
Wine	•••	•••	•••	•••	•••	•••	per Doz.	2	0	0
Brandy		•••	•••			•••	"	3	0	0
Beer		•••	•••	•••	•••	•••	"	0	12	0
Tobacco	•••	•••	•••		•••	•••	per Lb.	0	1	0

No. 20.—AVERAGE RATES of WAGES for VARIOUS DESCRIPTIONS of LABOUR during the Year 1900.

DESCRIPTIONS OF LABOUR.	RATES OF WAGES.		
Prædial per Day Domestic (with board) per Annum Carpenters and Masons per Day	2s. to 3s. 6l. to 8l. 4s. to 6s.		

No. 21.—ABSTRACT of METEOROLOGICAL OBSERVATIONS taken at GRAND TURK (a) in each Month of the Year 1900.

					j	TEMPERATUI	RE OF THE AIR IN	THE SHADE.	
		Month	S.			Absolute Maximum.	Absolute Minimum,	Mean.	Rainfall.
		· · ·				Deg. Fahr.	Deg. Fahr.	Deg. Fahr.	Inches.
January .	•••		•••	•••		80	76	78	1.73
February	•••	•••	•••	•••		80	75	77	1.14
March	•••	•••	,•••	•••		82	75	·78	0.15
April	•••	•••	•••	•••		. 83	73	78	4.05
May	•••	•••	•••	•••		84	80	82	0.35
June	•••	•••	•••	•••		86	81	83	0.00
July	•••	•••	•••	•••		91	76	83	0.97
August	•••	•••	•••	•••		91	70	83	3.85
September	•••	•••	•••	•••		91	71	82	4.50
October	•••	•••	•••	•••		91	66	. 88	3.22
November	•••	•••	•••	•••		89	69	79	8.20
December	•••	•••	•••	•••	•••	86	68	77	8.04
For	THE	Year	•••	•••	•••	91	66	80	26.20

⁽a) The returns for the last six months of the year are from observations taken at the United States Weather Bureau (11 feet above mean sea-level), and those for January to June at the Public Buildings, Grand Turk (10 feet above mean sea-level).

WEST INDIES:-JAMAICA.

No. 1.—AREA, and TOTAL POPULATION of EACH SEX and Colour, according to the CENSUS taken in each of the Years 1881 and 1891.

					Po	PULATION		•			
AREA.	AREA. YEARS.		White.		Coloured.		Black.		Total.		
		Males.	Females.	Males.	Fomales.	Males.	Females.	Males.	Females.	TOTAL.	
Sq. Miles. 4,207	1881, Apr. 4	7,637	6,795	58,314	62,747	216,452	227,734	282,957	297,847	580,804 (a)	
1,207	(1891 ,, 5	7,824	6,868	60,355	72,197	236,225	252,399	805,948	333,543	639 491 (b)	

Note.—The estimated population on the 31st December 1900, was 753,115, of whom 364,728 were males and 388,392 females.

There was no census taken in 1901.

(a) Including 554 males and 571 females, colour not stated.

(b) Including 1,544 males and 2,079 females, colour not stated.

No. 2.—Number of Births, Deaths, and Marriages during the Year ended 31st March 1901.

	Births.	DEATHS.	Marriages.
	26,912	16,273	3,219

No. 3.—NUMBER of INDENTURED IMMIGRANTS LOCATED on ESTATES in JAMAICA on the 31st March 1901.

, , , , , , , , , , , , , , , , , , , ,	EAST INDIANS.	Chinese.	Тотаь.
	1,198	Nil.	1,198

Note.—The number of East Indian Immigrants during the Year ended 31st March, 1901, was 661.

No. 4.—Number of Schools and of Schools, during the Year ended 31st March 1901.

				Sono	Lars.				
Class of Schools,	NUMBER OF SCHOOLS.	.Ох	On the Rolls.			IN ATTENDANCE AT INSPECTION.			
		Males.	Femules.	Total.	Males.	Females.	Total.	,	
Primary: Government	. 4	327	272	599	262	182	444	(a) 42,482	
Aided (Private)	716	43,387	42,505	85,892	25,525	25,009	50,534	12,482	
Secondary: Government	, l	h			}		ſ	200	
Aided Private (Endowed)	. 11	}	nnot be g	ven.	Cer	not be gi	ven.) Not state	
Other "	. 22	J.				l de gr)	/·[
Training Colleges	. 4	76	55	131)		l	6,185	

(a) Total payments by the Government to Elementary Schools and Teachers, excluding building grants.

11541 - 1

No. 5.—Number of Persons Apprehended or Summoned, Convicted, and Acquitted during the Year ended 31st March 1901.

				1	NUMBER (of Persons C	onvicted.		. Химвев.
				For Prædial Larceny.	For other Offences against Property.		Other Offences.	OF PERSONS ACQUITTED OR DISCHARGED	
In Inferior Courts	•••	•••		_	548	1,878	8,913	11,339	6,947
In Superior Courts	•••		•••	1,085	1,415	562	1,690	4,752	2,487

No. 6.—TOTAL GROSS AMOUNT of PUBLIC REVENUE and EXPENDITURE in each of the Years ended 31st March 1899, 1900, and 1901.

!		1898- 9.	1899-1900.	1900-1.	
·	REVENUE (a) EXPENDITURE (b)	729 901	£ 788,002 -72,293	£ 882,854 905,765	

No. 7.—Gross Amount of the Various Branches of the Public Revenue and Expenditure during the Year ended 31st March 1901.

BRANCHES OF REVENUE.	GROSS AMOUNT.	BRANCHES OF EXPENDITURE,	Gross Amoun
Customs: Import Duties	£ 337,417	Administrative Departments : Governor and Staff	£ 6,584
Port, Harbour, and Lighthouse Dues	5,047	Legislative and Privy Councils	1,360
Excise Duties : Rum	90,700	Treasury and Audit Office	9,066 5,182
Beer	159	Public Wo. ts Department	12,751
Licences:		Government Savings Bank	3,227
For Stills	398	Other Departments	3,349
Spirit (wholesale and retail)	10,225	Revenue Departments	42,088
Other	2,758	Record Office and Registration Titles Department	.} 6,899
Stamps	17,297	Pensions	24,352
Postal Revenue (including Commission on Money and Postal Orders)	22,258	Postal Service Telegraph Service	28,654 7,514
Telegraph Revenue	4,430	Judicial	40,309
Fines, Forfeitures, &c	5,119	Ecclesiastical	2,090
Fees of Court and Office	10,736 .	Medical	50,234
Education Tax	9,658	Constabulary and Prisons	71,847
Interest—Savings Bank and other	15,691	Reformatories, and Industrial Schools	4,362
Contribution to Sinking Fund	1,784	Education	56,071
Carried forward	548,768	Carried forward	378,439

⁽a) Exclusive of loans raised.(b) Excluding expenditure from loans on public works, and also sums applied to redemption of debt; see following table.

GROSS AMOUNT of the VARIOUS BRANCHES of the PUBLIC REVENUE and EXPENDITURE during the Year ended 31st March 1901—continued.

BRANCHES OF REVENUE.	GROSS AMOUNT.	BRANCHES OF EXPENDITURE	GROSS AMOUNT.
Brought forward	£ 548,768	Brought forward	£ 578,439
Reimbursements: Hospital and Lunatic Asylum Fees	10 505	Harbours, Pilotage, and Lighthouses	6,271
n to at the I Deformation of G I	13,505 4,284	Military Expenditure	12,212
Other	2,293	Government Printing Department	7,452
Irrigation Receipts	6,914	Railway: Debts paid by order of the Court	
Rents	4,438	Other expenses for 7½ months (a)	2,365
Railway:	,	Public Gardens and Plantations	48,923
Receipts for 7½ months (a)	71,153	Public Works and Buildings (including	5,233
Miscellaneous Receipts, Stores	15,098	Rio Cobre Canal)	63,855
Balances taken over	48,701	Public Debt :	187,871
Fransfers from Parochial Road Reserve	9,129	Expenses of Management	9,892
Miscellaneous	-16,104	Subsidy to West Indies and Panama Telegraph Company	2,500
		Miscellaneous	14,208
Total General Revenue	21,740,387	Total General Expenditure	739,221
Revenue specially appropriated :		From Appropriated Revenues :	
Kingston Streets Improvement Fund: Rates, Spirits Licences, &c	6,284	Kingston Streets Improvements	9,481
Parochial Road Reserve Fund :		Parochial: Road Funds	39,410
T1 1 70 (77 1) 70 1 15	6,567 130	* Road Reserve	13,711
Produce Protection Fund	, 130	General Funds	90,392
Licences	i,911 _.	Light House, Folly Point	951
Parochial Road Revenue: Horse, Carriage, and Property Tax	35,269	Produce Protection Fund	49
Parochial Municipal Revenue: Trade, Metal, Hawkers', and Gun- powder Licences, and Market Dues	78,448		
Total: Appropriated Revenue	11/28,609.	Total Expenditure from Appro- printed Rovenues	} 153,994
mmigration Revenue :		Immigration Expenditure :	
Proceeds of Planter's Promissory	10,898	Departmental	880
Notes	' '	Introduction of Immigrants	10,969
Miscellaneous	2,965	Miscellaneous	701
Total Immigration Revenue	18,858	Total Immigration Expen- diture	12,550
Тотаь	882,854	Тотаь	• 905,765
	t	Expenditure from Loans	98,157
onns raised	1,687,900	Redemption of Debt from General Revenue	190
•		Payments to Sinking Funds	23,370

⁽a) The Jamaica Railway was taken over by the Government during 1900.

No. 8.—Gross Amount of Public Debt outstanding at various Rates of Interest, and Amount held for Redemption thereof in Sinking Funds and Investments, on the 31st March 1901.

			NATI	JRE O	P DEB	r.					RATES OF INTEREST.	AMOUNT OF DEBT OUTSTANDING ON 31ST MARCH, 19
2	secured on " " " " " " for Spec	" " " " " " " " " " " "	", " " " " " " " "	 (Wid		-		&c., F	 unds)	:::	Per Cent. 23 3 34 3 and 4 34 and 4 4 44 6 6	£ 152,000 197,475 1,439,900 100,000 114,920 1,185,920 136,948 133,419 21,000
	ieneral Re	venues	`	•••	•••		•••		•••	}	3, 3½, and 4 4	140,000 214,200 3,835,782
Lmon	nt held in S	Sinking F	unds	•••	•••	•••	•••	· 	•••		-	202,464

No. 9.—NUMBER and TONNAGE of BRITISH and FOREIGN VESSELS ENTERED and CLEARED, in each of the Years ended 31st March 1899, 1900, and 1901.

,		ENTERED.						CLEARED.							
YEARS.	Brit	British,		Foreign.		TOTAL.		Витізн.		Foreign.		ral.			
,	Vessels.	Tons.	Vessels.	Tons.	Vessels.	Tons.	Vessels.	Tons.	Vessels.	Tons.	Vessels.	Tons.			
1898-9 1899-1900 1900-1	888 722 511	618,717 551,264 467,621	1	296,732 345,797 404,385	1 '	910,449 897,061 872,006		610,402 548,146 469,595	599 465 519	306,868 348,304 400,623	1,180	917,270 896,459 870,218			

N., 10.—NUMEER and Tonnage of Sailing and Steam Vessels of each Nation, Entered and Cleared during the Year ended 31st March 1901.

,			ENTI	ERED.	,	,			CLEA	RED.	,	· · · · · · · · · · · · · · · · · · ·
NATIONALITY OF Vessels,	SAIL	ING.	STE	БÀМ.	Тот	AL.	SAIL	ING.	STEAM.		TOTAL.	
	Vessels.	Tons.	Vessels.	Tons.	Vessels.	Tons.	Vessels.	Tons.	Vessels.	Ţons.	Vessels.	Tona.
British: United Kingdom British Possessions	6 190	3,161 11,847	312 3	450,266 2,347	318 193	458,427 14,194	5 190	3,027 11,843	313 3	452,259 2,466	318 193	455,286 14,309
Russian	3 7 14 1 1 - 3 1 40 40	1,280 3,431 6,425 297 	3 215 18 43 - 125 7	1,992 139,806 12,041 62,489 — 149,001 4,985	7 259 19 43 8 4 174	3,222 3,431 146,231 12,338 62,489 1,469 2,323 167,129 5,753	2 7 15 1 - 3 46 5	730 3,284 7,024 297 - 1,469 1,776 17,710	3 242 15 43 — 120 6	1,992 137,342 10,265 62,601 — 151;228- 3,617	5 7 257 16 43 3 3 174	2,722 3,284 144,366 10,562 62,601 1,469 1,776 168,938 4,900
TOTAL	281	49,076	75G-	822,930	1,037	872,006	276	48,448	754	821,770	1,030	870.218



No. 11.—NUMBER and TONNAGE of BRITISH and FOREIGN VESSELS ENTERED and CLEARED from and to EACH COUNTRY, with CARGOES and in BALLAST, during the Year ended 31st March 1901.

Company of the Compan		WITH C	ARGOES.			In Bai	LAST.		WITH (DARGOES .	AND IN B	ALLAST.
COUNTRIES FROM AND TO WHICH ENTERED AND CLEARED.	Brit	rish.	For	EIGN.	Brit	rish.	For	EIGN.	Brr	rish,	For	EIGN.
, AND CHILLIES.	Vessels.	Tons.	Vessels.	Tons.	Vessels.	Tons.	Vessels.	Tons.	Vessels.	Tons.	Vessels.	Tons.
United Kingdom	76	163,435	1	297	2	947	7	4,441	. 78	164,382	8	4,738
British Possessions: Dominion of Canada West Indies Honduras Other	22 101 — 1	11,149 4,160 — 1,618	7 1 —	5,917 408 —			7 6 10	3,012 5,848 4,868	22 117 - 1	11,149 6,978 — 1,618	. 7 8 6 10	5,917 3,420 5,848 4,868
Russia Germany France United States Hayti San Domingo Cuba Other West Indies ! (Foreign) }	126 1 8 1	131,617 1,197 1,197 440 28	12 - 242 3 - 7	19,602 — 191,282 2,025 — 4,051	31 21 44 3	18,251 26,146 — 5,133	1 3 2 104 18 3 47	1,775 1,448 1,168 75,177 20,521 2,952 26,721 8,110	157 22 	149,868 27,343 	13 3 2 346 21 3 54 13	21,377 1,448 1,168 266,459 22,546 2,952 30,772 8,110
Mexico Central America Republic of Colombia Brazil Other Foreign { Countries }	- 11 - -	37 25,917 —	 	688 -	41 2 3	70,784 1,306 1,845	2 3 10 7 9	146 4,573 10,156 2,900 6,299	- 1 52 2 3	37 96,701 1,306 1,845	2 3 11 7 9	146 4,573 10,844 2,900 6,299
TOTALS OF BRITISH AND OF FOREIGN	348	339,598	274	224,270	163	128,023	252	180,115	511	467,621	526	404,385
TOTAL Versein		(622	,			415			1,	037	
(Tons		563,	868 			308,	138			872	006	
						CLEA	ARED.					
United Kingdom	62	137,445	4	1,544	1	1,123	_	_	63	138,568	-4	1,544
British Possessions: Dominion of the Canada	13 94 —	8,273 · 4,465 —	- 1 =	51 		 4,319 1,556	- 3 2 -	1,315 1,185	13 122 — 1	8,273 8,784 1,556	- 4 2 -	 1,366 1,185
Russia Germany France Italy United States Hayti San Domingo Cuba Other West Indies ((Foreign) Mexico	3 130 - 40 -	3,277 105,724 — 5,293 — 1,389	11 16 14 372 — 7 — 7	5,186 22,033 8,423 2,296 281,040 — 4,875 —	1	32,837 2,423 - 8,786	12 9 2 21 2 3	5,397 6,767 2,463 16,568 2,823 4,436		138,561 2,423 14,079 — 1,389	11 16 14 4 384 9 2 28 2	5,186 22,033 8,423 2,296 286,437 6,767 2,463 21,443 2,823 5,331
Central America Republic of Colombia Brazil Other Foreign { Countries }	76 —	136,658	3 2 —	2,646 3,742 — 912	111 —	14,570 — —	2 20 — 6	976 21,210 — 8,840	87 —	151,228 — —	22 — 8	3,622 24,952 — 4,752
TOTALS OF BRITISH AND SOF FOREIGN	419	402,524	437	333,643	92	67,071	82	66,980	511	469,595	519	400,623'
$ ext{Total} \left\{ egin{array}{l} ext{Vessels} \ ext{Tons} \end{array} ight.$		736,	856 167			134,	174 051			1, 870,	030 218	`

11511—1

No. 12.—Number and Tonnage of Vessels Entered and Cleared at each Port, with Cargoes and in Ballast, during the Year ended 31st March 1901.

			ENTI	ERED.			CLEARED.						
Ports.	WITH O	ARGOES.	In Ba	LLAST.	Тот	'AL.	With C	ARGOES.	In Ba	LLAST.	Тот	AL.	
,	Vessels.	Tons.	Vessels.	Tons.	Vessels.	Tons.	Vessels.	Tons.	Vessels:	Tons.	Vessels.	Tons	
Annotto Bay Black River Falmouth Kingston Lucea Milk River Montego Bay Morant Bay Port Antonio Port Maria Port Morant St. Ann's Bay Savanna-la-Mar Other	3 1 327 14 1 24 2 225 11 4 1 9	59 8 369,620 745 1,197 1,511: 178 179,764 7,935 1,650 95 1,106	23 — 124 13 6 6 24 5 165 4 15 7 24 1 1 — 415	3,394 14,126 ————————————————————————————————————	26 1 451 27 7 48 7 390 15 19 8 8 31 1	3,394 14,185 8 500,479 2,686 4,698 14,403 2,211 290,790 9,397 11,366 2,974 14,904 511	29 23 3 290 41 5 41 9 209 66 100 126 2	16,057 9,556 2,146 369,921 2,592 3,480 18,505 4,314 141,758 41,158 108,410 5,159 11,706 1,405	1 125 2 17 1 20 7 1 1 — 174	-401 113,873 1,423 -7,921 54 6,240 -4,103 36 -	29 24 3 415 43 5 58 10 229 66 107 127 27 2	16,057 9,957 2,146 483,794 4,015 3,480 26,426 4,368 147,993 41,158 112,513 5,159 11,742 1,405	

No. 13.—TOTAL VALUE of the IMPORTS and EXPORTS of MERCHANDISE and of Bullion and Specie in each of the Years ended 31st March 1899, 1900 and 1901.

	,				,		Ímports.		Exports.			
	* * * * * * * * * * * * * * * * * * * *	YEAR	RS.			Merchandise.	Bullion and Specie.	TOTAL.	Merchandise.	Bullion and Specie.	Тотаі.	
-	1898-9		•••		***	£ 1,797,629	£ 17,164	£ 1,814,793	£ 1,566,680	£ 95,863	£ 1,662,543	
	1899-1900	•••	•••		•••	1,771,133	73,199	1,844,332	1,824,242	43,838	1,868,080	
•	1900-01	•••,	•••	•••	•••	1,691,686	30,383	1,722,069	1,759,344	87,783	1,797,077	

No. 14.—Total Value of Imports and Exports (including Bullion and Specie) from and to Each Country, distinguishing the Exports of Domestic and other Produce, during the Year ended 31st March, 1901.

							-		Exports.			
		Count	RIES.					Imports.	Produce of Jamaica.	Produce of other Countries.	TOTAL.	
United Kingdo	om	•••		•••	•••	•••		£ 814,639	£ 317,161	£ 21,816	£ 338,977	
0.0	9 	•••	•••	•••	•••	•••		3,808 141,410 40 10,658	31,124 3,811 14,684 2,671 89	595 239 18,755 5,224 16	31,719 4,050 33,439 7,895 103	
	Total	British	Possi	ESSION:	3	•••	:	155,917	52,379	24,829	77,208	
Germany Holland Belgium France Italy Austria-Hung United States	of Ame	orica	•••	***	•••			30,208 86 24 889 	20,092 37,659 1,389 2,748 126,919 7,122 9,931 1,139,723 9,257 1,083 13,060	99 127 7 - 87 13 17 6,659 688 508 3,764	20,131 37,786 1,396 2,748 127,006 7,135 9,948 1,146,382 9,945 1,591 16,824	
	TOTAL		•••	•••		•••		1,722,069	1,738,523	58,554	1,797,077	



No. 15.—QUANTITIES and VALUE of PRINCIPAL ARTICLES (including BULLION and Specie)
IMPORTED from VARIOUS COUNTRIES during the Year ended 31st March 1901.

ARTICLES, AND COUNTRIES WHENCE IMPORTED.	Quantities.	Value.	ARTICLES, AND COUNTRIES WHENCE IMPORTED.	Quantities.	Value.
Agricultural Implements: United Kingdom United States Other Countries Total	=	£ 6,266 2,102 28 . 8,396	Butter and its Substitutes: United Kingdom Canada United States Other Countries	<i>Lbs.</i> 53,743 79,527 571,737 28,180	£ 1,591 2,982 15,653 633
Apparel and Slops: United Kingdom United States Other Countries Total		54,075 4,334 779 59,188	Cement: United Kingdom Foreign Countries Total	Barrels, 16,183 57	5,394 19 5,413
Bacon (sec.also "Hams"): All Countries	<i>Lbs.</i> 33,060	1,202	Cheese: United States	Lbs. 168,019	4,201
Bags and Sacks: United Kingdom United States Other Countries	-	7,545 2,451 201	Other Countries Total	19,618	4,691
Beef: Wet, Salted: United States Other Foreign Countries	Barrels. 6,925	19,041	Coal and Coke: United Kingdom United States Other Foreign Countries Total	Tonx, 13,186 49,090 5 62,281	13,186 48,468 4 61,658
Beer, Ale, and Porter: United Kingdom Germany United States Cuba	Gallons. 151,491 4,788 24,920 12	26,510 838 4,256 2	Cordage, Cable, &c., of Hemp, or like material: United Kingdom United States Other Countries Total	<u>-</u>	2,741 1,604 1,293 5,728
Bioyoles, and parts thereof: United States Other Countries Total		1,272 268 1,540	Cotton Manufactures (a): United Kingdom British West Indies Germany United States Other Countries		242,125 1,480 1,193 37,680 328
Bisouits and Bread: United States Other Countries Total	2,355,170 2,251 2,357,421	14,131 14 14,145	Total	_	282,806
Books: United Kingdom United States Other Countries Total		8,357 2,157 94 10,608	Drugs and Medicines: United Kingdom Canada United States Other Countries	_ ·	10,657 790 6,787 303 18,537
Boots and Shoes: United Kingdom United States Other Countries Total		34,841 19,141 568 54,550	Earthenware and Chinaware: United Kingdom Other Countries Total	= -	5,947 866 6,813
		i 			

⁽a) Consisting of piece goods, cotton hosiery, or hosiery mixed with other materials, handkerchiefs, shawls and other cotton manufactures.

11541—1

QUANTITIES and VALUE of PRINCIPAL ARTICLES (including Bullion and Specie) Imported from various Countries during the Year ended 31st March, 1901—continued.

ARTICLES, AND COUNTRIES WHENCE IMPORTED.	Qüantities.	Value.	ARTICLES, AND COUNTRIES WHENCE IMPORTED.	Quantities.	Value.
Electric Lighting Apparatus: United States Other Countries	_	£ 2,163 316	Grain and Pulse—cont. Outs: United States Other Countries	Bushels. 49,941 1,409	£ 5,618 159
Total,		2,479	Total	51,350	5,777
Fish: Dried or Salted: Canada United States Other Countries	Lbs. 9,875,182 3,165,156 921 13,041,259	95,049 30,465 8 125,522	Peas and Beans: United States Other Countries Total	Bushels. 19,237 1,241 20,478	6,733 434 7,167
Pickled: Alewires: Canada British West Indies United States	Barrels 8,335 3 1,440 9,778	8,752 3 1,512 10,267	Rice: United Kingdom British East Indies Germany United States Total	Lbs. 6,868,312 659,596 441,685 1,457,413	32,669 3,058 2,098 6,923 44,748
Herrings: United Kingdom Canada United States	Barrels 5 23,802 3,697	20,232 3,142	Haberdashery and Millinery: United Kingdom United States Other Countries Total		31,020 1,173 865 33,058
Total	27,504	23,878			
All other kinds of Fish: United Kingdom Canada United States Other Countries	=======================================	5,277 7,075 4,381 37	Hams (see also "Bacon"): United Kingdom United States Other Countries Total	391	1,195 4,857 15 6,067
Total		16,770	Total	101,101	
Flour and Meal: Wheat Flour and Meal: United States Other Countries	Barrels 148,803 16	133,923 14	Hardware and Cutlery: United Kingdom Gormany United States Other Countries	=	25,765 1,065 13,265 115
Total	148,819	133,937	Total		40,210
Indian Corn Meal: United Kingdom United States Total	Barrels 40 30,218	22 16,620 . 16,642	Hats and Caps (all kinds): United Kingdom Other Countries	_	20,19 4 369
Total	30,200	. 10,012	Total	_	20,563
Furniture: United Kingdom United States Other Countries	= -	3,094 3,850 288 7,232	Iron and Steel: Galvanised Iron for roofing. United Kingdom United States Total	=	3,592 967 4,559
			-		-1/
Grain and Pulse: Maize or Indian Corn. Canada United States		26,978	Railway Materials: United Kingdom United States		1,540 6,910
Total	239,797	26,977	Total	·	8,469



QUANTITIES and VALUE of PRINCIPAL ARTICLES (including BULLION and SPECIE) IMPORTED from VARIOUS COUNTRIES during the Year ended 31st March 1901—continued.

ARTIOLES, AND COUNTRIES WHENCE IMPORTED.	Quantities,	Value.	Articles, and Countries whence Imported.	Quantities.	Value,
Iron and Steel—cont. Tubes and Pipes: United Kingdom Germany United States	=	£ 1,790 2 449	Nails, Screws and Rivets: United Kingdom Germanv United States	=	£ 2,597 177 4,460
Total		2,241	Total		7,234
Wire Fencing and Stan- dards for the same: United Kingdom Germany United States		706 7 3,278 3,991	Oil: Petroleum: United States Other Countries Total	Gallons 773,647 499 774,146	22,565 14 22,579
Leather, Unwrought: United Kingdom United States Other Foreign Countries Total		8,051 1,174 11 4,236	Cutton Seed or Cuttoline: United Kingdom United States Total	Gallons 107 88,417	6,079 6,086
Linen Manufactures: United Kingdom Other Countries Total		3,681 109 3,790	Painters' Colours and Materials: United Kingdom United States Other Countries		4,669 2,014 257
Machinery: Engines (Steam): United Kingdom United States Other Foreign Countries Total	=	25,307 8,556 396 34,259	Paper (except Wall-Paper) and Stationery: United Kingdom United States Other Countries		12,317 11,033 552
Sewing Machines: United Kingdom Germany United States Total		316 568 1,087	Total Perfumery: United Kingdom United States Other Countries		23,902 3,730 2,510 881
Other:			Total		7,121
United Kingdom United States Other Countries Total		2,390 •2,078 42 4,505	Pickles, Vinegar, Sauces, Condiments, and Confectionery: United Kingdom United States Other Countries	=	8,908 2,557
Manure: United Kingdom British West Indies United States	=	3,131 752	Total		11,588
Total		7,458	Pork: Wet, Salted: United States	Barrels. 9,460	29,326
Milk, Condensed: United Kingdom Germany United States Other Countries	Lbs. 493,592 1,093,773 658,164 1,585	7,070 13,007 8,684 21	Saddlery and Harness: United Kingdom United States Other Countries		4,796 1,259 38
Total	2,247,114	28,782	Total	_	6,093
Musical Instruments: United Kingdom United States Other Foreign Countries		719 1,034 119	Salt (including Rock Salt): United Kingdom British West Indies Other Countries		1,733 3,138 258
Total	1	1,872	Total	1	5,129

QUANTITIES and VALUE of PRINCIPAL ARTICLES (including BULLION and SPECIE) IMPORTED from VARIOUS COUNTRIES during the Year ended 31st March 1901—continued.

Quantities.	Value.	ARTICLES, AND COUNTRIES WHENCE IMPORTED.	Quantities.	Value,
	£ 7,901	Wine (all kinds): United Kingdom Other Countries	Gallons. 25,193 5,634	£ 6,140 1,320
	8,060	Total	30,827	7,460
431,488	24,298 3,452 7	Other Countries	Feet. 4,360,465 196,309 4,556,774	16,570 746 17,316
12,433	3,421 4,352 1	Other Countries	163,266	7,301 686 7,987
	7,774	Shingles (Cypress): United States	No. 2,188,006	3,282
:	2,698 227 2,925		1 (25,440 150
-	2,020	Total	_	25,590
5,117	4,454 512	Manufactures of all kinds:		39,998
49,642	4,966	Other Countries		542 40,540
	2,535 1 1,080 3,616	Bullion and Specie: Specie: Gold:		8 187
4,186	7,786 523 35 8,344	Silver: United Kingdom British West Indies		195 10,000 188 20,000
		(D-4-)		30,188
Lbs.	1	1		
	### ##################################	f & & & & & & & & & & & & & & & & & & &	Quantities. Value. COUNTRIES WHENCE IMPORTED.	Quantities Value COUNTRIES WHENCE Quantities

No. 16.--QUANTITIES and VALUE of PRINCIPAL ARTICLES of DOMESTIC PRODUCE EXPORTED to VARIOUS COUNTRIES during the Year ended 31st March 1901.

ARTICLES, AND COUNTRIES TO WHICH	Quantities.	Value.	ARTICLES, AND COUNTRIES TO WHICH	Quantities.	Value.
EXPORTED.		·	Exported.		
Annatto (b): United Kingdom France Other Countries	Lbs. 485,320 133,114 77,532	£ 4,044 1,109 647	Hides: United Kingdom Canada Foreign Countries	Lbs. 113,495 76,813 45,361	£ 2,305 1,600 945
Total	695,966	5,800	Total	235,669	4,910
Bees' Wax: United Kingdom: Other Countries	Cwts. 702 164	4,585 1,071	Honey: United Kingdom	Cwts. 8,275 4,886	6,620 3,309
Total	866	5,656	Other Countries	263	3,509 210
Cocoa: United Kingdom Canada France United States	Cwts. 6,715 1,293 6,196 8,567	18;488 3;390 17,039 23,560	Total Lime Juice : United Kingdom	13,424 	3,871
Other Countries	739	2,031	Canada United States	19,704 13,829	903 68 4
Total	23,450	64;488	Total	117,99)	5,408
Coooa Nuts: Canada United States Other Countries	No. 825,200 12,651,624 78,954	2,517 38,587 241	Live Stock: Cattle: Cuba	No. 652	4,792
Total	13,555,778	41,345	1		
Coffee: United Kingdom Canada British West Indies	Cwts. 16,513 978 2,626	30,344 1,797 5,195	Turtle: United Kingdom	No. 2,740	5,535
France Austria-Hungary United States Cuba Other Countries	35,842 931 26,576 1,025 1,716	64,941 1,711 48,834 1,883 2,780	Logwood Extract: United Kingdom Canada France United States	Cwts. 3,436 12,899 3,313 39,346	4,914 3,245 3,573 16,939
Total	85,907	157,485	Other Foreign Countries Total	59,40	2,928 31,599
Fruit: Fresh: Bunanas: United Kingdom United States Other Countries	Bunohes. 38,880 8,203,957 5,648	2,916 615,207 423	Pimento : United Kingdòm Canada	Cwts. 25,318 2,326 1,759	27,850 2,558
Grape Fruit: United States Other Countries	8,248,485	8,013 249	Russin	1,765 19,552 10,674 5,172 84,374 1,372	1,935 21,507 11,741 5,690 37,812 1,509
Total		8,262	Total	100,547	110,602
Oranges: United Kingdom Canada United States Other Countries	No. 1,652,815 5,357,400 81,183,710 631,725	2,149 6,964 105,539 821	Skins: Goat: United States Other Countries	Lbs. 54,382 4,278	3,899 267
Total	88,825,650	115,473	Total	58,660	3,666
Other fresh fruit: All Countries	-	2,030	Spirits: Rum: United Kingdom Canada	Gallons, 1,192,748 13,620	129,214 1,476
Ginger: United Kingdom Canada United States Other British Possessions	Cwts. 14,792 943 10,755 40	36,981 2,356 26,888 99	British West Indies Gormany France United States Other Countries	25,628 25,638 69,897 67,810 15,589 16,103	3,102 7,572 7,346 1,689 1,745
Total (a) ,	26,530	66,324	Total	1,404,405	152,144

(a) Exclusive of 428 packages of preserved ginger, valued at £163.
(b) A dye-stuff prepared from the red pulp of the seeds of the Biza oreliana.

11541-1

S 6 .

QUANTITIES and VALUE of PRINCIPAL ARTICLES of DOMESTIC PRODUCE EXPORTED to VARIOUS COUNTRIES during the Year ended 31st March 1901—continued.

ARTICLES, AND COUNTRIES TO WHICH EXPORTED.	Quantities.	Value.	ARTICLES, AND COUNTRIES TO WHICH EXPORTED.	Quantities.	Value.
Sugar: Raw: United Kingdom Canada British West Indies United States Other Countries Total	Civts. 19,037 4,397 2,440 262,071 7,062	£ 10,708 2,472 1,372 147,416 3,973	Wood and Timber: Fustic: United Kingdom France United States Other Foreign Countries Total	Tbns. 233 751 2,657 138 3,779	£ 583 1,878 5.642 345
Molasses:	Gallons.		Lancewood Spare : 'United Kingdom	No. 15,942	3,986
Canada	360	18	Lignum-vitæ: United Kingdom Other Countries	Tons. 963 95	3,849 380
Tobacco: Cigare: United Kingdom British West Indies Bermuda British Guiana Other Countries	Lbs. 6,205 10,239 6,475 4,395 17,412	2,172 3,583 2,266 1,538 6,095	Total Logwood: United Kingdom Russia Germany Holland	Tons. 926 5,998 1,136 198	2,685 17,395 3,293
Total	44,726	15,654	France	6,098 1,989 616 17,045	17,685 5,768 1,760 49,432
All other kinds: United Kingdom Germany Other Countries	Lbs. 50,223 28,488 40,043	2,515 1,432 3,078	All other kinds: All Countries		98,619 4,808
Total	118,754	7,025	TOTAL VALUE OF PRIN- CIPAL AND OTHER ARTICLES OF DOMESTIC PRODUCE EXPORTED	£1,78	38,523

No. 17.—RATES and AMOUNT of CUSTOMS DUTIES levied upon PRINCIPAL DUTIABLE ARTICLES IMPORTED during the Year ended 31st March 1901.

PRINCIPAL	Duri.	ABLE .	Artio	LES.			RATES OF DUTY LEVIED DURING THE YEAR 1900-01.	Amount Received.
In	PORT	Duri	ES.				0	£
Apparel and Slops	"		•••	•••	•••	ad val.	€ s. d. 163°/o	₹,046
Beef, Wet, Salted or Cured .		•••	•••	per	Barre	l of 200 lhs.	0 15 0	5,243
Beer, Ale, and Porter	•••	•••	•••	•••	•••	per Gail.	0 0 9	7,071
Bread and Bisouits	•••	•••	•••	•••		per Lb.	0 0 0}	4,910
Butter and butter substitutes		•••	•••	•••	•••	"	0 0 2	6,110
Cheese		•••	•••	•••	•••	1)	0 0 2	1,564
Cotton Manufactures		•;;•	•••	•••	•••	ad val.	163 %	34,872
Drugs and Medicines	•••	•••	•••	•••	,	"	16 ²⁰ / ₀	2,549
Fish: Dried or Salted	•••	•••		•••	1	ner 100 Lbs.	0 3 6	22,822
Alewives, Herrings and Ma	ckere	l, pick	led	per	.Barrel	of 200 Lbs.	0 4 0	7,974
Flour and Meal, Wheaten	•••	•••	•••	per	Barrel	of 196 Lbs.	0 8 0	61,825
Grain : Maize or Indian Corn	•••	•••	•••		•••	per Bushel	0 0 4	3,849
Rice	•••	•••	•••	•••	•••	per 100 Lbs.	0 3 0	12,783

S 7

, , ,

RATES and AMOUNT of CUSTOMS DUTIES levied upon PRINCIPAL DUTIABLE ARTICLES IMPORTED during the Year ended 31st March 1901—continued.

	Princ	CIPAL	DUTIA	BLE A	RTIC	LES-	cont.		RATES OF DUTY LEVIED DURING THE YEAR 1900-01.	AMOUNT RECEIVED.
		IMP	ort Du	TIES-	cont.			**		
Haberdashery an	d Milli	nery	•••		•••	•••		ad ral.	£ s. d. 163 %	€ 4,917
Hardware and Cu	utlěřy	•••	•••	•••	•••	•••	•••	"	163%	4,653
Hats (Straw, Fel	t and	other	kinds)	•••	•••	•••	•••	33	163%	2,996
Leather Manufac	tures (inclu	ding Bo	ots an	1 Sho	oes)	•••	,,	163 %	8,028
Meal, Corn	•••	•••	•••	•••	•••	per	Barrel	of 196 Lbs.	0 2 0	3,025
Milk, Condensed	•••	•••	•••	•••	•••	•••	•••	per Lb.	0 0 01	4,120
Oil: Cottonseed or C	Cottolii	10				•••		per Gall.	0 0 9	3,334
Petroleum	•••	•••		•••	•••	•••	•••	"	0 0 7½	23,670
Pork, Wet, Salted	ì	•••	•••	•••	•••	per	Barrel	of 200 Lbs.	0 15 0	7,363
Salt (other than	Rock S	salt)	•••	•••	•••	•••	/	er 100 Lhs.	0 1 0	3,919
Rock Salt	•••	•••	•••	•••	•••		•••	ad ral.	163 %	19
Soap	•••	•••	•••	•••	•••	•••]	ver 100 Lbs.	0 5 6	8,497
Spirits : Brandy			•••		•••			per Gall.	(a)0 16 0	2,794
Whiskey	•••	•••	•••	•••	•••	•••	•••	,,	(a)0 16 0	12,991
Тел	•••	•••	•••	•••	•••	•••	•••	per Lb.	0 1 0	2,435
Tobacco : Unmanufactur	ed		•••		•••		•••	per Lb.	0 1 0	2,939
Manufactured ((includ	ling C	igars an	d Ciga	rette	s)		,,	$\left\{\begin{array}{c} \text{Cigars, } 5s.;\\ \text{Cigarettes, } 1s. 6d.; \end{array}\right\}$	7,973
Wines, in Bulk a	nd in I	3ottle	•••			•••	•••	per Gall.	(b)0 3 6	5,086
Wood : Pitch Pin <u>o L</u> ur	nber		•••		per	1,000	Feet (1	inch thick)	Rough, or sawn, 9s.	2,446
White Pine Lu	mber	•••	•••	•••		"	,,	. "	Planed, tongued, &c. {	959
	press, r ston Cl		than 12 	inches 	in le	ngth	•••	per 1,000	0 6 0 }	676
Woollen and Wor	sted M	anufa	otures	•••	•••	•••	•••	ad val.	163 %	5,502
			TOTAL	. Амо	UNT	of Is	iport 1	DUTY PAID I	INTO THE TREASURY	337,417

⁽a) Per gallon of proof spirits, and provided that in no case shall the duty be less than 13s. 6d. per liquid gallon.
(b) And an additional duty of 1s. 6d. per gallon on all wines of a value of 12s. per gallon and upwards. Wines containing more than 40 per cent. of proof spirit are rated as spirits.

No. 18.—AMOUNT DEPOSITED in and WITHDRAWN from the GOVERNMENT SAVINGS BANK during the Year ended 31st March 1901, with the NUMBER of DEPOSITORS and TOTAL AMOUNT standing to their CREDIT at the end of that Year.

Number of		AMOUNT.							
Depositors on Sist March 1901.	Deposited,	Withdrawn.	Standing to Credit of Depositors on 31st March 1901 (including Interest Credited).						
	£	L	£						
33,759	209,930	238,176	450,868						

11541—1

No. 19.—ESTIMATED NUMBER of LETTERS, &c., and TELEGRAMS dealt with during the Year ended 31st March 1901.

	LETTERS.	Post Cards.	Newspapers, Paroels, &o.	Telegrams.
Internal External (from and to Places Abroad)	No. 4,149,169 948,590	No. 91,155 14,043	No. Not counted.	No. 85,052 (a)
TOTAL	5,097,759	105,198	_	(a)85,052

Note.—There were 148 Post Offices open in the Colony in the Year ended 31st March, 1901.

(a) The number of cablegrams dealt with cannot be stated.

No. 20.—NUMBER of MONEY ORDER OFFICES and AMOUNT of MONEY ORDER TRANSACTIONS between the COLONY and PLACES ABROAL during the Year ended 31st March 1901.

Number of Money	Amount of Money Orders.						
ORDER OFFICES.	Issued.	Paid.					
	£	£					
18	32,216	9,366					

No. 21.—Number of Telegraph Offices, and Length of Telegraph and Telephone Lines open at the end of the Year ended 31st March 1901.

Number of	LENGTH OF LINE,						
Telegraph Offices.	Telegraph.	Telephone.					
	Miles.	Miles.					
70	(a) 650	154					

(a) Excluding Railway Telegraph lines (185 miles.)

No. 22.—LENGTH of GOVERNMENT RAILWAY (a) open for TRAFFIC, and AMOUNT of RECEIPTS and of Working Expenses during the Year ended 31st March 1901.

LENGTH OF LINE OPEN FOR		Gross I	RECEIPTS.	,	Working
TRAFFIC ON 31ST MAROH 1901,	Passengers.	Goods:	Miscellaneous.	Total.	Expenses.
Miles.	£ 38,089	£ 60,408	£ 10,633	£ 109,130	£ 88,482

(a) This railway was taken over by the Government during 1900.

Note:—There is also a private electric tramway (18½ miles in length) and a private steam tramway (8½ miles in length) in operation in the Colony. The receipts and working expenses cannot be given.



No. 23.—ACREAGE of CROWN LANDS GRANTED or SOLD, and TOTAL AMOUNT REALISED for the same, during the Year ended 31st March 1901, together with the TOTAL ACREAGE of LANDS GRANTED and SOLD up to that date.

LA	NDS.	Amount	TOTAL EXTENT		
GRANTED.	Sold.	REALISED.	ALIENATED AT 31st March 1901.		
Acres.	Acres. 324 (a)	£ 128	Acres. 2,530,305		

⁽a) No Government lauds were sold to parties other than Small Settlers during the Year.

No. 24.—ACREAGE under the PRINCIPAL CROPS, and TOTAL ACREAGE under CULTIVATION during the Year ended 31st March 1901.

			PRINCIPA	L Crops.				Total
Canes,	Coffee.	Bananas.	Corn.	Cocoa- nuts.	Tobacco.	Ground Pro- visions.	Guinea Grass and Pasture.	Acreage under Cultiva- tion.
Aores. 25,616	Ācres. 24,865	Acres. 27,543	Acres. 430	Acres. 12,382	Acres.	Acres. 85,470	Acres. 503,573	Acres. 680,745

No. 25.—NUMBER of HORSES, HORNED CATTLE, SHEEP, GOATS, and PIGS in the Year 1900.

Horses.	Horned Cattle.	Sheep.	GOATS.	Pigs.						
55,100	118,900	×6,500	11,000	18,150						

No. 26.—AVERAGE PRICES of VARIOUS ARTICLES of PRODUCE during the Year ended 31st March 1901.

			ARTIC		PRIOES.						
Rum							per Gallon	£	s. 2	d. 2	
Sugar	•••	•••	•••	•••	•••		per Cwt.	0	11	3	
Coffee	•••	•••	•••	•••	•••	•••	,,	1	16	9	
Cocoa	•••	•••	•••	•••	•••	•••	,,	1	15	0	
Annatto	•••	•••	•••	•••	•••	•••	per Lb.	0	0	2	
Pimento	•••	•••	•••	•••	•••	•••	per Cwt.	1	2	0	
Ginger	•••	•••	•••	•••	•••	•••	"	2	10	0	
Cocoa-nuts	•••	•••	•••	•••	•••	•••	per 1,000	3	1	a	
Pineapples	•••	•••	•••	•••	•••	•••	per Doz.	0	2	9	
Bananas	•••	•••	•••	•••	•••	•••	ner Bunch	0	1	6	

11541—1 S 8

No. 27.—Average Prices of Various Articles of Use or Consumption during the Year ended 31st March 1899.

			RTIOLI	es.			AVERAGE PRICES.
Beef Beer Butter, Fresh						per Lb. per Gallon , per Lb.	6d. 4s. 6d. to 7s. 6d. 2s. to 2s. 6d. 1s. to 1s. 6d.
heese	•••	•••	•••	•••	•••	per Quart	1s. to 1s. 6d. 1s. to 1s. 6d.
Live Stock: Goats Horne Horses Sheep Swine Milk Mutton Pork Rice Salt Spirits, Brand Sugar Tea Wheaten Bre Wheaten Flo	ly					per Head " " per Quart per Lb zer Quart per Gallon per Lb per Gallon per Gallon per Gallon " " " " " " " per Gallon per Gallon per Gallon	4s. to 16s. 8l. to 16l. 10lto 30l. 1l. to 2l. 10s. 5s. to 3l. 4jd. to 6d. 1s. 7jd. to 9d. 3d. to 4d. 1jd. 1l. 7s. to 2l. 1jd. to 2d. 2s. 9d. to 4s. 3s. to 6s. 3d. 1l. 8s. to 1l. 10s. 12s. to 2l. 14s.

Note.—Later particulars cannot be given.

No. 28.—Average Rates of Wages for various Descriptions of Labour during the Year ended 31st March 1901.

		RATES OF WAGES.									
Pre	edial		•••	•••	•••	•••	•••	•••	•••	per Day	6d. to 1s. 6d.
Do	mestic	•••	•••	•••	•••	•••	•••	•••	•••	per Week	3s. to 12s.
Tra	ades	•••	•••	•••	•••	•••	•••	•••	•••	per Day	2s, 6d, to 6s.

No. 29.—Abstract of Meteorological Observations taken at Negril Point Lighthouse (33 feet above sea level) in each Month of the Year 1900.

	37.						ON THE AIR SHADE,	Rainfall.
	M	nths.				Mean Maximum.	1441NE AUM	
						Deg. Fah.	Deg. Fah.	Inches.
January		***	•••	•••	•••	83.9	70.2	0.88∙
February	•••	•••	•••	•••	***	84.3	69.8	0.92
March	•••	•••	•••	•••		84.6	70.6	1.86
April	•••	•••	•••	•••	•••	85.0	f 71·4 [[2.89
May	•••	•••	•••	•••	•••	85.9	74.8	4.47
June						87-1	74.1	5.43
July	***	•••	***	•••	***	87.6	73.7	4.71
	***	•••	•••	•••	***	87.9	73.7	7.54
August	•••	•••	•••	***	•••	88.0	74.6	3.18
September		•••	***	***	•••	87.0	72.8	4.48
October	•••	***	•••	•••	•••			3.07
November		***	***	•••	•••	86.9	71.6	
Decamber	•••	•••	***	•••		86.8	71.5	0.77
	for the	YEAR	•••	•••	•••	86.2	72.4	10.20

WEST INDIES :- ST. LUCIA.

No. 1.—Area, and Total Population according to the Census taken in each of the Years 1891 and 1901.

Area.	Years.	Population.					
AREA.	I EARS.	Males,	Females.	TOTAL.			
Square Miles.	1891 1901	20,461 23,821	21,759 26,062	42,220 49,883			

No. 2.-Number of Births, Deaths, and Marriages during the Year 1900.

Births.	Deaths.	Marriages.
1,850	1 942	304

No. 3.—NUMBER of PRIMARY SCHOOLS and of SCHOLARS on the ROLLS and in AVERAGE ATTENDANCE during the Year 1900.

Number of	Son	Average		
Sonoors.	Males.	Females.	TOTAL.	ATTENDANCE.
42	3,290	8,075	6,365	3,433

Note.—In addition to the above schools, there were the Castries Grammar School and the St. Josephs' Convent School for Girls, with 76 and 120 scholars on the rolls at the end of 1900, respectively.

No. 4.—Number of Persons Apprehended or Summoned, Convicted, and Acquitted during the Year 1900.

NUMBER OF PERSONS APPREHENDED OR SUMMONED												
					Number of							
<u></u>				For Prædial Larceny.	For other Offences against Property.	For Offences against the Person.	PERSONS ACQUITTED OR DISCHARGED.					
In Inferior Courts In Superior Courts				53 —	109 13	225 18	858 1	1,245 32	988 16			

No. 5.—Total Net Amount of Public Revenue and Expenditure in each of 1898, and 1900.

	1898.	1899.	1900.	, o.,—
Revende Expenditure,	£ (a) 64,513 60,975	£ 71,479 63,821	£ 72,108 64,750	

Note.—The amounts in the above table do not include the receipts and payments on account of the "Immigration Fund," nor the receipts and payments from Loans raised; but the sums received from the municipal authorities and from the Immigration Fund on account of the interest and sinking fund of the guaranteed Loans are included.

(a) Exclusive of £3,115 grant-in-aid from the Imperial Government.

No. 6.—NET AMOUNT of the VARIOUS BRANCHES of PUBLIC REVENUE and EXPENDITURE during the Year 1900.

Branches of Revenue.	NET AMOUNT.	Branches of Expenditure.	NET AMOUNT.
Customs:	£	Governor and Legislature	£ 2,611
Import Duties	a5,980	Treasury, Audit Office, and Revenue	,
Cargo Dues (a) (except on Coal)	988	Services	3,549
Coal Dues	2,497	Port and Marine	826
Wharfage Dues	2,684	Administration of Justice	4,456
Harbour and Shipping Dues	769	Police	3,400
Pilotage Fees	768	Guols	1,207
Excise Duty on Rum	13,942	Ecclesiastical	1,500
Licenses-Liquor	1,459	Education	3,950
Other	473	Medical	6,117
Road Tax	1,263	Public Works, and Survey and Crown)	1,652
Stamp Duty	520	Lands Departments	,
Rents (warehouses, coal wharf, powder)	1.318	Public Works:	
magazine, &c.) }	, ,	Recurrent	6,462
Fees of Court or Office, &c	2,462	Extraordinary	1,389
Post Office	1,047	Post Office	2,259
Telephone	554	Telephone	522
Interest on investments, &c., and receipts from Castries Town Board		Agriculture	1,277
and the Immigration Fund on ac-	3,978	Charges on account of Public Debt	13,219
of the Guaranteed Loans of these		Pensions	835
Imperial Department of Agriculture	950	Immigration Department	125
Seizures and Penalties	20	Charitable Allowances	994
Miscellaneous	436	Miscellaneous	8,400
ALLEGORIANO III III			
Total	72,108	TOTAL	64,750

(a) These are dues payable by steamers according to the weight of cargo landed.



No. 7.—Total Amount of Public Debt outstanding at the end of the Year 1900, with the various Rates of Interest payable thereon.

		37					RATES OF	Interest.		AMOUNT OF DEBT
	YEAR.				6 per cent.	5 per cent.	41 per cent.	4 per cent.	OUTSTANDING.	
1900			•••	•••	•••	£ 16,100	£ 2,400	£ 72,700	£ 85,480	£ 176,680

Note.—The amount of the accumulated Sinking Fund invested in Colonial Government Securities was £4,168 at the end of 1900.

No. 8.—Number and Tonnage of British and Foreign Vessels Entered and Cleared in each of the Years 1898, 1899, and 1900.

			ENTE	ERED.		CLEARED.						
Years.	. Britis		Foreign.		TOTAL.		British.		Foreign.		TOTAL.	
	Vessels.	Tons.	Vessels.	Tons.	Vessels.	Tons.	Vessels.	Tons.	Vessels. Tons.		Vessels.	Tons.
1898	710	668,392	178	111,414	888	779,806	710	666,816	176	111,055	886	777,871
1899	586	532,068	162	105,470	748	637,538	586	535,333	164	106,482	750	641,815
1900	744	760,472	188	160,953	932	921,425	739	757,702	186	162,468	925	920,170

No. 9.—Number and Tonnage of Sailing and Steam Vessels of each Nation, Entered and Cleared, during the Year 1900.

					ENTE	ERED.			, CLEARED.						
NATIONALITY OF Vessels,		¥	SAIL	ING.	STE	STEAM.		Total.		Sailing.		EAM.	TOTAL.		
			Vessels.	Tons.	Vessels.	Tons.	Vessels.	Tons.	Vessels.	Tons.	Vessels.	Tons.	Vessels.	Tons.	
British			271	£,009	473	751,463	744	760,472	266	8,530	473	749,172	739	757,702	
Norwegian	•••	•••		_	11	17,536	11	17,536	-	-	11	17,536	11	17,536	
German	•••				26	40,911	26	40,911	_	-	26	40,911	26	40,911	
Dutch	•••	•••	24	1,166	1	2,199	25	3,365	23	1,103	1	2,199	24	3,302	
Belgian	•••	•••	_	_	16	31,082	16	31,082-	_	-	16	31,082	16	31,082	
French			11	443	62	19,510	73	19,953	9	342	62	21,803	71	22,145	
Italian			-		17	25,457	17	25,457	-	-	17	25,157	17	25,457	
American		•••	6	4,649	6	7,871	12	12,520	7	4,035	6	7,871	13	11,906	
Other	•••	•••	-	-	8	10,129	8	10,129	_	-	8	10,129	8	10,129	
Ton	TAL		312	15,267	620	906,158	932	921,425	305	14,010	620	906,160	925	920,170	

No. 10.—Number and Tonnage of British and Foreign Vessels Entered and Cleared from and to each Country, with Cargoes and in Ballast, during the Year 1900.

Correction		WITH C	ARGOES.			In Ba	LLAST.		With C	ARGOES .	AND IN B	ALLAST,	
COUNTRIES FROM AND TO WHICH ENTERED AND CLEARED.	BRIT	ish.	Fore	EIGN.	Brit	risii.	Fori	eigň.	Brit	rish.	Fori	eign.	
RRD OHIBRID.	Vessels.	Tons.	Vessels.	Tons.	Vessols.	Tons.	Vessels.	Tons.	Vessels.	Tons.	Vessels.	Tons.	
		·····				ENTI	ERED.	,					
United Kingdom British Possessions:	22	30,470	2	2,886	1	1,782	' -	_	23	32,252	2	2,886	
Cape Colony Canada St. Vincent Barbados Grenada Trinidad Other British West Indies British Guiana Other St. Thomas France French Possessions :	1 14 73 151 — 9 22 5 — 18	2,800 16,203 924 50,626 	- 4 - 4 - 3 4	3,846 2,767 1,692 65	25 7 31 8 10 15 4 3 2	62,589 	$ \begin{array}{c c} & 1 \\ & 13 \\ & 9 \\ & 2 \\ & 2 \\ & - $	2,084 957 5,105 4,995 136 2,615 —	26 14 80 182 8 19 37 9 3 15	65,389 16,203 6,909 75,887 8,298 12,375 7,663 7,790 5,948 17,821	1 4 1 17 - 12 6 - 2 -	2,084 3,846 957 7,872 6,687 201 2,615	
Martinique Other Other Italy United States Cuba and Porto Rico Venezuela Chile Brazil Argentine Republic Other Foreign Countries (a)	22 4 - 51 6 - 10 1	17,216 173 81,235 312 — 15,556 2,045 —	21 1 13 	7,029 63 1,377 15,561 	39 1 	2,610 288 73,233 449 35,629 202,803 64,067 8,821	22 13 - 9 1 7 2 21 5	3,065 2,947 13,242 73 8,178 4,257 37,541 14,803 966	27 10 - 90 7 - 19 135 34 6	19,826 461 154,468 761 	43 14 1 22 1 7 2 26 5	10,094 3,010 1,377 28,803 73 8,173 4,257 47,465 14,803 15,750	
of British and of Foreign.	404	243,828	78	59,994	340	516,644	110	100,959	744	760,472	188	160,953	
$\begin{array}{c} \text{Total } \left\{ \begin{array}{l} \text{Vessels} \\ \text{Tone} \end{array} \right. \end{array}$			82 ,822		450 617,603				932 921,425				
				······································	<u> </u>	CLI	EARED.		V				
United Kingdom British Possessions: Cape Colony Canada St. Vincent Barbados Gronada Trinidad Trinidad West Indies } British Guiana Other St. Thomas France	12 - 7 69 157 - 17 - 17 - 9	16,763 8,317 866 52,160 1,426 3,197 1,180 11,881	- 2 - 4 - 8 - 8	1,014 2,052 4,481 —	12 11 16 44 3 6 26 22 3 4	7,515 33,277 1,200 7,596 49,653 94 2,835 13,150 996 3,369 4,536 8,798	2 - 9 1 15 3 1	1,934 1,519 18 11,026 185 1,225	20 12 8 85 201 5 6 43 3 3 4	24,278 33,277 9,517 8,462 101,813 1,520 2,835 16,847 2,176 3,868 4,536 15,679	-4 -13 123 3 1 -	3,848 4,471 13 15,457 185 1,225	
French Possessions: Martinique Other Italy United States Cuba and Porto Rico Venezuela Chile Brazil Argentine Republic Other Foreign Countries (u)	36 1 -11 - - - -	35,426 38 18,714 — — —	21 21 1 2 - - - -	7,134 2,111 1,450 554 — — — —	9 6 -214 26 1 5 13 10	8,414 3,439 384,407 383,093 648 10,286 19,021 14,584 5,819	11 4 2 50 6 6 1 10	2,975 1,255 2,671 89,877 9,013 9,649 6,757 73 3,745	45 7 	43,840 3,477 403,121 33,098 648 16,286 19,021 14,584 5,819	32 26 3 3 52 6 6 1 10	10,109 3,366 4,121 90,431 3,013 9,649 6,757 73 3,745	
TOTALS OF BRITISH AND OF FOREIGN	322	149,968	59	20,540	417	607,73,4	127	141,922	739	757,702	186	162,468	
TOTAL { Vessels Tons			981 0,514	········		544 749,656				925 920,170			

Note.—Castries is the only Port of Entry and Clearance within the Colony.

(a) Including St. Martin's, partly French and partly Dutch.

No. 11.—TOTAL VALUE of the IMPORTS and EXPORTS of MERCHANDISE and of Bullion and Specie in each of the Years 1898, 1899 and 1900.

					IMPORTS. (a)			Exports. (b)	
	YEAR	s.	•	Merchandise.	Bullion and Specie.	TOTAL.	Merchandise.	Bullion and Specie.	Тотаь.
1898			;	£ 265,755	£ 6,240	£ 271,995	£ 88,901	£ 3,714	£ 92,615
1899 1900				272,813 391,134	10,150 12,464	282,963 403,598	96,402 102,116	2,172 2,765	98,574 104,881

⁽a) Including the value of the Imports of Bunker Coal.
(b) Excluding the value of the Exports of Bunker Coal, amounting to £73,093 in 1898, £72,095 in 1899, and £124,555 in 1900.

No. 12.—TOTAL VALUE of IMPORTS and EXPORTS (including Bullion and Specie) from and to EACH COUNTRY, distinguishing the EXPORTS of DOMESTIC and OTHER PRODUCE, during the Year 1900.

					1			Exports.	
	Co	UNTR	ies.			Imports.	Produce of St. Lucia.	Produce of other Countries.	Total.
United Kingdon	n				 	£ 220,831	£ 21,448	£ 2,071	£ 23,519
St. Vincent . Barbados . Jamaica Other West I	 India	•••	•••	 ESSIONS	 	6,930 3,835 18,675 11,302 3,517 240	221 41 1,696 1 304 1	108 223 662 4 2,499 2	329 264 2,358 5 2,803 3
Danish West In	dies	•••		•••	 •••	770		10	10
Germany	•••	•••		•••	 •••	878	227	152	379
France		•••	•••		 •••	6,224	32,307	45	32,352
French West In	dies	•••	•••	•••	 •••	2,017	2,619	586	3,205
United States				•••	 	124,264	39,631	- 1	39,631
Porto Rico	•••			•••	 	3,214	_	! -	_
Other Foreign C	Count	ries			 	901	20	3	23
Тота	L	•••		•••	 	403,598	98,516	6,365	104,881

Note. - See the notes to the previous Table.

No. 13.—QUANTITIES and VALUE of PRINCIPAL ARTICLES (including BULLION and SPECIE)

IMPORTED from VARIOUS COUNTRIES during the Year 1900.

ARTIOLES, AND COUNTRIES WHENCH IMPORTED.	3	Quantities.	Value.	ARTICLES, AND COUNTRIES WHENCE IMPORTED.	Quantities.	Value.
Arms and Ammuniti United Kingdom British West Indies Foreign Countries Total	on: 		£ 3,197 5 48 9 48 9,250	Beef and Pork: Salted: United States Other Countries Total	291,918 12,075 307,023	4,164 146 4,310
Bacon and Hams: United Kingdom United States Other Countries Total		23,480 1,352 28,816	173 566 51 790	Cunned: United States Other Countries Total		182 302 574

QUANTITIES and VALUE of PRINCIPAL ARTICLES (including Bullion and Specie) IMPORTED from VARIOUS COUNTRIES during the Year 1900—continued.

ARTICLES; AND COUNTRIES WHENCE IMPORTED.	Quantities.	Value.	Articles, and Countries whence Imported.	Quantities.	Vulue.
Beer and Ale: United Kingdom British West Indies Other Countries	<u> </u>	£ 2,163 474 402	Flour, Wheat: Canada British West Indies, United States	Barrels 92 270 17,139	£ 85 164 13,372
Total		3,039	Tótal	17,501	13,621
Boots and Shoes: United Kingdom Canada France United States Other Countries Total		3,795: 173 249 587 5	Glassware (excluding Bottles). United Kingdom United States Other Countries Total	_ _ _	785 448 195 1,428
Building Materials (see also "Cement" and "Lime"): United Kingdom	_	(a) 90,850	Grain: Oats: United Kingdom Canada British West Indies United States	Bushels 740 3,493 852 6,594	. 92 435 122 738
Butter and Oleomargarine: United Kingdom Canada British West Indies France United States	Lbs. 4,816 18,045 27,970 6,079 94,965	318 953 452 295 1,918	Rice: United Kingdom British West Indies Other Countries	Lbs. 106,378 293,938 12,677	709 1,614 77
Other Countries Total	151,906	3,937	Total	412,993	2,400
Cement: United Kingdom British West Indies	Barrels. 2,686 439	1,047 273 1,320	Haberdashery: United Kingdom British West Indies France United States Other Countries	= = = =	10,556 644 957 426 488
· Total	3,125	1,020	Total	-	13,071
Coal: United Kingdom United States Total	Tons, 10,934 88,931 99,865	14,496 74,594 89,090	Hardware and Cutlery (including Nails): United Kingdom United States Other Countries	=	6,938 993 637
Cotton and Woollen Manufactures: United Kingdom British West Indies United States Other Countries	= = =	25,707 1,311 728 401 28,147	Total Hats and Bonnets (other than Textile): United Kingdom Other Countries	=	2,110 137 2,247
Total		20,131	Iron, Galvanized : United Kingdom		908
Earthenware: United Kingdom Foreign West Indies Other Countries	=	225 550 238	Other Countries Total		912
Total		1,013	Lime (Building and Temper): All'Countries	Barrels.	525
Fish, Salted and Dried: Canada British West Indies United States Other Foreign Countries	Cwts. 1,821 5,004 3,594 20	1,591 4,733 8,543 26	Live Stook: Horned Cattle: British West Indies Other Countries	No. 767	3,933 3,214
Total	10,439	9,893	Total	1,035	7,147

⁽a) Of this amount, building materials to the value of £90,651 were imported on account of the Government.

QUANTITIES and VALUE of PRINCIPAL ARTICLES (including BULLION and SPECIE, IMPORTED from VARIOUS COUNTRIES during the Year 1900—continued.

ARTICLES, AND COUNTRIES WHENCE IMPORTED.	Quantities.	Value.	Articles, and Countries whence Imported.	Quantities.	Value.
Machinery, &c. (a): United Kingdom Other Countries		£ 1,364 1,157	Spirits—cont. Allother (including Cordials and Liqueurs, but exclud- ing Methylated Spirits):		£
Total	-	2,521	United Kingdom France Other Countries	=	340 396 363
Manure: United Kingdom British West Indies Other Countries	· i —	2;985 1,016 1,164	Total	· <u>-</u>	1,099
Total		5,165	Stores, Ordnance (for the use of the Government): United Kingdom British West Indies	=	16,241 . 532
Medicines: . United Kingdom Other Countries	1	1,245 575	Total	_	16,773
Total		1,820	Tea: All Countries	Lbs. 8,441	417
Oil: Cotton Seed: United States Other Countries	Gallons 34,975 1,289	2,966 111	Tobacco: **Tobacco: **United States*** **Other Countries************************************	<i>Lbs.</i> 62,564 1,660	1,315 57
Total	36,264	3,077	Total	64,224	1,372
m . 1	Gallons 58,500 9,301 67,804	1,686 650 2,386	Manufactured (including Cigars, Cigarettes and Suuff): United Kingdom Other Countries	=	1,346 339 1,685
British West Indies United States Other Countries	Bushels 1,299 450 2,237 81	374 174 891 36	Wines: United Kingdom France Other Countries		1,032 1,765 785 3,582
A11 A 7 1	=	1,116	Wood and Timber: Pitch Pine: British West Indies United States	Feet 456 870,968	9,142
Total		1 716	Total	871,424	9,148
	252,415 118,390	2,009 838	White Pine: British Possessions United States	Fcot 78,009 529,707	308 2,922
Total	370,805	2,938	Total	607,716	3,230
	Gallons 3,908 878	1,425 315	Búllion and Specie : Specie : British West Indies	-	12,164
m-1-1	4,786	1,740	TOTAL VALUE OF PRIN-)	£40	3,598

⁽a) Including Electrical Apparatus, Agricultural Implements, Sowing Machines, and Machinery and Apparatus for Industrial purposes, and for manufacture of Sugar.

No. 14.—QUANTITIES and VALUE of PRINCIPAL ARTICLES of DOMESTIC PRODUCE EXPORTED to VARIOUS. COUNTRIES during the Year 1900.

ARTICLES, AND COUNTRIES TO WHICH EXPORTED.	Quantities.	Value.	ARTIOLES, AND COUNTRIES TO WHICH EXPORTED.	Quantities.	Value.
Cocon: United Kingdom France Total	Lbs, 212,700 1,085,400 1,298,100	£ 6,267 31,980 38,247	Sugar: Usina: United Kingdom United States Other Countries	<i>Lbs.</i> 2,140,000 6,459,800 12,520	£ 12,840 38,759 75
Fruit of all kinds: All Countries		664	Total Muscovado : United Kingdom Other Countries	\$,612,320 ————————————————————————————————————	51,674 906 997
Hides: United Kingdom	Lbs. 24,416	327	Total	387,600	1,903
Other Countries Total	28,280	379 706	Molasses: French West Indies	Gallons. 57,960	1,087
Spirits:	Gallons.		Wood and Timber of all kinds: Barbados Other Countries		941 725
United Kingdom Other Countries	10,989 2,473	723 165	Total		1,666
Total	13,462	898	TOTAL VALUE OF PRIN- OIPAL AND OTHER ARTICLES OF DOMESTIC PRODUCE EXPORTED.	298	3,516

No. 15.—Raves and Amount of Customs Duties levied on Principal Dutiable Articles Imported during the Year 1900.

Principal Dutia	BLE ART	ICLES.	,	RATES OF DUTY LEVIED DURING THE YEAR 1900. (a)	Amount Received.
TROTA	Duties,			s. d.	£
Boots and Shoes Butter, including Margarine and ot Coal Cottons and Weollens Fish, Salted and Dried Flour, Wheat Grain:—Rice Hardware and Cutlery Haberdashery Oil, Cotton-seed Petroleum (b) Preserves Spirits:—Whisky Other Tobacco:—Unmanufactured	her butter	 substit 	per Gallon per Doz. Ots per Lb ad ral per Coxt per Ton ad val per Barrel per 100 Lbs ad val per Gallon ad val per Proof Gallon per Proof Gallon per Lb.	0 6 1 3 0 2 0 1 15% 18 8 0 6 (a) 15% 2 0 4 0 2 0 4 0 2 0 { Nails, 2s. per 100 Lbs.; } 0 6 0 6 0 21 15% 8 0 { Sweetened, 6s. per Liquid Gallon; Cordinis and Liqueurs, 25% ad. val.; } 0 ther, 8s. per Proof Gallon. 1 0	917 144 240 1,279 644 1,266 2,497 3,580 1,014 3,500 413 752 1,759 907 706 223 1,626
" Manufactured Cigars, Gigarettes, and S Wine Wood:—Eumber, Pitch Pine White " Amount of "Additional duty" (a)			;; ad val. per 1,000 feet ,;	Cigarettes, 4s.; Other, 5s. 20% 16 0 10 0 —	880 233 488 576 304 4,722
TOTAL AMOUNT OF	IMPORT :	DUTY I	teceived on Prin	COIPAL AND OTHER ARTICLES	58,713

 ⁽a) With an additional charge of 15°/o on the amounts leviable at the rates given, except in the case of Coal.
 (b) The importation of petroleum giving off an inflammable vapour at a temperature of less than 95° Fahr, is, under Ordinance No. 4 of 1900, prohibited.

531

No. 16.—AMOUNT DEPOSITED in and WITHDRAWN from the GOVERNMENT SAVINGS BANKS during the Year 1900 with the NUMBER of DEPOSITORS and AMOUNTS standing to their CREDIT at the end of that Year.

	Number	AMOUNT.				
YEAR.	OF DEPOSITORS.	Deposited. (a)	Withdrawn.	Standing to Credit of Depositors at end of Year. (a)		
		£	£	£		
1900	. 1,405	17,488	16,953	14,418		

(a) Including accrued interest.

No. 17.—ESTIMATED NUMBER of LETTERS and POST CARDS and NEWSPAPERS, &c., dealt with during the Year 1900.

· —	LETTERS AND NEWSPAPERS, BOOK PACKETS, &c.	PARCELS.
Internal	No. No. 52,975 12,325	No.
External (from and to Places Abroad)	237,275 81,808	2,616
Тотац	290,250 94,133	2,646

Note.—There were 8 Post Offices open in the Colony in 1900.

No. 18.—NUMBER I MONEY ORDER OFFICES and AMOUNT of MONEY ORDER TRANSACTIONS between the COLONY and PLACES ABROAD during the Year 1900.

1	Number	AMOUNT OF M		
	OF OFFICES,	Issued.	Paid.	
ı		£	£	
k v – *	1	7,534	1,368	

No. 19.—AVERAGE PRICES of VARIOUS ARTICLES of USE or CONSUMPTION during the Year 1900.

	Arti	ones.		AVERAGE PRICES.
deef		per	per Lb per Doz. Pints per 100 Lbs per Lb per Lb " Barrel of 106 Lbs.	\$ \$. d. 0 0 6 0 12 0 0 15 0 1s. to 1s. 8d. 0 1 4 0 0 8 1 5 0
Horned Cattle	••• •••		Each	31. ,, 81.
Horses, Creole	ed	••••	,	6l. ,, 12l. 18l. ,, 25l.
Sheep		•••		8s. ,, 16s.
Swine Iilk			per Gallon	10s. ,, 1l. 0 1 4
lutton		•••	per Lb.	0 0 10 0 0 7
ork ice		•••	· · · · · · · · · · · · · · · · · · ·	0 0 2
alt pirits, Brandy				$\begin{array}{ccc}0&0&1\\3&0&0\end{array}$
ugar : Muscovado		•••	per Lb.	0 0 1
Usine		•••	-	2d. to 5d.
n bacco:				0 2 0
Leaf			, "	$\begin{array}{cccc} 0 & 1 & 6 \\ 0 & 3 & 6 \end{array}$
Manufactured ine, Claret			71 111	from.10s.

No. 20.—Average Rates of Wages for various Descriptions of Labour during the Year 1900.

	DESCE	RATES OF WAGES.					
Domestic	with Board		•••			per Annum	6l. to 24l.
Prædial	(Men	•••	•••	•••	•••	per Day	1s. " 2s.
Prædiai	Women	•••	•••	•••		,,	10d. " 1s.
Trades	•••	•••	•••	•••	•••	,,	2s. 6d. ", 4s.

No. 21.—Abstract of Meteorological Observations taken at Botanic Garden (10 feet above sea-level) during the Year 1900.

,		Mon						RATURE OF THE SHAD		HUMIDITY (Complete Satu-	RAINFALL
		MON	ras.				Absolute Maximum.	Absolute Minimum.	M· e a.	ration=100).	RAINFALL.
January							Deg. Fah. 86·0	Deg. Fah. 64.0	Deg. Fah. 76•4	Per cent.	Inches. , 2·42
February	•••	•••	•••	•••	•••	•••	86.0	62.0	76.2	71	2.97
March	•••	•••	•••	•••	•••	•••	90.0	66.0	77:3	71	3·15
April	•••	•••	•••	•••	•••	•••	95.0	66.2	80.3	69	2.82
Мау	•••	•••	•••	•••		•••	96.0	70∙0	81.5	70	7:34
June	•••	•••	•••	•••	•••	•••	95.0	70.5	81.2	72	6.21
July	•••	•••	•••	•••		•••	98.0	70∙0	80-9	70	8.09
August	•••	•••	•••	•••	•••	•••	93.0	69.5	81.0	74	13-22
September	•••	•••	•••	•••	•••	•••	94.0	69.0	78.6	76	7 ·19
October	•••	•••	•••	•••	•••	•••	89.5	67.5	79-2	84	9.85
November	•••	•••	•••	•••	•••	•••	88.0	66•3	77.6	82	6.81
December	•••	•••	•••	•••	•••	•••	85.0	67•0	76.8	75	3·18
	For	тне Ү	EAR	•••	•••	•••	96.0	62.0	78:9	74	78.25

13

WEST INDIES:-ST. VINCENT.

No. 1.—AREA, and POPULATION of EACH COLOUR and SEX, according to the CENSUS taken in each of the Years 1881 and 1891.

	YEARS.		Colour.		Sex.			
AREA.	I BARS.	White.	Coloured.	Black.	Males.	Females.	TOTAL.	
Square Miles.	1881 (3rd April) 1891 (5th April)	2,693 2,445	7,176 7,554	30,679 31,055	19,047 18,780	21,501 22,274	40,548 41,054	

Note.—The estimated population on 31st December, 1900, was 45,540. No census was taken in 1901.

No. 2.-Number of Births, Deaths, and Marriages during the Year 1900.

BIRTHS, (a)	DEATHS. (a)	Marriages.
1,708	800	199

(a) Exclusive of still-births.

No. 3.—Number of Schools, of Schoolars on the Rolls and in Average Attendance, during the Year 1900, and also Amount of Government Grants in that Year.

Description of	OF NUMBER OF SCHOLARS ON THE ROLLS.		Number of Sch	OLARS IN AVERAG	E ATTENDANCE.	Government
School.			Males.	Females.	TOTAL.	GRANTS.
Primary	30	6,000	1,444	1,262	2,706	£ 1,667

Note.—Particulars of a Grammar School, at which the average attendance of scholars was 45 during the second term of the Year 1900, are not included in the above table.

No. 4.—Number of Persons Apprehended or Summoned, Convicted, and Acquitted during the Year 1900.

NUMBER OF PERSON	ка Арг	REHE	NDED	or Summone	D			•••	1,310
					Number	of Persons C	CONVICTED.		Number of
· . —	_			For Prædial Larceny.	For other Offences against Property.	For Offences against the Person.	For other Offences.	TOTAL,	PERSONS ACQUITTED OR DISCHARGED.
In Inferior Courts				46	80	135	534	795	490
In Superior Courts	•••	•••	•••	-	10	5	-	15	11

No. 5.—Total Net Amount of Public Revenue and Expenditure in each of the Years 1898, 1899, and 1900.

 	_		1898.	1900.	
REVENUE (a) EXPENDITURE	•••	•••	 £ 26,842 27,674	(b) 63,249 (c) 47,856	(b) 30,608 (c) 36,121

No. 6.—NET AMOUNT of the VARIOUS BRANCHES of PUBLIC REVENUE and EXPENDITURE during the Year 1900.

BRANCHES OF REVENUE.	NET AMOUNT.	BRANCHES OF EXPENDITURE	NET AMOUNT
Customs: Import Duties Export ,,	£ 13,986 (a) 1,046	Governor and Legislature Administration of Justice Police, Excise, and Gapls	£ 1,022 2,552 3,307
Tonnage and Harbour Dues Excise Duty on Rum	937 2,468	Colonial Secretary, Treasury, Customs, }	2,013
Licenses, Liquor and Still , Other	786 1,013	Public Works and Survey Education	1,045 2,086
Taxes, Income and Lond Stamp Duties Fines and Forfeitures of Court	3,893 488 199	Charitable Allowances Hospitals and other Medical and Sanitary Expenses	1,742 5,551
Fees of Office	495 1,035	Post Office Telephones	1,361 334
Telephones Reimbursements in Aid :	445	Public Works: Recurrent Extraordinary	1,193 766
Hospital Fees Other	153 36	Pensions	2,625 1,789
Interest, &co.: Receipts from Municipalities, for payment of Interest on guaranteed loans	388	Miscollaneous	1,695
Do. do. for) Repayment of principal of guar- anteed loans	600 207		
Rents of Government Property and Sales and Leases of Crown Lands	122		
Miscellaneous	261	-	
Total Ordinary Revenue Imperial Parliamentary Grants: For Botanical Garden	28,558 200	Total Ordinary Expenditure Expenditure from Imperial Parliamentary Grants:	29,081
For Agricultural School	1,850	Botanical and Agricultural School Outlay occasioned by Hurricane	2,820 4,220
TOTAL	30,608	TOTAL	36,121

⁽a) The collection of Export Duties imposed for "Immigration purposes" was suspended from March 19th, 1900. (See Table No. 15, p. 578.)

Note.—The figures in this table are inclusive of Revenue and Expenditure on account of Immigration.

(a) Inclusive of sums received for the payment of interest and redemption of the guaranteed loans.

(b) Inclusive of Imperial Parliamentary Grants-in-Aid.

(c) Inclusive of loans repaid from revenue, payments into the sinking fund, and expenditure from Imperial Parliamentary Grants.



No. 7.—TOTAL AMOUNT of PUBLIC DEBT OUTSTANDING at the end of the Year 1900, with the RATES of INTEREST payable thereon.

	Pun	POSE	or Lo	OAN.				RATES OF INTEREST.	AMOUNT OF DEST OUTSTANDING
Water Supply: Kingstown (a)		•••				•••		Per cent.	£ 5,100
Georgetown (a)		•••	•••	•••	•••	•••		5	650
Kingstown Improv	ement	8 (a)	•••	•••	•••	•••	•••	5	600
Crown Lands Road	B	•••	•••			•••	••	4	1,000
In aid of Revenue	•••	•••	•••		•••	•••	•••	31	5,000
Other purposes	•••	•••	•••	•••	•••	•••		5	2,120
	•							Total	14,470

⁽a) These loans are guaranteed by the Government. The interest and repayment of principal are a charge upon the rates levied in the towns of Kingstown and Georgetown.

No. 8.—Number and Tonnage of British and Foreign Vessels Entered and Cleared in each of the Years 1898, 1899, and 1900.

					ENTE	RED.		CLEARED.						
YEARS.			Ввітізн.		Foreign,		TOTAL.		Ввітізн.		Foreign.		TOTAL.	
			Vessels.	Tons.	Vessels.	Tons.	Vessels.	Tons.	Vessels,	Tons.	Vessels.	Tons.	Vessels.	Tons.
1898			409	126,222	28	1,277	437	127,499	406	126,024	27	1,302	433	127,326
1899	•••	•••	336	119,286	45	3,567	381	122,853	332	119,211	45	3,524	377	122,735
1900	•••	•••	419	139,004	32	5,842	451	144,846	418	139,025	32	5,841	450	144,866
	1898 1899	1898 1899	1898	Vessels. 1808 409 1899 336	Vessels. Tons. 1808 409 126,222 1899 336 119,286	YEARS. BRITISH. FORE Vessels. Tons. Vessels.	Vessels. Tons. Vcssels. Tons. 1898 409 126,222 28 1,277 1899 336 119,286 45 3,567	YEARS. BRITISH. FOREIGN. Ton. Vessels. Tons. Vessels. Tons. Vessels. 1898 409 126,222 28 1,277 437 1899 336 119,286 45 3,567 381	YEARS. BRITISH. FOREIGN. TOTAL. Vessels. Tons. Vessels. Tons. 1808 409 126,222 28 1,277 437 127,499 1899 336 119,286 45 3,567 381 122,853	YEARS. BRITISH. FOREIGN. TOTAL. BRITISH. Vessels. Tons. Vcssels. Tons. Vessels. Tons. Vessels. 1808 409 126,222 28 1,277 437 127,499 406 1899 336 119,286 45 3,567 381 122,853 332	YEARS. BRITISH. FOREIGN. TOTAL. BRITISH. Vessels. Tons. Vessels. Tons. Vessels. Tons. Vessels. Tons. 1898 409 126,222 28 1,277 437 127,499 406 126,024 1899 336 119,286 45 3,567 381 122,853 332 119,211	YEARS. BRITISH. FOREIGN. TOTAL. BRITISH. FOREIGN. Vessels. Tons. Vessels. Tons. Vessels. Tons. Vessels. 1898 409 126,222 28 1,277 437 127,499 406 126,024 27 1899 336 119,286 45 3,567 381 122,853 332 119,211 45	YEARS. British. Foreign. Total. British. Foreign. Vessels. Tons.	YEARS. British. Foreign. Total. British. Foreign. Total. Vessels. Tons. Vessels.

No. 9.—Number and Tonnage of Sailing and Steam Vessels of Each Nation Entered and Cleared during the Year 1900.

				ENTE	RED.			CLEARED.						
NATIONALITY OF VESSELS.		SAIL	ING.	STEAM.		TOTAL.		SAILING.		STEAM.		TOTAL.		
		Vessels.	Tons.	Vessels.	Tons.	Vessels.	Tons.	Vessels.	Tons.	Vessels.	Tons.	Vessels.	Tons.	
British	•••	323	6,881	96	132,123	419	139,004	322	6,902	96	132,123	418	139,025	
German				3	2,871	3	2,871	- !		3	2,871	3	2,871	
Dutch		9	860	-	_	9	860	8	763	-		8	763	
United States		5	1,333	. –	-	5	1,333	5	1,333	. 		5	1,333	
Venezuelan		14	695	1	83	15	778	15	791	1	83	16	874	
Total	•••	351	9,769	100	135,077	451	144,846	350	9,789	100	135,077	150	144,866	
							1			, I		11	!	

No. 10.—Number and Tonnage of British and Foreign Vessels Entered and Cleared from and to each Country, with Cargoes and in Ballast, during the Year 1900.

		With C	ARGOES.			In Ba	LLAST.		With C	CARGOES	ÅND IN B.	ALLAST.
COUNTRIES FROM AND TO WHICH ENTERES AND CLEARED.	BRIT	rish.	Fori	eign.	Brit	ивн.	Fort	EIGN.	Brit	rish.	Fori	SIGN.
AND ULEARED.	Vessels.	Tons.	Vessels.	Tons.	Vessels.	Tons.	Vessels.	Tons.	Vessels.	Tons.	Vessels.	Tons.
						ENTI	ERED.					
British West Indies	400	138,795	8	3,434	17	183	1	83	417	138,978	9	3,517
Foreign ., ,,	1	13	6	391	1	13	-	-	2	26	6	391
United States	-	-	4	1,218	-		-		-	. –	4	1,218
Venezuela	_	-	12	674	شد	-	1	42	. —	-	13	716
TOTALS OF BRITISH AND OF FOREIGN.	401	138,808	30	5,717	18	196	2	125	419	139,004	32	5,842
(Vessels			431				20				451	
TOTAL { Tons		144	,525		321					144	,846	
 		and 1882 ° as •••	. E. Jener A			CLE	ARED.					-
British West Indies	404	138,794	4	3,146	10	176	4	268	414	138,970	8	3,414
Foreign " "	4	55	6	390	-	_	6	744	4	55	12	1,134
United States	_	, –	1	363	-	-	2	556	-	i –	3	919
Venezuela	i –		9	374	-	-	_	_	-	-	9	374
TOTALS OF BRITISH AND OF FOREIGN.	408	138,849	20	4,273	10	176	12	1,568	418.	139,025	32	5,841
TOTAL Vessels		148	428 3,122			1,	22 741 •			144	450 1,866	

Note.-Kingstown is the only Port of Entry or Clearance within the Colony.

No. 11.—Total Value of the Imports and Exports of Merchandise and of Bullion and Specie in each of the Years 1898, 1899, and 1900.

			!		Imports.		Exports.				
	YEAI	ıs.	•	Merchandise.	Bullion and Specie.	Total.	Merchandise.	Bullion and Specie.	Total.		
1898 1899 1900	•••	***		£ 95,551 103,774 96,191	£ Not stated.	 98,591	£ 44,666 33,575 97,769	*	100,327		

575

No. 12.—TOTAL VALUE of IMPORTS and EXPORTS (including BULLION and SPECIE) from and to EACH COUNTRY, distinguishing the EXPORTS of DOMESTIC and other PRODUCE, during the Year 1900.

							Exports.			
Co	UNTRIE	es.			IMPORTS.	Produce of St. Vincent.	Produce of other Countries.	TOTAL.		
United Kingdom	• •••			•••	£ 25,538	± 71,547	£ 37	£ 71,584		
British Possessions : North America		•••		•••	1,146		_			
West Indies		•••	•••		34,728	13,603	981	14.584		
Hong Kong		• ••	•••	•••	8	_	_			
TOTAL BRITIS	н Poss	ESSIONS		•••	35,882	13,603	981	14,584		
Holland		•••	•••	•••	256	<u>:</u>				
United States		•••		•••	23,927	7,846	140	7,986		
Foreign West Indies		•••		•••	431	531	1,366	1,897		
Venezuela				•••	51	250	1,468	1,718		
Other Foreign Countri		•••		•••	106	_		_		
Countries not stated		•••		•••	2,400	_	2,558	2,558		
Тот .	AL	•••	•••	•••	98,591	93,777	6,550	100,327		

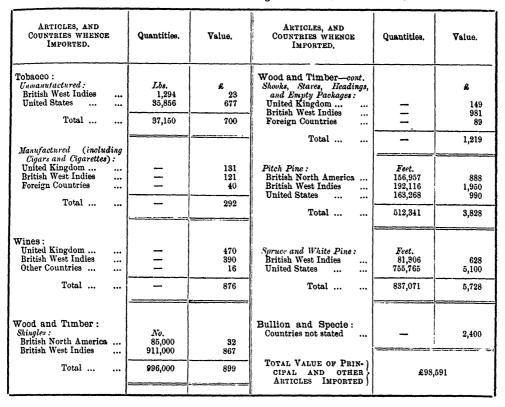
No. 13.—QUANTITIES and VALUE of PRINCIPAL ARTICLES (including BULLION and SPECIE) IMPORTED from VARIOUS COUNTRIES during the Year 1900.

ARTICLES, AND COUNTRIES WHENCE IMPORTED.	Quantities.	Value.	ARTICLES, AND COUNTRIES WHENCE IMPORTED.	Quantities.	Value.
Beer Ale and other Malt Liquors:		£	Coal:	_	£ 116
United Kingdom British West Indies	_	175 26 0	Earthenware and Glass-		
Total	_	435	ware: United Kingdom British West Indies	_	477
	•		Foreign Countries	=	377 54
Boots and Shoes: United Kingdom British West Indies	_	1,251 115	Total		908
United States		33	Fish : Pickled :	Barrels	
Total		1,399	Canada British West Indies	34 448	25 337
Bread :	Barrels.		Total	482	362
British West Indies United States	297 1,982	211 1,215	Smoked, Dried, and Salled:		
Total	2,279	1,426	British West Indies Other Countries	636,762 21,659	5,064 166
		* ****	Total	658,421	5,230
Sutter (see also "Oleo- margarine");	Lbs.		-		
United Kingdom	27,906	1,834	Flour : Wheaten :	Barrels.	
British West Indies Foreign Countries	6,957 982	338 40	British West Indies United States	4,662 7,110	6,503 4,709
Total	35,845	1,712	Total	11,772	11,212
Sement:			!		
United Kingdom British West Indies	=	50 682	Other kinds: British West Indies United States	Barrels, 1,011 564	755 346
Total		732	Total	1,575	1,101

QUANTITIES and VALUE of PRINCIPAL ARTICLES (including BULLION and SPECIE) IMPORTED from VARIOUS COUNTRIES during the Year 1900—continued.

ARTICLES, AND COUNTRIES WHENCE IMPORTED.	ENCE Quantities. Value. COUNTRIES WHENCE				Value.
Grain:		_	Oil-cont.		
Rice:	Lbs. 20,676	£ 105	Other: United Kingdom	1	£ 348
United Kingdom British West Indies	461,769	2,482	British West Indies	_	485
United States !	2,250	12	United States	-	202
Total	484,695	2,599	Total		1,035
Barley, Muize, and Oats:	Bushels.	3	Oilmeal and Cake : British West Indies	Lbs. 60,604	281
British West Indies	2,625	535	United States	57,625	215
United States	1,662	249	1	110 000	400
Total	4,294	787	Total	118,229	496
ŀ			Oleomargarine:	Lbs.	
Hardware (see under "Metal Manufactures").	i		All Countries	7,605	143
			Paint and Paint Stuffs:	Lbs.	
Machinery (including Sew-	,		United Kingdom	29,484	456
ing Machines): United Kingdom	_ i	890	Other Countries	4,268	64
British West Indies	- !	508	Total	33,752	520
United States		141		-5,.52	
Total		1,539	Paper and Stationery:		
1 1 <u>.</u>			United Kingdom British West Indies	=	363 319
Manures :			United States	-	4
United Kingdom	- !	695	Total		686
British West Indies		2			
Total	- ;	697	Salt:	Barrels.	
; -			British West Indies	508	153
Meat:	į		Foreign West Indies	1,612	334
Beef and Pork (Solted and	• 1		Venezuela	29	10
Cu.cd): British West Indies	Barrels.	. 494	Total	2,144	497
United States	866	2,605	<u>}</u>		
T. tul	1.095	·····	Soap (Common Washing) :	Lbs.	
Total	1,025	3,099	United Kingdom	224	2
\ ⁼	-		British West Indies United States	150,252 20,400	1,314
Medicinal Extracts and	İ		United States	20,400	152
Preparations of all kinds:			Total	170,876	1,468
United Kingdom	-	535	l		
British West Indies Other Countries	-	138	Spirits (excluding Liqueurs and Cordials):	Gallons.	
Other Countries		99	United Kingdom	. 785	327
Total	-	772	British West Indies Holland	1,812 964	598
			- [,		190
Metal Manufactures : Hardware :	1		Total	8,561	1,110
United Kingdom	_	582	Sugar:		
British West Indies	-	100	Muscovado, Crystallized and Refined:	Lbs.	
United States		71	United Kingdom	49,799	367
Total	- 1	753	British West Indies	187,390	1,370
			United States	8,449	10
Other:			Total	245,638	1,840
United Kingdom British West Indies	_	3,570 895	Tea:	Lbs.	
Germany		22	All Countries	3,993	235
United States	-	450		وأمتد عيدهم عبيم	
Total	-	4,937	Textile Manufactures of all kinds (including		
ł		**************	Haberdashery and Wear- ing Apparel):	-	
Oil:	a.,,		ing Apparel): United Kingdom	_	18,109
Petroleum: British West Indies	Gallon*. 1,458	45	British West Indies United States	=	2,102 1,206
United States	41,527	1,518	Other Countries	_	1,400
Total	42,985	1,563	Total		21,425
* ****** *** *** }	12,000 }	1,000	10001		41140

QUANTITIES and VALUE of PRINCIPAL ARTICLES (including BULLION and SPECIE) IMPORTED from VARIOUS COUNTRIES during the Year 1900—continued.



No. 14.—QUANTITIES and VALUE of PRINCIPAL ARTICLES of DOMESTIC PRODUCE EXPORTED to VARIOUS COUNTRIES during the Year 1900.

ARTICLES, AND COUNTRIES TO WHICH EXPORTED.	Quantities.	Value.	ARTICLES, AND COUNTRIES TO WHICH EXPORTED.	Quantities.	Value.
Arrowroot: United Kingdom British West Indies Foreign Countries		£ 67,728 5,239 1,781	Spirits: **Rum: United Kingdom Foreign Countries	Gallons. 7,636 1,595	£ 646 154
· Total	5,717,088	74,748	Total	9,231	800
Cocoa : United Kingdom British West Indies	<i>Lbs.</i> 55,161 18,356	1,005 407	Starch, Cassava : British West Indies Dutch , , Total	Lbs. 358,053 16,640	2,222
Total	73,517	1,412	Total	374,693	2,280
Live Stock: Horned Cattle: British West Indies French , , Total	No. 475 52 527	1,419 169 1,588	Sugar: Muscotado: United Kingdom United States Other Countries Total	Lbs. 378,420° 933,371 4,421 1,316,212	992 5,886 32 6,910
Oil : Whale : United Kingdom British West Indies	Gallons. 21,195 403	600 12	Vegetables and Fruit (Fresh): British West Indies TOTAL VALUE OF PRIN-	_	1,097
Total	21,598	612	ARTICLES OF DOMESTIC PRODUCE EXPORTED.	£93,7	77

11541-1

No. 15.—RATES and AMOUNT of CUSTOMS DUTIES LEVIED on PRINCIPAL DUTIABLE ARTICLES IMPORTED, and on all DUTIABLE ARTICLES EXPORTED, during the Year 1900.

	Princ	IPAL D	UTIA	BLE AR	RATES OF DUTY LEVIED DURING THE YEAR 1900. (b)	AMOUNT RECEIVED.				
		IMPOI	RT D	UTIES.					,	
Bacon and Hai	ns			•••	•••	•••	per l	ι.	*. d. 0 1	£ 40
Beef and Pork	, Salted	or Cured	٠	per Bar	rel (n	vt abo	re 200 Lb.	_{8.)}	10 0	512
Bread			•••	•••			per Bari	rel	1 0	114
Butter	· ·		•••				per 1	.b.	0 1	149
Fish, Smoked,	Dried, or	Salted		•••	•••	•••	per 100 L	bs.	1 0	329
Flour, Wheat	•••	•••	•••				per Bari	rel	4 0	2,354
Grain : Rice	•••	•••					per 100 L	bs.	1 0}	252
Oil, Petroleum	•••	•••		•••	•••		- per Gall	on	0 2}	448
Soap, Common		g	•••			•••	per 1		0 0}	356
Spirits (exclud		-					Gallon (a		Brandy and Whisky, 7s. 6d.; Rum, 5s. 6d.; Other, 6s. 6d.	} 1,202
Sugar : Muscov	ado, Cry	stallized	and	Refined]	er 100 Lb	». }	Rum, 5s. 6d.; Other, 6s. 6d. Muscovado, 1s. 6d.; Crystal- lized, 3s.; Refined, 4s.	288
Textile Fabric	s				•••	•••		. }	Sail-cloth, Free; other 10%, ad ral.	1,825
Tobacco:	4							, ,		1 000
Unmanufac Manufactu	ed	•••	•••	•••	•••	•••	per:1	50.	0 9 2 0	1,393
Cigars and Wines	-		•••	•••	•••	•••	,,,	Į	Long Cigars, 1s.; Other, 3s. Champagne, per reputed quart	
Wood and Tim	ber:	•••	•••	•••	•••			}	hottle, 1s.; Other, 25°/o ad val.	,
Pitch Pine Spruce and		ine	•••	•••	•••	···/	ver 1,000 F	ect	10 0 5 0	256 209
									Shooks, Hoops, Staves, and Headings, and Empty Bar-	
All Other	• •••	•••	•••	•••	•••	•••	•••		rels, &c., Free; Shingles, 2s. per 1,000; Other, part 12s. 6d. per 1,000 feet, and part 10° ad val.	105
Amount of "A	dditiona	l Duty"	(b)	•••		•••	•••		part 10% ad val.	1,271
		AL AMO RTICLES			PORT	•••	•••	ED (ON PRINCIPAL AND OTHER	13,985
An	TICLES.			Du	ties fo Pur	or Ge poses		_	Duties for Immigration Purposes. (c)	
Arrowroot and	l all Sta	rches			6d. pe	r 200	lbs.		3d. per 200 lbs.]
Cocoa	•••	•••			3d. 1	er cu	ot.	ı	3d. per cwt.	
Coffee	•••	•••				_		1	3d. per cwt.	
Cotton	•••				3d. _I	per cu	rt.	i	3d. per cwt. 6d. per cask of 60 gallons or	1
Molasses	•••	•••	1			_			more, 3d, per cask of less than 60	(d) 1,046
			- []			_			gallons. 6d. per cask, &c., of more than	
Rum		•••				_			60 gallons. 3d. per cask, &c., not exceeding	
Out	•		1						60 gallons. 1d. per 8 lbs.	
Spices	•••					_		1	2d. to 1x. 6d. per hogshead, rask,	J J
Spices Sugar	•••	•••	••••					11	Ar. (according to size).	11 J

⁽a) No allowance for under proof.
(b) With an additional duty of 10°/_o on all dutiable articles imported during the Year 1900.
(c) The collection of Export Duties imposed for "Immigration purposes" was suspended from March 19th, 1900.
(d) Amount paid into the Treasury.

No. 16.—Amount Deposited in and Withdrawn from the Government Savings Bank during the Year 1900, with the Number of Depositors and Total Amount standing to their Credit at the end of that Year.

		AMOUNT	
Number of Depositors at the END OF THE YEAR.	Deposited.	Withdrawn.	Standing to Credit of Depositors at end of Year (including Interest credited).
900	£ 7,790	£ 7,122	£

No. 17.—ESTIMATED NUMBER of LETTERS, &c., DEALT with during the Year 1900.

	LETTERS AND POST CARDS.	Parcels.	NEWSPAPERS AND OTHER ARTICLES.
Internal	No. (a) 29,151	No. 384	No. 1,823
External (from and to places abroad)	148,468	1,519	3 2 ,092
Total	177,619	1,903	33,915

Note.—There were 14 Post Offices open in the Colony in 1900.

(a) Excluding packet letters transmitted through the Inland Post.

No. 18.—NUMBER of MONEY ORDER OFFICES and AMOUNT of MONEY ORDER TRANSACTIONS between the COLONY and PLACES ABROAD during the Year 1900.

NUMBER OF MONEY ORDER	Amount of Money Orders				
Offices.	Issued.	PAID.			
	£	£			
5	4,046	3,047			

No. 19.—AVERAGE PRICES of VARIOUS ARTICLES of USE or CONSUMPTION during the Year 1900.

ARTICLES.									
Wheaten Flour Wheaten Bread Horned Cattle Horses Sheep Goats Swine Swine Butter, Fresh , Salt Cheese Beef Mutton Pork Rice Coffee Tea Sugar (crushed, result (coarse) Wine Brandy Beer Tobacco (ordinary									

11541--1

No. 20.—AVERAGE RATES of WAGES for VARIOUS DESCRIPTIONS of LABOUR during the Year 1900.

DESCRIPTIONS OF	DESCRIPTIONS OF LABOUR.								
Domestic, Ordinary		per Month	10s. to 25s. 11. 0s. 10d. to 21. 1s. 8d.						
Prædial		, per Day	7½d. to 1s.						
Trades: Carpenters, Masons, Blacksmiths, Co	opers, &c	per Day	1s. 6d. to 3s. 6d.						

No. 21.—Abstract of Meteorological Observations taken at Botanic Gardens (203 feet above sea-level) during the Year 1900.

	•	•					TEMPERATUR	D		
	, DX	Ionti	HS.				Absolute Absolute Maximum.		Mean.	Rainfall,
January							Deg. Fah. 84.0	Deg. Fah. 68·5	Deg. Fah. 77·1	Inches. 6·49
February	•••		•••	•••	•••		84.2	67.5	76.7	4.77
March	•••	•••		•••	•••		85 ·0	70.5	77.0	1.82
April	•••	•••	•••	•••	•••		85•5	73.0	79.2	4.78
May	•••	•••		•••	•••		85.5	72 ·0	79·1	14.88
June	•••	•••	•••				84.0	73 ·0	78 ·9	10-38
July		•••		••		•••	85.0	71.0	78.7	10.87
August	•••	•••	•••	•••	•••		86.0	7 3·0	80·1	11.56
September	•••	•••	•••	•••	•••		86.5	71.5	80.0	10.91
October	•••	•••	•••		•••	•••	86.0	72 ·0	79.4	12.61
November		•••	•••	•••	•••		87.0	70.0	79 ·0	7:34
December	•••	•••	•••	•••	•••	•••	84.5	72.0	77 •0	6.65
FOR THE	Year						87.0	67:5	78•5	103.06

WEST INDIES: -BARBADOS.

No. 1.—Area, and Population of each Colour and Sex, according to the Census taken in each of the Years 1881 and 1891.

	Years. Area.					POPULATION,				
	YEAF	ts.		AREA.	*********	0000000	TOTAL.			
					WHITE,	COLOURED.	Males.	Females.	TOTAL.	
1881	•••		}	Square Miles	16,054	155,806	77,253	94,607	(a) 171,860	
1891	•••	•••	}	16610	16,050	166,817	81,657	101,210	(b) 182,867	

Note.—The population was estimated to be about 192,000 at the end of 1900.

- (a) Exclusive of 3,025 aliens and resident strangers, but inclusive of 408 persons on board ships in harbour.
 (b) Inclusive of 561 persons on board ships in harbour. Number of aliens and resident strangers not returned.

No. 2.—Number of Births, Burials, and Marriages during the Year 1900.

Births.	Burials.	Marriages.
7,337	4,663	1,114

No. 3.-Number of State-aided or endowed Schools of Various Kinds, and Total Number of SCHOLARS on the ROLLS and in AVERAGE ATTENDANCE during the Year 1900.

	CLASS OF SCHOOLS.							TOTAL NUMBER OF SCHOLARS ON THE ROLLS AT		RAGE ATTEND OF SCHOLARS	
							Schools.	THE END OF THE YEAR.	Males.	Females.	TOTAL.
Elementary : Church of	England			•			134	18,501	5,655	5,017	10,672
Wesleyan		•••	•••	•••	•••	•••	19	3,246	943	814	1,757
• Moravian	•••	•••	•••	•••	•••		17	2,398	731	635	1,366
	Total					···	170	24,145	7,329	6,466	13,795
Higher : 2nd Grade		•••	•••		•••	•••	6	229	185	44	229
1st Grade s	ınd Colleg	ges (a)					3	298	205	98	298
	Total	•••					9	527	(b) 390	(b) 137	(b) 527

(a) Exclusive of Codrington Theological Training College.
 (b) These figures represent the number of scholars on the rolls at the close of the year. The number of scholars in average attendance cannot be given.

T 8 11541-1

No. 4.—Number of Persons Apprehended or Summoned, Convicted, and Acquitted during the Year 1900.

NUMBER OF PERSO	нь Ар	PREHE	NDED	or Summon	da				16,451
					Number o	of Persons C	Convicted.		NUMBER OF
	-			For Prædial Larceny.	For other Offences against Property.	For Offences against the Person.	For Other Offences.	Total.	PERSONS ACQUITTED OR DISCHARGED.
In Inferior Courts In Superior Courts				1,461 —	1,666 42	3,499 27	5,491 15	12,117 84	4,214

No. 5.—Total Gross Amount of the Public Revenue and Expenditure in each of the Years 1898, 1899, and 1900.

	1898.	1899.	1900.
REVENUE (a) Expenditure (b)	 £ 182,582 177,340	£ (c) 216,022 207,884	£ 185,475 182,866

(a) Exclusive of Loans raised.
(b) Inclusive of payments into the Sinking Fund.
(c) Inclusive of an Imperial grant of £40,000 for Hurricane Relief,

No. 6.—Gross Amount of the various Branches of Public Revenue and Expenditure during the Year 1900.

BRANCHES OF REVENUE.	GROSS AMOUNT.	BRANCHES OF EXPENDITURE.	Gross Amount.
Customs: Import Duties	£ 105,291 7,648 3,268 1,321 26,974 4,774 3,816 4,136 1,889 5,567 145 1,500 9,531 5,669 495 3,466	Civil Establishments: The Governor	£ 4,029 5,047 7,661 424 8,821 1,432 1,239 1,815 945 12,299 22,712 6,924 10,707 16,727 17,612 6,270 1,570 1,010 1,964 28,371 9,977 2,366 5,594 290 7,060
TOTAL	185,475	TOTAL	182,866
Loans raised	2,850	Exponditure from Loans	7,492

 ⁽a) Exclusive of Interest on account of the Waterworks Loan of £375,000, included under "Waterworks Department."
 (b) Exclusive of payments into the Sinking Fund on account of the Waterworks Loan of £375,000, included under "Waterworks Department."

No. 7.-TOTAL AMOUNT of PUBLIC DEBT OUTSTANDING at the end of the Year 1900, with the RATES of INTEREST PAYABLE thereon.

	R.	TES C	of Inte	erest.			Purpose	s ron w	нюн	Raisi	D,		AMOUNT OF DEBT OUTSTANDING.
31 per cent.					 	 Water	Works						£ 375,000
- (a)	•••		•		 	 Public	Works, &	o,					8,900
-(b) ···					 	 1)	37	•••					2,850
4 per cent.			•••		 	 ,,	"						30,100
				•				TOTAL		•••	•••	••	416,850

Note.—The nominal value of the Sinking Funds was £43,254 at the end of 1900. (a) The average rate of interest was £3 13s, $3\frac{1}{2}d$. (b) The average rate of interest was £3 8s, 9d.

No. 8 .- NUMBER and TONNAGE of BRITISH and FOREIGN VESSELS ENTERED and CLEARED ir each of the · Years 1898, 1899, and 1900.

				ENTE	RED.					CLEARED.									
YE	ARS.	Brit	British.		Foreign.		TOTAL.		rish.	Fori	eign.	TOTAL.							
		Vessels.	Tons.	Vessels.	Tons.	Vessels.	Tons.	Vessels.	Tons.	Vessels.	Tons.	Vessels.	Tons.						
1898		 1,021	619,410	112	41,399	1,133	660,809	1,015	618,715	110	40,490	1,125	659,205						
1899		 920	589,319	107	43,234	1,027	632,553	922	589,909	107	42,955	1,029	632,864						
1900		 977	624,792	127	57,871	1,104	682,663	968	620,413	127	58,390	1,095	678,803						

No. 9.-Number and Tonnage of Sailing and Steam Vessels of each Nation Entered and CLEARED during the Year 1900.

				ENTE	RED.					CLEA	RED.		
NATIONALITY OF Vessels.		SAIL	ing,	STI	EAM.	To	ral.	SAIL	ING.	STI	AM.	To	ral.
, Hoseles,		Vessels.	Tons.	Vessels.	Tons.	Vessels.	Tons.	Vessels.	Tons.	Vessels.	Tons.	Vessels.	Tons.
British		638	59,442	339	565,350	977	624,792	631	58,075	337	562,338	968	620,418
Norwegian		3	1,068	14	16,378	17	17,446	8	1,068	14	16,378	17	17,446
German	•••	1	1,134	10	12,439	11	13,573	1	1,134	10	12,439	11	13,573
Dutch		27	1,937	_		27	1,937	26	1,868			26	1,868
Belgian			_	3	5,886	3	5,886	-		3	5,886	3	5,886
French		3	128	18	1,595	21	1,723	3	128	18	1,595	21	1,723
Italian	•••	1	588	-	_	1	583	2	1,171		-	2	1,171
American (U.S.)		31	14,074	_	_	31	14,074	31	14,074		-	31	14,074
Other	•••	16	2,649	_	_	16	2,649	16	2,649	_	_	16	2,649
TOTAL		720	81,015	384	601,648	1,104	682,663	713	80,167	382	598,636	1,095	678,803

11541---1

No. 10.—Number and Tonnage of British and Foreign Vessels Entered and Cleared from and to each Country, with Cargoes and in Ballast, during the Year 1900.

		With (ARGOES.			In Ba	LLAST.		With (DARGOES .	and in B	ALLAST.
COUNTRIMS FROM AND TO WHICH ENTERED AND CLEARED.	BRI	rish.	FOR	eign.	BRIT	rish.	For	eign.	Bur	TISH.	For	EIGN.
OIBABBU.	Vessels.	Tons.	Vessels.	Tons.	Vessels.	Tons.	Vessels,	Tons.	Vessels.	Tons.	Vessels.	Tons.
						ENTE	ered.					
United Kingdom	103	194,594	3	924	1	1,043	·	_	104	195,637	3	924
British Possessions : India	2	3,331	_	_	_	_	_		2	3,331	_	_
North America	58	12,064	2	1,914	_	-		_	58	12,064	2	1,914
West Indies	491	223,442	29	4,358	6	1,425	3	1,424	497	224,867	32	5,782
Guiana	118	50,816	4	3,019	26	33,242	3	2,362	144	84,058	7	5,381
Other	_	-	1	117	2	791	2	2,231	2	791	3	2,348
French Guiana	19	1,049	12	961	4	737	2	118	23	1,786	14	1,079
Foreign West Indies	31	2,488	14	3,357	1	136	1	285	32	2,624	15	3,642
United States	55	77,141	31	19,856	1	154	- '	_	56	77,295	31	19,856
Brazil	11	7,482	9	14,497	35	9,446	1	309	46	16,928	10	14,806
Other Foreign Countries	12	5,313	8	1,976	1	98	2	163	13	5,411	10	2,139
TOTALS OF BRITISH AND OF FOREIGN.	900	577,720	113	50,979	77	47,072	14	6,892	977	624,792	127	57,871
(Vessels		1,	013			•	91			1.	.104	
TOTAL Tons		628,	699			53,	964			682	,663	
		****	*****			CLEA	RED.					
United Kingdom	39	87,208					<u>`</u>		39	87,208		
British Possessions :	_	_	_			_	_	-				_
North America	76	25,188	3	1,920	6	2,835	1	379	82	28,023	4	2,299
West Indies	525	294,097	18	5,212	29	17,239	16	7,904	554	311,336	34	13,116
Guiana	125	65,040	7	5,972	20	23,967	3	1,661	145	89,007	10	7,633
Other	_	_	_	-		_	_	_	_	_	_	_
French Guiana	36	3,645	24	1,812	_	_	1	62	36	3,645	25	1,874
Foreign West Indies	20	4,970	11	1,511	19	5,811	8	2,669	39	10,781	19	4,180
United States	44	65,762	16	22,606	13	15,959	10	5,311	57	81,721	26	27,917
Brazil	6	7,667	-	-	1	349	1	309	7	8,016	1	309
Other Foreign } Countries	9	676	2	138	_	-	1	54	9	676	3	192
"Whaling"	-	-			_	-	5	870	-	_	5	870
TOTALS OF BRITISH AND OF FOREIGN.	880	554,253	81	39,171	88	66,160	46	19,219	968	620,413	127	58,390
(Vessels		•	961			· ·	134	į	1,095			
TOTAL Tons		593,					379				,803	Ì

 $\it Note. — Bridgetown$ is the only $\it port$ of entry or clearance within the Colony.

No. 11.—Total Value of the Imports and Exports of Merchandise and of Bullion and Specie in each of the Years 1898, 1899, and 1900.

				Imports.		Exports.					
	YEAR	3.	Merchandise.	Bullion and Specie.	TOTAL.	Merchandise.	Bullion and Specie.	TOTAL.			
1898			 £ 1,050,989	£ 7,896	£ 1,058,885	£ 750,559	£ 18,672	£ 769,231			
1899 1900	•••		 996,839 1,045, 2 52	1,168	998,007 1,045,252	802,214 879,606	43,376 39,405	845,590 919,011			

No. 12.—Total Value of Imports and Exports (including Bullion and Specie) from and to Each Country, distinguishing the Exports of Domestic and other Produce, during the Year 1900.

						Exports.	
Countri	ES.			Imports.	Produce of Barbados.	Produce of other Countries.	TOTAL.
United Kingdom		•••		£ 446,186	£ 25,258	£ 42,993	£ 68,251
British Possessions :							
India		•••		50,864		-	_
North America		•••		77,843	146,650	39	146,689
West Indies		•••		43,181	17,579	117,404	134,983
Guiana		•••		14,976	8,354	18,638	26,992
Other		•••		179	-	4	4
TOTAL BRITISH P	osser410ns			187,043	172,583	136,085	308,668
Dutch Guiana			•••	1,118	374	2,677	3,051
France		•••		2,858	63	2,493	2,556
French Guiana		•••		1,201	3,880	16,820	20,700
United States		•••		857,492	491,451	9,714	501,165
Foreign West Indies		•••		16,821	375	13,494	13,869
Peru		•••		7,800	-	-	-
Chili		•••		15,261			
Brazil			•••	2,721	55	75	130
Other Foreign Countries		•••		6,756	-	621	621
Total				1 045,252	694,039	224,972	919,011

No. 13.—QUANTITIES and VALUE of PRINCIPAL ARTICLES (including BULLION and SPECIE)

IMPORTED from VARIOUS COUNTRIES during the Year 1900.

ARTICLES, AND COUNTRIES WHENCE IMPORTED.	Quantities.	Value.	ARTICLES, AND COUNTRIES WHENCE IMPORTED.	Quantities.	Value.
Arrowroot, Tous - les- mois, and all other Starches: British West Indies United States Other Countries	Lbs. 371,495 312,852 29,436	£ 2,786 2,346 221	Coal, Coke, and Patent Fuel: United Kingdom British West Indies United States Other Countries	Tons. 12,307 1,361 5,242 419	£ 17,845 1,974 7,601 607
Total	713,783	5,353	Total	19,329	28,027
Beer (see "Malt Liquor").			Coffee: British West Indies United States Other Countries	Lbs. 243,801 80,592 1,955	6,095 2,015 49
Books, Printed (including Maps and Charts): United Kingdom United States		3,594 303	Total	326,348	8,159
Other Countries Total	_	3,908	Corn and other Meal (except Oilmeal): United States Barrels Lbs. Barrels	47,214 21,453 60	24,787 134 32
Boots and Shoes: United Kingdom United States Other Countries		7,740 1,279 194	$egin{array}{ll} Other Countries & Barrels & Lbs.$	16,488 47,274 37,941	103
Total		9,213	Cotton, Linen, Silk, and Woollen Manufac-		
Bread and Biscuits: United States Other Countries	Lbs. 3,214,137 30,051	20,892 195	tures: Great Britain United States Brazil Other Countries Total	= = = = = = = = = = = = = = = = = = = =	147,255 2,100 2,692 705 152,752
Total	3,244,188	21,087	Drugs and Chemicals :		
Butter (including Margarine, &c.): United Kingdom British North America United States Other Countries	Lbs. 220,468 26,785 485,720 3,717	10,842 1,339 10,939 141	United Kingdom United States Other Countries Total		7,839
Total	736,690	23,261	Earthenware, China, Glass, and Glassware (including Bottles of all kinds): United Kingdom		4,397
Carriages, Carts, and Waggons: United Kingdom British West Indies United States	=	143 108	United Kingdom		158 900 17 5,467
Total		1,493			-
Charcoal : British Guiana	,	8,885	Fish: Dried, Salted, or Smoked: British North America British West Indies United States Other Countries	Quintals. 85,899 1,820 17,074 600	34,104 1,729 16,220 573
Other Countries Total		8,954	Total	55,396	52,626
Clothing and Wearing		0,501	Pickled: British North America United States Other Countries	Barrels. 2,683 737 106	2,188 660 97
Apparel made of Cotton, not separately shown, see "Cotton, &c."	1		Total	3,526	2,945

144

QUANTITIES and VALUE of PRINCIPAL ARTICLES (including BULLION and SPECIE) IMPORTED from VARIOUS COUNTRIES during the Year 1900—continued.

Articles, and Countries whence Imported.	Quantities.	Value.	Articles, and Countries whence Imported.	Quantities.	Value.
Flour (Wheat and Rye): United States Other Countries	Barrels, 69,682 2,992	£ 64,456 2,767	Leather, Dressed and Undressed: United Kingdom Other Countries	_	£ 8,496 650
Total	72,674	67,223	Total		9,146
Grain: Oats: British North America United States Other Countries	<i>Lbs.</i> 320,498 6,221,590 532	1,042 20,220 2	Linen Manufactures (see under "Cotton, &c.").		
Total	6,542,620	21,264	Live Stock :		
Rice: United Kingdom India British West Indies Other Countries	Lbs. 5,473,659 9,228,840 458,268 186,981	30,105 50,759 2,520 1,029	Bulls, Cows, and Oxen: British West Indies Foreign West Indies Other Countries Total	No. 104 927 79 1,110	1,092 9,734 829
· Total	15,847,748	84,413			
Other: British West Indies United States Other Countries	Lbs. 170,458 8,086,402 81,831	664 23,249 256	Horses: British North America British West Indies United States Other Countries	No. 22 64 131 26 243	532 1,276 3,239 380 5,427
Total	8,338,691	24,169			
Hardware and Cutlery: United Kingdom United States Other Countries		16,180 3,321 474	Mules: British West Indies United States Total	No. 8 438 446	9,855 9,962
Total Hats and Bonnets of all	-	19,975	Machinery: United Kingdom Other Countries	=	8,560 921
kinds: United Kingdom Other Countries	=	5,484 139	Total		9,481
Total		5,623	Malt Liquor (including		
Iron Manufactures: Hoops, Hars, and Rods: United Kingdom United States	-	2,300	Cider and Perry): United Kingdom { Hhds, Doz. Qts. British West Hhds. Indies Doz. Qts. Other Countries { Doz. Qts. Doz. Qts. }	1,791 11,025 7 321	5,374 3,997 21 116 11 907
Total	_	2,303		2,501 1,802	
Nails, Spikes, Rivets, and Clinohes:			Total { Hhds. Doz. Qts.	13,847	10,426
United Kingdom United States Other Countries	=	1,724 1,445 53	Manures and Fertilizers: Guano: United Kingdom British West Indies	Tons. 279 415	3,065 4, 565
Total		3,222	Total	694	7,630
(See also "Hardware and Cutlery" and "Machinery.") Lard and its Compounds:	Lbs.		Culic Nitro (Nitrate of Soda): United Kingdem United States	Tons. 725	9,425 1,001
United States Other Countries	375,169 2,769	5,471 41	Peru Chili	600 1,174	7,800 15,261
Total	377,938	5,512	Total	2,576	33,487

11541-1

QUANTITIES and VALUE of PRINCIPAL ARTICLES (including BULLION and SPECIE) IMPORTED from VARIOUS COUNTRIES during the Year 1900—continued.

ARTICLES, AND COUNTRIES WHENCE IMPORTED.	Quantities.	Value.	ARTICLES, AND COUNTRIES WHENCE IMPORTED.	Quantities.	Value.
Manures and Fertilizers —cont. Sulphate of Ammonia: United Kingdom British Possessions	Tons. 3,357 16	# 40,286 192	Spirits: Brandy, Whiskey, Liqueurs, and Ovrdials: United Kingdom Other Countries	Gallons. 18,341 1,107	£ 7,107 429
Total	3,373	40,478	Total	19,448	7,536
Other Manures and Fer- tilizers: United Kingdom British Possessions Foreign West Indies United States	Tons. 3,846 664 2,181 179	21,154 1,015 4,591 805	Gin: United Kingdom Other Countries Total	Gallons, 10,022 2,063 12,085	1,002 206 1,208
Total	6,870	(a) 27,565			
Meat (Beef, Pork, Bacon, or Hams), Salted or Pickled:	Lbs.		Tea: United Kingdom Other Countries	Lbs. 52,181 3,192	3,261
United Kingdom British Possessions United States Other Foreign Countries	72,656 142,612 2,595,484 1,178	1,318 2,061 37,477 23	Total	55,373	3,461
Total	2,811,930	40,879	Leaf and Manufactured, including Snuff: United Kingdom United States Other Countries	Lbs. 17,268 118,161	701 2,467
Oils: Petroleum: United States	Gallons. 375,539	7,824	Total	135,871	3,184
Other Cils: United Kingdom British Possessions Cape Vorde Islands Azores United States	<u>-</u>	2,544 1,518 3,432 1,680 11,896	Cigars, Cheroots, and Cigarettes: United Kingdom British West Indies United States Other Countries	Lbs. 1,623 1,355 1,227 120 4,325	1,055 881 797 78
Total	-	21,070			
Oilmeal and Oil Cake: United Kingdom United States Total	Lbs. 7,071 5,159,594 5,166,665	21 15,479 15,500	Vegetables, Fresh: United Kingdom British North America Other British Possessions United States Other Foreign Countries Total	- - - -	2,323 2,589 1,669 704 318 7,603
Paper and Stationery: United Kingdom British Possessions United States Total		3,900 17 2,868 6,785	Wine: United Kingdom British West Indies Other Countries	Gallons. 22,513 2,064 415	5,106 371 100
10tni		0,100	Total	24,992	5,577
Pollard and Bran: United States	Lbs. 2,935,042	6,604	Wood and Timber: Wood for Fuel: British West Indies Other Countries	Cords. 4,575 614	4,575 614
Silk (see under "Cotton, &c.").			Total	5,189	5,189
Soap: United Kingdom United States Other Countries	<i>Lbs.</i> 1,948,790 446,141 59,031	14,210 3,253 430	Hemlock, Birch, Beech, White Pine, Pitch Pine, and Spruce Lumber: British North America United States Other Countries	Feet. 4,566,504 1,608,903 22,510	17,681 8,815 120
Total	2,453,962	17,893	Total	6,197,917	26,616

⁽a) Exclusive of £383 the value of Bones, Horns, and Dried Blood.

QUANTITIES and VALUE of PRINCIPAL ARTICLES (including BULLION and SPECIE) IMPORTED from VARIOUS COUNTRIES during the Year 1900—continued.

ARTICLES, AND COUNTRIES WHENCE IMPORTED.	Quantities.	Value.	ARTICLES, AND COUNTRIES WHENCE IMPORTED.	Quantities.	Value.
Wood and Timber—cont. Howps (Coiled or Straight): United Kingdom British North America British West Indies France Total	Pieces. 369,221 30,916 33 589,622	£ 1,538 129 - 2,457 - 4,124	Wood and Timber—cont. Stares: British North America United States Other Countries Total	Pieces. 539,390 1,187,990 25,720 1,703,010	£ 5,619 11,853 268
Shingles: British North America Other Countries Total	No. 6,533,700 377,100 6,910,800	3,757 216 3,973	Woollen Manufactures (see under "Cotton, &c."). Total Value of Principal and other Articles Imported	£1,0 1	5,252

No. 14.—QUANTITIES and VALUE of PRINCIPAL ARTICLES of DOMESTIC PRODUCE EXPORTED to VARIOUS COUNTRIES during the Year 1900.

ARTICLES, AND COUNTRIES TO WHICH EXPORTED.	Quantities.	Value.	ARTICLES, AND COUNTRIES TO WHICH EXPORTED.	Quantities.	Value.
Lime: Building: British West Indies British Guiana Foreign Countries	= -	£ 1,222 1,414 30 2,666	Sugar: Dry: United States Other Countries Total	Hhds. 1,890 108	£ 22,680 1,296 23,976
Manjak (Pitoh): United Kingdom British Possessions United States Total	7bns. 579 22 519	3,186 122 2,854 6,162	Muscorado: United Kingdom British North America British West Indies Foreign West Indies United States Total	Hhds. 1,678 634 356 20 45,885	16,780 6,340 3,560 200 458,850 485,730
Molasses: United Kingdom British North America British West Indies United States Other Foreign Countries Total	Puncheons, 287 34,919 307 1,706 15	1,148 139,676 1,228 6,824 60	Vegetables, Raw: British West Indies British Guiana Other Countries Total Total Value of Principal and other A ricles of Domestic Produce Exponered	£694	3,200 4,640 552 8,392

No. 15.—RATES and AMOUNT of CUSTOMS DUTIES LEVIED on the PRINCIPAL DUTIABLE ARTICLES IMPORTED during the Year 1900.

	RATES OF DUT	Y LEVIED FROM	
PRINCIPAL DUTIABLE ARTICLES.	1st January to 14th May, 1900.	15th May to 31st December, 1900.	AMOUNT RECEIVED
Import Duries.			£
Bread and Biscuit per 100 Lbs.	1s. 6d. (c)	1s.	1,317
Butter (including Margarine, &c.),	Butter, 12s. 6d. (c); Margarine and other	Butter, 8s. 4d.; Margarine and other	1,391
Coal, Coke, &c per Ton	Compounds, 6s. 3d.(e) 3s. 9d. (e)	Compounds. 4s. 2d.) 2s. 6d.	2,252
Corn and Grain :			
Maize, Barley, and Wheat per 100 Lbs.	9d, (e)	Barley and Wheat, 1 9d. Maize, 6d.	853
Oats	111d. (c)	71d. 1s. 6d.	1,753 5,603
Rice ,, Other ,, ,,	1s. 6d. 1s. 1½d.	18. 04. 18. 1½d.	1,666
Fish, Dried, Salted, and Smoked per 112 Lbs.	2s. 6d.	2s. 6d.	3,319
" Pickled per Barrel	f Troutor Salmon. 6s. 3d.; Other, 3s. 11d.	Trout or Salmon, $6s.3d.$; Other, $3s.11d.$	449
Flour, Wheat and Rye per Barrel of 196 Lbs.	6s. 3d. (e)	4s. 2d.	9,154
Hardware and Cutlery ad ralorem	15°/ ₀ (r)	15°/ ₀	1,684
Iron:	6d.	6d.	173
Hoops, Bars, and Rods per 100 Lbs. Nails, Rivets, &c ,,	18. 64.	1s. 6d.	233
Lard and its compounds per 100 Lbs.	6s, 3d, (c)	4s. 2d.	417
Leather and Manufactures thereof ad ratorem	Belting for Machinery, Free: Other, 15%	Belting for Machinery, Free; Other, 15%	2,325
Linens, Cottons, Silks and Woollens	$15^{\circ}/_{\circ}(c)$	15°/o	14,596
Malt Liquor, Cider, and Perry per Doz. Qts.		1s. 3d. 18s. 9d.	210 1,386
Manures and Fertilizers (d) per Ton	i Of Horana Cuttle Sec	Of Horses, Cattle, &c., 1 1x.; Other, 8x. 4d.	4,541
Meal (except Oilmeal) per Barrel of 196 Lbs.	1.	Corn Meal, 1s. 3d.; (1,549
Meat, Salted, Cured, and Pickled per 100 Lbs.	1	Other 1s. $10\frac{1}{4}d$. $\begin{cases} 4s. 2d. \end{cases}$	2,947
Oil, Petroleum per Gall.	6d.	6d.	8,042
Oilmeal and Oilcake per 100 Lbs.	114d. (e)	7½d.	1,468
Pollard and Bran ,,	S Bran, Free; Pollard 1	113 <i>d</i> .	1,330
Soap ,,	38.	3×.	1,997
Spirits: Rum and Gin per proof Gall.(a)	5.5.	58.	2,377
Other (including Liqueurs and Cordials) per Gall. (a)	Spirits used by Druggists, 1s. 10d.; Other,	Spirits used by Drug- gists, 1s. 10d.; Other,	4,789
Tea per Lb,	(10x. 6d.	10s.) 6d.	1,121
Tobacco: Leaf ,,	1s. (b) (c)	1s. (b)	3,395
" Cigars, Cheroots, and Cigarettes .,	58.	5s. 1s,	785 109
" Snuff, " Manufactured "	1 s. 6d. (c)	1s. 6d. (c)	1,858
Wine, Sparkling per Gall. (a)		5s. 2s.	117 1,328
Wood and Timber:			1
Hoops, Coiled or Straight per 1,200 Pieces	98. (0)	6s. (Pitch Pine, 5s.; Other,)	236
White Pine, Pitch Pine, and Spruce, (per 1,000 Feet &c 1 inch thick	78. 68. (c)	78. 0d.	1,922
Shingles per 1,000 Staves per 1,200 Pieces	2s. 3d. (e)	1s. 6d. 9s.	510 637
•	PORT DUTY RECEIVED ON 1		105,291

⁽a) The "old wine gallon," about \$\frac{2}{2}\$ths of the imperial gallon.

(b) But if in outer packages of less than 50 lbs. net weight each, 1*. \$6d. per lb.

(c) But if in outer packages of less than 80 lbs. net weight each, 2*. per lb.

(d) Bones, Horns and Dried Blood, Free.

(e) When the product of the industry of the United States, Great Britain, the British Possessions, or any country entitled by Convention with Great Britain to the benefit of the most favoured nation treatment:—Bread and Biscuit (not fancy or in tin), 6d. per 100 lbs.; Buttor, 1*. \$6d. per 100 lbs.; Oleomargarine, 1*. per 100 lbs.; Coal, 2*. \$6d. per ton; Flour of Wheat, 2*. \$6d. per theref; Lard and its compounds, 2*. per 100 lbs.; Hums and Bacon, 2*. \$6d. per 100 lbs.; Beef or Pork, salted or pickled, 1*. \$6d. per 200 lbs.; Oats, 7\$d. per 100 lbs.; Olimeal or Cake, \$6d. per 100 lbs.; Wines, 1*. \$6d per gallon; Lumber, pitch pine, 4*. 2d per 1,000 feet; Shingles, 1*. \$6d. per 1,000; Tobacco, unmanufactured, in packages of not less than \$60 lbs., 11d. per lb.; Oltching and wearing apparel made of cotton, Hardware and Cutlery and Wooden Hoops, 5*!, ad ralorem; Corn or Maize, Free; Corn Meal, Free.

The Act No. 16 of 1899. under which the above preferential rates were allowed, was temporarily suspended by Act No. 18 of 1900, which came into force on May 15th, 1900.

No. 16.—Amount Deposited in and Withdrawn from the Government Savings Bank during the Year ended 30th September, 1900, with the Number of Depositors and the Total Amount standing to their Credit on 30th September in that Year.

		Amount	•
Number of Depositors.	Deposited.	Withdrawn.	Standing to Credit of Depositors on 30th September, including Interest credited.
13,454	£ 94,232	£ 105,520	£ 221,084

No. 17.-Number of Letters, &c., dealt with during the Year 1900.

LETTERS.	POST CARDS.	NEWSPAPERS.	BOOK PACKETS, SAMPLES, AND CIRCULARS.	PARCELS.	REGISTERED ARTICLES.
No.	No.	No.	No.	No.	No.
317,641	16,940	113,396	139,789	140	428
889,803	12,437		372,776	10,736	15,253
1,207,446	29,377	113,396	512,565	10,876	15,681
	317,641 889,803	317,641 16,940 889,805 12,437	No. No. No. No. 317,641 16,940 113,396 889,803 12,437 —	No. No. No. No. No. 317,641 16,940 113,396 139,789 889,805 12,437 — 372,776	No. No. No. No. No. No. No. 317,641 16,940 113,396 139,789 140 889,803 12,437 — 372,776 10,736

Note.—There were 11 Post Offices open in the Colony in 1900.

No. 18.—Number of Money Order Offices and Amount of Money Order Transactions between the Colony and Places Abroad during the Year 1900.

NUMBER OF MONEY ORDER	AMOUNT OF	Money Orders.
Offices.	Issued.	Paid.
	£.	£
1	30,439	(a) 27,765

(a) There were also Barbados Orders to the amount of £44 paid within the Colony during the year.

No. 19.—TOTAL RECEIPTS and EXPENDITURE (including cost of re-construction) of the BRIDGETOWN and St. Andrew Railway Company during the Year 1900, with Length of Line open for Traffic at the end of that Year.

LENGTH OF LINE OPEN FOR		Rece			
TRAFFIC AT THE END OF YEAR.	FFIC AT END OF Passenger Goods	Goods Traffic.	Other.	TOTAL.	Expenditure.
Miles. 23 j	£ 2,701	£ (a) 2,320	£ 34	£ 5,055	£ (b) 37,042

(a) Including receipts from a certain amount of haulage for re-construction.
 (b) Including cost of re-construction of waggons, extension of sidings, &c., now charged to Revenue instead of to Capital Account.

11541—1 T 8

No. 20.—AVERAGE PRICES of VARIOUS ARTICLES of USE or CONSUMPTION during the Year 1900.

			Art	CICLES.				AVERAGE PRICES
		•						£ s. d.
Wheaten Flour	r		•••		•••	per 1	Barrel of 196 Lbs.	1 4 0
Wheaten Bread	d		•••	•••		·	per Lb.	0 0 3
Horned Cattle		•••	•••	•••	•••	•••	Each	8l. to 12l.
Horses	•••	•••	•••	•••	•••	•••	*** 11	25l, to 35l,
Sheep			•••	•••	•••	•••	••• ,,	1 5 0
Swine			•••	•••	•••	•••	per 100 Lbs.	
Milk				•••	•••	•••	per Gallon	0 1 0
Butter, Fresh				•••	•••	•••	per Lb.	0 1 8
	Nativ	e)		•••	•••	•••	,	0 i o
Call	•••	•,	•••	•••	•••	•••	*** ",	0 1 2
Cheese			•••	•••	•••	•••	••• "	0 1 3
Beef	•••	•••	•••	•••	•••	•••	••• ,,	$ \begin{array}{c ccccccccccccccccccccccccccccccccccc$
Mutton	•••	•••	•••	•••		•••	••• ,,	0 0 10
Pork	•••	•••	•••	•••	•••	•••	*** ***	
Rice	•••	•••	•••	•••	•••	•••	•••	$\begin{array}{cccccccccccccccccccccccccccccccccccc$
Coffee	•••		•••	•••	•••	•••	••• ,,	0 1 0
Tea, Black	•••	•••	•••	•••		•••	***),	0 2 6
Sugar, Refined		•••	•••	•••		•••	*** ;;	0 0 4
Salt	•••	•••	•••	•••		•••	*** "	0 0 4
Wine	•••	•••	•••	•••			per Dozen	1 13 4
Brandy	•••	•••	•••	•••	•••	•••	per Gallon	1 13 4 0 16 8
Beer	•••	•••	•••	•••		•••	per Dozen Qts.	0 10 0
Tobacco	•••	•••	•••	•••	•••		per Lb.	0 3 6

No. 21.—Average Rates of Wages for various Descriptions of Labour during the Year 1900.

	DESCRIPTION OF LABOUR.										
Domestic Prædial							<i>p</i>	er Month per Day	£ s. d. 8s. 4d. to 2i, 0 0 10		
Trades: Masons Other			•••	•••		•••		"	0 2 6 2s. to 2s. 6d.		
Labourers (abl	e-bodie	d)	•••	•••	•••	•••	•••	"	10d. to 1s. 8d.		

No. 22.—Abstract of Meteorological Observations taken at Dodds Botanical Station (210 feet above sea-level) during the Year 1900.

		37					TEMPERATU	ORE OF THE A	AIR IN THE	HUMIDITY (Complete Satu-	
	Монтне.						Absolute Maximum.	Absolute Minimum.	Mean.	ration = 100).	RAINFALL.
							Deg. Fah.	Deg. Fah.	Deg. Fah.	Per cent.	Inches.
January	• • •	•••		•••	•••	•••	85.0	69.0	78.7	69.7	1.87
February	•••	•••		•••	•••	•••	84.3	70.0	78.0	69.8	1.53
March	•••	•••			•••	•••	85.6	69.4	78.5	67.5	3.02
April	•••	•••	•••	•••			36.7	69.3	80.1	67.9	1.91
May	•••	•••		•••	•••		87.0	73.0	81.2	69.6	5.78
June	•••	• • • •		•••	•••	•••	86.2	73.5	81.1	74.3	2.48
July	•••	•••			•••	•••	86.3	73.8	81.0	76.6	6.68
August	•••	•••				•••	87.5	73.5	82.0	73.5	8.57
September	•••	•••		•••	•••	•••	87.6	74.0	82.8	71.9	6.71
October	•••			•••	•••	•••	87.3	74.2	82.0	75.2	5.14
November	•••			•••	•••	•••	87.5	73.6	82.1	69.7	2.66
December	•••	•••	•••	•••	•••	•••	87.0	72.2	82.0	72.4	1.84
		For	тне	YEAR	•••		87.6	69.0	80.8	71.5	48.19

WEST INDIES: -- GRENADA.

No. 1.—AREA, and POPULATION of EACH SEX according to the Census taken in each of the Years 1891 and 1901.

Varing	A		POPULATION.					
YEARS.	AREA.	Males.	Females.	TOTAL.				
	Square Miles.							
1891 (5th April)) 1	25,535	27,674	53,209				
1901 (7th April)	133	29,986	33,452	63,438				

Note.—Area and Population of the Island of Carriacou and other Dependencies are included in the above figures.

No. 2.—NUMBER of BIRTHS, DEATHS, and MARRIAGES during the Year 1900.

BIRTHS. 2,656	DEATHS.	Marriages.
2,656	1,231	344

No. 3.—Number of Government and State-Aided Schools and of Scholars on the Registers and in Average Attendance, and Amount of School Fees and Government Contributions, during the Year 1900.

	Number of	SCHOLAR	s on the	REGISTER.		Amount of		
DESCRIPTION OF SCHOOLS.	OF Schools.	Males.	Females.	TOTAL.	AVERAGE ATTENDANCE.	School Fees.	Government Contributions.	
Government	9	1,073	957	2,030	1,098	£ 124	£ 1,269	
State-aided: Anglican Roman Catholic Wesleyan Church of Scotland	7 18 4 2	946 2,336 502 125	811 2,525 350 106	1,757 4,861 852 231	935 2,153 443 115	106 114 47 6	941 2,091 531 116	
TOTAL	40	4,982	4,749	9,731	4,744	397	(a) 5,007	

(a) Inclusive of £59 described as Miscellaneous Revenue.

No. 4.—Number of Persons Apprehended or Summoned, Convicted, and Acquitted during the Year 1900.

NUMBER OF PERSO	NS AP	PREHE	NDED	or Summon		1,804			
						NUMBER OF			
	_			For Prædial Larceny.	For other Offences against Property.	For Offences against the Person,	For other Offences.	TOTAL.	PERSONS ACQUITTED OR DISCHARGED
In Inferior Courts	•••			71	108	282	501	962	802
In Superior Courts	•••	•••		_	14	8	2	24	22

No. 5.—Total Gross Amount of Public Revenue and Expenditure in each of the Years 1898, 1899, and 1900.

					!	1898.	1899.	1900,	
				•		£	£	£	
Rev	ENUE	•••	•••		•••	62,875	68,757	70,363	
Exp	ENDITURE	•••	•••	•••	•••	57,612	59,359	62,718	
					j			•	

Note.—The figures given in this table are exclusive of loans raised and repaid, and of expenditure from loans on Public Works, but are inclusive of sums paid to the Sinking Funds.

No. 6.—Gross Amount of the various Branches of the Public Revenue and Expenditure during the Year 1900.

BRANCHES OF REVENUE.	GROSS AMOUNT.	BRANCHES OF EXPENDITURE.	GROSS AMOUNT.
Customs :	£	Governor and Legislature	£ 2,135
Import Duties		Colonial Secretary	1,897
Export ,,	36,584	Treasury, Customs, and Post Office	5,763
Other Receipts		Administration of Justice	5,367
Licenses, Excise, &c	26,497	Police and Excise	5,017
Fees of Office, &c	1,369	Gaols	1,083
Rents	435	Ecclesiastical	486
Post Office	1,089	Education	6,268
Telephone	1,150	Charitable Allowances	511
Sale of Stamp to commemorate the 4th Centenary of the discovery of	18	Medical	7,444
the Island	10	Audit	493
Land Sales	1,329	Telephone	1,245
Interest and Dividends on Loans and Investments	950	Public Works:	
a	700	Departmental Expenses	792
	242	Recurrent	8,323
Miscellaneous	242	Extraordinary	3,169
		Pensions	· 1,500
		Interest and Sinking Fund of Debt	6,429
		Agricultural	932
		Miscellaneous	3,864
TOTAL	70,363	Total	62,718
		Repayment of Loans from Sinking Fund }	100
		Expenditure on Public Works and } Roads charged to Loans }	49

No. 7.—TOTAL AMOUNT of PUBLIC DEBT outstanding at the end of the Year 1900, with the RATES of INTEREST PAYABLE thereon.

					RA	ATES O	AMOUNT OF DEBT OUTSTANDING.							
	4 ½	per	cent.				•••				•••		£ 3,900	
i dinama	4	,	,,	•••	•••	•••	•••	•••	•••		•••		123,670	
					То	TAL	•••	•••	···	•			127,570	

Note.—Exclusive of a guaranteed loan of £1,000, repayable in March, 1903. The general revenue is primarily chargeable with the repayment of the debt of £127.570, but the Local Authorities are responsible for £26,205 of the amount.

No. 8.—Number and Tonnage of British and Foreign Vessels Entered and Cleared in each of the Years 1898, 1899, and 1900.

				ENTI	ERED.			CLEARED.							
YEA	RS.	Brit	гівн.	For	EIGN.	To	ral.	Bri	rish.	For	EIGN.	TOTAL.			
		Vessels. Tons.		Vessels.	Tons.	Vessels. Tons.		Vessels.	Tons.	Vessels.	Tons.	Vessels.	Tons.		
1898		 471	209,455	21	6,737	492	216,192	476	211,552	21	6,454	497	218,006		
1899	•••	 490	195,074	63	37,363	553	232,437	496	194,358	63	37,253	559	231,611		
1900		 569	216,890 32 6,009		601	222,899	561	210,983	32	5,127	593	216,110			

No. 9.—Number and Tonnage of Sailing and Steam Vessels of each Nation Entered and Cleared during the Year 1900.

			ENT	ERED.			CLEARED.							
NATIONALITY OF VESSELS.	SAII	Sailing.		EAM,	TOTAL.		SAILING.		STI	EAM.	TOTAL.			
	Vessels.	Tons.	Vessels.	Tons.	Vessels.	Tons.	Vessels.	Tons.	Vessels.	Tons.	Vessels.	Tons.		
British :				<u> </u>	ii	i						İ		
United Kingdom	-	_	154	206,405	154	206,405	-	_	150	200,255	150	200,255		
Colonial	415	10,485	_	-	415	10,485	411	10,728	-	-	411	10,728		
Norwegian	1	352	4	3,600	5	3,952	1	352	3	2,700	4	3,052		
American (U.S.)	2	436	_	· _	2	436	. 2	436	-		2	436		
Other	24	1,017	1	604	25	1,621	25	1,035	1	604	26	1,639		
TOTAL	442	12,290	159	210,609	601	222,899	439	12,551	154	203,559	593	216,110		

No. 10.—Number and Tonnage of British and Foreign Vessels Entered and Cleared from and to each Country, with Cargoes and in Ballast, during the Year 1900.

Countries		With C	ARGOES.			In Ba	LLAST.		With (Cargoes	and in B	AND IN BALLAST.		
FROM AND TO WHICH ENTERED AND	BRI	гівн.	Fori	EIGN.	BRIT	rish.	For	eign.	Brit	rish.	Fori	EIGN.		
CLEARED.	Vessels.	Tons.	Vessels.	Tons.	Vessels.	Tons.	Vessels.	Tons.	Vessels.	Tons.	Vessels.	Tons.		
						ENTI	ERED.							
United Kingdom	57	78,823	1	352	_	-	_	_	57	78,823	1	352		
British Possessions: North America	10	7,932	2	436		_			10	7,932	2	436		
West Indies	382	23,783	4	177	85	78,083	7	2,645	467	101,866	11	2,832		
United States	22	27,663	2	1,800	_		`		22	27,663	2	1,800		
Foreign West Indies	12	458	5	132	!		_	_	12	458	5	132		
Other Foreign (Countries	1	148	5	252	-	_	6	215	1	148	11	467		
Totals of British) And of Foreign (484	138,807	19	3,149	85	78,083	13	2,860	569	216,890	32	6,009		
$ ext{ToTAL} \left\{egin{array}{l} ext{Vessels} \ ext{Tons} \end{array} ight.$		141	50 3 ,956			80,	98 943			222	601 22,899			
					'	CLEARED.								
United Kingdom	48	65,341	_		_	_	_		48	65,341	-	_		
British Possessions: North America	2	2,352	_	_	_	_ ;	_		2	2,352	_	_		
West Indies	338	18,067	2	79	135	94,572	7	1,672	473	112,639	9	1,751		
United States	18	26,883	2	1,800	4	1,038	2	436	22	27,921	4 #	2,236		
Foreign West Indies	6	223	6	404	9	949	5	179	15	1,172	11	583		
Other Foreign (Countries	-	-	6	94	1	1,558	2	463	1	1,558	8	557		
TOTALS OF BRITISH { AND OF FOREIGN }	412	112,866	16	2,377	149	98,117	16	2,750	561	210,983	32	5,127		
$ ext{Total.} \left\{egin{array}{c} ext{Vessels} \ ext{Tons} \end{array} ight.$		115	428 ,243			100	165 0,867		598 216,110					

No. 11.—Number and Tonnage of Vessels Entered and Cleared at each Port, with Cargoes and in Ballast, during the Year 1900.

				ENTE	RED.			CLEARED.									
Ports.		With C	ARGOES.	In Ba	LLAST.	Тот	TAL.	With C	ARGOES.	In Ba	LLAST.	7.01	AL.				
		Vessels.	Tons.	Vessels.	'Tons.	Vessels.	Tons.	Vessels.	Tons.	Vessels.	Tons.	Vessels.	Tons.				
Grenville		59	2,154	_	_	59	2,154	32	611	9	470	41	1,031				
Hillsbro'		111	1,505	10	174	121	1,679	148	2,800	47	555	195	3,355				
St. George	•••	888	138,297	88	80,769	421	219,066	248	111,832	109	99,842	357	211,674				
TOTAL	•••	503	141,956	98	80,943	601	222,899	428	115,243	165	100,867	593	216,110				

No. 12.—TOTAL VALUE of the IMPORTS and EXPORTS of MERCHANDISE and of BULLION and SPECIE in each of the Years 1898, 1899, and 1900.

					Imports.			Extorts.	
		YEARS	•	Merchandise.	Bullion and Specie.	TOTAL.	Merchandise,	Bullion and Specie.	TOTAL.
1898	•••			 £ 198,523	£ 3,060	£ 201,583	£ 257,202	£ 72	£ 257,274
1899				 223,829	-	223,829	266,813	925	267,738
1900		•••	•••	 232,096	_	232,096	311,281	400	311,681

Note.—The value of the imports is inclusive of an estimated amount for freight, insurance, and value of the packages, and the value of the exports of an estimated amount for packages only.

No. 13.—TOTAL VALUE of IMPORTS and EXPORTS (including BULLION and SPECIE) from and to EACH COUNTRY, distinguishing the EXPORTS of DOMESTIC and other PRODUCE, during the Year 1900.

									Exports.	
	C	OUNT	RIES.				Imports.	Produce of Grenada,	Produce of other Countries.	TOTAL.
United Kingdo	m	•••	•••				£ 105,592	£ 258,975	£ 104	£ 259,079
British Possess North Ame St. Vincent Barbados Trinidad ar Other	rica id Tob	•••	 	 Posse	 ssions		7,946 986 28,598 18,862 1,236	282 119 884 1,619 88	719 396 1,284 8	282 838 1,280 2,903 96
France	•••	•••	•••		•••	•••	1,288	14,140		14,140
United States		•••	•••			•••	66,572	31,799	76	31,875
Venezuela			•••				372	28	734	762
Other Foreign	Count	ries	•••	•••	•••	•••	1,337	133	293	426
Тота	L	•••	•••	•••	•••	•••	(a) 232,789	308,067	3,614	311,681

Note.—See note to the previous table.

(a) Includes Bank Notes to the value of £693 imported from the "British West Indies."

.....

No. 14.—QUANTITIES and VALUE of PRINCIPAL ARTICLES IMPORTED from VARIOUS COUNTRIES during the Year 1900.

ARTICLES, AND COUNTRIES WHENCE IMPORTED.	Quantities.	Value.	ARTICLES, AND COUNTRIES WHENCE IMPORTED.	Quantities.	Value.
Beer and Ale in Wood and Bottle: United Kingdom British West Indies Other Countries Total	Doz. Botts. Galls. 1,014 494 3,797 255 — 5,066 2,438	£ 456 1,766 99 2,311	Butter, Butterine, and Oleomargarine: United Kingdom British West Indies United States Other Countries	. <i>Lbs.</i> 14,065 82,374 91,800	£ 976 1,714 1,836 109
Bread of all kinds: United States Other Countries Total	224,621 27,406 252,027	1,686 259 1,945	Cement: United Kingdom British West Indies Total	Barrels. 4,130 9 4,139	1,546 8 1,554

QUANTITIES and VALUE of PRINCIPAL ARTICLES IMPORTED from VARIOUS COUNTRIES during the Year 1900—continued.

ARTICLES, AND COUNTRIES WHENCE IMPORTED.	Quantities.	Value.	ARTICLES, AND COUNTRIES WHENCE IMPORTED.	Quantities.	Value.
Cheese: United States Other Countries	=	£ 747 230	Hardware: United Kingdom Other Countries	=	£ 3,325 765
Total	_	977	Total		4,090
Coal: United Kingdom Other Countries	<u>-</u>	1,058 334	Lard: United States Other Countries	<i>Lbs.</i> 99,376 14,027	1,566 276
Total	_	1,392	Total	113,403	1,842
Earthen and Glassware (except Bottles): United Kingdom British West Indies Other Countries Total		1,979 1,302 295 3,576	Leather Manufactures (including Boots and Shoes): United Kingdom Other Countries Total	-	5,957 558 6,515
Flour, Wheaten: British West Indies Foreign West Indies United States Total	Barrels. 4,197 3 25,837 30,037	4,336 3 24,161 28,500	Machinery: United Kingdom British West Indies United States Total		1,217 16 623 1,856
Fish, Dried or Preserved: United Kingdom British West Indies United States Other Countries Total	Lbs. 6,560 837,691 302,215 161,603	232 7,866 2,465 1,235	Manure: United Kingdom Foreign West Indies United States Other Countries Total	-	700 673 225 396 1,994
Furniture: United Kingdom British West Indies United States Other Countries	= = =	807 616 218 3	Meal: United States Other Countries Total	240,809 65,941 306,750	862 352 1,214
Total Grain and Pulse:		1,644	Meat: United Kingdom British West Indies United States Other Countries	<i>Lbs.</i> 12,227 112,933 513,779 70	542 1,451 7,590
Oats: United States Other Countries	Bushels. 17,423 4,957	2,037 802	Total	639,009	9,584
Total	22,880	2,839	Medicinal Extracts and Preparations: United Kingdom Other Countries	=	1,648 570
Rice: United Kingdom British West Indies United States	280,442	3,343 1,604 2	Total	_	2,218
United States Total		4,949	Molasses : British West Indies Foreign West Indies	Gallons. 18,656 184	1,056 20
Other (including Dried Pease, Fran and Pollard) United Kingdom British West Indies	:\	55 956	Total	19.940	1,076
United States		1,923	Oils: Petroleum: United States	Gallons. 88,315	3,423

Quantities and Value of Principal Articles Imported from various Countries during the Year 1900—continued.

ARTIOLES, AND COUNTRIES WHENCE IMPORTED.	Quantities.	Value.	ARTICLES, AND COUNTRIES WHENCE IMPORTED.	Quantities.	Value.
Oils—cont. Olire: United Kingdom British West Indies Other Countries Total	Gallons. 3,884 3,030 2,110 9,024	£ 578 574 506	Textile Manufactures (including Apparel): United Kingdom British West Indies Other Countries Total	=	£ 50,259 3,740 898 54,897
Paper and Stationery: United Kingdom Other Countries Total		1,342 404 1,746	Tobacco (other than Cigars and Cigarettes): United Kingdom British West Indies United States Total	Lbs. 7,072 8,695 69,815	1,053 170 1,344 2,567
Soap: United Kingdom British West Indies United States Other Countries Total	208,721 93,989 30	1,284 1,670 632 2 3,588	Cigars and Cigarettes: United Kingdom British West Indies Other Countries Total	Lbs. 546 270 116 932	204 194 36 434
Spirits of all kinds (in cluding Liqueurs and Sweetened Spirits): United Kingdom British West Indies Other Countries	<u> </u>	4,406 1,190 249	Wine: United Kingdom British West Indies Other Countries Total Wood and Timber:		1,075 636 518 2,229
Total Sugar : United Kingdom British West Indies	Lhs. 23,609	5,845 207 6,222	Timber Sawn and Hewn, and Shingles: British West Indies United States Other Countries Total	<u>-</u> -	1,147 5,392 6,102 12,641
British West Indies United States	229,981	9,617	TOTAL VALUE OF PRIN- CIPAL AND OTHER ARTICLES IMPORTED (a)	£23	2,096

⁽a) See note to Table No. 12.

No. 15.—QUANTITIES and VALUE of PRINCIPAL ARTICLES of DOMESTIC PRODUCE EXPORTED to VARIOUS COUNTRIES during the Year 1900.

ARTICLES, AND COUNTRIES TO WHICH EXPORTED.	Quantities.	Value.	ARTICLES, AND COUNTRIES TO WHICH EXPORTED.	Quantities.	Value.
Cocoa : United Kingdom British West Indies France United States	Cwts. 83,061 22 4,390 6,896	£ 233,405 10 14,140 22,376	Spices: United Kingdom United States Other Countries	Crots. 4,890 1,675 122	£ 20,458 9,297 398
Total	94,369	269,931	Total	6,687	30,153
Cotton, Raw: United Kingdom	Cwts, 2,628	3,352	TOTAL VALUE OF PRINCIPAL AND OTHER ARTICLES OF DOMESTIC PRODUCE EXPORTED (a)	£308	3,067

⁽a) See note to Table No. 12.

No. 16.—RATES and AMOUNT of CUSTOMS DUTIES LEVIED on the PRINCIPAL DUTIABLE ARTICLES IMPORTED, and on all DUTIABLE ARTICLES EXPORTED, during the Year 1900.

		D	UTIABL	e Art	CIOLES.	•		RATES OF DUTY LEVIED DURING THE YEAR 1900.	Amount Received.
			Impor	T Du	ries.				£
Bread of all k	inds	•••	•••	•••	•••	•••	per 100 Lbs.	£ s. d. 0 2 0	252
Butter, includ	ing Ol	eoma	rgarine	, &c.	•••	•••	per Lb.	Butter. 1d.; Other, 1d.	445
Candles	•••	•••	•••	•••	•••	•••	per 100 Lbs.	Tallow, 5s.; Other, 16s. 8d.	195
Fish, Dried or	Preser	rved	•••	•••	•••	•••	••• "	0 1 0	654
Flour, Wheat		•••	•••	•••	•••	•••	per Barrel	0 7 0	6,007
Grain and Pul Rice	se :					•••	per 100 Lbs.	0 2 0	1,015
Other	•••		•••	•••	•••	•••		(Barley, 6d, per 100 lbs.; /	765
Lard	•••		•••	•••	•••			Other, 6d. per Bushel.	473
	•••	•••	•••	•••	•••	•••	•		289
Matches	•••	•••	•••	•••	•••	-	er Gross of Boxes	Large, 2s.; Small, 1s. 0 2 0	307
Meal			•••	•••	•••	•••	per 100 Lbs.	į į	
Ment, Dried or	Prese	rved	•••	•••	•••	•••	••• ,,	0 5 0	1,598
Oil, Petroleum	ر						per Gall.	0 0 21	920
" Cotton-se	ed, O	live,	Lard,	and ot	her ki	nds us	sed }	0 1 0	915
Soap		•••	•••	••	•••	•••	per 100 Lbs.	0_2 0	473
Spirits	•••	•••	•••	•••	•••	•••	per Proof Gall.	Gin or Rum, 5s.; Other 6s.	5,026
" Liqueu	rs, &c.	•••	•••	•••	•••	•••	per Liquid Gall.	050	
Sugar		•••		•••			per 100 Lhs.	Refined, 5s.;	2,412
Textile Manuf	acture	of	all kind	ls, incl	uding	Weari	ng } ud ral.	Muscovado, $4s. 2d.$	3,308
Apparel	•••	•••	•••	•••	ັ	•••	- } ua rat.	i .	5,500
Tobacco, Ciga	s, and	Ciga	rettes	٠	•••	•••	per Lb.	Tobacco, 9d.; Long Cigars, 1s.; other Cigars, 5s.; Cigarettes, 4s.	3,403
Wines	•••	•••	•••	•••	•••	•••	ad val.	25°/ _o	468
Wood and Tin								0.10	1 110
Lumber	•••	•••	•••	•••	•••	•••	per M. Feet	0 10 0	1,115
Shingles	•••	•••	•••	•••	•••	•••	per 1,000	0 3 0	246
Amount of "	Additio	nal I	Outy"	•••	•••	•••			(a) 186
т	OTAL .	Амот	INT OF	Імро	RT DU	TY RE	CEIVED ON PRIN	CIPAL AND OTHER ARTICLES	34,220
			Export	יינות יי	TPS				
Domestic Proc Cocoa Cotton		•••	 			•••	per Cwt.	0 0 5 0 4	Wat ated 3
Cotton Se Logwood Spices	ed	•••	•••	•••	•••	•••	,,	0 0 2 0 0 2 0 1 0	Not stated.

⁽a) Received on account of the previous year. The additional charge of $10^{\circ}/_{\circ}$ on the rates leviable on articles imported was abolished at the end of 1899.

No. 17.—Amount Deposited in and Withdrawn from the Government Savings Bank during the Year 1900, with the Number of Depositors and Amount standing to their Credit at the end of that Year.

	Amount.						
NUMBER OF DEPOSITORS AT END OF YEAR,	Deposited (including interest).	Withdrawn.	Standing to Credit of Depositors at end of Year, including Interest Credited.				
1,387	£ 9,379	£ 9,136	£ 11,169				

WEST INDIES:-GRENADA.

No. 18.—NUMBER of LETTERS, &c., dealt with during the Year 1900.

	LETTERS AND POST CARDS.	Newspapers, Samples, Book Packets, and CIRCULARS.	Parcels.
Internal	106,038	11,349	425
External (from and to Places Abroad)	181,983	64,819	2,926
TOTAL	288,021	76,168	3,351

Note.—There were 12 Post Offices open in the Colony in 1900.

No. 19.—NUMBER of MONEY ORDER OFFICES and AMOUNT of MONEY ORDERS ISSUED and PAID during the Year 1900.

Number of Money Order	AMOUNT OF MO	NEY ORDERS.
Offices.	Issued.	Paid.
	£	£
7	13,566	2,245

No. 20.—AVERAGE PRICES of VARIOUS ARTICLES of USE or CONSUMPTION during the Year 1900.

		A	RTICL	es.			Avera	св Р	RICES.
Beef					•••	per Lb.	£ 0	<i>s</i> . 0	d. 7
Beer	•••	•••	•••	•••	•••	per Pint	0	0	6
Bread,	Wheaten		•••	•••	•••	per Lb.	0	0	4
Butter	, Fresh	•••		•••	•••	,,	0	2	0
,,	Salt	•••	•••		•••	,,	0	1	6
,,,	Margar	ine	•••	•••	•••	,,	0	1	6
Cheese		•••	•••		•••	.,	0	1	6
Coffee	•••		•••	•••	•••	,,	o	1	4
Flour,	Wheaten	•••	•••	per	Barre	l of 196 Lbs.	1	5	0
Live S	took : Goats Horses Horned (Sheep Swine	 Cattle	•••		•••	Each		9 l. to 4 l. to 8 0 4	
Milk		•••	•••		per (Quart Bottle	0	0	3
Mutto	n	•••	•••	•••		per Lb.	0	0	9
Pork	•••			•••		,,	0	0	6
Rice		• •••	•••	•••		,,	0	0	2
Salt		•••	•••		•••	**	0	0	1
Spirit	s, Brandy	(three	star)	•••	•••	per Bottle	0	4	2
Sugar	•••	•••	•••	•••	•••	per Lb.	White, 4d.;	Musc	ovado, $2 \frac{1}{2} d$.
Tea		•••	•••	•••	•••	33	0	2	6
Tobac	co	•••	•••	•••	•••	1)	0	1	6
Wine,	Sherry a	nd Port	·	•••	•••	per Bottle	0	3	6

House of Commons Parliamentary Papers Online. Copyright (c) 2005 ProQuest Information and Learning Company. All rights reserved.

No. 21.—Average Rates of Wages for various Descriptions of Labour during the Year 1900.

	Dm	BORIPT	ions (OF LAB	OUR.		RATES OF WAGES.
Domestic				•••	1	per Annum {	Men, 12l. to 30l.; Women, 4l. 16s. to 15l.
Prædial	•••	•••	•••		•••	per Day	Men, 1s.; Women, 10d.
Trades		•••	•••	•••	···	,,	2s. 6d. to 4s.

No. 22.—ABSTRACT of METEOROLOGICAL OBSERVATIONS taken at RICHMOND HILL (506 feet above sea-level) during the Year 1900.

		To seeme	•				E OF THE AIR SHADE.	Mean	Rainfall.
	D	Ionth	5.			Absolute Maximum.	Absolute Minimum.	HUMIDITY.	CAINFALL.
January		•••				Deg. Fah. 85.0	Deg. Fah. 70.6	Per Cent. 78·3	Inches. 3.58
February	•••			•••		86.0	69-2	74.6	4.31
March	•••	•••				86.4	70.2	69.8	1.94
April	•••	•••	•••	•••		87.0	70.0	73.4	2.38
May			•••			87.0	70.8	71.2	7.51
June		•••				83.2	66.0	78·0	6.90
July			•••			85.8	67.0	80.2	8.81
August	•••	•••	•••			88.0	72.0	77.0	7.40
September	•••	•••	•••	•••		91.0	72.0	76∙0	4.79
October	•••	•••	•••		[91.5	70.0	78.2	5.23
November						88.0	72.0	77.0	4-44
December			•••	•••		87·0	71.0	69.8	6.16
1	ов т	не Үе	AB			91.5	66.0	74-4	63.45

WEST INDIES:-LEEWARD ISLANDS.

No. 1.—AREA, and POPULATION (of EACH SEX) of the SEVERAL ISLANDS forming the COLONY of the LEEWARD ISLANDS, according to the CENSUS taken in each of the Years 1881 and 1891.

						Popul	ATION.		
Islands			AREA		1881.			1891.	
				Males.	Females.	TOTAL.	Males.	Females.	TOTAL.
			Square Miles.						
Antigua			108	15,879	18,442	34,321	16,900	19,219	36,119
Barbuda			62	268	375	643	224	356	580
St. Christopher	•••		65	13,707	15,430	29,137	14,410	16,466	30,876
Nevis			50	5,436	6,428	11,864	5,945	7,142	13,087
Anguilla			35	1,452	1,767	3,219	1,653	2,046	3,699
Montserrat			32	4,639	5,444	10,083	5,331	6,431	11,762
Redonda		•••	1 2	—(a)	—(a)	—(a)	118	2	120
Dominica	•••		291	12,867	15,344	28,211	12,059	14,782	26,841
Virgin Islands	•••		57	2,583	2,704	5,287	2,140	2,499	4,639
TOTAL			700}	56,831	65,934	122,765	58,780	68,943	127,723

(a) Not stated.

No. 2.—Total Population (by Colour) of the Several Islands forming the Colony of the Leeward Islands, according to the Census taken in each of the Years 1881 and 1891.

						Popul	ATION.		
Is	BLAND	8.			1881.			1891.	
				White.	Coloured.	TOTAL.	White.	Coloured.	TOTAL
Antigua				 1,791	32,530	34,321	1,830	34,289	36,119
Barbuda		•••		 4	639	643	3	577	580
St. Kitts		•••		 2,199	26,938	29,137	2,343	28,533	30,876
Nevis		·		 209	11,655	11,864	182	12,905	13,087
Anguilla		•••		 202	3,017	3,219	123	3,576	3,699
Montserrat		•••		 241	9,842	10,083	204	11,558	11,762
Redonda		•••		 (a)	(a)	—(a)	18	102	120
Dominica		•••	•••	 361	27,850	28,211	335	26,506	26,841
Virgin Islands				 52	5,235	5,287	32	4,607	4,639
Тота	L			 5,059	117,706	122,765	5,070	122,653	127,723

(a) Not stated.

No. 3.—Number of Births and Deaths of each Sex and number of Marriages in each Presidency during the Year 1900.

7		BIRTHS.			DEATHS.		Marriages.
Presidency.	Males.	Females.	TOTAL.	Males.	Females.	TOTAL.	(a)
Antigua (including Barbuda)	663	625	1,288	619	671	1,290	108
St. Christopher - Nevis (including) Anguilla)	94 (936	1,880	635	6 55	1,290	200
Montserrat (excluding Redonda)	222	202	424	86	102	188	33
Dominica	512	429	941	356	408	764	86
Virgin Islands	79	94	173	43	62	105	11

⁽a) It is stated in the original returns that "in some parishes marriages are seldom registered, as the law is defective, and there are no means of enforcing registration."

No. 4.—Number of Government and State-Aided, and Private Primary Schools and of Scholars on the Rolls, with the Average number of Scholars in Daily Attendance in each Presidency during the Year 1900.

7	Number	Number of	SCHOLARS ON	THE ROLLS.	Average Number in
Presidency.	OF SCHOOLS.	Males.	Females.	Total.	DAILY ATTENDANCE.
Antigua (including Barbuda); Government and State-aided Private	28	2,819	2,526	5,345	2,324
	Not stated.	275	275	(a) 550	350
St. Christopher - Nevis (including Anguilla): Government and State-aided Private	48	4,536	4,229	8,765	3,618
	Not stated.	500	500	(a) 1,000	700
Montserrat: Government and State-aided Private	12	1,724	1,583	3,307	1,433
	Not stated.	100	100	(a) 200	150
Dominica: Government and State-aided Private	21	2,302	2,412	4,714	1,828
	Not stated.	225	225	(a) 450	300
Virgin Islands: Government and State-aided Priva'	4	236	257	493	206
	Not stated.	75	75	(a) 150	100

Note.—In addition to the above there were, in Antigua, 1 training college with 11 scholars, 2 secondary schools with 75 scholars, and 1 industrial training school with 105 scholars on the rolls. There was also a secondary school in Dominica, but the number of scholars on the roll cannot be stated.

(a) Approximate figures.

No. 5.—Number of Persons Apprehended or Summoned, Convicted, and Acquitted (in the whole of the Colony) during the Year 1900.

Number of Per	sons	Appre	HEND	ED OR SUMMO	ONED				12,962
					NUMBER (of Persons C	ONVICTED		NUMBER OF
	-			For Prædial Larceny.	For other Offences against Property.	For Offences against the Person.	For other Offences.	Total.	PERSONS ACQUITTED OR DISCHARGED.
In Inferior Courts In Superior Courts		•••		878 12	606 43	1,436 23	4, 151 6	7,071 84	5,744 (a) 44

⁽a) Excluding one person who died while awaiting trial.

No. 6.—TOTAL AMOUNT of PUBLIC REVENUE and EXPENDITURE in each PRESIDENCY in each of the Years 1898, 1899, and 1900.

D				Rı	EVENUE. (a) (0)	Ex	Penditure.	(b)
PRESIDEN	cy.		ĺ	1898.	1899.	1900.	1898.	1899.	1900.
Antigua		•••		£ 39,663	£ 42,822	£ 42,652	£ 53,114	£ 51,959	£ 49,435
St. Christopher-Nevis				40,430	42,809	39,904	44,659	46,283	43,964
Dominica		•••		24,569	26,156	28,113	24,648	25,083	26,780
Montserrat	•••	•••		6,199	6,790	6,664	11,936	16,608	9,597
Virgin Islands		•••		1,715	2,984	2,117	1,784	2,220	2,197

⁽c) Exclusive of Imperial, &c., Grants-in-aid, viz.:—

PRESIDENCY.	1898.	1899.	1900.
St. Christopher-Nevis Dominica Montserrat Vicinia Jalanda	31,094 26,500 2,373 9,588 2,250	£ 13,835 7,330 1,400 17,785	13,828 0,522 1,525 11,730 500

No. 7.—GROSS AMOUNT of the VARIOUS BRANCHES of PUBLIC REVENUE and EXPENDITURE in the PRESIDENCY of ANTIGUA during the Year 1900.

BRANCHES OF REVENUE.	GROSS AMOUNT.	Branches of Expenditure.	Gross Amount.
Customs: Import Duties	23,082 1,636 1,124 2,045 562 798 372 612 250 8,019 1,487 960 145 281 418 1,795 327 638 1,915 47 1,294	Treasury and Customs	£ 1,628 1,269 3,555 1,913 6,161 3,776 9,346 105 1,712 228 5,896 3,541 338 1,094 7,154 1,724
TOTAL	42,652	TOTAL	49,485
Imperial Grants: In aid of Revenue Botanical Department Hurricane Relief	12,000 700 1,128	From Imperial Grants: Botanical Department Hurricane Relief	915 128

 ⁽a) Exclusive of Loans raised.
 (b) Exclusive of Loans repaid and of Expenditure from Imperial Grants and from Loans on Public Works, but inclusive of sums paid to Sinking Funds.

No. 8 .- TOTAL AMOUNT of PUBLIC DEBT in the PRESIDENCY of ANTIGUA, outstanding at the end of the Year 1900, with the RATES of INTEREST PAYABLE thereon.

	RA	AMOUNT OF DEBT OUTSTANDING.						
6 per cent.	•••					•••		£ 5,171
5 "	•••	•••	•••	•••	•••	•••		5,000
4½ "	•••	•••	•••		•••	•••		1,000
4 "	•••	•••	•••		•••	•••	•••	120,200
- (a) .	•••		•••	•••	•••	•••	•••	5,700
Тота	VI.	•••		•••		•••	•••	187,071

No. 9.—Gross Amount of the various Branches of the Public Revenue and Expenditure in the Presidency of St. Christopher-Nevis during the Year 1900.

BRANCHES OF REVENUE.	GROSS AMOUNT.	Branches of Expenditure.	GROSS AMOUNT.
Customs: Import Duties	£ 21,381	Administrator	£ 929
Export ,,	1,791	Treasury and Customs	1,966
Import Tonnage and Package Dues	1,146	Port and Marine	172
Pier and Jetty Dues	1,757	Administration of Justice	2,497
Excise Duty on Rum	3,282	Federal Contribution	3,743
House and Land Taxes	4,071	Police and Gaols	4,155
Licences—Liquor and Still	1,381	Medical Services, Hospitals, and Charitable Institution	8,029
" Other	795	Education	2,232
Stamp Duties	285	Ecclesiastical	256
Fines, Fees of Court and Office (including Treasury Fees), and Forfeitures		Board of Health	1,990
Post Office, Telegraphs and Telephones	1,516	Registration and Vaccination	515
Rents-Lands and Warehouses	181	Public Works	6,668
Market Fees and Rents	124	Military	908
Water Rates	647	Post Office, Telegraphs, and Telephones	2,683
Agricultural Fees '	298	Charge on account of Public Debt	8,840
Parochial Rates	165	Pensions	2,356
Miscellaneous	235	Miscellaneous	1,025
TOTAL	39,904	TOTAL	43,964
Imperial Grants: In aid of Revenue	4,460	From Imperial Grants: Botanical Department	1,866
Botanical Department	1,100	Hurricane Relief	4,328
Hurricane Relief	3,962		

Note.—The amount standing to the credit of the Sinking Fund was £21,769 at the end of 1900.

(a) The amount was borrowed from the Savings Bank. Instead of paying a fixed rate of interest, the Treasury defrays the net expenses of the Savings Bank and the balance of interest due to depositors.

No. 10.—Total Amount of Public Debt in the Presidency of St. Christopher-Nevis, outstanding at the end of the Year 1900, with the Rates of Interest Payable thereon.

		RAT	res of	Inte	REST.				Amount of Debt outstanding.
	5 per cent.			•••					£ 3,900
,	41, "					•••	•••	•••	16,850
!	4	•••	•••		•••				53,200
!	Total	•••		•••	•••	•••	•••		73,950

Note.—The amounts outstanding at the various rates of interest have been subject to some revision since the publication of the previous Colonial Volume.

The amount standing to the credit of the Sinking Fund was £6,991 at the end of 1900.

No. 11.—Gross Amount of the various Branches of Public Revenue and Expenditure in the Presidency of Dominica during the Year 1900.

Branches of Revenue.	GROSS AMOUNT.	BRANCHES OF EXPENDITURE.	GROSS AMOUNT.
Customs: Import Duties	£ 13,425	Administrator	.€ 826
Export "	1,737	Treasury and Customs	2,328
Tonnage, Package, and Harbour Dues	722	Administration of Justice	1,643
Pier and Jetty Dues, including Buoy	1,353	Federal Contribution	2,102
Excise Duty on Rum	3,410	Police and Goals	2,623
Income Tax	472	Medical Services, Hospitals, and (Charitable Institutions	3,608
House and Land Taxes	680	Education	3,052
Road Tax	1,512	Board of Health	350
Licences, Liquor and Still	678	Registration and Vaccination	47
., Other	813	Public Works	3,849
Stamp Duties	214	Post Office, (including Telegraph)	1,425
Fees of Office and Court (including Treasury Fees)	598	Charge on account of Public Debt	3,885
Fines and Forfeitures	486	Pensions	378
Post Office	653	Miscellaneous	664
Water Tax and Rates	237		
Botanical Station Receipts	123		
Roseau Town Board Contribution	502		
Rents (including Warehouse Rent)	85		
Miscellaneous	413		
TOTAL	28,113	TOTAL	26,780
Imperial Grants: Botanical Department	1,450	From Imperial Grant: Botanical Department	1,110
In aid of Revenue	75		•

No. 12.—TOTAL AMOUNT of PUBLIC DEBT in the PRESIDENCY of DOMINICA, outstanding at the end of the Year 1900, with the RATES of INTEREST PAYABLE thereon.

			TES OF	AMOUNT OF DEBT OUTSTANDING.						
6 pe	er cent.	•••	•••	•••					(a) 5,900	
5	**	•••		•••	•••		•••		5,000	
41	,,	•••			•••	·	•••		30,000	
4	,,	•••	•••	•••		·	•••	•••	30,000	
	Tot	AL	•••	•••	•••		•••		70,900	

Note.—The amount standing to the credit of the Sinking Fund was £12,074 at the end of 1900.

(a) This debt was incurred on account of the Roseau Water Works, and is now regarded as a liability of the municipality of Roseau.

No. 13.—Gross Amount of the various Branches of Public Revenue and Expenditure in the Presidency of Montserrat during the Year 1900.

Branches of	Reven	UE.		Gross Amount.	Branches of Expenditure.	GROSS AMOUNT.
Customs: Import Duties				.≗ 4,958	Commissioner	£ 613
Pier and Jetty Dues	•••	•••		180	Treasury and Customs	508
Excise Duty on Rum	•••	•••		_	Administration of Justice	52
Land Tax	•••	•••		438	Federal Contribution	647
Road Tax	••	•••		18	Police and Gaols	2,076
House Tax	•••	•••		113	Medical Services, Hospitals, and the Charitable Institutions	1,470
Licences: Liquor and Still		•••		88	Education	819
Horse	•••	•••		141	Ecclesiastical	414
Other		•••		59	Board of Health	187
	. '" 			`	Registration and Vaccination	93
Fines, Fees of Office an ing Treasury Fees),	and F	orfeitu	res	140	Public Works	879
Market Rates	•••	•••	•••	51	Post Office	258
Post Office	•••	•••	•••	370	Charge on account of Public Debt	814
Water Rates	•••	••	•••	60	Pensions	348
Miscellaneous	•••	•••	•••	48	Miscellaneous	419
<u></u>	lotal .	•••		6,664	TOTAL	9,597
Imperial Grants : In aid of Revenue	•••	•••	•••	3,000	From Imperial Grants:	,
Botanical Departm	ent	•••	•••	600	Botanical Department	701
Hurricans Relief		•••	•••	8,130	Hurricane Relief	6,969

No. 14.—Total Amount of Public Debt in the Presidency of Montserrat, outstanding at the end of the Year 1900, with the Rates of Interest Payable thereon.

			RA	tes of	INTE	REST.					AMOUNT OF DEBT OUTSTANDING.
5 p	er cent			•.•	··· .			•••	•••		£ 1,200
41	" ***		•••	•••	•••		•••	 ·	•••	•••	200
41	,,	•••	•••	•••	•••	•••	•••	٠,	•••	•••	10,000
,				Total	· · · ·	•••	•••	•••	•••	•••	11,400

Note.—The amount standing to the credit of the Sinking Fund was £957 at the end of 1900.

No. 15.—Gross Amount of the Various Branches of Public Revenue and Expenditure in the Presidency of the Virgin Islands during the Year 1900.

BRANOH	es of R	EVEN	ŪĖ.		GROSS AMOUNT.	BRANCHES OF EXPENDITURE.	GROSS AMOUNT.
Customs: Import Dut Export ,, Tonnage Dut Receipts Licences: Boat Horse Other Taxes: House and Stamp Duties Fees, Fines, an Post Office Land Sales Miscellaneous	es and		 collune 	ous	£ 158 349 44 91 53 26 385 39 96 351 200 25 2,117	Commissioner Treasury and Customs Education Administration of Justice Federal Contribution Police and Gaols Medical Services, Hospitals, and Charitable Institutions Registration and Vaccination Post Office Public Works Pensions Miscellaneous Total	£ 471 281 140 39 116 199 253 18 52 454 62 109
Imperial Gran Botanical I		at			500	From Imperial Grants : Botanical Department	539

PUBLIC DEBT-VIRGIN ISLANDS-Nil.

No. 16.—Number and Tonnage of British and Foreign Vessels Entered and Cleared in each of the Years 1898, 1899, and 1900.

				ENTE	RED.			CLEARED.						
YEARS.		British.		BRITISH. FOREIGN.			ral.	BRIT	rish.	For	EIGN.	Total.		
		Vessels.	Tons.	Vessels.	Tons.	Vessels.	Tons.	Vessels.	Tons.	Vessels.	Tons.	Vessels.	Tons.	
1898	•••	4,437	785,045	533	18,327	4,970	803,372	4,482	785,270	530	19,142	5,012	804,412	
1899		4,076	783,332	641	30,575	4,717	813,907	4,069	782,995	639	30,315	4,708	813,310	
1900	•••	4,160	789,061	652	37,554	4,812	826,615	4,156	788,883	651	37,799	1,807	826,682	

Note.—This and the following shipping tables include the "Internal Trade," i.e., trade between the several Presidencies of the Colony.

No. 17.—Number and Tonnage of Sailing and Steam Vessels of each Nation Entered and Cleared during the Year 1900.

				ENTI	ERED.		CLEARED.						
NATIONALITY OF VESSELS.		SAILING.		STF	EAM.	TOTAL.		SAILING.		STEAM.		To	ral.
, monto,	Vessels. Tons.		Tons.	Vessels.	Tons.	Vessels.	Tons.	Vessels. Tons.		Vessels. Tons.		Vessels.	Tons.
British		3,638	32,737	522	756,324	4,160	789,061	3,634	82,559	522	756,324	4,156	788,888
Norwegian	•••	1	362	27	10,432	28	10,794	1	362	10	9,000	11	9,362
German		_	-	15	14,445	15	14,445	_	_	15	14,445	. 15	14,445
Dutch		448	6,469	-	!	448	6,469	446	6,450	-	-	446	6,450
French	•••	52	883	15	1,254	67	2,137	52	883	32	2,686	84	3,569
American		44	2,577	_		44	2,577	45	2,841	_	·	45	2,841
Other		50	1,132	_	-	50	1,132	50	1,132	-	<u> </u>	50	1,132
Total		4;233	44,160	579	782,455	4,812	826,615	4,228	44,227	579	-782,455	4,807	826,682

11541—1

No. 18.—Number and Tonnage of British and Foreign Vessels Entered and Cleared from and to each Country, with Cargoes and in Ballast, during the Year 1900.

		With C	argoes.			In Ba	LLAST.		With C	ARGOES A	ano in Ba	ALLAST.
COUNTRIES FROM AND TO WHICH ENTERED AND CLEARED.	Bnr	isii.	Fore	agn.	Brr	ish.	Fore	IGN.	Виг	usu.	Fore	IGN.
AND CHEARED.	l	Tons.	Vessels.	Tons.	Vessels.		Vessels.	Tons.	Vessels.	Tons.	Vessels.	Tons.
						ENT	ERED.					
United Kingdom	1	1,043	1	362	-	_	-		1,	1,043	1	362
British Possessions: North America West Indies "Internal Trade" Danish Ports Dutch , French ,, United States Other Foreign (Countries	102 1,056 1,638 71 281	209,316 18,684	44 42 292 63	3,442 10,903 1,281 2,533 2,969 9,246 176	18 208 522 38 198	8,375 28,045 7,126 305 29,824	14 35 85 33 2	1,871 616 574 1,251 2,221 284 325	1,264 2,160 109 479		22 58 77 377 96	4,813 11,519 1,855 3,784 5,190 9,530 501
TOTALS OF BRITISH AND OF FOREIGN	3,175	715,320	469	30,912	985	73,741	183	6,642	4,160	789,061	652	37,554
$ extbf{Total} \left\{egin{array}{l} ext{Vessels} \ ext{Tons} \end{array} ight.$		3, 746,			1,168 80,383				4,812 826,615			
						CLE	ARED.					
British Possessions: North America West Indies "Internal Trade" Danish Ports Dutch , French , United States Other Foreign Countries }	15 78 930 1,817 57 344 14	24,549 256,214 74,282 4,149	8	319 1,340 9,275 1,181 3,554 2,441 689 404		20,571 109,109 12,413 644 79,448 6,142 182	26 28 41 4	2,598 4,043 279 972 9,517 906 281	117 1,204 2,182 84 514	6,291 45,120 365,323 86,695 4,793 265,621 14.824 216	17 58 76 381 103	319 3,938 13,318 1,460 4,526 11,958 1,595 685
Totals of British) AND OF FOREIGN)	3,262	560,374	512	19,203	894	228,509	139	18,596	4,186	788,883	651	37,799
TOTAL { Vessels Tons		3, 579,	774 577				,033 ,105		4,807 826,682			

No. 19.—Number and Tonnage of Vessels Entered and Cleared at each Port, with Cargoes and in Ballast, during the Year 1900.

				ENTE	RED.					CLEA	RED.		
Ports.		With C	ARGOES.	In Bai	LAST.	To	ľAI.	With C	ARGOES.	In Ba	LLAST.	To	ral.
		Vessels.	Tons.	Vessels.	Tons.	Vessels.	Tons.	Vessels.	Tons.	Vessels.	Tons.	Vessels.	Tons.
A		'	'					Ì					
Antigua : St. John's		422	209,125	36	16,602	458	225,727	356	166,029	99	59,836	455	225,865
St. Christopher:	1	677	213,747	239	9,919	916	223,666	774	164,813	145	58,985	919	223,798
Basseterre Sandy Point		49	405			49		34	343			34	343
Nevis:		5 0	1 05 004	" 13 ¹	267		36,101	50	1,345	30	34,609	80	35,954
Charlestown Anguilla:	•••	78	35,834	10	207	91	. 50,101	30	1,030		01,000	1	'
Road		53	501	45	377	98	878	60	452	28	240	88	692
Sandy Hill		45	159	. 165	421	210	580	138	500	98	2 96	231	796
Montgerrat:		387	83,959	50	15,414	437	99,373	285	63,609	152	35,748	437	99,357
Plymouth Dominica :	•••	351	จอรูขอย	, ,,,,,,,,,,,,,,,,,,,,,,,,,,,,,,,,,,,,,	10,212	101	. 20,010	2007	1 00,000		,		i '
Roseau		261	197,172	45	34,648	306	231,820	179	175,609	100	55,747	279	231,356
Portsmouth		60	777	67	1,259	127	2,036	139	2,013	16	461	155	2,474
Virgin Islands:		, i n-a	1 0 700	200	1 000	5 1 196	3,735	853	2,725	281	999	1,134	3,724
Road Town West End	•••	854 758	2,726 1,827		1,009 467	1,136		906	2,139	89	184	995	2,323
mest find	•••	100	1,021	. 220	101								
TOTAL		3,644	746,232	1,168	80,383	. 4,812	826,615	3,774	579,577	1,033	247,105	4,807	826,682

No. 20.—TOTAL VALUE of the IMPORTS (a) and EXPORTS (a) of MERCHANDISE and of BULLION and Specie in each of the Years 1898, 1899, and 1900.

					Imports. (a)			Exports. (a)			
	YEARS			Merchandise.	Bullion and Specie.	TOTAL.	Merchandise.	Bullion and Specie.	TOTAL.		
1898			•••	£ 307,500	£ 4,592	£ 312,092	£ 284,593	£ 14,423	£ 299,016		
1899				359,281	6,086	365,367	359,807	13,344	373,151		
1900	•••	•••	•••	358,594	13,587	372,181	287,736	13,275	301,011		

⁽a) Including the trade between the several Presidencies of the Colony, for which see the next table.

No. 21.—TOTAL VALUE of IMPORTS (a) and EXPORTS (a) (including BULLION and SPECIE) from and to EACH COUNTRY distinguishing the EXPORTS of DOMESTIC and OTHER PRODUCE, during the Year 1900.

							Exports. (a)				
	Counti	RIES.				IMPORTS. (a)	Produce of the Leeward Islands.	Produce of Other Countries.	TOTAL.		
United Kingdom						£ 141.082	£ 57,734	£ 3,939	£ 61,673		
British Possessions North America West Indies:	:			•••	;	24,949	34,608	324	34,932		
Barbados Trinidad	•••				!	20,567 $1,053$	1,613 546	1,753 2,119	3,366 2,665		
Jamaica	•••	•••	•••			5,965	39	129	168		
Demerara	•••	•••	•••	•••	•••	1,670	! 8	94	102		
Windward Isla		•••	•••	•••	•••	813	1,299	1,798	3,097		
Other British Po		ıs	•••	•••	•••	844	1,195	18	1,213		
"Internal Trade	,,	•••	•••	•••	•••	25,786	7;667	14,324	21,991		
To	TAL BE	ITISH	Posse	sstons		81,647	46,975	20,559	67,534		
Danish Ports						3,022	3,966	193	4,159		
Dutch "	•••					2,799	1,901	4,219	6,120		
French "	•••	•••	•••	•••	•••	3,237	2,521	3,325	5,846		
United States		•••	•••	•••	•••	140,051 343	150,672	3,449	154,121 $1,558$		
Other Foreign Cou	ntries	•••	•••	•••	•••	243	1,544	14	1,008		
Tr.	TAL					372,181	265,313	35,698	301,011		

⁽a) Including the trade between the several Presidencies of the Colony.

No. 22.—Total Value of Imports (a) and Exports (a) into and from each Presidency of the Leeward Islands during the Year 1900.

P	RESIDE	NCIES.			1	Imports. (a)	Exports. (a)
Antigua	•••	•••	•••	•••		£ 125,304	£ 111,849
St. Christopher-Nev	ris		•••			136,435	109,783
Dominica	•••	•			••• ;	80,144	68,452
Montserrat	•••			•••	••• }	26,911	8,115
Virgin Islands			•••	•••		3,387	2,812
:	LOTAL.		•••	•••		372,181	301,011

⁽a) Including the trade between the several Presidencies of the Colony, as stated in the preceding table.

11541—1 U 2

No. 23.—QUANTITIES and VALUE of PRINCIPAL ARTICLES, including BULLION and SPECIE IMPORTED from VARIOUS COUNTRIES (exclusive of "Internal Trade") during the Year 1900.

Beef and Pork (see under "Provisions").	Value.	Quantities.	ARTICLES, AND COUNTRIES WHENCE IMPORTED.	Value.	Quantities.	ARTICLES, AND COUNTRIES WHENCE IMPORTED.
United Kingdom	£ 1,322 574	_	Fancy Goods. Toys, &c. : United Kingdom			eef and Pork (see under "Provisions").
Books and Printed Matter (including Maps, Fictures, &c)	1,896			998	=	United Kingdom
Matter (including Maps, Picture, &c.) 1.028 1.02				1,823	_	Total
Boots and Shoes :	737 1,107 49,205 673	673 926 50,335	Barbados Danish Ports United States		=	Matter (including Maps, Pictures, &c.): United Kingdom
United Kingdom	51,722	52,596	Total	1,230		Total
Bread and Bisouit: Barrels United States 10,182 6,079 Gther Countries 112,774 Gther Countries 10,258 6.141 Gther Countries 112,774 Total 1,161,820	5,385 151	40,799 1,096	Orn and Wheat: United States Other Countries	2,178 324	 	United Kingdom United States
Bread and Biscuit : United States	5,536	į	Total	6,869		Total
Total	5,155 641	1,049,046	United Kingdom		10,182	United States
Butter and Oleo-margarine (see under "Provisions").	5,796	1,161,820	Total			m . 3
Coal :	6,741 2,100	=	United Kingdom Other Countries			rine (see under "Pro-
United Kingdom Cotton Countries Coffee Lbs. All Countries Cotton Woollen Linen Cotton Woollen Linen Cotton Cot	8,841		Total		Tove	You! ·
Coffee : Lbs. All Countries 19,216 450			linery (i.e. made Cloth-	465	647 250	United Kingdom Other Countries
Coffee All Countries	21,525 1,466		United Kingdom	1	897	Total
Cotton, Woollen, Linen, &c. Manufactures (i.e., all made material):	22,991		Total	450		
Barbados	10,865 2,201 1,295	=	United Kingdom United States			&c. Manufactures (i.e., all made material):
Total	14,361	-	Total	1,142 1,027	=	Barbados Windward Islands United States
Drugs, Chemicals, and Surgical Appliances: United Kingdom 2,106 United Kingdom 267 United Kingdom Other Countries Other Countries Total To	1,989	125,766	United States	40,207	-	
United Kingdom — 2,106 United States — 1,057 Other Countries — 267 Total — 3,430 Earthen and Glass	2,108	132,168	Total			Drugs, Chemicals, and Surgical Appliances:
Total — 3,480 Total — — — — — — — — — — — — — — —	2,051 624	_	United Kingdom	1,057	=	United Kingdom United States
	2,675		1	3,430	-	Total
Waled Wingdom	120		Live Stock (Mules):		_	Ware: United Kingdom
Other Countries - 667 United States 50 Total - 2,200 Total 54	700 820	50	United States	667		Other Countries

١.,

QUANTITIES and VALUE of PRINCIPAL ARTICLES, including BULLION and SPECIE, IMPORTED, from VARIOUS COUNTRIES (exclusive of "Internal Trade") during the Year 1900—continued.

ARTIOLES, AND COUNTRIES WHENCE IMPORTED.	Quantities.	Value.	ARTIOLES, AND COUNTRIES WHENCE IMPORTED.	Quantities.	Value.
Machinery for Manufacture of Sugar:		£	Provisions—cont. Fish—cont.	Barrels.	£
United Kingdom Other Countries		2,722 123	Pickled Herrings: British North America Other Countries	2,673 223	2,596 219
Total	-	2,845	Total	2,890	2,815
Manures . United Kingdom Barbados Foreign Countries	=	8,250 1,816 1, 27 9	Park: United States Other Countries	Lhs. 704,229 20,013	10,649 290
Total	-	11,345	Total	724,242	10,939
Meal (Corn), (including Maize Flour): United States Other Countries	Barrels, 24,011 798	14,356 604	Rope, Cordage and Naval Stores: United Kingdom	_	1,005
Total	24,809	14,960	United States Other Countries		703 398
Oil (Kerosene): United States Other Countries	Cases. 15,976 349	4,576 118	Total		2,10
Total	16,325	4,694	Soap: United Kingdom British North America Barbados	<i>Lhs</i> , 279,489 62,299 55,402	2;549 517 480
Oilmeal and Oil Cake: United States Other Countries	Lbs. 1,415,825 51,177	4,834 223	United States Other Countries	32,864 3,980 434,031	3,846
Total	1,467,002	5,057			
Paper and Stationery: United Kingdom United States Other Countries Total		1,520 1,028 51 2,599	Spirits: Brandy, Gin, Rum, and Whiskey: United Kingdom Windward Islands Barbados Dutch Ports United States Other Countries	Proof Gallons. 6,792 2,147 2,322 7.599 835 1,845	2,723 856 65- 1,499 406 189
Provisions: Beef, Sulted and Dried: United States	Lbs. 106,242 2,944	1,491 47	Total	21,540	5,81
Total	109,186	1,538	Tea: All Countries	Lbs. 14,008	857
Butter: United Kingdom British Possessions United States Other Foreign Countries	Lbs. 31,233 31,853 14,654 3,021	1,877 1,310 469 104	Tobacco: Unmanufactured: United States Other Countries	1.hs, 116,183 480	2,23
Total	80,761	3,760	Total	116,663	2,24
Oleo-margarine: United States Other Countries	Lbs. 162,772 15,246	3,287	Manufactured (including Cigars and Cigarettes): United Kingdom Other Countries	=	55: 36'
Total	178,018	3,560	Total		91
Fish: Uried: British North America Barbados United States Other Countries	Cwts. 15,573 2,805 666 978	18,577 8,197 639 144	Wine: United Kingdom French Ports Other Countries		1,166 786 173
Total	20,022	17,557	Total	_	2,11:

House of Commons Parliamentary Papers Online. Copyright (c) 2005 ProQuest Information and Learning Company. All rights reserved. QUANTITIES and VALUE of PRINCIPAL ARTICLES (including BULLION and SPECIE) IMPORTED from VARIOUS COUNTRIES (exclusive of "Internal Trade") during the Year 1900—continued.

ARTICLES, AND COUNTRIES WHENCE IMPORTED.	Quantities.	Value.	ARTICLES, AND COUNTRIES WHENCE IMPORTED.	Quantities.	Value.
Wood and Timber: Shooks: British North America United States Total	Bundles. 70 7,283 7,353	£ 8 2,122 2,130	Wood and Timber—cont. White Pine and Spruce: British North America Barbados United States Other Countries	Feet. 735,585 72,913 887,421 31,189	£ 2,583 472 4,922 201
Hoops and Shingles: United Kingdom British North America Demerara United States Other Countries Total	 	543 1,181 1,409 680 182	Bullion and Specie: United Kingdom Barbados Jamaica	1,727,108	3,650 112 5,400
Pitch Pine: Barbados	Fcet. 140,492 447,305 23,577 611,374	1,537 2,485 171 4,193	Total TOTAL VALUE OF PRIN- CIPAL AND OTHER ARTICLES IMPORTED	£346,3	9,162

⁽a) Exclusive of "Internal Trade," i.e., trade between the several Presidencies of the Colony, for which see Table No. 21.

'No. 24.—QUANTITIES and VALUE of PRINCIPAL ARTICLES of DOMESTIC PRODUCE EXPORTED to VARIOUS COUNTRIES (exclusive of "Internal Trade") during the Year 1900.

ARTICLES, AND COUNTRIES TO WHICH EXPORTED.	Quantities.	Value.	ARTICLES, AND COUNTRIES TO WHICH EXPORTED.	Quantities.	Value.
Bay Leuves : United States		£ 472	Live Stock: Cattle: Danish Ports French Ports Other Countries	No. 1,039 230 331	£ 1,650 874 1,211
Cocoa : United Kingdom Other Countries	"Lbs. 984,542 51,631	23,075 1,210	Total	1,600	3,738
Total	1,036,173	24,285	Molasses : British North America	Puns. 2,629	9,855
Essential Oils and Essences:			Portuguese Ports United States Other Countries	394 2.893 226	1,194 10,711 790
United Kingdom Other Countries	_	3,771 386	Total	6,142	22,853
Total		4,160	Spirits: **Rum:** United Kingdom	Proof Galls. 3,080	200
Fruit and Vegetables, Fresh:			Other Countries	12,272	803
United Kingdom British Possessions United States	_	1,888 789 289	Total	15,352	1,003
Other Foreign Countries		568	Sugar: United Kingdom	Tons 514	7,168
Total '		3,534	British North America United States Other Countries	2,188 12,564 117	22,110 126,960 1,153
Limes and Lime Juice: United Kingdom British North America		19,544 1,791	Total	15,383	157,691
United States Other Countries		10,191 151	TOTAL VALUE OF PRIN-		
Total		32,277	ARTICLES OF DOMESTIC PRODUCE EXPORTED	£257,6	46 (a)

⁽a) Evolusive of "Internal Trade," i.e., trade between the several Presidencies of the Colony, for which see Table No. 21

No. 25.—RATES and AMOUNT of CUSTOMS DUTIES levied on PRINCIPAL DUTIABLE ARTICLES IMPORTED into each PRESIDENCY during the Year 1900.

			RAT		ORT DUTY 1 IE YEAR 19		BING	
Principal Di	UTIABLE A	RTICLES.	Antigua.	St. Kitts- Nevis. (a)	Dominica.	Mont- serrat.	Virgin Islands.	AMOUNT RECEIVED.
Імрог	RT DUTIES							
Butter		per 100 Lbs.	s. d. 8 4	s. d. 8 4	s. d. 10 0	x. d. 8 4	8. d. 5 0	£ 436
Cottons, Woollens, and 1	inens	ad val.	10 %	10 °/ ₀	12½ °/°	10 °/。	10 °/。	4,286
Fish, Dried		{	1 6 per Cwt.	1 6 per Cwt.	2 6 per Cwt.	1 6 per ('wt.	2 1 per 100 lbs.	1,801
Flour. Wheaten Grain:		per Barrel	58,	(a)6 0	6 0	5 0	3 6	14,519
Rice		per 100 Lis.	2 1	1 0}	2 6	2 1	3 0	1,083
Haberdashery and Milli	inery	ad ral.	10 °/°	10 °/。	121 %	10 °/。	10 °/。	2,455
Hardware		,,	10 °/。	10 °/•	121 %	10 °/。	10 °/。	1,387
Meal (Cornmeal, &c.)		per Barrel	2 0	2 1	3 0	2 0	2 0	2,946
Oii, Kerosine or Petrole	um	{ per Imperial \ Gallon,	0 2}	(a)0 3	(9)0 31	0 21	0 2}	1,674
Pork		per 100 Lbs.	4 2	4 2	4 2	4 2	4 2	1,855
Soap:			1					
Scented and fancy		ad ral.	20 °/°	20°/°	20 °/。	20 °/。	10 %	1.004
Other		per 100 Lbs.	4 2	4 2	4 2	4 2	4 2]	1,094
Spirits :					i			
Gin		per Gall.	7 6	(c)1 2	4 2	4 2	1 3	2,292
Rum			3 3	(c) 4 0	4 2	3 3	1 3	4,554
Whiskey			7 6	4s, 6d. (c) to 30th July, 1900; then 6s, 6d.		4 6	2 0	2,346
Tobacco, Unmanufactur If in packages contain 500 lbs		s than } prop Lb.	0 9 1	9d, to 30th July, 1900 then 1d.		0 9	о з	5,149
If in packages conta	aining less	than { ! "	2 0	2 0	2 0	2 0	0 3	,,,,,,,,
Wood and Timber:		(1 000 Fig. 1 1						
White Pine and Spruc	е	{ per 1,000 Feet { } 1 inoh thick. }	6 3	6 3	8 4	6 3	6 3	720
		Total Amous		ORT DUTY	RECEIVED	on Princi	PAL AND [] }	63,236

Note.—Goods (other than Rum) being the growth, produce, or manufacture of, or raised in, any of the Leeward Islands were admitted into any other of the islands, duty free.

⁽a) In Antigua and Montserrat, the rates given in the table were increased by $33\frac{1}{3}\%_0$; and in St. Kitts-Neris by $10\%_0$, (except as regards flour, petroleum, and alcoholic liquors, and from 31st July, 1900, as regards tobacco, unmanufactured, in packages containing not less than 500 lbs.) during the year 1900.

(b) When imported in cases; otherwise 4d. per gallon.

(c) With an additional charge of $20\%_0$ on the above rates of duty.

No. 26.—RATES and AMOUNT of CUSTOMS DUTIES levied on all DUTIABLE ARTICLES EXPORTED from the Presidencies of St. Christopher-Nevis, Dominica, and the Virgin Islands during the Year 1900.

PRESIDENCY.	Artioles,	Rates of Export Duty levied during the year 1900.	Amount receivand paid into the Treasury
	EXPORT DUTIES.	s. d.	
	On every Hogshead not exceeding 42 inches truss	4 8)
St. Christopher-	" " Tierce not exceeding 30 inches truss	3 2	
Nevis	,, ,, Barrel	0 61	\$1,791
	" " Ton otherwise packed	4 8	
	Rum per 100 Gallons	3 6	}
	Bay Leaves per 100 Lbs.	1 3	1
	Canoe Shells Each	1 0	
	Cocoa per 100 Lbs.	1 0	
	Coffee ,,	1 6	
	Essential Oils:		
	Bay per Gallon	6 0	
	Other (if expressed or equalled) ,,	3 0	
	" (if otherwise extracted) "	1 0	
	Farine Manioc per Bushel	0 3	}
	Fruit, Freeh: Bananas per 100 Bunches	2 1	
	Limes per Barrel	0 1	İ
	" per Box (b)	0 0}	İ
	Oranges per Barrel	0 8	
	non Roy (1)	0 14	
	Fruit, Preserved :	• • •	
	Times District	0 6	
	Manuschuller	1 0	
ominica	The test and the second	4 2	(4)
	1 ' 1	0 6	l
	Ginger per Barrel	0 6	
	Hides and Skins: Cattle Each	0 8	
	Other per Dozen	0 3	
	Lime Juice :		
	Concentrated per Gallon	0 13	
	Raw per 10 Gallons	0 11	
	Live Stock, Horned Cattle per Head	6 0	}
	Molasses (a) per 100 Gallons	2 6]
	Spirits, Rum (c) ,,	6 3	
	Starches per 100 Lbs.	1 0	
	Sugar, Muscovado: (c)	-	
	On every Hogshead of 40 inches truss and over	5 0	
	" " 32 inches truss and less than 40 inches	3 9	
ļ	" Tierce of 28 inches truss and less than 32 inches	2 6	
	" Cask of less than 28 inches truss	1 3	
	" Barrel or Bag	0 8	

⁽b) Not exceeding half a barrel.
(c) The Export Duties on sugar, rum, and molasses levied in Dominica were suspended to 31st March, 1900, and then abolished.
(d) For total amount received from all export duties levied in Dominica, see next page.

RATES and AMOUNT of CUSTOMS DUTIES levied on all DUTIABLE ARTICLES EXPORTED from the Presidencies of St. Christopher Nevis, Dominica, and the Virgin Islands during the Year 1900—continued.

Presidency.	ARTICLES.	Rates of Export Duty levied during the year 1900.	Amount received and paid into the Treasury.
	EXPORT DUTIES—cant. Sugar, Other: (a) On every Hogshead of 40 inches truss and over	s. d. 6 6	}
	90 inches trues and less than 10 inches	4 9	
	, Tierce of 28 inches truss and less than 32 inches	3 3	
	" Cask of less than 28 inches truss	1 8	1.
Dominica—	Barrel or Bag	0 10	£1,737 (b)
cont.	Syrup per 100 Gallons	4 2	
	Turtle Shell per Lb.	0 6	
	Wood: Firewood per Cord	1 0	i
	Logwood ,,	2 0)
	Building Lime per Barrel	0 2	\
	Charcoal ,,	0 1	
	Live Stock: Ass per Head	2 0	
	Bull, Cow, or Ox ,,	8 0	
	Calf ,,	4 0	1.1
irgin Islande	Goat or Kid	0 3	£349
	Hog,	1 0	F
	Horse, Mule, or foal of either sex	6 0	` }
	Pig (sucking) ,,	0 6	"
	Sheep or Lamb ,.	0 6	
	Sweet Potatoes and Yams per 100 Lbs.	0 6	
	Wrecked Goods ad ral.	10°/ _o	IJ

Note.—No Export Duties were levied in the Presidencies of Antigua and Montserrat.

(a) The Export Duties on sugar, rum, and molasses levied in Dominica were suspended to 31st March, 1900, and then abolished.

(b) Total amount received from all export duties levied in Dominica.

No. 27.—Amount Deposited in and Withdrawn from the Government Savings Banks of the several Presidencies during the Year 1900, with the Number of Depositors and Amounts standing to their Credit at the end of the Year.

							AMOUNT.				
	Presidencies.					Number of Depositors at END OF YEAR.	Deposited.	Withdrawn.	Standing to credit of Depositors at end of Year, including Interest credited.		
			-		-	!					
Antigua						1,498	£ (a) 12,181	£ 12,640	£ 41,722		
St. Christopl	or-Nev	ris	•••	•••		436	(a) 5,726	4,864	11,295		
Montserrat	•••	•••			•••	158	(b) 2,837	3,893	3,374		
Dominica	•••					337	(a) 2,994	2,867	6,787		

Note.—There was no Savings Bank in the Virgin Islands.

(a) Including accrued interest.

(b) Excluding accrued interest.

11541-1

No. 28 —ESTIMATED NUMBER of LETTERS, &c., RECEIVED from and DESPATCHED to PLACES ABROAD, distinguishing each PRESIDENCY, during the Year 1900.

Presiden	Presidency.				AND POST RDS.	Parc	ELS.	NEWSPAPERS AND OTHER ARTICLES.	
				Received.	Despatched.	Received.	Despatched.	Received.	Despatched.
Antigua				No. 75,664	No. 73,513	No. 2,119	No. 1,027	No. 48,767	No. 12,194
St. Christopher-Nevis		•••	•••	97,991	82,147	1,889	328	49,758	10,837
Dominica		•••		54,782	56,034	697	234	27,651	5,759
Montserrat				16,722	22,238	538	75	9,575	1,526
Virgin Islands		•••		3,745	2,716	38	34	2,084	95
TOTAL	•••		•••	(a) 224,904	(a) 227,233	(a) 5,981	(a) 1,098	(a) 138,414	(a) 30,406

⁽a) Sic in original.

No. 29.—Amount of Money Orders Issued and Paid in each Presidency of the Colony during the Year 1900.

					Money Orders.								
				Antigua.	St.Christopher- Nevis.	Dominica.	Montserrat.	Virgin Islands.	TOTAL.				
Issued	•••			£ 6,373	£ 6,166	£ 4,613	£ 9,759	£ 734	£ 27,645				
Paid	•••	•••	•••	3,484	8,220	1,538	1,169	132	14,543				

No. 30.—Average Prices of various Articles of Use or Consumption during the Year 1900

			A	RTICL	ES.				AVERA	GE	PRICES
Beef			•••	•••	••			per Lb.	£	s. ()	d. 6
Beer	•.	•••				•••	٠,	per Pint	0	0	6
Butter,	Salt		•••		•••			per Tin	0	l	6
Cheese			•••					per Lb.	U	U	10
Coffee				•••	•••			,,	0	1	6
Eggs				•••		•	·	per 100	0	6	5
Flour, V	V heate	n	•••	•••		per I	}arrel	of 196 Lbs.	1	5	0
Live Sto Goats Horne Horse Sheep Swine Milk	ed Cat	tle						Each "" "" per Gallon	31. 81. 6s. 4s.	to to to to to to to to to	01. 201. 15#.
Mutton	•••	•••	•••	•••	•••	•••	•••	per Lb.	0	0	7
Pork	•••	•••	•••	•••		•••	•••	"	0	Ú	5
Rice				•••	•••		•••	"	0	0	13
Salt								"	0	O	2
Spirita,	Brand	y	•••	•••	•••	•••		per Bottle	0	6	6
Sugar					•••			per Lb.	0	0	$2\frac{1}{2}$
Tea	•••							11	0	2	6
Tobacco	. Leaf				•••			1,	0	1	, 8

No. 31.—Average Rates of Wages for various Descriptions of Labour during the Year 1900.

	DE	SCRIP	TIONS	OF LA	воск.		RATES OF WAGES
Domestic :	•				_	Per Annum	10l, to 24l.
***	•••				•••	Per Annum	6l. to 15l.
Prædial:							1
T17	•••	•••	••		•••	Per Day	8d. to 10d.
Children und	 e. 16					,, ,,	3d, to $4d$, $3d$,
Trades:							1
Blacksmiths	•••	•••	•••		•••	,, ,,	1s. 6d. to 2s.
0	•••		•••	•••	•••	" "	1s. 6d. to 2s. 1s. 6d. to 2s.
Magana	•••	•••	•••	•••		,, ,,	2s. to 2s. 6d.

No. 32.—Abstract of Meteorological Observations taken at the undermentioned places in the Leeward Islands during the Year 1900.

	Months.		(St. John's) ve sea level).	St. Christoph (60 feet ab	ER (BASSETERRE) ove sen level).	
	MORIUS.	Absolute Maximum.	Absolute Minimum.	Absolute Maximum.	Absolute Minimum.	
TEMPERATURE OF THE AIR IN THE SHADE.	January February March April May June July August September October November December VEAR	Deg. Fah. 88 86 86 88 87 89 90 91 91	Deg. Fah 69 70 71 72 75 72 72 73 74 71 70 70	Deg. Fah. 84 84 83 86 86 88 87 88 89 87	Deg. Fah. 67 69 69 68 68 71 71 67 72 68 69 70	
		ANTIGUA (St. John's). (40 feet above sea level.)	ST. CHRISTOPHER (BASSETERRE). (60 feet above sea level.)	Montserrat (Elberton).	DOMINICA (BOTANICAL STATION). (50 feet above sea lovel.)	
Rainfall	January February March April June July August September November December	Inches. 1·72 1·84 1·18 2·12 3·89 2·33 4·91 6·48 2·27 10·28 3·10 3·26	Inches. 1.78 1.46 1.04 2.04 2.21 2.71 4.13 3.41 4.29 7.25 3.91 3.17	Inches. 3°85 3°33 2°86 1°99 3°21 2°10 4°99 5°90 2°46 5°44 2°78 4°21	Inches, 2*25 1*15 3*56 1*29 7*62 5*59 10*50 7*34 5*28 6*00 3*49 3*68	
	TOTAL	43.39	38.00	43:12	57.75	

WEST INDIES: -TRINIDAD AND TOBAGO.

No. 1.—Area and Population of Trinidad and Tobago according to the Census taken in each of the Years 1891 and 1901.

	AREA.	YEAR.	Population.			
	AREA.	I EAR.	Males.	Females.	TOTAL.	
Trinidad	Square Miles. 1,754.5	1891 1901	108,420 135,820	91,608	200,028 255,148	
Tobago	114	1891 1901	8,640 8,671	9,713	18,353 18,751	

Note.—Tobago became a Ward of Trinidad on 1st January, 1899.

No. 2.—TOTAL NUMBER of BIRTHS, DEATHS, and MARRIAGES during the Year 1900.

Віктнѕ.	DEATHS.	Marriages.
10,021	6,841	1,194

No. 3.—Total Number of Indian Immigrants (Coolies) introduced into and sent away from Trinidad at the Public Expense during the Year 1900.

Immigrants.	Emigrants.	
646	658	

No. 4.—NUMBER of GOVERNMENT and STATE-AIDED SCHOOLS, and of SCHOLARS on the ROLLS and in AVERAGE ATTENDANCE, together with the REVENUE from SCHOOL FEES, GOVERNMENT and VOLUNTARY CONTRIBUTIONS during the Year 1900.

DESCRIPTION			SCHOLARS ON THE ROLLS.			Average	Revenue.			
of Schools,		Schools,	Males.	Females.	Total,	ATTEN- DANCE.	School Fees.	Government Contributions.	Voluntary Contributions.	
Government		No. 57	No. 3,891	No. 3,081	No. 6,972	No. 4,418	£ 1,006	£ 10,207	£	
State-aided	•••	183	12,679	10,482	23,161	14,112	1,329	23,372	4,194	
TOTAL		240	16,570	13,563	30,133	18,530	2,335	33,579	4,194	

Note.—There were also 2 Colleges for Secondary Education supported wholly or partially by the Government, with 299 Students during the above-mentioned year.

No. 5.—Number of Persons Apprehended or Summoned, Convicted, and Acquitted during the Year 1900.

NUMBER OF PERSON	в Арр	REHEN	DED	or Summone	n				19,399
				Number of					
				For Prædial Larceny.	For other Offences against Property.	For Offences against the Person.	For other Offences.		PERSONS ACQUITTED OR DISCHARGED.
In Inferior Courts				152	• 893	1,723	10,265	13,033	6,215
In Superior Courts	•••	•••	•••	-	28	47	10	85	48

No. 6.—Total Gross Amount of the Public Revenue and Expenditure of Trinidad and Tobago in each of the Years 1898, 1899, and 1900.

	Colony.	1898.	1899.	1900.
REVENUE	Trinidad Tobago Trinidad Tobago	£ 615,372 8,213 640,952 7,479	£ 681,340 672,590	£ 698,939 659,078

Note.—Tobago became a Ward of Trinidad on 1st January, 1899.

(a) Exclusive of the amount spent from loans on public works, but inclusive of sums paid into the Sinking Fund.

No. 7.—Gross Amount of the various Branches of the Public Revenue and Expenditure during the Year 1900.

BRANCHES OF REVENUE.	GROSS AMOUNT	BRANCHES OF EXPENDITURE.	GROSS AMOUNT
and the second second	£	,	£
Customs, inclusive of Export Duty on Asphalt (a)	270,162	Governor and Legislature Colonial Scoretary and Auditor-General Receiver-General's Dept	5,921 7,041 17,986
Other Receipts paid in to the Immigration Fund:		Registrar-General's Dept	3,380 8,395
Export Duties	25,826	Pensions and Gratuities	16,891
Fees on Indentures	9,692	Administration of Justice: Legal Department	11,244
Casual Receipts	1,548	Magistracy	12,077 46,746
Wharf, port, harbour, &c., dues	10,131	Gaols, Reformatories, and Industrial	12,639
Licenses, Excise, and Internal Revenue	203,859	Ecclesiastical Education Department	10,675 44,888
Reimbursements in Aid	48,984	Hospitals. Asylums, and Medical (67,327
Fees of Court and Office, &c.	,	Immigration (d)	43,319
Post Office	1,387	Telegraph Cable Subsidy } Railway Working Expenses	21,379 (c) 56,091
Railway, Tramroad, and Telegraph Receipts	80,065	Port and Marine Department Fire Brigades Charges on Account of Public Debt	9,763 2,491 50,623
Rent	1,224	Public Works Wardens and Supervisors	131,500 16.101
Interest	11,494	Printing and Stationery Botanical and Agricultural	6,328 9,441
Land Sales, Royalties, &c	30,923	Crown Lands and Survey	13,405 9,046
Miscellaneous	3,644	Miscellaneous	24,471
Тотац	698,939	TOTAL	659,078
Advances raised during 1899 and 1900 against script of Loan	113,363	Expenditure chargeable to Loans (b)	37,802

(a) For amount received by the Customs Authorities from the export duty on asphalt see Table No. 17, p. 630.
(b) The amount spent on public works from advances pending issue of loan in 1899 was 75,561l. and not 39,476l., as stated in the previous Colonial Volume.
(c) Inclusive of 3,489l. spent on railway works.
(d) Inclusive of the Expenditure (3rds.) charged to the Immigration Fund.

U 7

No. 8.—Total Amount of Public Debt outstanding at the end of the Year 1900, with the Rates of Interest payable thereon.

	RATES OF INTEREST.					AMOUNT OF DEBT OUTSTANDING.	
	3 per	cent				£ 400,000	
	4	,,				442,293	
	5	,,				76,180	
1 1		Тот	AL	•••		918,473	

No. 9.—Total Number and Tonnage of British and Foreign Vessels Entered and Cleared, in each of the Years 1898, 1899, and 1900.

	ENTERED.								CLEARED.					
,	YEARS.	British.		FOREIGN. TOTAL.		BRITISH.		Foreign.		TOTAL				
		,	Vessels.	Tons.	Vessels.	Tons.	Vessels.	Tons.	Vessels.	Tons.	Vessels.	Tons.	Vessels.	Tons.
1898		:	716	350,168	1,921	232,737	2,637	582,905	702	345,344	1,902	235,473	2,604	580,817
1899		• •	705	348,972	1,876	283,159	. 2,581	632,131	702	343,995	1,881	236,172	2,583	630,167
1900	•••	!	703	317,141	2,287	274,956	2,990	592,097	709	325,448	2,241	260,949	2,950	586,397

Note.—The number and tonnage of vessels trading between Trinidad and Tobago are not included in the figures given in the Table, trade between the Islands being treated as " Coasting " Trade.

No. 10.—Number and Tonnage of Sailing and Steam Vessels of Each Nation Entered and Cleared during the Year 1900.

			ENTE	RED.					CLEA	RED.		
NATIONALITY OF Vessels.	SAIL	ING.	STE	AM.	тот	`AL.	SAIL	ING.	STEAM.		Тот	ral.
, 250,130	Vessels.	Tons.	Vessels.	Tons.	Vessels.	Tons.	Vessels.	Tons.	Vessels.	Tons.	Vessels.	Tons.
British	498	27,183	205	289,958	703	317,141	494	24,680	215	300,768	709	325,448
Russian	6	2,539	<u>-</u>	_	6	2,539	5	1,903	-	_	5	1,903
Norwegian	8	4.960	11	11,184	19	16,144	10	6,989	10	9,279	20	16,268
German	10	4.023	13	11,832	23	15,855	8	4,587	12	11,803	20	16,390
Dutch	11 ,	1.131	44	46,787	55	48,221	11	1,434	42	46,457	58	47,891
French	30	3,550	61	78,892	91	82,442	37	4,603	58	73,169	95	' 77,77
Italian	4	2,307	9	12,467	13	11,774	3	1,796	7	9,514	. 10	11,310
American (U.S.)	69	42,676	41	9,467	110	52,143	59	37,577	43	9,425	102	47,002
Venezuelan	1,900	14.891	48	21,849	1,948	36,740	1,866	14,818	48	21,923	1,914	36,741
Other	22	6,098	-		22	6,098	21	5,640	1	32	22	5,672
TOTAL	2,558	109,661	432	482,436	2,990	592,097	2,514	101,027	436	482,370	2,950	586,397

Note.—The figures are exclusive of the number and tonnage of vessels trading between Trinidad and Tobago.

U 8

No. 11.—Number and Tonnage of British and Foreign Vessels, Entered and Cleared from and to each Country with Cargoes and in Ballast, during the Year 1900.

Countries		With C	ARGOES.	-		In B.	ALLAST.		WITH	CARGOES	AND IN B	ALLAST.
TROM AND TO WHICH ENTERED AND	Виг	нан.	Fore	ngn.	BRIT	вн.	FORE	ign.	BRIT	rish.	For	EIGN.
CLEARED.	Vessels.	Tons.	Vessels.	Tons.	Vessels.	Tons.	Vessels.	Tons.	Vessels.	Tons.	Vessels.	Tons.
and a second		'	<u></u>		<u></u>	ENTE	RED.		L			
United Kingdom	34	54,954	16	8,638	Ī _	_	1	535	34	54,954	17	9,173
British Possessions : East Indies	1	1,540	1	7 50	_	!	l i —	_	1	1,540	1	750
North America	38	15,012	10	6,094	_		1	423	38	15,012	11	6,517
West Indies	516	148,428	32	19,916	21	5,319	16	8,575	537	153,747	48	28,49
Guiana	25	28,982	42	37,804	5	5,694	4	2,436	30	34,676	46	40,24
Germany	_	-	6	5,036	-	_	_		-	-	6	5,03
France	-	-	9	7,474	-		2	505	-	-	11	7,97
French West Indies	1	124	50	33,407	-	_	4	2,329	1	124	54	35,73
Other Foreign West (Indies)	_	-	4	2,079	-	_	2	968	-	-	6	3,04
Spain (a)	1	1,316	6	2,298	-		. 4	2,088	1	1,316	10	4,38
United States	23	29,055	37	25,441	l - i		3	2,850	23	29,055	40	28,29
Venezuela	28	21,991	1,585	79,729	2	1,387	420	6,857	30	23,378	2,005	86,58
Other parts of South { America }	3	1,771	4	1,232	1	188	9	4,944	4	1,959	13	6,17
Other Foreign (Countries (b)	3	359	12	8,191	1 '	1,021	7	4,357	4	1,380	19	12,54
TOTAL 4 OF BRITISH }	673	303,532	1,814	238,089	30	13,609	473	36,867	703	317,141	2,287	274,95
Vessels		2,	487				503		2,990		,990	
TOTAL Tons		541,	621			50,	,476			592	,097	
						CLEA	RED.			and the Contract of	· · · · ·	·
United Kingdom	16	9,821	12	3,805	-		-		16	9,821	12	3,80
British Possessions: East Indies			: 1		į.		6 (1	i		ŀ	_
	1	1.652	! - i	_	 	_			1	1,652	i -	
	28	1,652 18,377	- 3	2,178	 1	 139	- 1	 245	1 29	1,652 18,516	-	2,42
North America West Indies		·	3 21	2,178 8,519	 1 . 13 ,	139 1,111	— 1 4	 245 1,673	1	•	4 25	2,42 10,19
North America	28 509	18,377	:	·	l .				29	18,516	4	
North America West Indies	28 509	18,377	21	8,519	l .				29 522	18,516 136,460	25	10,19 32,7:
North America West Indies Guiana	28 509	18,377	21 36	8,519 32,734	l .		- 4	1,673 —	29 522	18,516 136,460	25 36	10,19 32,73 6,98
North America West Indies Guiana Germany	28 509 33	18,377 185,349 34,341	21 36 11	8,519 32,734 6,698	13 - - -		4 - 1	1,673 — 257	29 522 33	18,516 136,460 34,341	25 36 12	10,19 32,73 6,98 3,71
North America West Indies Guiana Germany France French West Indies	28 509 33 —	18,377 185,349 34,341 — 38	21 36 11	8,519 32,784 6,698 3,401	13 - - -	1,111 - -	1 5 8	1,673 — 257 318	29 522 33 —	18,516 136,460 34,341 —	25 36 12 9	10,19 32,73 6,98 3,71 31,08
North America West Indies Guiana Germany France rench West Indies	28 509 33 — 1 2	18,377 135,349 34,341 — 38 108	21 36 11 4 42 3	8,519 32,734 6,698 3,401 28,522	13 - -	1,111 149	1 5 8	1,673 — 257 318 2,565	29 522 33 — 1 3	18,516 136,460 34,341 — 38 257	25 36 12 9 50	10,19 32,73 6,93 3,73 31,08 2,88
North America West Indies Guinna Germany France France France West Indies	28 509 33 — 1 2	18,377 185,349 34,341 — 38 108 7,473	21 36 11 4 42 3	8,519 32,734 6,698 3,401 28,522 1,223	13 - - -	1,111 149	- 1 - 5 - 8 3	1,673 ————————————————————————————————————	29 522 33 — 1 3 9	18,516 136,460 34,341 — 38 257 7,826	25 36 12 9 50 6	10,19 32,73 6,99 3,77 31,00 2,30 2,19
North America West Indies Guiana Germany France 'rench West Indies ther Fo reign West falses prin(t)	28 509 33 — 1 2 7	18,377 135,349 34,341 — 38 108 7,473 885	21 36 11 42 3	8,519 32,734 6,698 3,401 28,522 1,223 2,159	13 , — — — — — — — — — — — — — — — — — —	1,111 - - 149 953	- 1 5 8 3 1 8	1,673 257 318 2,565 1,160 32	29 522 33 — 1 3 9	18,516 136,460 34,341 ————————————————————————————————————	25 36 12 9 50 6	10,19 32,7: 6,9: 3,7: 31,0: 2,3: 2,1: 50,6:
North America West Indies Guiana Germany France rench West Indies ther Fo reign West { Inive Juin (a) United States Venezuela Other parts of South }	28 509 38 — 1 2 7 1 32 59	18,377 135,349 34,341 — 38 108 7,473 885 37,919	21 36 11 4 42 3	8,519 32,734 6,698 3,401 28,522 1,223 2,159 47,686	13 , — — — — — — — — — — — — — — — — — —	1,111 — — — — — — — — — — — — — — — — —	- 1 5 8 3 1 8	1,673	29 522 33 — 1 3 9 1 38	18,516 136,460 34,341 	25 36 12 9 50 6 5	10,19 32,73 6,99 3,7 31,00 2,30 2,19 50,6
North America	28 509 33 — 1 2 7 1 32 59	18,377 135,349 34,341 - 38 108 7,473 885 37,919	21 36 11 4 42 3	8,519 32,734 6,698 3,401 28,522 1,223 2,159 47,686	13 , — — — — — — — — — — — — — — — — — —	1,111 — — — — — — — — — — — — — — — — —	- 1 5 8 3 1 8	1,673	29 522 33 1 3 9 1 38 60	18,516 136,460 34,341 	25 36 12 9 50 6 5	10,19 32,73 6,99 3,7 31,00 2,30 2,19 50,66 112,99
North America West Indies Guiana Germany France French West Indies that Fo reign West fales pria(a) United States Venezuela Other parts of South America Other Foreign Other Foreign	28 509 33 1 2 7 1 32 59	18,377 135,349 34,341 - 38 108 7,473 885 37,919	21 36 11 4 42 3 4 68 1,515	8,519 32,734 6,698 3,401 28,522 1,223 2,159 47,686 110,286	13 ,	1,111 — — — — — — — — — — — — — — — — —	4 1 5 8 3 1 485 —	1,673 257 318 2,565 1,160 32 2,965 2,667 471	29 522 33 1 3 9 1 33 60 1	18,516 136,460 34,341 	25 36 12 9 50 6 5 76 2,000	10,19 32,7: 6,9: 3,7: 31,0: 2,8: 2,19 50,6: 112,9: 1,8:
North America West Indies Guiana Germany Prance Prench West Indies ther Fo reign West Inive ppin(t) United States Venezuela Other parts of South America Other Foreign Countries Totals of British	28 509 33 1 2 7 1 32 59 1	18,377 135,349 34,341 38 108 7,473 885 37,919 75,675 299	21 36 11 4 42 3 4 68 1,515	8,519 32,784 6,698 3,401 28,522 1,223 2,159 47,686 110,286 — 1,385	13 ,	1,111 	4 1 5 8 3 1 8 485 1	1,673 257 318 2,565 1,160 32 2,965 2,667 471	29 522 33 1 3 9 1 33 60 1	18,516 136,460 34,341 38 257 7,826 885 38,304 77,049 299	25 36 12 9 50 6 5 76 2,000	10,19

Note.—Exclusive of the number and tonnage of vessels trading between Trinidad and Tobago.

(a) Including Spanish Possessions.

(b) Including "Africa," so described in the original returns.

11541-1

No. 12.—NUMBER and TONNAGE of VESSELS ENTERED and Cheared at each Port, with Cargoes and in Ballast during the Year 1900.

					Entered.				CLEARED.					
PORTS. WITH CA		TH CARGOES. IN BALLAST.		LLAST.	TOTAL.		WITH CARGOES.		In BALLAST.		TOTAL.			
		Vessels.	Tons.	Vessels.	Tons.	Vessels.	Tons.	Vessels.	Tons.	Vessels.	Tons.	Vessels.	Tons.	
Trinidad : Port of Spain San Fernando Brighton		2,400 37 2	512,291 1,559 1,854	453 12 30	24,659 125 24,088	2,853 49 32	536,950 1,684 25,942	2,286 42 26	520,109 155 22,132	527 8	13,118 1,372	2,813 50 26	533,227 1,527 22,132	
Tobago : Scarborough		48	25,917	8	1,604	56	27,521	60	28,137	1	1,374	61	29,511	
Total		2,487	541,621	503	50,476	2,990	592,097	2,414	570,533	536	15,864	2,950	586,397	

Note. - Exclusive of the number and tonnage of vessels trading between Trinidad and Tobago.

No. 13.—Value of Merchandise and of Bullion and Specie Imported for Home Consumption and for Transhipment, with the Value of Merchandise and of Bullion and Specie Exported and Transhipped in each of the Years 1898, 1899, and 1900.

	Years.				HOME CONSULT		EXPORTS (including TRANSHIPMENTS).				
		150	ns.			Merchandise.	Bullion and Specie.				
1898						£ 2,134,676	£ 159,265	£ 2,293,941	£ 2,211,174	£ 120,402	£ 2,331,576
1899		•••		•••		2,283,331	252,634	2,535,965	2,418,975	153,916	2,572,891
1900	•••	•••	•••	•••	•••	2,374,970	125,288	2,500,258	2,475,023	109,526	2, 584,549

Note.—Exclusive of the value of the trade between Trinidad and Tobago, which is treated as "Coasting" Trade.

No. 14.—Value of Merchandise and of Bullion and Specie Imported for Home Consumption and for Transhipment, with the Value of Merchandise and of Bullion and Specie Exported and Transhipped, from and to each Country, during the Year 1900.

		IMPORTS.			Exp	ORTS.	
Countries.	For Home Consump- tion.	For Tranship- ment.	TOTAL.	Produce of Trinidad and Tobago.	Produce of Other Countries.	Tranship- ments.	Total.
United Kingdom	£ 819,379	£ 62,515	£ 881,894	& 705,953	£ 77,028	£ 200,074	£ 983,058
British Possessions : East Indies North America West Indies Guiana Other	56,706 66,245 41,614 2,272 442		56,706 66,245 43,677 2,274 442	26,124 13,133 977 7,497	2,571 18,882 1,625	685 7,352 124	29,380 39,367 2,726 7,49
TOTAL BRITISH POSSESSIONS	167,279	2,065	169,344	47,731	23,078	8,161	78,97
Germany	28,592 6,402 63,719 3,486 2,602 8,702 15,978 550,352 304,850 263 1,655	3,464 47,142 7,210 6 139 1,554 55,053 347,901	32,056 53,544 70,929 3,442 2,741 8,702 17,532 605,405 652,751 263 1,655	55,498 17,678 254,452 12,800 366 1,695 414 583,841 5,254 2,041 3,564	7,709 23,559 50,480 609 254 — 1,139 130,630 70,975 —	5,418 19,850 1,973 780 — — — 77,968 212,825	68,624 61,085 286,905 14,166 622 1,695 1,555 792,435 289,056 2,796 3,566
Тотаь	1,973,209	527,049	2,500,258	1,691,282	366,218	527,049	2,584,54

Vote.—Exclusive of the value of the trade between Trinidad and Tobago, which is treated as "Coasting" Trade.

No. 15.—QUANTITIES and "ALUE of PRINCIPAL ARTICLES (including BULLION and SPECIE) IMPORTED for Home Consumption and for Transhipment from various Countries during the Year 1900.

ARTICLES, AND COUNTRIES WHENCE IMPORTED.	Quantities.	Value.	ARTICLES, AND COUNTRIES WHENCE IMPORTED.	Quantities.	Value,
Balata Gum : Venezuela	Lbs. 592,409	£ 41,677	Butter, &c.—cont. Oleomargarine: United States Other Foreign Countries	Lbs. 200,400 3,582	£ 5,483 66
Venezuela, for Tranship-	_	149,625	Total	203,982	5,549
Beer and Ale :	Gallons.		Candles: United Kingdom Other Countries		8,843 225
In the Wood: United Kingdom British West Indies	14,059 158	1,142 6	Total	-	9,068
Total	14,217	1,148	Cement: United Kingdom Germany	Barrels. 33,053 7,798	13,5 6 5 2,206
In the Bottle: United Kingdom Germany United States Other Countries	Doz. Qts. 89,002 4,659 8,833 113	34,797 1.277 2,402 39	Other Countries Total	1,032	268 16,039
Total	102,607	38,515	Cheese: United Kingdom United States Other Countries	Lbs. 22,865 174,861 46,432	733 4,686 1,403
Beer of all kinds: All Countries, for Transhipment	-	3,501	Total	244,158	6,822
Bicycles: United States Other Countries Total		3,544 288 3,832	Coal and Coke (See also "Patent Fuel"): United Kingdom British Possessions United States Total	Tons. 1,981 87 13,932 16,000	1,756 90 12,1 22 13,968
Books, Printed :			Cocoa, Raw: Venezuela	Lb». 4,543,273	137,865
United Kingdom United States Other Countries	=	4,864 1,123 332	Venezuela, for Tranship-	30,586	1,040
Total	-	6,819	Coffee: Venezuela Other Countries	Lbs. 376,161 38,221	6,796 135
Bread: United Kingdom British Possessions	Barrels. 1,330 91 23,413	2,151 92 10,804	Total	414,382	6,931
United States Total	24,834	13,047	'Venezuela for Tranship-	76,320	1,936
All Countries, for Tran- }	1,279	1,010	Cordage and Twine : United Kingdom United States Other Countries	-	4,461 4,365 455
Butter, &c. : Butter:	Lbs.		Total	-	9,281
United Kingdom British Possessions France United States Other Foreign Countries	178,810 17,459 349,131 46,079 4,398	7,073 994 12,695 1,824 302	Dholl (a): United Kingdom British East Indies British Guiana	Lbs. 694,540 854,550 82,500	3,087 3,207 365
Total	595,877	22,888	Total	1,631,590	6,659

(a) A kind of pea (Cytisus Cajan).

QUANTITIES and VALUE of PRINCIPAL ARTICLES (including BULLION and SPECIE) IMPORTED for Home Consumption and for Transhipment from various Countries during the Year 1900—continued.

ARTIOLES, AND COUNTRIES WHENCE IMPORTED.	Quantities.	Value.	Articles, and Countries whence Imported.	Quantities.	Value,
Earthenware and Glass- ware :		£	Hides . British West Indies	Ve. 1,568	£ 851
United Kingdom Germany		8,564 7,847	Venezuela	77,088	38,754
France	-	1,455	Total	78,656	39,605
United States Other Countries	i	1,828 406			
Total		20,100	Venezuela, for Tran-		62,468
Fish of all kinds: (a) United Kingdom British North America , West Indies		3,175 39,248 3,124	Lard: United Kingdom United States	Lbs. 200 1,413,588	5 23,090
United States Other Countries	1,524,973 191,523	15,077 1,596	ll l		
Total		62,220	Total	1,413,788	23,095
Flour and Meal: British North America United States Other Countries	Barrels. 2,550 190,227 1,232	2,490 154,016 1,312	Leather of all kinds (including Boots and Shoes): United Kingdom France United States Venezuela	_ _ _	45,892 2,057 8,244 931
Total	194,009	157,818	Other Countries	_	1,339
1001		101,010	Total		58,463
United States, for Tran-	8,330	8,206		-	
Furniture: United Kingdom Germany United States Other Countries	<u>-</u>	3,850 860 4,528 919	Live Stock: Horned Cattle: British Possessions Venezuela	No. 17 5,770 5,787	114 29,326 29,440
Total	_	10,137	Venezuela, for Tranship-	_	780
Grain: Maize and Oats: British North America United States Other Countries Total	Bushels. 20,486 174,954 1,969	2,307 17,789 255 20,351	Mules, Horses, and Asses: British West Indies United States Venezuela Other Countries	.Va. 355 384 560 2	3,445 6,729 4,726 60
			Total	1,251	14,960
Rice: United Kingdom British East Indies Germany Other Countries Total	Lbs. 10,651,062 8,985,811 280,220 335,873 20,252,966	61,994 46,937 1,455 1,959	Machinery: United Kingdom United States Other Countries	-	17,063 3,809 213
	,	,	Total		21,085
.Hardware, Cutlery, and Iron for Building (including Tools and Implements): United Kingdom Germany United States	_	67,213 1,646 20,844	Venezuela, for tranship-	-	1,642
Other Countries		1,560	Manure :	Tons.	20 ***
Total		91,263	United Kingdom British West Indies French West Indies United States	3,426 631 475 100	20,516 3,390 2,742 1,138
All Countries, for Tran-		22,735			

⁽a) The quantity and value of fish for transhipment are included under " Meate."

QUANTITIES and VALUE of PRINCIPAL ARTICLES (including BULLION and SPECIE) IMPORTED for HOME CONSUMPTION and for TRANSHIPMENT from VARIOUS COUNTRIES during the Year 1900—continued.

ARTICLES, AND COUNTRIES WHENCE IMPORTED.	Quantities.	Value.	ARTICLES, AND COUNTRIES WHENCE IMPORTED.	Quantities.	Value.
Meat of all kinds: United Kingdom United States Other Countries	Lbs. 182,586 6,021,663 57,343	£ 4,673 73,870 807	Rubber, Raw: Venezuela	Lbs. 90,319	£ 22,061
Total	6,261,592	79,350	Venezuela, for Tran-		2,593
Meat of all kinds (including "Fish"): All Countries, for Transhipment.		3,940	Soap: United Kingdom France United States	Lbs. 2,940,684 330,192 369,169	20,718 2,065 3,104
			United States Other Countries	15,997	118
Medicines: United Kingdom Germany United States		8,525 941 3,554	Total	3,656,042	26,005
Other Countries		1,118	Spirits:	İ	
Total		14,138	Prondy, Gin, Rum, and Whiskey: United Kingdom Holland	Gallons. 23,032 6,962	10,725 2,146
Milk, Condensed: United Kingdom	_	14,238	France Other Countries	4,327 2,788	2,567 1,052
Other Countries		87	Total	37,109	16,490
Total	-	14,375	All kinds: All Countries, for Tran-1	17.007	. 001
Dil Meal: United Kingdom United States	Lbs. 6,250 4,698,421	20 14,262	shipment	15,685	5,281
Total	4,704,671	14,282	Sugar:	Lbs.	1 - 70
10/41			United Kingdom Germany United States Other Foreign Countries	168,984 184,670 123,674 49,144	1,572 1,422 1.387 697
Oil: Kernsena: British West Indies United States	Gallons, 1,217 439,240	51 20,562	Total	526,472	5,078
Total	440,457	20,613	Tea:	Lbs. 72,937	2,935
Olive, and other edible Oils:	Gallons.			-	·
United Kingdom France	3,841 18,754	899 4,871	Textile Manufactures: Wearing Apparel and		
United States Other Countries	8,123 1,636	936 298	Haberdashery: United Kingdom	- !	63,117
Total		7,004	British West Indies Germany	_ '	2,186 1,399
- ***** ***			France Spain		4,081 1,531
.	1		United States Other Countries		2,119 207
Paper and Stationery : United Kingdom	_	10,363	Total		74,640
France United States Other Countries	=	3,409 1,117 686			
Total		15,575	Hats: United Kingdom France	_	9,076 2,659
			Other Countries		212
Patent Fuel: United Kingdom	Tons. 8,866	14,233	Total		11,947
Peas: United States Other Countries		6,608 1,644	Empty Bags: United Kingdom British East Indies Other Countries	=	19,874 4,453 660
Total		8,252	Total		24,987
			=		·

QUANTITIES and VALUE of PRINCIPAL ARTICLES (including BULLION and SPECIE) IMPORTED for HOME CONSUMPTION and for Transhipment from various Countries during the Year 1900—continued.

ARTIOLES, AND COUNTRIES WHENCE IMPORTED.	Quantities.	Value.	ARTICLES, AND COUNTRIES WHENCE IMPORTED.	Quantities.	Value.
Textile Manufactures—		£	Wine of all kinds: United Kingdom France	Gallons. 5,827 103,435	£ 2,392 14,297
United Kingdom	_ i	204,885	Spain		10,687
France	-	1,827	Spain Other Countries	7,855	1,193
United States Other Countries	_	7,877 1,986	Total	196,225	28,569
				100,220	20,000
Total		216,575			
All kinds: All Countlies, for Transhipment	_	52,957	All Countries, for Tran-tshipment	43,456	5,915
- · · · · · · · · · · · · · · · · · · ·			Wood and Timber:	1	
Tobacco: Unmanufactured: United States	Lbs. 562,553	10,445	Lumber: British North America United States Other Countries	Feet 1,740,415 10,360,770 159,927	8,525 45,070 1,314
Other Countries	1,130	65	-		 -
Total	563,683	10,510	10001	12,261,112	54,909
Manufactured (including Cigars and Cigarettes): United Kingdom British West Indies United States Other Countries	Lbs. 45,178 2,199 11,050 1,480	4,402 1,079 1,962 319	Bullion and Specie: Bullion: Gold: Venezuela, for Transhipment.		72,650
Total	59,907	7,762	Specie : Gold :		
Unmanufactured : All Countries, for Transhipment	113,648	4,559	United Kingdom British West Indies Danish West Indies United States Venezuela	=	16,917 4,410 2,097 5,825 11,685
			Total	-	40,934
Tonca Beans: United States	_	5 2,617			
Total		2,622	Silver: British West Indies Danish , , United States	=	5,113 198 6,393
Venezuela, for Tranship-	_	6,935	Total	_	11,704
Vegetables, Fresh : United Kingdom		1,996	TOTAL VALUE OF PRIN-)		
British North America	_	8,426	CIPAL AND OTHER ARTICLES IMPORTED FOR HOME CONSUMP-	£1,973	209
Portugal		4,525 7,504	FOR HOME CONSUMP-	,	•
Spain	_	2,482	TION.		
Venezuela Other Countries		1,802 1,490	For Transhipment	£527,	049
Total		28,225	me	40.500	nro.
- 50000		20,220	TOTAL	£2,50 0	,258

Note. - The figures in the Table are exclusive of the Trade between Trinidad and Tobago.

No. 16.—QUANTITIES and VALUE of PRINCIPAL ARTICLES of DOMESTIC PRODUCE EXPORTED to VARIOUS COUNTRIES during the Year 1900.

ARTICLES, AND COUNTRIES TO WHICH EXPORTED.	Quantities.	Value.	ARTIOLES, AND COUNTRIES TO WHICH EXPORTED.	Quantities.	Value.
Asphalt, Rawand Beiled United Kingdom Germany Holland France Austria-Hungary United States Mexico Other Countries Total	7008. 21,058 19,577 4,026 4,436 863 106,968 1,024 800	£ 25,747 25,807 6,980 4,929 1,726 109,135 1,024 731	Spirits: Bitters: United Kingdom British West Indies Germany United States Other Countries Total	Gallous. 13,051 810 8,319 13,222 1,736	£ 13,051 810 8,319 13,222 1,736
Cocoa: United Kingdom British North America Germany Holland France United States Other Foreign Countries	Cwts. 104,795 3,432 3,011 3,083 81,542 74,721 650 271,284	340,584 7,442 9,128 8,467 248,600 236,150 2,197 852,568	Rum: United Kingdom Other Countries Total	Gallons. 29,955 3,593 33,548	3,64 2 398 1,040
Cocoanuts: United Kingdom United States Other Countries Total	No. 6,261,091 2,327,085 977,612 9,565,818	9,391 4,654 1,520 15,565	Sugar: Raw: United Kingdom British North America , West Indies United States Other Countries	10,887	302,705 15,987 5,802 218,141 7,374
Molasses: United Kingdom British North America Holland French West Indies Portugal United States Other Countries Total	Gallons, 108,172 44,742 62,970 401,134 42,000 26,412 91,849 777,279	4,325 1,788 1,879 12,130 1,680 711 3,652	Total Total Value of Principal and other Articles of Domestic Produce Exported		550,009

Note.—The figures in the Table are exclusive of the trade between Trinidad and Tobago.

No. 17.—RATES and AMOUNT of CUSTOMS DUTIES LEVIED on PRINCIPAL DUTIABLE ARTICLES IMPORTED, and on all DUTIABLE ARTICLES EXPORTED during the Year 1900.

			Princi	PAL I	RATES OF IMPORT DUTY LEVIED DURING 1900.	AMOUNT RECEIVE					
				IM	PORT	DUTIES	3.				g.
Bread		•••	•••			•••	•••	•••	per Barrel.	16.	1,242
Butter ar	nd Butt	er St	ıbstitute	s	•••			•••	per Lb.	Butter and Ghee, 1d. \ Oleomargarine, \frac{1}{2}d. \	3,029
Cement	•••							··· ,	per Barrel	6d.	998
Flour, W	heaten			•••	•••	•••	•••	{	per Barrel of \\196 Lbs.	3s, 4d,	30,673
Grain : Maize : Rice	and Oat	8		·				•••	per Bushel, per 100 Lbs.	4d. 2s, 2d.	3,290 21,941
Hardwar	e, Cutle	ery, a	nd Iron	monge	ery				ad ral.	5°/°	3,508
Lard					•••	•••	•••	•••	per 100 Lbs.	4s. 2d.	2,945
Leather o	of all ki	inds	(includi	ng Bo	ots and	Shoes)		ad val.	3°/c	2,489
Live Sto	ck, Oxe	n	•••	•••	•••				Each	10s.	2,894
	uors : Wood Bottle	···	 						per Gallon. per Doz. Qts.	10d. 1s. 6d	592 7,696

RATES and AMOUNT of CUSTOMS DUTIES LEVIED on PRINCIPAL DUTIABLE ARTICLES IMPORTED, and on all DUTIABLE ARTICLES EXPORTED, during the Year 1900—continued.

			Prin	CIPAL	Dutia	BE A	RTICLES	•		RATES OF IMPORT DUTY LEVIED DURING 1900.	AMOUNT RECEIVED
-			IMI	PORT 1	DUTIES	-cont	inued.				£
Matches .	•••	•••		•••		•••	•••		per Gross Boxes.	2s. 6d.	1,109
Oil, Kerose	ne	•••	•••	•••	•••	•••	•••		per Gallon.	9d.	16,517
" Olive,	and o	ther e	dible	Oils	•••				, ,,	1s. 3d.	1,944
" Other										1s. 3d.	2,182
•)	•••	•••	•••	•••	"	·	1
Opium an d	Gan	ja,	•••	•••	•••	•••	•••	•••	per Lb.	15s.	4,277
Soap .	•••	•••	•••	•••	•••	•••	•••	•••	per 100 Lbs.	2s. 1d.	3,808
Spirits : Brandy									per Gallon.	, ,	5,156
Gin .	•••	•••	•••	•••	•••	•••	•••	•••	n	(a) 10s. 6d.	5,510
Rum . Whiskey	•••	•••	•••	•••	•••	•••	•••	•••	**	(6) 100. 0	172. 8,644
•		•••	•••	•••	•••	•••	•••	•••	"	,	()
	•••	••	•••	•••	•••	•••	•••	•••	per 100 Lb*.	10s.	2,632
Tea .	•••	•••	•••	•••	•••	•••	•••	•••	per Lb .	6d.	1,823
Textile Ma			:							l	
Wearing Other	Appa	urel	•••	•••	•••	•••	•••	•••	ad val.	5%	2,673 11,511
	•	•••								'	1
Tobacco, U				•••	•	•••	•••	•••	per Lh .	1s. 3d.	35,230
" M	fanuf	acture	đ	•••	••	•••	•••	•••	33	38.	6,908
" C	ligars	and C	igare	ttes		•••	•••	•••	**	5#.	3,463
Wine: In the W If conf 23 32 42	tainir degre	ng less es of s	pirit "	- (v)	•••	•••		 	per Gallon " "	1s. 3d. 1s. 9d. 3s. 3d.	6,848 7,135 100
in the B Sparki		:		•••	•••	•••		•••	"	6s. 0d.	476
Other If		ining !	less ti	nan 42	degree	s of sp	irit (b)	•••	"	3s. 3d.	1,734
Wood and	Timb	er:									
Lumber	•••	•••	••			•	•••	•••	{ per 1,000 super. } Feet. }	8s. 4d.	5,109
То	TAL .	Akour	NT OF	Імроі	rt Dut	Y REC	EIVED (n Pi	RINCIPAL AND OTE	HER ARTICLES	229,856
				Ex	PORT I) utire	٠.			s. d.	
				For 6	Peneral	Purpo					
Asphalt, R	aw	•••	•••	•••	•••	***	••• pe	r To	n or per 240 Galls.	5 0	Π
., В	oiled	•••	•••	•••	•••	•••	•••		per Ton	7 6	
Petroleum	:									`	39,538
Crude .	•••	•••	•••	•••	• ••	•••	•••	p	er 240 Galls.	8 0	
Distilled		 refined	•••	•••	•••	•••	•••		"	16 0	
"									"		AMOUNT PAID IN' THE IMMIGRATION FUND.
			F	or Imi	nigratio	on Pur	poses.				£
		•••	•••	•••		•••	•••		per 1,000	0 9	353
Cocoanuts			•••			•••	•••		per 100 Lbs.	0 9	12,695
	•••				•••	•••	•••		•	0 9	50
Cocoa .					•••	•••	•••		77	1	}}
Coffee	•••	•••	•••	•••					100 Gall-	0 4	1 090
Cocoa .	•••		•••	•••	•••	•••	•••	p	r 100 Galls.	2 6	1,029
Cocoa .	•••	•••			•••	•••	•••	pe	er 100 Galls.	2 6 4 4	1,029 308 11,391

⁽a) If not exceeding proof; and 1d, per gallon in addition for every degree of strength above proof.

(i) With an additional duty of 3d, per gallon for every degree of strength beyond 42 degrees.

No. 18.—AMOUNT DEPOSITED IN and WITHDRAWN from the GOVERNMENT SAVINGS BANKS during the Year 1900, with the NUMBER of DEPOSITORS and AMOUNT standing to their CREDIT at the end of that Year.

		AMOUNT.	
Number of Depositors,	DEPOSITED.	WITHDRAWN.	STANDING TO CREDIT OF DEPOSITORS AT END OF YEAR (INCLUDING INTEREST CREDITED).
13,464	(a) 232,924	£ 211,093	£ 277,759

(a) Including Interest.

No. 19.-NUMBER OF LETTERS, &c., dealt with during the Year 1900.

-	LETTERS AND POST CARDS		PARCELS.
Internal	No. 598,272	No. 188,028	No. 8,847
External (from and to places abroad)	1,142,034	502,310	10,729
Тотаь	1,740,306	690,338	19,576

Note.-There were 62 Post Offices in the Colony in 1900.

No. 20.—Number of Money Order Offices and Amount of Money Order Transactions between the Colony and Places Abroad during the Year 1900.

NJMBER OF MONEY ORDER	Money (Orders.
OFFICES.	Issued.	Paid.
13	£ 49,355	£ 7,058
		.,

No. 21.—TOTAL RECEIPTS and WORKING EXPENSES of the TRINIDAD GOVERNMENT RAILWAY during the Year 1900, with LENGTH of LINE open for TRAFFIC and COST of CONSTRUCTION at the end of that Year.

LENGTH OF		1	Working	Cost of Construction				
LINE OPEN FOR TRAFFIC.	Passengers.	Parcels.	Goods.	Other, (a)	TOTAL.	Expenses.(b)	THE YEAR.	
Miles.	£ 47,620	£ 4,428	£ 23,921	£ 2,063	£ 78,027	£ 54,107	£ 877,801	

(a) Including receipts from Telegraphs and Telephones, and also the Rent (250%) of the San Fernando Tramway
 (7) miles in length), leased to the Cipero Commissioners.
 (b) Including Working Expenditure of Telegraphs and Telephones.

No. 22.—EXTENT OF LAND GRANTED OF SOLD in TRINIDAD during the Year 1900, together with the TOTAL EXTENT GRANTED or SOLD and the TOTAL EXTENT remaining UNALIENATED at the end of that Year.

LAND GRANTED AND SOLD. (a)	TOTAL EXTENT OF LAND GRANTED OR SOLD AT THE END OF THE YEAR. (a)	EXTENT OF LAND REMAINING UNALIERATED AT END OF YEAR.	
Acres.	Acres.	Acres.	
13,856	479,410	640,590	
	(a) Exclusive of village let	s sold.	

ray consequent to the control of the

No. 23.—Approximate Extent of Land under Various Kinds of Crops and Produce thereof during the Year 1900.

		Ехте	NT.	-		Produce.							
Sugar Can	e		•••		Aores. 52,000	Sugar : Vacuum Pan Centrifugal				Tons. 41,988 3,129			
						Muscovado	•••			1,160			
						Tor.	AL	•••	•••	46,277			
Cocoa		•••	•••		190,000		Lbs 30,383						
Coffee			•••	•••	4,000	Prod	uction	not len	กษท				
Cocoanuts					12,000	(For number	of Coc	oanuts	expor	rted, sce			
Rice			•••	•••	7,500]	Table 1	10. 10).					

No. 24.—AVERAGE PRICES of VARIOUS ARTICLES OF USE OR CONSUMPTION during the Year 1900.

	1	ARTIO	LES.				PRICES.
Beer			•••	•••		per Bottle.	£ s. d.
Beef	•••	•••		•••		per Lb.	0 0 6
Bread, Wheaten	•••	•••	•••		•••	, ,,	0 0 2
Butter, Salt	•••	•••	•••	•••		"	0 1 3
" Fresh …	•••	•••	•••	•••	•••	,,	1s. Sd. to 2s.
Cheese	•••	•••	•••	•••	•••	**	0 1 3
Coffee, ground	•••	•••	•••	•••		"	0 1 0
Flour, Wheaten	•••	•••	•••	per	Barrel	of 196 Lbs.	1 5 0
ive Stock : Goats		•••	•••	•••	•••	Each	8s. to 12s. 6d.
	ed Cattle	•••	•••	•••	•••		10/.
Horse			•••	•••	•••	,.	20l. to 50l.
Sneep Swin	(Impor	wa)	•••	•••	•••	,,	2 0 0
VT:11.		•••	•••	•••	•••	()	2l. to 2l. 10s.
· · · · · · · · · · · · · · · · · · ·	•••	•••	•••	•••	•••	per Quart	0 1 2
T)1	•••	•••	•••	•••	•••	per Lb.	$\begin{array}{cccc} 0 & 1 & 3 \\ 0 & 0 & 7\frac{1}{2} \end{array}$
Rice, Brown East	ndian	•••	•••	•••	•••	**	0 0 2
Cale		•••	•••	•••	•••	"	0 0 04
Spirits, Brandy	•••	•••		•••	•••	per Bottle.	0 5 0
Sugar, Refined	•••	•••	•••	•••	•••	per Lb.	0 0 21
Tea	•••		•••			•	2s, to 3s.
Tobacco, unmanuf		•••				,,	0 1 8
Wine	***			• • • • • • • • • • • • • • • • • • • •		per Bottle.	0 4 0

No. 25.—AVERAGE RATES of WAGES for VARIOUS DESCRIPTIONS Of LABOUR during the Year 1900.

	1	Descri	PTION	s of I	ABOUI	ι.		RATES OF WAGES,
Domestic	•••						per Annum	12l. 10s. to 25l.
Prædial					•••		per Day	10d. to 2s. 6d,
Trades	•••		•••			•••	"	1s. 8d. to 6s. 3d.

No. 26.—ABSTRACT of METEOROLOGICAL OBSERVATIONS taken at the ROYAL BOTANIC GARDENS, TRINIDAD (130 feet above sea-level), during the Year 1900.

						Temperatur	e of the Air i	n the Shade.	Humidity (Com-	
	N	[ONTH	8.			Mean. Maximum.	Mean. Minimum.	Mean.	plete Satura- tion=100.)	RAINPALL.
January						Deg. Fah. 87.6	Deg. Fah. 69·3	Deg. Fah. 66·2	Per Cent.	Inches. 3.56
February	•••	•••	•••	•••		88•5	69·4	65.6	76	0.76
March	•••	•••	•••	•••		88.3	70.8	68.9	75	2.72
April	•••	•••	•••	•••		89.6	71.5	69.8	82	4·10
May	•••	•••	•••	•••	•••	89.6	70.6	69-4	81	4-14
June	•••	•••	•••	•••		87.0	71.9	70.8	84	12.99
July	•••		•••	•••		87.0	71.6	70.0	85	7.95
August	•••	•••	•••	•••		84.6	71.4	68-6	77	11.07
Sep tember	•••	•••	•••	•••		89.5	71.9	67-4	83	5.52
October	•••	•••	•••	•••		89.2	72.8	67.8	79	6·5 3
November	•••	•••	•••	•••		87.0	70.0	60.2	85	5-41
December	•••	•••	•••	•••		87•0	69•5	60-2	83	2.61
For	R THE	Year				87•9	70-9	67:1	80	67:36

BRITISH GUIANA.

No. 1.—ESTIMATED AREA, and POPULATION of EACH SEX, according to the CENSUS taken interaction cach of the Years 1881 and 1891.

••	ESTIMATED ABEA.	YEARS.	Males.	Females.	Total.	
	Square Miles. 109,000	1881 1891	No. 140,134 151,759	No. 112,052 126,569	No. 252,186 · 278,328	

(a) Including 7,656 Aborigines in 1881 and 7,463 in 1891. It is estimated that there are, in addition, about 10,000 Aborigines living in the forests of the Golony who were not counted by the Census enumerators. The estimated population of the Colony (inclusive of aborigines) on 31st December, 1900, was 294,943. No Census was taken in 1901.

W. No. 2.-Number of Births and Deaths Registered during the Year 1900.

	Pirths.	DEATHS.	
****	10,817	7,473	

Note.—The number of Marriages cannot be given, as the records are very incomplete.

No. 3.—Number of Immigrants and Emigrants of Each Sex, from and to India, and Amount of Savings taken away by Coolie Emigrants during the Year 1900.

					Immigrants.			E	MIGRANT	s.	Savings of Emigrants.		
PLACES FROM AND TO WHICH ARRIVED AND DEPARTED.				Males.	Females.	TOTAL.	Males.	Females.	TOTAL.	Remitted through Government.	· Estimated Value of Jewellery taken away.		
Calcutta Madras					2,942	1,522	4,464	682 44	277	959 58	£ 7,165	£ 1,167	
Total	•••	•••			2,942	1,522	4,464	726	291	1,017	7,165	1,167	

(a) Exclusive of 6 Immigrants brought from India at their own expense.

No. 4.—Number of State-aided Primary Schools, and of Scholars on the Registers and in Average Attendance, during the Year 1900.

Number of Schools.	Number of Scholars.						
Number of Schools,	On the Registers.	In Average Attendance.					
212	27,512	16,397					

Note.—Secondary Education is provided for by the Government Institution known as Queen's College, and by a few private schools. The total average attendance of schoolars receiving secondary education was about 300 in 1900.

No. 5.—Number of Persons Apprehended or Summoned, Convicted, and Acquitted, during the Year ended 31st March 1901.

Number of Persons Apprehended or Summoned											
ı		Number of									
	For Prædial Larceny.	For other Offences against Property.	For Offences against the Person.	For other Offences.	Total.	PERSONS ACQUITTED OB DISCHARGED.					
In Inferior Courts In Superior Courts	326 _•	1,201 52	2,083 35	7,210 5	10,820 92	10,319 51					

No. 6.—TOTAL GROSS AMOUNT of PUBLIC REVENUE and EXPENDITURE in each of the Years ended 31st March 1899, 1900 and 1901.

· · ·	1898-9.	1899-1900.	1900-1.	
REVENUE (a)	£ 516,967 525,388	£ 531,096 525,543	£ 502,187 505,492	,

⁽a) Exclusive of Loans raised and advances repaid.

No. 7.—AMOUNT of the VARIOUS BRANCHES of PUBLIC REVENUE and EXPENDITURE during the Year ended 31st March 1901.

BRANCHES OF REVENUE.	GROSS AMOUNT.	BRANCHES OF EXPENDITURE.	GROSS AMOUNT.
Custom*: Import Duties Beacon and Tonnage Dues Storage, &c	£ 300,293 8,232 2,081 18,992 2,962 404 59,977 27,784 17,776 8,204 8,824 3,948 3,239 1,278 17,957 11,577 3,568 5,391	Governor Secretariat and Registrar's Department Auditor-General's Department. Receiver-General's Department. Engineer's, Crown Lands, and Harbours Department Customs Department Judicial Police Prisons Education Ecclesiastical Poor Relief Medical Department and Laboratory Hospitals and Asylums Bourd of Health Militia Post Office and Local Telegraph and Telephone Service Payments to West India and Panama Telegraph Company Mines' Department Botanic Gardens Public Works Roads Steam Communication Pensions and Allowances Inmigration (a) Public Debt Interest Municipal Miscellaneous	£ 5,200 5,759 3,290 15,221 15,633 11,552 28,731 49,884 14,876 31,610 21,943 13,611 21,977 33,901 2,090 5,252 26,895 4,129 7,626 5,090 21,569 19,951 16,187 18,468 28,866 38,952 4,990 11,795 20,944
Total	502,187	Тотац	505,492
Repayment of Loans and Advances Loans raised	7,763 28,900	Expenditure from Loaus on Public } Works	3,443

 ⁽a) Contribution from the General Revenue to the expenditure borne by the Immigration Fund, in connection with the introduction of plantation labour, being our-third of such expenditure.
 (b) The Excise Duty on rum was reduced from \$2.50 to \$2.15 per gallon during the year.

⁽b) Inclusive of payments to the Sinking Fund.

No. 8.—TOTAL AMOUNT of PUBLIC DEBT, at VARIOUS RATES of INTEREST, outstanding on the 31st March 1901, with the AMOUNT of the SINKING FUND in Hand on that Date.

n_maketa_maketa_	RATES OF INTEREST.	AMOUNT.
Loans for Public Works and General Purposes	Per cent. 4 3½ 3, 3½, and 3¾ 3 and 3½	£ 244,500 265,000 178,900 200,000
TOTAL AMOUNT OF DEBT OUTSTANDING ON 318T MARCH, 1901		(b) 888,400
Amount of Sinking Fund	_	93,235

⁽a) The capital and interest are payable out of moneys received (as indenture fees, &c.) from planters, which are not included in the Colonial Revenue statements.

(b) Exclusive of 66,3807. advanced by the Crown Agents to pay off loans raised under Ordinance 7 of 1887 pending issue of new bonds.

No. 9.—Number and Tonnage of British and Foreign Vessels Entered and Cleared in each of the Years ended 31st March 1899, 1900, and 1901.

				ENTI	ERED.		CLEARED.						
YEARS.		BRITISH.		Foreign.		TOTAL.		BRITISH.		FOREIGN.		Total.	
		Vessels.	Tons.	Vessels.	Tons.	Vessels.	Tons.	Vessels.	Tons.	Vessels.	Tons.	Vessels.	Tons.
1898 -9	•••	337	208,452	272	115,323	609	323,775	344	209,459	284	115,474	628	324,933
1899 -1900		403	220,404	288	112,098	691	332,502	408	214,991	272	105,982	680	320,973
1900-1	•••	543	224,765	441	130,374	984	355,139	553	224,352	432	130,437	985	354,789

No. 10.—Number and Tonnage of Sailing and Steam Vessels of each Nation Entered and Cleared during the Year ended 31st March 1901.

	-			ENTERED.							CLEARED.						
NATIONALITY OF Vessels.		SAILING.		STEAM.		TOTAL.		SAILING.		STEAM.		TOTAL.					
			Vessels.	Tons.	Vessels.	Tons.	Vessels.	Tons.	Vessels.	Tons.	Vessels.	Tons.	Vessels.	Tons.			
British			380	28,334	163	196,431	543	221,765	390	28,321	163	196,031	553	224,352			
Russian	•••		6	1,984	_	_	6	1,984	5	1,680	-	-	. 5	1,680			
Norwegian	•••		15	6,330	21	24,989	36	31,319	14	5,885	21	24,975	35	30,860			
German	•••	•••	_	_	8	7,932	8	7,932	_		8	7,932	8	7,932			
Dutch		•••	197	976	76	52,566	278	53,542	187	981	75	52,317	262	53,298			
French	•••	•••	1	1	49	17,890	50	17,891	2	2	50	18,092	52	18,094			
Portuguese	•••	•••	4	1,057	-	-	4	1,057	5	1,354	_	_	5	1,354			
American	•••		27	15,224	1	1,225	28	16,449	28	15,794	1	1,225	29	17,019			
Other	•••	•••	36	200	_	-	36	200	36	200	_		86	200			
Ton	TAL	•••	666	54,106	318	301,033	984	355,139	. 667	54,217	318	300,572	985	354,789			

No. 11.—NUMBER and TONNAGE of BRITISH and FOREIGN VESSELS ENTERED and CLEARED from and to each Country, with Cargoes and in Ballast, during the Year ended 31st March 1901.

		With C	ARGOES.	:		In Ba	LLAST.		With (CARGOES .	AND IN B.	ALLAST.
COUNTRIES FROM AND TO WHICH ENTERED AND CLEARED.	Brit	тан.	For	eign.	Вигт	Iвн.	Fort	ngn.	Вкг	nall.	Fore	agn.
AND CLEARED.	Vessels.	Tons.	Vessels.	Tons.	Vessels.	Tons.	Vessels.	Tons.	Vessels.	Tons.	Vessels.	Tons.
						ENTE	ERED.				-	
United Kingdom	21	23,295	19	7,787	2	3,131	_	_	23	26,426	19	7,787
British Possessions : South Africa		_		_	1	1,474	! -	_	1	1,474	_	_
India	7	11,417	_			_	! —	_	7	11,417	;	_
North America	19	6,108	3	2,568	l – .		: -	_	19	6,108	. 3	2,568
West Indies	176	114,622	39	34,534	6	4,964	5	1,764	182	119,586	14	36,298
Holland		_	1	1,155	_			_	_	; 	1	1,155
Dutch Possessions	156	30,745	96	36,080	138	11,136	166	5,851	294	41,881	262	41,931
French .,	1	24	13	5,215	_ '		9	1.039	1	24	22	6,254
Portugal (a)	3	2,767	3	891	_ :		1	409	3	2,767		1,300
United States	12	14,584	37	28,927	_	_	_		12	14,584	37 1	28,927
Venezuela	_		37	454	_		7	1,414	_	_	14	1,868
Other Foreign Countries	1	498	2	316			3	1,970	1	498	5	2,286
Totals of British) AND OF FOREIGN	396	204,060	250	117,927	147	20,705	191	12,447	543	224,765	411	130,374
Vessels		64	16			38	38			91	34	
TOTAL Tons		321	,987			33,1	52			355	139	
						CLE	ARED.			-*		
United Kingdom	17	18,522	14	5,472					17	18,522	14	5,472
British Possessions :	1	-		j .,,,,		1:00			2	3,131		
India	12	1,603	ļ -,	957	2	1,528 1,262	1	166	14	7,633	2	1,123
North America West Indies	144	6,371 75,149	39	34,402	28	20,607	28	18,685	172	95,756	67	53,087
,,,,,,,,	131	10,140	4	2,571	1 20	20,001		10,000		1	4	2,571
	195	11 710	153	28,847	112	4,000	91	3,127	307	45,742	244	31,974
Dutch Possessions	195	41,742	20	5,010	1 112	885		0,121	6	2,633	20	5,010
Paulu (a)	0	1,748	20	594	_ '		1	297	l _		3	891
77-14-2 69-4	- 00	11.000	23	24,694	7	7,801		940	33	19,501	26	25,634
,	26	41,700	39	858		7,001	10	1,922		10,001	49	2,780
Other Foreign Countries	_	_	-		2	1,434	i	1,895	2	1,434	, 3	1,895
Totals of British)	400	186,835	295	103,405	153	37,517	137	27,032	553	224,352	432	130,437
(Vessels		6	95		~	2	90			98	35	
TOTAL Tons		290	,240			64,	,549			354	,789	

(a) Including Portuguese Possessions.

No. 12.—Number and Tonnage of Vessels Entered and Cleared at each Port with Cargoes and in Ballast during the Year ended 31st March 1901.

			ENTE	RED.					CLEA	RED.		
Роктз.	WITH C	ARGOES.	In Ba	LLAST.	То	TAL.	With C	ARGOES.	In Ba	LLAST.	To	TAL,
	Vessels.	Tons.	Vessels.	Tons.	Vessels.	Tons.	Vessels.	Tons.	Vessels.	Tons.	Vessels.	Tons.
Georgetown, Deme-	452	318,994	51	31,548	503	350,542	412	288,749	92	62,439	504	351,188
New Amsterdam, Berbice.	4	1,936	1	18	5	1,954	4	246	2	900	6	1,146
North West District (Morawhanna).	35	50	-	-	. 35	50	35	50	-		35	50
Springlands	155	1,007	286	1,586	141	2,593	244	1,195	196	1,210	440	2,405
TOTAL	646	321,987	338	33,152	984	355,139	695	290,240	290	64,549	985	354,789

No. 13.—Total Value of the Imports and Exports of Merchandise and of Bullion and Specie, in each of the Years ended 31st March 1899, 1900, and 1901.

İ	IMPORTS.					Expórts.			
YEARS.	Merchandise.	Bullion and Specie.	TOTAL.	Merchandise.	Bullion and Specie.	TOTAL.			
1898-9	£	£	£	£	£	£			
	1,335,089	36,323	1,371,412	1,347,376	428,315	1,775,691			
1899-1900	1,259.076	59,625	1,318,701	1,445,463	482,497	1,927,960			
1900-1	1,366,393	27,136	1,393,529	1,643,106	425,300	2,068,406			

Notes.—The value of dutiable articles "warehoused for exportation and transhipped" is included in the figures given in the above table.

Conversions into £ sterling have been made at the nominal rate of 4s, 2d, per dollar.

No. 14.—TOTAL VALUE of IMPORTS and EXPORTS (including BULLION and SPECIE) from and to EACH COUNTRY, distinguishing the EXPORTS of DOMESTIC and OTHER PRODUCE, during the Year ended 31st March 1901.

								Exports.	
	Cou	NTRI	ES.			Imports.	Produce of British Guiana.	Produce of Other Countries.	TOTAL.
United Kingdom			•••	•••	•••	 £ 673,020	£ 936,976	£ 12,032	£ 949,008
British Possessions : ! India North America Bermuda West Indies			•••	•••		 85,476 77,849 132 28,121	33,768 1,527 12,252	61 4,144 6,340	61 37,912 1,527 18,592
	Тота	AL BR	ITIBII	Posse	SSIONS	 191,578	47,547	10,545	58,092
Germany Holland Dutch Guiana France French Guiana Portuguese Possession United States Foreign West Indies Other Foreign Countr	•••		•••			 4,582 9,437 956 12,190 2,956 6,071 396,111 804 9,501 86,323	2 10,049 6,173 2,938 1,175 1,858 884,165 5,022		2 10,049 26,096 4,836 16,367 1,863 909,481 5,211 1,078 86,323
	Тота	AL.	•••	•••	•••	 1,393,529	1,895,914	172,492	2,068,406

Note —Conversions into £ sterling have been made at the nominal rate of 4s. 2d. per dollar.

(a) In years previous to 1900-01, the value of the transit trade was allocated to the respective countries concerned. It is now stated separately for the first time.

No 15.—QUANTITIES and VALUE of PRINCIPAL ARTICLES (including BULLION and SPECIE) IMPORTED from VARIOUS COUNTRIES during the Year ended 31st March 1901.

ARTIOLES, AND COUNTRIES WHENCE IMPORTED.	Quantities.	Value.	ARTIOLES, AND COUNTRIES WHENCE IMPORTED.	Quantities.	Value.
Bags and Sacks:	No.	. \$	Cabinetware and Uphol-		\$
United Kingdom India	175,775 685,370	19,287 63,104	stery: United Kingdom	· —	2,922
Total		82,391	United States Other Countries	_	2,208 1,718
10uit	301,143	02,001	the second	<u> </u> ,-	
			Total		6,848
Beef, Pickled :	Barrels.	0= 434	4	ALL TIMESTER	
United States Other Countries	7,962 18	87,626 624	Cement:	Barrels.	
Total	7,980	88,250	United Kingdom	13,038	30,589 200
20000 110			Total		30,789
Beer and all kinds of			10041	10,100	
Beer and all kinds of Malt Liquor: United Kingdom		91,899			
Other Countries	-	4,516	Cheese:	Lbs. 128,121	15 800
Total		96,415	Holland United States	37,514	15,826 4,956
		· · · · · · · · · · · · · · · · · · ·	Other Countries		6,372
Bicycles and Tricycles			Total	210,222	27,154
(including parts): United Kingdom		9,787			
United States Other Countries	_	11,408 731	Clothing: United Kingdom		33.021
			Other Countries	-	475
Total	-	21,926	Total		33,496
Dealer Drinted					·····
Books, Printed: United Kingdom	_	14,351	Coal, Patent Fuel, and	777.7	
Other Countries		1,958	Coke: United Kingdom	Hhds. Tons. 20,169	107,416
Total	_	16,309	United States	1 13,592	65,676
			Total	7 33,761	173,092
Boots and Shoes: United Kingdom		107,570			
United States Other Countries	_	16,991 79	Cocoa, Raw: British West Indies	Lbs. 27	_
			Dutch Guiana	1,958,399	2 184,148
Total	·	124,640	Total	1,958,426	184,150
Bread, Biscuits, and			-		
Crackers:	Lbs.	0.000	Coffee (including coffee		
United States Other Countries	273,850 48,575	8,852 1,529	substitutes): British West Indies	Lhs. 87,953	7,342
Total	322,425	10,381	United States	56,666 116,418	4,961 9,808
10000 ,		,	Other Countries	41,201	3,201
			Total	302,238	25,312
Bricks: United Kingdom	No. 647,300	10,733			
Portuguese Possessions	15,000	101	Confectionery:	Lbs.	
Total	€62,300	10,834	United Kingdom Other Countries	84,091 2,027	10,595 344
			Total	86,118	10,939
Building Materials (see					
also "Lime"): United Kingdom	-	7,719	Cordage :	Crots.	
United States		3,213	United Kingdom	1,890 299	18,505 2,713
Total	-	10,932	United States	489	4,319
			Total	2,678	25,537
Butter (see also "Ghee," &c.): United Kingdom	Lhs. 145,410	30,130			
British Possessions	17,253 202,632	4,059 33,110	Cornmeal and Oatmeal:	Lbs.	
United States	32,422	4,596	United States	1,022,564 108,828	13,367 2,555
Other Foreign Countries	10,601	2,922	-	-	2,555
Total	408,318	74,817	Total	1,131,392	15,922

QUANTITIES and VALUE of PRINCIPAL ARTICLES (including BULLION and SPECIE) IMPORTED from VARIOUS COUNTRIES during the Year ended 31st March 1901—continued.

ARTICLES, AND COUNTRIES WHENCE IMPORTED.	Quantities.	Value.	ARTICLES, AND COUNTRIES WHENCE IMPORTED.	Chantities.	Value.
Drugs, Chemicals, and			Grain and Pulse-cont.	,,	
Apothecaries' Wares: United Kingdom		\$ 39,387	Oats: British North America	Lbs. 2,168,468	\$ 26,929
United States	_	5,237	United States	1,786,108	19,168
Other Countries		2,338	Other Countries	117,508	1,646
Total	-	46,962	Total	4,072,084	47,743
Earthenware and Glass-	To the Contract of				
ware : United Kingdom		20,601	Rice :	Lbs.	
Other Countries	-	6,561	United Kingdom	6,962,973	132,297
Total		27,162	East Indies	13,454,545	249,728
			Total	20,417,518	382,025
Fish: Dried:	Civts,		Other Grain and Pulse:		
British North America	56,968	229,837	United Kingdom		20,840
British West Indies United States	720 6,161	3,331	East Indies British North America		35,417
United States Other Countries	117	25,451 1,295	United States	_	7,511 38,676
Total	ca nee		Other Countries		2,504
Total	63,966	259,914	Total		104,948
Pickled :	Barrels.				
British North America	4,049	20,421	Grand Branistons	į	
Other Countries	193	1,061	Ground Provisions: British West Indies		25,109
Total	4,242	21,482	Dutch Guiana		1
Preserved and Smoked:			Total	-	25,110
United Kingdom British North America		8,491 5,876	1	}-	
United States		14,689	Haberdashery and	j	
Other Countries	_	7,492	Millinery: United Kingdom	_	93,797
Total	_	36,548	Other Countries		1,460
			Total		95,257
Flour:	Barrels.	1	1		
United Kingdom British Possessions	6,2+3	19,948	ł) l		
United States	176,598	581,700	Hams:	Lhs. 40,398	a =n=
Total	182,841	601,649	United Kingdom British North America	3,116	6,737 202
			United States	194,208	18,720
Fruit and Vegetables:			Total	287,722	25,659
Dried and Preserved: United Kingdom		2,569	il i		
Greece	- 1	2,350	Hardware and Cutlery :	1	
United States Other Countries	_	2,316 4,071	United Kingdom United States	_	$\substack{115,461 \\ 13,538}$
			Other Countries	- 1	2,985
Total		11,306	Total		131,984
Chan and Olcomorani	71.			-3	
Ghee and Oleomargarine: United Kingdom	Lbs, 26,960	3,579	Hats and Caps of all	ł	
British Possessions	69,140	11,163	kinds:		*0**
United States	174,640	18,092	United Kingdom Other Countries	=	52,052 47
Total	270,740	32,834	Total		52,099
Government and Merci					<u> </u>
Government and Naval Stores:	1		Iron:		
United Kingdom	-	44,893	Black bars, rods, sheets, or	Albura .	
		4,358	plates: United Kingdom	l'wts. 6,221	14,702
Total		49,251			
Grain and Pulse:			Galvanized bars, rods, sheets,	, [
Indian Corn : Dutch Guiana	Lbs. 160	1	or corrugated : United Kingdom	Cuts. 8,951	32,257
United States	1,163,582	10,935	Other Countries	528	2,050
Total	1,163,692	10, 936	Total	9,479	34,307
	, , , , , , , , , , , , , , , , , , , ,	, .,		. , ,	

QUANTITIES and VALUE of PRINCIPAL ARTICLES (including BULLION and SPECIE) IMPORTED from VARIOUS COUNTRIES during the Year ended 31st March 1901—continued.

ARTICLES, AND COUNTRIES WHENCE IMPORTED.	Quantities.	Value.	Articles, and Countries whence Imported.	Quantities.	Value.
Iron—cont. Hoops: United Kingdom	Cwts. 10,676	\$ 26,880	Medicines, Patent (a) United Kingdom United States Other Countries	-	\$ 8,413 3,640 1,659
Vails and Spikes: United Kingdom United States	Lbs. 168,132 193,772	6,851 4,277	Total	-	13,712
Other Countries Total	437,784	1,892	Milk, Preserved : United Kingdom Foreign Countries	Lhs. 265,430 5,398	20,941 · 436
Lard: United Kingdom United States	Lbs, 184 457,940	22 38,849	Total	270,828	21,377
Total	458,124	38,871	Cotton Seed: United States	Gallons. 97,319	42,951
Leather, including Manufactures (other than "Boots and Shoes" and "Saddlery"): United Kingdom Other Countries		19,204 2 174	Petroleum: United States	Gallons, 421,291	57,045
Total Lime, Building and	-	21,378	Other: United Kingdom East Indies United States	Gallons, 48,051 22,024 20,079	28,134 13,759 9,600
Temper: United Kingdom British West Indies Foreign Countries		25,433 4,230 174	Other Countries Total	12,250	7,100 58,593
Total	_	29,837	Onions :	Lha.	
Linen, Cotton, and Woollen Manufac-			Portuguese Possessions Other Countries	852,076 304,588	11,151 2,669
tures: United Kingdom United States Other Countries	<u>-</u>	717,919 34,394 1,157	. Total	1,156,764	13,820
Total	-	758,470	Opium and Extract of Opium: United Kingdom East Indies Turkey	Lbs. 1,123 80 2,062	3,617 143
Live Stock: Mulex: British West Indies United States	No. 4 264	440 30,442	Turkey Total	3,565	7,414
Total	268	30,882	Cannabis Induca (b): United Kingdom	Lbs. 1,830	3,050
Shrep: United States Other Countries	No. 1,012 98	8,557 610	Eust Indics Total	5,830	11,797
Total	1,110	9,167			
Machinery: United Kingdom United States Other Foreign Countries	=	200,322 112 842 4,535	Paints: United Kingdom Other Countries Total	Cuts. 3,120 315 3,735	18,108 2,070 20,178
Total		317,699	Paper (including Manufac-		
Manures: United Kingdom Other Countries	Tons. 14,564 963	477,089 7,362	tures): United Kingdom Germany Holland Other Countries	 	10,500 5,511 9,453 4,886
Total	15,527	484,451	Total		30,350

(a) Including medicinal preparations containing spirits.(b) The flower tops of the Indian homp, better known as "ganja."

11541-1

QUANTITIES and VALUE of PRINCIPAL ARTICLES (including BULLION and SPECIE) IMPORTED from VARIOUS COUNTRIES during the Year ended 31st March 1901—continued.

ARTICLES, AND COUNTRIES WHENCE IMPORTED.	Quantities.	Value.	Articles, and Countries whence Imported.	Quantities.	Value.
Pork, Pickled: British North America United States	Barrels. 21 19,596	\$ 293 228,816	Spirits—cont. Other (including Sweetened and Perfumed): United Kingdom	_	\$ 7,543
Total	19,617	229,109	British West Indies Dutch Guiana Other Countries	=	2,558 5,723 3,460
Potatoes : United Kingdom British North America	=	10,10 4 37,212	Total	_	19,284
Spanish Possessions United States Other Countries		4,612 2,099 2,426	Stationery: United Kingdom Other Countries		32,921 1,632
Total	_	56,453	Total		84,553
Railway Materials: United Kingdom United States	=	44,070 421	Sugar: Dutch Guiana Other Countries	Tons. 2,274 10	126,485 812
Total		44,491	Total	2,284	127,297
Saddlery: United Kingdom Other Countries Total		4,724 312 5,036	Tea: United Kingdom Ceylon Hong Kong Other Countries	Lbs. 23,675 30,034 11,437 5,112	4,413 6,121 2,122 901
	-		Total	70,258	18,557
Salt: United Kingdom British Possessions Foreign Countries	Lbs. 1,107,532 168,648 294,930	4,346 718 1,947	Textile Manufactures (see under "Linen, &c." and "Silk").		
Total	1,571,110	7,011	Tobacco: Leaf:	Lbs.	
Silk and Satin Manu- factures:			Dutch Possessions United States	194 469,605	36,338
United Kingdom Other Countries	=	11,822 1,045	Total	469,799	86,385
Total	-	12,367	Manufactured (including Snuff): United Kingdom Other Countries	Lbs. 71,447 1,427	86,942 708
Soap, including Soap Powder:	Lbs.		Total	72,874	87,650
United Kingdom United States Other Countries	1,842,691 392,964 58,552	60,592 14,851 2,222	Cigars and Cigarettes:	Lbs.	
Total	2,294,207	77,165	United Kingdom British West Indies Other Countries	1,045 1,963 977	2,184 6,010 2,579
Spirits: Brandy:	Gallons,		Total	3,985	10,773
United Kingdom France Other Countries	1,755 2,568	3,816 5,251 139	Wines of all kinds : United Kingdom	_	7,426
Total	4,576	9,206	France Spain Other Countries	=	5,204 6,709 5,533
Gin: Holland ' Other Countries	Gallons, 13,149 15	9,447 31	Total Wood and Timber:	77	24,872
Total	13,164	9,478	Lumber: British North America United States	Feet. 2,041,048 4,076,781	32,288 87,979
Whiskey: United Kingdom Other Countries	Gallons. 14,049 88	30,044 291	Total	6,117,829	120,267
Total	14,137	30,335	Shooks: United States	Packs. 15,797	66,072

QUANTITIES and VALUE of PRINCIPAL ARTICLES (including Bullion and Specie) Imported from various Countries during the Year ended 31st March 1901—continued.

ARTIOLES, AND COUNTRIES WHENCE IMPORTED.	Quantities.	Value.	Articles, and Countries whence Imported.	Quantities.	Value.
Wood and Timber—cont Sures: British North America. United States	No.	\$ 3,029 47,176	Bullion and Specie—cont. Specie: Gold: United Kingdom	_	\$ 6,480
Total Bullion and Specie :	. 885,700	50,205	Silver: United Kingdom		40.105
Bullion: Gold:	Ozs. 572	9,880	British West Indies Dutch Guiana French , United States	= =	48,197 48,347 296 4,268 8,813
Silver: United Kingdom Other Countries	Ozs. 4,849 1,613	3,024 946	Total	_	109,921
Total	6,462	3,970	TOTAL VALUE OF PRIN- CIPAL AND OTHER ARTICLES IMPORTED	\$6,68 £1,39	

Note .- See the notes to Table No. 13.

No. 16.—QUANTITIES and VALUE of PRINCIPAL ARTICLES of DOMESTIC PRODUCE (including Bullion) Exported to various Countries during the Year ended 31st March, 1901.

· , 		· · · · · · · · · · · · · · · · · · ·	"	,	,,,,,,,,,,,,,,,,,,,,,,,,,,,,,,,,,,,,,,,
ARTIGLES, AND COUNTRIES TO WHICH EXPORTED.	Quantities.	Value.	ARTICLES, AND COUNTRIES TO WHICH EXPORTED.	Quantities.	Value.
Balata (Gum): United Kingdom	Lbs. 425,371	\$ 94,008	Sugar: Haw: United Kingdom British North America	Tons. 16,902 1,589	\$ 1,074,979
Charcoal: British West Indies Other Countries	Bags. 63,380 2,213	33,885 1,830	United States Other Countries Total	76,216 38 94,745	90,548 4,243,706 2,559 5,411,792
Total	65,593	35,215	Mulasses : British North America Holland	Gallons. 31,924 142,765	7,981 87,119
Cocoa : United Kingdom	<i>Lbs.</i> 10,793	1,312	French Guiana Portuguese Possessions Other Countries	11,484 34,040 9,900	2,850 8,850 2,574
British North America	6,105	1,133	Total	280,063	59,888
Total	16,898	2,445	Wood and Timber: Shingles: British West Indies French Possessions Dutch,	No. 1,898,650 561,500 408,000	8,982 1,912 1,788
Hides: United Kingdom Other Countries	No. 5,110 331	7,569 717	Total	2,863,150	12,682
Total	5,441	8,286	Timber: United Kingdom British Possessions Holland Other Foreign Countries	Cubio Feet. 240,979 13,509 30,223 2,929	74,810 4,532 7,254 749
Spirits: Rum: United Kingdom	Proof Gallons, 3,734,965	1,333,916	Total	287,640	87,375
British North America Other British Possessions Danish West Indies Holland Dutch West Indies	167,898 19,725 20,219 10,172 84,622	59,968 7,045 7,221 3,633 12,365	Bullion : Gold : United Kingdom	Ozs. 108,522	1,886,803
France French Guiana Total	39,377 2,850 4,023,828	11,921 1,018 1,437,082	TOTAL VALUE OF PRIN- OIPAL AND OTHER ARTICLES OF DOMESTIO PRODUCE EXPORTED	\$9,10 £1,89	0,385 5,914
			· /		

Note,—Conversion into £ sterling has been made at the nominal rate of 4s. 2d, per dollar.

11541-1

No 17.—RATES and AMOUNT of CUSTOMS DUTIES levied upon PRINCIPAL DUTIABLE ARTICLES IMPORTED during the Year ended 31st March, 1901.

PRINCIPAL DUTIABLE ARTICLES.	RATES OF DUTY LEVIED DURING THE YEAR ENDED 31ST MARCH, 1901. (a).	AMOUNT RECEIVED.
ags and Sacks per	\$ cts. 1 25	\$ 10,764
eef, Pickled per Barrel of 200	Lbs. 2 00	15,423
read, Biscuits and Crackers	Biscuits, sweetened, sugared, or fancy, 5 cts. per Lb.; Other, in tins, 75 cts. per 100 Lbs.; not in tins, 50 cts. per	4,718
Sutter and Ghee	\ \ \ \ \ \ \ \ \ \ \ \ \ \ \ \ \ \	13,514
Oleomargarine	2 cts. per Lb.	392
andles, Tallow por	r Lb. 0 01	716
" Other	" U 05	3,285
dement per Barrel of 400	Lbs. 0 25	4,199
Cheese per 100	Lbs. 2 00	2
coals (including the packages) per	Hhd. Q32	16,881
Coke and Patent Fuel, loose per	· Ton 0 50	13,601
Coffee pe	r Lb. 0 04½	·
Confectionery per Rep. Lb. or	Pint 0 06	5,167
Cordage per 112	Lhs. 1 00	2,658
Cornmeal per 100	Lbs. 0 25	2,674
Oatmeal pe	r Lb. 0 001	140
Fish, Dried per 112)	28,545
-	r Lb. 0 02	5,618
Flour per Barrel of 196]	179,745
Grain and Pulse:		
	or Lb. 0 001	10.179
n:100		71,399
· - ·	r Lb. 0 001	16,497
·	0.02	4,394
Hams	"	19,382
	d val.	14,289
Haberdashery	"	7,815
Hats and Caps	" }. 15%	112,804
Linen, Cotton, and Woollen Manufacturers	" [[21,903
Leather. Manufactured (including Boots) and Shoes, but excluding Saddlery)	" J	10.746
Mult Liquor in the Wood (b) per C	Gallon 0 16	10,746
" in the Bottle (b) per Doz. Rep	1. Q(x. 0 40 (e)	17,857 404
Matches per Gross	I In hove containing not more than 100 /	
Oils, giving off an inflammable vapour at a temperature of less than 85° Fahr	Fallon 3 00	155,043
Oils, Crude Petroleum	, 0 01	,
Other (except Essential, Medicinal	" 0 25 (f)	
and Perfumed)		5,659
		20,926
Opium p	er Lb. Extract of Opium, \$12; Other, \$6	34,262

⁽a) A deduction of 5% from the rates of duty given above was allowed on all articles, except Matches, Opium, Spirits, and Tobacco.

(b) If containing more than 20% of proof spirit, to be rated as spirit.

(c) Subject to a maximum allowance of 5% for breakage.

(d) Matches in boxes containing more than 100 each to be charged in proportion.

(e) Subject to an allowance of 12½ % for deterioration on voyage in lieu of any allowance for survey.

(f) A drawback of 24 c/s. per gallon was allowed on duty-paid oil used as fuel for driving machinery, after 24th November. 1900.

RATES and AMOUNT of CUSTOMS DUTIES levied upon PRINCIPAL DUTIABLE ARTICLES IMPORTED during the Year ended 31st March 1901—continued.

PRINCIPAL DUTIABLE ARTICLES.	RATES OF DUTY LEVIED DURING THE YEAR ENDED 31st MARCH, 1901. (a)	AMOUNT RECEIVED.
Pork, Pickled per Barrel of 200 Lbs.	\$ cts. 2 00	\$ 37,786
Salt per 200 Lbs.	Fine, \$1 50 cts.: Coarse, in bulk, 75 cts.	10,820
Soap and Soap Powders, Fancy and Toilet per Lh.	0 06	1,812
Soap, Other ,	0 001	11,209
Spirits of all kinds (except Perfumed) per Proof and Liqueurs (b) Gallon.	3 50	113,851
Tea per Lb.	0 16	11,241
Tobacco:	1	
Leaf: If in packages of not less than 80° Dis.:—		
Containing 10 lbs. or more of moisture in every 100 lbs	0 50	225,231
Containing less than 10 lbs. of moisture in every 100 lbs	0 60	1
If in packages of less than 800 lbs.:-		
Containing 10 lbs, or more of moisture in every 100 lbs	() 60 .	527
Containing less than 10 lbs. of moisture { in every 100 lbs	0 80	(
Cigars and Cigarettes	1 50	5,977
Other, manufactured (except Snuff)	1 00	72,122
Wine (v):		
If the declared value (including the cost of packing, bottling, and casing) does not exceed \$2 per gallon and the wine contains less than 26%, of proof spirit:—		
In the Wood per Gallon	0 55	
In the Bottle per Doz. Rep. Qts.	1 20	
All other Wines:		20,858
In the Wood per Gallon	1 00	
In the Bottle per D z. Rep. Qts.	3 00	ز
Wood and Timber:		1
Lumber per 1,000 Feet, board measure	Grooved or tongued, \$5; Other, \$3 (d)	18,900
		1,522,916
Amount of "Rebate" (a)	. –	52,652
TOTAL AMOUNT OF IMPORTOTHER ARTICLES	T DUTY RECEIVED ON PRINCIPAL AND 18	1,470,264 306,305

Note.—Conversion into £ sterling has been made at the nominal rate of 4s. 2d. per dollar.

(a) A deduction of 5% from the rates of duty given above was allowed on all articles, except Matches, Opium, Spirits, and Tobacco.

(b) If the strength of liqueurs, sweetened spirits bitters and cordials is not to be tested, \$4.50 cents per gallon.

(c) If containing more than 42%, of spirit, to be rated as spirit.

(d) Spruce and white pine lumber, not grooved, tongued, or dressed, is subject to a deduction of 5% for splits.

No. 18.—Amount deposited in and withdrawn from the Government and Post Office Savings Banks during the Year 1900, with the Number of Depositors and Amounts standing to their Credit at the end of that Year.

			!	Number		Amount.	
Descriptio B.	n of i	Savino	38	OF DEPOSITORS AT END OF YEAR.	Deposited.	Withdrawn.	Standing to credit of Depositors at end of Year (including interest credited).
					£	£	£
Government	•••			12,691	140,671	156,533	239,184
Post Office	•••	•••		8,263	37,079	35,468	46,373
			- 1			1	4

No. 19.—Number of Post Offices, and Number of Letters, &c. Posted in the Colony, during the Year ended 31st March, 1901.

Post Offices.	LETTERS.	Post Cards.	PRINTED PAPERS.	Total.
No.	No.	No.	No.	No.
78	1,850,704	38,022	257,062	2,145,788

No. 20.—Money Order Transactions (Inland and Foreign) during the Year ended 31st March, 1901.

Number Issued.	Amount.	Commission Received.
	£	£
31,007	36,695	360
	FOREIGN MONEY ORDERS	i.
Issued.		Paid.
£	ii ii	£
43,913		4,969

Note.—There were 41 Money Order Offices open in the Colony in the Year ending 31st March, 1901.

No. 21.—TELEGRAPH and TELEPHONE STATISTICS for the Year ended 31st March, 1901.

TELEGRAPH	LENGTH	or Lines.	TELEGRAPH AND TELEPHONE	NUMBER OF TELEGRAMS	GROSS REVENUE (TELEGRAPH AND
OFFICES.	Telegraph.	Telephone.	CABLE LINES.	DEALT WITH.	Telephone).
	Miles.	Miles,	Miles.		£
46	311	25	90	61,719	3,917

No. 22.—TOTAL RECEIPTS and WORKING EXPENSES of the DEMERARA RAILWAY COMPANY during the Year 1900, Cost of Construction, and Length of Line open for Traffic at the end of that Year.

LENGTH OF LINE OPEN FOR TRAFFIC AT THE END OF THE YEAR.	COST OF CONSTRUCTION TO DATE.	Receipts.	Working Expenses.
Miles.	£	£	£
	631,229	34,968	21,222

Note.—The figures co.en are exclusive of a presute line in the interior of the Colony, 181 miles in length, for which particulars us to receipts and working expenses cannot be given.

There are no Government railways in the Colony.

AGRICULTURAL STATISTICS :- Complete particulars are not available.

No. 23.-MINERAL STATISTICS for the Year ended 31st March, 1901.

MINERAL.	DISTRICT WHENCE OBTAINED.	QUANTITY PRODUCED.
	Barima	Ozs. 17,356
'	Barama	9,443
	Cuyuni	23,473
	Grate Creek	1,578
0.13	Puruni	16.857
Gold	Mazaruni	1,274
1	Essequebo	17,476
	Potaro	26,564
	Demerara	75
	Berbice	3
	TOTAL	114,099
	Mazaruni	Carats. 725
Diamonds	Potare	26
	TOTAL	751

Note.—Some blue and white sapphires were also obtained during the year.

No. 24.—AVERAGE PRICES of VARIOUS ARTICLES of PRODUCE in the COLONY (except otherwise stated) during the Year ended 31st March, 1901.

	Α	RTIOL	ES.				AVERAGE PRICES.
Sugar, Vacuum Pan						per Ton	(12% in Georgetown. 15%, 15%, in London.
Rum					per P	roof Gallon	1 1 11 in United Kingdom.
Molasses, Vacuum Pan				•••	pe	r Punchcon	51, 9s, 8d.
Timber, Greenheart					/	er Cub. Ft.	1s. 4d.
Shingles, Wallaba					•••	per 1,000	16s. 8d.
Charcoal	•••			•••		per Bug	2s. 6d.
Cocoa						per Lb.	8d.

X 4

No. 25.—Average Prices of various Articles of Use or Consumption during the Year 1900.

		A	RTIOLI	E8.			1	A١	ER	AGE PE	ICE	s.
					•	-	_	£	8.	d. £	s.	d.
Beef, Fresh	•••	•••	•••			•••	per Lb.	0	()	5 to 0	U	7
" Salt	•••	•••		•••			., [O	0	5 ., 0	()	6
Beer	•••	•••	•••				per Dozen	8×.	. 4 <i>d</i>	, and up	war	તીક,
Bread, Wheaten	•••	•••	•••	•••	•••	/	er Lb. Loaf	0	0	3 to 0	()	4
Butter, Fresh				•••	•••		per Lb.	0	1	٧ ٥	2	0
" Salt	•••	•••				•••	- "	0	1	2 0	1	4
Cheese	•••	•••	•••	•••	•••		.,	0	1	0 , 0	1	4
Coffee	•••	•••		•••	•••			0	0	6 ., 0	O	8
Flour, Wheaten	•••	•••			•••	• • •	.,	0	0	1 , 0	0	2
Fowls			•••	•••	•••		per Dozen			11. 5s.		
Live Stock:							•					
Goats		•••					Each	0	10	0 to 1	.5	0
Horned Cattle, I	mpor	ted					,,	8	2	8 ,, 9	7	6
Sheep, American		•••			•••			2	4	2 , 2	15	0
Swine (alive)							per Lb.	0	0	21 0	0	3
Milk	•••	•••	•••	•••	•••	•••	per Pint			3d.		
Mutton	•••	•••	•••	•••			per Lb.	0	0	8 to 0	1	2
Pork, Fresh	•••	•••	•••	•••	••		, ,	0	0	5 , 0	0	7
" Salt	•••			•••	•••		••	0	Ó	6 ,, 0	0	7
Potatoes, Irish		•••		•••		•••	.,	Ò	Ŏ	1 0	ō	11
Sympot							.,	,	•	1 <i>d</i> .	•	- 3
Rice" Sweet						•••	.,	0	0	13 to 0	0	2
Salt		•••	•••			•••		·	•	1d.	•	_
Spirits : Brandy	•••	•••	•••				per Dozen	2/, 1	8.9	d. and u	nw	ards
Sugar		•••				•••	per Lb.	~io		1) to 0		
Tea	•••		•••				•	ŏ	ĭ	8 0	4	2
Tohnono		•••	•••		•••	•••	••			and up		
Wine	•••	•••	•••	•••	•••	•••	per Dozen			and upw		
wine	•••	•••	•••	•••	•••	•••	per Dozen		U.	ena abw	aru	

Note.—The prices quoted were, for the most part, those prevailing at the Stabrock Market, Georgetown.

No. 26.—Average Rates of Wages for various Descriptions of Labour during the Year 1900.

	DESC	RIPTI	ons or	LABO	vr.			RATES OF WAGES.
Prædial						•••	per Day	10d. to 3s. 6d.
.	Male		•••	•••			per Annum	20l. to 30l.
Domestic	Female	•••	•••				,,	101. to 201.
Trades			•••				per Day	4s. 2d. to 6s. 8d.

Note.—The above are country rates, the town rates were said to be generally 20 to 25 per cent higher.

No. 27.—Abstract of Meteorological Observations taken at Georgetown during the Year 1900.

							TEMPERATURE IN THE	OF THE AIR SHADE.	
		Mon	rus.				Absolute Maximum.	Absolute Minimum.	RAINFALL.
					-		Deg. Fah.	Deg. Fah.	Inches.
January		•••	•••	•••	•••		87	69	13.91
February		•••	•••	•••	•••	•••	85	74	10.69
1 36 1	•••	•••	•••	•••	•••	•••	86	75	6.21
April	•••	•••	•••	• · •		•••	86	75	8.41
May	•••		•••	•••			86	75	9.84
June		•••	•••	•••	•••	•••	87	75	10.35
July	•••	•••	•••	•••	•••	•••	89	74 75	9.73
August	•••	•••	•••	•••	•••				5.01
September			•••	•••				1 76	1.12
October		•••	•••	•••		•••	89	. 76	2.00
November		•••		•••	•••		88	75	4.45
December	•••	•••	•••	•••	•••	•••	85	71	6.92
		YEAR					90	69	88:94

GIBRALTAR.

No. 1.—Area and Total Population according to the Census taken in each of the Years 1891 and 1901.

		·-·	I	POPULATION.			
AREA.	YEAR.	Males.	CIVIL.	· TOTAL.		PERSONS ON VESSELS IN HARBOUR.	TOTAL
Sq. Miles.	1891 (April) 1901 (March)	S,680 9,403	10,420	19,100 20,355	5,896 6,475	759 630	25,755 27,460

No. 2.—NUMBER of BIRTHS, DEATHS, and MARRIAGES during the Year 1900.

Births.	DEATHS.	Marriages.
636	564	233

No. 3.—Number of Scholars on the Rolls and in Average Attendance at the Aided Primary Schools during the Year ended 30th April 1900.

		Number	OF SCHOLARS.	
DESCRIPTION OF SCHOOLS.		On the Rolls.	,	In Average
_	Males.	Females.	TOTAL.	Attendance.
Public	_	168	168	110
Roman Catholic	941	525	1,466	1,219
Hebrew School	86	81	167	149
Infant and Industrial School (mixed School)		182	182	133
TOTAL	1,027	956	1,983	1,611

 $\it Note.$ —In addition to the above, there were 559 scholars in attendance at various $\it prirate$ schools.

No. 4.—Number of Persons Apprehended or Summoned, Convicted, and Acquitted during the Year 1900.

					Nu	MBER OF PER	sons Convic	TED.	Number of
	 	•	•		For Offences against Property.	For Offences against the Person.	For other Offences.	TOTAL.	PERSONS ACQUITTED OR DISOHABGE
In Inferior Courts	 				41	45	420	506	(a) 163
In Superior Courts	 				2	1 4		6	(4) 9

(a) Exclusive of 253 persons "discharged with a caution," and 1 person "extradited,"
 (b) Exclusive of 1 person on bail, not appearing for trial.

11511-1

650 GIBRALTAR,

No. 5.—Total Gross Amount of Public Revenue and Expenditure in each of the Years 1898, 1899, and 1900.

			***************************************	 !	1898.	1899,	1900.	
Reven	E			 	£ 56,019	£ 59,954	£ 61,418	
EXPEN	ITURE (a)		 	48,978	7),521	61,812	

Note.—British coins were made legal tender during the year 1898.

(a) Exclusive of expenditure from loans.

No. 6.—Gross Amount of the various Branches of Public Revenue and Expenditure during the Year 1900.

BRANCHES OF REVENUE.	GROSS AMOUNT.	BRANCHES OF EXPENDITURE.	GROSS AMOUNT
Import Duty on Wires	£ 2,883	Governor	£ 4,500
Spirits	6,802	Colonial Secretary's Department	2,850
Mult Liquors	1,489	Treasury and Audit Department	3,607
" Tobacco	8,295	Port Department	4,439
Port, Harboon, . G. Va. C. Dues	6,402	Administration of Justice	4,893
Bills of Health	848	Police and Gaols	6,890
Licences : Liquor	3,019	Ecclesiastical Grants	1,000
., Other	939	Education	1,671
Market receipts (Rent for Stalls)	1,906	Medical and Hospitals	5,340
Revenue Stamps	880	Lunatic Asylum	1,411
Store Rents (Wines, Spirits, &c.)	709	Supervision of Markets	1,021
Ground Rents	5,176	Colonial Engineer's Department	872
Other Rents	899	Electric Lighting Department	5,629
Fees, Forfeitures, and Fines of Court	199	Public Works :	
Cemetery, Hospital and Lunatic Asylum Fees	1,797	Annually Recurrent	2,327
Fees of Office, Miscellanewis	1.522	Extraordinary (Mole Works, &c.)	3,259
Post Office and Telegiepa receipts	8,654	Postal and Telegraph Service and (Savings Bank Department)	6,519
Interest on Investments	510	Registrar of Births, and Coroner	228
Electric Light	5,275	Pensions	2,118
Savings Bank Profits	2,673	Stationery and Printing for Public Departments	743
Reimbursements-in-aid	312	Loss on Exchange	28
Miscellaneous	199	Assessment of Colonial Government Buildings	519
		Charges for Debt	899
		Miscellaneous	1,049
TOTAL	61,418	Тотал	61,812
Loan, from Savings Bank Funds	1,904	Expenditure from Loan for Electric) Light installation)	1,904

GIBRALTAR. 651

No. 7.—TOTAL AMOUNT of PUBLIC DEBT outstanding at the end of the Year 1900, with the RATE OF INTEREST payable thereon.

RATE OF INTEREST.	Purpose of Loan.	AMOUNT OF DEBT OUTSTANDING.	
2½ per cent.	To complete Electric Light in-tallation.	£ 19.253	

Xo. 8.—Number and Tonnage of British and Foreign Vessels Entered and Cleared in each of the Years 1898, 1899, and 1900.

		ENTERED.			CLEARED.	
YEARS.	BRITISH.	FOREIGN.	TOTAL.	British.	FOREIGN.	TOTAL.
	Vessels. Tons.	Vessels. Tons.	Vessels. Tons.	Vessels. Tons.	Vessels. Tons.	Vessels. Tons.
1898 1899 1900	2,878 3,574,819 2,439 3,241,492 2,321 3,017,565	1,516 1,087,367	,	2,413 3,224,798	1,437 1,074,880	3,850 4,299,678

No. 9.—Number and Tonnage of Sailing and Steam Vessels of each Nation Entered and Cleared during the Year 1900.

		ļ			ENT	ERED.					CLE	ARED.		
NATION OI VESS	,		SAIL	ing.	ST	EAM.	To	TAL.	SAII	JING.	ST	EAM.	То	TAI,
		,	Vessels.	Tons.	Vessels.	Tons.	Vessels.	Tons.	Vessels.	Tons.	Vessels.	Tons.	Vessels.	Tons.
British : United	Kingdor		97	11,895	1,929	2,970,206	2,026	2,982,101	96	12,435	1,923	2,945,481	2,019	2,957,916
Colonial			35	2,049	260	33,415	295	35,464	28	1,628	262	35,251	290	36,879
Russian		.	7	2,895	47	36,657	ň4	39,552	5	2,380	47	36,657	52	39,037
wedist Norwegi		> I	24	5,494	245	181,219	269	186,713	22	4,410	247	180,995	269	185,405
Danish			9	1,501	78	63, 3 91	87	64,892	9	1,367	78	63,391	87	64,758
German			2	834	245	384.599	247	385,433	1 (688	233	373,282	234	373,970
Dutch			!	134	98	76,507	99	76,641	1	134	98	76,507	99	76,641
Belgian				_	23	29,194	23	29,194	_	-	23	29,194	23	29,194
French			8	845	150	117,314	158	118,159	4	165	150	117,314	154	117,479
Portuguese	· ·		66	3,446	-		66	3,416	36	2,563	_	:	36	2,56
Spanish	. .	. !	308	12,064	377	288,801	685	300,868	247	11,344	376	287,396	623	298,740
Italian			6	3,461	79	111,876	85	115,337	6	3,439	79	111,876	85	115,313
Austro-Hu	ngarian .	,	2	1,116	40	57,324	12	58,140	2	1,116	40	57,324	12	58,140
Grack			1	358	38	53,060	39	53,418	1,	358	37	52,534	38	52,89:
Other		. !	2	791	4	4,631		5,425	2	791	4	4,631	6	5,127
To	TAl	-	568	46,886	3,613	4,108,197	4,181	4,455,083	160	12,821	3,597	1,371,833	1,057	1,111,654

11541—1 X 6

652 GIBRALTAR.

No. 10.—Number and Tonnage of British and Foreign Vessels Entered and Cleared from and to each Country, with Cargoes and in Ballast, during the Year 1900.

0	i	WITH CA	ARGOES,			In Ba	LLAST.		With	CARGOES .	AND IN B	A I.LAST.
COUNTRIES FROM AND TO WHICH ENTERED AND CLEARED.	Bri	тіѕн.	Fore	EIGN.	Brit	чан.	Fori	agn.	Bri	тівн.	For	EIGN,
	Vessels.	Tons.	Vessels.	Tons.	Vessels.	Tons.	Vessels.	Tons.	Vessels.	Tons.	Vessels.	Tons.
		-			-	ENT	ERED.					
United Kingdom	552	814,706	101	74,052	21	25,035	8	2,683	578	839,741	109	76,73
British Possessions:							! '			•	1	
Malta	3	3,127	_	_	4	4,484	1	299	7	7,611	1	29
West Coast of Africa	4	6,883	13	9,194	-	_	-	_	4	6,883	13	9,19
Cape Colony	1	1,771	-	_	9	22,035	-	-	10	23,806	-	-
India	89	240,575	2	3,260	-	-	-	_	89	240,575	2	3,2
Straits Settlements	1	2,446	2	4,505		_	_	_	1	2,446	2	4,5
Australia	60	200,229	1	3,368	-	_	-	_	60	200,229	1	3,30
Canada	49	5.079	7	1,749		_	-	-	49	5,079	7	1,7
Bermuda	-	_	-	_	_	_	_	_	-	-	ļ —	-
Other (a)	5	5,581	_	_	_	-	 -	_	5	5,581	-	-
Russia	273	375.648	53	59,965	_	_	3	136	273	375,648	56	60,1
Sweden and Norway	_	-	19	12,709	_	-	1	163	-	-	20	12,8
Denmark	_	_	10	6,522	_	_	-	_	_	_	10	6,
Germany	10	10,462	36	40,876	_	_	2	389	10	10,462	38	41,2
Holland	20	42,636	26	24,255	_	_	2	301	20	42,636	28	21,8
Belgium	10	9,630	9	8,668	_	_	-	_	10	9,630	9	8,6
France	40	43.832	126	99,193	13	15,911	8	8,012	53	59,748	134	107,2
Portugal	1	553	41	3,187	_		5	2,466	1	553	46	5,6
Spain	171	167,026	681	306,228	43	11,975	124	33,508	214	179,001	805	339,7
Italy	177	244,249	181	256,593	60	78,726	35	42,646	237	322,975	216	299,2
Austria-Hungary	31	41,895	24	29,933	1	1,614	2	2,488	32	43,509	26	32,4
Greece	49	55,379	32	41,198		_	_	_	49	55,379	32	11,1
Roumania	111	168,160	24	36,072	_	_		_	111	168,160	24	36,0
Turkey	42	50,466	30	29,992	l _	_	1 1	53	42	50,466	31	30,0
Egypt	57	84,143	12	17,647	6	12,822	1	3,477	63	96,965	13	21,1
Barbary States, (Morocco, Tunis, and Tripoli)	283	73,105	128	62,854	21	1,927	10	853	804	75,032	138	63,7
China	_	_	_	_	_	_	_	_	_	_	-	_
Japan	2	6,304	_	_	_	_	_	_	2	6,304	_	_
United States	99	183,120	90	193,221	_	_	_	_	99	183,120	90	193,
Cuba	_	_	_	_	_	_	_	_	_	_	_	_
Brazil	_	_	1	311	_	_	: <u> </u>	_	_	_	1	;
Argentine Republic	1	1,858	6	12,582	1	2,529	_	-	2	4,387	6	12,6
Other Foreign Countries }	1	1,644	2	1,915	-	-	_	-	1	1,644	2	1,9
TOTALS OF BRITISH AND OF FOREIGN (2,142	2,840,507	1,657	1.340,04	179	177,058	203	97,474	2,321	3,017,565	1,860	1,437,
_ (Vessels			3,799		1		382				4,181	
TOTAL Tons					382 274,532				4,181 4,455,083			

(a) Including Cyprus.

Number and Tonnage of British and Foreign Vessels Entered and Cleared from and to Each Country, with Cargoes and in Ballast, during the Year 1900—continued.

		WITH CA	RGOES.			In Ba	LLAST.		WITH C	WITH CARGOES AND 'N BALLAST.			
COUNTRIES FROM AND TO WHICH ENTERED	Brit	гівн.	Fore	IGN.	Ввіті	вн.	Fore	IGN.	Brit	18н,	Fore	GN.	
AND CLEARED.	Vessels.	Tons.	Vessels.	Tons.	Vessels.	Tons.	Vessels.	Tons.	Vessels.	Tons.	Vessels.	Tons.	
						CLEA	ARED.						
United Kingdom	714	1,066,215	243	209,345	12	10,656	11	16,706	726	,076,871	254	226,051	
British Possessions:													
Malta	17	24,843	8	7,093	-	-	1	292	17	24,843	9	7,385	
West Coast of Africa	-	-	1	857	1	927	- 1	-	1	927	1	857	
Cape Colony	21	52,686	-	-	-	-		-	21	52,686	_	-	
India	49	157,328	-	-	-	- !	-	-	49	157,328	-	_	
Straits Settlements	5	10,654	2	7,532	-	_	-	-	5	10,654	2	7,532	
Australia	52	185,227	_		6	1,813	-	-	58	187,040	-		
Canada	5	519	1	791	3	337	2	2,470	8	856	3	3,261	
Bormuda	_	-	_		5	8,216	_		5	8,216	-	_	
Other	_	_	2	3,463	1	26	2	794	1	26	4	4,25	
Russia	4	7,147	20	21,000	8	13,018	7	4,902	12	20,165	27	25,90	
Sweden and Norway	12	16,160	28	17,633	1	1,151	1	547	13	17,311	29	18,18	
Denmark	6	5,815	13	11,046	_	_	1	92	6	5,815	14	11,13	
Germany	61	89,499	21	22,271	_	-	2	389	61	89,499	23	22,66	
Holland	96	140,540	89	90,593	_		1	55	96	140,540	90	90,64	
Belgium		83,375	38	48,031	_	_	_	_	60	83,375	38	48,03	
France		99,900	128	115,179	16	17,539	18	4,804	91	117,439	146	119,98	
Portugal	,,,	1	29	20,219	14	6,541	18	5,199	29	17,604	47	25,41	
	100		307	94,277	1	196,426	353	105,128	362	280,577	660	199,40	
•.	00	1	ii .	198,511	ı	8,115	5	1,239	97	133,383	107	199,75	
i	١.,	1	li .	538	ŀ	_	_	_	14	18,939	1	58	
	· .,	'	1	53,351	i	_	_	_	14	12,412	11	53,30	
Greece		12,712		00,00		_	_	_	_	_		_	
Roumania	٠,			1,831			2	113	18	24,113	3	1,4	
Turkey	٠,	1	li		1	7,429	-			76,840	1	15,0	
Barbary States	,			- '		4,056			1			55,7	
(Morocco, Tunis, and Tripoli)	[10,110		00,02		,,,,,			İ				
China	. 4	11,407	1	2,19	·-	-	-	-	4		1	2,1	
Japan	1	5 12,548	3 1	2,345	2 -	-	-	_	5	1 '	-1	2,3	
United States .	161	278,540	79	178,999	37	64,871	24	44,679	198		4	223,6	
Guba	-	-	8	20,27	6 1	2,36	· -	-	1	2,365	i	20,2	
Brazil	—	-	8	9,09	9 -	-	-	-	-	! -	8	9,0	
Argentine Republi	io —	-	14	23,48	2 7	12,246	3 -	_	7	12,246	14	23,4	
Other Foreign Countries		4 1,850	5 1	1,52	3	_		647	4	1,855	3	2,1	
TOTALS OF BRITISH AND OF FOREIGN		5 2,639,068	1,25	1,226,8	10 384	355,73	2 491	193,049	2,309	2,994,795	1,748	1,419,8	
Vesse	ls		3,182				875		1		4,057		
TOTAL Tons.		3,8	65,878		1	5	48,781			4,4	14,654		

11541—1 · X 7

... No. 11.—QUANTITIES of WINE, SPIRITS, MALT LIQUORS, and TOBACCO IMPORTED and EXPORTED. ... during the Year 1900.

1			ARTICI	æs.				IMPORTS.	Exports.
Wine	•••	•••	•••	•••			Galls.	312,418	138,219
Spirits:									
Rum	•••	•••	•••	•••	•••	•••	Galls.	10,266	2,760
Gin		•••	•••		•••		"	21,158	10,522
Brandy	•••	•••	•••	•••	•••		**	47,444	26,266
Cordials	•••	•••	•••	•••	•••	•••	**	910	236
	Тот	ÁL	•••	•••	•••	•••	37	79,778	39,784
Malt Lique	ors	•••	•••		•••	•••	Galls.	720,449	Not stated.
Tobacco		•••			•••	•••	Lha.		1,573,473

Note.—There are no other official returns relating to Imports and Exports at Gibraltar.

No. 12.—RATES and AMOUNT of CUSTOMS DUTIES LEVIED on DUTIABLE ARTICLES IMPORTED during the Year 1900.

•	A	RTIOI	es.			RATES O LEVIED THE YE	DURING	AMOUNT PAID INTO THE TREASURY.
Wine:	Impo	ort I	UTIES.			s.	d. 0	£
In Bottle	• • •	•••	•••	•••	per Doz.	1	0	2,883
Other		•••	•••	•••	per Gall.	0	4] }
Spirits	•••		•••	per	Proof Gall.	4	0	6,802
Liqueurs and Core	lials	•••	•••	•••	per Gall.	4	0	6,802
Malt Liquors				•••	per Gall.	0	?}	1,489
Tobacco	•••		•••		per Lb.	0	1	8,295

No. 13.—Amount Deposited in and withdrawn from the Government Savings Bank during the Year 1900, with the Number of Depositors and Amount standing to their Credit at the end of that Year.

			Amount.	
Numbe Deposit END of	ORS AT	Deposited.	Withdrawn.	Standing to Credit of Depositors at end of Year, including Interest credited.
3,44	13	£ 24,602 {	Pesetas 699,584	Pesetas 2,736,129

Note.—Under the Currency Order in Council, 1898, British sterling became legal tender in Gibraltar from 1st October 1898, and the Savings Bank was closed to further deposits in Spanish currency.

No. 14.—ESTIMATED NUMBER of LETTERS, &c., dealt with during the Year 1900.

	LETTERS AND POST CARDS.	Newspapers.	BOOK PACKETS AND SAMPLES.	PARCELS.	Telegrams.
Internal	No. 71,292	No. 6,812	No.	No.	No. 31
External (from and to places } abroad) }	1,995,237	538,108	134,846	26,278	7,971
TOTAL	2,066,529	544,920	134,846	26,278	8,002

Note.—There were two Post Offices open in Gibraltar in 1900, having nine agencies in Morocco.

No. 15.—Number of Money Order Offices and Amount of Money and Postal Order Transactions between the Colony and Places abroad during the Year 1900.

NUMBER OF MONEY ORDER	AMOUNT OF MONEY	AND POSTAL ORDERS.
Offices (Including Agency).	Issued.	Paid.
	£	£ .
3	31,210	7,484

No. 16.—Average Prices of various Articles of Use or Consumption during the Year 1900.

ARTICLES.	Average Prices.	ARTICLES.	AVERAGE PRICES
Wheaten Flour per Sack of 140 Lhs.	£ s. d. 0 15 0	Beef per Lb.	£ s. d. 0 0 5½
Wheat per Imp. Bushei	0 9 0	Mutton ,,	0 0 6
Wheaten Bread per Lb.	0 0 11	Pork ,,	0 0 8
Horned Cattle Each	8 10 0	Rice ,,	0 0 13
Horses ,,	15 0 0	Coffee ,,	0 1 0
Sheep ,,	0 17 0	Tea ,,	0 1 4
Goats ,,	0 12 0	Sugar ,,	0 0 21
Swine ,,	2 5 0	Salt ,,	0 0 1
Milk per Quart	0 0 5	Wine (Country) per Gallon	0 1 8
Butter:		Brandy per Bottle	0 4 6
Fresh $per Lb$. Salt $per Lb$.	$\begin{array}{cccc}0&1&7\\0&1&1\end{array}$	Beer per Quart	0 0 6
Cheese ,,	0 0 8	Tobacco per Cwt.	2 18 0

No. 17.—Average Rates of Wages Paid for various Descriptions of Labour during the Year 1900.

		DES	CRIPTI	ons o	F LAB	our.		RATES OF WAGES.
Prædial							 	No Prædial Labour.
Domestic	•••	•••	•••		•••	•••	 per Annum	12l. to 18l.
Trades	•••		•••	•••	•••	•••	 per Day	2s. to 4s.

11541—1 X 8

656 GIBRALTAR.

No. 18.—ABSTRACT of METEOROLOGICAL OBSERVATIONS taken at GIBRALTAR (53 feet above Sea level) during the Year 1900.

						TEMPERATUR	e of the Air i	m the Shade.	Humidity (Complete	
	b	MONTH:	5.			Absolute Maximum.	Absolute Minimum.	Mean.	Saturation = 100).	RAINFALL.
January						Deg. Fahr.	Deg. Fahr.	Deg. Fahr. 55-2	Per Cont.	Inohes. 2·84
February	•••		•••	•••		72	47	59.2	75	6-14
March			•••	•••		68	45	58·1	71	8.88
April	•••		•••	•••		76	45	63.3	66	0.63
May	•••	•••	•••	•••		81	51	67-1	66	4.39
June	•••	•••	•••	•••		97	57	75.3	58	0.02
July	•••	•••	•••	•••		90	60	77:3	61	0.00
August		•••	•••	•••		88	60	76.8	63	0.37
September		•••	•••	•••		86	60	73.9	72	4.71
October	•••	•••	•••	•••		81	44	68.8	74	3.83
November	•••	•••	•••	•••		76	46	59-9	73	1.80
December	•••	,	•••	•••		73	45	58.2	75	0.87
	For 1	the Y	LAR	•••	•••	97	42	66-1	69	34.01

(Including Gozo and Comino).

No. 1.--AREA and POPULATION according to the Census taken in each of the Years 1881 and 1891.

Arra.			1881.			1891.	
ARKA.		Males.	Females.	TOTAL.	Males.	Females.	TOTAL.
	Civil: Maltese	(a)72,038	75,171 794	147,209 1,508	(a)78,780 1,590	81,180 1,764	159,960 3,354
	Foreigners	678	387	1,065	946	777	1,723
Square Miles.	TOTAL	73,430	76,352	149,782	81,316	83,721	165,037
117:36	Military(b)	4,942	565	5,507	8,523	818	9,886
	Shipping: Crews of British Men-of-War(c)	4,534	_	4,534	2,572	4	2,576
1	" Foreign "	730	-	730	-	_	-
	" British and Foreign) Merchant Vessels	-	_	_	508	_	508
l	GRAND TOTAL	83,636	76,917	160,553	92,919	84,538	177,457

Note.—The civil population at the Census of 1901 was 184,742 persons (91,994 males and 92,748 females).

(a) Including 349 persons in 1881 and 104 in 1891 on board Maltese vessels in the harbour of Valetta.

(b) Garrison only, the local troops being included in the civil population.

(c) Including the staff employed at the Naval Hospital.

No. 2.—NUMBER of BIRTHS, DEATHS, and MARRIAGES during the Year 1900.

	Births.			DEATHS.		36
Males.	Females.	TOTAL.	Males.	Females.	TOTAL.	MARRIAGES.
3,806	3,338	7,144	2,497	2,556	5,053	1,169

Note.—These figures relate to the civil population only.

No. 3.—Number of Public Primary, Secondary and Night Schools, and Number of Schoolars on the Rolls of such Schools during the Year 1900.

Num	BER OF SOH	00LS.		LLS.					
	· · · · · · · · · · · · · · · · · · ·		Ат Р	RIMARY SOF	tools.	AT SE	CONDARY SC	HOOLS.	At Night
Primary.	Secondary.	Night.	Males.	Females.	TOTAL.	Males.	Females.	TOTAL.	Schools (Males),
113	2	32	6,750	7,022	13,772	23	120	143	2,051

Note.—The number of scholars attending 129 Private Schools was 4,181 (2,134 males and 2,047 females). The number of scholars attending the Technical and Manual School in 1900 cannot be stated.

No. 4.—Number of Persons Apprehended or Summoned, Convicted and Acquitted during the Year 1900.

NUMBER OF PERSO	ns Api	REHE	NDED	or Su	MMON	ED				10,213
						Nu	MBER OF PER	sons Convio	TED.	Number
				•		For Offences sqainst Property.	For Offences against the Person.	For other Offences.	TOTAL.	of Persons Acquitted or Discharged.
In Inferior Courts						374	1,106	7,803	9,283	710
In Superior Courts	•••	•••	•••	•••		30	51	34	115	41

No. 5.—Total Gross Amount of the Public Revenue and Expenditure in each of the Years 1898, 1899, and 1900.

_						1898.	1899	1900.
REVENUE EXPENDITURE (a)						£ 332,489 339,083	£ 354,265 351,355	£ 356,758 365,943

⁽a) Exclusive of Expenditure on public works from the Government Immovable Property Account Fund (see Note (b) to Table. No. 6), amounting to 13,010l. in 1898, 6,509l. in 1899, and 6,817l. in 1900.

No. 6.—Gross Amount of the various Branches of the Public Revenue and Expenditure during the Year 1900.

BRANCHES OF REVENUE.	GROSS AMOUNT.	BRANCHES OF EXPENDITURE.	GROSS AMOUNT.
Customs: Import Duties Tonnago Dues Store Rents Sale of Revenue Stamps Quarantine Dues Water Supply Electric Lighting Rents (exclusive of Lands) Licences: Wine and Spirit Other Post Office Fines and Forfeitures Frofit on Savings Bank transactions Monte di Pietà and Pious Foundations Fees and Reimbursoments: Hospital and Asylum expenses Savings Bank (refunds and rent) Monte di Pietà and Pious Foundations Fees and Reimbursoments: Hospital and Asylum expenses Savings Bank (refunds and rent) Monte di Pietà (refunds)	£ 193,368 6,881 1,340 1,811 2,451 11,898 13,312 12,901 27,627 3,494 655 15,220 7,736 1,370 5,372 1,020 22,998 4,010 3,150 479 1,374	From General Revenue. The Governor and Legislature Chief Secretary, Receiver General, Andit, &c Customs Port and Marine Judicial Police Prisons Ecclesiastical Education (including Public Libraries) Post Office Hospitals and Charitable Institutions Public Health Department Pensions Public Works : Superintendent of Works Dept Water Works and Electric Lighting Annually Recurrent Works Other Burthens on Property Interest and Reserve Funds Printing Contribution to Military Expenditure	£ 5,251 8,801 9,955 7,716 22,866 42,219 4,283 947 25,019 14,730 51,252 8,923 15,711 5,406 85,001 47,231 17,541 1,979 16,888 1,236 5,000
Court Fees	5,663 4,089 8,409 356,758	Miscellaneous	365,943
		From Gacerament Immovable Property Account Fund. (b) Railway and other Public Works	6,817

⁽a) Inclusive of Dividends from Savings Bank investments in Consols.
(b) A Fund created under Ordinance V. of 1891 from the proceeds of the sale of public buildings. The amounts realised were to be invested in the British 3°, Consols. The Ordinance authorises the sale of the stock for the purpose of providing funds for the creation of schools, police stations, &c., provided the works would; if rented, yield a larger profit than the rate of interest on the money so invested in Consols.

MAI/TA. 659

No. 7.—TOTAL AMOUNT of PUBLIC DEBT outstanding at the end of the Year 1900, with the RATE of INTEREST payable thereon.

RATE OF INTEREST.	AMOUNT OF DEBT OUTSTANDING.
Per Cent.	£
2½	79,168

No. 8.—Number and Tonnage of British and Foreign Vessels Entered and Cleared in each of the Years 1898, 1899, and 1900.

				ENT	ERED.					CLE	ARED.		
YEAR	YEARS. BRITISH.		тівн.	Foreign.		TOTAL.		Виттен.		Foreign.		TOTAL.	
		Vessels.	Tons.	Vessels.	Tons.	Vessels.	Tons.	Vessels.	Tons.	Vessels.	Tons.	Vessels.	Tons.
1898		1,837	2,647,839	2,053	915,889	3,890	3,563,728	1,823	2,662,986	2,051	919,007	3,874	3,581,9 93
1899		1,514	2,307,783	2,046	989,929	3,560	3,297,712	1,540	2,301,795	2,040	991,147	3,580	3, 29 2,9 42
1900		1,591	2,423,634	2,223	1,114,454	3,814	3,538,088	1,583	2,411,530	2,218	1,120,012	3,801	3,531,542
						i						<u> </u>	

No. 9.—Number and Tonnage of Sailing and Steam Vessels of each Nation Entered and Cleared during the Year 1900.

			ENTI	ERED.					CLEA	ARED.		
NATIONALITY OF VESSELS.	SAIL	ING.	STI	EAM.	То	TAL.	SAII	LING.	ST	EAT'.	То	TAL.
	Vessels.	Tons.	Vessels.	Tons.	Vessels.	Tons.	Vessels.	Tons.	Vessels.	Tons.	Vessels.	Tons.
British :				,								
United Kingdom	1	96	1,446	2,400,098	1,447	2,400,194	1	96	1,446	2,389,579	1,447	2,389,67
Maltese	116	10,578	28	12,862	141	23,440	109	10,165	27	11,690	136	21,855
Russian	-	_	13	10,177	13	10,177	-	-	13	10,177	13	10,177
Swedish	_	_	9	9,773	9	9,773	_	_	9	9,773	9	9,773
Norwegian	1	311	29	38,585	30	38,896	1	311	29	38,585	30	38,396
Danish	_		12	12,340	12	12,340	_	_	12	12,340	12	12,340
German	_		210	306,878	210	306,878	_	_	209	306,171	209	306,171
Dutch	_	_	32	26,125	32	26,125		_	32	26,125	32	26,125
Belgian	-	_	32	44,908	32	44,908	-		32	44,908	32	44,908
French	-	_	55	47,701	55	47,701	-	- 1	55	47,701	55	47,701
Spanish	3	331	36	62,552	39	62,883	1	92	35	60,711	36	60,803
Italian	927	33,014	159	158,643	1,086	191,657	920	32,691	158	158,397	1,078	191,088
Austro-Hungarian	_		454	299,054	454	299,054	_	_	455	308,059	455	308,059
Greek	130	13,129	33	43,826	163	56,955	134	13,327	33	43,826	167	57,153
Turkish	63	5,842	1	54	64	5,896	65	5,553	1	54	66	5,607
Other Foreign	24	1,211		_	24	1,211	24	1,211	_	_	24	1,211
TOTAL	1,265	64,512	2,549	3,473 576	3,814	3,538,088	1,255	63,446	2,546	3,468,096	3,801	3,531,54

No. 10.—Number and Tonnage of British and Foreign Vessels Entered and Cleared from and to each Country, with Cargoes and in Ballast, during the Year 1900.

		With C	ARGOES.			In Ba	LLAST.		With	Cargoes .	and in B	a llast.
COUNTRIES FROM AND TO WHICH ENTERED	Bri	тівн.	For	eign.	Bri	гівн.	For	EIGN.	Bri	TISH.	For	EIGN.
and Cleared.	Vessels.	Tons.	Vessels.	Tons.	Vessels.	Tons.	Vessels.	Tons.	Vessels.	Tons.	Vessels.	Tons.
					ENTERED.							
United Kingdom	518	835,246	55	80,521	12	3,590	2	118	530	838,836	57	80,633
British Possessions:											ļ. h	
India, viâ Suez Canal }	169	412,355	11	23,941	_		_	-	169	412,355	11	23,94
Australia,viâSuez } Canal	10	21,835	-	_	-	_	_		10	21,835	_	-
Other	19	23,649	6	5,084	3	1,350	2	301	22	24,999	8	5,38
Russia	254	407,246	81	98,396	_	-	3	135	254	407,246	84	98,531
Sweden	4	6,262	1	2,105			-	_	4	6,262	1	2,10
Norway	1	1,485	3	4,768	_	_	_		1	1,485	3	4,76
Germany	3	7,299	39	63,377	_	_	1	163	3	7,299	40	63,54
Holland	-	_	12	11,040	1	3,155	4	909	1	3,155	16	11,94
Java, viâ Suez Canal	4	7,903	- 1		-		_		4	7,903	. –	-
Belgium	3	4,139	34	54,968		_	_		3	4,139	34	54,96
France	5	12,338	5	1,828	3	5,091	7	7,932	8	17,429	12	9,76
Algeria	8	12,085	11	13,450	2	9,410	1	132	:0	21,495	12	13,58
Portugal	_	_	1	1,215	_		-	_	-	_	, 1	1,21
Spain	_	_	11	5,005	3	5,166	11	10,126	3	5,166	22	15,13
Italy	94	9,474	1,349	337,372	12	16,447	33	22,275	106	25,921	1,382	359,64
Austria-Hungary	14	16,325	21	21,327	5	8,266	4	4,648	19	24,591	25	25,97
Greece	22	26,312	111	58,517	_	_	4	2,415	22	26,312	115	55,93
Danube	89	116,429	26	41,144	-	_	-	_	89	116,429	26	41,14
Turkey	108	135,376	136	66,278	_		3	281	108	135,376	139	66,55
Egypt	137	208,803	22	32,214	7	10,848	3	5,790	144	219,651	25	38,00
Barbary (including Tunis and Morocco)	39	20,826	169	127,682	9	4,853	38	3,448	48	25,679	207	131,13
Morocco)) China, viâ Suez Canal	12	28,241	1	3,623	_	_	_		12	28,241	1	3,62
Japan, " "	2	6,658	_ `		_	_	-		2	6,658	-	<u> </u>
Philippine Islands, (viâ Suez Canal)	1	1,926	1	4,345	_	_	1	2,580	1	1,926	2	6,92
United States	18	33,246	-	_	-	_	-	_	18	33,246	-	-
TOTALS OF BRITISH } AND OF FOREIGN	1,534	2,355,458	2,106	1,053,200	57	68,176	117	61,254	1,591	2,423,634	2,223	1,114,45
TOTAL { Vessels Tons			3,640 8,658			12	174 9,430			3,6 3,538,0	314 088	

NUMBER and TONNAGE of BRITISH and FOREIGN VESSELS ENTERED and CLEARED from and to EACH COUNTRY, with CARGOES and in BALLAST, during the Year 1900—continued.

(longmaris)		WITH C	ARGOES.			In Ba	LLAST.		With	CARGOES :	AND IN B	ALLAST.
COUNTRIES FROM AND TO WHICH ENTERED AND CLEARED.	Вви	rish.	Fori	eign.	Brit	ush.	Fori	EIGN.	Bri	тіьн.	For	EIGN.
AND CLEARED.	Vessels.	Tons.	Vessels.	Tons.	Vessels.	Tons.	Vessels.	Tons.	Vessels.	Tons.	Vessels.	Tons.
			,		•	CLEA	RED.					
United Kingdom	462	828,146	30	38,381	5 '	5,902	1	2,459	467	834,048	31	40,840
British Possessions : India, viâ Suez (Canal) Australia, viâ (80	208,068	18	46,907	1	68			81 8	208,136	18	46,907
Suez Canal S	62	2,989 78,004	- 6	4,395	7	683 1,013	_	292	63	79,017	7	4,687
	23		i	·			29	26,363	63	95,818	38	37,318
Russia		32,840	9	10,955	40	62,978	20	20,000	1	1,381		
Sweden	1 14	1,381 21,962	10		_		_		14	21,962	10	15,011
Norway Denmark	7	11,063	1	15,011		_			7	11,063	1	1,177
	34	55,489	56	85,338	_				34	55,489	56	85,338
Germany Holland	50	86,797	34	46,764	_		2	149	50	86,797	36	46,913
Java, viâ Suez Canal	1	2,081			_			_	1	2,081	_	_
Belgium	84	121,535	39	46,032	_		_	_	84	121,535	39	46,035
France	46	85,910	18	20,898	1	1,314	2	256	47	87,221	20	21,154
Algeria	7	10,283	14	16,403	_	.,,,,,	4	4,907	7	10,283	18	21,310
Portugal	2	2,088	1	1,238			_	_	2	2,088	1	1,238
Spain	9	12,639	16	20,679	37	51,169	9	10,263	46	63.808	25	30,942
Italy	17	17,470	787	348,161	95	26,278	598	26,071	112	43,748	1,385	374,232
Austria-Hungary	4	3,695	9	12,212	8	12,405	2	237	12	16,100	11	12,449
Greece	39	49,811	84	77,260	. 12	16,261	43	6,044	51	66,072	127	83,30
Danute		-	_		9	13,328	4	6,134	9	13,328	4	6,434
Turkey	43	55,053	93	37,154	62	74,117	41	15,576	105	129,170	134	52,730
Egypt	203	267,983	25	34,865	4	9,256	2	3,735	207	277,239	27	38,600
Barbary (includ-) ing Tunis and	19	3,138	192	104,838	19	24,819	19	8,663	38	27,957	211	113,50
Morocco) I China, viâ Suez Canal	27	65,516	8	20,480	1	407	_	-	28	65,923	8	20,480
Japan, "	4	8,668	_	_	1	310	-	_	5	8,978	-	-
Philippine Islands,) via Suez Canal (-			_	1	2,393	_	-	1	2,393	-	-
Madagascar	1	2,166	1	213	-	_	1	163	1	2,166	2	37
United States	31	59,136	5	10,651	7	13,290	4	8,388	38	72,426	9	19,03
Persian Gulf, viâ } Suez Canal }	1	1,628	_	_	-	-	_		1	1,628	-	_
TOTALS OF BRITISH }	1,272	2,095,539	1,456	1,000,012	311	315,991	762	120,000	1,583	2,411,530	2,218	1,120,01
TOTAL Vessels		3,09	2,728 5,551				1,073 5,991				3,801 1,542	-

Note.—Valetta is the only Port of Entry and Clearance within the Colony.

No. 11.—Value of Imports of Articles subject to Import Duties and of the Re-exports of such Articles in each of the Years 1898, 1899, and 1900.

		1	1
IMPORTS OF DUTIABLE ARTICLES	880,164	9 76,53 0	1,026,829
Re-exports	51,597	40,250	48,802

Note.—The original Returns include only articles subject to Import duty. The figures given in this and the following table for Imports and Exports refer to articles subject to Import duty, imported and actually landed in the island, and to re-exports of such articles. There are no returns of Maltese domestic produce or manufactures exported, but it is stated that potatoes, onions, cumin seed, and oranges constituted the chief articles of such produce.

No. 12.—VALUE of IMPORTS of ARTICLES subject to IMPORT DUTIES and of RE-EXPORTS of such ARTICLES from and to EACH COUNTRY during the Year 1900.

	; (COUNT	ries.				Imports of Dutiable Articles.	RE-EXPORTS.
United Kinge	dom		•••	•••			£ 305,010	£ 1,059
British Posse	wainina .							
Australia			;				34,125	
Other		•••		•••	•••	•••	193	638
Conct	•••	•••	••••	•••	•••	•••	193	000
	Total	BRIT	ish Po	SSES81	ONS		34,318	683
Russia			·	• • •	•••	•••	164,307	305
Germany	•••	•••	•••		•••		1.811	33
France	•••	•••	•••	•••	•••	•••	46,750	3,097
Spain	•••	•••		•••	•••	•••	15,498	11
Italy	•••	•••		•••	•••	•••	179,399	9,785
Austria-Hun		•••	•••	•••	•••	•••	22,965	178
Greece			•••	•••	•••	•••	14,478	354
Turkey			•••	•••	•••	•••	75,561	678
Egypt		•••	•••	•••	•••	•••	310	700
Barbary	•••	•••					81,259	20,078
Tunis			•••	•••	•••	•••	28,261	4,034
Morocco	•••	•••	•••	•••	•••	•••	19,260	7,001
America	•••	•••	•••	••	•••	•••	34,975	- 60
America Other Foreig	n Coun	tuiou	•••	•••	•••	•••	1 200	141
			•••	•••	•••	•••	1,680 987	
H.M. Ships	•••	•••	•••	•••	•••	•••	987	7,716
ı	OTAL		•••	•••	•••	·	1,026,829	48,802

Note.—There are no returns of Imports of duty-free articles, or of domestic Exports.

No. 13.—QUANTITIES and VALUE of the SEVERAL DUTIABLE ARTICLES IMPORTED and QUANTITIES and VALUE of such Articles Re-exported during the Year 1900.

DUTIABLE ARTICLES.	IMPORT DUTIABLE A		Re-exports,		
DUTABLE ARTOLES.	Quantities.	Value.	Quantities.	Value.	
	,	£		£	
seef and Mutton (fresh, preserved, and Civia.	12,892	26,196	59	119	
Beer Galls.	1,225,329	109,648	24,520	2,194	
Frain: Wheat Qrs.	76,282	144,785	289	442	
Manufactured Civis.	259,545	227,112	20,728	17,909	
Other		7,235	j	1,635	
ive Stock : Bullocks	19,569	151,880	2.	15	
Other		7,948	187	1,614	
Dils : Olive Galls.	192,425	35,614	56,268	10,941	
Cotton-seed ,,	242,622	28,610	14,711	1,716	
Potatoes C'ivtr.	102,870	26,227	11,216	2,692	
Pulse Qrs.	50,079	78,784	1,975	2,864	
Saggina (Broom-corn)	14,285	12,986	71	65	
Seeds Cicts.	157,594	38,734	17 +	4	
Spirits Galls.	102,914	9,683	46,218	4,879	
Vinegar ,,	7,382	308	76	3	
Wine , , ,	2,767,863	126,084	46,645	2,210	
TOTAL		1,026,829	-	48,802	

Note.-There are no returns of Imports of duty-free articles or of domestic Exports.

100

No. 14.—RATES and AMOUNT of CUSTOMS DUTIES LEVIED on PRINCIPAL DUTIABLE ARTICLES IMPORTED during the Year 1900.

Principal Di	TIABLE A	Artici	.ES.	RATES OF DUTY LEVIED DURING THE YEAR 1900.	AMOUNT RECEIVED.
IMPOR	T DUTIES	 š.		s. d.	*
Beef and Mutton (free or frozen)	h, preserv	ed. }	per Cantar	10 0 (a)	3,965
Beer		•••	per Barrel	3 0	19,776
Grain: Wheat		•••	per Salm	10s.; if damaged, 2s.	34,180
Manufactured .			per Cantur	6s.; ,, 2s.	49,069
Live Stock : Bullocks .		•••	.,	4 0 (b)	12.969
Sheep .		•••	,.	4 0	236
Horses and	Mules		per Head	20 0	548
Oils: Cotton Seed or a taining Cotton See		on- }	per Cathso	1. θ	2,527
Other			.,	0 6 (c)	465
Potatoes		•••	per Cantar	0 10	2,621
Pulse			per Salm	2 0	5,301
Seeds		•••	per Cantar	0 6	2,544
Spirits			per Barrel	47 6 (d)	18,308
Wine, in the Cask			., }	From 2s. 6d. for wine not exceeding $26^{\circ}/_{\circ}$ strength to 21s. 6d. not exceeding $42^{\circ}/_{\circ}$ strength. Wine above $42^{\circ}/_{\circ}$ rated as spirits.	38,120
" in the Bottle		•••	per Gallon	1 6	<u> </u>
			AL AMOUNT ND OTHER AR	OF IMPORT DUTY RECEIVED ON PRINCIPAL	193,368

(a) Meat preserved by sait only, Free.
(b) And so in proportion for every fraction of a cantar, not inferior to one pound of 16 ounces.
(c) Linseed oil, and oils used as medicine or intended for industrial purposes, Free.
(d) Per barrel of proof spirit, no allowance is however made for underproof.

No. 15.—AMOUNT DEPOSITED in and WITHDRAWN from the GOVERNMENT SAVINGS BANK during the Year 1900, with the NUMBER of DEPOSITORS and AMOUNTS standing to their CREDIT at the end of that Year.

			Anount.					
SITUATION OF BANK.	Number of Depositors at end of Year.	Deposited,	Withdrawn.	Standing to Credit of Depositors at end of Year, including Interest oredited.				
Malta	6,207 753	£ 106,429 8,728	£ 103,521 6,172	£ 480,913 54,659				

Note.—A Maiteso Barrel = 9½ Imperial gallons.

Caffiso = 4½ ",
Cantar = 175 lbs, English,
Nalm 1 Imperial quarter.

No. 16-Number of Letters, Postcards, &c. dealt with during the Year 1900.

	Letters.	Post Cards.	PRINTED MATTER.	PARCELS POST.
Received and Dispatched	No.	No.	No.	No.
	3,441.237	195,637	2,023,600	58,663

No. 17.—REVENUE and WORKING EXPENSES of the GOVERNMENT RAILWAY during the Year 1900, with the LENGTH of LINE OPEN for TRAFFIC at the end of that Year.

LENGTH OF LINE OPEN AT THE END OF THE YEAR.	REVENUE.	WORKING EXPENSES
Miles.	£	£
8	7,735	6,159

Note.—There are no private railways in Malta.

No. 18.—EXTENT of LAND under VARIOUS KINDS of CROPS and under PASTURE during the Year 1900.

		WHEAT,	BARLEY.	BEANS AND OTHER PULSE.	Potatoes.	Onions.	OTHER VEGE- TABLES.	Forage.	Соттом.	CUMIN.
		Acres.	Acres.	Acres.	Acres.	Acres.	Acres.	Acres.	Acres.	Acres.
MALTA	•••	8,091	2,512	1,709	4,837	1,248	1,653	8,728	956	1,510
Gozo		589	138	686	86	25	741	1,608	522	-
Total		8,680	2,650	2,395	4,923	1,273	2,394	10,336	1,478	1,510

Note.—No particulars of Agriculture in Comino can be given.

No. 19.—QUANTITIES of VARIOUS KINDS of PRODUCE raised during the Year 1900.

		WHEAT.	BARLEY.	BEANS.	POTATOES.	Onions.	OTHER VEGE-	FORAGE.	Cotton.	CUMIN.
MALTA	,	Quarters.	Quarters.	Quarters.	Tons. 23,831	Tons. 4,590	Cwts. 60,715	Load of 10 Bundles. 254,111	Cwts. 2,979	Cwts. 4,520
Gozo _,		1,834	501	1,390	291	90	21,409	41,113	2,233	_
Total		21,732	8,457	4,726	24,122	4,680	82,124	295,224	5,212	4,520

Note.—No particulars of Agriculture in Comino can be given.

No. 20.—Number of various Kinds of Live Stock in the Year 1900.

!	Horses, Mules, and Asses.	Horned Cattle.	Ѕнепр.	Goats.	Pigs.	
	No.	No.	No.	No.	No.	
	10,510	7,877	14,323	15,924	6,081	

Note.—The above figures represent the number of the various kinds of Live Stock in the towns of Valetta, Floriana. Conspicua, Vittoriosa, and Senglea.

No. 21.—PRICES of VARIOUS ARTICLES of PRODUCE during the Year 1900.

			ARTIC	CLES.			1		PR	IC	ES.			
Wheat					•••	•••	per Quarter	£ s. 0 13	d. 4	to	£	<i>s</i> . 8	d. 0	
Barley		•••	•••		•••	•••	,,	0 15	0	,,	1	2	6	
Beans	•••		•••				,,	1 5	0	٠,	;	18	0	
Forage	•••	•••		•••		{	per Load of 1	0 1	8	٠,	0	6	0	
Cotton		•••			•••	•••	per Cwt.		-		-			
Vegetables	•••	•••	•••		•••	٠	,,	0 0	4	to	0	10	0	
Onions	•••	•••					per Ton.	0 6	0	,,	2	2	6	
Potatoes		•••			•••		.,	2 10	0	"	6	0	0	
Cumin		•••	•••				per Cwt.	0 19	0	,.	3	0	0	

No. 22.—AVERAGE PRICES of VARIOUS ARTICLES of USE or CONSUMPTION during the Year 1900.

				Artici	LES.				PRICES.
Wheater	n Bread							per Lb.	£ s. d. £ s. d.
,.	Flour					per	Barre	of 196 Lbs.	1 5 6 to 1 5 il
Horned	Cattle							Each	7 10 0 ., 8 3 0
Horses				•••				,,	8 18 0 ,, 5 0 0
Sheep	•••			•••		•••		,,	1 7 4 ., 1 10 8
Goats								,,	1 5 0 ,, 1 8 0
Swine								,,	2 17 0 ,, 3 2 0
Milk	•••			•••				per Gallon	0 1 5 ., 0 1 6
Butter,	Fresh	•••	•••					per Lb.	0 1 6 0 1 61
"	Salt			•••		•••	•••	,,	1*. 2¦d.
Cheese,	English			•••		•••	•••	,,	0 0 9 to 0 0 9}
"	Sicilian	•••	•••	•••		•••	•••	"	6 4 d.
Beef	•••		•••	•••		•••		"	0 0 6% to 0 0 7
Mutton		•••		•••	•••	•••		"	5 d .
Pork		•••	•••	•••	•••		••	"	$0 0 6_{1\frac{1}{2}} to 0 0 6_{\frac{1}{3}}$
Rice				•••	•••		•••	"	1 $\frac{1}{4}d$.
Coffee			•••		•••	•••		,,	5 3 d.
Ten		•••			•••		•••	"	11 <i>d</i> .
Sugar								"	13d.
Salt								.,	$\hat{V_2}d$.
Wine (C	ommon)					•••	per Gallon	l×.
Brandy	**			•••			•••	.,	5s. 1d.
Beer	,,							,,	1s, 8d.
Tobacco		•••		•••				per Lh.	6d.

No. 23.—AVERAGE RATES of WAGES for VARIOUS DESCRIPTIONS of LABOUR during the Year 1900.

	Ð	ESCRIP	TIONS	OF LA	BOUR.		RATES OF WAGES.
Domestic						 per Day	2\d. to 1s. 8d.
Prædial						1	10d. to 2s. 6d.
Trade	• •	•••	•••		•••	 "	8d. to 4s. 6d.

No. 24.—ABSTRACT of METEOROLOGICAL OBSERVATIONS taken at St. JULIAN'S (MALTA) during the Year 1900.

						TEMPERATURE	of the Air I	N THE SHADE.	MEAN HUMIDITY	
	M	ONTHS.	•			Mean Maximum,	Mean Minimum.	Mean,	(Complete Saturation= 100).	RAINFALL.
January					•••	Deg. Fah. 67·7	Deg. Fah. 41·2	Deg. Fah. 55*3	Per Cent.	Inches. 5.51
February	•••		•••	•••		73.3	43.5	56.3	79	1.04
March			•••	•••	•••	71.7	41.8	55.0	73	1.03
April	•••		•••	•••		75.9	45.4	58·1	78	2.18
May				•••		80.4	55:4	64.9	78	0.52
June						94.0	56.7	71.8	72	0.38
July			•••	•••	•••	92-1	59·1	78.6	70	0.00
August	,			•••		89.7	64.3	76.7	77	0.02
September	•••		•••	•••	•••	92.4	63.8	74.8	77	0.10
October			•••	•••		91.3	60.3	72.8	78	0.60
November	•••	•••	•••	•••	•••	77-4	51.7	63.7	83	3.64
December			•••			64.6	45.3	56.5	85	1.24
	For	тик Ъ	EAR	•••	•••	80.9	52.4	65.4	77	16.29



APPENDIX.

MALAY PROTECTED STATES:-PERAK.

No. 1.—APPROXIMATE AREA, and POPULATION according to the CENSUS taken in each of the Years 1891 and 1901.

APPROXIMATE	YEARS.	POPULATION.					
AREA.	I EARS.	Males.	Females.	TOTAL.			
Square Miles.	1891 (April)	 156,408	57.846	(a) 214.254			
10,000	1901 (March)	 239,556	90,109	329,665			

⁽a) The census was stated to be incomplete owing to the difficulty of obtaining a complete enumeration of certain uncivilized tribes.

No. 2.—NUMBER of BIRTHS and DEATHS of EACH SEX registered during the Year 1900.

	BIRTHS.		DEATHS.				
Males.	Females.	TOTAL.	Males.	Females.	TOTAL.		
2,699	2,450	5,149	11,637	2,363	14,000		

No. 3.—NUMBER of IMMIGRANTS and EMIGRANTS of RACH SEX during the Year 1900.

Vam		n TP0			IMMIGRANTS.		Emigrants.			
NATI	Nationalities.			Males.	Females.	TOTAL.	Males.	Females.	TOTAL.	
				No.	.Vo.	No.	No.	No.	No.	
Chinese	•••	•••	•••	61,876	6,796	68,672	36,839	5,471	42,310	
Other	•••	•••	•••	20,986	5,070	26,056	16,630	3,964	20,594	
Total		82,862	11,866	94,728	ŏ3,4 6 9	9,435	62,904			

No. 4.—NUMBER of SCHOOLS and AVERAGE NUMBER of SCHOLARS on the ROLLS and in ATTENDANCE during the Year 1900.

	DESCRIPTION OF SCHOOL.								AVERAGE NUMBER OF SCHOLARS ON THE ROLLS.	AVERAGE ATTENDANCE.
English	•••							11)	
Anglo-Tamil	and T	[amil		•••	•••	•••		5	Cannot 1	pe stated.
Malay	•••	•••	•••	•••	•••	•••	•••	103	J	
		Тот	A L	•••	•••	•••	•••	119	4,599	3,534

No. 5.—Total Amount of the Public Revenue and Expenditure during each of the Years 1898, 1899, and 1906.

	1898.	1899.	1900.
REVENUE	\$	\$	\$
	4,575,842	6,580,306	7,636,127
	5,560,530	5,441,692	6,144,774

Note.—Mexican and British dollars are current as in the Straits Settlements.

(a) Inclusive of the amounts expended on the construction of railways.

No. 6.—Amount of the various Branches of the Public Revenue and Expenditure during the Year 1900.

Branches of Revenue.	GROSS AMOUNT.	BRANCHES OF EXPENDITURE,	GROSS AMOUNT.
Customs :	*	Establishments :	\$
Import duties '	1,041,216	Personal Emoluments (including Exchange Compensation)	1,023,386
Export ,,	3,592,125	Other Charges	779,703
Other receipts	11,262	Railways (including Construction)	2,417,990
Port and Harbour Dues	4,833	Salaries and Allowances to Native	234,095
Licences	932,060	Pensions	81,632
Land Revenue	351,452	Public Works:	33,222
Forest Revenue	133,063	Annually Recurrent:	134,649
Rents, exclusive of Land	2,445	ĺ	444.701
Fines, Forfeitures, and Fees of Court	65,158	Roads, Streets, and Bridges	222,701
Fees of Office	18,511	Special Services : Works and Buildings	380,434
Posts, Telegraphs, and Stamps	88,781	Roads, Streets, and Bridges	211,694
Railway Receipts	(a) 933,301	Re-votes Public Works Department	57,817
Interest	186,747	Interest	39,534
Municipal (Sonitary Boards)	181,650	Federal Charges	260,385
Reimbursements	80,824	Special Payments	24,988
Miscellaneous	12,699	Miscellaneous	54,366
TOTAL	7,636,127	Тотаь	6,144,774

(a) Exclusive of \$86,740, the receipts of the Province Wellesley Line.

PUBLIC DEBT.—Provision was made during the year (Enactment No. 3 of 1900) to borrow £500,000 from the Imperial Government. No loan was, however, raised during the year.

No. 7.—TOTAL VALUE of the IMPORTS and EXPORTS of MERCHANDISE and of SPECIE in each of the Years 1898, 1899 and 1900.

		V-1-0				Imports.			Exports.	
		Yzars	•		Merchandise.	Specie.	TOTAL.	Merchandise.	Specie.	Total.
1898	•••		•••		\$ 9,957,934	\$ 801,162	\$ 10,759,096	\$ 16,265,810	\$ 436,468	\$ 16,702,278
1899		•••	•••	•••	11,395,502	538,789	11,874,291	25,095,524	611,527	25,707,051
1900	•••	•••	•••	•••	14,124,743	616,405	14,741,148	28,697,635	493,028	29,190,663

MALAY PROTECTED STATES:—PERAK.

No. 8 .- VALUE of the PRINCIPAL ARTICLES (including SPECIE) IMPORTED during the Year 1900.

		1 81	MULTAI	L ARTI	CHES.					VALUE.
						-				8
Beer and Stout	•••	•••		•••	•••	•••				84,211
Candles		•••	•••	•••	***	•••	•••	•••		166,194
Cement	•••	•••	•••	•••	•••	•••	•••	•••		81,680
Cotton Piece Goo		•••	•••	•••	•••	•••	•••	•••		696,965
Crackers (Firewo			•••	•••	•••	•••	•••			147,454
Earthenware, Cr					•••	•••	•••	•••		52,988
Eggs	•••	•••	•••		•••	•••	•••]	77,429
Firewood	•••	•••	•••	•••	•••	•••	•••	•••		134,957
Fish, Salted	•••	•••			•••	•••	•••	•••		131,945
" Fresh	•••		•••	***	•••	•••	•••	•••		53,917
Flour	•••		•••	•••		•••	•••	•••		227,368
Fruits	•••	•••		•••		•••	•••			106,796
Furniture	•••	•••		•••	•••	•••	•••	•••		74,631
Ginger	•••	•••	••	•••	•••	•••	•••	•••		44,798
Grain and Pulse		•••	•••	•••	•	•••				
Peas	-			•••			•••			225,961
Rice (excludin	е Рад	ďν)	•••	•••			•••			3,499,193
Hardware	8 - wu	٠,,	•••			•••			1	202,787
Hats	•••		•••	•••	•••	•••	•••	•••		26,756
Joss Paper and S			•••	•••		•••	•••	• • •		124,906
Lard		•••	•••	•••	•••	•••	•••	•••	:::	247,611
Live Stock :	•••	•••	•••	•••	•••	•••		•••		,
Horned Cattle	(incln	ding B	nffalo	er)	•••		•••			152,372
Horses and Po		ung D	····	···	•••	•••	•••	•••	:::	37,255
Pigs		•••	•••		•••	•••	•••	•••	:::	769,658
Poultry	•••	•••	•••	•••	•••	•••	•••	•••		225,976
Sheep and Gos		•••	•••	•••	•••	•••	•••	•••		16,386
Machinery	***	•••	•••	•••	•••	•••	•••		:::	419,813
Matches	•••		•••	•••	•••	•••	•••	•••		72,077
Oil:	•••	•••	•••	•••	•••	•••	•••	•••		. =,
Kerosine			•••]	347,984
Vegetable		••		•••			•••	•••	1	395.472
A 1	•••	•••	•••	•••	•••	•••	•••			43,063
Onions Opium:	•••	•••	•••	•••	•••	•••	•••	•••		*********
•~ • •									- 1	6.882
Dam	•••	•••	•••	•••	•••	•••	•••	•••		2,021,683
Railway Materia	1	•••	•••	•••	•••	•••	•••	•••		330,382
Salt	110	•••	•••	•••	•••	•••	• •••	•••		87,685
Spirits and Wine	•••	•••	•••	•••	•••	•••	•••	•••	***	01,000
Arrack, Sams									- 1	108,873
Other, includi		***	•••	•••	•••	•••	•••	•••		126,118
Sugar (excludin	ug (Yan)	ga eng ma	Molas		•••	•••	•••	•••	***	382,996
Tea	K CMI	ay mud	MORN	1000 J	•••	•••	•••	•••		166,719
Tobacco of all ki	nda (2.	 	či	••••	•••	•••	•••	•••		412,744
Vocatables Call	us (1				•••	•••	•••	••		103,107
Vegetables, Salt		•••	•••	•••	•••	•••	•••	•••		100,107
Bullion and Spe									ł	616,405
Specie	•••	•••	•••	•••	•••	•••	•••	•••		010,400
	me-	77.	•== -	n Dae				ARTIC		
										14 741,148

No. 9.—VALUE of the PRINCIPAL ARTICLES (including SPECIE) EXPORTED during the Year 1900.

		Pri	INCIPA	L ART	ICLES.				1	VALUE.
										8
Ltnps (a)	•••	•••	•••							196,336
setelnuts	•••	•••	•••		•••	•••	•••	•••		28,338
loffee	•••		•••	•••	•••			•••		82,446
opra	•••	•••	•••	•••	•••	•••	•••	•••		30,513
rirewood		•••	•••	•••	•••	•••	•••	•••		33,960
ish, Blachan	•••		•••	•••	•••	•••	•••	•••		80,220
" Salted	•••	•••	•••	•••		•••	•••	•••		40,402
Prawns	•••	•••		•••		•••	•••	•••		44,986
rain:	-,•				-					,-
Rice (excludi	ng Pad	ldv)			•••	•••				62,237
utta	-6	••••	•••	•••	•••		•••			24,170
ides, Buffalo	•••	•••	•••	•••	•••		•••			17,898
lanure, Fish	•••	•••	•••				•••			21,054
addy	•••		•••	•••			•••			479,431
epper	•••	•••	•••	•••	•••	•••	•••	•••		25,322
pirits	•••		•••	•••	•••			•••		22,880
ugar :	•••	•••	•••	•••	•••	•••	•••	•••		,000
Brown				•••						942,897
White	•••	•••	•••	•••	•••	•••	•••	•••	:::	373,077
apioca Flour	•••		•••	•••	•••	•••	•••	•••	- 1	42,544
in	•••	•••	• • • •	•••	•••					14,457,849
in ore	•••		•••	•••	•••	•••	•••	•••]	11,574,494
ullion and Spe		•••	•••	•••	•••	•••	•••	•••		**,****
Specie									i	493,028
~pooto	•••	•••	•••	•••	•••	•••	•••	•••		100,020
TOTAL VAL	TE OF	PRINC	TPAT.	AND OT	THER A	RTICL	es Evi	OPTET		29,190,663

(a) Leaves of a plant largely used for thatching.

No. 10.—RATES of CUSTOMS DUTIES LEVIED upon all DUTIABLE ARTICLES IMPORTED and EXPORTED during the Year 1900.

			DUTIA	BLE A	ARTICLE	:s.					RATES OF DUTY LEVIED DURING THE YEAR 1900.
			IMP	овт I	OUTIES.						
Opium Spirituous Li	-	•••	•••	•••	•••	•••		•••	· -	Ball	\$12
Vermouth	•••	•••	***	•••		-			reputed	Qts.	25 cts. to 30th April, then 50 cts.
Gin ("A V	•	Geneva	Key B	rand '	' and si			•	•••	•••	50 cts. per Gall or 6 reputed Qts. to 30t April, then \$3 per Case of 15 bottles.
Other kind	s	•••	•••	•••	•••	įser	· Gall.	or 6	reputed	Ųts.	50 cts. to 30th April, then \$1.
			Exp	ort I	OUTIES,						
Bones	•••	•••		•••	•••	•••	•••	•••	•••	•••	10%, ad. rul. to 4th January, then Free
Cocoanuts	•••	•••	•••	•••	•••	•••	•••	•••	uá	l ral.	$10^{\circ}/_{\circ}$ to 4th January, then "not exceedin $11^{\circ}/_{\circ}$."
Coffee:							_				_
When the	-				r \$19 pe. nd not a			 P;1	ul. ad	ral.	Free
**		"	"	over	\$21 and	not ab	ove \$2	per.	Pikul	n + + + + + + + + + + + + + + + + + + +	136/2
"		"	"		\$23	••	\$2		"	"	25/0
,,		17	**	"	\$25 per	Pikul	•••	•••	•••	**	$\begin{cases} 2^{2} & 2^{2} \\ 2^{2} & 2^{2} \\ 1^{2} & 1^{2} \end{cases}$ to 4th January, then "not exceeding the state of the sta
Copra	•••	•••	•••	•••	•••	•••	•••	•••	•••	"	110/2."
Eleph ants' t u	sks, ivo	ry, hor	ns and	hides	•••	•••	`	•••	•••	,,	10%
Fish:									2	D:17	50 cts.
Blachan Fish maws,	fish ref	use, ik	an gula	ma, a	nd dried	praw	ns	•••	per I ad	ral.	
Gambier	•••	•••	•••	•••	•••	•••	•••	•••	• •	•••	Free to 4th January, then 21°/, ad. val.
Indigo	•••	•••	•••	•••	•••	•••	•••	•••	•••	•••	10°/, ad. val. to 4th January, then Free.
Jungle Produ											10°/, ad. val. to 4th January, then \$1 pe
Mangrove v		•••	•••	•••	***						i i to lo not this to the bundary, thou or pe
Other bind	- /:1.					•••	•••	•••	•••	•••	Pikul,
damar, g	s (incli haru, ro	iding t	timber, taps. Ka	firew	ood, m	angrov and w	re barl ood oil:	 5}	 ad	 l val.	\
damar, g	e (incli haru, ra	iding i	timber, taps, Ks	firew jang,	ood, m samier,	angrov and w	re bar ood oil	 k, } s) }	 ad	 l val.	•
damar, g	a (incli haru, ra	uding t	timber, taps, Ka	firew jang,	ood, m samier,	angrov and w	re bar ood oil	 k, } s) }		 l val.	10°/, 5°/, on gross value to 4th January, the
damar, g Minerals : Gold	haru, ro	uding t	timber, taps, Ka	firew jang,	ood, mi samier, 	angrov and w	ve barl	 k;} 	•••	 l val. ! ral.	10°/, 10°/, 5°/, on gross value to 4th January, the
damar, g Minerals : Gold Granite Marble	haru, ro	ttan, a	 	firew.jang,	ood, mi	angrov and w	ve bari	 k, } 	 ad	•••	10°/, 5°/, on gross value to 4th January, the
damar, g Minerals : Gold Granite Marble Tin and Ma Tin (allu	haru, ro	ures the	tape, Ka	firew jang,	ood, mesamier,	angrov and w	ve bar	 k;} 	 ad	 ! ral.	10°/, 10°/, 10°/, 10°/, 200°/,
damar, g Minerals : Gold Granite Marble Tin and Ms Tin (allu Export	mufacti	ures the	tape, Ka	firew jang,	ood, me samier,	angrov and w	ve bar	 5) } 	 ad	 ! ral.	10°/, 10°/, 5°/, on gross value to 4th January, the 5°/, ad. val. 5°/, (a)
damar, g: Gold Granite Marble Tin and Ma Tin (allu Export Other: Whe	nufacta vial): ed_from	ares the	taps, Ka ereof: r Perak price of	 tin e	ood, missmier,	and w		 	 ad	! ral.	10°/, 10
damar, g: Gold Granite Marble Tin and Ma Tin (allu Export Other: Whe	nufacta vial): ed_from	ares the	taps, Ka	 tin e	samier,	and w		 	 ad	! ral.	10°/, 10
damar, g: Gold Granite Marble Tin and Ma Tin (allu Export Other: Whe	haru, ra	ares the	taps, Ka	 tin e	samier,	and w		 	 ad	! ral.	10°/, \[\begin{align*} 5°/\circ on gross value to 4th January, the 5°/\circ ad. val. 200°/\circ (a) \end{align*} \begin{align*} 200°/\circ (a) \end{align*} \begin{align*} 86 per Bhara to 4th January, then \frac{2}{3} rds (current rates \(b\)). \end{align*} \begin{align*} 80 50 cts. \(b\) \(c\) \end{align*} \begin{align*} 4 b f current rates for Alluvial from 5th 10 cts. (b) (c) \end{align*} \]
damar, g. Minerals: Gold Granite Marble Tin and Me Tin (allu Export Other: Whe an Tin (lode	mufactu vial): ed_from n the Ped up to	ures the Upper enang ;	taps, Ka	 tin e	samier,	831 p		 	 ad per B	 ! ral. " 	10°/, \[\begin{align*} 5°/\circ on gross value to 4th January, the 5°/\circ ad. val. 50°/\circ (a) \\ \begin{align*} 200°/\circ (a) \\ \begin{align*} 86 per Bhara to 4th January, then \begin{align*} 3rds c \\ \text{current rates } \(b \) \(c \) \\ \begin{align*} \begin{align*} \begin{align*} 50 \\ \delta \text{ourrent rates for Alluvial from 5t} \\ \delta \text{January, with a minimum duty of 5°} \\ \delta \text{dad, val.} \\ \end{align*} \] Same as for Tin.
damar, g. Minerals: Gold Granite Marble Tin and Ma Tin (allu Export Other: Whe an Tin (lode Tin manu	mufactu vial): ed_from n the Ped up to	ures the Upper enang ; \$32 pe	ereof: r Perak price of r Pikul	ijang,	samier, xoeeded	881 p	ood oils	 	ad per B	 ! ral. "	10°/, 10°/
damar, g. Minerals: Gold Granite Marble Tin and Ma Tin (allu Export Other: Whe an Tin (lode Tin man Tin Ore	mufacture to the Pod dup to	ures the Upper enang ;	ereof: r Perak price of r Pikul	ijang,	samier, xoeeded	831 p	ood oils		ad per B	 ! ral. "	10°/, 10°/, 5°/, on gross value to 4th January, the 5°/, ad. val. 5°/, 200°/, (a) \$6 per Bhara to 4th January, then 3rds of current rates (b). \$10 50 cts. (b) (c) \$0 current rates for Alluvial from 5t January, with a minimum duty of 5° ad. val. Same as for Tin. 68°/, of the Duty on Tin. (b) 25 ots, to 4th January, then \$2.
damar, g. Minerals: Gold Granite Marble Tin and Ms Tin (allu Export Other: Whe an Tin (lode Tin manu Tin Ore Wolfram Other mine	mufacture to the Pod dup to	ures the Upper enang ; \$32 pe	ereof: r Perak price of r Pikul	 tin e	samier, xoeeded	831 p	ood oils		ad per B per 1	 l ral. " hara Pikul	10°/, 10°/, 25°/, on gross value to 4th January, the 5°/, ad. val. 5°/, ad. val. 5°/, ad. val. 200°/, (a) \$6 per Bhara to 4th January, then 3rds of current rates (b). \$10 50 cts. (b) (c) \$10 of current rates for Alluvial from 5th January, with a minimum duty of 5° ad. val. Same as for Tin. 68°/, of the Duty on Tin. (b) 25 cts. to 4th January, then 5°/, ad. val. Free to 4th January, then 5°/, ad. val.
damar, g. Minerals: Gold Granite Marble Tin and Ms Tin (allu Export Other: Whe an Tin (lode Tin mant Tin Ore Wolfram Other mine Oil, cocoanut	mufacture to the Pod dup to	ures the Upper enang ; \$32 pe	ereof: r Perak price of r Pikul	 tin e	samier, xoeeded	831 p	ood oils	 	ad per B per B	ral. " hara	10°/, 10°/, 25°/, on gross value to 4th January, the 5°/, ad. val. 5°/, ad. val. 5°/, ad. val. 200°/, (a) \$6 per Bhara to 4th January, then 3rds of current rates (b). \$10 50 cts. (b) (c) \$10 of current rates for Alluvial from 5th January, with a minimum duty of 5° ad. val. Same as for Tin. 68°/, of the Duty on Tin. (b) 25 cts. to 4th January, then 5°/, ad. val. Free to 4th January, then 5°/, ad. val.
damar, g. Minerals: Gold Granite Marble Tin and Ma Tin (allu Export Other: Whe an Tin (lode Tin mant Tin Ore Wolfram Other mine Oil, cocoanut Pepper	mufacture to the Pod dup to	ures the Upper enang ; \$32 pe	ereof: r Perak price of r Pikul	 tin e	samier, xoeeded	831 p	ood oils		ad per B per 1	 l ral. " hara Pikul	10°/, 10°/, 20°/, on gross value to 4th January, the 5°/, ad, val. 5°/, ad, val. 20°/, (a) 86 per Bhara to 4th January, then 3rds of current rates (b). \$10 50 cts. (b) (c) \$\frac{1}{2}\$ of current rates for Alluvial from 5t January, with a minimum duty of 5° ad, val. Same as for Tin. 68°/, of the Duty on Tin. (b) 25 cts. to 4th January, then 5°/, ad, val. Free to 4th January, then 10°/, ad, val. Free to 4th January, then 10°/, ad, val. \$10 cts. per Pikul to 4th January, the 24°/, ad, val.
damar, g. Minerals: Gold Granite Marble Tin and Ma Tin (allu Export Other: Whe an Tin (lode Tin mant Tin Ore Wolfram Other mine Oil, cocoanut Pepper	mufacture to the Pod dup to	ures the Upper enang ; \$32 pe	ereof: r Perak price of r Pikul	 tin e	samier, xoeeded	831 p	ood oils		per B per B per 1	 ! ral. " hara Pikul	10°/, 5°/o on gross value to 4th January, the 5°/o ad. val. 5°/o ad. val. 200°/o (a) \$6 per Bhara to 4th January, then 3rds o current rates (b). \$10 50 cts. (b) (c) \$ of current rates for Alluvial from 5t January, with a minimum duty of 5° ad. val. Same as for Tin. 66°/o of the Duty on Tin. (b) 25 ots. to 4th January, then \$2. Free to 4th January, then "not exceeding the state of t
damar, g. Minerals: Gold Granite Marble Tin and Ma Tin (allu Export Other: Whe an Tin (lode Tin mant Tin Ore Wolfram Other mine Oil, cocoanut Pepper Ramie (d) Rubber and G	mufacture constants consta		ereof: r Perak price of r Pikul	 tin e	samier, xoeeded	831 p	ood oils		par B par B par II.		10°/, 5°/o on gross value to 4th January, the 5°/o ad. val. 5°/o ad. val. 200°/o (a)
damar, g. Minerals: Gold Granite Marble Tin and Me Tin (allu Export Other: Whe an Tin (lode Tin man Tin Ore Wolfram Other mine Oil, cocoanut Pepper Ramne (d)	mufacture to the Pod up to the		tape, Ka	tin e	xoeeded	**************************************		 	par B par B par II.	!! +al. !! +al. !!	10°/, 10°/, 20°/, on gross value to 4th January, the 5°/, ad. val. 20°/, ad. val. 20°/, ac. 20°/, ac. 20°/, ac. 20°/, ac. 20°/, ac. 20°/, ac. 20°/, ac. 20°/, ac. 20°/, ac. 20°/, ac. 20°/, ac. 20°/, ac. 20°/, ac. 20°/, ac. 20°/, ac. 20°/, ac. 21°/, ac
damar, g. Minerals: Gold Granite Marble Tin and Ma Tin (allu Export Other: Whe an Tin (lode Tin mant Tin Ore Wolfram Other mine Oil, cocoanut Pepper Ramie (d) Rubbers, ot Getals, not Sago	mufacture of the property of the Property of t		tape, Ka	tin e		**************************************		 	ad par B		10°/, 10°/, 200
damar, g. Minerals: Gold Granite Marble Tin and Me Tin (allu Export Whe an Tin (lode Tin mant Tin Ore Wolfram Other mine Oil, cocoanut Pepper Ramie (d) Rubber, or Getahs, not	mufacture to the Poly of the P		tape, Ka	tin e		**************************************		 	ad par B	! ral	10°/, 10°/
damar, g. Minerals: Gold Granite Marble Tin and Me Tin (allu Export Other: Whe an Tin (lode Tin man Tin Ore Wolfram Other mine Oil, cocoanut Pepper Ramue (d) Rubber and G Rubbers, or Getahs, not	mufacture to the Poly of the P		tape, Ka	tin e		**************************************		 	par B par B par II.		10°/, 10°/, 200°/, 200°/, 200°/, 200°/, 200°/, 200°/, 200°/, 200°/, 200°/, 200°/, 200°/, 200°/, 200°/, 30°/,

The $Pikul = 133\frac{1}{3} lbs$, avoirdupois.

The Bhera = 3 Pikuls.

Note.—The total amount of Expert duty collected in 1900 was \$3,592,125: of this sum \$3,570.681 was collected on block tin and tin ore. Further details as to amounts collected on the various articles cannot be given.

Diock in and tin ore. Further details as to amounts collected on the various articles cannot be given.

(a) Marble exported by the Perak Marble Company $2\frac{1}{2}i_0$ ad val. only until 4th January.

(b) A Fee of 3 cts. per Pikul was charged for weighing tin and tin ore until 4th January, after which date the Fee was chargeable on tin only.

(c) For each rise of \$1 per Pikul* in the price of tin above \$32 and up to \$38 per Pikul the cuty was increased 25 cts. per Bhara and when above \$38 per Pikul the duty was increased by 50 cts. per Bhara for each rise in price of \$1 per Pikul. For tin exported from Batang Padang an additional Duty of 50 cts. per Pikul was charged.

(d) For planters on special concessions the duty on ramie, rubber, and getah was $2\frac{1}{2}i_0$ ad val. to 4th January, then as above.

No. 11.—STATISTICS of the GOVERNMENT RAILWAYS in PERAK and PROVINCE WELLESLEY for the Year 1900.

	LENGTH OF LINE			Recei	PTS.			Working	Expendit	URE.	
	OPEN FOR TRAFFIO AT END OF YEAR.	TRAIN MILEAGE,	Coaching.	Goods, including Live Stock.	Other.	Тотац.	Traffic Expenses.	Main- tenance of ways and Works.	Loco- motive Power.	Other.	TOTAL.
	Miles.	Miles.	\$	\$	8	\$	\$	8	\$	\$	\$
Perak	113	304,406	475,115	436,876	18,887	930,878	119,610	123,803	160,407	27,251	431.071
Province Wellesley	} 24	44,913	80,664	4,689	1,387	86,740	41,909	16,285	20,166	4,677	83,037
TOTAL	137	349,319	555,779	441,565	20,274	1,017,618	161,519	140,088	180,573	31,928	514,108

Note.—There are no private railways in Perak.

No. 12.-Number and Amount of Money Orders (Inland and Foreign) Issued and Paid during the Year 1900.

Orders	Issued.	ORDERS PAID.				
Number.	Amount.	Number.	Amount.			
19,132	\$ 58 3,74 8	5,925	\$ 180,617			

No. 13.—METEOROLOGICAL OBSERVATIONS.—AMOUNT of RAINFALL at TAIPING during the Year 1900.

			Mo	NTH8.					RAINFALL.
								1	Inches.
January	•••	•••	•••	•••	•••	•••	•••	•••	16.15
February	•••	•••		•••	•••	•••	•••	•••	16.08
March	•••	•••	•••	•••	•••	•••	•••	•••	21.59
	•••	•••	•••	•••	•••	•••	•••	•••	20.46
May	•••	•••	•••	•••	•••	•••	•••	•••	11.19
June	•••	•••	•••	•••	•••	•••	•••	•••	3.86
	•••	•••	•••	•••	•••	•••	•••	•••	9.05
	•••	•••	•••	•••	•••	•••	•••		8.97
September	•••	•••	•••	•••	•••	•••	•••	•••	20.06
	•••	•••	•••	•••	•••		•••	•••	17.50
November		•••	•••	•••	•••	•••	•••		17.19
December	•••	•••	•••	•••	•••	•••	•••	•••	5.02
То	TAL	FOR T	ie Ye.	AR	•••	•••	•••		167·12

Note.—The Maximum, Minimum, and Mean Temperatures at Taiping for the Year 1900 were as follows:—

	ТЕМ	PERATI	JRE.		•
Maximum Minimum Mean				 	Deg. Fah. 90·4 73·3 79·6

MALAY PROTECTED STATES: -SELANGOR.

No. 1.—APPROXIMATE AREA, and POPULATION according to the CENSUS taken in each of the Years 1891 and 1901.

Approximate Area.	V		POPULATION.	
APPROXIMATE AREA.	YEARS.	Males.	Females.	TOTAL.
Square Miles 3,500	1891 (April)	67,051 136,823	14,541 31.966	(a) 81,592 168,789

⁽a) The population is reported to be under-stated.

No. 2.—NUMBER of BIRTHS and DEATHS registered during the Year 1900.

		Вівтня.		DEATHS.				
	Males.	Females.	Тотац.	Males.	Females.	TOTAL.		
,	883	772	1,655	6,432	1,090	7,522		

No. 3.—Number of Immigrants and Emigrants of each Sex during the Year 1900.

	_				Immigrant	8.		Emigrants	•
	NATION?	ALITY	•	Males.	Females.	TOTAL.	Males.	Females.	TOTAL.
				 No.	No.	No.	No.	No.	No.
Chinese	•••	•••	•••	 46,300	4,334	50,634	29,859	3,749	33,608
Other				 26,935	5,584	32,519	19,920	4,364	24,284
	Тота	\ L	•••	 73,285	9,918	83,153	49,779	8,113	57,892

No. 4.—Number of Government Malay Schools, Average Number of Scholars on the Rolls and in Average Attendance during the Year 1900.

Number of	NUMBER OF SCHOLARS.				
Schools.	On the Rolls,	In Average Attendance.			
84	1,836	1,064			

Notes.—In addition to the above Malay schools, the Government supported six schools, with 270 scholars on the rolls, in 1900, viz.: two Chinese, an Anglo-Tamil, an Anglo-Ohinese, a Roman Catholic, and a Methodist Episcopal.

The average number of scholars on the Register of the Victoria Institution, which was founded in 1894 to give an English education to boys of all nationalities, was 423 in 1900.



No. 5.—TOTAL AMOUNT of the PUBLIC REVENUE and EXPENDITURE in each of the Years 1898, 1899, and 1900.

· -	1898.	⁻ 1899.	1900.
Revenuf	\$ 3,862,439	\$ (b) 6,692,330	\$ 6,303,165
Expenditure (a)	4,470,844	3,414,552	4,944,161

No. 6.—Amount of the Various Branches of the Public Revenue and Expenditure during the Year 1900.

Branches of Revenue.	GROSS AMOUNT.	Branches of Expenditure.	GROSS AMOUNT.
Customs: Import Duties Export Duties Other	3,565,697	Establishments: Fixed Temporary and Provisional Other Charges Allowances to Native Chiefs	\$ 393,296 290,112 521,432 68,879
Licenses	725,497	Pensions	37,225
Land Revenue	255,899	Railway, including Cost of Construction	2,276,510
Rents, exclusive of Land	959	Transport	10,357
Conservancy	247,883	Land resumed for Public Purposes	772
Fines, Forfeitures, and Fees of Court	50,997	Works and Buildings	202,262
Fees of Office	11,672	Roads, Streets, and Bridges	631,461
Stamps and Postage	66,251	Conservancy	184,220
Telegraph and Telephone Receipts	1,687	Interest	37,303
Railway Receipts	1,072,379	Special Expenditure	37,642
Interest	176,067	Federal Charges	215,838
Reimbursements	82,964	Miscellaneous	36,852
Miscellaneous	20,209		
TOTAL	6,303,165	TOTAL	4,944,161

Public Debt.—Provision was made during the Year (Enactments No. 7 of 1900) to obtain a loan from the Imperial Government. No loan was, however, raised during the year.

No. 7.—Total Value of the Imports and Exports of Merchandise, and of Bullion and Specie, in each of the Years 1898, 1899, and 1900.

					Imports.			EXPORTS.	
	YEARS	3.		Merchandise.	Bullion and Specie.	TOTAL.	Merchandise.	Bullion and Specie.	TOTAL.
1898	•••			\$ 9,017,742	\$ 3,532,886	\$ 12,550,628	\$ 13,383,226	\$ 396,716	\$ 13,779,942
1899 1900	,,,	•.	•••	11,997,519 13,530,031	4,639,467 2,876,540	16,636,986 16,406,571	20,183,910 21,301,078	710,276 494,366	20,894,186 21,798,444

11541-1

Note.—Mexican and British dollars are current, as in the Straits Settlements.

(a) Inclusive of sums expended on the construction of railways.

(b) The increased Revenue was mainly due to the large amount of export duty collected on tin, consequent on the high rates for that article ruling in the market, and to a large reimbursement made in order to adjust an outstanding claim.

No. 8.—QUANTITIES and VALUE of PRINCIPAL ARTICLES (including BULLION and SPECIE) IMPORTED during the Year 1900.

Principal Articles.	QUANTITIES.	Value.	PRINCIPAL ARTICLES.	QUANTITIES. VALUE.
Aërated Waters	340,660 — 59,817 652 685 — 3,575,984 8,152 32,970 — 49,645 750,309 15,125 — 14,001 — 3,170 432 22,762	\$ 28,528 72,520 37,684 24,145 96,557 14,305 24,019 35,677 422,286 66,043 122,500 67,710 42,400 282,138 187,307 176,202 28,785 29,389 305,989 3,527,206 30,237 308,770 32,965 28,274 153,563 244,503 40,112 225,995 20,198 204,607	Matches	\$
Poultry ,, Sheep No.	54,666 1,499	207,859 12,137	Silver "	- 2,833,830
Machinery: Mining Engines "" Malt Liquors "" Value	49 	155,829 77,372	TOTAL VALUE OF PRINCIPAL AND) OTHER ARTICLES IMPORTED)	\$16,406,571

Note.—The Pikul = 1331 lbs. avoirdupois.

No. 9.—QUANTITIES and VALUE of PRINCIPAL ARTICLES (including BULLION and SPECIE) EXPORTED during the Year 1900.

		PR	NCIPA	L ART	icles.				Quantities.	Value.
Areca Nuts Cocoanuts Coffee Firewood Fish, Black , Salt Gambier Gutta Pepper Tin Tin Ore Yams	and re	•••						Value Pikuls Vaiue Pikuls " " " " " " " "	34,286 18,590 14,512 7,456 209 3,078 119,565 298,892 37,377	21,879 15,251 689,310 21,527 96,262 58,635 50,151 22,680 89,468 8,238,672 11,734,043 35,731
	Paha	ing)	 of Pri	 INCIPA	 L AND	 OTHEI	 : Art	Value " ICLES }	=	366,369 127,997 798,444

Note.—The $Pikul = 133\frac{1}{3}$ lbs. avoirdupois.

No. 10.—RATES of CUSTOMS DUTIES levied upon ALL DUTIABLE ARTICLES IMPORTED and EXPORTED during the Year 1900.

				DUTIA	BLE A	RTIOL	Es.		mercone produces and			RATES OF DUTY LEVIED DURING THE YEAR 1900.
				IM	PORT I	UTIE	ŝ.					
Opium	•••	•••	•••	•••	•••	•••	•••	•••	•••	per	Ball	\$8 to 22nd February, then \$12.
Spirituou: Vermou		ors :	•••				per Gai	llon, or	6 rep	utcd (Quarts	25 cts. to 22nd February, then 50 cts.
Gin (" 4	A. V.	н.", "	Genev	a Key	Brand,	' and	similar	variet	ies	•••		50 ots. per Gall. or 6 reputed Qts. to 22nd February, then \$3 per Case of 15
Other k	inds		.			•••	per Ga	llon, or	6 rep	uted (Quarts	Bottles.
				Exi	ORT D	UTIES	s .					
Cocoanuts	1	•••					•••	•••	•••			Free to 22nd February, then "not ex-
Coffee : (a		00 150	holor	é10 .	nas Dil	1						ceeding 11% ad ral."
when the	ne bri		a perov	* \$197			ot abov	e \$21 <i>i</i>	er Pi	kvi a	d val.	Free.
"	1		abov	e \$21	"		"	\$23	,,,	**	,,	1°/ 1½°/0
**	11		"	\$23 \$25	**		11	\$25	**		11	11°/0 2°/0
Copra		·	,,	\$25	"	•••		•••	•••		**	13/0 21/0 11/0, to 22nd February, then "not exceed- ing 11/0," Free to 22nd February, then 100, ad rad
Elephants	' Tusl	ks, Ivo	ry, Ho	orns, a	nd Hid	es					"	Free to 22nd February, then 10% ad ral.
Fish:												10
Blachan		•••	•••	•••	•••	•••	•••	•••	•••	•••	•••	Free to 22nd February, then 50 cts. per Pikul
Cockles Fish Ma		ish Re	fuse	Ikan 6	inlama	ond l	Dried P	rouns	•••	•••	•••	3 cts. per Rag to 22nd February, then Free
Salted a	nd Di	ied Fi	sh	I Kan		and .	oried 1	141111111111111111111111111111111111111	•••	•••	•••	Free to 22nd February, then 10°, ad val. Free to 20th September, then 10°, ad val.
Gambier (•••		•••	•••	•••	•••				15 cts. per Pikul to 22nd February, then 2½°/2, ad val.
Jungle pr	oduce	, inclu	ding	Timbe	r, Fire	wood,	Mangr	ove B	ack, į	a	d val.	10°/
Damar,	Gnare	<i>i</i> , man	.п, л	aps, n	ajang,	Samie	ı, ana	11 0001	ons)			10
Minerals : Gold .			•••	•••	•••		•••	•••				Free to 22nd February, then 5% ad val.
Tin and			res the	ereof :								,, ,,
ll ling	alluv hen t	he Si	ngapor	e price	teleg	raphe	d daily) excec	ded i			
	\$31	per P	ikul ar	ıd up (to`\$32 j	cr Pi	kul	•••	}	per E	shara	\$10 50 cts. (c) (d),
Tin (Lode)	٠.			•••						•••	
Tin M	lanuf	acture	s									5°/, ad val.
Tin ()re	•••	•••		•••	•••				•••	•••	Same as for Tin. 68% of duty on Tin. (c)
Wolfram		•••	•••	•••	• •	•••	•••	•••	•••	•••	•••	Free to 22nd February, then \$2 per Pikul. Free to 22nd February, then 5% ad val.
Other M (b) Pepper		8	•••	•••	•••	•••	•••	•••	•••	•	•••	Free to 22nd February, then 5%, ad val. 30 cts. per Pikul to 22nd February, then
		nh :	•••	•••	••	•••	•••	•••	•••	•••	•••	1 21°/, ad val.
			d Feb	ruary	only)	•••	•••	•••	•••		l ral.	13%
Rubber and Rubber l	Para (to 221		-			***	•••	•••	per 1	Pikul	\$10
Rubber and Rubber 1 Getah Ta	Para (aban	٠,	,	i'to 2	2nd Fel	hrijar	Cylno v					
Rubber and Rubber l Getah Ta P Rubbers	Para (aban uteh a oulti	nd Si vated	nggrip (from	23rd						ac	l'val,	"Not exceeding 1½%,"
Rubber and Rubber I Getah Ta , P Rubbers, Getahs, 1	Para (aban uteh a oulti	nd Si vated	nggrip (from							ac	"	"Not exceeding 1½"/," 10°/,
Rubber and Rubber I Getah Tr P Rubbers, Getahs, 1	Para (aban uteh a oulti	nd Si vated	nggrip (from	23rd	Februa			•••				"Not exceeding $1\frac{1}{2}$ "," $10^{\circ}/_{o}$ $11^{\circ}/_{o} \ ad \ ral. \text{ to 22nd February, then Free.}$
Rubber and Rubber I Getah 'I' , P Rubbers, Getahs, I	Para (aban uteh a , culti not cu	nd Si vated	nggrip (from	23rd	Februa						"	"Not exceeding 1½"/," 10°/,
Rubber and Rubber I Getah Tr P Rubbers, Getahs, 1	Para (aban uteh a , culti not cu	nd Si vated	nggrip (from	23rd	Februa							"Not exceeding $1\frac{1}{2}$ "," $10^{\circ}/_{o}$ $11^{\circ}/_{o} \ ad \ ral. \text{ to 22nd February, then Free.}$

Note.—The Pikul == 1334 lbs, avointupois. The Bhara == 3 Pikuls.

Note.—The Pikul = 133] lbs. avoirdupois. The Bhara = 3 Pikuls.

(a) The export duty on Coffee was calculated on Singapore Market price at the end of previous month, less \$1 per Pikul for freight and charges between Klang and Singapore. The duty on Parchment Coffee was calculated on two-thirds of the gross weight.

(b) Gambler and Pepper grown on lands held under Special Regulations dated 1st August, 1881, paid an export duty at the rate of 15 ets. per Pikul in the case of Gambler, and 30 ets. per Pikul in the case of Popper throughout the year.

(c) A fee of 2 ets. per Pikul was charged for weighing Tin and Tin Ore until 22nd February, after which date the fee was chargeable on Tin only.

(d) For each rise of \$1 per Pikul in the price of Tin above \$32 and up to \$38 per Pikul the duty was increased 25 ets. per Bhara, and when above \$38 per Pikul the duty was increased by 50 ets. per Bhara for each rise in price of \$1 per Pikul.

No. 11.—STATISTICS of the GOVERNMENT RAILWAY in SELANGOR for the Year 1900.

LENGTH OF LINE			RECEIPT	rs.			Work	ING EXP	ENDITUR	Е.	
OPEN FOR TRAFFIC AT END OF YEAR.	TRAIN MILEAGE.	Coaching.	Goods, including Live Stock.	Other.	TOTAL.	Maintenance of Way and Works.	Loco- motive Power.	Traffic Ex- penses.	General Manage- ment.	Other.	TOTAL.
M iles. 97‡	Miles. 357,103	\$ 567,274	\$ 483,097	\$ 19,932	\$ 1,070,303	\$ 145,982	\$ 171,574	\$ 169,139	\$ 32,103	\$ 13,136	\$ 531,934

Note.—There are no private railways in Selangor.

No. 12.—Number and Amount of Money Orders Issued and Paid during the Year 1900.

	Orders	Issued.	Orders	PAID.
•	Number.	Amount.	Number.	Amount.
:	9,248	\$ 256,080	1,594	\$ 30,287

No. 13.—METEOROLOGICAL OBSERVATIONS.—AMOUNT OF RAINFALL at KUALA LUMPUR (177 feet above sea level) in each Month of the Year 1900.

			7	Моктн	8.					RAINFALL.
January										Inches. 3.62
February						•••	•••	•••		3.84
March				•••		•••		•••		9·47
April									٠٠.	7:04
May						•••	•••	•••		5:84
June			•••							4.58
July								•••		3.70
August							•••	•••		3.04
September								•••		3.88
October							•••	•••		5.64
November								•••		11:53
December				•••	•••	•••				3.81
	Тота	L FOR	тне Ү	EAR						(a) 65·69

Note -- The maximum, minimum and mean temperatures at Kuala Lumpur for the year 1900 were as follows:-

	Tem	peratu	re.		Participan
Maximum					 Deg. Fah. 90.4
Minimum	•••			•••	 71.8
Mean	•••	•••		•••	 81•4

(a) Sic in original.

MALAY PROTECTED STATES:-NEGRI SEMBILAN.

No. 1.—APPROXIMATE AREA, and POPULATION according to the CENSUS taken in each of the Years 1891 and 1901.

•	Арреохімате	Years.		POPULATION.	
	AREA.	I AABS.	Males.	Females.	TOTAL.
	Square Miles 3,460	1891 (April) 1901 (March)	40,561 6 4, 565	24,658 31,463	65,210 96,028

Note.—The figures given above refer to the States of Sungei Ujong, Jelebu, and Negri Sembilan, which were federated in 1895 under the title of Negri Sembilan.

No. 2.-Number of Births and Deaths recorded during the Year 1900.

Вівтня,	DEATHS.
No.	No.
2,211	3,325

.No. 3.—NUMBER of IMMIGRANTS and EMIGRANTS during the Year 1900.

	Nati	ONAL	TIES,			Immigrants.	EMIGRANTS.		
					•	No.	No.		
Chinese	•••	•••	•••	•••	•••	9,598	5,442		
Other	•••	•••	•••	•••	•••	6,102	2,834		
	TOTAL			•••	•••	15,700	8,276		

No. 4.—Total Amount of the Public Revenue and Expenditure in each of the Years 1898, 1899, and 1900.

\$ \$ \$ \$ \$ \$ \$ \$ \$ \$ \$				 1898.	1899.	1900.
		:			1,085,015	

Note.-Mexican and British dollars are current, as in the Straits Settlements.

Y. 3

No. 5.—Amount of the Various Branches of the Public Revenue and Expenditure during the Year 1900.

Branches of Revenue.	GROSS AMOUNT.	BRANCHES OF EXPENDITURE.	GROSS AMOUNT.
Customs: Import Duties Export , , Other Port and Harbour Dues Licenses Licenses Lind Revenue Municipal Fines, and Fees of Court Fees of Office Posts, Telegraphs and Stamps Reimbursements Interest	\$ 803,451 4,730 213,784 125,169 26,687 14,664 19,428 25,304 11,578 1,459	Establishments: Personal Emoluments, including Exchange Compensation. Other Charges Salaries and Allowances to Native Chiefs. Pensions Municipal Railway Construction Works and Buildings Roads, Streets and Bridges Interest and Loss on Exchange Special Payments	\$ 231,069 156,039 66,148 19,974 20,351 25,000 90,514 270,127 24,875 39,634
Miscellaneous	5,112 1,251,366	Federal Charges	42,934 22,654 1,009,319

No. 6.—AMOUNT of PUBLIC DEBT outstanding at the end of the Year 1900.

		To w	ном 1	AMOUNT.					
Perak	•••	•••	•••	•••		•••	•••	\$ 70,000	

No. 7.—TOTAL VALUE of the IMPORTS and EXPORTS of MERCHANDISE and of SPECIE, so far as recorded, in each of the Years 1898, 1899, and 1900.

	YEARS			Imports.		Exports.			
	1 EAR	5.	Merchandise.	Specie.	TOTAL.	Merchandise.	Specie.	TOTAL.	
1898 1899 1900			 \$ 1,963,418 1,971,013 2.841,647	\$ 201,751 444,479 257,810	\$ 2,165,169 2,415,492 3,099,457	\$ 3,199,435 6,134,862 7,033,988	<u>\$</u>	3,199,435 6,134,862 7,033,988	

No. 8.—Value of the Principal Articles Imported (including Specie) during the Year 1900.

										1	\$
Aerated Wate		•••	•••	•••	•••	•••	•••	•••	•••		24,28
Apparel, Wes		•••	•••,	•••	•••	•••	•••	•••	•••		7.02
Baskets and	ngs	•••	•••	•••	•••	•••	•••	•••	•••		15,61
	•••	•••	•••	•••	•••	•••	•••	•••	•••		6,52
	***	•••	•••	•••	•••	•••	•••	•••	•••		21,69
	***	••	•••	••	•••	•••	•••	•••	•••]	67,97
Engines and		3	•••	•••	•••	•••	•••	•••	•••	••• }	42,50
	•••	•••	•••	•••	•••	•••	•••	•••	•••		J8,92
	•••	•••	•••	•••	•••	•••	•••	•••	•••]	73,86
Ghee and Lar		•••	•••	•••	•••	•••	•••	•••	•••]	48,68
	•••	•••	•••	•••	•••	•••	•••	•••	•••		79,07
Iron Pipes &		•••	•••	•••	•••	•••	•••	•••	•••	•••]	43,06
Live Stock as			•••	:	•••	•••	•••	•••	•••	}	17,33
Machinery ("Eng	ines ar	id Foil	ers")	•••	•••	•••	•••		35,00
Malt Liquors	l	•••	•••	•••	•••	•••	•••	•••	•••		23,27
	•••	•••	•••	•••	•••	•••	***	•••	•••		15,08
Oils, Vegetab	le and	Miner	al	•••	•••	•••	•••	•••	•••		123,84
Opinm	• •	•••	•••	•••	•••	•••	•••	•••	•••	(411,18
Provisions	•••	•••	•••	•••	•••	•••	•••	•••	•••	[66,91
Railway and	Telegr	aph M	[ateria	ls	•••	•••	•••	•••	•••		140,51
	•••	•••	•••	•••	•••	•••	•••	•••	•••	}	794,61
Salt	•••	•••	•••	•••	•••	•••	•••	•••	•••		5,29
Spirits	***	•••	•••	•••	•••	•••	•••	•••	•••]	60,01
	•••	•••	•••	•••	•••	•••	•••	•••	•••		32,39
Tea	•••	•••	•••	•••	•••	•••	•••	•••	•••]	17,33
Tobacco	•••	•••	•••	•••	•••	•••	•••	•••	•••		126,01
Vegetables, 8		•••	•••	•••	•••	•••	•••	•••	•••		42,38
Specie, Silver		•••	•••	•••	•••	•••	•••	•••	***]	257,81

679

			PAL A	QUANTITIES.	VALUE.			
Coffee Gambier Livestock: Pepper Tapioca Timber an Tin and Ti	 d Jung	 le Pre		 		Pikuls No. Pikuls Value Pikuls	6,208 23,364 3,466 8,458 126,201 72,251	\$ 117.944 186,912 69,320 253,740 946,507 88,252 5,338,424
			UE OF EXPO	OIPAL	AND	OTHER }	\$7,03	3,988

Note.—The Pikul = 1331 lbs. avoirdupois.

No. 10.—RATES of CUSTOMS DUTIES levied upon ALL DUTIABLE ARTICLES IMPORTED and EXPOR ED during the Year 1900.

				DUTIA	BLE A	ARTICL	ES.					RATES OF DUTY LEVIED DURING THE YEAR 1900
				IMPO	RT D	UTIES.			,			
Opium:												1
Coast Distr	iet	•••		•••	•••	•••	•••	•••	•••	•••	per Ball	\$16
Seremban,	Jelebu, a	nd Ku	ala Pil	ah	•••	•••	•••		•••	•••	,,	\$13 to 15th Feb., then \$1:
Spirituous Lic	uors:											ĺ
Gin (" A.V	H.'')	•••	•••	•••	•••	•••	•••	•••			15 Bottler	\$3
Port Wine	(German) (d)	•••	•••	•••	•••	•••	per Ga	llon e	or 6 repi	ited Quarts	50 cts. to 15th Feb., then §
Vermouth	•••	•••	•••	•••	•••	•••	•••	11		**	**	50 cus.
Other kind	8	•••	•••	•••	•••	•••	•••	"		"	"	\$1
					_							
				EXP	ORT D	UTIES.						(90) to 15th Fab th
Cocoanuts and	Cocoanut	t Oil	•••		•••	•••	•••		•••	•••	ad val.	\ \ \ \ \ \ \ \ \ \ \ \ \ \ \ \ \ \ \
Coffee :												(not exceeding 14 /o.
When the	Singapore	price	did no	t excee	d \$19 g	per Pik	iul			•••	_	Free.
,,	,,	-	wasab	ove\$19	per P	ikuland	i not a	bove \$2	l per	Pikul	ad ral,	13/2
"	,.	٠,		\$21	-,		11	\$2	3	,,	••	13%
"	,.	,.		823	,		**	\$2	ō	,,	**	30/0 21/0 to 15th Feb., the
,,	,,	••		\$25	•••	•••	•••	•••	•••	•••	,,	210/0
Copra	•••			•							••	1 22% to 15th Feb., the
•				TT: 3	•••	••••		•••		•••		" not exceeding 11%,"
Elephants' Tu Fish:	sks, ivory	, nor	ns and	F11069	•••	•••	•••	•••	•••	•••	**	10°/ _o
												Free to 15th Feb., the
Blachan	***	•••	•••	•••	••	•••	•••	• •	•••	•••	_	50 cts. per Pickul.
Fish Maws	Rich Ro	fugo 1	Ikan G	ulama	and D	ried P	rnwns					Free to loth Feb., the
	, ribit icc	ruse, i	nam u	CA STORTEGO								100 ad rol
												10° ad ral.
Gambier				Tris		•••		•••				, 2¾°/°,
Jangle produ					ewood	 1. Man	 grove	 Bark,		nnr, }	"	21%
Jangle produ Gharu, Ratt					ewood	 1. Man	 grove	•••		nar, }		, 2¾°/°,
Jangle produ Gharu, Ratt Minerals:					ewood	 1. Man	 grove	 Bark,		nar, }		, 2½%, 10%,
Jangle produ Gharu, Ratt					ewood	 1. Man	 grove	 Bark,		nar, }		2½%, 10°/, 10°/, 15th Feb., the
Jangle produ Gharu, Ratt Minerals:	an, Ataps	, Kaja 	ing, Sa 		ewood	 1. Man	 grove	 Bark,		nar, } } 		, 2½%, 10%,
Jengle produ Gharu, Ratt Minerals: Gold Tin and Me Tin:	an, Ataps anfacture	s, Kaja s ther	 eof :	mier, a	ewood nd Wo	l, Man ood Oil 	grove s	 Bark, 	Dan	nar, † } 	., 	21°/ ₀ 10°/ ₀ Free to 15th Feb., the 5°/ ₀ ad val.
Jengle produ Gharu, Ratt Minerals: Gold Tin and Me Tin:	an, Ataps	s, Kaja s ther	 eof :	mier, a	ewood nd Wo	l, Man ood Oil 	grove s	 Bark, 	Dan	nar, } 		2½%, 10°/, 10°/, Free to 15th Feb., th 5°/, ad val. \$13 50 cts. (a) (b)
Jengle produ Gharu, Ratt Minerals: Gold Tin and Ma Tin: When	an, Ataps anfacture the price	s, Kaja s ther	 eof :	mier, a	ewood nd Wo	l, Man ood Oil 	grove s	 Bark, 	Dan	 	., 	2½% 10% 10% 10% Free to 15th Feb., the 5% ad val. \$13 50 cts. (a) (b) } of current rates for T
Jengle produ Gharu, Ratt Minerals: Gold Tin and Ma Tin: When Lode Tin	an, Ataps anfacture the price	s, Kaja s ther	 eof :	mier, a	ewood nd Wo	l, Man ood Oil 	grove s	 Bark, 	Dan	 	., 	2½% 10% 10% 10% Free to 15th Feb., the 5% ad val. \$13 50 cts. (a) (b) \$\frac{1}{2}\$ fecurent rates for T from 16th Feb. (c)
Jengle produ Gharu, Ratt Minerals: Gold Tin and Mi Tin: When Lode Tin Tin Man	an, Ataps anfacture the price	s, Kaja s there exceed 	 eof : led \$4() per P 	ewood nd Wo	l. Man l. Man ood Oil nd up t	grove s	Bark, per Pik	Dan		., 	2½% 10°% 10°% Free to 15th Feb., the 5% ad val. \$13 50 cts. (a) (b) \$ of current rates for T from 16th Feb. (c) Same as for Tin.
Jengle produ Gharu, Ratt Minerals: Gold Tin and Ma Tin: When Lode Tin	an, Ataps anfacture the price	s, Kaja s ther	 eof :	mier, a	ewood nd Wo	l, Man ood Oil 	grove s	 Bark, 	Dan	 	., 	2½% 10% 10% 10% 10% 10% 10% 10% 10% 10% 10
Jengle produ Gharu, Ratt Minerals: Gold Tin and Mi Tin: When Lode Tin Tin Man	an, Ataps anfacture the price	s, Kaja s there exceed 	 eof : led \$4() per P 	ewood nd Wo	l. Man l. Man ood Oil nd up t	grove s	Bark, per Pik	Dan		., 	2½% 10½% 1
Jengle produ Gharu, Ratt Minerals: Gold Tin and Ma Tin: When Lode Tin Tin Man Tin Ore	an, Ataps anfacture the price ufactures	s, Kaja	, eof : ded \$40) per P	rewood and Wo	l. Man lood Oil nd up t 	 grove s 	Bark, per Pik	Dan		., 	2½% 10½% 1
Jengle produ Gharu, Ratt Minerals: Gold Tin and Mi Tin: When Lode Tin Tin Man Tin Ore	an, Ataps anfacture the price ufactures	s, Kaja	, eof : ded \$40) per P	rewood and Wo	l. Man lood Oil nd up t 	 grove s 	Bark, per Pik	Dan		per Bhara	2\frac{1}{2}\frac{7}{6}
Jengle produ Gharu, Ratt Minerals: Gold Tin and Ma Tin: When Lode Tin Tin Man Tin Ore	an, Ataps anfacture the price ufactures	s there exceed	 eof : led \$40		ikul a	nd up t	 grove s	Bark, per Pik	Dan		per Bharu	2½% 10½% 1
Jengle produ Gharu, Ratt Minerals: Gold Tin and M: Tin: When Lode Tin Tin More Wolfram Other Mine Pepper Pigs	an, Ataps anfacture the price ufactures orals	s there	 eof : led \$40) per P	ikul ar	nd up t	 grove s 	Bark,	Dan		per Bhara	2\frac{1}{2}\frac{7}{6}
Jengle produ Gharu, Ratt Minerals: Gold Tin and Mi Tin: When Lode Tin Tin Man Tin Ore Wolfram Other Mine	an, Ataps anfacture the price ufactures orals	s there	 eof : led \$40) per P	ikul ar	1. Man ood Oil nd up t 	 grove s	Bark,	 Dan 		per Bhara	2\frac{1}{2}\frac{7}{6} 10^2/\pi 10^2/
Jengle produ Gharu, Ratt Minerals: Gold Tin and M: Tin: When Lode Tin Tin More Wolfram Other Mine Pepper Pigs	an, Ataps anfacture the price ufactures erals ctah:	s there	 eof : led \$40) per P	ikul ar	1. Man ood Oil nd up t 	 grove s	Bark,	 Dan 		per Bharu	2\frac{1}{2}\frac{7}{6} 10^2/\pi 10^2/
Jengle produ Gharu, Ratt Minerals: Gold Tin and M Tin: When Lode Tin Tin Men Tin Ore Wolfram Other Mine Pepper Rubber and G Rubbers, cu	an, Ataps anfacture the price ufactures erals etah:	s there exceed	eof : led \$40	mier, a	ikul ar	nd up t	grove s	Bark,	Dan		per Bharu	2\frac{2}{6} 10°/\circ\tau \text{15th Feb., the 5°}\tau at at.\tau \text{15}\text{16}16
Jengle produ Gharu, Ratt Minerals: Gold Tin and Mi Tin: When Lode Tin Tin Man Tin Ore Wolfram Other Mine Pepper Pigs Rubber and G Rubbers, or Getahs, not	an, Ataps anfacture the price ufactures erals etah:	s there exceed	eof : thed \$40	mier, a) per P	ikul an	nd up t	grove s	Bark,	Dan		per Bhara	2\frac{2}{6}, \\ 10^{2}/_{\circ}\\ 10^{2}/_{\cir
Jengle produ Gharu, Ratt Minerals: Gold Tin and Ma Tin: When Lode Tin Tin Man Tin Ore Wolfram Other Mine Pepper Pigs Rubber and G Rubbers, or Getahs, not Sugar	an, Ataps anfacture the price ufactures erals etah:	s there exceed	eof : led \$40	mier, a	ewood Wo	nd up t	grove s	Bark, per Pik	Dan		per Bharu	2\frac{2}{6}, \\ 10^{9}/_{\circ}\\ \begin{cases} \text{Free to 15th Feb., th} \\ 5^{9}/_{\circ} ad val. \end{cases} \begin{cases} \text{\$\frac{1}{5}\$ of current rates for T in.} \\ \text{\$\frac{1}{5}\$ of outy on Tin.} \\ \text{\$\frac{1}{5}\$ of oth ty on Tin.} \\ \text{\$\frac{1}{5}\$ in \$\frac{1}{5}\$ of th Feb., the \\ \text{\$\frac{1}{5}\$ in \$\fr
Jengle produ Gharu, Ratt Minerals: Gold Tin and Mi Tin: When Lode Tin Tin Man Tin Ore Wolfram Other Mine Pepper Pigs Rubber and G Rubbers, or Getahs, not	an, Ataps anfacture the price ufactures erals etah:	s there exceed	eof : thed \$40	mier, a	ikul an	nd up t	grove s	Bark, per Pik	Dan		per Bhara ad val. per Head ad val	2½% 10°% 1
Jengle produ Gharu, Ratt Minerals: Gold Tin and Mr Tin: When Lode Tin Tin Man Tin Ore Wolfram Other Mine Pepper Rubber and G Rubbers, or Getahs, not Sugar	an, Ataps anfacture the price ufactures erals etah:	s there exceed	 eof: thed \$4(mier, a	ewood Wo	nd up t	grove s	Bark, per Pik	Dan		per Bhara	2½% 10%
Jengle produ Gharu, Ratt Minerals: Gold Tin and M Tin: When Lode Tin Tin Man Tin Ore Wolfram Other Mine Pepper Rubber and G Rubbers, ct Getahs, not Sugar ", Cane	an, Ataps anfacture the price ufactures erals etah : altivated coultivate	s there exceed	sang, Sa		ikul a	 1. Man ood Oil and up t 	grove s	Bark,	Dan		per Bhara ad val. per Head ad val	2\frac{2}{6}, \\ 10^{9}/_{\circ}\\ \begin{cases} \text{Free to 15th Feb., th} \\ 5^{9}/_{\circ} ad val. \end{cases} \begin{cases} \text{\$\frac{1}{2}\$ fo current rates for T in.} \\ \text{\$\frac{1}{2}\$ for uty on Tin. (b) \\ \text{\$\frac{1}{2}\$ Free to 15th Feb., th} \\ \text{\$\frac{1}{2}\$ for to 15th Feb., th} \\ \text{\$\frac{1}{2}\$ \\ \text{\$\frac{1}{2}\$ for to 15th Feb., th} \\ \text{\$\frac{1}{2}\$ for the to 15th Feb.} \\ \text{\$\frac{1}{2}\$ for the to 15th Feb.} \\ \text{\$\frac{1}{2}\$ for the to 15th Feb.} \\ \text{\$\frac{1}{2}\$ for the to 15th Feb.} \\ \text{\$\frac{1}{2}\$ for the to 15th Feb.} \\ \text{\$\frac{1}{2}\$ for the to 15th Feb.} \\ \text{\$\frac{1}{2}\$ for the to 15th Feb.} \\ \text{\$\frac{1}{2}\$ for the to 15th Feb.} \\ \text{\$\frac{1}{2}\$ for the to 15th Feb.} \\ \text{\$\frac{1}{2}\$ for the to 15th Feb.} \\ \text{\$\frac{1}{2}\$ for the to 15th Feb.} \\ \text{\$\frac{1}{2}\$ for the to 15th Feb.} \\ \text{\$\frac{1}\$ for the to 15th Feb.} \\ \

The Pikul = 133\frac{1}{4} lbs. avoirdupois.

(a) For each rise or fall of \$1 per Pikul in price the export duty was increased or reduced by 50 cts. per Bhara.

(b) A fee of 2 cts. per Pikul was charged for weighing Tin and Tin Ore until 15th February, after which date a fee of 3 cts. per Pikul was chargeable on Tin, Tin Ore, and Wolfram.

(c) In the case of the Rin Lode at Jelebu the export duty was fixed at 8 per cent. ad val.

(d) Sic in original.

11541-1

No. 11.-AMOUNT of MONEY ORDERS ISSUED and PAID during the Year 1900.

AMOUNT OF MONEY ORDERS.						
Issued.	Paid.					
\$. 96,002	\$ 31,102					

No. 12.—STATISTICS of the PRIVATE RAILWAY in SUNJEI UJONG for the Year 1900.

LENGTH OF	Receipts.					Working Expenses.					
Line open at the end of the Year,		Coaching.	Goods including Live Stock.	Other.	Total.	Traffic Expenses.	Mainten- ance of Ways and Works.	Locomo- tive Power.	Other.	TOTAL.	
Miles. 25	Miles. 52,022	\$ 37,500	\$ 124,008	\$ 814	\$ 162,322	\$ 40,417	\$ 21,756	\$ 22,674	\$ 4,193	\$. 89 ,04 0	

Note.—There are no Government railways in the Federated States of Sunjei Ujong, Jelebu, and Negri Sembilan.

No. 13.—Abstract of Meteorological Observations taken at Seremban in each Month of the Year 1900.

									RATURE OF T		MEAN HUMIDITY (Complete	Damman
		M	SHTRO	•				Absolute Maximum.	Absolute Minimum.	Mean.	Saturation =100).	RAINFALL.
January		•••						Deg. Fah. 90.0	Deg. Fah. 60.0	Deg. Fah. 82.0	Per Cent. 87	Inches. 5.42
February	•••		•••	•••	•••	•••	•••	91.0	63.0	81.0	85	5.79
March	•••	•••	•••	•••	•••	•••	•••	89.0	62.0	82.0	91	11.63
April	•••	•••	•••	•••	•••	•••		92.0	22.0	82.0	81	6.65
May	•••	•••	•••	•••	•••	•••	•••	91.3	62.0	83.0	93	7.02
June	•••	•••	•••	•••	•••	•••	•••	92.4	62.8	86.0	93	10.00
July	•••	•••	•••	•••	•••	•••	•••	92.6	62.2	85.8	93	4.56
August	•••	•••	•••	•••	•••	•••	•••	91.2	63.7	84.4	93	4.76
September	•••	•••	•••	•••	•••	•••	•••	80.0	65·1	80·C	92	7.76
October	•••	•••	•••	•••	• • •	•••	•••	84.0	65.0	82.0	91	10.52
November	•••	•••	•••	•••	•••	•••	•••	86.0	66.0	85.2	92	9-27
December	•••	•••	***	•••	•••	•••	•••	86.4	65-2	81.3	90	3.63
	For	THE	Yrar	•••	•••	•••	•••	92.6	55.0	82.9	90·1	87:01

MALAY PROTECTED STATES: -- PAHANG.

No. 1.—APPROXIMATE AREA, and POPULATION according to the CENSUS taken in each of the Years 1900 and 1901.

APPROXIMATE		Vario				POPULATION.	
AREA.		YEARS	•		Males.	Females.	TOTAL.
Square Miles.	1891 (April) 1901 (March)			 	<u> </u>	— 35,970	(a) 57,462 (b) 84,113

(a) It is stated that the enumeration of the population was far from being complete.
 (b) Inclusive of 1,397 Malays, sex not stated.

No. 2 .- TOTAL AMOUNT of the PUBLIC REVENUE and EXPENDITURE in each of the Years 1898, 1899, and 1900.

				1898.	. 1899,	1900.
Revenui Expendi	(a) .			 \$ 224,856 300,949	\$ 375,350 (c)1,736,735	\$ 419,150 548,239

Note:-Mexican and British dollars are current, as in the Straits Settlements.

(a) Exclusive of loans raised.

(b) Exclusive of interest on loans. The interest, which amounted to \$71,770 for 1898, \$77,295 for 1899, and \$82,440 for 1909, was not paid when due, but added to the amount of the original debt owing to Perak and Selangor.

(c) Inclusive of the cost (\$1,237,794) of the construction of the Pahang Trunk road, which took four years to complete. The sums expended were from advances made by Selangor.

No. 3.—Amount of the various Branches of the Public Revenue and Expenditure during the Year 1900.

BRANCHES OF REVENUE.	GROSS AMOUNT.	BRANCHES OF EXPENDITURE.	GROSS AMOUNT.
Customs (Import and Export Duties) Port and Harbour Dues Licenses Licenses Forest , Fines, Forfeitures, and Fees of Court Fees of Office Posts, Telegraphs, and Stamps Interest Reimbursements Municipal Miscellaneous	\$ 121,367 2,185 166,902 40,343 49,910 8,068 4,527 9,503 3,908 8,162 1,727 2,548	Establishments: Personal Emoluments Other Charges Salaries and Allowances to Native Chiefs Pensions Public Works: Annually Recurrent: Works and Buildings Roads, Streets, Tivers and Bridges Special Services: Works and Buildings Roads, Streets, Rivers and Bridges Federal Charges Special Expenditure	\$ 174,326 92,992 77,907 1,671 8,019 79,969 32,163 46,189 14,853 7,527
TOTAL Loan from Selangor	419.150	Miscellaneous Total (a)	12,623

(a) The interest, amounting to \$82,440 for the year 1900, was not paid when due, but added to the original debt owing to Perak and Selangor.

11541-1

No. 4.—AMOUNT of PUBLIC DEBT outstanding at the end of the Year 1900.

	To whom Due.							Loans.	Interest.	TOTAL DEBT.
To	Selangor		•••	•••			•••	3,041,568	\$ 237,908	3,279,4 76
"	Perak	•••	•••	•••	•••	•••	•••	349,435	14,360	363,795
				T)TAL		••	3,891,003	252,268	3,643,271

No. 5.-TOTAL VALUE of the IMPORTS and EXPORTS of MERCHANDISE and of BULLION and SPECIE (a) in each of the Years 1898, 1899, and 1900.

					Imports.		Exports.				
	YEAR	5.		Merchandise.	Bullion and Specie.	TOTAL.	Merchandise.	Bullion and Specie.	Total.		
1898 1899 1900		•••	•••	\$ 997,071 1,323,886 804,976	\$ 149,983 122,775 112,429 ~	\$ 1,147,054 (b) 1,446,661 917,405	\$ 723,689 1,283,413 1,527,225	\$ 835,660 (c) 775,828 (c) 795.725	\$ 1,559,349 2,062,241 2,322,950		

⁽a) The returns of imports and exports, by sea, are for the principal ports only. In 1898 the Trunk Road, which connects the interior of Pahang with the Malacca sea-board, was opened for traffic, and the importation of goods by this route immediately commenced. Overland imports are, however, included in the figures for 1899 and 1900, but only for opium, tobacco, building materials, and machinery.

(b) It is stated in the original returns that the value of the imports for 1899 is probably over-estimated, as a large quantity of goods, of which the actual value was unknown, was arbitrarily valued at \$450,000.

(c) Including Gold Concentrates.

No. 6.-VALUE of the PRINCIPAL ARTICLES (including SPECIE) IMPORTED during the Year 1900.

		Princ	IPAL Å	RTICI	LES.				VALUE.
Cotton Goods	•••								\$ 30,686
Explosives (in	cluding	Gunp	wder)	•••	•••	•••	•••	•••	5,809
Grain : Rice (exclud	ling Pad	ldy)		•••	•••	•••	•••		208,227
Machinery (M	ining)	•••	•••	•••	•••	•••		•••	97,140
Oils: Kerosine					•••	•••	•••	•••	20,282
Other		•••		•••	•••	•••	•••		24,397
Opium		•••	•••	•••	•••	•••	•••	•••	102,340
Provisions		•••	•••	•••	•••	•••	•••	•••	58,495
Spirits and Lie	roup	•••	•••	•••	•••	•••	•••		29,055
Sugar (except	Candy)	•••	•••	•••	•••	•••	•••	•••	21,894
Tobacco (inclu	iding Ci	gars)	•••	•••	•••	•	•••	•••	29,039
Bullion and S Bullion : Go	pecie : old		•••	•••	•••	•••	•••		975
Specie: Silv	rer ,	•••	•••	•••	•••	•••	•••		111,454
	L VALU		Prince	PAL	AND O	THER	ARTIC	les }	917,405

Note.—See Note (a) to the preceding Table.

No. 7.—QUANTITIES AND VALUE of the PRINCIPAL ARTICLES (including Bullion and Specie) Exported during the Year 1900.

Gharu Wood		PRIN	CIPAI	ARTIC	LIES.	 1	QUANTITIES.	VALUE.
Bullion: Gold 17,048 681,920 Pikula , Concentrates 3,133 111,362	Gharu Wood Gutta Rattans Timber Tin Tin Ore	ā		•••		 	6,549 74 1,092 622 (b) Not stated. 3,854 11,874 (a)	33,493 7 182 195,670 84,221 39,942 285,196
Specie	Bullion:	Gold	Conc			- 1	17,048 Pikuls	•

Note.—See note (a) to Table No. 5.

No. 8.—RATES of CUSTOMS DUTIES levied on all DUTIABLE ARTICLES IMPORTED AND EXPORTED during the Year 1900.

	ARTICLES.												
				IMPO	RT D	UTIES.							
Opium Spirituous Liquo Vermouth Other kinds	•••							•	••	•	per Ball uted Quarts	\$11 (a) 25 cts. 50 cts.	
Tobacco (all varional Asiatic tobaccon		Chine	ese, Ja	panese 	, Jav 	anese,	Suma	itran,	and of	ther }	per Pikul	\$10	
				Expo	RT D	uties.					:		
Agricultural Prod Dried Fish Elephant Tusks a	•••		esoript 	ion 	···	•••				···	ad ral, per Pikul ad val,	2½°/。 12½ cts. 10°/2	
Edible Birds' Nes Horns, Hides, Bor Timber, Getah, ar	es, Tal						ed Öy	sters,		a Slug	" "	10°/, 10°/, 10°/,	
Minerals : Gold Tin					•••					•••	,, ,,	5°/, 10°/, (b)	
Tin Ore		•••			•••			•••			**	10% on 65% of the gross weight.	
Wolfram Other		•••				•••					per Pikul ad val.	\$2 10°/ ₃ (e)	

The $P_lkul = 133\frac{1}{3} lbs$, avoirdupois.

No. 9.—Number of Letters, Post Cards, Parcels, &c., Received and Despatched during the Year 1900.

	LETTERS.	Post Cards.	Parcels.	PRINTED PAPERS AND PATTERNS.
Received Despatched	No.	No.	No.	No.
	58,67 4	791	2,368	30,780
	54,807	544	1,014	4,623

11541 - 1

 ⁽a) 68% of gross weight.
 (b) And 119,548 bundles.

⁽a) And the right of charging, in addition, a fee of \$1.60 cts. per chest for passing opium for importation.

(b) Except upon tin exported by certain companies, leaseholders, and others, to whom the rivilege of exporting tin on payment of an 8%, ad ratorem duty has been granted.

(c) Unless exported by companies and individuals to whom special terms have been granted.

No. 10.-AMOUNT of MONEY ORDERS ISSUED and PAID during the Year 1900.

	Amount of M	ONEY ORDERS.
,	Issued.	Paid.
	\$	\$
,	39,055	9,617
i		

Note.—There were 1,696 Money Orders tssued and paid during the year.

No. 11.—METEOROLOGICAL OBSERVATIONS.—AMOUNT of RAINFALL at PEKAN in each MONTH of the Year 1900.

				Monti	es.					RAINFALL.
January										Inches. 9·10
February		•••	•••	•••	•••		•••	•••		10.79
March	•••		•••	•••		•••	•••	•••		7.74
April		•••	•••	•••	•••	•••	•••			5.89
May	•••	•••	•••	•••	•••	•••	•••	•••		15.43
June	•••	•••	•••	•••		•••	•••	•••		4.00
July		•••	•••	•••	•••	•••	•••	•••	•••	3.93
August		•••	•••	•••	•••	•••	•••	•••		6·26
Septembe	r	•••	•••	•••	•••	•••	•••	•••		8.95
October		•••	•••	•••	•••	•••	•••	•••		5.46
November	r	•••	•••	•••	•••	•••	•••	•••		23.55
December	·	•••	•••	•••	•••	•••	•••	•••		9.64
	[ATO]	FOR '	тне У	EAR		•••				110.74

Note. - The Maximum, Minimum, and Mean Temperatures at Pekan for the Year 1900 were as follows :--

	Темр	ERATU	RE.		DEG. FAH.
Maximum	•••				 91:3
Minimum	•••	•••	•••	•••	 66.9
Mean			•••		 78.6

TERRITORY ADMINISTERED BY THE BRITISH NORTH BORNEO COMPANY.

[Incorporated by Royal Charter, dated November 1st, 1881.]

No. 1.—Area of the Territory of British North Borneo (including Balambangan, Banguey, Mallewalli, and numerous Islands):—31,106 Square Miles.

No. 2.—STATISTICS as to REVENUE and EXPENDITURE, TRADE and SHIPPING for each of the Years 1898, 1899 and 1900.

[The subjoined Returns have been supplied by the British North Borneo Company.]

Y	FINANG					Tra	SHIP (Figures for of Sand	or the Port			
			Revenue. Expendi		Total Imports.	Total Exports.	Imports of Treasure.	Exports of Treasure.	Entered.	Cleared.	
1898		•••	\$ 505,369	\$ 633,051	\$ 2,419,088	\$ 2,839,845	\$ 338,560	\$ 136,280	Tons. 98,832	Tons. 97,008	
1899			546,129	568,347	2,456,999	3,439,560	252,610	107,852	97,868	99,386	
1900	•••	•••	588,026	(c) 1,386,055	3,178,929	3,336,621	320,291	135,984	110,908	111,385	

Note.—Mexican and British dollars are current, as in the Straits Settlements.

(a) Inclusive of sums realised by land sales.
(b) Inclusive of sums spent on Railway Construction and other public works.
(c) Inclusive of \$983,196 expended on Railway and Telegraph Construction, Public Works, Government Vessels, &c.

No. 3.—RATES of CUSTOMS DUTIES LEVIED on PRINCIPAL DUTIABLE ARTICLES IMPORTED, and on ALL DUTIABLE ARTICLES EXPORTED, during the Year 1900.

PRINCIPAL ARTICLES.	RATES OF DUTY LEVIE DUBING THE YEAR 196	
IMPORT DUTIES.		
Beer and porter, in bottle per dozen reputed Quart Bottles		
Though the state of the state o	5%	
Coffee por Kati	0 02	
Earthenware, crockery, and porcelain :	F01	
Jars, Gusi, old	5°′	
" Tajows, old, other than Gusi	4 00 0 50	
", new, imitation Gusi and Tajows and Kaboks ",	Free.	
11 Color of the Three of the Three of the Color of the Co		
Fish, salt per Pikul	0 25	
Hassware, looking-glasses, combs, and lacquered ware ad val.	5%	
" glass for machinery, lamp chimneys and globes	Free.	
Leather and paper, and leather and paper goods, or imitation leather or paper ad ral.	50/-	
Machines, sewing, or other labour saving ,,	10°/°	
Metals:		
Brassware and white metal—gongs, trays, plates sowls, gadores, serih boxes, and ornamental brassware	10%	
Machinery—sheet, bar, rod, and hoop iron, nails, zino, lead, wire (plain or) barbed) for agricultural, saw-mills, manufacturing works, engineering or shipbuilding purposes, and railway, telegraph, and tranway materials	Free.	
Other ad ral.	501	
Oils, kerosine or other used for burning per Case of about 65 Lbs.	5°′ 0 20	
Cocoanut, kachang, or bean per Kati	0 01	
For painting purposes	Free.	

Notes.—The Pikul=133½ lbs.; the Kati=1½ lbs.; the Tahil or Basing=1½ th of a Kati.

All goods not being contraband, the produce of other countries, imported for export through bond to other countries. or other districts in North Borneo, are exempt both from import and export duties.

RATES of CUSTOMS DUTIES LEVIED on PRINCIPAL DUTIABLE ARTICLES IMPORTED, and on all DUTIABLE ARTICLES EXPORTED, during the Year 1900—continued.

			1	Princi	PAL A	RTICLE	:B.					RATES OF I	
			Im	PORT I	OUTIES	-conti	nued.					\$	cts.
Rice	•••		•••	•••		•••	•••	•••	•••		per Pikul	ő	
Salt, at East Co	ast ports	and p	rovino	ces:									
Alcock and K	eppel	•••	•••	•••	•••	•••	•••	•••	•••	•••	,,	0	
Other ports	•••	•••	•••	•••	•••	•••	•••	•••	•••	•••	,,	0	25
Spirits : European, Au	stralian	, or Ar	nerica	n bran	dies, w	hiskies							
In bottles	•••	•••	•••	•••		•••		•	-		uart Bottles		
In casks Gin	•••	•••	•••	•••	•••	•••		•••	···	r Cass	per Gallon of 15 Flasks	1 5	
Liqueurs, absi beverages, o	inthe, co or bitter	ordials, s of all	or of	ther sp s conta	irituoi ining :	us lique spirits	ors, { }	per d o	zen rep	uted Q	uart Bottles	2	
Arrack or Sha White Com			n 60 d	egrees	under	proof			•••		per Kati	0	03
	,	"	50	"	"	- t	o 60 d	legrees		•••	"	Ō	04
		**	30 10	**	,,	,	, 50 , 30	"	•••	•••	**	0	
		"	10	"	"		. 10 6	legrees	over	proof	"	İĕ	
		**	10	**	over p	roof in	the s	ame pr	oportio	n.	"	_	
Coloured, sy	weetened	Stron	iger t	conger	than 3 0 degi	0 degre rees un	es un	der pro	юf	•••	"	в	05
Rose Wine,	Мо К	wee L	o, Ng			Chinese	1	da+	Tame of	ahout	l Kati each		00
medicated	l, or sim	ilar wi	nes	~.	•••				var s of	woult			
Do.	đơ).	do.		ın le	irge jar	s or c	asks	•••	•••	per Kati	0	07
iugar, raw												0	01
Manufactured				•••	•••	•••	•••	•••	•••		"	ŏ	0Ī
Sweets and co obacco : Chinese :	TIGGEOU	ery, in	ciuaii	ig ranc	y 018 0 1	u108	•••	•••	•••	•••	per Lb.	0	01
In packages	of from	1 6 to 8	tahil	s each				•••	per Ca	se of 2	00 Packages	10	50
TIL THOMHERO	, 01 11011					•••	•••	•••				7	
	"				•••	•••	•••	•••	"	4:	40 ,,	•	•
		[1:	f less t	than a	Case, 1	3 cts. p	er Ko	ıti.]	"	4:	,,	•	•
Enropes	arias .				Case, 1	3 cts. <i>p</i>	er Ka	ıti.]	"	4:	"		
European, Am Java, Sumatra	ierican, e	or Phil	appine		Case, 1		er Ka	•••			per Lb.	0	50
Java, Sumatra Sulu and othe	, Palem r wet to	or Phil bang, a	ippine ind of	her dr	Case, 1	re	er Ko	uti.j¨¨ 			per Lb. per Kati	0 0 0	50 30 20
Java, Sumatra	r, Palem r wet to one river	or Philbang, abacco r or dis	ippine and of strict	e her dr	Case, 1	re	er Ko		 		per Lb.	o o	50 30 20
Java, Sumatra Sulu and othe	r, Palem r wet to one river	or Philbang, abacco r or dis	ippine and of strict	e her dr	Case, 1	re	er Ko		 		per Lb. per Kati	0 0 0	50 30 20
Java, Sumatra Sulu and othe Native, from o	r, Palem r wet to one river [O	or Phil bang, a bacco r or dis r same	ippine ind of strict i as Pa	her dr her dr to anot lembar	y nativ	re re ption o	er Ko	ernmer	 nt.]		per Lb. per Kati	0 0 0	50 30 20 03
Java, Sumatra Sulu and othe Native, from o Cigars (Europ	i, Palem ir wet to one river [O ean, Am [Other t	or Philbang, abbacco r or dis r same nerican	appine and of strict i as Pa , Phil norate	e her dr to anot lembar ippine, d tobac	Case, 1	re ption o lian) ar similar	er Ko	ernmer	 at.] s te rates	 1	per Lb. per Kati per 10 Belis per Lb.	0 0 0 0	50 30 20 03
Java, Sumatra Sulu and othe Native. from o Cigars (Europ Vine : Sparkling Wir	i, Palem ir wet to one river [O ean, Am [Other t	or Philbang, abbacco r or dis r same nerican	appine and of strict i as Pa , Phil norate	e her dr to anot lembar ippine, d tobac	Case, 1	re ption o lian) ar similar	er Ko	ernmer	 at.] s te rates	 1	per Lb. per Kati per 10 Belis	0 0 0 0	50 30 20 03
Java, Sumatra Sulu and othe Native, from o Cigars (Europ Vine: Sparkling Wir Other: Over \$6 in v	e, Palem or wet to one river [O pean, Am [Other u	or Philbang, abbacco r or dis r same nerican	appine and of strict i as Pa , Phil norate	e her dr to anot lembar ippine, d tobac	Case, 1	re ption o lian) ar similar	er Ko	ernmer	 at.] s te rates	 1	per Lb. per Kati per 10 Belis per Lb. en reputed 1	0 0 0 0	50 30 20 03
Java, Sumatra Sulu and othe Native. from o Cigars (Europ Vine: Sparkling Win Other: Over \$6 in v In bottle	a, Palem r wet to one river [O cean, Am [Other u nes, Chan value:	or Philbang, abbacco r or dis r same nerican	appine and of strict i as Pa , Phil norate	e her dr to anot lembar ippine, d tobac	Case, 1	re ption o lian) ar similar	er Ko	ernmer	 at.] s te rates	 1	per I.b. per Kati ver 10 "Helis per I.b. en reputed 1 t Hottles 5	0 0 0 0 0	50 30 20 03 50
Java, Sumatra Sulu and othe Native, from o Cigars (Europ Vine: Sparkling Wir Other: Over \$6 in v	e, Palem or wet to one river [O pean, Am [Other u	or Philbang, abbacco r or dis r same nerican	appine and of strict i as Pa , Phil norate	e her dr to anot lembar ippine, d tobac	Case, 1	re ption o lian) ar similar	er Ko	ernmer	 at.] s te rates	 1	per Lb. per Kati per 10 Belis per Lb. en reputed 1	0 0 0 0	50 30 20 03 50
Java, Sumatra Sulu and othe Native, from o Cigars (Europ Vine: Sparkling Wir Other: Over \$6 in v In bottle In cask	a, Palem r wet to one river [O. eean, Am [Other v nes, Char value :	or Philbang, abbacco r or dis r same nerican	appine and of strict i as Pa , Phil norate	e her dr to anot lembar ippine, d tobac	Case, 1	re ption o lian) ar similar	er Ko	ernmer	 at.] s te rates	 1	per I.b. per Kati ver 10 "Helis per I.b. en reputed 1 t Hottles 5	0 0 0 0 0	50 30 20 03 50
Java, Sumatra Sulu and othe Native, from of Cigars (Europ Vine: Sparkling Wir Other: Over \$6 in v In bottle In cask Under \$6 in In bottle	a, Palem r wet to one river [O. eean, Am [Other v nes, Char value :	or Philbang, abbacco r or dis r same nerican	appine and of strict i as Pa , Phil norate	e her dr to anot lembar ippine, d tobac	Case, 1	re ption o lian) ar similar	oer Ko	ernmer	 nt.] s te rates { p	or dozz Quar	per I.b. per Kati ver 10 "Helis per I.b. en reputed t Hottles per Gallon uart Bottles	0 0 0 0 0	50 30 20 03 50 00 50
Java, Sumatra Sulu and othe Native. from o Cigars (Europ Vine: Sparkling Wir Other: Over \$6 in v In bottle In cask Under \$6 in	a, Palem r wet to one rive [O oean, Am [Other v nes, Chan value: value:	or Philbang, abbacco r or dis r same nerican	appine and of strict i as Pa , Phil norate	to anot lembar ippine, d tobac ek, Mo	Case, 1	ption o lian) ar similar and Bur	oer Ko	ernmer	 nt.] s te rates { p	or dozz Quar	per I.b. per Kati per I.b. per I.b. en reputed 1 t Hottles 5	0 0 0 0 0	50 30 20 03 50
Java, Sumatra Sulu and othe Native. from o Cigars (Europ Wine: Sparkling Wir Other: Over \$6 in V In bottle In cask Under \$6 in In bottle	a, Palem r wet to one rive [O oean, Am [Other v nes, Chan value: value:	or Philbang, abbacco r or dis r same nerican	appine and of strict i as Pa , Phil norate	to anot lembar ippine, d tobac sk, Mos	case, 1	ption o lian) ar similar and Bur	or Ko	ernmer garetter ortiona y	 at.] s to rates { p } 	or dozz Quar	per I.b. per Kati ver 10 "Helis per I.b. en reputed t Hottles per Gallon uart Bottles	0 0 0 0	50 30 20 03 50 00 50
Java, Sumatra Sulu and othe Native, from of Cigars (Europ Vine: Sparkling Wir Other: Over \$6 in v In bottle In cask Under \$6 in In bottle In cask	a, Palem r wet to one rivet [O cean, Am [Other v nes, Chan value:	or Phil bang, sobacco or or discount of real or same merican unenum mpagn	appine and of the control of the con	to anot lembar ippine, d tobac sk, Mos	Case, 1 y nativ or Index or	ption o o lian) ar similar and Bur	ff Gov	 garette garette y			per I.b. per Kati ver 10 "Helis per I.b. en reputed \ t Hottles \ per Gallon wart Hottles per Gallon	0 0 0 0	50 30 20 03 50 90 90 50 50 25
Java, Sumatra Sulu and othe Native. from of Cigars (Europ Vine: Sparkling Wir Other: Over \$6 in V In bottle In cask Under \$6 in In bottle In cask	, Palem r wet to one rivet [O cean, Am [Other u ces, Chan value:	or Phil bang, sobacco or or discount of real or same merican unenum mpagn	appine and of strict i as Pa , Phil norate	to anot lembar ippine, d tobac sk, Mos	Case, 1	ption o lian) ar similar and Bur	or Ko	ernmer garetter ortiona y	 at.] s to rates { p } 		per I.b. per Kati ver 10 "Helis per Lb. en reputed t Hottles per Gallon wart Bottles per Gallon ad val.	0 0 0 0	50 30 20 03 50 90 90 50 50 25
Java, Sumatra Sulu and othe Native. from o Cigars (Europ Vine: Sparkling Wir Other: Over \$6 in In bottle In cask Under \$6 in In bottle In cask Line of the control of the cask Line of the cask L	a, Palem r wet to one rivet [O cean, Am [Other v nes, Chan value:	or Phil bang, sobacco or or discount of real or same merican unenum mpagn	as Pa as Pa , Phil nerate e, Hoo	to anot lembar ippine, d tobac sk, Mos	Case, 1 y nativ or Index or	ption o o control of the control of	of Gov	ernmet			per I.b. per Kati ver 10 "Helis per Lb. en reputed t Hottles per Gallon mart Bottles per Gallon ad val. ""	0 0 0 0 2 2 1 0 0	50 30 20 03 50 50 60 50 25
Java, Sumatra Sulu and othe Native. from o Cigars (Europ Wine: Sparkling Wir Other: Over \$6 in In bottle In cask Under \$6 in In bottle In cask Line of the control of the cask Line of the cask L	a, Palem r wet to one rivet [O oean, Am [Other v nes, Chan value: value: value:	or Philbang, shobacco or or displaced or or displaced or or displaced or or displaced or or or displaced or or or displaced or or or or or or or or or or or or or	appine and ot a strict as Pa a	e there dr. to anote lembar tippine, d tobac to Expc	Case, 1 y nativ y nativ her ng at o or Ind coo at a seelle, a	ption o olian) ar similar ond Bur	or Ad Ciggrand Ciggra	ernmen			per I.b. per Kati ver 10 "Helis per Lb. en reputed t Hottles per Gallon wart Bottles per Gallon ad val.	0 0 0 0 2 2 1 0 0	50 30 20 03 50 00 50
Java, Sumatra Sulu and othe Native. from of Cigars (Europ Vine: Sparkling Wir Other: Over \$6 in In bottle In cask Under \$6 in In bottle In cask Attaps, Nebongs Sarks and Roots Gezoar Stones. Geeswax	a, Palem r wet to one rivet [O cean, Am [Other v nes, Chan value:	or Philibang, in the bang, in the bang, in the bang, in the bang, in the bang, in the bang and	as Pu as Pu	e there dr. to anote lembar tippine, d tobac to Expc	Case, 1 y nativ or Index of the case of th	mtion o o o o o o o o o o o o o o o o o o	or Keer Keer Keer Keer Keer Keer Keer Ke	ernmet			per I.b. per Kati ver 10 "Helis per Lb. en reputed t Hottles per Gallon mart Bottles per Gallon ad val. ""	0 0 0 0 2 2 1 0 0	50 30 20 03 50 50 60 50 25
Java, Sumatra Sulu and othe Native. from of Cigars (Europ Vine: Sparkling Wir Other: Over \$6 in In bottle In cask Under \$6 in In bottle In cask Attaps, Nebongs Barks and Roots lezoar Stones. Gesewax Birds' nests: White and red	, Palemer wet to one rivet one rivet [O cean, Am [Other u ces, Chan ces, Cha	or Philibang, shadoo or Philibang, shadoo or or did or or did or same merican unenum mpagn	appine and ot as Pu as P	e there dr. to anote lembar tippine, d tobac to Expc	Case, 1 y nativ or Index of the case of th	mtion o o o o o o o o o o o o o o o o o o	or Keer Keer Keer Keer Keer Keer Keer Ke	ernmet			per I.b. per Kati ver 10 "Helis per Lb. en reputed t Hottles per Gallon mart Bottles per Gallon ad val. ""	0 0 0 0 2 2 1 0 0	50 30 20 03 50 60 50 50 25
Java, Sumatra Sulu and othe Native. from of Cigars (Europ Vine: Sparkling Wir Other: Over \$6 in In bottle In cask Under \$6 in In bottle In cask Litaps, Nebongs Sezoar Stones, Gleeswax Litab's nests: White and red Black, Nos, 1,	, Palem r. Palem r wet to one river [O lean, Am [Other u leas, Chair walue :	or Philibang, is blacco or philibang, is blacco or or did r same merican menurum mpagn	Inppind of the control of the contro	e there dr. to anoto lembar dippine, d tobac Expo	Case, 1 y nativ or Index caselle, a	mtion o o o o o o o o o o o o o o o o o o	or f Gov	ernmet		1 or doz Quar	per I.b. per Kati ver 10 "Helis per I.b. en reputed t Hottles per Gallon mart Bottles per Gallon ad val. " per Pikul	0 0 0 0 2 2 1 0 0 0	50 30 20 03 50 00 50 50 50 50 25
Java, Sumatra Sulu and othe Native. from of Cigars (Europ Vine: Sparkling Wir Other: Over \$6 in In bottle In cask Under \$6 in In bottle In cask Attaps, Nehongs sarks and Roots Sarks and Roots Sarks and Roots Sucoar Stones. G Seeswax Sirds' nests: White and red Black, Nos. 1, Silam, white, Silam, white,	, Palem r wet to one rivet to one rivet to one rivet to one rivet to the rest of the rest	or Philibang, ibacco photocomplete or or disconnection or resume merican mpagn 2, and	astrict as Pa as P	e be another dr. co anot	Case, 1 y nativ y nativ or Independent of the control of the co	ption o o control of the control of	er Ke	ernmet		1 or doz. Quar	per I.b. per Kati ver 10 "Helix per Lb. en reputed t Hottlex per Gallon mart Hottles per Gallon ad val. " per Pikul per Kati	0 0 0 0 2 2 1 0 0 0	50 30 20 03 50 50 50 50 25 50 60 60 60 60 60 60 60 60 60 60 60 60 60
Java, Sumatra Sulu and othe Native. from of Cigars (Europ Vine: Sparkling Wir Other: Over \$6 in In bottle In cask Under \$6 in In bottle In cask Attaps, Nehongs Barks and Roots lezoar Stones. G leeswax White and red Black, Nos. 1, Silam, white, black,	, Palem r wet to one rivet [O lean, Am [Other u les, Chair walue :	or Philibang, ibacco phibacco r or die r same merican mpagn 2, and	astrict as Pa as P	EXPO	Case, 1 y nativ y nativ y nativ or Inder or Index seelle, a	ption o dian) at similar and Bur	or Ke				per I.b. per Kati ver 10 "Helis per Lb. en reputed t Hottles per Gallon uart Bottles per Gallon ad val. " per Pikul per Kati " " "	0 0 0 0 2 2 . 1 0 0 0	50 30 20 03 50 50 50 50 50 50 50 50 50 70 10 20 116
Java, Sumatra Sulu and othe Native. from of Cigars (Europ Vine: Sparkling Wir Other: Over \$6 in In bottle In cask Under \$6 in In bottle In cask Linday, Nebongs Sarks and Roots Geoswax Sirday nests: White and red Black, Nos. 1, Silam, white, Linday nests: Blachan	, Palem r wet to one rivet to one rivet to one rivet to one rivet to the rest of the rest	or Philibang, ibacco photocomplete or or disconnection or resume merican mpagn 2, and	astrict as Pa as P	e be another dr. co anot	Case, 1 y nativ y nativ or Independent of the control of the co	ption o o control of the control of	er Ke	ernmet		1 or doz. Quar	per I.b. per Kati ver 10 "Helis per I.b. en reputed t Hottles per Gallon uart Bottles per Gallon ad val. " per Pikul per Kati "	0 0 0 0 2 2 1 0 0 0 0	50 30 20 03 50 50 60 50 25 70 10 20 10 20 10
Java, Sumatra Sulu and othe Native. from of Cigars (Europ Vine: Sparkling Wir Other: Over \$6 in In bottle In cask Under \$6 in In bottle In cask Under \$6 in An bottle In cask Under \$6 in	, Palem r wet to one rivet [O lean, Am [Other u les, Chair walue :	or Philibang, ibacco phibacco r or die r same merican mpagn 2, and	inppinn and ot as Pa as	et al. al. al. al. al. al. al. al. al. al.	Case, 1 y nativ y nativ her ng at o or Ind coo at s selle, a	ption o olian) at similar and Bur	or Ke				per I.b. per Kati ver 10 "Helis per I.b. en reputed t Hottles per Gallon mart Hottles per Gallon ad val. " per Pikul per Kati " per Pikul	0 0 0 0 2 2 1 0 0 0 0	50 30 20 03 50 50 50 50 50 50 50 50 50 70 10 20 116
Java, Sumatra Sulu and othe Native. from of Cigars (Europ Vine: Sparkling Wir Other: Over \$6 in In bottle In cask Under \$6 in In bottle In cask Litaps, Nebongs sarks and Roots lezoar Stones. Gleeswax White and red Black, Nos. 1, Silam, white, blackan amphor Damar:	, Palem r wet to one rivet [O cean, Am [Other u ces, Chan walue :	or Philibang, ibacco phibacco r or die r same merican mpagn 2, and	inppinn and ot as Pa as	et al. al. al. al. al. al. al. al. al. al.	Case, 1 y nativ y nativ her ng at o or Ind coo at s selle, a	ption o olian) at similar and Bur	or Ke				per I.b. per Kati ver 10 "Helis per Lb. en reputed t Hottles per Gallon uart Bottles per Gallon ad val. " per Pikul per Kati " per Pikul ad val.	0 0 0 0 2 2 1 0 0 0 0	50 30 20 03 50 50 60 50 50 25 70 10 20 10 20 10 20 10
Java, Sumatra Sulu and othe Native. from of Cigars (Europ Vine: Sparkling Wir Other: Over \$6 in V In bottle In cask Under \$6 in In bottle In cask Litaps, Nehongs Barks and Roots Geeswax Birds' nests: White and red Black, Nos. 1, Silam, white, Silam, white, Silam, white, Shachan Damar: Batu	, Palem r wet to one rivet to one rivet to one rivet to one rivet to the result of the	or Philibang, ibacco	inppinnand of astrict as Pa as	EXPO	Case, 1 y nativ y nativ y nativ or Index seelle, a	ption o dian) at similar and Bur	er Ke				per I.b. per Kati ver 10 "Helis per I.b. en reputed t Hottles per Gallon mart Hottles per Gallon ad val. " per Pikul per Kati " per Pikul	0 0 0 0 2 2 1 0 0 0 0 1 1 0 0 0	50 30 20 03 50 00 00 50 50 50 50 50 00 70 10 10 10
Java, Sumatra Sulu and othe Native. from of Cigars (Europ Vine: Sparkling Wir Other: Over \$6 in In bottle In cask Under \$6 in In bottle In cask Litaps, Nebongs sarks and Roots lezoar Stones. Gleeswax White and red Black, Nos. 1, Silam, white, blackan amphor Damar:	, Palem r wet to one rivet [O cean, Am [Other u ces, Chan walue :	or Philibang, subacco	inppinn and ot service as Pa a	e ther dr. to anot lembar dr. to anoth lembar dr. to anot lembar dr. to anoth	Case, 1 y nativ y nativ her ng at o or Ind coo at s selle, a	ption o olian) at similar and Bur	or Ke				per I.b. per Kati ver 10 "Helis per Lb. en reputed t Hottles per Gallon uart Bottles per Gallon ad val. " per Pikul per Kati " per Pikul ad val.	0 0 0 0 2 2 1 0 0 0 0 1 1 0 0 0 1 1 0 0 0 1	50 30 20 03 50 00 00 50 50 25 00 70 10 20 16 50 50 00

Notes.—The Pikul = 133\frac{1}{3} lbs.; the Kati = 1\frac{1}{3} lbs.; the Tahil or Basing = \begin{align*}2 \pi \text{th} of a Kati. \\
All goods not being contraband, the produce of other countries, imported for export through bond to other countries, or other districts in North Borneo, are exempt both from import and export duties.

BRITISH NORTH BORNEO.

RATES OF CUSTOMS DUTIES LEVIED ON PRINCIPAL DUTIABLE ARTICLES IMPORTED, and on ALL DUTIABLE ARTICLES EXPORTED during the Year 1900—continued.

			RATES OF DUTY LEVIED DURING THE YEAR 1900										
				Expo	RT DU	TIES-	-conti	wed.					
Gutta Percl	18 :												\$ cts.
Red								•••		•••		per Pikul	10 00
White	••	***	•••	•••	•••	•••	•••	•••			•••	`,,	3 00
lides (also	betwe	en one	Provin	ce an	d anoth	ier)		•••	•••			,,	0 50
ndia-rubbe		•••	•••		•••	•••		•••	•••	***	•••	,,	9 00
lvorv			•••	•••	•••			•••	•••	•••	•••	per Kat:	0 40
Jars, old	•••	•••	•••	•••	•••	•••	•••	•••	•••	•••	•••	ad ral.	10%
Live Stock													
Cattle ov		vear	•••		ì						(per Head	1 00
Pigs over			•••	•••	also	betwe	en one	Provin	ce an	d anoth	er {	- ,,	0 50
Gonta					,						- t		0 10
Manufactui	red Pro	ducts.	such a	s Cuto	h. Gan	abier,	&cA	s may	be ar	anged	under	agreement.	
Orchids		•••	•••	•••	·	′	•••					ad val.	10°/ ₀
Pearls	•••				•••	•••			•••	•••		••	100%
,, (seed					•••	•••	•••	•••	•••	•••		per Basing	1 00
,, (5555	-,	•••										•	l
Rattans:													
Saga qua	lity		•••	•••	•••	•••	•••	•••		•••	•••	per Pikul	0 70
Sabareu	and La	sikan (quality	•••	•••	•••	• • •	•••	•••	•••	•••	**	0 40
Batu qua	lity	•••	• •••	•••	•••	•••	•••	•••	•••	•••	•••	**	0 30
Sago:													
Raw		•••	•••	•••		•••	•••	•••				17	0 10
At Provi	nce De	nt	•••	•••	•••	•••	•••	•••	•••	•••	•••	**	0 10
Flour	•••		•••	•••	•••	•••	•••	•••	•••	•••	•••	"	0 06
Sensik Ten	ggiling	ž .	•••	•••	•••	•••	•••		•••		•••	per Kati	0 04
Shell : Tor	toise S	hell, a	nd all c	ther	•••	•••	•••	•••	•••	•••	•••	ad val.	10°/ 10°/
Seaweed	•••	•••	•••	•••	•••	•••		•••		•••	•••	***	10%
Timber :													
Billian a	nd Bil	lian Sl	eeners							per T.	n of 4	O Cubic Feet	1 50
Other, r					•••		•••			-	•	,,	1 00
" ir	1 88WI	sleepe	rs, plan	ks, or			•••	•••	•••			"	0 50
Tobacco:													
Estate g	rown			•••		•••	•••	•••		•••	pe	English Lb.	0_01
Native			•••	•••			•••		•••	•••		ad val.	5°/, 10°/,
Trepang a			•••	•••	•••	•••	•••	•••	•••	•••	•••	,,	10%
Wild Lam	ba and	Bastan				•••	•••	•••	•••	•••	•••	"	5°/° 10°/°
Other jun	~~~~~					a	•••					11	1 10%

Notes.—The Pikul = 133] lbs.; the Kati = 1½ lbs.; Tahil or Basing = 1½th of a Kati.

All goods not being contraband, the produce of other countries, imported for export through bond to other countries, or other districts in North Bornec, are exempt from import and export duties.

TERRITORY OF SARAWAK.

[Under British Protection by Agreement from June 14th, 1888.]

No. 1.—ESTIMATED AREA and POPULATION of the Territory of SARAWAK in the Year 1900.

Area.	Population.	
Square Miles. 50,000	500,000	

No. 2.—TOTAL AMOUNT of the PUBLIC REVENUE and EXPENDITURE in each of the Years 1898, 1899, and 1900.

		-			1898.	1899.	1900.	
REVENUE				\$ 638,188	\$ 851,438	\$ 915,96 6		
Expenditure				•••	543,507	843,230	901,172	

Note.-Mexican and British dollars are current, as in the Straits Settlements.

No. 3.—TOTAL TONNAGE of VESSELS ENTERED and CLEARED in the FOREIGN TRADE in each of the Years 1898, 1899, and 1900.

		;	Yrars.		Entered.	CLEARED.		
1898							Tons. 22,503	Tons. 22,595
1899							20,803	21,246
1900	•••	· 	•••	•••	•••		22,062	23,205
						İ		

No. 4.—TOTAL VALUE of the IMPORTS and EXPORTS of MERCHANDISE and of TREASURE in each of the Years 1898, 1899, and 1900.

		Varia	_			Imports.		Exports.			
		YEAR	5.		Merchandise.	Treasure.	Total,	: rohandise.	Treasure.	TOTAL.	
1898					 \$ 2,471,878	\$ 431,265	\$ 2,906,143	\$ 3,197,394	\$ 169,747	3,867,141	
1899 1900	•••		•••	•••	 2,988,8 3 0 3,390,622	292,779 458,057	3,281,609 3,848,679	8,725,∩05 4,191,394	742,001 1,025,642	4,467,006 5,217,036	

Note.—The imports come principally from Singapore and Hong Kong. The exports go entirely to British Colonies, there being no direct export trade with the United Kingdom.

ì

No. 5. -QUANTITIES and VALUE of PRINCIPAL ARTICLES (including TREASURE) IMPORTED into and EXPORTED from SARAWAK during the Year 1900.

PRINCIPAL ARTICLES.	Імро	rts.	PRINCIPAL ARTICLES.	Expo	erts.
PRINCIPAL ARTICLES.	Quantities.	Value.	PRINCIPAL ARTICLES.	Quantities.	Value.
Aërated Water	5,416	\$ 22,364 43,739 497,394 31,021 42,541 24,273 56.742 598,217 47,676 23,063 79,338 39,150 95,669 19,491 119,239 84,433 131,283 53,575 27,474 99,966 141,973 69,354 4,544 453,513	Antimony Tons Beeswax Piculs Betel Nuts ", Birds' Nests ", Coal Tons Copra Piculs Gambier ", Gutta Percha ", India Rubber ", Pepper ", Rattans ", Sago Flour ", Timber Value Treasure: Gold Biongkals Other Value	85 147 3,565 199 15,080 4,580 36,625 7,964 3,464 32,967 41,340 215,911 26,576	\$ 21,737 8,816 12,987 42,272 105,562 30,601 200,609 788,298 351,814 1,254,422 279,993 750,266 118,001 843,709 181,933
TOTAL VALUE OF PRINCIPAL AND COTHER ARTICLES IMPORTED	\$3,848	,679	TOTAL VALUE OF PRINCIPAL AND { OTHER ARTICLES EXPORTED }	\$5,217	,036

Note.—The Picul = 133 $\frac{1}{2}$ lbs.; the Bongkal = 832 grains troy.

No. 6.—RATES of CUSTOMS DUTIES LEVIED on ARTICLES IMPORTED and EXPORTED during the Year 1900.

					ARTI	CLES.							RATES OF I	MPORT DUTY
				ı	MPORT	Duti	ES.							c.
Beer, Cider, &c.	•••	•••	•••	•••		•••	•••	•••			per	Doz. Quarts	0	25
Firearms, Muskets ((a)	•••		•••	•••	•••	•••	•••	•••	•••	•••	per Barrel	2	0
lar Gusi	•••	•••		•••	•••	•••	•••	•••	•••	•••	•••	Each	5	0
Dil, Kerosine	•••	•••		•••	•••	•••	•••	per	Case of	8 In	iperial	Gallons (b)	0	12
dalt		•••		•••	•••	•••	•••		•••	•••	• •••	per Coyan	20	0
Spirits, Liqueurs, ar	nd Cun	dials	:									- 1		
Brandy, Whisky,						•••			•••		per	Doz. Quarts	1	0
Cherry Cordial .			•••	•••	•••	•••		•••	•••		per Te	vo Doz. Case	O	30
α: •	•••	•••	•••	•••	•••	•••	•••		•••	ver	· Case	of 15 Bottlex	3	0
	•••	•••	•••	•••	•••	•••	•••	•••	•••	•	1)	24 .,	1	50
(A) 2 (B)	•••	•••	•••	•••	•••	•••	•••	•••	•••		"ner	Doz. Quarts	1	e
D	•••	•••	•••		•••	•••	•••		•••		,	,,	0	50
lobacco:	•••		•••	•••	•••	•••			•••	•••		"		
01.1		•••			•••							per Case	6	0
T /\``	•••		•••									per Basket	4	0
Palembang and o				•••	•••	•••						per Pikul	20	0
In Tins, and Cign	ra on	A Cia	nrottos	•••							•••	per Lb.	0	16
Wine:	*10 111	u Oig	*** COOOB	•••	•••	•••	•••	•••	•••	•••	•••	,,,,	-	
(1)											21.09	Doz. Quarts	1	0
Marsala, Madeira	 Dane	"Qha	Ma		Hook is		•••	•••	•••	•••	por		Ō	50
marsam, madeira	, rore	, 6110	rry, Ola	100,	HUUK, &	о.	•••	•••	•••	•••		"		
												1		
												1	RATES OF E	KPORT DUTY.
												ĺ		
				E	XPORT	DUTI	Es.					ļ		
Billian and other Ti	.aha=											per Ton	\$	c. 0
Sillian and other 11 Sultivated Produce	HUUUF		•••	•••	•••	•••	•••	•••	•••	•••	•••	ad ral.	5	
		•••	••	•••	•••	•••	•••	•••	•••	•••	•••	an rat,	10	
ungle "		•••	•••	•••	•••	•••	•••	•••	•••	•••	•••	,,	10	olo
dea "		•••	•••	•••	•••	•••	•••	•••	•••	•••	•••	,,	10 '	10

⁽a) Firearms can only be imported when a written permission is obtained from the Officer administering the Sarawak Government.
(b) The equivalent to be paid if imported in casks, drums, &c.
(c) If for agricultural purposes, free.

No. 7.—AVERAGE RATES of WAGUS for VARIOUS DESCRIPTIONS of LABOUR during the Year 1900.

NAT	TIONAL	ITY.	DESCRIPTION OF LABOUR.	RATES OF WAGES.		
Dyaks	•••	•••	 Farming Paddy and collecting Jungle Produce, chiefly Gutta Percha per Day	30 cts. (7 <i>d</i>)'		
Malays	•••	•••	 Sailors, Carpenters, Boat Builders, Timber Cutters, Fishermen, Leaf Mat Makers, &c. "	30 to 40 ets. (7d. to 91d.)		
Chinese	•••		 Agricultural Labourers, Miners, Artizans, &c "	50 to 60 cts. (1s. to 1s. 4\frac{1}{2}d.)		

BRITISH SOLOMON ISLANDS PROTECTORATE.

[The Protectorate was proclaimed British Territory in 1893.]

No. 1.-Population on 31st March, 1901.

		No.				
F	oreigners			 	 	(a) 76
N	latives	•••	•••	 •••	 	Not stated.

(a) Of this number 50 were British.

No. 2.—STATISTICS as to REVENUE, EXPENDITURE, and TRADE in each of the Years ended 31st March, 1899 to 190i.

	Ven	A Da Wa	nnn ')	lst M		Fina	ANOE.	Trade.				
	1 54	na caz	DED 9	181 M	ARUH.	Revenue.	Expenditure. (a)	Imports. Exports.				
1899						 £ 1,257	£ 1,030) (£ Cannot be			
1900	•••		•••	•••	•••	 1,454	3,120	Cannot be stated.	stated. (b) 21,381			
1901	•••	•••	•••	•••	•••	 1,904	1,927) · ((b) 28,260			

(a) Including Expenditure from Imperial Grants, amounting to £2,500 in 1899-1900 and £500 in 1900-1,
 (b) Estimated value. It is stated in the original returns that copra is the chief article of export to Sydney (New South Wales).

No. 3.—METEOROLOGICAL OBSERVATIONS.—RAINFALL at TULAGI during the Year 1900.

				Month	8.					1900.
January										Inches. 12·2
February	•••		•••		•••	•••	•••	•••	•••	3·1
March	•••	•••	•••	•••	•••		•••			13:5
April	•••		•••	•••	•••	•••	•••			2.3
May	•••	•••	•••	•••	•••		•••	•••	•••	5.8
June		•••	•••	•••	•••	•••	•••	•••	•••	3.2
July		•••	•••	•••	•••		•••	•••	•••	3.2
August	•••	•••	•••	•••	•••	•••	•••	•••	•••	3∙0
September	•••	•••	•••	•••	•••	•••	•••	•••	•••	5:4
October	•••	•••	•••	•••	•••		•••	•••		9-1
November	•••	•••	•••	•••	•••	•••	•••	•••	•••	10.6
December	•••	•••	•••	•••	•••	•••	•••	•••	•••	10.9
	TOTAL	FOR	TRE	YEAR	•••					82:3

Note.—The year 1900 was one of unusual dryness.

GILBERT AND ELLICE ISLANDS PROTECTORATES.

No. 1.—ESTIMATED POPULATION.

		-		No.		
Foreigners	 					300
 Natives	 		•••	•••		35,000

No. 2.—TOTAL AMOUNT of REVENUE and EXPENDITURE in each of the Years 1898, and 1900.

					REVENUE.	,		Expenditure.					
				1898.	1899.	1900.	1898.	1899.	1900.				
Gilbert Group	•••		 	£ 2,405	£ 2,502	£ 2,400	£ 1,338	£ 2,024	£ 2,009				
Ellice "	•••	•••	 	248	309	265	218	218	221				
Total		•••	 	2,653	2,811	2,665	1,556	2,242	2,230				

No. 3.—TOTAL VALUE of the IMPORTS and EXPORTS in each of the Years 1898, 1899, and 1900.

				IMPORTS			Exports	
			1898.	1899.	1900.	1898.	1899.	1900.
Gilbert Group	 •	 	£ 18,269 1,846	£ 22,615 2,872	£ 18,012 2,347	£ 33,356	£ 26,711	£ 21,582
Total	 	 	20,115	25,487	20,359	33,356	26,711	21,582

No. 4.—QUANTITIES and VALUE of ARTICLES EXPORTED from the Protectorates in each of the Years 1898, 1899, and 1900.

	189	8.	139	9.	1900.		
ARTICLES,	Quantities.	Value.	Quantities.	Value.	Quantities.	Value.	
Copra Shark Fins	Lbs. 7,857,355 13,454	£ 32,739 617	Lbs. 6,271,317 12,657	£ 26,131 580	Lbs. 5,079,543 9,106	£ 21,165 417	
TOTAL VALUE OF (ARTICLES EXPORTED)	£33,	356	£26,	711	£21,	582	

ZANZIBAR PROTECTORATE.

[Declared a British Protectorate, November 4th, 1890.]

No. 1.—AREA and POPULATION of ZANZIBAR and PEMBA ISLANDS.

			_			•	AREA.	ESTIMATED POPULATION IN 1901.
Zanzibar Island							Square Miles, 640	250,000
Pemba Island	•••	•••	••	•••	•	••• ,	380	250,000

No. 2.—Number and Tonnage of British and Foreign Sailing and Steam Vessels, engaged in the Foreign Trade, Entered at the Port of Zanzibar during the Year 1900.

							OCEA	N-GOING V	essels—ent	TERED.	
	-		_		ļ	Bri	rish.	For	EIGN.	To	ral.
						Vessels.	Tons.	Vessels.	Tons.	Vessels.	Tons.
Sailing				•••	•••	5	6,274	6	4,258	11	10,532
Steam	•••	•••	•••	•••		57	101,709	139	236,164	196	337,873
	Тота	ı	•••	•••		62	107,983	145	240,422	207	348,405

Note.—All the above ocean-going vessels cleared from the Port of Zunzibar during the same year.

No. 3.—Number and Tonnage of Vessels of Each Nation, engaged in the Foreign and Coasting Trade, Entered at the Port of Zanzibar during the Year 1900.

							OCEAN-GOI	NG VESSELS.	COASTING VESSELS.		
. 1	TATIONA	LITY	or V	ESSELS	•		Vessels.	Tons.	Vessels.	Tons.	
British						•••	62	107,983	24	2,841	
Norwegian		•••	•••		•••	•••	6	4,258		_	
German					•••	••	109	180,998	103	19,640	
French	•••		•••	•••		•••	27	50,036	10	4,150	
Portuguese	•••		•••		•••		-	-	1	330	
Austro-Hung	garian	•••	•••	•••	•••	•••	3	5,130	-	_	
Zanzibaree	•••		•••		•••	•••	_	<u>-</u>	38	8,892	
	Тотац				•••		207	348,405	176	35,853	

Note .- All the above coasting vessels cleared from the Port of Zanzibar during the same year.

No. 4.—TOTAL VALUE of IMPORTS and EXPORTS of MERCHANDISE and of SPECIE into and from the Port of Zanzibar (u) in each of the Years 1898, 1899, and 1900.

	V	_			IMPORTS.			Exports.					
	YEAR	5.		Merchandise.	Specie.	TOTAL.	Merchandise.	Specie.	TOTAL.				
1898		•••		£ 1,439,451	£ 115,619	£ 1,555,070	£ 1,292,153	£ 205,730	£ 1,497,883				
1899	•••	•••	•••	1,496,443	100,163	1,596,606	1,336,969	176,438	1,513,407				
1900 (a)	•••	•••	•••	1,021,326	94,715	1,116,041	1,029,977	137,817	1,167,794				

Note.—The current coin is the Rupee. Conversions into £ sterling have been made at the rate of 1s. 4d. per Rupee.

(a) The trade carried on with other portions of the Sultan's Dominions is excluded in 1900, but included in prior years.

No. 5.—VALUE of IMPORTS and EXPORTS at the PORT of ZANZIBAR from and to EACH COUNTRY during the Year 1900.

				Coun	TRIES.							Imports.	Exports.
United Kingdo	m .											£ 106,400	£ 106,165
British India .		•••	•••	***	•••	•••	 ,	•••	•••	•••		405,902	123,123
British East Af	rica .	•••	•••									72,507	101,520
Germany		•••	•••	•••	•••	•••	•••	•••	•••	•••		67,331	35,592
German East A	frica .	•••	•••	•••		•••			•••	•••]	180,628	437,811
Holland .		•••	•••	•••				•••				4,944	37,673
Belgium		•••	•••	•••		•••			•••	•••		51,066	
France		•••	•••	•••								23,560	55,907
Benadir Ports.		•••	•••	•••	•••	•••	•••					44,115	38,508
Southern Ports	s, incl	uding	Madag	gascar,	Mauri	tius an	đ Com	oro Isla	ands			32,995	113,503
United States .	 ,	•••	 .	•••	•••		•••	•••				60,781	81,477
Other Countrie	g .	•••		•••	•••	•••			•••			65,812	36,515
	T	'OTAL	(a)	•••		•••	•••	•••	•••			1,116,041	1,167,794

⁽a) Exclusive of trade carried on with other portions of the Sultan's Dominions.

No. 6.--QUANTITIES and VALUE of PRINCIPAL ARTICLES IMPORTED and EXPORTED at the Port of Zanzibar during the Year 1900.

	PRINCIP	AL AR	TIOLES.	•			Imports.	Exports.
Cloves			•••		{	Lbs. £		11,788,089 158,148
Conl	•••	•••	•••	•••	{	Tons £	6,105 21,709	=
Copra and Chikie	ohi	•••		•••	{	Lbs. £		8,277,704 43,092
Fish, dried			•••	•••	•••	£	8,010	5,376
Flour		•••	•••	•••	•••	£	17,363	-
Ghee		•••	•••		•••	£	20,372	_
Grain: Wheat, Mtama	, &o		•••			£	33,482 159,353	98,351
Q						£	54,326	55,168
G G)		•••	•••		{	Lbs.	358,922 10,986	243,555 15,858
Hardware		•••	•••	•••	•••	£	24,894	
Hides		•••			{	Lbs. £ Lbs.	1,275,064 30,426 245,952	1,298,990 36,784 278,072
Ivory		•••	•••	•••	}	208.	94,817	115,354
Live Stock		•••	•••	•••	•••	£	13,468	_
Petroleum		•••	•••	•••	•••	£	37,102	_
Piece Goods				•••	•••	£	255,720	246,701
Rubber		•••	•••	•••	{	Lbs. £	190,520 24,048	190,311 25,286
Sim-sim (sesame	e seed)	•••	•••	•••	•••	£	10,038	5,564
Sugar		•••	•••	•••	•••	£	29,972	18,815
Tobacco		•••	•••	•••	{	Lhs. £	559,623 12,835	=
Wine, Beer and	Spirits	•••	•.•	•••	•••`	£	18,184	_
Bullion and Spe	ecie	•••	•••	•••	•••	£	94,715	137,817
	VALUE O						1,116,041	1,167,794

⁽a) See Note (a) to the preceding Table.

No. 7.—RATES of CUSTOMS DUTIES LEVIED upon ALL ARTICLES IMPORTED into and EXPORTED from the PORT of ZANZIBAR at the end of the Year 1900.

Import Duties. Bees-wax, Coal, Coins, Colombo Root, Copal, Copra, Gum Arabic, Gunny Bags, Hides, Hippopotamus Teeth, Ivory, Orchella Weed, Rhinoceros Horns, Rubber, Shells, Sim-sim, and Tortoise Shell				ARTIC	LES.						RATES OF DUTY LEVIED AT THE END OF THE YEAR 1900.
Hippopotamus Teeth, Ivory, Orchella Weed, Rhinoceros Horns, Rubber, Shells, Sim-sim, and Tortoise Shell	4-1		I	Ml'ORT	Duties.						
EXPORT DUTIES.	Hippopotamus Teet and Tortoise Shell	h, Ivor	y, Orch	ella Wee	d, Rhin	oceros I	Horns,	Rubbe	r, She	lls, Sim-sim,	Free.
Cloves, Stems and Mother of Cloves	an own goods from for	organ (v)					•••	•••	•••		v 16
Tobacco			_	JAIOMI	DULLES	•					_
Ground Nuts and Sim-sim		r of Clo	ves .		•••	•••	•••	•••	•••	ad val.	25 °/,
Ground Nuts and Sim-sim					• • •	•••	••	•••	•••	17	5°/°
Borities (Zanzibar Poles and Rafters), Chillies, Hides, Rhinoceros Horn, Hippopotamus Teeth, and Tortoise-shell			•••	••• •••	***	***	•••	•••	•••	"	15%
Hippopotamus Teeth, and Tortoise-shell										"	12%
Cowry Shells and Ebony					ies, Hi	des, Kb	inocer	08 H01	m, ţ		10%
Orchilla Weed				se-sheli	***	***	•••	•••	,	"	
Indian Corn, Caffre Corn, Mawele, Lentils, and all other similar grains and		•••		•••	•••	•••	•••	•••	•••	n	1000
legumes										"Ciala	10 /2.
Rice in Husks , , , , , , , , , , , , , , , , , , ,							-		aa j.		
Chiroko (a kind of bean) <td< td=""><td>0</td><td></td><td></td><td>•••</td><td>•••</td><td>•••</td><td></td><td>•••</td><td>,</td><td>(300 LOE).</td><td></td></td<>	0			•••	•••	•••		•••	,	(300 LOE).	
Live Stock: Camels										"	
Camels Each 2 00 Horses 10 00 Cattle and Donkeys 1 00		•••	•••	•••	•••	•••	•••	•••	***	"	1 10
Horses	A									Each	2 00
Cattle and Donkeys	TT										
									•••		1 00
	Sheep and Goats	•••	•		•••		•••		•••	"	

Note.—The importation for consumption of Distilled or Alcoholic Liquors is only allowed for the use of non-native population, and to a limited extent. Arms, Ammunition, and Gunpowder, if imported, must be deposited in a public warehouse, and may only be withdrawn therefrom by written permit of the Collector of Customs, countersigned by His Majesty's Diplomatic Agent and Consul-General.

BRITISH EAST AFRICA PROTECTORATE.

[The Protectorate was proclaimed on 1st July, 1895.]

No. 1.—ESTIMATED AREA and POPULATION.

Provin	CES.			Area.	Population in 1897 (See Note).
Seyyidieh Tanaland				Square Miles.	175,368
Jubaland Ukamba				(a) 280,000	2,324,700
Unorganised Territorie TOTAL		•••	•••	j	2,500,068

Note.—It is stated in the original return that "it is impossible to give any trustworthy statistics of the population of the Protectorate. The four provinces must contain between a million and a million and a half inhabitants. The "population of the unorganised territories has been conjectured at 1,150,000, but this must be a mere guess."

(a) Exclusive of the area of the Uganda provinces of Kisumu and Naivasha annexed to the British Kast Africa Protectorate on 1st April, 1902.

No. 2.—TOTAL AMOUNT of the PUBLIC REVENUE and EXPENDITURE in each of the Years ended 31st March 1899, 1900, and 1901.

-		•		1898-9.	1899–1900.	1900-1.
Revenue (a)			•••	 £ 69,401	£ 69,770	£ 64,275
Expenditure (b)	•.•	•••	•••	 199,642	183,869	193,438

(a) Exclusive of the contributions from the Imperial Government.
 (b) Including the payment of £17,000 in each year, as rent and interest, to the Sultan of Zanzibar.

No. 3.—Gross Amount of the Various Branches of the Public Revenue and Expenditure in each of the Years ended 31st March 1899, 1900, and 1901.

ın e	acn of t	ne rears	enaea o.	lst March 1899, 1900,	and 1901	•	
Branches of Revenue.	Gı	ROSS AMOU	NT.	BRANCHES OF EXPENDI-	G	ROSS AMOU	T.
DEANORS OF REVENUE.	1898-9.	1899-1900.	1900-1.	TURE.	1898-9.	1899-1900.	1900-1.
Customs Duties	£ 29,299	£ 33,985	£ 30,272	Administration Treasury	£ 31,144 2,917	£ 30,958 3,701	£ 30,015 4,139
Harbour Dues Licenses and Taxes	4,839 7,3 8 6	4,275 7,936	3,673 8,125	Judicial Military Customs and Shipping	2,109 32 ,664 14,081	2,844 50,543 13,271	3,900 38,005 15,072
Fees of Court, Fines, &c.	3,020	4,831	4,482	Post and Telegraphs Uganda Telegraph Construction Medical	3,620	5,695	5,693
Property	448	953	660	Native Civil Administra-	3,583 3,892	4,010 4,087	4,712 4,240
Post and Telegraphs Transport	5,974 4,974	6,396 3,178	7,829 2,230	Public Works Transport Rent and Interest to H.H.	11,046 14,155 } 17,000	15,551 12,205 17,000	14,008 13,581 17,000
Copper Coinage	2,828	1,700	-	the Sultan of Zanzibar Exchange Juba Expedition	10,419	350 7,688	1,267 287
Sale of Lands and Houses Miscellaneous	1,327 9,356	6,214	3.415 4,063	4th Bombay Rifles Ogaden Expedition Takaungu and M'weli	8,332 9,076	7,393 137 59	47
				Expedition With Expenses of Zanzi- bar Government	1,162		_
Total (a)	69,401	69,770	64.749	Miscellaneous	199.642	8.377	5,920 157,886
TOTAL (a)	69,401	69,770	64,749 (b)	TOTAL	199,642	183,869	157,886 (h)

(a) Exclusive of contributions from the Imperial Government.
 (b) Approximate figures only. The details cannot be given for the actual revenue and expenditure during 1900-1, See Table No. 2.

No. 4.—NUMBER and TONNAGE of BRITISH and FOREIGN SAILING and STEAM VESSELS ENTERED at the Ports of Mombasa and Kilindini during the Year ended 31st March, 1901.

		Vecan				Виг	rish.	For	eign.	To	TAL.
		Vesse				Vessels.	Gross Tons.	Vessels.	Gross Tons.	Vessels.	Gross Tons.
Sailing	•••	•••			•••	1	Not stated	2	Not stated	3	1,949
Steam	•••	•••	•••	•••	•••	Not stated	227,937	Not stated	164,685	206	392,622
	То	TAL	•••	•••	•••		Not s	stated	! 	209	394,571

Notes. —In addition to the above vessels 810 dhows with a gross tonnage of 18,497 entered at the Ports of Mombasa and Kilindini.

No information can be given respecting the vessels that cleared from the above-mentioned ports.

No. 5.—TONNAGE of STEAM VESSELS of EACH NATION ENTERED at the PORTS of MOMBASA and KILINDINI during the Year ended 31st March 1901.

	NAT	STEAM VESCELO ENTERED.						
British	•••				•••	•••		Тове. 227,937
Danish	•••	•••	•••		•••	•••		1,805
German.		•••	•••	•••		•••		141,931
Austrian	•	•••	•••					14,679
Zanzibar	Govern	nent			•••	•••		6,270
	Tota	L Ton	INAGE	or St	eam V	essels	,	892,622

Note.—See Notes to the preceding Table.

No. 6.—TOTAL VALUE of the IMPORTS and EXPORTS of MERCHANDISE by SEA in each of the Years ended 31st March 1899, 1900, and 1901.

YEARS.		Imports (a).	Exports.
1898-9 1899-1900 1900-1	{ Rs { Rs { Rs } £	7,025,545 468,370 6,641,910 442,794 6,662,131	1,067,178 71,145 1,825,284 121,686 1,259,385 83,959

Note.—The rupee of British India is the standard coin of the Protectorate. Conversions into £ sterling have been made at the rate of 1s. 4d. per rupee.

(a) Exclusive of the value of articles imported by the Administration for the use and construction of the Uganda Railway.

No. 7.—Value of Principal Articles Imported by Sea during the Year ended 31st March 1901.

	Pr	INCIPAL	ARTI	CLES.					VALUE.
Arms and Ammun	ition	•••				•••	•••		Rs. 65,042
Building Materials	•••	•••	•••		•••				352,895
Coal		•••	•••	•••	•••	•••			7,569
Drugs and Chemica	als	•••	•••	•••		•••	•••		41,860
Fruit and Vegetabl	les	•••		•••	•••	•••	•••		81,425
Furniture, Tents, &	co	•••	•••	•••	•••	•••			73,407
Grain, &c. :									
Rice		•••	•••	•••	•••	•••	•••		803,808
Other Grain and	Flour		•••	•••	•••	•••	•••		688,875
Hardware, Glasswa	re, &c.	•••	•••	•••					189,344
Live Stock		•••	•••	•••	•••		•••	}	223,071
Oil:									
Kerosine		•••	•••	•••	•••	•••	•••		138,431
Piece and Trade Go	ods	•••	•••	•••	•••	•••	•••		1,463,693
Provisions		•••	•••	•••	•••	•••	•••		1,108,091
Spices		•••	•••	•••	•••	•••	•••		53,721
Spirituous Liquors	•••	•••	•••	•••	•••	•••	•••		406,804
Tobacco		•••	•••	•••	•••	•••	•••		144,676
	TAL VAL Importe		'RINOI	PAL A	AND OT	HER .	ARTIOL:	ES }	6,662,131

Note.—See note (a) to Table No. 6.

No. 8.—Value of Principal Articles Exported by Sea during the Year ended 31st March 1901.

			Pr	NCIPA	L ABT	ICLES.					VALUE.
Вагк		•••		•••	•••	•••					Rs. 14,553
Building 1	Mater	ials	•••	•••	•••	•••	•••		•••		38,012
Grain	•••	•••	•••	•••	•••	•••	•••	•••	•••		171,312
Gum Copa	ı	•••	•••	•••	•••	•••	•••	•••	•••		3,793
Hides, Ho	rns, &	c	•••	•••	•••	•••	•••	•••	•••		108,412
Ivory	•••	•••	•••	•••	•••	•••	•••	•••	•••		620,057
Live Stock	٠	•••	•••	•••	•••	•••	•••	•••	•••		55,054
Provisions	8	•••	•••	•••	•••	•••	•••	•••	•••		33,776
Rubber	•••	•••	•••	•••	•••	•••	•••	•••	•••		153,976
Shells		•••			•••	•••	•••	•••	•••		16,992
Tobacco					•••	•••	•••	•••	•••		14,728
		Тота		UE OF			AND OT			-	1,259,385

No. 9.—RATES and AMOUNT of CUSTOMS DUTIES LEVIED upon PRINCIPAL DUTIABLE ARTICLES IMPORTED, and on all DUTIABLE ARTICLES EXPORTED, during the Year ended 31st March, 1901.

	Articl	ES.						RATES OF DUTY DURING THE YEAR ENDED 31ST MARCH, 1901.	Amount Received.
Is	MPORT	Dutie	s.				,		
Building Materials							1	c'i	. Rs.
Grain:	•••	•••	•••	•••	•••	•••	. }	l is	17,645
Rice							.]	- L.	40,190
Other Grain and Flor		•••	•••	•••			11	The import duty is an uni-	34,444
Hardware, Glassware, &		•••	•••	•••			41	form one of 5 per cent.	9,467
Live Stock		•••	•••	•••	•••	•••	1}	ad ratorem on all goods	11,154
Piece and Trade Goods	•••	•••	•••	•••	•••	•••	Ш	imported, by sea, from	73.184
Provisions							П	foreign countries.	55,405
Spirituous Liquors (a)			•••		•••		Н	i i	20,340
Tobacco					•••		Ш	i i	7,234
	•••	•••	•••	***	•••	•••	17	j	7,201
		HER A			dPORT 	Dury 		RECEIVED ON PRINCIPAL AND	333,107
Ex	PORT I	UTIES	. (b)						
			• •				10	Rice in husks, 25 cts. per	
Grain	•••	•••	•••	•••	•••	•••	К	gisla; other grain, 35 cts.	21,414
							Ш	per gisla.	
Gum Copal	•••	•••	••	•••	•••	•••	'``	15 per cent. ad ral {	569
Ivory	•••	•••	•••	•••	•••	•••	11	to per continue that in \	27,964
Live Stock:							1	1	
Camels	•••	•••	•••	•••	•••	•••	1	\$2 each)	
Camels Cattle		•••	•••	•••	•••	•••		\$1 ,,	2.753
Camels Cattle Horses								\$1 ,,	2,753
Camels Cattle Horses Sheep and Goats	•••	•••	•••	•••	•••	•••		\$1 ,, \$10 ,, 25 cts. each	,
Camels Cattle Horses Sheep and Goats Rubber	•••	•••	•••	•••	•••	•••		\$1 ,,	23,096
Camels Cattle Horses Sheep and Goats Rubber Tobacco, Native		•••			•••	•••		\$1 ,, \$10 ,, 25 cts. each	,
Camels Cattle Horses Sheep and Goats Rubber Tobacco, Native Borities, Chillies, Hide	 	oceros	Horn	 h, Hi	 ppopots	 amus	}	\$1 ,,	23,096
Camels Cattle Sheep and Goats Rubber Tobacco, Native Borities, Chillies, Hide Teeth, and Tortoise-s	 es, R.,	oceros	Horn	 Hi	ppopot	amus	15	\$10 ,,	23,096
Camels Cattle Sheep and Goats Rubber	 es, R.,	oceros	Horn	 i, Hi	ppopota	amus	15	\$1 ,,	23,096
Camels Cattle Sheep and Goats Rubber Tobacco, Native Borities, Chillies, Hide Teeth, and Tortoise-s (Ohiroko (a kind of bear Cowries and Ebony	es, Rh.,	oceros	Horn	 	ppopot	amus	15	\$1 ,,	23,096
Camels Cattle Sheep and Goats Rubber Tobacco, Native Borties, Chillies, Hide Teeth, and Tortoises Ohiroko (a kind of bear Cowries and Ebony Ground Nuts, Sim Sim Sim	es, Rh.,	oceros	Horn	 , Hi	ppopota	amus	15	\$10 "	23,096
Camels Cattle	es, Rh.,	oceros	Horn	 , Hi	ppopot	amus	15	\$1 ,,	23,096 736
Camels Cattle	es, Rhy, hell n) , and Si	oceros	Horn	in)	ppopota	amus	5	\$1 ,,	23,096 736
Camels Cattle Sheep and Goats Rubber Borities, Chillies, Hide Teeth, and Tortoises Ohiroko (a kind of bear Cowries and Ebony Ground Nuts, Sim Sim Gum Cloves (without corolla Weed: From the districts	s, Rb., hell n), and Si	oceros	Horn Oil to orig	i, Hi	ppopota	amus eikh,	5	\$10 "	23,096 736
Camels Cattle	s, Rb, hell n) , and Si listinoti	oceros	Horn	Hip	ppopots	 amus eikh,	5	\$10 ,,	23,096 736
Camels Cattle Sheep and Goats Rubber Borities, Chillies, Hide Teeth, and Tortoises Ohiroko (a kind of bear Cowries and Ebony Ground Nuts, Sim Sim Gum Cloves (without corolla Weed: From the districts	s, Rb, hell n) , and Si listinoti	oceros	Horn Oil to orig	i, Hi	ppopota	amus eikh,	5	\$10 ,,	23,096 736

No. 10.—STATISTICS of the MOMBASA-VICTORIA (UGANDA) RAILWAY in each of the Years 1898, 1899 and 1900.

	YEA	RS.		LENGTH OF LINE OPEN FOR TRAFFIC AT END OF YEAR. (2)	REVENUE.	Working Expenditure.
1898				Miles. 227	Rupees. 1,555,219	Rupees. 1,426,847
1899	•••	•••	•••	362	3,853,081	3,472,387
1900				448	5,688,579	5,255,905

Note.—The first length of 101 miles was open for goods traffic on 15th December, 1897, and for passengers on 1st February, 1898.

(a) The mean mileage worked was 145 miles in 1898, 299 miles in 1899 and 392 miles in 1900.

House of Commons Parliamentary Papers Online. Copyright (c) 2005 ProQuest Information and Learning Company. All rights reserved.

Note.—The gisla = about 360 lbs.

(a) The importation for consumption of distilled or alcoholic liquors is only allowed for the use of the non-native population, and to a limited extent.

(b) From ports in the Dominions of His Highness the Sultan of Zanzibar.

SOMALI COAST PROTECTORATE.

[Proclaimed a British Protectorate in 1887.]

No. 1.—ESTIMATED AREA and POPULATION during the Year 1901.

		Popul	LATION.	
ESTIMATED AREA.		White.		Coloured,
	Males.	Females.	Total.	(a)
Square Miles. 60,000	20	1	21	500 ,0 00

(a) It is stated that no reliable statistics are available.

. No. 2.—Amount of Revenue and Expenditure in each of the Years 1898, 1899, and 1900.

					REVENUE.		
		YEA	ARS.	From C	Customs,		EXPENDITURE.
•				Import Duties.	Export Duties.	Total.	
	1898		•••	 Rx. 218,205	Rx. 47,667	Rx. 311,890	Rx. 149,382
	1899	•••	•••	 258,781	65,732	380,892	150,492
	1900	•••	•••	 245,256	76,428	382,693	300,959

Note. - The rupee is of the same value as that current in British India.

No. 3.—Number and Tonnage of Vessels engaged in the indirect or carrying trade at the Port of Zaila during the Year ended 31st March, 1901.

		VESSELS ENTERED.							
PORTS WHENCE ARRIVED.	Ī	With C	CARGOES.	In B	ALLAST.	TOTAL.			
		Number.	Tons.	Number.	Tons.	Number.	Tons.		
Aden, Djibouti, Assab, Tajoora, Berb	era,	1							
British Steamers		59	6,073	+	564	68	6,637		
	, ,	573	345	294	1,231	867	1,576		
Other Country Craft		070	340	254	1,201	00.	1,070		

Note.—All the above vessels cleared from the Port of Zaila to the above-mentioned ports during the same year.

11-1

No. 4.—Number and Tonnage of British and Foreign Vessels Entered and Cleared at Berbera and Bulhar in each of the Years ended 31st March 1899, 1900, and 1901.

					BRIT	ISH.	Fore	eign.	Тот	AL.
					Vessels.	Tons.	Vessels.	Tons.	Vessels.	Tons.
					<u>'</u> '		ENTE	RED.	<u>.</u>	
1898-99	Berbera Bulhar			···	300 266	37,584 12,590	464 378	9,720 4,406	764 644	47,304 16,996
1000-00	TOTAL				566	50,174	842	14,126	1,408	64,300
1899- 1900	Berbera Bulhar				276 271	46,067 11,489	780 675	17,030 8,581	1,056 946	63,097 20,020
	TOTAL				547	57,556	1,455	25,561	2,002	83,117
1900-01	Berbera Bulhar	.		.	295 305	28,515 8,310	834 767	15,217 8,558	1,129 1,072	43,732 16,868
	TOTAL		•••		600	36,825	1,601	23,775	2,201	60,600
							CLEAR	ED. (a)	<u> </u>	
1900-01	Berbera Bulhar	•••	.		283 304	28,392 8,298	823 759	15,072 8,511	1,106 1,063	43,464 16,809
	TOTAL				587	36,690	1,582	23,583	2,169	60,273

⁽a) Particulars of vessels eleared cannot be given prior to 1900-01.

No. 5.—Number and Tonnage of Sailing and Steam Vessels of each Nation Entered and Cleared at Berbera and Bulhar during the Year ended 31st March 1901.

		BER	BERA.			Bur	HAR.		Total	Total, Berbera and Bulhar.			
Nationality of Vessels,	SAII	JNG.	STE	AM.	AM. SAILING.			STEAM.		ING.	STEAM.		
	Vessels.	Tons.	Vessels.	Tons.	Vessels.	Tons.	Vessels.	Tons.	Vessels.	Tons.	Vessels,	Tons.	
		·	·		·	ENTI	ERED.		<u> </u>				
British Indian Marine French Italian	217	2,812	73 5 2	23,603 2,100 300	253 —	2,778	52 1	5,532 150	470 — 11 19	5,590 1,097 455	125 5 3	29,135 2,100 450	
Turkish Arabian	15 5 801	370 331 13,119	=	=	$-\frac{4}{762}$	85 8,323	=	=	5 1,563	331 21,442	=	=	
Total	1,049	17,729	80	26,003	1,019	11,186	53	5,682	2,068	28,915	133	31,685	
						CLEA	RED.						
British Indian Marine French Italian Turkish Arabian	205 	2,689 1,697 370 301 13,004	73 5 2 —	23,603 2,100 300 — —	252 - 4 - 751	2,766 = 85 - 8,276	52 1 - 1	5,532 ————————————————————————————————————	457 11 19 4 1,545	5,455 1,097 455 301 21,280	125 5 3	29,135 2,100 450	
Total	1,026	17,461	80	26,003	1,010	11,127	53	5,682	2,036	28,588	133	31,68	

No. 6.—TOTAL VALUE of the IMPORTS and EXPORTS of MERCHANDISE and of BULLION and SPECIE, into and from the under-mentioned CUSTOMS PORTS, in each of the Years ended 31st March 1899, 1900, and 1901.

					Imports.			Exports.						
YEARS EN	DED 31	ST MA	всн.	Merchandise.	Bullion and Specie.	TOTAL.	Merchandise.	Bullion and Specie.	TOTAL.					
					ZAILA (a).									
1899 1900 1901	•••	•••		Rx. 261,997 339,915 271,963	Rx. 18,997 7,275 35,095	Rx. 280,994 347,190 307,058	Rx. 296,668 232,109 272,087	Rx. 35,658 69,262 56,905	Rx. 332,326 301,371 328,992					
						Berbi	SRA (a)							
1899 1900 1901		 		220,412 221,661 223,652	4,948 19,686 3,527	225,360 241,347 227,179	166,065 147,781 103,953	17,803 35,486 33,547	183,868 183,217 137,500					
						Вицн	AR (a).							
1899 1900 1901				76,586 87,048 55,799	2,000 3,170 900	78,586 90,218 56,699	103,751 101,910 78,440	2,660 2,069 1,100	106,411 103,979 79,549					

Note.—The rupee is of the same value as that current in British India.

No. 7.—QUANTITIES and VALUE of PRINCIPAL ARTICLES (including BULLION and SPECIE) IMPORTED into and EXPORTED from the Ports of ZAILA and BERBERA and BULHAR during the Year ended 31st March 1901.

			I	4PORTS	•		Exports.						
PRINCIPAL ARTICLES.					Quantities.	Value.	PRINCIPAL ARTICLES. Quantities, Valu						
ZAILA.													
Dates				Cwts.	8,620	Rs. 41,833	Coffee						
Earthen ar	id Glas	sware		Value		26,801	Ghee ,, 1,087 60,98						
Flour	•••			Cwts.	1,789	12,335	Grain ,, 3,631 18,13						
Grain, &c. Rice	:			,,	53,102	346,678	Gum Arabic ,, 753 18,90 Hides and Skins Value — 724,70						
Jowari			•••	,,	13,194	60,744							
Piece Good American	Grey				9,322,810	1,898,558	Ivory Lbs. 89,601 500,73 Live Stock : Sheep and Goats Number 4,293 12,7						
All other					0.000	457,004	Shells, Mother-of-Pearl Cwts. 1,311 62,9						
Sugar Tobacco				Cwts.	2,868 686	33,756 11,470	Zabad (Civet) Ozs. 1,420 139,1						
Wine and	Liquor	8	•••	Value	_	87,284	Bullion and Specie : Bullion : Gold Tolas 11,368 272,2						
Specie	•••	•••	•••	"	-	350,952	Specie: Value — 296,7						
Total CIPA Arti		ND	OT	HEB }	Rs. 3,6)70,5 <i>77</i>	TOTAL VALUE OF PRIN- OIPAL AND OTHER ARTICLES EXPORTED Rs. 3,289,919						

Note.—The Tola = 180 grains troy.

⁽a) British officers are stationed at the Customs ports of Zaila, Berbera, and Bulhar. Trade statistics for the "Customs port" of Karam, and the "flag ports" of Ainterad, Ankor, Raguda, Shellas, Hais, Mait, and Hashow, which are merely villages, cannot be given.

QUANTITIES and VALUE of PRINCIPAL ARTICLES (including BULLION and SPECIE) IMPORTED into and EXPORTED from the Ports of Zaila and Berbera and Bulhar during the Year ended 31st March 1901-continued.

Import	3.		Exports	,
PRINCIPAL ARTICLES.	Quantities.	Value.	PRINCIPAL ARTICLES.	Quantities. Value.
Dates Cwts. Flour ,, Grain, &c.: Rice ,, Jowari ,, Piece Goods: American Grey Shirting Fards European White Longcloth ,, All other piece goods Value Sugar Cwts. Tobacco ,, Treasure , Value	126,194 4,420 206,789 3,550 2,075,593 474,894	R<. 640,078 35,221 1,258,764 17,660 330,517 91,232 160,996 61,806 19,885 44,268	Coffee, Clean Cwts. Feathers, Ostrich Lls. Ghee ('wts. Gum and Resin , Hides and Skins Value Live Stock: Horned Cattle No. Sheep and Goats , Treasure Value	Rs. 21.695 3,445 77,961 1,900 98,920 5,654 155,053 — 1,110,682 1,117 33,510 55,297 276,185 — 346,474
TOTAL VALUE OF PRIN- CIPAL AND OTHER ARTICLES IMPORTED	Rs. 2,	838,776	TOTAL VALUE OF PRIN- CIPAL AND OTHER ARTICLES EXPORTED	Rs. 2,170,403

No. 8.-RATES of CUSTOMS DUTIES levied upon ARTICLES IMPORTED into and EXPORTED from the undermentioned PORTS of the SOMALI COAST PROTECTORATE during the Year 1901.

	RATES OF DUTY LEVIED DURING 1901.
Articles.	At Zaila. At Berbera and Bulhar.
Import Duties.	
Earthen and Glass Ware ad Grey Shirtings, European White Longoloth and Drills,	al. 3 %
Turkey Red-cloth, and other Cotton Piece Goods ,, including Twist, Dyed and Woollen Goods	2 %
Live stook: Horses, Mules, Camels and Donkeys ,, Other	Wine and Liquors: 2 Rs. per Gallon at 50° C. (b)
Silk Goods and mixtures of the same, Velvets, and Tanned { Skins	1°/ _o On all Goods 7°/ _o ad val.
Specie	2 Rs. per Gallon at 50°C.(b)
All other Goods ,,	5%
EXPORT DUTIES, (c)	Rs. a. Rs. u.
Horses	8 0 8 0 4 0 0 4
Mules ad e	al. R. 1 per head Rs. 8 " " 3 % ad val.

Note.—The importation for consumption of alcoholic liquors is only allowed at the Ports of Zaila, Berbera and Bulhar by the express permission of the Consul-General, and then only for the use of the non-native population, and to a limited

by the express permission of the Consul-General, and then only for the data of the Consul-General, and must be deposited in a public warehouse. They can only be withdrawn by permit in writing signed by a Consular Officer.

(a) Specie, civet, and gold, free.

(b) From April 4th 1901.

(c) The following export duties are also levied on all minerals &c. removed from the Protectorate by persons holding prospecting &c. lisenses or not: Coal 1 °/o ad val.; Metals and Oil, 1 °/o ad val.; Gold and Silver 4 °/o ad val.; and precious Stones, 15 °/o ad val.

House of Commons Parliamentary Papers Online. Copyright (c) 2005 ProQuest Information and Learning Company. All rights reserved.

BRITISH CENTRAL AFRICA PROTECTORATE.

[Proclaimed a British Protectorate on May 14th, 1891.]

No. 1.—ESTIMATED AREA and POPULATION of EACH DISTRICT in 1897.

_] .		POPULATION.			
District.	AREA.	WHITE.	COLOURED.	TOTAL.		
Marimba	 Sq. Miles. 5,500	8	22,000	22,008		
South Nyasa	 3,000	23	30,000	30,023		
Central N'goniland	 6,000	11	53,400	(a) 53,411		
Lower Shiré	 500	1	15,000	15,001		
West Shiré	 2,400	10	12,500	12,510		
Blantyre	 1,700	123	28,000	28,123		
Upper Shiré	 3,000	-	60,000	60,000		
Ruo	 1,000	10	13,240	13,250		
M'Lanje	 1,270	29	36,000	36,029		
Zomba	 1,800	43	17,612	17,655		
West Nyasa	 8,000	24	200,000	200,024		
North Nyasa	 5,600	15	200,000	200,015		
Total	 39,770	297	687,752	(a) 688,049		

Note.—There were about 430 whites (400 males and 80 females) within the Protectorate in 1901.

No. 2.—TOTAL AMOUNT of PUBLIC REVENUE and EXPENDITURE in each of the Years ended 31st March 1899, 1900 and 1901.

Years.	Revenue, (a)	Expenditure.	
1898-9	£ 41,589	£ 82,505	
1899–1900	47,077	96,366	
1900-1	49,214	78,365	

(a) Exclusive of contributions from the Imperial Government.

⁽a) Exclusive of the population of the northern portion of Central N'goniland.

705

No. 3.—Amount of the Various Branches of Public Revenue and Expenditure in each of the Years ended 31st March 1901.

Branches of Revenue.	Amount.	BRANCHES OF EXPENDITURE.	Amount.
Customs: Import Duties	£ 7,808	Salaries of Staff	£ 17,982
Export Duties	57	Surveyor's Department	1,394
Transit Guarding Fees	1,540	Audit	1,042
Road, River, Whartage, and Bondage	5,112	Naval Service	7,387
Rente, &c., at Chinde	965	Scientific Service	873
Stamp Duties, Licenses, &c	1,445	Medical Service	3,756
Native Hut Tax	16.756	Postal Service	2,342
Crown Lands:		Telegraph Service	2,387
G-1	887	Military and Civil Police	21,259
	278	Transport, Passages, and Traveiling	7,495
Rent		Stationery and Printing	1,498
Poetal Receipts	1,867	Public Works:	
Contribution by British South Africa Co towards Postal Service	435	Roads	2,561
Contribution by British South Africa Co. towards Military Service	8,000	Buildings	. 5,680
To dietal Plant and Winner	1,183	Upkeep of Stations	1,264
Galant Guardata	462	Exchange and Bank Charges	121
G T	811	Subsidies and Presents to Native Chiefs	232
		Miscellaneous	1,092
Miscellaneous	1,608		
TOTAL	(a) 49,214	TOTAL	78,365

⁽a) Exclusive of contributions from the Imperial Government.

Public Debt, 1900-1.—Nil.

No. 4.—Total Value of Imports and Exports, via Shire River (Ports of Chiromo and Port Herald) and Lake Nyasa (Kota-Kota and Nkata), in each of the Years ended 31st March 1899, 1900, and 1901.

		•	Y r ars.			Imports. (a)	Exports,
	1898-9	•••	•••		•••	 £ 102,791	£ 87,065
{	1899-1900					 159,435	79,349
	1900-1	•••	•••	•••	•••	 141,383	(b) 38,723

⁽a) Exclusive of the value of goods and specie imported by the Administration. Such Imports amounted to £11,092 in 1898-9, £24,000 in 1899-1900, and £14,700 in 1900-1.

Z

⁽b) The decrease was mainly due to a fall in the value of coffee exported, amounting to approximately £36,000.

No. 5.—Value of Principal Articles Imported into and Exported from various Ports of the British Central Africa Protectorate during the Year ended 31st March 1901.

										Ports.		
		PRIN	CIPAL	ARTIO	LTCS.				Chiromo.	Port Herald.	Kota-Kota and Nkata.	
			Imp	ORTS.					. £	£	£	
Alcohol		•••	•••	•••	•••		•••		1,683	1	3	
Arms and A	mmu	nition		•••		•••			1,619	9	_	
Hardware		•••		•••		•••	•••		12,777	166	_	
Machinery, free good	Agries (for	cultural details	Imp see ne	lemeat xt table	s, Liv	e Stoci	s, an d	all)	22,156	100	· –	
Provisions		•••	•••	•••		•••	•••		23,026	1,145	_	
Soft Goods		•••			•••	•••			66,951	1,665	131	
		OTAL V ARTICI				AL AN	о От: 	HER }	133,791	3,247	325	
			Expe	ORTS.							ļ	
Beeswax	•••	•••	•••	•••	•••	•••	•••		304	339	_	
Coffee	•••	•••	•••	•••	•••	•••	•••		26,577	_	-	
Ivory		•••	•••	•••		•••			592	40	45	
Oil-seeds	•••		•••	•••		•••			22	356	_	
Rubber, Ra	w	•••	•••	•••	•••	•••			[.] 9, 3 5 2	75	231	
		OTAL V				AL AN	D От:	HER }	37,332	1,113	278	

⁽a) Inclusive of the value of goods and specie imported on account of the British Central Africa Administration, amounting to £14,700, and of specie on account of the Africa Lakes Corporation, amounting to £4,020.

No. 6.—RATES and AMOUNT of CUSTOMS DUTIES LEVIED on ARTICLES IMPORTED into and EXPORTED from the PROTECTORATE during the Year ended 31st March 1901.

ARTICLES.	RATES OF DUTY LEVIED DURING THE YEAR ENDED 318T MARCH 1901.	AMOUNT PAID INTO THE TREASURY.		
IMPORT DUTIES.		Ł.		
Guns, Gunpowder, and Ammunition ad ral.	10 per cent.	h		
Spirits and Liqueurs por Gall.	12s. (a)			
Wines, Ale, Porter, and Beer ad val.	5 per cent.			
Machinery; Agricultural Implements; Materials for making Railways, Tramways, or Roads; Coffee Manures; Vehicles, Live Stock, and Corn	Free,	7,808		
Vehicles, Live Stock, and Corn)	1	1 1		
All other Articles ad ral.	5 per cent.			
	5 per cent.			
All other Articles ad ral,	5 per cent.			
All other Articles ad ral, EXFORT DUTIES,				
All other Articles ad val. EXPORT DUTIES. Gold per Oz.	la.	57		

⁽a) With an additional duty of 1s. per gallon for every degree or part of a degree over proof. No allowance for underproof.

707

No. 7.—ABSTRACT of METEOROLOGICAL OBSERVATIONS taken at ZOMBA (2,948 feet above ea-level) during the Year 1900.

							Temperator			
	Ŋ	iont	нs.				Absolute Maximum,	Absolute Minimum.	Mean.	RAINFALL.
							Deg. Fah.	Deg. Fah.	Deg. Fah.	Inches.
January	•••	•••	•••	•••	•••	•••)		را	15.94
Febru ary	•••	•••	•••	•••	•••	•••				2·19
March	•••	•••	•••	•••	•••	•••			1 1	5.76
April	•••	•••	•••	•••	•••	•••			[]	2.41
Мау	•••	•••	•••	•••	•••	•••	.} ·	No Records	}	1.69
June	•••	•••	•••	•••	•••	•••]		0.00
July	•••	•••	•••	•••	•••	•••				0.00
August	•••	•••	•••	•••	•••	•••		!		0.00
September	•••	•••	•••	•••	•••	•••)]	U	0.00
October	•••	•••	•••	•••	••	•••	92	62	78.4	0.55
November	•••	•••	•••		•	•••	93	62	76.6	4.84
December	•••	•••		•••	•••	•••	88	62	70.6	9.49
•	TOTAL	•••			•••	•••		_		42.87

TERRITORY ADMINISTERED BY THE BRITISH SOUTH AFRICA COMPANY.

[The Company was incorporated by Charter granted on October 29th, 1889.]

[The subjoined returns have been compiled from information supplied by the British South Africa Company]

No. 1.—ESTIMATED AREA and POPULATION OF RHODESIA in the Year 1901.

		POPULATION.			
	Estimated Area.	European.	Colonial Natives and Asiatics.	Native.	
Southern Rhodesia :	Sq. Miles.				
Mashonaland	100,000	(a) 11,032	(a) 4,821 }	(b) 327,900	
Matabeleland	192,000	(4) 11,002	(4) 1,021	(b) 159,312	
Total-Southern Rhodesia		(a) 11,032	(a) 4,821	(b) 487,212	
North-Eastern Rhodesia (e)	120,000	(c) 164	 -	(d) 300,000	
North-Western Rhodesia (Barotseland) (e)	270,000		Cannot be stated	ļ.	

(a) According to an informal census taken on 31st May 1901.
(b) Estimated at 31st March 1901.
(c) On 30th September 1900.
(d) Approximate figures.
(e) The limits of North-Eastern and North-Western Rhodesia were defined by Orders in Council promulgated on 31st May 1900 and 18th September 1900 respectively.

No. 2.—RATES of CUSTOMS DUTIES levied on all DUTIABLE ARTICLES IMPORTED into SOUTHERN RHODESIA during the Year 1900.

	RATES OF DUTY LEVIED DURING THE YEAR 1900.										
	£ *. d. 0 1 6 0 1 3										
Ale, Beer and Cider: all kinds of strength exceeding 2 per cent. of proof spirit— In vessels of not greater content than one imperial quart per Impl. Gall. In other vessels, bulk or wood											
Beads, known as "Kafir	Beads	*11				•••			•••	per Lb.	0 0 3
Confectionery : including preserves, sweetmeats, other kinds compound purely medicinal prepa	candi ed, m	ied or ade or	prese	rved gi rved w	nger o	r chov ar, but	vohow, not in	and s	an (,	ver 100 Lhs.	0 18 9
Fruits: preserved, of all ing pulp and candied p		bottle	d, tini	ned, or	otherw	ise pro	served	inclu 	d- ("	0 18 9
Almonds and Nuts		•••			•••					per Lb.	0 (1 2
Junpowder and other ex Juns and Gun Barrels, F	•		table i	for use	in fire	arms				;	6d. per Lb. and 7½ % a val. in addition.
Single	ii em	ш								(11. per Barrel and 71 ad ral. in addition.
J	•••	•••	•••	•••	•••	•••	•••	•••		}	15s. per Barrel and 71
Double and other	•	•••	•	••	•••	•••	•••	•••	•••	··· {	ad ral. in addition
Pistols and Revolvers	3	•••	•••	•••	•••	•••	•••	•••	***	each	0.50
Picks and Hoes, Kafir	•••	•••	•••	•••	•••	•••	•••	•••	•••	33	0 0 6
Spirits— Perfumed Liqueurs and cordials spirits Other sorts, exceedin by Sykes' Hydrome	 g 2 pc	r cent	 but	 not exc	eeding	the st	 rength	of pro	ed´{	Impl. Gall. "	1 0 0 0 15 0 0 15 0

RATES of CUSTOMS DUTIES levied on all DUTIABLE ARTICLES IMPORTED into SQUTHERN RHODESIA during the Year 1900--continued.

Artioles.			RATES OF DUTY LEVIED. DURING THE YEAR 1900.
IMPORT DUTIES—continued.			£ *. d.
Cigars and Cigarillos		£	6s. per Lb. and 71 % ad val.
•		73	in addition.
Goorak or Gooracco and Hookah mixture, and all imitations Snuff		per Lb.	0 4 0
Cigarettes	-	••• ,.	0 4 0
Manufactured and cut		"	0 3 6
Manufactured, but unout		••• "	0 2, 6
ot manufactured, and unstemmed leaf	•••	*****	0.2.0
Wine: Claret, not exceeding 20 per cent. of proof spirit Other, exceeding 2 per cent., but not more than 50 per cent. proof spirit	nt., of	per Impl. Gall.	(a) 0 6 0 (a) 0 9 0
[Note.—Wine exceeding 50 per cent. of proof spirit to be of Blankets and sheets or rugs, cotton or woollen, on manufactures wool, commonly used as cotton or woollen blankets or rugarticle; in pairs or in the plees, and coats, jackets; or other ap blanketing or baize	s of cotton or gs, the single	·)	20°/ _o .
Shawls		"	20°/°
Other cottous, linons, silks and woollens, or mixtures thereof, is otherwise	n the piece or	} "	71%
Other articles of wearing apparel and personal adornment, in shoes and slippers	oluding both	,	7}°/。
Bon-bons, surprise packets and crackers, and other similar fancy	confectionery	,,	20°/ _o
Carriages (except railway carriages, free) carts, coaches, wagons wheeled vehicles intended for the conveyance of persons or go finished or fashioned parts thereof, not being metal parts not in the South African Customs Union, but required in the m wheeled vehicles therein, but not including bath chairs, p toy carts, store trucks or barrows	ods, including usually made anufacture of	,	20°/ _o
Extracts and essences of all kinds used as flavouring or perfume saccharine	ery, including	} "	20°/。
Medicinal preparations, not being drugs for dispensing purposes	·	"	20°/ _o
Other Drugs and Chemicals (except chemicals for use in the metal from ores or other mining, or gold recovery purposes)	extraction of	;}	7}3/0
Perfumery, cosmetics, dyes, powders, and soap, or other preparat use, and soap powders and extracts	ions for toilet	"	20°/。
Furniture, including brushware, cabinetware, carpets, glasswa utensils, lampware, and musical instruments	re, household	"	710%
Haberdashery, drapery, and millinery		,,	710/,
Jewellery, plate, clocks, and watches		,,	73%

(a) Aud in addition 7½% ad val. on all wines when not imported in wood. Notes.—None of these duties extended or applied to any articles grown, produced, or manufactured within the South African Customs Union, nor to any articles described in the free list of the said Customs Union Tariff.
An agreement was entered into between the Government of the Cape Good Hope and the Administration of Rhodesia, by which the Customs duties on the above goods, imported into the Colony for consumption in S. Rhodesia, were collected by the Cape Government from 1st August 1899. This agreement was terminated on 15th April 1901.

No. 3.—Approximate Number of Letters, &c., Posted and Received for Delivery in Rhodesia during each of the Years ended 31st March 1900 and 1901.

						Number of	Number of	LETTERS, &C.
Y1	ARS	ENDED	31sr	MARC	н,	POST OFFICES.	Posted.	Received for Delivery.
1900	•			•••	•••	£0	1,072,179	1,474,895
1901	•••	•••	•••	•••	•••	57	1,202,037	1,706,052

11541—1 Z 3

No. 4.—Number and Amount of Money Order Transactions between Rhodesia and Places
Abroad during the Year ended 31st March 1900.

		Money	ORDERS.	
	Isst	JED.	PA	ID.
	Number.	Amount.	Number.	Amount.
		£		£
	8,711	40,004	1,074	4,098

Note.—During the year 90 Cape postal notes of the total value of £40 were cashed at Rhodesian offices.

During the year ended 31st March 1901 11,310 money orders, to the value of £54,284, were dealt with. Further particulars cannot be given.

No. 5.—LENGTH of the BRITISH SOUTH AFRICA COMPANY'S TELEGRAPH and TELEPHONE LINES in operation on 31st March 1901.

	Li	nes.			LENGTH OF LINE.	LENGTH OF WIRE.		
Telegraph Police Telepho			•••	 	Miles. (a) 2,246 478	Miles. (a) 3,907 478		

(a) Part of these lines are in British Bechuanaland and in the Bechuanaland Protectorate. The length (1,308 miles on 31st March 1901) of the African Trans-Continental Telegraph Company's line (in Rhodesia, Portuguese East Africa, and British Central Africa Protectorate) is not included in the above table.

No. 6.—LENGTH of RHODESIA RAILWAYS, LTD., LINE (Vryburg to Buluwayo) open for TRAFFIC on 31st December of each of the Years 1899 and 1900, and the REVENUE, WORKING EXPENDITURE, and NET EARNINGS of the RAILWAY for the Years ended 31st October 1899 and 1900.

	YEAR.		LENGTH OF LINE OPEN AT THE END OF THE YEAR.	Revenue.	Working Expenditure.	NET EARNINGS.
1000		 	Miles.	£ Cannot	£ pe stated.	£ 121,255 (a) 75,183

Note.—The Umtali-Salisbury section of the Mashonaland Railway (170 miles in length) was opened for traffic on 23rd May 1899. The net earnings from that date to 31st July 1900 were £65,285.

(a) For four months ended 31st. October 1900 only. The railway was, for the first eight months of the year ending 31st October 1900 in the hands of the Imperial Military Authorities.

No. 7.—QUANTITY of GOLD PRODUCED in SOUTHERN RHODESIA in each of the Years 1898, 1899, and 1900.

	1898.	1899.	1900.	
:	Ozs.	Ozs.	Ozs.	
	(a) 18,085	65,304	91,94Q	

(a) For four months only-Returns were only commenced to be furnished from 1st September 1898.

No. 8.—METEOROLOGICAL OBSERVATIONS taken at SALISBURY (4,700) feet above sea-level) during the Year 1899.

						,	TEMPERATUR	E CF THE AIR IN	THE SHADE.	
		Mon	тнѕ.				Mean Maximum.	Mean Minimum.	Mean.	RAINFALL
January	•••	•••				•••	Deg. Fahr.	Deg. Fahr.	Deg. Fahr. 70.8	Inches.
February	•••	•••	•••	•••			73	60	66.7	18.79
March	•••		•••	•••			75	59	66.7	6:34
April	•••	•••		•••			75	55	64.8	1.97
Мау				•••	•••		71	50	60.6	0.60
June			•••				68	45	56.7	0.04
July	•••			•••			68	45	56.4	0.00
August					•••		73	47	59.7	0.15
Septe nber	•••				•••		81	51	65.8	0.00
October	•••			•••	•••		83	58	70.2	0.49
November	•••		•••	•••			79	59	68.8	4.51
December	•••				•••		77	59	67.5	4.97
	TOTAL		•••	•••			76	54	64.2	39.60

Note.—The rainfall in the first three months of 1900 amounted to 26.71 inches. Later information is not available.

1154(-) Z 4

PROTECTORATE OF SOUTHERN NIGERIA.

Note.—On 1st January, 1900, the name of the Niger Coast Protectorate was changed to that of the "Protectorate of Southern Nigeria," the territories formerly administered by the Royal Niger Company, under Charter dated July 10th, 1886, being added to the Protectorate at the same time.

On the transfer of the Niger Company's Territories, it was decided to publish the statistics, except those relating to Finance, for each calendar year and not for the year ended 31st March.

No. 1.-APPROXIMATE AREA, and WHITE POPULATION, according to the Census of 1901.

	WHITE POPULATION.							
Approximate Area.	Males.	Females.	TOTAL.					
Square Miles. 49,704	258	32	290					

Note.—The number of the coloured population is unknown.

'No 2.—TOTAL AMOUNT of PUBLIC REVENUE and EXPENDITURE in each of the Years ended 31st March 1899, 1900, and 1901.

			1898-9.	1899-1900.	1900-1.
E £ £ REVENUE 169,568 164,108 380,894 EXPENDITURE 146,752 176,140 304,143			169,568	164,108	380,894

No. 3.—Amount of the Various Branches of Public Revenue and Expenditure during the Years ended 31st March 1900 and 1901.

BRANCHES OF REVENUE.	1899-1900.	1900-1.	BRANCHES OF EXPENDITURE.	1899-1900.	1900-1.
Customs Import Duties Licenses, &c Fees, Reimbursements, &c Postal Revenue Interest Miscellaneous	£ 156,492 776 3,358 1,397 968 1,117	362,472 362,472 18,422	Commissioner and Consul-General Political and Administrative Treasury Secretary's Department Addit Pensions Customs Judicial Prisons Medical Sanitary Botanical Marine Department Marine Department Post Office Transport Aborigines Rations, &c., for Native Staff and Kroo Boys Southern Nigeria Protectorate Force Printing and Stationery Surveyor General Public Works: Recurrent Extraordinary Benin Territories Expedition Miscellaneous	### 4,046 20,327 2,353 655 770 280 7,251 967 7,200 9,273 1,148 1,171 32,651 3,115 5,730 8,237 6,151 30,196 2,604 3,897 5,388 19,269 1,260 2,321	Details not available.
TOTAL	164,108	380.894	Тотац	176,140	304,143

No. 4.—NUMBER and TONNAGE of BRITISH and FOREIGN VESSELS ENTERED and CLEARED in each of the Years ended 31st March 1899 and 1900, and during the Year ended 31st December 1900.

			ENTE	RED.		CLEARED.						
YEARS.	British.		Foreign.		TOTAL.		Витівн.		Foreign.		TOTAL.	
	Vessels.	Tons.	Vessels.	Tons.	Vessels.	Tons.	Vessels.	Tons.	Vessels.	Tons.	Vessels.	Tons.
1898-9 (Year ended 31st March). 1899-1900 (Year ended 31st March). 1900 (Year ended	132 140 233	176,277 199,640 235,098	13 13 15	15,990 15,918 17,456	145 153 248	192,267 215,558 252,549	132 140 228	176,277 199,848 240,130	13 13 15	15,990 15,918 17,473	145 153 243	19 2,267 215, 766 257,603
31st December).		,,,,,,		,100		,,,,,,,,,,,,,,,,,,,,,,,,,,,,,,,,,,,,,,,		,,,,,,,,,,,,,,,,,,,,,,,,,,,,,,,,,,,,,,,		1		

No. 5.—Number and Tonnage of Sailing and Steam Vessels of each Nation Entered and Cleared during the Year ended 31st December 1900.

				ENTI	ERED.	· · · · · · · · · · · · · · · · · · ·		CLEARED.						
NATIONALITY O Vessels.	F	SAII	Sailing.		STEAM.		TOTAL,		Sailing.		STEAM.		TOTAL.	
		Vessels.	Tons.	Vessels	Tons.	Vessels.	Tons.	Vessels.	Tons.	Vessels.	Tons.	Vessels.	Tons.	
British		_	_	233	235,093	233	235,093	1	293	227	239,837	228	240,130	
German		-		11	15,572	11	15,572	-	_	11	15,589	11	15,589	
Spanish	•••	-	_	2	950	2	950	_ '		2	950	2	950	
American (U.S.)	•••	2	934	_	-	2	934	2	934	_	-	2	934	
TOTAL		2	934	246	251,615	248	252,549	3	1,227	240	256,376	243	257,603	

No. 6.—Number and Tonnage of British and Foreign Vessels Entered and Cleared from and to each Country, with Cargoes and in Ballast, during the Year ended 31st December 1900.

	!	WITH (Cargoes.			In Ba	LLAST.		With C	ARGOES	AND IN B	ALLAST
COUNTRIES FROM AND TO WHICH ENTERED AND	Brit	rish.	Fori	SIGN.	Вигт	ISH.	Fore	ign.	BRIT	rish.	Fori	eign.
CLEARED.	Vessels.	Tons.	Vessels.	Tons.	Vessels.	Tons.	Vessels.	Tons.	Vessols.	Tons.	Vessels.	Tons,
			<u>''</u>		<u> </u>	ENT	ERED.			l	<u> </u>	
United Kingdom	87	151,641	1	793	1	709	_		88	152,350	1	793
British Possessions : Lagos	106	42,895	_	_	8	2,251			114	45,146	_	
Other	-	-	_	_	1	472	-	_	1	472	_	_
Germany	28	37,062	11.	15,572	-		-		28	37,062	11	15,572
United States	-	-	2	934	-		-	-	_	_	2	934
Other Foreign { Countries }	_	_	-		2	63	1	157	2	63	1	157
TOTALS OF BRITISH }	221	231,598	14	17,299	12	3,495	1	157	238	235,093	15	17,156
TOTAL Vessels		248,	235 ,897			3,6	13 352			252,	248 549	

11541-1 Z 5

NUMBER and TONNAGE of BRITISH and FOREIGN VESSELS ENTERED and CLEARED from and to each COUNTRY, with CARGOES and in BALLAST, during the Year ended 31st December 1900—continued.

-	Countries From		With (Argoes.			In Ba	LLAST.		With C	ARGOES	AND IN F	ALLAST.
	AND TO WHICH ENTERED AND CLEARED.	Bri	rish.	Form	EIGN.	Brit	rish.	Form	IGN.	BRIT	пвн.	For	eign.
	V 	Vessels.	Tons.	Vessels.	Tons.	Vessel	Tons.	Vessels.	Tons.	Vessels.	Tons.	Vessels	Tons.
							CLEA	RED.					
	United Kingdom	82	153,827	_		_	_	_		82	153,827	_	_
	British Possessions :	96	38,517	_		19	5,908	_		115	44,425	-	
	Other	_	-	_		2	765	2	934	2	765	2	934
1	Germany	26	35,979	11	15,589	-	-	-		26	35,979	11	15,589
1	United States		_	· -		2	3 346	-		2	3.346	_	-
	Other Foreign Countries	1	1,788	1	793	-	-	1	157	1	1,788	2	950
5	TOTALS OF BRITISH (205	230,111	12	16,382	23	10,019	3	1,091	228	240,130	15	17,473
	$egin{array}{ll} egi$		246,	217 493			11,1	26 10			257,	243 ,603	

No. 7.—NUMBER and TONNAGE of VESSELS ENTERED and CLEARED at EACH PORT, with CARGOES and in BALLAST, during the Year ended 31st December 1900.

ſ					ENTE	RED.					CLEA	RED.		
	Ports.		With C	ARGOES.	In Bai	LLAST.	To	TAL.	WITH C	argoes.	In Ba	LLAST.	Tor	TAL.
			Vessels.	Tons.	Vessels.	Tons.	Vessels.	Tons.	Vessols.	Tons.	Vessels.	Tons.	Vessels.	Tons.
Ī	Old Calabar		100	183,797	2	161	102	183,958	101	178,006	3	1,001	104	179,007
ŀ	Opoho		42	72,143	2	800	11	72,943	38	68,203	2	800	40	69,003
, J	Bonny	•••	127	223,214	-		127	223,214	126	221,652	_		126	221,652
1	New Calabar		42	68,834	_	- 1	42	68,834	41	65,856	_	_	41	65,856
	Brass		39	65,421	3	5 7 7	42	65,998	39	67,611	3	741	42	68,355
	Akassa		35	52,693	1	60	36	52,753	38	58,552	1	499	39	54,051
1	Western Division	•••	245	271,981	11	2,744	256	274,725	232	259,202	19	9,327	251	268,529
	Тотаг	•••	630	938,083	19	4,342	649	942,425	615	914,082	28	12,371	643	926,153

Note.—This table shows all vessels entered and cleared at each port, including vessels entered or cleared for other ports within the Protectorate.

No. 8.—Total Value of the Imports and Exports of Merchandise, and of Bullion and Specie, in each of the Years ended 31st March 1890 and 1900, and during the Year ended 31st December 1900.

			Imports.			EXPORTS.	
YEARS.		Merchandise.	Bullion and Specie.	TOTAL.	Merchaudise.	Bullion and Specie.	Тотль.
1898-9 (Year ended 31st March)	 	£ 703,350	£ 29,290	£ 732,640	£ 774,048	£ 600	£ 774,648
1899-1900 " " 1900 (Year ended 31st December)	 	689,425 960,274	36,873 135,309	725,798 1,115,583	887,455 1,133,585	1,500 20	888 955 1,133,605

No. 9.—TOTAL VALUE of IMPORTS and EXPORTS (including BULLION and SPECIE) from and to EACH COUNTRY, distinguishing the EXPORTS of DOMESTIC and other PRODUCE, during the Year ended 31st December 1900.

							Exports.	
Count	ries.				Imports.	Produce of the Protectorate of Southern Nigeria.	Produce of other Countries.	TOTAL.
United Kingdom					£ 927,905	£ 670,694	£ 2,206	£ 67 2 ,900
British Possessions		•••	•••		6,257	56	160	216
Germany	•••	•••	•••		87,490	385,495	312	385,807
Holland	•••	•••	•••		83,378	5	3	8
France	•••				_	74,156	-	74,156
Spanish Possessions		•••	•••		3,212	<u> </u>	-	-
United States	•••	•••	•••		6,053	i –	-	-
Other Foreign Countries	•••	•••	•.•	•••	1,288	5	513	518
Total		•••	•••		1.115,583	1,130,411	3,194	1,133,605

No. 10.—QUANTITIES and VALUE of PRINCIPAL ARTICLES (including BULLION and SPECIE) IMPORTED from VARIOUS COUNTRIES during the Year ended 31st December 1900.

ARTICLES, AND COUNTRIES WHENCE IMPORTED.	QUANTITIES	VALUE.	ARTICLES, AND COUNTRIES WHENCE IMPORTED.	QUANTITIES.	VALUE.
Germany	Doz. Bottles. 23,332 7,543 94	£ 3,712 923 12	Brass and Copper Wares: United Kingdom Other Countries		£ 2,327 215
	30,969	4,647	Total		2,542
Germany Riodel Rey		10,910 795 8 11,713	Bread and Biscuits: United Kingdom Other Countries Total		5,787 3 5,740
Germany Other Countries	:: = = = = = = = = = = = = = = = = = =	8,963 2,380 239	Building Materials: United Kingdom Germany Other Countries Total		42,468 2,810 507 45,785
Germany	:: = = = = = = = = = = = = = = = = = =	8,685 68 8,753	Chemicals and Drugs: United Kingdom Other Countries Total	= -	6,703 145 6,848
Germany	a	2,076 2,080 21	Coal: United Kingdom Germany Holland	Tons. 8,925 1,118 807	17,115 1,293 1,089
Total	•	4,177	Total	10,850	19,497

11541—1 Z 6

QUANTITIES and VALUE of PRINCIPAL ARTICLES (including BULLION and SPECIE) IMPORTED from VARIOUS COUNTRIES during the Year ended 31st December 1900—continued.

ARTICLES, AND COUNTRIES WHENCE _ IMPORTED.	QUANTITIES.	VALUE.	ABTICLES, AND COUNTRIES WHENCE IMPORTED.	QUANTITIES.	VALUE.
Coopers' Stores: United Kingdom Holland Other Countries	=	£ 61,581 3,700 415	Machinery: United Kingdom Germany	=	£ 1,924 51
Total		65,696	Total	_	1,975
Cotton Goods: United Kingdom Germany Other Countries Total		271,478 2,037 735 274,250	Oil, Kerosine and Other Lamp: United Kingdom Canary Islands United States Other Countries		540 1,783 6,053 218
Earthenware: United Kingdom Germany Other Countries Total		8,858 1,067 8	Provisions: United Kingdom Germany Other Countries Total		28,530 2,439 1,241 32,210
Furniture: United Kingdom Germany Other Countries		5,678 1,376 157	Salt: United Kingdom	Tons. 18,817	34,116
Total	_	7,211	Silk Goods: United Kingdom Germany Other Countries	=	17,291 3,600 33
Grain: Rice: United Kingdom Germany Other Countries	Cwts. 39,866 3,754 74	17,123 1,690 43	Total	-	20,924
Total	43,694	18,856	United Kingdom Other Countries	=	9,251 193
Guns, Revolvers, and Pistols: United Kingdom Germany Holland Other Countries	No. 12.214 1,741 11,446 51	7,270 670 4,010 68	Total Spirits: Brandy: United Kingdom Other Countries	Gallone, 659 512	9,444 632 88
Total	25,452	12,018	Total Gin and Genera:	1,171 Gallons.	720
Gunpowder: United Kingdom Germany Total	Lhs. 569,117 26,275 595,392	7,029 329 7,358	United Kingdom Germany Holland Other Countries	5,389 356,944 774,2: 4 7,456	1,524 30,348 67,252
		1,000	Total	1,143,993	99,119(
Haberdashery: United Kingdom Other Countries Total		4,389 83 4,472	Rum: United Kingdom Germany Other Countries	Gallons. 56,606 200,851 16,473	2,502 10,084 852
			Total	273,930	13,438
Hardware and Cutlery: United Kingdom Germany Hoiland Other Countries	=	36,848 10,806 4,943 60	Whiskey: United Kingdom Other Countries	Gallons. 12,069 218	5,066 70
Total		52,157	Total	12,287	5,136

⁽a) Exclusive of the value of 7,456 gallons of gin and geneva, for which no returns are available.

QUANTITIES and VALUE of PRINCIPAL ARTICLES (including BULLION and SPECIE) IMPORTED from VARIOUS COUNTRIES during the Year ended 31st December 1900—continued.

ARTICLES, AND COUNTRIES WHENCE IMPORTED.	Quantities.	Value.	ARTICLES, AND COUNTRIES WHENCE IMPORTED.	Quantities.	Value.
Sugar: United Kingdom Germany	Cwts. 4,783 37	£ 4,971 37	Wearing Apparel (except Military Clothing): United Kingdom Germany		£ 27,617 1,116
Total	4,820	5,008	Other Countries		218
			Total	-	28,951
Tea: All Countries	Lbs. 11,651	951	Wines: United Kingdom Other Countries		5,432 570
Tobacco :			Total	_	6,002
Unmanufactured: United Kingdom Other Countries	<i>Lbs.</i> 3,054,079 1,871	67,590 49	Woollen Goods :		
Total	3,055,950	67,639	United Kingdom Other Countries	=	7,592 580
		A	Total		8,172
Manufactured, including Cigars and Cigarettes: United Kingdom Germany Other Countries	<u> </u>	1,682 377 151	Bullion and Specie: Specie: United Kingdom Gold Const	_	130,850 4,399
Total		2,210	Landana		60
			Total		135,309
Umbrellas and Sticks: United Kingdom Other Countries	_	5,748 410	TOTAL VALUE OF PRIN-)		
Total	_	6,158	OIPAL AND OTHER ARTICLES IMPORTED	£1,118	5,683
				······································	

No. 11.—QUANTITIES and VALUE of PRINCIPAL ARTICLES of DOMESTIC PRODUCE EXPORTED to VARIOUS COUNTRIES during the Year ended 31st December 1900.

ARTICLES, AND COUNTRIES TO WHICH EXPORTED.	Quantities,	Value.	ARTIGLES, AND COUNTRIES TO WHICH EXPORTED.	Quantities,	Value.
Ivory: United Kingdom Germany	Lls. 46,827 3,468	£ 12,873 922	Palm Oil: United Kingdom Germany France	Gallons. 7,849,932 533,411 1,380,816	£ 392,156 28,095 70,880
Total	50,295	13,795	Total	9,763,659	491,131
			Rubber, Raw: United Kingdom Germany	<i>Lbs.</i> 2,144,827 106,488	128,440 8,849
Palm Kernels: United Kingdom Germany	Tons. 11,077 26,033	83,019 346,998	Total	2,251,315	137,289
Total	37,110	480,017	TOTAL VALUE OF PRIN- OIPAL AND OTHER ARTICLES OF DOMESTIC PRODUCE EXPORTED	£ 1,130	, 4 11 _.

11541--1

No. 12.—RATES and AMOUNT of CUSTOMS DUTIES LEVIED upon PRINCIPAL DUTIABLE ARTICLES IMPORTED during the Year ended 31st December 1900.

,	Prin	CIPAL	Dutia	BLE A	RTICI	Jes.		RATES OF DUTY LEVIED DURING THE YEAR 1900.	Amount Received.
		Imp	овт І	UTIES					£
Cotton Goods	•••	•••	•••	•••	•••	•••	ad val.	5 %	13,692
Guns, "Danes"	(a)	•••	•••	•••	•••	•••	each	2s. 6d.	3,029
Gunpowder (a)		•••	•••	•••	•••	•••	per lb.	6d.	14,855
Provisions	•••	•••	•••	•••	•••		ad val.	5 °/ ₅	1,394
Salt	•••	•••	•••	•••	•••	•••	per ton	20s.	18,134
Silk Goods	•••	•••	•••	•••	•••	•••	ad val.	5%	1,046
Spirits : Gin and Gen	eva	•••	•••	•••	 ·)		ſ	172,736
Liqueurs	•••	•••	•••	•••	•••				837
Rum	•••	•••	•••	•••	•••	} per	proof gallon	3s. (b)	40,960
Whiskey		•••	•••	•••	•••				1,833
Other kinds	•••	•••	•••	•••	•••	j		Į	561
Tobacco, unmar	ufac	tured	•••	•••	•••	•••	per lb.	3d. to 14th August, 1900, then 4d.	41,279
Wearing Appar	el	•••	•••	•••	•••	•••	ad val.	5°/0	1,262
Wine	•••	•••	•••	•••	•••	•••		Bordeau and Claret, 1s. per gall.; Sparkling, 3s. per gall.; Other, 2s. per gall.	1,327
To	TAL	AMOU	NT OF	Імрон	r Du	ry Re	ceived on P	RINGIPAL AND OTHER ARTICLES	325,194

 ⁽a) Arms and ammunition cannot be imported, except by licence from the Commissioner for the purposes of sport or personal protection.
 (b) No allowance for underproof.

No. 13.—ESTIMATED NUMBER of LETTERS, POST CARDS, NEWSPAPERS, &c., DEALT WITH during the Year ended 31st December 1900.

	LETTERS AND POST CARDS.	NEWSPAPERS, BOOK PACKETS, SAMPLES, AND CIRCULARS.	PARGELS.
Internal	No. 188,796	No. 29,680	No. 5,033
External (from and to places abroad)	180,574	74,886	4,466
TOTAL	869,370	104,066	9,499

No. 14.—Amount of Money Order Transactions between the Protectorate and Places Abroad during the Year ended 31st December 1900.

Money	Orders.
Issued.	Paid.
£	£
10,109	508

Note.—There were also internal money orders issued to the amount of £1,008 and paid to the amount of £1,019 during the year.

No. 15 .- AVERAGE PRICES of VARIOUS ARTICLES during the Year 1900.

		ART	ricles					AVERA	GE I	PRIORS.
								£	s.	d.
Beef	•••	•••	•••	•••	•••		per Lb.	0	1	0
Beer		•••	•••	•••	•••		per Buttle	0	1	0
Bread. Wheaten		•••		•••	•••		per Lb.	0	0	3
Butter, Salt	•••		•••				·	0	2	0
Cheese	•••	•••	•••	•••			.,	0	1	6
Coffee	•••	•••	•••	•••	•••	•••	.,	0	2 5	6
Flour, Wheaten	•••		•••		per	Barre	l of 196 Lbs.	2	5	0
Live Stock:					•		·			
Goats	•••	•••	•••	•••	•••	•••	each	0	12	0
Horned Cattle		•••		•••		•••	,,	6	10	0
Horses	•••	•••	`				,,	5	0	0
Sheep	•••	•••	•••	•••			" ,	0	12	0
Swine	•••	•••	•••	•••	•••		,,	0	10	0
Milk, Condensed	•••	•••	•••	•••	•••		per Tin	0	0	6
Mutton	•••	•••	•••	•••	•••		per Lb.	0	1	0
Pork	•••	•••	•••	•••	•••		- "	0	1	0
Potatoes, English	•••	•••	•••	***	•••		per Cwt.	0	10	0
Rice	•••	•••	•••	••	•••	•••	٠,,	0	16	0
Salt	•••	•••	••	•••		•••	per Lb .	0	0	2
Spirits, Brandy	•••	•••	•••	•••	•••		per Quart	0	5	0
Sugar	•••	•••	•••		•••		per Lb.	0	0	6
Tea		•••	•••	•••	•••		٠,	0	2	6
Tobacco	•••	•••	•••	•••	•••		,,	0	4	0
Wine	•••	•••	•••				per Bottle.	0	3	6

No. 16.—AVERAGE RATES of WAGES paid for VARIOUS DESCRIPTIONS of LABOUR during the Year 1900.

Description	DESCRIPTION OF LABOUR.										
Prædial (a): Overseers Labourers				per	Annum	£ 30 18					
Domestic: Cooks (with food) House-boys (with food)		•••			', ''	24 12					
Trades: Carpenters and Bricklayers Painters, Smiths, and Coopers				•••	"	45 36					

Note.—Wages are paid monthly.

(a) The labour on the farms belonging to the natives is generally performed by domestic slaves.

No. 17.—Abstract of Meteorological Observations taken at Old Calabar (158 feet above sea-level) during the Year 1900.

						TEMPERATU	RE OF THE AIR IN	THE SHADE.	
	3	IONTH:	9,		-	Absolute Maximum.	Absolute Minimum.	Mean.	RAINPALL
7						Deg. Fahr.	Deg. Fahr.	Deg. Fahr.	Inches.
January	•••	•••	•••	•••	•••	92	70	84	1.7
ebruary	•••	•••	•••	•••	•••	97	70	85	5.4
March	•••	•••	•••	•••	•••	97	71	85	5.8
April	•••	:	•••	•••	•••	96	71	82	13.5
May	•••	•••	•••	•••	•••	95	71	82	4.6
June	•••	•••	•••	•••	}	93	71	81	32.6
July	•••	•••	•••	•••		90	70	78	13.6
August	•••	•••	•••	•••		86	70	77	6.4
September	•••	•••	•••	•••		92	70	80	11.8
October	•••	•••	•••	•••	[91	70	82	9.4
November	•••	•••	•••	•••		91	71	83	11.3
Decomber	•••	•••	•••	•••		89	70	82	1.3
	Fo	R THE	YEAI	·		97	70	82	117:4

[Administered by England under Convention dated June 4th, 1878.]

No. 1.—AREA and TOTAL POPULATION (by DISTRICTS) according to the CENSUS taken in each of the Years 1891 and 1901.

				* POPULAT	rion. (a)				
Districts.	AREA.		1891.		1901.				
		Males.	Females.	Total.	Males.	Females.	TOTAL.		
	Sq. Miles.						*··*		
Famagusta	ו ו	21,223	20,200	41,423	25,035	23,473	48,508		
Kyrenia		7,575	7,429	15,004	8,338	8,470	16,808		
Nicosia		31,441	30,254	61,695	36,432	34,857	71,289		
Paphos	3,584	15,725	15,949	31,674	17,812	17,393	35,205		
Limassol		18,677	17,053	35,730	20,141	18,998	39,139		
Larnaka	J (12,197	11,563	23,760	13,308	12,765	26,073		
Total		106,838	102,448	209,286	121,066	115,956	237,022		

⁽a) Exclusive of the British military population, numbering (with women and children) 674 in 1891 and 130 in 1901.

No. 2.—Number of Christian and Mahometan Schools, of Teachers and of Scholars on the Rolls, during the Year ended 21st July 1900.

			Number of	NUMBER OP	Number o	Number of Scholars on the Rolls.					
RELI	GION	•	Schools.	TEACHERS.	Mnles.	Females.	TOTAL.				
Christian			 269	352	11,955	3,631	15,586				
Mahometan		•••	 144	155	3,608	1,427 .	5,035				
Total	•••	•••	 413	507	15,568	5,058	20,621				

No. 3.—Number of Persons Apprehended or Summoned, Convicted, and Acquitted during the Year ended 31st March 1901.

NUMBER OF PERSON	s App	REHEN	DED	or Summone	D				10,046
					Number (or Persons C	ONVICTED.		Number
-			For Theft of Animuls.	For other Offences against Property.	For Offences against the Person.	For other Offences.	Total.	OF PERSONS ACQUITTED OB DISCHARGED.	
In Inferior Courts In Superior Courts				40 53	631 52	764 98	4,58 6 29	6,021 282	3,679 (a) 106

⁽a) Including three persons found to be insane.

No. 4.—TOTAL GROSS AMOUNT of PUBLIC REVENUE and EXPENDITURE in each of the Years ended 31st March 1899, 1900, and 1901.

			1898-9.	1899-1900.	19001,		
REVENUE (a) Expendituee (b)	 	 	£ 210,284 132,975	£ 200, 638 134,682	£ 215, 26 8 135,388		

No. 5.—Gross Amount of the Various Branches of the Public Revenue and Expenditure during the Year ended 31st March 1901.

Branches of Revenue.	GROSS AMOUNT.	BRANCHES OF EXPENDITURE.	Gross Amount.
Customs	£ 81,610 7,303 30,968	High Commissioner and Legislative Council } Chief Secretary Receiver-General's Department	£ 4,031 3,085 15,188
Tithes	64,064	Customs and Excise	7,766
Property and Income Tax	35,471	Post Office	4,071
Military Exemption Tax	6,915	Law and Justice	12,962
Sheep and Goat Tax	14,205	Public Works and Store Department	2,695
Pig Tax	903	Public Works	19,660
Court Fines, Fees, and Stamps	7,0 6 6	Land Registration and Revenue Survey	4,897
Land Registry Fees	7,157	Forests	3,189
Post Office	3,902	District Establishments	7,274
Forest Revenue	1,721	Education	5,355
Interest	249	Medical Departments, Hospitals, &c	6,854
Miscellaneous	3,734	Police and Prisons	80,560
		Pensions	2,283
		Charges on account of Public Debt	153
		Miscellaneous	5,365
TOTAL	215,268	TOTAL	135,388
Parliamentary Grant-in-aid	32,000	Annual Payment to Turkey (a)	92,800
TOTAL	247,268	Total	228,188

⁽a) In addition, a payment in kind of 4,166,220 okes of salt is made annually.

No. 6.—Number and Tonnage of British and Foreign Vessels Entered and Cleared in each of the Years ended 31st December 1898, 1899, and 1900.

				ENTE	ERED.			CLEARED.							
YEA	2 8.	Вви	rish.	FOREIGN.		Total.		British.		FOREIGN.		TOTAL.			
		Vessels.	Tons.	Vessels.	Vessels. Tons.		Tons.	Vessels.	Tons.	Vessels.	Tons.	Vessels.	Tons.		
1898		148	92,448	1,063	185,158	1,211	277,606	151	95,609	1,068	186,402	1,219	282,011		
1899		106	77,527	1,043	180,927	,	258,454	106	77,527	1,038	182,519	i '	260,046		
1900	•••	72	51,126	1,234	203,972	1,306	255,098	71	50, 22 8	1,244	204,500	1,315	254,728		

⁽a) Exclusive of Parliamentary Grants-in-aid, amounting to £33,000 in 1898-9, £13,000 in 1899-1900, and £32,000 in 1900-1.

(b) Exclusive of the annual payment to Turkey, amounting to £92,800, and of an annual payment in kind of 4,166,220 okes of salt, in each of the above years.

722 . CYPRUS.

No. 7.—Number and Tonnage of Sailing and Steam Vessels of each Nation Entered and Cleared during the Year ended 31st December 1900.

			ENTI	ered.			CLEARED.							
NATIONALITY OF VESSELS.	SAIL	Sailing.		AW.	TOTAL.		Sailing.		STEAM.		TOTAL.			
	Vessels.	Tons.	Vessels.	Tons.	Vessels.	Tons.	Vessels.	Tons.	Vessels.	Tons.	Vessels.	Tons.		
British	188 - 9 2 89 829	5,462 	72 	51,126 65,139 11,458 47,594 756 808 4,482	72 188 33 17 53 107 831	51,126 5,462 65,139 14,652 47,926 13,402 52,909 4,482	226 -10 2 77 814	8,724 	71 33 8 51 18 2	50,228 	71 226 33 18 53 95 816 3	50,228 8,724 65,139 15,063 47,926 13,761 51,241 2,646		
Total	1,117	78,735	189	181,863	1,306	255,098	1,129	76,099	186	178,629	1,315	254,728		

No 8.—Number and Tonnage of British and Foreign Vessels Entered and Cleared from and to Each Country, with Cargoes and in Ballast, during the Year ended 31st December 1900.

		With C	ARGOES.			In Ba	LLAST.		WITH C	ARGOES	and in B	ALLAST.
COUNTRIES FROM AND TO WHICH ENTERED AND CLEARED.	BRIT	18н.	Fori	EIGN.	Brit	изн.	Fort	EIGN.	Brit	ISH.	For	EIGN.
AND CLEARED.	Vessels.	Tons.	Vessels.	Tons.	Vessels,	Tons.	Vessels.	Tons.	Vessels.	Tons.	Vessels.	Tons.
						ENTI	ERED.					
United Kingdom British Possessions Russia France Italy Groece Turkey Cother Foreign Countries TOTALS OF BRITISH AND OF FOREIGN.	7 1 3 40 13 64	8,220 2,556 — 2,928 23,436 6,623 — 43,763	1 36 1 44 475 170 3	350 65,847 493 32,748 23,615 29,446 374	1 2 2 2 2 8	1,938 1,013 — — 1,927 1,330 1,155 —	2 3 17 202 280 —	680 965 158 9,314 89,982	8 2	10,158 3,569 4,855 24,766 7,778 51,126	1 38 4 61 677 450 3	350 66,527 1,458 32,906 32,929 69,428 374 203,972
TOTAL { Vessels Tons		196	794 5,636			58,	512 462				1,806 5,098	
						CLEA	RED.					
United Kingdom British Possessions Russia France Italy Greece Turkey Egypt Other Foreign Countries	13 1 - - - - 43 12	16,080 1,988 — — 26,812 4,384	2 2 7 7 45 499 339 7	1,412 456 72,953 2,520 28,898 21,746 41,951 1,911		1,064	7 - 16 259 -	2,503 2,503 324 27,984 1,842	13 1 - - - - - - - - 12 -	16,030 1,938 — — 27,876 4,384	2 7 57 7 61 758 339 11	1,412 456 2,503 72,953 2,520 29,222 49,730 41,951 3,753
OF BRITISH AND OF FOREIGN.	69	.49,164	958	171,847	2	1,064	286	32,653	71	50,228	1,244	204,500
TOTAL Vessels Tons			,027 1,011		288 33,717				1,315 254,728			

No. 9.—Number and Tonnage of Vessels Entered and Cleared at Each Port, with Cargoes and in Ballast, during the Year ended 31st December 1900.

				ENTE	RED.			OLEARED.							
Ports.		With C	ARGOES.	In Ba	LLAST.	To	ral.	With C	ARGOES.	In Ba	LLAST.	TOTAL.			
		Vessels.	Tons.	Vessels.	Tons.	Vessels.	Tons.	Vessels.	Tons.	Vessels.	Tons.	Vessels.	Tons.		
Larnaca		379	133,820	388	49,622	767	183,442	321	143,376	165	29,490	486	172.866		
Limassol		150	64,339	23	5,750	173	60,089	247	46,338	26	2,530	273	48,868		
Famagusta (inc ing Carpass)	ing- {	89	3,171	85	1,999	174	5,170	229	7,458	48	1,029	277	8,487		
Kyrenia	···	89	3,110	3	300	92	3,410	73	3,931	31	437	104	4,368		
Papho	•••	60	1,630	6	477	66	2,107	104	18,060	12	81	116	18,141		
Lefka	•••	27	566	7	314	34	880	53	1,848	6	150	59	1,998		
TOTAL	•••	794	196,636	512	58,462	1,306	255,098	1,027	221,011	288	33,717	1,315	254,728		

No. 10.—Total Value of Imports and Exports of Merchandise and of Bullion and Specie in each of the Years ended 31st December 1898, 1899, and 1900.

						7	COTAL IMPORTS		7	TOTAL EXPORTS	•
		YEAR	в.			Merchandise.	Bullion and Specie.	TOTAL.	Merchandise.	Bullion and Specie.	TOTAL.
1898			•••			£ 288,206	£ 58,448	£ 346,654	& 343,687	£ 29,378	£ 373,065
1899	•••	•••		•••	•••	289,768	27,993	317,761	264,851	43,398	308,249
1900	•••	,	•••	•••	•••	289,696	82,896	372,592	338,371	35,071	373,442

No. 11.—TOTAL VALUE of IMPORTS and EXPORTS (including BULLION and SPECIE) from and to EACH COUNTRY, distinguishing the EXPORTS of DOMESTIC and OTHER PRODUCE, during the Year ended 31st December 1900.

							i I			EXPORTS.	
	(Count	RIES.				, , , ,	Imports.	Produce of Cyprus.	Produce of other Countries.	TOTAL.
United Kingdom	•••					•••		£ 83,040	£ 77,927	£ 982	# 78,909
British Possession							1		0.004		0.004
Cape Colony	•••	•••	•••	•••	•••	•••	•••		2,004		2,004
India Other	•••	•••	•••	•••	•••	•••	•••	3,037	423		423
Other	•••	•••	•••	•••	•••	•••	•••	506	589	3	592
		Ton	ral E	BRITISE	Poss	ession	6	3,543	3,016	3	3,019
Russia	•••	•••		•••		•••		5,239	748	75	823
Germany	• • •	•••	•••	•••	•••	•••		7,335	354	22	376
Belgium	•••	•••	•••	•••	•••	•••		3,675	49	-	49
France	•••	•••	•••	•••	•••	•••		20,419	54,097	1,339	55,436
taly	•••	•••	•••		•••	•••		7,179	10,434	38	10,472
Austria-Hungary	•••	•••		•••	•••	•••		43,184	19,954	154	20,103
reece	•••	•••	•••	•••	•••	•••		21,128	5,225	327	5,552
Roumania	•••	•••	•••	100	•••	•••		401	4,444		4,444
urkey	•••	•••	•••	•••	•••	•••		123,083	39,823	18,387	58,210
Egypt	•••	•••	•••	•••	•••	•••		51,299	110,620	22,072	132,692
nited States	•••	•••	•••	•••	•••	•••		311	2,090	75	2,165
Sea (Ships' prov	isions,	&c.) "	•••	•••	•••	•••			190	387	577
ther Foreign Co	ıntries	`	••	•••	•••	•••		2,756	582	28	610
		Тот	AL	•••	•••			372,592	329,553	43,889	373,442

No. 12.—QUANTITIES and VALUE of PRINCIPAL ARTICLES (including BULLION and SPECIE) IMPORTED from VARIOUS COUNTRIES during the Year ended 31st December 1900.

ARTICLES, AND COUNTRIES WHENCE IMPORTED.	Quantities.	Value.	ARTICLES, AND COUNTRIES WHENCE IMPORTED.	Quantities.	Value.
Geer, Ale, and other Malt Liquors: In Barrels: United Kingdom Austria-Hungary Egypt Total	Gallons. 5,210 120 6,071	460 13 509 982	Cotton—cont. Piece Goods: United Kingdom Italy Austria-Hungary Turkey Other Foreign Countries	-	£ 16,252 1,562 1,879 4,671 971
			Total	-	25,335
In Bottles: United Kingdom Austria-Hungary Other Foreign Countries Total	Dozens. 1,722 1,058 515	501 273 128 902	Earthen, China, and Glass Ware (see also "Bricks and Tiles"): United Kingdom Germany Belgium	=	525 702 903
Books: United Kingdom Greece Turkey		349 774 304	France		655 1,647 890 432
Other Foreign Countries Total		1,532			:
Bricks and Tiles: France Egypt		1,397	Fish, Dried and Pickled: United Kingdom Italy Greece Turkey Egypt	Cwts. 1,686 523 511 170 218	1,726 500 590 297 284
Total	_	1,425	Total	3,108	3,397
Butter and Butter substitutes: United Kingdom Austria-Hungary Turkey Egypt Other Foreign Countries Total	Cwts. 76 168 1,787 301 24	477 414 5,737 830 101 7,559	Flourand Meal (Wheaten): Russia France Turkey Other Countries Total	Cwts. 4,421 3,972 6,547 844 15,784	798 1,867 3,165 399 6,219
Cigarette Paper : Austria-Hungary Other Countries Total		1,200 187	Furniture (a): United Kingdom Belgium Austria-Hungary Turkey Other Countries	· =	264 289 514 568 818
			Total	-	2,453
Coal: United Kingdom Greece Turkey Egypt	618 25 699	870 1,265 51 1,460	Grain and Pulse: Rico: Greece Turkey Egypt Other Countries		446 2,074 3,046 506
		-	Total	12,818	6,072
Coffee, Raw: France	2,063 121 139	298 4,904 232 364 102	Other: Austria-Hungary Turkey Egypt Other Countries Total	=	906 5,114 826 348 7,194
Total	2,484	5,900	Haberdashery and Milli-		-
73 / (/ /	Okes. 157,947 11,804	14,609 972	Haberdashery and mini- nery: United Kingdom Austria-Hungary Turkey Other Foreign Countries.	=	2,05 1,46 1,45 1,16
Total	169,751	15,581	Total		6,130

⁽a) Inclusive of furniture for places of public worship.

QUANTITIES and VALUE of PRINCIPAL ARTICLES (including BULLION and SPECIE) IMPORTED from VARIOUS COUNTRIES during the Year ended 31st December 1900—continued.

ARTICLES, AND COUNTRIES WHENCE IMPORTED.	Quantities.	Value.	ARTICLES, AND COUNTRIES WHENCE IMPORTED.	Quantities.	Value.
lardware and Cutlery		£	Nails, Iron : All Countries	Cwts.	£
(see also "Nails"): United Kingdom	_	540	All Countries	891	700
Germany Austria-Hungary	- !	1,263			
Austria-Hungary	_ i	343 249	Oil:		
Turkey Other Foreign Countries	= ;	191	Olire: Greece	Cwts. 2,567	4,523
Į.		2 700	Turkey	4.083	6,993
Total	_	2,586	Other Foreign Countries	554	1,035
	*************		Total	7,204	12,551
Hides and Skins:	.	505			
Egypt	_	126	Petroleum:	C-11	
Other Countries		218	Russia	Galions. 102,235	3,675
Total		849	Turkey	68,992	2,413
			Egypt	173,926	6,130
			Total	345,153	12,218
ndigo:	Okes.				
United Kingdom	716	526	Other:	I	
Germany Italy	241 566	169 409	United Kingdom	· -	266
Austria-Hungary	2,375	1.783	Foreign Countries		72
Other Foreign Countries	92	59	Total		338
Total	3,990	2,946	-		
	· i		Provisions (including	ľ	
ron and Steel Manu-			Tinned Meat):		
factures (see also "Ma-	i		United Kingdom	=	2,759 460
factures (see also "Machinery," "Nails," and "Hardware, &c."):			Turkey	= 1	381
United Kingdom	_	2,319	Egypt	-	149 264
Germany	-	696	Other Countries		
France Austria-Hungary	_	776 208	Total	-	4,013
Other Foreign Countries	- 1	459			
Total		4,458			
			Sacks: United Kingdom	.Vo. 49,321	1,845
ron and Steel, Un-	′		India	110,750	2,811
wrought:	Cwts.		Egypt Other Foreign Countries	21,104 11,926	581 251
United Kingdom	628 2,608	337 1,755	<u>}</u>		
Belgium	1,150	581	Total	193,101	5,488
Other Foreign Countries	946	591			
Total	5,832	3,264	Silk Manufactures:	}	
			United Kingdom	= 1	514 821
			Austria-Hungary	=	1,006
eather: Sole Leather:	Cwts.		Turkey	<u> </u>	960 25 0
France	389				
Italy Turkey	317 442	1,828 1,841	Total	-	3,551
Egypt	211	924			
Other Foreign Countries	114	513	Soap:	Civts.	
Total	1,473	7,866	Greece	1,074	1,127
			Turkey Other Countries	3,284 426	4,377 598
All other kinds:					
United Kingdom	_ '	2,142 2,931	Total	4,784	6,102
Turkey	_ '	1,706			THE PERSON
Other Foreign Countries		964	Spirits of all kinds :	Gallons.	
Total	_ '	7,743	All Countries	1,039	561
fachinany (includes			-[[
fachinery (including parts):			Stationery and Paper(a)	1	
United Kingdom	_	2,264	(except Cigarette Paper):	!	200
France	_	469 442	United Kingdom France	_ :	293 384
Turkey	_	470	Austria-Hungary	- 1	1,610
Egypt Other Foreign Countries	_	614 314	Turkey Other Foreign Countries	_	407 356
Tonor Potoign Countries		717	-		3,050
Total		4,603	Total		

⁽a) Inclusive of playing cards and all paper goods.

QUANTITIES and VALUE of PRINCIPAL ARTICLES (including Bullion and Specie) Imported from Various Countries during the Year ended 31st December 1900—continued.

ARTICLES, AND COUNTRIES WHENCE IMPORTED.	Quantities.	Value.	ARTICLES, AND COUNTRIES WHENCE IMPORTED.	Quantities.	Value.
Stores: Government and Military: United Kingdom Other Countries		£ 11,571 991	Wood and Timber: Planks, Hoards, Logs, &c.: Russia	_	£ 519 1,803 9,820
Total	-	12,562	Other Countries		415
Sugar : Refined : Austria-Hungary Other Countries	Cwts. 18,303 749	12,374 481	Total Woollen Manufactures: United Kingdom		12,557
Total	19,052	12,855	Germany France Austria-Hungary Greece	=	1,996 1,058 2,361 2,425
Tea: All Countries	Okes. 3,935	562	Turkey Other Countries Total		2,480 1,501 17,070
Tobacco: Unmanufactured (i.: luding "Tumbeki"): Greece Turkey Egypt Other Foreign Countries	Okes. 42,488 68,306 86,510 1,982	3,968 7,221 3,845 151	Bullion and Specie: Bullion: Silver: United Kingdom Foreign Countries Total	Okes. 24 9	131 47 • 178
Total	199,286	15,185	Specie: United Kingdom		4,768
Manufactured (including Cigars and Snuff): All Countries		205	Turkey Egypt Other Foreign Countries	=	49,144 27,088 1,718
Wine: All Countries	Gallons. 830	365	Total TOTAL VALUE OF PRIN- GIPAL AND OTHER ARTICLES IMPORTED	£ 372,	8 2 ,718

Note.—An oke = 2.8 lbs. (avoirdupois).

No. 13.—QUANTITIES and VALUE of PRINCIPAL ARTICLES of DOMESTIC PRODUCE (including Bullion) Exported to Various Countries during the Year ended 31st December 1900.

ARTICLES, AND COUNTRIES TO WHICH EXPORTED.	Quantities.	Value,	ARTICLES, AND COUNTRIES TO WHICH EXPORTED.	Quantities,	Value.
Aniseed: France Turkey Egypt Other Foreign Countries	Cwts. 57 821 802 90	£ 50 744 741 81	Cotton, Raw: France Austria-Hungary Other Foreign Countries Total	(wts. 1,457 1,629 289	£ 2,663 3,210 511 6,384
Total	1,770	1,616	Fruit:		0,004
Carobs: United Kingdom France Italy Egypt Other Countries	Tons. 15,755 9,811 633 5,255 191	43,397 26,623 1,943 15,498 549	Raisins: United Kingdom Austria-Hungary Roumania Turkey Egypt Other Countries	Cwt*. 1,511 20,346 6,683 10,647 2,618 1,147	536 7,252 2,880 3,766 899 388
Total	31,645	88,010			
Cheese: Turkey Egypt Other Foreign Countries	Cwts. 2,167 1,445 16	2,678 2,401 29	All other: Russia Austria-Hungary Roumania Turkey Egypt Other Countries	=	596 2,272 1,281 875 8,558 689
Total	3,628	5,108	Total		14,271

QUANTITIES and VALUE of PRINCIPAL ARTICLES of DOMESTIC PRODUCE (including BULLION) EXPORTED to VARIOUS COUNTRIES during the Year ended 31st December 1900—continued.

ARTICLES, AND COUNTRIES TO WHICH EXPORTED.	Quantities.	Value.	ARTICLES, AND COUNTRIES TO WHICH EXPORTED.	Quantities.	Value.
Grain: Barley: United Kingdom Turkey Egypt Other Countries	Kilės. 135,826 53,766 582,074 813	£ 11,406 3,883 42,738 67	Live Stock—cont. Sheep: Egypt Other Countries Total	No. 3,405 39	£ 1,544 15
Total	772,479	58,094	_		
Oats: France Italy Austria-Hungary Other Countries	Kilės. 45,636 14,860 5,355 9,513	2,565 852 288 475	Silk Cocoons: France Italy Austria-Hungary Turkey Total	Okes. 27,995 12,268 204 2,505 42,972	11,255 5,668 85 1,000
Wheat: Malta France Greece Other Foreign Countries Total	Kilės. 118,251 9,438 7,698 8,033	16,708 1,570 1,228 1,221 20,727	Spirits of all kinds: United Kingdom Turkey Egypt Other Foreign Countries Total	Gallons. 3,771 101,889 9,941 1,316	499 5,275 587 133
Gypsum ; Egypt Other Countries Total	Tons. 5,121 163 5,287	2,578 83 2,661	Sponge: Greece Turkey Total	Okes. 2,044 1.362 3,406	2.724 1,769 4,493
Hides and Skins: United Kingdom	Cwts. 238 73 946 364 8	1,143 605 5,345 2,078 45	Vegetables: Turkey Egypt Other Countries Total	Cwts. 14,550 17,195 67	1,382 2,329 15 3,726
Total Linseed: United Kingdom France Egypt Other Foreign Countries	Cuts. 3,411 386 649 46	9,216 1,743 269 387 21 2,420	Wine: Commanderia: Italy Austrin-Hungary Turkey Egypt Other Countries	Gallons. 23,982 19,389 4,999 6,800 1,956	1,061 877 289 327 181 2,735
Live Stock : Donkeys : Turkey Other Countries Total	.Vo. 1,836 38	3,194 133 3,627	Other: United Kingdom Turkey Egypt Other Countries	Gailons. 38,984 401,802 1,021,745 8,562	7,104 7,143 18,729 167
Mules: Cape of Good Hope Turkey Egypt	No. 128 207 341	2,000 821 5,022 7,848	Wool: France Other Foreign Countries	1,471,043 Cio/s. 1,275 42	27,143 6,701 52
Oxen:	.Vo. 767	1,537	Total	1,317	6,753
Other Foreign Countries Total	781	4,587	TOTAL VALUE OF PRIN- CIPAL AND OTHER ARTICLES OF DOMESTIC PRODUCE EXPORTED	6320,	11 3

 Λote —The kilé = a bushel. The oke = 2.8 lbs. (avoirdupois)

No. 14.—RATES and AMOUNT of CUSTOMS DUTIES LEVIED upon PRINCIPAL DUTIABLE ARTICLES IMPORTED during the Year ended 31st December 1900.

P	RINCIPAL, 1	DUTIAI	BLE A	RTICLE	2 8.	RATES OF DUTY LEVIED DURING THE YEAR 1900. (a)	AMOUNT RECEIVED
	ในอก	RT DU	24141				
Ammunition:	IMPO) II D C	III.			1	£
		•••	•••	•••	per Oke	82.	11
~1 ·	•••	•••	•••	•••	,.	10 3d 1 d .	275
Cartridges, Perc	 ussion Caps	 s. &o.	•••	•••	ad ral.	20%	
	•	•					∦′
Beer: In Wood					per Gall.	2d.	
		•••	•••	•••	per Doz. Qts.	6 d.	177
				•••		j.	,
Butter and Butter	substitute	·	•••	•••	per Oke	1 3 d. (b)	555
Coffee, Raw			•••	•••	per 100 Okes	16s.	795
· · · · · · · · · · · · · · · · · · ·					•		
Cotton Yarns and Single, unbleach		to 94			per 100 Okes	11s. to 12s. 9\d.	1
" bleached	l	•••	•••	•••	per 100 Okes	16s.	
Twisted, unblead	c hed and bl	leached	•••	•••		15s. to 18s. 6d.	1,146
Dyed Other		•••		•••	ad val.	16s. to 18s. oa.	1
omer		•••	•••	•••	«a ca:.	10 /0	∥ 1
Cotton Piece Good Grey or unblead linings, drills American be	ched (Kass T. cloth	hezi'	Tohare	haflin	and	13s. $1\frac{1}{3}d$.	
White or blead	hed (Kass	arli).	cotton	sheet	per 100 Okes ings, rican	100. 134.	H
drills, T. clot	hs, domesti	cs—kn	own as	Amer	rican		
Dezi, i charsha	uuq bezi	•••	•••	•••		16s. 103d.	
Shirtings and finished with	Madapolam stiffening r	is, nig natorio	ј Піу о	ressea	ana	14s. 9\d.	2,827
Shirtings and M	Indapolams	not d	ressed	or fini	shed	120.040.	1 :
with stiffeni	no materis	al. or	but s	lichtly	••		li I
		,	~	TIE TIOL	y so	1	11 1
dressed		***				1l. 1s.	
dressed Muslins, known	as Kaba Tu	lbent, T	 Fanjib	and To	enzif	11. 6a. 8d:	
dressed Muslins, known All other menui	as Kaba Tu actures of o	lbent, T	 Fanjib	and To			
dressed Muslins, known All other manuf	as Kaba Tu actures of o	lbent, 7 cotton	Fanjib	and To	enzif ad rat.	11. 6s. 8d;· 10°/ ₀	
dressed Muslins, known All other menus Earthen and Glass Glass; Window Bottles	as Kaba Tu actures of c Wares :	lbent, 7 cotton	ranjib	and To		11. 6s. 8d; 10°/ ₀ 10°/ ₀ 1s. 5½d, to 2s., according to size.	
dressed Muslins, known All other menus Earthen and Glass Glass; Window ,, Bottles ,, Demijohn	as Kaba Tu actures of c	lbent, 7 cotton	r case	and To	enzif ad eat. ceding 40 Okes net per 100 per 20 Okes	11. 6s. 8d; 10°/ ₀ 10°/ ₀ 1s. 5½d, to 2s., according to size.	544
dressed Muslins, known All other menus Earthen and Glass Glass; Window Bottles	as Kaba Tu actures of c	lbent, 7 cotton	r case	and To	enzif ad rat ad rat. ceding 40 Okes net per 100 per 20 Okes	11, 6a, 8d;- 10°/ ₀	544
dressed Muslins, known Auslins, known Hearthen and Glass Glass; Window , Bottles , Demijohn Other (except B	as Kaba Tu actures of c Wares : s rioks and T	lbent, Tootton pe	r case	and To	enzif ad rat. ceding 40 Okes net per 100 per 20 Okes ad rat.	11. 6s. 8d; 10°/ ₀ 10°/ ₀ 1s. 5½d, to 2s., according to size.	544 - 249
dressed Muslins, known All other menuf Earthen and Glass Glass, Window Bottles Dentiles The Dentiles State of the Coopet B State of the Coopet B	as Kaba Tu actures of c Wares : s rioks and T	lbent, Tootton pe	r case	and To	enzif ad eat. ceding 40 Okes net per 100 per 20 Okes	11. 6s. 8s.: 10°/°. 1s. 51d. to 2s., according to size. 175d. 10°/°.)
dressed Muslins, known All other menuf Carthen and Glass; Window , Bottles , Demijohn Other (except B Fish, Dried and Pi Grain:	as Kaba Tu actures of c Wares : s rioks and T	lbent, Tootton pe	r case	and To	enzif ad rat ad rat. ceding 40 Okes net per 100 per 20 Okes ad rat. per 100 Okes	11. 6s. 8d: 10°/ _o 1s. 51d. to 2s., according to size. 175d. 10°/ _o 4s.	249
dressed Muslins, known All other menuf Carthen and Glass; Window , Bottles , Demijohn Other (except B Fish, Dried and Pi	as Kaba Tu actures of c Wares : s rioks and T	lbent, Tootton pe	r case	and To	enzif ad rat. ceding 40 Okes net per 100 per 20 Okes ad rat.	11. 6s. 8s.: 10°/°. 1s. 51d. to 2s., according to size. 175d. 10°/°.)
dressed Muslins, known All other menuf Carthen and Glass Glass, Window Bottles Dottles To Demijohn Other (except B Fish, Dried and Pi Frain: Rice	as Kaba Tu actures of c Wares : 	lbent, Tootton pe	r case	and To	enzif ad rat ad rat. ceding 40 Okes net per 100 per 20 Okes ad rat. per 100 Okes	11. 6s. 8d.: 10°/. 1s. 51d. to 2s., according to size. 175d. 10°/. 4s.	249
dressed Muslins, known All other menus Carthen and Glass Glass; Window , Bottles , Demijohn Other (except B Fish, Dried and Pi Frain: Rice Rich and	as Kaba Tu actures of o Wares:	pe	r case	and To	eenzif ad rat. ad rat. eeding 40 Okes net per 100 Okes ad rat. per 100 Okes per Ton ad cat.	11. 6s. 8d.: 10°/o 1s. 51d. to 2s., according to size. 17d.: 10°/o 4s.	249 545
dressed Muslins, known All other menus Carthen and Glass Glass; Window , Bottles , Demijohn Other (except B Fish, Dried and Pi Frain: Rice Rich and	as Kaba Tu actures of a Wares: s rioks and T okled Millinery and Manufac	pe	r case	and To	enzif ad rat. eeding 40 Okes net per 100 per 20 Okes ad rat. per 100 Okes per 100 Okes per 100 Okes	11. 6s. 8d.: 10°/o 1s. 51d. to 2s., according to size. 17d.: 10°/o 4s.	249 545
dressed Muslins, known All other menus Earthen and Glass Glass; Window , Bottles , Demijohn Other (except B Fish, Dried and Pi Frain: Rice Raberdashery and ron and Steel, a and Cutlery (c) Iron Bars, Ro	as Kaba Tu actures of c Wares:	pe	r case	and To	eeding 40 Okes net per 100 per 20 Okes ad ral. per 100 Okes per Ton ad ral. uding Hardware	11. 6s. 8s.: 10°/°. 1s. 5\forall d. to 2s., according to size. 1\forall d'. 10°/°. 4s. 17s. 10°/°.	249 545
dressed Muslins, known All other menuf Earthen and Glass Glass; Window Bottles Definition Other (except B Fish, Dried and Pi Frain: Rice Inberdashery and ron and Steel, as and Cutlery (c) Iron Bars, Ross Nails	as Kaba Tu actures of a Wares: s rioks and T okled Millinery and Manufac ids, &o	pe	r case : thereo	and To	eeding 40 Okes net per 100 per 20 Okes ad ral. per 100 Okes per Ton ad ral, uding Hardware per Ton per Ton per Ton per Ton per Ton	11. 6s. 8s.: 10°/°. 1s. 51d. to 2s., according to size. 17d.: 10°/°. 4s. 17s. 10°/°.	249 545
dressed Muslins, known All other menus Earthen and Glass Glass; Window , Bottles , Demijohn Other (except B Fish, Dried and Pi Frain: Rice Raberdashery and ron and Steel, a and Cutlery (c) Iron Bars, Ro	as Kaba Tu actures of a Wares: s rioks and T okled Millinery and Manufac ids, &o	pe	r case: thereo	and To	eeding 40 Okes net per 100 per 20 Okes ad ral. per 100 Okes per Ton ad ral. uding Hardware	11. 6s. 8s.: 10°/°. 1s.: 5\forall d. to 2s., according to size. 1\forall d'. 10°/°. 4s.: 17s.: 10°/°. 18s.: 6d.: 2s.: 2\forall d'. Wrought, 2s.: 2\forall d'.;	249 545
dressed Muslins, known All other menuf Earthen and Glass Glass; Window Bottles Denijohn Other (except B Fish, Dried and Pi Frain: Rice Inberdashery and ron and Steel, as and Cutlery (c) Iron Bars, Rails Nails Piping Steel	as Kaba Tu actures of a Wares: s rioks and T okled Millinery and Manufac ids, &o	pe	r case : thereo	and To	eeding 40 Okes net per 100 per 20 Okes ad ral. per 100 Okes per Ton ad ral. uding Hardware per Ton per Ton per Ton per 100 Okes	11. 6s. 8s.: 10°/°. 1s. 5\frac{1}{3}d. to 2s., according to size. 1\frac{1}{3}d. 10°/°. 4s. 17s. 10°/°. 13s. 6d. 2s. 2\frac{1}{3}d. Wrought, 2s. 2\frac{2}{3}d.; Cast, 1s. 9\frac{1}{3}d. 3s. 1\frac{1}{3}d.	249 545 615
dressed Muslins, known All other menuf Earthen and Glass Glass, Window Bottles Denijohn Other (except B Fish, Dried and Pi Frain: Rice Inberdashery and ron and Steel, a and Cutlery (c) Iron Bars, Ro Nails Piping Steel	as Kaba Tu actures of c Wares:	pe	r case :	and To	eeding 40 Okes net per 100 Okes per 100 Okes per Ton ud rat. uding Hardware per Ton per Ton okes per Ton okes per Ton okes per Ton per Ton per Ton per Ton	11. 6s. 8s.: 10°/°. 1s. 5\frac{1}{3}d. to 2s., according to size. 1\frac{1}{3}d. 10°/°. 4s. 17s. 10°/°. 13s. 6d. 2s. 2\frac{1}{3}d. Wrought, 2s. 2\frac{2}{3}d.; Cast, 1s. 9\frac{1}{3}d. 3s. 1\frac{1}{3}d.	249 545 615
dressed Muslins, known All other menus Earthen and Glass Glass, Window Bottles Demijohn Other (except B Fish, Dried and Pi Frain: Rice Laberdashery and ron and Steel, as and Cutlery (c) Iron Bars, Ro Nails Piping Steel Other	as Kaba Tu actures of c Wares:	ribent, 7 cotton per	r case :	and To	enzif ad rat. ceding 40 Okes net per 100 Okes ad rat. per 100 Okes ad rat. per 100 Okes ad rat. uding Hardware per Ton per Ton per Ton per Ton per Ton per do Okes per do Okes " ad rat.	11. 6s. 8d: 10°/o 1s. 1s. 1s. 1c/o 10°/o 4s. 17s. 10°/o 18s. 6d. 2s. 2\$d. Wrought, 2s. 2\$d.; Cast, 1s. 9\$d. 3s. 1\$d. 10°/o	249 545 615
dressed Muslins, known All other menus Carthen and Glass Glass, Window Bottles Demijohn Other (except B Grain: Rice Inberdashery and ron and Steel, as and Cutlery (c) Iron Bars, Ro Nails Piping Steel Other	as Kaba Tu actures of c Wares:	ribent, 7 cotton per	r case :	and To	eeding 40 Okes net per 100 per 20 Okes ad ral. per 100 Okes per Ton ad ral. uding Hardware per Ton per Ton per Ton per 100 Okes	11. 6s. 8s.: 10°/°. 1s. 1s. 1t√d. 1t√d. 10°/°. 4s. 17s. 10°/°. 18s. 6d. 2s. 24d. Wrought, 2s. 24d.; Cast, 1s. 94d. 3s. 13d. 10°/°. 10°/°. 10°/°. Solve Leather,	249 545 615
dressed Muslins, known All other menuf Earthen and Glass Glass, Window "Bottles" Demijohn Other (except B Fish, Dried and Pi Frain: Rice Inberdashery and ron and Steel, as and Cutlery (c) Iron Bars, Ro "Nails "Piping Steel Other eather, wrought Dils:	as Kaba Tu actures of c Wares:	lbent, 7 per Nilos)	roase : thereo	and To	eeding 40 Okes net per 100 per 20 Okes ad ral. per 100 Okes per Ton ud ral. uding Hardware per Ton per 100 Okes per do Okes per do Okes per do Okes per do Okes ger do Okes ger do Okes ger do Okes ger do Okes ger do Okes	11. 6s. 8d: 10°/o 1s. 1s. 1s. 1c/o 10°/o 4s. 17s. 10°/o 18s. 6d. 2s. 2\$d. Wrought, 2s. 2\$d.; Cast, 1s. 9\$d. 3s. 1\$d. 10°/o	249 545 615
dressed Muslins, known All other menuf Earthen and Glass Glass, Window "Bottles" "Demijohn Other (except B Fish, Dried and Pi Frain: Rice Inberdashery and ron and Steel, as and Cutlery (c) Iron Bars, Ro "Nails" "Piping Steel Other Leather, wrought Dils: Petroleum (in	as Kaba Tu actures of a Wares:	lbent, 7 per Nilos)	roase : thereo	and To	eeding 40 Okes net per 100 per 20 Okes ad ral. per 100 Okes per Ton ud ral. uding Hardware per Ton per 100 Okes per do Okes per do Okes per do Okes per do Okes ger do Okes ger do Okes ger do Okes ger do Okes ger do Okes	11. 6s. 8s.: 10°/°. 1s. 1s. 1t√d. 1t√d. 10°/°. 4s. 17s. 10°/°. 18s. 6d. 2s. 24d. Wrought, 2s. 24d.; Cast, 1s. 94d. 3s. 13d. 10°/°. 10°/°. 10°/°. Solve Leather,	249 545 615 913
dressed Muslins, known All other menuf Carthen and Glass Glass, Window ", Bottles ", Demijohn Other (except B Fish, Dried and Pi Frain: Rice Inberdashery and ron and Steel, as and Cutlery (c) Iron Bars, R ", Piping Steel Other eather, wrought Dils: Petroleum (in	as Kaba Tu actures of a Wares:	lbent, The coordinate of the c	ranjib roase : thereo	on the second of	enzif ad rat. ceding 40 Okes net per 20 Okes ad rat. per 100 Okes per Ton ad cut. uding Hardware per Tonper 100 Okes per do Okes per Tonper ton Okes per Tonper 100 Okes per Tonper 100 Okes	11. 6s. 8s.: 10°/o 1s. 5\footnote{d}. to 2s., according to size. 1\footnote{d}. 10°/o 4s. 17s. 10°/o 18s. 6d. 2s. 2\footnote{d}. Wrought, 2s. 2\footnote{d}. 3s. 1\footnote{d}. 3s. 1\footnote{d}. 10°/o 10°/o (Sole Leather, 2\footnote{d}. per Oke).	249 545 615
dressed Muslins, known All other menuf Carthen and Glass Glass, Window , Bottles , Dentjohn Other (except B Fish, Dried and Pi Grain: Rice Haberdashery and fron and Steel, a and Cutlery (c) Iron Bars, Ro , Nails , Piping Steel Cother Leather, wrought Dils: Petroleum (in net weight) Petroleum (in net weight) Petroleum (in Olive	as Kaba Tu actures of a Wares:	lbent, The coordinate of the c	ranjib roase : thereo	and To	eeding 40 Okes net per 20 Okes ad ral. per 100 Okes per Ton ad ral. uding Hardware per Ton per Ton ad ral. ver 100 Okes per Ton ad ral. per 100 Okes per Ton	11. 6s. 8s.: 10°/°. 1s. 1s. 1t√d. 1t√d. 10°/°. 4s. 17s. 10°/°. 13s. 6d. 2s. 24d. Wrought, 2s. 23d.; Cast, 1s. 9\fd. 3s. 1\fd. 10°/°. 10°/°. 10°/°. 10°/°. 10°/°. 10°/°. 10°/°. 10°/°. 2½d. per Oke). 1s. 2d. 6s. 23d.	249 545 615 913
dressed Muslins, known All other menuf Carthen and Glass Glass; Window , Bottles , Denijohn Other (except B Fish, Dried and Pi Frain: Rice Haberdashery and ron and Steel, ar and Cutlery (c) Iron Bars, Ro , Nails , Piping Steel Other deather, wrought Dils: Petroleum (in net weight) Petroleum (in of Olive Linseed	as Kaba Tu actures of a Wares: Ticks and T cokled Millinery and Manufactures ds, Ao cases not ther cases,	lbent, T. lbent,	roase : roase : thereo cuit thereo		eeding 40 Okes net per 20 Okes ad ral. per 100 Okes per Ton ad ral. uding Hardware per Ton	11. 6a. 8d: 10°/o 1s. 5\footnote{d}. to 2s., according to size. 1\footnote{d}. 10°/o 4s. 17s. 10°/o 18s. 6d. 2s. 2\footnote{d}. Wrought, 2s. 2\footnote{d}. Cast, 1s. 9\footnote{d}. 3s. 1\footnote{d}. 10°/o 10°/o (Sole Leather, 2\footnote{d}. per Oke). 1s. 2d. 6s. 2\footnote{d}. 4s. 5\footnote{d}.	249 545 615 913 1,\$06
dressed Muslins, known All other menus Carthen and Glass Glass; Window , Bottles , Demijohn Other (except B Cish, Dried and Pi Crain: Rice Inberdashery and ron and Steel, a and Cutlery (c) Iron Bars, Ro , Nails , Piping Steel Other ceather, wrought Dils: Petroleum (in net weight) Petroleum (in net weight) Petroleum (in Olive	as Kaba Tu actures of a Wares:	lbent, 7 lbe	roase :	and To	eeding 40 Okes net per 100 Okes per 100 Okes per 100 Okes per 100 Okes per 100 Okes per 100 Okes per 100 Okes per 100 Okes per 100 Okes per 100 Okes per 100 Okes per 100 Okes per 100 Okes per Case per Gallper 100 Okes	11. 6s. 8s.: 10°/°. 1s. 1s. 1t√d. 1t√d. 10°/°. 4s. 17s. 10°/°. 13s. 6d. 2s. 24d. Wrought, 2s. 23d.; Cast, 1s. 9\fd. 3s. 1\fd. 10°/°. 10°/°. 10°/°. 10°/°. 10°/°. 10°/°. 10°/°. 10°/°. 2½d. per Oke). 1s. 2d. 6s. 23d.	249 545 615 913 1,\$06 2,524 897
dressed Muslins, known All other menuf Carthen and Glass Glass; Window , Bottles , Denijohn Other (except B Fish, Dried and Pi Frain: Rice Haberdashery and ron and Steel, ar and Cutlery (c) Iron Bars, Ro , Nails , Piping Steel Other deather, wrought Dils: Petroleum (in net weight) Petroleum (in of Olive Linseed	as Kaba Tu actures of a Wares: Ticks and Tick	lbent, 7 per	roase : thereo		eeding 40 Okes net per 20 Okes ad ral. per 100 Okes per Ton ad ral. uding Hardware per Ton	11. 6a. 8d: 10°/o 1s. 5\footnote{d}. to 2s., according to size. 1\footnote{d}. 10°/o 4s. 17s. 10°/o 18s. 6d. 2s. 2\footnote{d}. Wrought, 2s. 2\footnote{d}. Cast, 1s. 9\footnote{d}. 3s. 1\footnote{d}. 10°/o 10°/o (Sole Leather, 2\footnote{d}. per Oke). 1s. 2d. 6s. 2\footnote{d}. 4s. 5\footnote{d}.	249 545 615 913 1,\$06 2,524 897
dressed Muslins, known All other menuf Carthen and Glass Glass, Window "Bottles" "Bottles" "Demijohn Other (except B Fish, Dried and Pi Fish,	as Kaba Tu actures of a Wares:	lbent, 7 per	roase : thereo		eeding 40 Okes net per 20 Okes ad ral. per 100 Okes per Ton ad ral. uding Hardware per Ton Okes per Ton Okes per Ton Okes per Ton Okes per Ton Okes per Gall per Gall per Gall per 100 Okes per Gall per ad ral.	11. 6s. 8d: 10°/° 1s. 1s. 1c. 1c. 1c. 1c. 1c. 1c. 1c. 1c. 1c. 1c	249 545 615 913 1,806 2,524 897 8.5 397
dressed Muslins, known All other menus Carthen and Glass Glass, Window , Bottles , Dentijohn Other (except B Cish, Dried and Pi Grain: Rice Haberdashery and rou and Steel, as and Cutlery (c) Iron Bars, Ro , Nails , Piping Steel Other Deather, wrought Dils: Petroleum (in net weight) Petroleum (in of Olive Linseed Other Other	as Kaba Tu actures of a Wares:	lbent, 7 per	roase : thereo		eeding 40 Okes net per 20 Okes ad ral. per 100 Okes per Ton ad cal. uding Hardware per Ton per Ton ad ral. per Ton ad ral. per Ton	11. 6s. 8s.: 10°/°. 1s.: 5\frac{1}{d}. to 2s., according to size. 1\frac{1}{7}\frac{d}{d}. 10°/°. 4s.: 17s.: 10°/°. 13s. 6d.: 2s. 2\frac{2}{d}.; Cast, 1s. 9\frac{1}{d}. 3s. 1\frac{1}{3}\frac{d}{d}. 10°/°. 10°/°. 10°/°. (Sole Leather, 2\frac{1}{d}\frac{d}{d}. per Oke). 1s.: 2d.: 6s. 2\frac{2}{d}\frac{d}{d}. 2t.	249 545 615 913 1,906 2,524 897 85
dressed Muslins, known All other menuf Carthen and Glass Glass, Window "Bottles "Bottles "Demijohn Other (except B Fish, Dried and Pi Fish, Dr	as Kaba Tu actures of a Wares:	lbent, 7 per	roase : thereo		enzif ad rat. eeding 40 Okes net per 20 Okes ad rat. per 100 Okes ad rat. per 100 Okes per Ton ad cat. uding Hardware per Ton per 100 Okes " ad rat. per fall per Case per Gall per 100 Okes " ad rat per Gall per Gall per ad cat per fall p	11. 6s. 8d: 10°/° 1s. 1s. 1c. 1c. 1c. 1c. 1c. 1c. 1c. 1c. 1c. 1c	249 545 615 913 1,806 2,524 897 8.5 397
dressed Muslins, known All other menuf larthen and Glass Glass, Window Bottles Demijohn Other (except B lish, Dried and Pi lish, Dried and Pi lish, Dried and Pi lish, Dried and Pi lish, Dried and Pi lish, Dried and Pi lish, Dried and Pi lish, Dried and Pi lish, Dried and Pi lish, Dried and Pi lish, Dried and Pi lish, Dried and Pi lish, Piping Steel Nails Piping Steel Other Other Linseed Other Provisions, includibilk Manufacture	as Kaba Tu actures of a Wares:	lbent, 7 per	roase : thereo		enzif ad rat. eeding 40 Okes net per 20 Okes ad rat. per 100 Okes ad rat. per 100 Okes per Ton ad cat. uding Hardware per Ton per 100 Okes " ad rat. per fall per Case per Gall per 100 Okes " ad rat per Gall per Gall per ad cat per fall p	11. 6s. 8d: 10°/° 1s. 1s. 1c. 1c. 1c. 1c. 1c. 1c. 1c. 1c. 1c. 1c	249 545 615 913 1,806 2,524 897 8.5 397

Note.—The oke (weight) $\implies 2.8$ lbs.

⁽a) Articles used in the building and fitting up of churches and mosques, and vestments and other articles necessarily exec for religious services, are free of duty.

(b) Fine qualities, in tins, 10% ad val.

(c) Machinery, anchors, and chains (ships') and agricultural implements, free.

RATES and AMOUNT of CUSTOMS DUTIES LEVIED upon PRINCIPAL DUTIABLE ARTICLES IMPORTED during the Year ended 31st December 1900—continued.

PRINCIPAL DUTIABLE	ARTICLES.		RATES OF DUTY LEVIED DURING THE YEAR 1900. (a)	Amount Received.
lmport Duties-	continued.			£
Spirits of all kinds		per Gall.	6s. (b)	345
Sugar: Crushed (common) Other	per	100 Okes	5s. 4d. 5s. 103d.	2,048
Tobacco:				
Unmanufactured Tumbeki (Persian Tobacco)	,,	per Oke "	6d. 1s. 8d.	2,620 2,101
Manufactured: Cigarettes and Snuff Cigars Other		per"100 per Oke	5s. 2s. 6d. 3s.	} 130
Wood and Timber: Planks, Boards, Beams, Logs, &c.		ad ral.	10°/。	1,255
Woollen Manufactures		"	10%	1,707
Total Amount of Import	DUTY RECEIVED	on Princ	PAL AND OTHER ARTICLES	29,286

Note.—The oke (weight) = 2.8 lbs.

No. 15.—RATES of CUSTOMS DUTIES LEVIED upon all DUTIABLE ARTICLES EXPORTED during the Year ended 31st December 1900.

		A	RTICL	čs,		RATES OF DUTY LEVIED. (a) (b)	AMOUNT RECEIVED.				
		Expo	RT DU	TIES.							
Aniseed	•••	•••	•••	•••		per	100 (Okes	3s. 8d.	h	
Carobs: at Ports	of the	Distr	icts of-							11	
Nicosia	•••	•••	•••	•••							:
Larnaca	•••	•••	•••	•••					le. from 11th June 1900		•
Limassol		•••	•••					r1.	IJ		•
Famagusta	•••	•••	•••) per	Cantar o	7 175	L08.	h		
Papho	•••	 ,	•••						103d. " " "		
Kyrenia	•••	• .		•••	,				J	Cannot	be stated.
Cotton		•••				per	100 6	Oke 8	6π, 1 <u>‡</u> d.	!!	
Linseed	•••			•••		•••	,,		28.		
Mavrokoko (Blac	k Seed	l)	•••			•••	,,		9 } d.		
Raisins						•••	,,		1s. 1\fd.		
Silk Cocoons			•••		•••	•••	pe r	Oko	9 d.		
Wound Silk, and						,		,	2s.		
by hand loom	•••	•••	•••	•••	•••	••• }	,	,		11	

⁽a) Royalties of 4d. per ton on gypsum and 6d. per cubic yard on stone quarried on state lands were also collected on the export of these articles.

(b) From August 28th 1899 tithe dues on the above articles were levied only on exportation, in lieu of tithes and export duties previously levied.

House of Commons Parliamentary Papers Online. Copyright (c) 2005 ProQuest Information and Learning Company. All rights reserved.

⁽a) Articles used in the building and fitting up of churches and mosques, and vestments and other articles necessarily used for religious services, are free of duty.

(b) Irrespective of strength.

No. 16.—ESTIMATED NUMBER of LETTERS, &c., DEALT with during the Year ended 31st March 1301.

	LETTERS AND POST CARDS.	Paroles.	NEWSPAPERS AND OTHER ARTICLES.
Internal	No. 319,194 266,366	No. 3,417 4,662	No. 78 ,3 79 177,279
TOTAL	585,560	8,079	255,658

Note.—There were 26 Post Offices open in Cyprus in 1900-1.

No. 17.—Amount of Money Order Transactions during the Year ended 31st March 1901.

	AMOUNT OF MONEY ORDERS.		
	Issued.	Paid.	
p Internal	£ 30,954	£ 30,810	
External (from and to places abroad)	5,681	4;886	
Тотаг	36,585	35,196	

Note.-There were eight Money Order Offices open in Cyprus in 1900-1.

.:No. 18.—QUANTITY of PRODUCE of VARIOUS KINDS raised during the Year ended 31st March 1901.

			'Cı	ROP.					QUANTITY.
Wheat		·		•••	•••	· -	1	Kilés	2,081,466
Barley	•••	•••	•••		•••	•••	•••	,,	2,664,214
Vetches	•••	•••	•••	•••	•••	•••			152;690
Oats	•••	•••	•••	•••	•••			.,	333,549
Cotton (a)	•••	•••	•••		•••	•••	(Okex	387,260
Sesame (a)		•••	•••	•••	•••				167,090
Olives (a)	•••	•••	•••		•••	•••			2,059,330
Wine		•••	•••				tia	llons	Not stated.
Carobs	•••	•••	•••		•••	•••	Can	tars	140,924

Note.—The kil6 = a bushel; the oke = 2.8 lbs. (avoirdupois). The cantar = 44 okes.

(a) The figures given are only approximate.

No. 19.-Number of each kind of Live Stock in the Year ended 31st March 1901.

Horses, Mules, and Donkeys.	Horned Cattle,	SHEEP. (a)	GOATS. (a)	Camels.
No.	No.	No.	No.	No.
62,771	48,610	313,368	262,827	1,596
L	<u> </u>	<u> </u>	 	

⁽a) The number of one year old and upwards counted for tax. It is estimated that 30 % may be added for the number under that age.

731 - 143

No. 20.—AVERAGE PRICES of VARIOUS ARTICLES in the District of NICOSIA during the Year ended 31st March 1901.

		A	BTICL	es.	Average Prices.				
Wheaten Bi Horned Cat Horses Sheep Goats Mules Swine Milk Butter, Fre Cheese, Nat Beef Mutton Fork Rice Coffee Tea Sugar Salt	tle 						per oke per head "" per oke "" per oke "" per oke "" per oke	£ s, d. 0 0 24 6 0 0 7 0 0 0 8 0 0 10 0 12 0 0 0 0 22 0 0 0 0 0 22 0 1 0 0 1 0 0 1 0 0 1 0 0 1 54 0 2 6 0 0 54 0 0 1 1	

Note.—The oke (weight) = 2.8 lbs. (avoirdupois). The oke (liquid measure) = 2.25 pints

No. 21.—RATES of WAGES for VARIOUS DESCRIPTIONS of LABOUR during the Year ended 31st March 1901.

				LABOUR.			RATES OF WAGES.				
Prædial	•••			{ Per	Annum (d Day (b)	i)	2l. to 20l. 4d. to 1s. 4d. In the native houses the domestic servants, chiefly women, are generally clothed, housed, and fed, receiving no wages. In some cases payment is made to male servants, reaching 10l. per annum. In foreign households, servants are usually housed and fed, and are				
Domestic			•••				generally clothed, housed, and fed, receiving no wages. In some cases payment is made to male servants, reaching 10t. per annum. In foreign households, servants are usually housed and fed, and are paid as high, in some cases, as 4t. per month. Men are chiefly employed.				
Trades		•••	•••	••• .	Per Dag	ر ز ا	employed. $2\frac{1}{3}d$. to $4s$.				

(a) The money wages vary according as the labourer receives or not food or food and clothing.(5) The money wages vary according as the labourer is fed or not. Somewhat higher rates were paid during harvest.

No. 22.—ABSTRACT of METEOROLOGICAL OBSERVATIONS taken at NICOSIA (493 feet above sea-level) during the Year 1900.

						TEMPERATURI	FOF THE AIR I		•	
	Mo	NTHS.	,			Absolute Maximum.	Absolute Minimum.	Mean.	MEAN HUMIDITY.	Inches, 2:48 2:54 0:71 0:00 1:29 0:75 0:22 0:00 0:039 1:14 5:14
January February March April May June July August September October November						Deg. Fahr. 68:0 67:0 72:0 78:0 94:0 101:5 105:0 101:8 97:5 93:0 80:0 75:0	Deg. Fahr. 34:0 36:0 32:0 39:0 50:0 54:0 59:0 61:5 52:5 52:5 39:0 40:0	Deg. Fahr. 49.7 52.7 53.9 62.7 71.8 77.1 82.4 82.2 75.9 72.3 60.9 53.1	Per Cent. 85:1 84:7 78:2 64:8 55:2 58:4 58:9 63:3 66:9 69:6 84:5	
	For	THE	YEAR	•••	•••	105.0	32.0	66.2	69.5	14.66