STATISTICAL TABLES

RELATING TO

BRITISH COLONIES, POSSESSIONS,

AND

PROTECTORATES.

PART XXVIII.

1903.

Presented to both Houses of Parliament by Command of His Majesty.



LONDON:
PRINTED FOR HIS MAJESTY'S STATIONERY OFFICE,
By DARLING & SON, Ltd., 34-40, Bacon Street, E.

And to be purchased, either directly or through any Bookseller, from WYMAN AND SONS, LTD., FETTER LANE, E.C., and 32, ABINGDON STREET, WESTMINSTER, S.W.; or OLIVER & BOYD, EDINBURGH; or E. PONSONBY, 116, GRAFTON STREET, DUBLIN.

1905.

[Cd. 2629.] Price 7s.

COLONIAL VOLUME, 1903.

NOTE.—THE PRESENT VOLUME, WHICH RELATES TO THE YEAR 1903, CONTAINS THE DETAILED STATISTICS FOR EACH BRITISH COLONY, POSSESSION, AND PROTECTORATE FOR THAT YEAR. A SUMMARY OF THE MORE RECENT STATISTICS, AND COMPARATIVE INFORMATION EXTENDING OVER A PERIOD OF 15 YEARS WILL BE FOUND IN THE "STATISTICAL ABSTRACT FOR THE SEVERAL BRITISH COLONIES, POSSESSIONS, AND PROTECTORATES," WHICH IS ISSUED AT THE END OF EACH YEAR.

Colony, &c.	Page of	Pages of	COLONY, &c.	Page of	Pages of
,	Contents	Volume.	- Collows, ac.	Content	S. Volume.
ANTIGUA (see under LEEWARD ISLANDS).			MAURITIUS	i v	84-102
AUSTRALIAN COMMONWEALTH (see also under the several States).	vi	275-304	MONTSERRAT (see under LEEWARD ISLANDS).	,	
ванамая	ix	597-607	NATAL (including ZULULAND)	vii	362-394
BARBADOS	ix	658-671	NEGRI SEMBILAN	xi	790-795
BASUTOLAND	vii	427-429	NEWFOUNDLAND	ix	579-596
BECHUANALAND PROTECTORATE.	xii	848	NEW SOUTH WALES NEW ZEALAND	vi vi	130-159 305-340
BERMUDA	x	717-727	NIGERIA, PROTECTORATE OF	xii	849-858
BRITISH CENTRAL AFRICA PROTECTORATE.	xii	836-842	NIGERIA, PROTECTORATE OF	xii	859-861
BRITISH EAST AFRICA PROTECTORATE.	xii	815-823	ORANGE RIVER COLONY	vii	430-433
BRITISH GUIANA	x	740-756	PAHANG	x i	796-800
BRITISH MONDURAS	x	728-739	PENANG (see urder STRAITS SETTLE.		100.000
BRITISH NEW GUINEA	vii	341-344	MENTS).		
BRITISH NORTH BORNEO	xi	801-803	PERAK	xi	776-782
BRITISH SOLOMON ISLANDS PRO-	xi	809	QUEENSLAND	vi	252-274
BRITISH SOUTH AFRICA COM- PANY'S TERRITORY (RHODESIA).	xii	843-847	RHODESIA (BRITISH SOUTH AFRICA COMPANY'S TERRITORY).	xii	843-847
CANADA DOMINION OR	viii	512-578	ST. CHRISTOPHER-NEVIS (see under LEEWARD ISLANDS).		
CAPE OF COOR HORE	vii	395-426	ST. HELENA	viii	452-459
CEVION	iv	62-83	ST. LUCIA	ix	636-646
CYPRUS	xii	862-876	ST. VINCENT	ix	647-657
DOMINICA (see under LEEWARD		002-010	SARAWAK, TERRITORY OF	xi	801-808
Islands).	1		SELANGOR	хi	783-789
FALKLAND ISLANDS	vii	354-361	SEYCHELLES	iv	103-113
FEDERATED MALAY STATES (see under Perak, Selangor, Negri Sembilan, and Pahang).			SIERRA LEONE SINGAPORE (see under STRAITS	viii	486-500
FIJI	vii	345-358	Settlements).		
GAMBIA	viii	501-511	SOMALILAND PROTECTORATE	xii	824-829
GIBRALTAR	xi	757-764	SOUTH AUSTRALIA	Y	187-206
GILBERT AND ELLICE ISLANDS	xii	810	NORTHERN TERRITORY	*	207-212
PROTECTORATES.	viii	472-485	STRAITS SETTLEMENTS	iv	1-61
Chento		672-682	TASMANIA TOBAGO (see under TRINIDAD).	vi	233-251
HONG KONG	- 1	122-129	mm		104 455
JAMAICA	1	618-635	TRIVIDAD and CORAGO	vii, viii	434-451
LABUAN		114-121	TITING ALTONG YOU LAND	x	702-716
LAGOS	j	160-471	TICANDA DROTTOTORADAMO	ix xii	608-617
LEEWARD ISLANDS (VIRGIN		683-701	VICTORYA	ļ	830-835
ISLANDS, ST. CHRISTOPHER-NEVIS, ANTIGUA, MONTSERNAT, and DOMINICA).	-		VIRGIN ISLANDS (see under LEE- WARD ISLANDS).		160-186
MALACCA (see under STRAITS SETTLE- MENTS).			WESTERN AUSTRALIA	v, vi	213-232
MALTA (including Gozo and Comino)	xi 2	765-775	ZANZIBAR PROTECTORATE	xii	811-914
1000 Wt 2946 11/05 D & S 1 21	405				

1000 Wt 2946 11/05 D & S 1 21405

CONTENTS.

					Page.		Pag
STRAITS SETTLEME	NTS:					MAURITIUS—continued.	
AGRICULTURE		•••			12	Debt, Public	86
AREA	•••	•••	•••	•••	1	EDUCATION	85
BIRTHS AND I.			•••	•••	1 1 1	Expenditure	85, 8 89-91
CUSTOMS DUTI	TA	•••	•••	•••	10	IMMIGRATION AND EMIGRATION	84
DEBT, PUBLIO		•••			4	IMPORTS	89-9
EDUCATION	•••	•••	• • •	•••	2	Live Stock	101
EXPENDITURE		•••	•••	•••	3, 4	METEOROLOGY	102
Exports Imports	•••	•••	•••	•••	7-9 7-9	MUNICIPAL FINANCE POPULATION	87 84
MANUFACTORI	 E9. &c.	•••	•••	•••	13	Post Office	99
MUNICIPAL FI					5	" " MONEY ORDERS	99
POPULATION	•••	•••	•••	•••	1	Prices	101
		•••	;;	. :	11	RAILWAYS (GOVERNMENT)	100
31 31 N	oney O r d				12	REVENUE	85, 8 99
PRICES			•••	•••	i ii l	SHIPPING	87, 8
RAILWAYS (Go					12	TELEGRAPHS	99
REVENUE	•••	•••	•••		3, 4	WAGES	101
SAVINGS BANK		•••	•••	•••	10		
Shipping Telegraphs	•••	•••	•••	•••	6, 7 12	1	
WAGES	•••	•••	•••	***	14	SEYCHELLES:	
	•••	•••	•••		• •		
						AGRICULTURE	112
SINGAPORE:				- 1		AREA	103
Exports				- 1	1 ,0 ,,	BIRTHS, DEATHS, AND MARRIAGES CRIME	103 104
Imports	•••	•••	•••		18, 31 18-20	GUSTOMS DUTIES	111
METEOROLOGY	•••	•••	•••		41	Dent, Public	105
Surring	•••	•••	•••		15, 16	EDUCATION	103
•						EXPENDITURE	104
T) T) T T T T T T T T T						EXPORTS	107, 1
PENANG:				- 1		IMPORTS	107, 10
Exports	•••		,	!	44,50	METEOROLOGY	113
IMPORTS		•••			44, 45	POPULATION	103
Meteorology	•••	•••	•••		64	Post Oppice	112
Surring	•••	•••	•••		42,43	MONEY ORDERS	112
				1		Prices	112 104
MALACCA:						SAVINGS BANK	iii
					ı İ	SHIPPING	105, 10
Exports	•••	•••	•••		56, 57, 59	WAGES	113
Imports Meteorology	•••	•••	***	•••	56, 57 61	<u>.</u>	
	•••	•••	•••	:::	55,56	LABUAN:	
	•••	•••	•••		0, 2.0		
Shipping						AREA	114
						COAL PRODUCTION	
							120
EYLON:					Ŗ1	CRIME	114
EXLON :				٠	81 62	CUSTOMS DUTIES	
EYLON:	•••	•••	•••		62 62	Customs Duties Dest, Public Expenditure	114 119 115 114, 1
AGRICULTURE ARRA BIRTHS, DEATH CRIME	 IS, ANI	•••	•••		62 62 63	CUSTOMS DUTIES	114 119 115 114, 1
AGRICULTURE ARRA BIRTHS, DEATI CRIME CUSTOMS DUTI	 18, and 23	MAR	HIAGE	s	62 62 63 79	CUSTOMS DUTIES DERT, PUBLIC EXPENDITURE EXPORTS IMPORTS	114 119 115 114, 11 117, 11
AGRICULTURE ARRA BIRTHS, DEATI CRIME COSTOMS DUTI DERT, PUBLIC	 18, ANI 183	MAR 	HIAGE	s	62 62 63 79 65	CUSTOMS DUTIES	114 119 115 114, 1 117, 1 117
AGRICULTURE ARRA BRITHS, DEATH CRIME CUSTOMS DUTH DEBT, PUBLIC EDUCATION	 IS, ANI ES 	MAR 	RIAGE	s	62 62 63 79 65 63	CUSTOMS DUTIES DERT, PUBLIC	114 119 115 114, 11 117, 11
AGRICULTURE AREA BRITHS, DEATI CRIME CUSTOMS DUTI DERT, PURLIC EDUCATION EXPENDITURE EXPORTS	es, and es 	MAR	RIAGE	s	62 62 63 79 65 63 64 68, 69, 76	CUSTOMS DUTIES DENT, PUBLIC	114, 119 115, 114, 117, 117, 121 117, 121 114, 119 120
AGRICULTURE ARRA BRITHS, DEATI CRIME GUSTOMS DUTI DERT, PUBLIO EDUCATION EXPENDITURE EXPORTS IMMIGRATION	is, and	MAR	RIAGE	s	62 62 63 79 65 63 64 68, 69, 76	CUSTOMS DUTIES DERT, PUBLIC	114 119 115 114, 11 117, 11 117 121 114 119 120 120
AGRICULTURE ARRA BIRTHS, DEATI CHIME COSTOMS DUTI DERT, PUBLIC EDUCATION EXPENDITURE EXPENDE IMMIGRATION IMPORTS	is, and	MAR 	TION	s 	62 62 63 79 65 63 64 68, 69, 76 63 68-70	CUSTOMS DUTIES DERT, PUBLIC	114 119 115 114, 11 117, 11 117 121 114 119 120 120
AGRICULTURE ARRA BRITHS, DEATH CRIME CUSTOMS DUTH DERT, PURLIC EDUCATION EXPENDITURE EXPORTS IMMIGRATION LIVE STOCK	ES AND ES	MAR MIGRA	TION	s s	62 62 63 79 65 63 64 68, 69, 76 63 68-70 82	CUSTOMS DUTIES DENT, PUBLIC	114 119 115 114, 11 117, 11 117 121 114 119 120 120 120 114, 11
AGRICULTURE AREA BRITHS, DEATI CRIME CUSTOMS DUTI DERT, PUBLIO EDUCATION EXPENDITURE EXPORTS IMMIGRATION LIVE STOCK METEOROLOGY	ES AND ES	MAR wigra	HIAGE	s s	62 62 63 79 65 63 64 68, 69, 76 63 68-70	CUSTOMS DUTIES DERT, PUBLIC	114 119 115 114, 11 117, 11 117 121 114 119 120 120
AGRICULTURE ARRA BRITHS, DEATI CHIME CUSTOMS DUTI DERT, PUBLIO EDUCATION EXPENDITURE EXPORTS IMMIGRATION LIVE STOCK METEOROLOGY POPULATION POST OPPICE	is, and	MAR MIGRA	HIAGE	s s	62 62 63 79 65 63 64 68, 69, 76 63 68-70 82 82	CUSTOMS DUTIES DERT, PUBLIC	114 119 115 114, 1 117, 1 117 121 114 119 120 120 120 114, 1
AGRICULTURE ARRA BRITHS, DEATI CHIME CUSTOMS DUTI DERT, PUBLIO EDUCATION EXPENDITURE EXPORTS IMMIGRATION LIVE STOCK METEOROLOGY POPULATION POST OPPICE	is, and	MAR MIGRA	HIAGE	s 	62 63 79 65 63 64 68, 69, 76 63 68–70 82 82 82 83 62 80	CUSTOMS DUTIES DERT, PUBLIC	114 119 115 114, 1 117, 1 117 121 114 119 120 120 120 114, 1
AGRICULTURE ARRA BIRTHS, DEATI CRIME CUSTOMS PUTI DERT, PUBLIC EDUCATION EXPENDITURE EXPORTS IMMIGRATION LIVE STOCK METEOROLOGY POPULATION POST OFFICE " PRICES	ES, ANE	MAR MIGRA MIGRA MIGRA MIGRA	TION	s	62 62 63 79 65 63 64 68, 60, 76 63 68–70 82 83 62 80 80 80	CUSTOMS DUTIES DERT, PUBLIC	114 119 115 114, 1 117, 1 117 121 114 119 120 120 120 114, 1
AGRICULTURE ARRA BIRTHS, DEATI CRIME CUSTOMS DUTI DERT, PURLIC EDUCATION EXPENDITURE EXPORTS IMMIGRATION LIVE STOCK METEOROLOGY POPULATION POST OFFICE " PRICES RAILWAYS (GO	ES AND ES IONEY VERNM	MAR MIGRA MIGRA ORDE	TION	s	62 62 63 79 65 63 64 68, 69, 76 63 68-70 82 83 62 80 80 82	CUSTOMS DUTIES DERT, PUBLIC	114 119 115 114, 1 117, 1 117 121 114 120 120 120 124, 1 115, 1
AGRICULTURE ARRA BRITHS, DEATI CRIME CUSTOMS DUTI DERT, PUBLIO EDUCATION EXPENDITURE EXPORTS IMMIGRATION IMPORTS LIVE STOCK METEOROLOGY POPULATION POST OFFICE PRICES RAILWAYS (GO REVENUE	ES, ANE ES CONEY C	MAR MIGRA ORDE	TION	s	62 62 63 79 65 63 64 68, 69, 76 63 68–70 82 82 80 82 80 82 81	CUSTOMS DUTIES DERT, PUBLIC	114 119 115 114, 1 117, 1 117 121 114 119 120 120 120 114, 1
AGRICULTURE ARRA BIRTHS, DEATI CRIME CUSTOMS DUTI DERT, PURLIC EDUCATION EXPENDITURE EXPORTS IMMIGRATION LIVE STOCK METEOROLOGY POPULATION POST OPPICE " PRICES RAILWAYS (GO REVENUE SAVINGS BANK SHIPPING	E, ANI ES, ANI ES ES	ORDE	TION	s s	62 62 63 79 65 63 64 68, 69, 76 63 68-70 82 83 62 80 80 82	CUSTOMS DUTIES DERT, PUBLIC	114 119 115 114, 1 117, 1 117 120 120 120 120 120 120 120
AGRICULTURE ARRA BRITTHS, DEATI CRIME CUSTOMS DUTI DERT, PUBLIO EDUCATION EXPENDITURE EXPORTS LIVE STOCK METEOROLOGY POPULATION POST OFFICE PRICES RAILWAYS (GO REVENUE SAVINGS BANK SHIPPING TELEGRAPHS A	CONEY CO	ORDE	TION	s	62 62 63 79 65 64 68, 69, 76 68–70 82 82 80 82 80 82 81 80 81	CUSTOMS DUTIES DERT, PUBLIC	114 119 115 114, 1 117, 1 117, 1 121 120 120 120 14, 1 120 120 120 120 14, 1 121 121 121 121 121 121 121 121
AGRICULTURE ARRA BIRTHS, DEATI CRIME CUSTOMS DUTI DERT, PURLIC EDUCATION EXPENDITURE EXPORTS IMMIGRATION LIVE STOCK METEOROLOGY POPULATION POST OFFICE " PRICES RAILWAYS (GO REVENUE SAVINGS BANK SHIPPING	CONEY CO	ORDE	TION	s s	62 62 63 63 64 63 64 68, 69, 76 63 68-70 82 83 62 80 80 81 64 64 65-68	CUSTOMS DUTIES DERT, PUBLIC	114 119 115 114, 1 117, 1 117 120 120 120 120 120 120 120 120 120 120
AGRICULTURE ARRA BIRTHS, DEATI CRIME CUSTOMS DUTI DERT, PUBLIC EDUCATION EXPENDITURE EXPORTS IMMIGRATION LIVE STOCK METEOROLOGY POPULATION POST OFFICE PRICES RAILWAYS (GO REVENUE SAVINGS BANK SHIPPING TELEGRAPHS A	CONEY CO	O'MAR O'RDE:	TION	 s 	62 62 63 79 65 64 68, 69, 76 68–70 82 82 80 82 80 82 81 80 81	CUSTOMS DUTIES DERT, PUBLIC	114 119 115 114, 1 117, 1 117, 1 121 114 119 120 120 114, 1 115, 1 121 122 122 123 123 123
AGRICULTURE ARRA BIRTHS, DEATI CRIME CUSTOMS DUTI DERT, PUBLIC EDUCATION EXPENDITURE EXPORTS LIVE STOCK METEOROLOGY POPULATION POST OPPICE " RAILWAYS (GO REVIENUE SAVINGS BANK SHIPPING TELEGRAPHS A WAGES	CONEY CO	O'MAR O'RDE:	TION	 s 	62 62 63 79 65 64 68, 69, 76 68–70 82 82 80 82 80 82 81 80 81	CUSTOMS DUTIES DERT, PUBLIC	114, 119 115, 114, 1, 117, 1, 117, 1, 119 120 120 120 114, 1, 1, 121 121 122 122 123 125 123 124
AGRICULTURE ARRA BIRTHS, DEATI CRIME CUSTOMS DUTI DEBT, PUBLIC EDUCATION EXPENDITURE EXPORTS IMMIGRATION LIVE STOCK METEOROLOGY POPULATION POST OPPICE " PRICES RAILWAYS (GO REVIENUE SAVINGS BANK SHIPPING TELEGRAPHS A WAGES	CONEY CO	O'MAR O'RDE:	TION	 s 	62 62 63 79 65 64 68, 69, 76 68–70 82 82 80 82 80 82 81 80 81	CUSTOMS DUTIES DENT, PUBLIC	114 119 115 114, 1 117, 1 117, 1 121 114 119 120 120 114, 1 115, 1 121 122 122 123 123 123
AGRICULTURE ARRA BIRTHS, DEATI CRIME CUSTOMS DUTI DEBT, PUBLIC EDUCATION EXPENDITURE EXPORTS IMMIGRATION LIVE STOCK METEOROLOGY POPULATION POST OPPICE PRICES RAILWAYS (GO REVIENDE SAVINGS BANK SHIPPING TELEGRAPHS A WAGES	IS, ANE	O'MAR O'RDE:	TION	 s 	62 62 63 79 65 64 68, 69, 76 68–70 82 82 80 82 80 82 81 80 81	CUSTOMS DUTIES DERT, PUBLIC	114, 119 115, 114, 1, 117, 1, 117, 1, 119 120 120 120 114, 1, 1, 121 121 122 122 122 123 125 124 127 129
AGRICULTURE ARRA BIRTHS, DEATI CRIME CUSTOMS DUTI DERT, PUBLIC EDUCATION EXPENDITURE EXPORTS IMMIGRATION LIVE STOCK METEOROLOGY POPULATION POST OFFICE " PRICES RAILWAYS (GO REVIENUE SAVINGS BANK SHIPPING TELEGRAPHS A WAGES MAURITIUS: AGRICULTURE AREA	is, ani is, an	MARRON MIGRA ORDER ORDER ORDER ORDER ORDER		S S 	62 62 63 79 65 63 64 68 68-70 82 83 62 80 80 82 81 64 80 65-68 81 82	CUSTOMS DUTIES DERT, PUBLIC	114 119 115 114, 1 117, 1 121 120 120 120 120 120 120 120 120 12
AGRICULTURE ARRA BIRTHS, DEATI CRIME CUSTOMS DUTI DEBT, PUBLIC EDUCATION EXPENDITURE EXPORTS LIVE STOCK METEOROLOGY POPULATION POST OPPICE " RAILWAYS (GO REVIENDE SAVINGS BANK SHIPPING TELEGRAPHS A WAGES MAURITIUS: AGRICULTURE	IS, ANI IS, ANI ISS,	ORDE	TION TION TO NO.	S	62 62 63 79 65 63 64 68, 69, 76 63 68-70 82 80 82 80 82 81 64 80 65-68 81 82	CUSTOMS DUTIES DERT, PUBLIC	114, 119 115, 114, 1, 117, 1, 117, 1, 119 120 120 120 114, 1, 1, 121 121 122 122 122 123 125 124 127 129

***************************************	Page.		Page.
USTRALIA:		AUSTRALIA—continued.	
NEW SOUTH WALES:	' 1	SOUTH AUSTRALIA:	
(See also under "Australian Common-	l	(See also under "Australian Common-	
WEALTH.")		WEALTH,")	
Agriculture	150, 151	AGRICULTURE	201, 202
BANKRUPTOY	132	Area BANKRUPTCY	187 190
BANKS	144	BANKRUPTCY BANKS	197
BIRTHS, DEATHS, AND MARRIAGES COAL PRODUCTION	130 154	Bills of Sale	203
COINAGE	144	Birthe, Deaths, and Marriages Crime	187 189
CRIME	131	DEBT, PUBLIC	192
EDUCATION	131	EDUCATION	188
EXPESDITURE	132, 133	EXPENDITURE	190 195-197
EXPORTS FROM LOANS	136	IMMIGRATION AND EMIGRATION	187
IMMIGRATION AND EMIGRATION	130	IMPORTS JUDICIAL STATISTICS	195-197 188
IMPORTS JUDICIAL STATISTICS	142	LAND SOLD, &c	200
LAND SALES	119	, Reverue	201
" Conditional Purchases	149	" LEASED FOR DEPARTURING PURPOSES	201
INVESTOCK	150 151	Live Stock	202
MANUPACTORIES, &c	152, 153	" Overland Trade in Manupactories, &c	197 203
METEORÓLOGY	159	METEOROLOGY	206
MORTGAGES AND LIENS	154 152	Mines, &c	203, 204
Municipal and other Local	1	MORTGAGES AND LIENS ON LAND AND WOOL	202
Finance Population	136-138	MUNICIPAL AND OTHER LOCAL	
POST OFFICE	145, 146	FINANCE POPULATION	192, 193 187
" " MONEY ORDERS	146	POST OFFICE	198
PRIORS POSTAL NOTES	147 155	" " Money Orders	198
PROPERTY, RATEABLE VALUE OF	138	PRICES POSTAL NOTES	198 204
RAILWAYS (STATE AND PRIVATE) REVENUE	148 132, 133	PROPERTY, KATEABLE VALUE OF	193
SAVINGS BANKS	145	RAILWAYS AND THAMWAYS (STATS)	199
Sutpring	135-141	Revenue	190 198
Telegraphs and Telephones	141	Suipping	193-19
(atatā) svawarī Wager	149 155	TELEGRAPHS	195 199
VICTORIA:			
(See also under "Australian Common-		SOUTH AUSTRALIA: — NORTHERN	
WEALTH.") AGRICULTURE	175	TERRITORY: (See also under "Australian Common-	
AGRICULTURE AREA	160	TERRITORY: (See also under "Australian Common- Wealth.")	
WEALTH.") AGRICULTURE		TERRITORY: (See also under "Australian Common- Wealth.") Area:	207
WEALTH.") AGRICULTURE	160 162 173 160	TERRITORY: (See also under "Australian Common- wealth.") Area Debt, Public	203
WEALTH.") AGRICULTURE AREA BANKRUPTCY BANKS BIRTIR, DEATHS, AND MARRIAGES COINAGE	160 162 173 160 172	TERRITORY: (See also under "Australian Common-wealth.") AREA	208 208 210
WEALTH.") AGRICULTURE	160 162 173 160 172 161 165	TERRITORY: (See also under "Australian Common-wealth") AREA	208 208 210 207
WEALTH.") AGRICULTURE AREA BANKBUPTCY BANKS BIRTIR, DEATHS, AND MARRIAGES COINAGE CRIME DEBT, PUBLIC EBUCATION	160 162 173 160 172 161 165	TERRITORY: (See also under "Australian Commonwealth.") Area Dent, Public Expenditure Exports Immigration and Emigration Invorts Livy Stock	208 208 210 207 210 211
WEALTH.") AGRICULTURE AREA BANKBUPTCY BANKS BIRTIR, DEATHS, AND MARRIAGES COINAGE CRIME DEBT, PUBLIC EDUCATION EXPENDITURE PROM LOANS	160 162 173 160 172 161 165 161 163 165	TERRITORY: (See also under "Australian Common-wealth!") AREA	208 208 210 207 210 211 211
WEALTH.") AGRICULTURE AREA BANKRUPTCY BANKS BIRTHS, DEATHS, AND MARRIAGES COINAGE CRIME DERT, PUBLIQ EDUCATION EXPENDITURE PROM LOANS EXPORTS	160 162 173 160 172 161 165 161 163 163 165 170,171	TERRITORY: (See also under "Australian Commonwealth") AREA	208 208 210 207 210 211
WEALTH.") AGRICULTURE AREA BANKRUITCY BANKS BHRTHS, DEATHS, AND MARRIAGES COINAGE CUINE DERT, PUBLIC EDUCATION EXPENDITURE PROM LOANS FRIENDLY SOCIETIES	160 162 173 160 172 161 165 161 163 165 170,171	TERRITORY: (See also under "Australian Commonwealth!") AREA	208 208 210 207 210 211 212 207 211 208
WEALTH.") AGRICULTURE AREA BANKRUPTCY BANKS BIRTHS, DEATHS, AND MARRIAGES COINAGE COINAGE DERT, PUBLIQ EDUCATION EXPENDITURE PROM LOANS EXPENDITURE FRIENDLY SOCIETIES GOLD MINING LMMIGRATION AND EMIGRATION	160 162 173 160 172 161 165 161 163 165 170,171 174 182 160	TERRITORY: (See also under "Australian Commonwealth.") Area	208 208 210 207 210 211 212 207 211
WEALTH.") AGRICULTURE AREA BANKRUPTCY BANKS BIRTHS, DEATHS, AND MARRIAGES COINAGE CRIME DERT, PUBLIQ EDUCATION EXPENDITURE PROM LOANS EXPORTS FRIENDLY SOCIETIES GOLD MINING LMMIGRATION AND EMIGRATION LMPORTS	160 162 173 160 172 161 165 161 163 163 165 170,171 174 182 160 170,171	TERRITORY: (See also under "Australian Commonwealth!") AREA	208 208 210 207 210 211 212 207 211 208
WEALTH.") AGRICULTURE AREA BANKRUPTCY BANKS BIRTIR, DEATHS, AND MARRIAGES COINAGE COINAGE DERT, PUBLIQ EDUCATION EXPENDITURE PROM LOANS EXPENDIX SOCIETIES GOLD MINING LMMIGRATION AND EMIGRATION LMMIGRATION AND EMIGRATION LNQUESTS	160 162 173 160 172 161 165 161 163 165 170,171 174 182 160	TERRITORY: (See also under "Australian Commonwealth!") AREA	208 208 210 207 210 211 212 207 211 208
WEALTH.") AGRICULTURE AREA BANKRUPTCY BANKS BRETIIS, DEATHS, AND MARRIAGES COINAGE GRINE DERT, PUBLIQ ERUCATION EXPENDITURE FRIENDLY SOCIETIES GOLD MINING IMMIGRATION AND EMIGRATION IMPORTS INQUESTS. JUDICIAL STATISTICS LAND SALES, LEASES, GRANTS, &c.	160 162 173 160 172 161 165 161 163 163 165 170,171 174 182 160 170,171 160 170,171	TERRITORY: (See also under "Australian Commonwealth.") Area Dent, Publiq Expenditure Exports Limigration and Emigration Imforts Livy Stock Matichology Population Railway (State) Reverue Shipping Western Australia : (See also under "Australian Common	208 208 210 207 210 211 212 207 211 208
WEALTH.") AGRICULTURE AREA BANKBUPTCY BANKS BIRTIR, DEATHS, AND MARRIAGES COINAGE COINAGE DEBT, PUBLIC EDUCATION EXPENDITURE FROM LOANS EXPORTS FRIENDLY SOCIETIES GOLD MINING IMMIGRATION AND EMIGRATION IMPORTS INQUESTS JUDICIAL STATISTICS LAND SAIRS, LEARES, GRANTS, &c. HOLDINGS	160 162 173 160 172 161 165 161 163 165 170,171 174 182 160 170,171 162 162 162 177,178	TERRITORY: (See also under "Australian Commonwealth.") AREA	208 208 210 207 210 211 212 207 211 208 209
WEALTH.") AGRICULTURE AREA BANKBUPTCY BANKS BIRTIR, DEATHS, AND MARRIAGES COINAGE COINAGE DEBT, PUBLIQ EDUCATION EXPENDITURE FROM LOANS EXPORTS FRIENDLY SOCIETIES GOLD MINING IMMIGRATION AND EMIGRATION IMPORTS INQUESTS JUDICIAL STATISTICS LAND SAIRS, LEARES, GRANTS, &c. HOLDINGS LIVE STOCK MANUPACTORIES, &c.	160 162 173 160 172 161 165 161 163 163 165 170,171 174 182 160 170,171 160 170,171	TERRITORY: (See also under "Australian Commonwealth.") AREA	208 208 210 207 210 211 212 207 211 208 209
WEALTH.") AGRICULTURE AREA BANKRUPTCY BANKS BIRTIR, DEATHS, AND MARRIAGES COINAGE CRIME DEBT, PUBLIQ EDUCATION EXPENDITURE " PROM LOANS EXPORTS FRIENDLY SOCIETIES GOLD MINING IMMIGRATION AND EMIGRATION IMPORTS INQUESTS JUDICIAL STATISTICS LAND SALES, LEASES, GRANTS, &c. " HOLDINGS LIVE STOCK MANUFACTORIES, &c. MITEOROLOGY	160 162 173 160 172 161 163 165 165 170,171 174 182 162 170,171 162 162 177,178 178 178 178 178 178 178	TERRITORY: (See also under "Australian Commonwealth") AREA	208 208 210 207 210 211 212 207 211 208 209
WEALTH.") AGRICULTURE AREA BANKRUPTCY BANKS BIRTHS, DEATHS, AND MARRIAGES COINAGE COINAGE DERT, PUBLIQ EDUCATION EXPENDITURE PROM LOANS EXPENDITURE FRIENDLY SOCIETIES GOLD MINING IMMIGRATION AND EMIGRATION IMPORTS LINUESTR JUDICIAL STATISTICS LAND SALES, LEASES, GRANTS, &c. HOLDINGS LAVE STOCK MANUPACTORIES, &c. MITEOROLOGY MINERALS (OTHER THAN GOLD)	160 162 173 160 172 161 165 161 163 165 170, 171 174 182 160 170, 171 162 162 177, 178 178 178 178 179, 180 186 189	TERRITORY: (See also under "Australian Commonwealth") AREA	208 208 210 207 210 211 212 207 211 208 209 226 213 222 213
WEALTH.") AGRICULTURE AREA BANKRUPTCY BANKS BIRTHS, DEATHS, AND MARRIAGES COINAGE CRIME DERT, PUBLIQ EBUGATION EXPENDITURE PROM LOANS EXPORTS FRIENDLY SOCIETIES GOLD MINING LMMIGRATION AND EMIGRATION IMPORTS LAND SALES, LEASES, GRANTS, &c. "HOLDINGS LAVE STOCK MANUFACTORIES, &c. MITEGROLOGY MINERALS (OTHER THAN GOLD) MORTAGAGES AND LIENS MUNICIPAL FINANCE	160 162 173 160 172 161 163 165 170, 171 174 182 160 170, 171 162 162 177, 178 178 178 178 178 178 178 178	TERRITORY: (See also under "AUSTRALIAN COMMONWEALTH.") AREA	208 207 210 211 212 207 211 208 209 226 213 222 213 222 222
WEALTH.") AGRICULTURE AREA BANKRUPTCY BANKS BIRTHS, DEATHS, AND MARRIAGES COINAGE COINAGE DERT, PUBLIQ EDUCATION EXPENDITURE PROM LOANS EXPENDITURE FRIENDLY SOCIETIES GOLD MINING IMMIGRATION AND EMIGRATION IMPORTS LINGUESTS LAND SALES, LEASES, GRANTS, &c. HOLDINGS LAVE STOCK MANUFACTORIES, &c. MITEOROLOGY MINERALS (OTHER THAN GOLD) MORTGAGIS AND LIENS MUNICIPAL FINANCE POPULATION POSCOUNCE	160 162 173 160 172 161 165 161 163 165 170, 171 174 182 160 170, 171 162 177, 178 178 178 178 178 179, 180 182 179, 180	TERRITORY: (See also under "AUSTRALIAN COMMONWEALTH.") AREA	208 208 210 207 210 211 212 207 211 208 209 226 213 222 213
WEALTH.") AGRICULTURE AREA BANKBUPTCY BANKS BIRTIR, DEATHS, AND MARRIAGES COINAGE COINAGE DERT, PUBLIC EDUCATION EXPENDITURE FROM LOANS EXPENDIT SOCIETIES GOLD MINING IMMIGRATION AND EMIGRATION IMPORTS JUDICIAL STATISTICS LAND SALES, LEARES, GRANTS, &c. HOLDINGS LAVE STOCK MANUPACTORIES, &c. MITEGOROLOGY MINERALS (OTHER THAN GOLD) MORTGAGES AND LIENS MUNICIPAL FINANCE POPULATION POST OFFICE	160 162 173 160 172 161 163 165 170, 171 174 182 160 170, 171 162 162 177, 178 178 178 178 178 178 178 178	TERRITORY: (See also under "AUSTRALIAN COMMONWEALTH.") AREA	208 207 210 211 212 207 211 208 209 226 213 222 213 222 216 217 216 217 214
WEALTH.") AGRICULTURE AREA BANKBUPTCY BANKS BIRTIR, DEATHS, AND MARRIAGES COINAGE COINAGE DERT, PUBLIQ EDUCATION EXPENDITURE " PROM LOANS EXPENDITS FRIENDLY SOCIETIES GOLD MINING IMMIGRATION AND EMIGRATION IMPORTS JUDICIAL STATISTICS LAND SALES, LEARES, GRANTS, &c. "HOLDINGS LAVE STOCK MANUPACTORIES, &c. MITEGROLOGY MINERALS (OTHER THAN GOLD) MORTGAGES AND LIENS MUNICIPAL FINANCE POPULATION POST OFFICE " MONEY ORDERS	160 162 173 160 172 361 165 161 163 163 165 170,171 174 182 160 170,171 162 162 177,178 178 178 178 178 178 178 178	TERRITORY: (See also under "AUSTRALIAN COMMONWEALTH.") AREA	208 207 210 207 211 212 208 209 222 213 222 215 217 217 217
WEALTH.") AGRICULTURE AREA BANKRUPTCY BANKS BIRTHS, DEATHS, AND MARRIAGES COINAGE CRIME DERT, PUBLIQ EDUCATION EXPENDITURE " PROM LOANS EXPORTS FRIENDLY SOCIETIES GOLD MINING LMMGRATION AND EMIGRATION IMPORTS LINQUESTS JUDICIAL STATISTICS LAND SALES, LEASES, GRANTS, &c. "HOLDINGS LAVE STOCK MANUPACTORIES, &c. MITEGROLOGY MINERALS (OTHER THAN GOLD) MONTEAGUES AND LERS MUNICIPAL FINANCE POPULATION POST OPPICE " MONEY ORDERS " " POSTAL NOTES " " " " " " " " " " " " " " " " " " "	160 162 173 160 172 361 165 165 165 170,171 174 182 160 170,171 162 162 177,178 178 178 178 178 178 178 178	TERRITORY: (See also under "AUSTRALIAN COMMONWEALTH.") AREA	208 207 210 211 211 207 211 208 209 213 222 213 222 215 214 215 217 220, 22
WEALTH.") AGRICULTURE AREA BANKRUPTCY BANKS BIRTHS, DEATHS, AND MARRIAGES COINAGE CRIME DERT, PUBLIQ EDUCATION EXPENDITURE " PROM LOANS EXPORTS FRIENDLY SOCIETIES GOLD MINING LMMIGRATION AND EMIGRATION IMPORTS LINQUESTS JUDICIAL STATISTICS LAND SALES, LEASES, GRANTS, &c. "HOLDINGS LIVE STOCK MANUPACTORIES, &c. MITEOROLOGY MINERALS (OTHER THAN GOLD) MORTAGAUS AND LERNS MUNICIPAL FINANCE POPULATION POST OPPICE " MONEY ORDERS " POSTAL NOTES. PRICES, ARTICLES OF USE OR CONSUMPTON	160 162 173 160 172 161 163 165 170, 171 174 182 160 170, 171 162 177, 178 178 178 178 178 178 178 178	TERRITORY: (See also under "AUSTRALIAN COMMONWEALTH.") AREA	208 208 210 207 210 211 212 208 209 222 213 222 215 217 214 217 220, 22 218
WEALTH.") AGRICULTURE AREA BANKRUPTCY BANKS BIRTHS, DEATHS, AND MARRIAGES COINAGE CRIME DERT, PUBLIQ EDUCATION EXPENDITURE " PROM LOANS EXPORTS FRIENDLY SOCIETIES GOLD MINING LMMGRATION AND EMIGRATION IMPORTS LINQUESTS JUDICIAL STATISTICS LAND SALES, LEASES, GRANTS, &c. "HOLDINGS LAVE STOCK MANUPACTORIES, &c. MITEOROLOGY MINERALS (OTHER THAN GOLD) MONTGAGES AND LERS MUNICIPAL FINANCE POPULATION POST OPPICE " MONEY ORDERS "PRICES, ARTICLES OF USE OR CONSUMPTION AGRICULTURAL PRODUCE " AGRICULTURAL PRODUCE " GOLD	160 162 173 160 172 161 165 165 166 170,171 174 182 160 170,171 162 162 162 177,178 178 179,180 186 189 179,180 179,171 186 189 179 165,166 160 174,175 175 176	TERRITORY: (See also under "AUSTRALIAN COMMONWEALTH.") AREA	208 208 207 210 211 207 211 208 209 226 213 222 213 222 217 214 217 220, 22 228 229 217 217 217 220, 22
WEALTH.") AGRICULTURE AREA BANKRUPTCY BANKS BIRTHS, DEATHS, AND MARRIAGES COINAGE CRIME DERT, PUBLIQ EDUCATION EXPENDITURE " PROM LOANS EXPORTS FRIENDLY SOCIETIES GOLD MINING LMMIGRATION AND EMIGRATION INQUESTS JUDICIAL STATISTICS LAND SALES, LEASES, GRANTS, &C. "HOLDINGS LIVE STOCK MANUFACTORIES, &C. MINERALS (OTHER THAN GOLD) MORTGAGES AND LIENS MUNICIPAL FINANCE POPULATION POST OFFICE " MONEY ORDERS " POSTAL NOTES " POSTAL NOTES PRICES, ATTICLES OF USE OR CON- BUMPTION " AGRICULTURAL PRODUCE " GOLD PROPERTY, RATERBLE VALUE OF	160 162 173 160 172 161 165 161 163 165 170, 171 174 182 160 170, 171 182 178 178 178 178 179, 180 186 182 179 165, 166 174, 175 175 176	TERRITORY: (See also under "AUSTRALIAN COMMONWEALTH.") AREA	208 207 210 207 211 212 207 211 212 208 209 229 213 222 213 221 217 214 217 220, 22 228 218 220, 22 228 218 220, 22 228 229
WEALTH.") AGRICULTURE AREA BANKRUPTCY BANKS BIRTHS, DEATHS, AND MARRIAGES COINAGE CRIME DERT, PUBLIQ EDUCATION EXPENDITURE " PROM LOANS EXPORTS FRIENDLY SOCIETIES GOLD MINING LMMIGRATION AND EMIGRATION INQUESTS JUDICIAL STATISTICS LAND SALES, LEASES, GRANTS, &c. "HOLDINGS LIVE STOCK MANUFACTORIES, &c. MINERALS (OTHER THAN GOLD) MORTGAGES AND LIENS MUNICIPAL FINANCE POPULATION POST OFFICE " MONEY ORDERS " POSTAL NOTES " POSTAL NOTES PRICES, ARTICLES OF USE OR CON- BUMPTION " AGRICULTURAL PRODUCE " GOLD PROPERTY, RATEABLE VALUE OF RAILWAYS (STATE) REVENUE.	160 162 173 160 172 161 165 165 166 165 170,171 174 182 160 170,171 162 162 177,178 178 179,180 188 189 179,180 174,175 175 176 188 183 189 165,166 177 175 176	TERRITORY: (See also under "AUSTRALIAN COMMONWEALTH.") AREA DEBT, PUBLIQ EXPENDITURE EXPORTS LIVESTOCK MATEGIOLOGY POPULATION RAHWAY (STATE) REVERUE SHIPPING WESTERN AUSTRALIA: (See also under "AUSTRALIAN COMMON WEALTH.") AGRICULTURE AREA BIRTHIS, DEATHS, AND MARRIAGES COINAGE CRIME DEBT, PUBLIQ EXPENDITURE EXPENDITURE COINAGE DEST, PUBLIQ EXPENDITURE EXPENDITURE COINAGE DENT, PUBLIQ EXPENDITURE EXPORTS GOLD MINING IMMIGRATION AND EMIGRATION IMPORTS LAND SALES, GRANTS, LEASES, &c LIND SALES, GRANTS, LEASES, &c LIND SALES, GRANTS, LEASES, &c LIND SALES, GRANTS, LEASES, &c	208 207 210 211 212 207 211 208 209 226 213 222 215 217 220, 22 218 220, 22 226, 22 217 220, 22 228, 220 217 220, 22 228, 220 218, 220
WEALTH.") AGRICULTURE AREA BANKRUPTCY BANKS BHETHS, DEATHS, AND MARRIAGES COINAGE GUINE COINAGE GUINE BEQUATION EXPENDITURE FRIENDLY SOCIETIES GOLD MINING IMMIGRATION AND EMIGRATION IMPORTS LAND SALES, LEASES, GRANTS, &c. HOLDINGS LIVE STOCK MANUPACTORIES, &c. MITEGROLOGY MINERALS (OTHER THAN GOLD) MORTGAGES AND LIENS MUNICIPAL FINANCE POPULATION POST OFFICE " MOREY ORDERS " POSTAL NOTES. PRICES, ARTICLES OF USE OR CONSUMPTION " AGRICULTURAL PRODUCE " GOLD PROPERTY, RATEABLE VALUE OF RAILWAYS (STATE) REVENUE. SAVINGS BANKS.	160 162 173 160 172 161 165 161 163 165 170,171 174 182 160 170,171 162 162 177,178 178 178 179,180 186 189 179,150 165,166 180 174,175 175 175 176 188 183 182 166 177 163 179	TERRITORY: (See also under "AUSTRALIAN COMMONWEALTH.") AREA DENT, PUBLIQ EXPENDITURE EXPENDITURE EXPORTS LIMIGRATION AND EMIGRATION IMMORATION RATEGIOLOGY POPULATION RAILWAY (STATE) REVERUE SHIPPING WESTERN AUSTRALIA: (See also under "AUSTRALIAN COMMON WEALTH.") AGRICULTURE AREA BIRTHIS, DEATHS, AND MARRIAGES COINAGE COINAGE COINAGE COINAGE COINAGE COINAGE EDUCATION EXPENDITURE EXPORTS GOLD MINING IMMIGRATION AND EMIGRATION IMPORTS LAND SALES, GRANTS, LEASES, &c. LINE STOCK MANUFACTORIES, &c.	208 208 207 210 211 212 207 211 208 209 213 222 213 215 217 216 217 220, 22 228 228 227, 22
WEALTH.") AGRICULTURE AREA BANKBUPTCY BANKS BHETHIS, DEATHS, AND MARRIAGES COINAGE COINAGE COINAGE BUGATION EXPENDITURE FROM LOANS EXPENDITURE FRIENDLY SOCIETIES GOLD MINING IMMIGRATION AND EMIGRATION IMPORTS JUDICIAL STATISTICS LAND SAIRS, LEARES, GHANTS, &c. HOLDENGS LAVE STOCK MANUPACTORIES, &c. MITEOROLOGY MINERALS (OTHER THAN GOLD) MORTGAGES AND LIENS MUNICIPAL FINANCE POPULATION POST OFFICE " MONEY ORDERS PRICES, ARTICLES OF USE OR CONBUMPTION " AGRICULTURAL PRODUCE GOLD PROPERTY, RATEABLE VALUE OF RAYMORS BANKS. SHIPPING.	160 162 173 160 172 161 165 165 166 165 170,171 174 182 160 170,171 162 162 177,178 178 179,180 188 189 179,180 174,175 175 176 188 183 189 165,166 177 175 176	TERRITORY: (See also under "AUSTRALIAN COMMONWEALTH.") AREA DEBT, PUBLIQ EXPENDITURE EXPORTS LAWS STOCK MITHOROGOGY POPULATION RAHWAY (STATE) REVERUE SHIPPING WESTERN AUSTRALIA: (See also under "AUSTRALIAN COMMON WEALTH.") AGRICULTURE AREA BANKS BIRTHIS, DEATHS, AND MARRIAGES COINAGE CRIME DEBT, PUBLIQ EXPENDITURE EXPENDITURE COINAGE COINAGE DEBT, PUBLIQ EXPENDITURE LAND SALES, GRANTS, LEASES, &C LIVE STOCK MANUFACTORIES, &C MANUFACTORIES, &C MINERALS (OTHER THAN GOLD)	208 208 210 210 211 212 207 211 208 209 213 222 213 222 215 217 220, 22 218 220, 22 218 220, 22 228, 22 227, 22 227, 22
WEALTH.") AGRICULTURE AREA BANKRUPTCY BANKS BHETHS, DEATHS, AND MARRIAGES COINAGE GUINE COINAGE GUINE BEQUATION EXPENDITURE FRIENDLY SOCIETIES GOLD MINING IMMIGRATION AND EMIGRATION IMPORTS LAND SALES, LEASES, GRANTS, &c. HOLDINGS LIVE STOCK MANUPACTORIES, &c. MITEGROLOGY MINERALS (OTHER THAN GOLD) MORTGAGES AND LIENS MUNICIPAL FINANCE POPULATION POST OFFICE " MOREY ORDERS " POSTAL NOTES. PRICES, ARTICLES OF USE OR CONSUMPTION " AGRICULTURAL PRODUCE " GOLD PROPERTY, RATEABLE VALUE OF RAILWAYS (STATE) REVENUE. SAVINGS BANKS.	160 162 173 160 172 161 165 165 166 165 170,171 174 182 160 170,171 162 162 177,178 178 178 178 178 178 179 165,166 160 174,175 176 188 182 176 188 182 177 168 182 167 176 188 182 176 188 182 177 168 183 182 166 177 168 178 177 168	TERRITORY: (See also under "AUSTRALIAN COMMONWEALTH.") AREA DERT, PUBLIQ EXPENDITURE EXPORTS IMMIGRATION AND EMIGRATION IMPORTS LIVE STOCK METICOROLOGY POPULATION RAILWAY (STATE) REVENUE SHIPPING WESTERN AUSTRALIA: (See also under "AUSTRALIAN COMMON WEALTH.") AGRICULTURE AREA BANKS BIRTHS, DEATHS, AND MARRIAGES COINAGE CRIME DERT, PUBLIQ EXPENDITURE DENT, PUBLIQ EXPENDITURE IMMIGRATION AND EMIGRATION IMMIGRATION AND EMIGRATION IMPORTS LAND SALES, GRANTS, LEASES, &c LIVE STOCK MANUFACTORIES, &c METEOROLOGY	208 208 210 207 211 212 207 211 208 209 226 213 222 213 222 215 217 220, 22 228 221 220, 22 228 227 227 227, 227

<u> </u>	Page.		Page.
AUSTRALIA—continued.		AUSTRALIA—continucd,	
WESTERN AUSTRALIA—continued.		QUEENSLAND—continued.	
(See also under "Australian Common- Wealth,")		(See also under "Australian Common- Wealth.")	
Post Office	223	Expenditure	255
" " Money Orders … " " Postal Notes … "	223 224	Exports	257 261, 262
PRIORS, ARTICLES OF USE OR CON-		GOLD PRODUCTION	271
RAILWAYS AND TRAMWAYS (STATE	229	Immigration and Emigration Imports	25 2 261 - 263
AND PRIVATE)	225	Judicial Statistics	254
REVENUE	215 222	Land Sold, Leased, &c	267 268
Savings Banks Shipping	217-219	LIVE STOCK OVERLAND TRADE IN	263
" Vessels Built, &c	220	MANUFACTORIES, WORKS, &c	269, 270
Telegraphs	224 224	Meat-preserving and Bothing-	270
WAGES	229~231	Metrorology	274
		Mines, &c., other than Gold Mortgages and Liens (on Crops,	271, 272
		Live Stock, and Wool)	269
TASMANIA:	,	MUNICIPAL AND OTHER LOCAL	950 950
		Finance Propulation	258, 259 252
(See also under "Australian Common- Wealth,")		Post Office	265
•	, .	" MONEY ORDERS " POSTAL NOTES	266 266
AGRICULTURE	247 233	PRICES	272
BANKRUPTOY	235	PROPERTY, RATEABLE VALUE OF RAILWAYS (STATE)	259 267
BANKS	243 235	REVENUE	255
Births, Deaths, and Marriages	233	SAVINGS BANKS	264
COAL PRODUCTION	249	Shirring	259~261 261
Спімк Окат, Рунціо	234 237	STONE QUARRIES	272
EDUCATION	233	Telegraphs and Telephones Wages	266 273
Expenditure	235, 236 237	WAGES	2,0
EXPORTS FROM LOANS	241, 242	AUSTRALIAN COMMONWEALTH:	
Gold Mixing	218	AUSTRALIAN COMMONWEALTH:	
Immigration and Emigration Imports	233 241, 242	Bounties	504
Inquests	235	CUSTOMS DUTIES	299 303
Judicial Statistics Vand Sold, Leased, &c	234 246, 247	Exports	275, 293
LIGHTHOUSES, RECEIPTS AND PAY-		IMPORTS ,	275-277
MENTS ON ACCOUNT OF Live Stock	239 247		
Manufactories, Works, &c	248	NEW ZEALAND:	
MARINE BOARDS, RECEIPTS AND	239	AGRICULTURE	337
PAYMENTS OF	251	AREA	305 308
Miniba (Silver, Copper, and Iron)	249	BANKRUPTCY	333
Montgages	235 237, 238	BIRTHS, DEATHS, AND MARRIAGES	305
Population	233	COAL PRODUCTION	338, 339 306, 307
POST OFFICE	243, 2 (4	Customs Duties	331
Dograf, Norva	245	DEST, LOCAL BODIES	312 310
PRICES	249 238	EDUCATION	306
RAILWAYS (STATE AND PRIVATE)	246	Expenditure	308 309
REVENUE	235, 236 238	Ехгонда	316, 317, 32
SAVINGS BANKS	243	GOLD PRODUCTION	335, 339
Shipping	239-241	Тыровтв	316-318
Telegraphs and Telephones		JOINT STOCK COMPANIES	334 307
Tin Mining	245	Judicial Statistics Land Sales, Leases, &c	336
WAGES	250	LIVE STOCK	337
		MANUPACTORIES, &c	338
		MINERALS	338
QUEENSLAND:		MUNICIPAL AND OTHER LOCAL FINANCE	310, 311
(See also under "Australian Common- Wealtil,")		POPULATION Post Oppice	305 334
•	268	PRIOES MONEY ORDERS	335 339
AGRICULTURE	205 252	PRICES RAILWAYS (GOVERNMENT AND	
BANKRUPTCY	255	Private)	335
Banks Bills of Sale	264 269	REVENUE	308 334
Births, Deaths, and Marriages	252	SHIPPING	312-315
Спіме	253, 254 258	VESSELS REGISTERED, &c	
Debt, Public Education	253	TELEGRAPHS	340
		11	1

CONTENTS.

				Page		Page
RITISH NEW GUINEA:				NATAL (including ZULULAND)—	rontinued.	
Area	•••	•••		341 PRICES, ARTICLES OF CLOT		393
Customs Duties		•••	•••		UMPTION	392 392
Deut, Public Expenditure		•••	•••	342 , Live Stock 341 Railways (Government)		387
Exports		•••	•••	342, 343 REVENUE		364, 36
IMPORTS	•••	•••	•••	342 Savings Bank		385
METEOROLOGY		•••	•••	344 Shipping 341 Vessels Regist		366, 30 369
Population Post Oppice	•••	•••	•••	341 "VESSELS REGIST 344 TELEGRAPHS	KRKD	386
REVENUE		•••	•••	341 TELEPHONES		386
Suipring	•••	•••	•••			393
IJI :				CAPE OF GOOD HOPE:		
AGRICULTURE				331 AGRICULTURE		423
ARRA		***	•••	TAREA	*** ***	395 397
Births, Deaths, and			•••	BANKRUPTOY BANKS		420
CRIME		•••	•••	1340 II Ringue Drague and Man		395
Customs Duties Dent, Public	•••	•••	•••	COAL PRODUCTION		424
EDUCATION	***	•••	•••	345 H COFFER "		424 396, 3
EXPENDITURE	•••	•••	•••	346 CHATOME DUTTER		418
Exports		***	•••	DEST, PUBLIC		399
Immigration and Em Imports	IIGRAT!	ion	***	345 348, 349 DIAMOND PRODUCTION		424
Land Granted, &c.	•••	•••	•••	age II EDUCATION		396 398
Live Stock	***	•••	•••	352 Eventure		405, 4
Meteorology Population	***	•••	•••	3-33 OVERLAND		€05
POST OFFICE	•••	•••	***	asi [[Gold Mining		424
" " MONEY			,,,	351 MFORTS		405, 4 423
Prices	•••	•••	•••	352 Il Live Stook		423
Revenue	***	•••	•••	346 II Serronorocy		426
Shipping Wages	•••	•••	•••	344 Mines		424
11 E111 111 111			•••	MUNICIPAL AND OTHE		399, 4
				POPULATION		395, 4
ALKLAND ISLANDS:				l'ort Office ,		421
A 2				Money Ordi	,	421
AREA Births, Deaths, and	 	***	•••	354 PRICES RAILWAYS (GOVERNMENT	AND PRI-	424
CRIME		***	•••	355 VATE)		422
CUSTOMS DUTIES	•••	•••	•••	359 Revenue		398
DEST, PUBLIC	•••	***	•••	355 Savings Banks Shipping		421
EDUÇATION EXPENDITURE	•••	••	•••	354 SHIPPING VESSELS REGIST	KKKD	404
EXPORTS	•••		•	357, 358 TELEGRAPHS	***	421
IMPORTS	•••	•••	•••	357, 358 WAGES	***	125
Live Stock Population	•••	•••	•••	360 354 PARITTOTANA	-	
POST OFFICE	•••	•••	•••	BASUTOLAND:	,	
" " Morky			•••	360 II Aug.		427
Luicks	•••	•••	•••	Gustoms Duties		429
SAVINGS BANK		•••	•••	359 EDUCATION	*** ***	427
SHIPPING		,	•••	356, 357 Evenera	***	427, 4 428, 4
	***	•••	•••	360 Twenty	*** ***	428
TELEGRAPHS	•••		•••	361 Live Stock		429
						427
TELEGRAPHS WAGES				Population		
TELEGRAPHS WAGES	D):			11 Doznak i mante		427, 4
TELEGRAPHS WAGES ATAL (including ZULULAN: AGRICULTURE	•	•••		POPULATION REVENUE ORANGE RIVER COLONY :		427, 4
TELEGRAPHS WAGES ATAL (including ZULULAN AGRICULTURE AREA		•••	•••	POPULATION REVENUE ORANGE RIVER COLONY:		
TELEGRAPHS WAGER ATAL (including ZULULAN: AGRICULTURE AREA BANKS	•••	•••	•••	POPULATION REVENUE ORANGE RIVER COLONY: 362 363 ARRA		430
TELEGRAPHS WAGES ATAL (including ZULULAN AGRICULTURE AREA	•••	•••	•••	POPULATION REVENUE		430 433 431
TRIEGRAPHS WAGES ATAL (including ZULULAN: AGRICULTURE AREA BANKS BIRTHS, DEATHS, AND COAL PRODUCTION CRIME	 Mark	 IAGES	 	POPULATION REVENUE 388 362 385 362 391 Deat, Public Expenditure	117 118 118 119 119 119	430 433 431 430
TELEGRAPHS WAGER ATAL (including ZULULAN: AGRICULTURE AREA BANKS BINTHS, DEATHS, AND COAL PRODUCTION CRIME CURTOMS DUTIES	MARR	 IAGES 		POPULATION		430 433 431 430 431, 43
TELEGRAPHS WAGER ATAL (including ZULULAN: AGRICULTURE AREA BANKS BINTHS, DEATHS, AND COAL PRODUCTION CRIME CUSTOMS DUTIES DERT, MUNICIPAL	MARR	 IAGES		POPULATION	11. 11. 11. 11. 11. 11. 11. 11.	430 433 431 430 431, 43
TELEGRAPHS WAGER ATAL (including ZULULAN: AGRICULTURE AREA BANKS BINTHS, DEATHS, AND COAL PRODUCTION CRIME CURTOMS DUTIES DEST, MUNICIPAL "PUBLIC EDUCATION	MARR	 IAGES 		POPULATION		430 433 431 430 431, 43 431 430 433
TELEGRAPHS WAGES ATAL (including ZULULAN: AGRICULTURE	MARR	 IAGES		POPULATION		430 433 431 430 431, 43 431 433 433
TRLEGRAPHS WAGER ATAL (including ZULULAN: AGRICULTURE AREA BANKS BIRTHS, DEATHS, AND COAL PRODUCTION CRIME CUSTOMS DUTTES DEST, MUNICIPAL PUBLIC EDUCATION EXPENDITURE EXPENDITURE EXPENDITURE EXPENDITURE EXPENDITURE	Mark	IAGES		POPULATION		430 433 431 430 431, 43 431 433 433
TELEGRAPHS WAGES ATAL (including ZULULAN: AGRICULTURE AREA BINTHS, DEATHS, AND COAL PRODUCTION CRIME CUSTOMS DUTIES DERT, MUNICIPAL PUBLIC EDUCATION EXPENDITURE EXPORTS	MARR	IAGES		POPULATION		430 433 431 430 431, 43 431 433 433
TRLEGRAPHS WAGES ATAL (including ZULULAN: AGRICULTURE AREA BANKS BIRTHS, DEATHS, AND COAL PRODUCTION CRIME	MARR	IAGES		POPULATION		430 433 431 430 431, 43 431 433 433
TELEGRAPHS WAGES ATAL (including ZULULAN: AGRICULTURE AREA BANKS BIRTHS, DEATHS, AND COAL PRODUCTION CRIME CUSTOMS DUTIES DEBT, MUNICIPAL PUBLIC EDUCATION EXPENDITURE EXPORTS , OVERLAND GOLD PRODUCTION IMMIGRATION AND EM	MARR	IAGES		POPULATION		430 433 431 430 431, 4 431 433 430 433
TRLEGRAPHS WAGES ATAL (including ZULULAN: AGRICULTURE AREA BANKS BIRTHS, DEATHS, AND COAL PRODUCTION CHIME CUSTOMS DUTIES DEBT, MUNICIPAL PUBLIO EXPENDITURE EXPENDITURE EXPORTS OVERLAND GOLD PRODUCTION IMMIGRATION AND EM IMPORTS , OVERLAND	MARR	 IAGES 		POPULATION		430 433 431 430 431 431 433 433 433 434
TRLEGRAPHS WAGER ATAL (including ZULULAN: AGRICULTURE AREA BINTIS, DEATHS, AND COAL PRODUCTION CRIME CUSTOMS DUTIES DEST, MUNICIPAL PUBLIC EDUCATION EXPENDITURE EXPENDITURE EXPENDITURE YOVERLAND GOLD PRODUCTION IMMIGRATION AND EM IMPORTS OVERLAND LAND GRANTEN, SOLD LAND GRANTEN, SOLD	MARR	IAGES		POPULATION		430 433 431 430 431, 4 431 433 433 434 434 434 434 434
TRLEGRAPHS WAGER WAGER AGRICULTURE AGRICULTURE AREA BANKS BIRTHS, DEATHS, AND COAL PRODUCTION CRIME COAL PRODUCTION CRIME PUBLIC PUBLIC EXPENDITURE EXPENDITURE EXPENDITURE EXPENDITURE EXPORTS OVERLAND GOLD PRODUCTION IMMIGRATION AND EM IMPORTS OVERLAND LAND GRANTED, SOLD LIVE STOCK MANUFACTORIES, &c.	MARR	IAGES		POPULATION	IN I	430 433 431 430 431, 4 431 433 434 434 434 448, 4
TELEGRAPHS WAGER	MARK	 IAGES 		POPULATION	LEIAGES	430 433 431 430 431, 4 431 433 430 433 434 434 448, 4 448, 4
TELEGRAPHS WAGES ATAL (including ZULULAN: AGRICULTURE AREA BANKS BIRTHS, DEATHS, AND COAL PRODUCTION CRIME CUSTOMS DUTIES DEBT, MUNICIPAL PUBLIC EXPENDITURE EXPENDITURE EXPENDITURE EXPENDITURE EXPENDITURE YOVERLAND GOLD PRODUCTION IMMIGRATION AND EM IMPORTS "OVERLAND LAND GRANTED, SOLD LIVE STOCK MANUPACTORIES, &c. METECROLOGY MUNICIPAL FINANCE	MARK			POPULATION	IN I	430 433 431 430 431,41 433 433 433 433 434 434 448,44 435 436
TELEGRAPHS WAGER	MARR	IAGES		POPULATION	IN I	433 431,44 431,44 433 433 433 433 434 448,44 448,44

,				Page.		Page.
RANSVAAL—continued.					'SIERRA LEONE :	
EXPENDITURE				435	AREA	486
EXPORTS	•••	•••	•••	436, 437, 444	BIRTHS, DEATHS, AND MARRIAGES CUSTOMS DUTIES	486 497
Gold Production		•••	•••	448	CRIME	486
IMMIGRATION	•••	•••	•••	434	Debt, Public	489
IMPORTS METEOROLOGY		•••	•••	436, 437 451	EDUCATION	487
Mines	•••	•••	•••	448-9	Expenditure	487, 488
POPULATION	•••	•••	•••	434	EXPORTS	491, 496
POST OFFICE	•••	•••	•••	446	METEOROLOGY	491, 492 500
,	NEY ORI	DERS	•••	447	POPULATION	486
PRICES, ARTICLES	OF COL			449	POST OFFICE	498
" Live Sto Railways		•••	•••	450 447	" " Money Orders	498
REVENUE	•••			435	PRICES	499
SAVINGS BANKS	•••			446	RAILWAY (GOVERNMENT) REVENUE	498
SILVER PRODUCTI	ON	•••	•••	448	REVENUE SAVINGS BANK	487, 488 498
TELEGRAPHS AND	TELEPH	ONES	•••	447	SHIPPING	489-491
Wages	•••	•••	•••	450	WAGES	499
m IIII Day					GAMBIA:	
T. HELENA: AREA				452	AREA	501 501
BIRTHS, DEATHS,	AND MA	RRIAGE	es	452	Births, Deaths, and Marriages Crime	502
CRIME				452	CUSTOMS DUTIES	. 509
CUSTOMS DUTIES	•••			457	Debt, Public	503
DEBT, PUBLIC	•••	•••	•••	453	EDUCATION	501
EDUCATION	•••	•••	•••	452	EXPENDITURE	502
EXPENDITURE EXPORTS	•••	•••	•••	453 455, 456	EXPORTS	505, 508 505
IMPORTS	•••	•••	•••	455	METEOROLOGY	505 511
LIVE STOCK	•••	•••	•••	458	POPULATION	501
METEOROLOGY	•••	•••	•••	459		510
Population		•••	•••	452	POST OFFICE PRICES	510
Post Office	^	•••	•••	457	PRICES	510
Priore ,, Dios	EY ORDI		•••	457 458	C. Propose D. Come	502 509
PRICES MON REVENUE	•••	•••	•••	453	SAVINGS BANK SHIPPING	503, 504
SAVINGS BANK	•••			457	WAGES	511
Shipping	•••	•••	•••	454	1	
WAGES	•••		•••	458	NORTH AMERICA:	
				}	DOMINION OF CANADA:	
AGOS:				1	AGRICULTURE	569-571 512
Area				460	BANKS	560
BIRTHS, DEATHS,	and Mai	RRIAGI	ES	460	BIRTHS, DEATHS, AND MARRIAGES	512
CRIME	•••	•••	•••	461	BOUNTIES PAID ON IRON AND STEEL,	
Customs Duties		•••	•••	468	LEAD, AND BINDER-TWINE	574, 575
DEBT, PUBLIC EDUCATION		•••	•••	462 460	Breweries and Distilleries Canals	572 564, 565
EXPENDITURE	•••	•••	•••	461	COAL PRODUCTION	574
EXPORTS		•••	•••	464, 467	CONSUMPTION OF SPIRITS, BEER, WINE,	٠.٠
IMPORTS	•••	•••	•••	464	AND TOBACCO	572
LIVE STOCK AND		•••	•••	470	CREAMERIES AND CHEESE FACTORIES	572
METEOROLOGY	•••	•••	•••	471	CRIME	515
POPULATION POST OFFICE	•••	•••	•••	460 469	CUSTOMS DUTIES DEBT, PUBLIC	555, 559 519
Ma	EY ORDI	ERS	•••	469	EDUCATION	513, 514
			•••	470	EXPENDITURE	516
RAILWAY (GOVER		•••	•••	470	EXPORTS	526, 527,
REVENUE	•••	•••	•••	461	77	547
SAVINGS BANK		•••	•••	469	FISHERIES	567
Shipping Transit Charge		•••	•••	462,463 468	GOLD PRODUCTION IMMIGRATION	574 513
WAGES		•••	•••	471	IMPORTS	526-528,
***************************************	•••	•••	•••		INSURANCE (LIFE, INLAND MARINE,	
				1	FIRE)	566
OLD COAST:				1 1	IRON AND STEEL PRODUCTION	574
				1 470	Live Stock Meteorology	571 579
AREA CRIME		•••	•••	472 473	METEOROLOGY MINERALS AND METALS PRODUCED	578 574
CUSTOMS DUTIES		•••	•••	482	PATENTS	514
DEBT, PUBLIC		•••	•••	474	POPULATION	512
EDUCATION		•••	•••	472	POST OFFICE	561
Expenditure	•••	•••	•••	473		
EXPORTS		•••	•••	477, 481 477	POSTAL NOTES PRICES, AGRICULTURAL PRODUCTS	561 577
IMPORTS METEOROLOGY	•••	•••	•••	485	, ARTICLES OF USE OR CON-	011
POPULATION		•••	•••	472	SUMPTION	576
Post Office	•••	•••	•••	483	RAILWAYS (GOVERNMENT AND PRI-	
	EY AN	D Po			VATE)	562
76.0	DERS	•••	•••	483	Revenúe	516
" " Мог	•••	•••	•••	484	SAVINGS BANKS	560, 561
" " Mor O Prices				483	Shipping	520-525 525
" " Mor O Prices Railway (Gover	NMENT)	•••	•••			
" " Mor O PRICES RAILWAY (GOVER REVENUE	NMENT)	•••	•••	473	" VESSELS BUILT	
" " MOD O PRICES RAILWAY (GOVER REVENUE SAVINGS BANK	NMENT) 	•••	•••	473 482	", VESSELS BUILT ", REGISTERED TELEGRAPHS AND TELEPHONES	525
" " Mor O Prices RAILWAY (GOVER REVENUE	NMENT)	•••	•••	473	" Decreases	

	Page.		Page.
NORTH AMERICA—continued.		WEST INDIES—continued.	
NEWFOUNDLAND:]	JAMAICA—continued: .	
AGRICULTURE	595	IMPORTS	623 -6 25
AREA	579	LAND GRANTED AND SOLD, &c	634
CUSTOMS DUTIES	592	LIVE STOCK	63 4 635
Debt, Public Education	581 579	METEOROLOGY POPULATION	618
EXPENDITURE	580	Post Office	633
EXPORTS	584, 585, 591	" " MONEY ORDERS PRICES, PRODUCE	633
FISHERIES, WHALE AND SEAL IMPORTS	594 584, 585	RAILWAY (GOVERNMENT)	635 634
LAND OCCUPIED	595	REVENUE	619
LIVE STOCK	595	SAVINGS BANK	633
METEOROLOGY	596 595	SHIPPING	621-623
POPULATION	579	REGISTERED	623
Post Office	594	TELEGRAPHS AND TELEPHONES	633
" " Money Orders Prices	594 595	TRAMWAYS (ELECTRIC) WAGES	634 635
RAILWAYS (GOVERNMENT AND PBI-	""	11 AGES	1 000
VATE)	594		
REVENUE SAVINGS BANK	580 594	WINDWARD ISLANDS:	
SAVINGS BANK SHIPPING	581-583	OM TITOTA	
", Vessels Registered	584	ST. LUCIA:	
TELEGRAPHS AND TELEPHONES	594 596	AREA	636 636
Wages	990	BIRTHS, DEATHS, AND MARRIAGES CRIME	636
	 	CUSTOMS DUTIES	644
vest indies :		DEBT, PUBLIC EDUCATION	638 636
BAHAMAS:	1	EXPENDITURE	637
Anni	597	EXPORTS	640, 643
BIRTHS, DEATHS, AND MARRIAGES	597	IMPORTS	640, 641
Crime	598	METEOROLOGY POPULATION	646 636
CUSTOMS DUTIES	604, 605 599	POST OFFICE	645
DEBT, PUBLIC EDUCATION	597	" " MONEY ORDERS	645
EXPENDITURE	598	PRICES REVENUE	645 637
EXPORTS	601,604	SAVINGS BANKS	645
IMPORTS	601 607	Shipping	638, 639
POPULATION	597	WAGES	646
Post Office	606		
,, ,, Money Orders Prices	606 606	ST. VINCENT:	
REVENUE	598	Anni	647
SAVINGS BANK	605	BIRTHS, DEATHS, AND MARRIAGES	647
SHIPPING TELEGRAPHS	599, 600 606	CRIME	647
WAGES	607	CUSTOMS DUTIES	655 649
		Debt, Public Education	647
TURK'S AND CAICOS ISLANDS:]	EXPENDITURE	648
	608	EXPORTS	650, 651, 6 650, 6 51
AREA	608	Imports	657
CRIME	608	POPULATION	647
CUSTOMS DUTIES	615 609	POST OFFICE	656 65 6
DEBT, PUBLIC EDUCATION	608	PRICES MONEY ORDERS	656
EXPENDITURE	609	REVENUE	648
EXPORTS	611,614	SAVINGS BANK SHIPPING	655 649,650
METEOROLOGY	611, 612 617	WAGES	657
POPULATION	608		
Post Office	615 616	BARBADOS:	
Drivana	616	i i	
REVENUE	609	AGRICULTURE	670 658
SAVINGS BANK	615	BIRTHS, BURIALS, AND MARRIAGES	658
SHIPPING TELEGRAPHS	609-611 616	CRIME	659
WAGES	616	CUSTOMS DUTIES	668 661
•		Debt, Public Education	658
JAMAICA:	1	EXPENDITURE	660
VAMAIVA.	ا مما	EXPORTS	663, 667
A	634 618	Imports	663, 664 671
AGRICULTURE	618	POPULATION	658
Area		POST OFFICE	669
AREA BIRTHS, DEATHS, AND MARRIAGES CRIME	619		669
AREA BIRTHS, DEATHS, AND MARRIAGES CRIME CUSTOMS DUTIES	619 632	,, , Money Orders	C7A
AREA BIRTHS, DEATHS, AND MARRIAGES CRIME	619 632 621	PRIOES	670 670
AREA	619 632 621 618 619	PRIOES RAILWAY (PRIVATE) REVENUE	670 660
AREA BIRTHS, DEATHS, AND MARRIAGES CRIME CUSTOMS DUTIES DEBT, PUBLIO EDUCATION EXPENDITURE EXPORTS	619 632 621 618 619 623, 624, 630	PRIOES	670 660 669
AREA BIRTHS, DEATHS, AND MARRIAGES CRIME CUSTOMS DUTIES DEBT, PUBLIO EDUCATION EXPENDITURE	619 632 621 618 619	PRIOES RAILWAY (PRIVATE)	670 660

			Page.		Page
WEST INDIES—continued.				WEST INDIES—continued,	
WINDWARD ISLANDS—conti	nued.			TRINADAD AND TOBAGO—continued.	
	naeu.				# 00
GRENADA:				REVENUE SAVINGS BANK	703 714
Area Births, Deaths, and Ma		···	672 672	SHIPPING TELEGRAPHS	704-70 714
Crime		• •••	673	WAGES	716
CUSTOMS DUTIES DEBT, PUBLIC	•••	•••	680 674		
EDUCATION	•••	•••	672		
EXPENDITURE	•••	•••	673 676, 679	BERMUDA:	
IMPORTS	•••		676, 677		
METEOROLOGY POPULATION	•••	•••	682 672	AREA BIRTHS, DEATHS, AND MARRIAGES	717 717
POST OFFICE	•••		681	CRIME	718
PRICES " MONEY ORI	ERS	•••	681	CUSTOMS DUTIES DEBT, PUBLIC	725 719
REVENUE			673	Education	717
SAVINGS BANK SHIPPING	•••	•••	680 674, 675	Expenditure Exports	718 721, 72
Wages	•••		682	Imports	721, 72
				METEOROLOGY POPULATION	727 717
				POST OFFICE	725
LEEWARD ISLANDS:				,, ,, Money Orders Prices	726 726
] []	REVENUE	718
AREA Births, Deaths, and Ma	RRIAGE	s	683 683	SAVINGS BANK SHIPPING	725 719-72
CRIME	•••	•••	684	Wages	726
Customs Duties Debt, Public:	•••	•••	696, 697		
ANTIGUA		•••	686		
ST. CHRISTOPHER-NEVIS	• • • • • • • • • • • • • • • • • • • •	•••	687 688	DETENTANT HONDINAG	
MONTSERRAT	• •	•••	688	BRITISH HONDURAS:	
VIRGIN ISLANDS EDUCATION	•	• ••	689 684	AREA	728
EXPENDITURE:			605	Births, Deaths, and Marbiages Crime	728 729
Antigua St. Christopher-Nevi	s	•••	685 685, 686	CUSTOMS DUTIES	736
Dominica	•••	•••	685, 687	Debt, Public Education	730 728
MONTSERRAT VIRGIN ISLANDS	•••	•••	685, 688 685, 689	EXPENDITURE	729
EXPORTS	•••	•••	691, 692, 695 691, 692	Exports	732, 73 732, 73
Imports	•••	•••	701	METEOROLOGY POPULATION	739
POPULATION POST OFFICE	•••	•••	683 698	Post Office	728 737
" " MONEY OR	DERS	•••	699	,, ,, Money Orders Prices	738 738
PRICES REVENUE:	•••	•••	700	REVENUE	729
ANTIGUA	•••	•••	685	SAVINGS BANK SHIPPING	737 730~73
St. Christopher-Nevi Dominica	s	•••	685, 686 685, 687	TRAMWAYS	738
Montserrat	•••		695, 688	Wages	739
Virgin Islands Savings Banks	•••	•••	685, 689 698		
SHIPPING	•••	•••	689, 691	1	
Telegraphs Telephones	•••	•••	700 700	BRITISH GUIANA:	
WAGES		•••	701		,,,,
			1 11	AGRICULTURE	75 4 740
			1	BIRTHS DEATHS, AND MARRIAGES	740
TRINIDAD AND TOBAGO:			[[Customs Duties	741 751
AGRICULTURE			715	Debt, Public Education	742 740
AREA	•••	•••	702	EXPENDITURE	741
BIRTHS, DEATHS, AND MA			702 703	EXPORTS	744, 75 740
CUSTOMS DUTIES	•••	•••	712	IMPORTS	744, 74
DEBT, PUBLIC EDUCATION	•••		704 702	METEOROLOGY MINERALS	756 751.
EXPENDITURE	•••		703	POPULATION	740
EXPORTS IMMIGRATION AND I	 Emigrat	 KOY	706, 712	POST OFFICE	753 753
(Сооые)			702	PRICES, ARTICLES OF USE OR CON-	
IMPORTS LAND GRANTED AND SOL		•••	706, 707 715	SUMPTION PRODUCE	755 754
METEOROLOGY		•••	716	RAILWAY (PRIVATE)	753
POPULATION POST OFFICE	•••		702 714	REVENUE	741 752
" " MONEY OR			714	Shipping	742-74
PRICES RAILWAY (GOVERNMENT)		•••	715 714	TELEGRAPHS AND TELEPHONES WAGES	753 755
					4 (2)

	Page,		Page.
GIBRALTAR: AREA BIRTHS, DEATHS, AND MARRIAGES CUSTOMS DUTIES DEBT, PUBLIO EDUCATION EXPENDITURE EXPORTS OF WINE, SPIRITS, AND TOBACCO IMPORTS OF WINE, SPIRITS, MALT LIQUOR, AND TOBACCO METERORLOGY POPULATION POPULATION POPULATION POPULATION REVENUE REVENUE SAVINGS BANK SHIPPING TELEGRAPHS	757 757 758 762 759 757 758 762 762 764 763 763 763 763 769 769, 760 763 764	MALTA (including Gozo and Comino): AGRICULTURE	773 765 766 766 771 767 766 770, 771 774 776 772 774 773 766 772 774 773 776 777 777 777

APPENDIX.

AREA	FEDERATED MALAY STATES:	1 1	PAHANG:	}
AREA	PERAK:	1	ADVA	796
BIRTHS AND DEATHS	ÅRRA	776		796
Destrict Comparison Compa		1 111		
Debt. Foundation 1977 Exports 797, 798 Expenditure 777 Exports 778 779 Expenditure 777 Exports 778 779 Exports 778 779 Exports 778 779 Exports 778 776 Exports 778		780	DEBT, PUBLIC	
EXPORTS 777		1 1		
EXPENDITURE	EDUCATION	777		
IMMIGRATION AND EMIGRATION 776 IMPORTS 778 FOPDIATION 778 FOPDIATION 778 FOPDIATION 776 FORT OFFICE 800 FORT OFFICE 80	EXPENDITURE			
IMPORTS	EXPORTS			
METEOROLOGY 782 782 785 786 78				
POPULATION				
POST OFFICE MONEY ORDERS 781 TELEGRAPHS AND TELEPHONES 800		1 222		
RAILWAYS (GOVERNMENT)		701	MEVENUE	
Revenue			TELEGRAPHS AND TELEPHONES	
SHIPPING	RAILWAYS (GOVERNMENT)		1	1
BRITISH NORTH BORNEO Solution			<u> </u>	1
AREA		' 205	BRITISH NORTH BORNEO	ł .
RELANGOR:	TELEGRAPHS AND TELEPHONES	. 1 '01	BRITISH NORTH BORNEO.	
SELANGOR:		1 1	AREA	801
AREA	GET. ANCOR .	1		1 000
BIRTHS AND DEATHS		700	EXPENDITURE	
CUSTOMS DUTIES		1 700	EXPORTS	
DEBT, PUBLIC 784 RAILWAYS 803		1 222	IMPORTS	
EDUCATION				
EXPENDITURE	DEBT, PUBLIC	1 707		
EXPORTS		1 467		
Immigration and Emigration 783			Shipping	801
Imports	INMIGRATION AND EMIGRATION	1 200		- 1
METEOROLOGY		1 705		i
POPULATION		700	MDDDIMODY OF SADAWAY.	1
POST OFFICE MONEY ORDERS 788 RAILWAY (GOVERMENT) 788 788 COAL PRODUCTION 808 807 808 REVENUE		1 7700	TERRITORI OF BARAWAK:	1
RAILWAY (GOVERNMENT)		. 788	Appl	804
REVENUE	RAILWAY (GOVERNMENT)			
SHIPPING				
EXPENDITURE				004
NEGRI SEMBILAN :	TELEGRAPHS AND TELEPHONES .	. 788	EXPENDITURE	ا ممد
NEGRI SEMBILAN:	•	į į		1 00= 00#
NEGRI SEMBILIAN: 790		1 1	IMPORTS	
BIRTHS AND DEATHS	NEGRI SEMBILAN:	{ ,	POPULATION	
Births and Deaths	AREA	. 790		
Dept, Public .		. 790	Shipping	
EDUCATION	CUSTOMS DUTIES		WAGES	808
EXPENDITURE	Debt, Public			.
EXPORTS				4
IMMIGRATION AND EMIGRATION 790 TORATE : IMPORTS 792 METEOROLOGY 795 CUSTOMS DUTIES 809 POPULATION 790 EXPENDITURE 809			PRINTER GOT ONON 1GT LANDS PROMI	30
IMPORTS	EXPORTS			u-
METEOROLOGY 795 CUSTOMS DUTIES 809 POPULATION 790 EXPENDITURE 809		700	TORATE:	1
POPULATION 790 EXPENDITURE 809		707	Crismonia Dumina	809
TOPODATION		700		1 000
		" ""		
Typopen Month Okobaka 900		70-		1 000
MAILWAI (IRIVAIL)		7 702	METEOROLOGY	200
REVENUE PARTY INVOLVE		" "		000
TELEGRAPHS AND TELEPHONES 794 REVENUE 809				1 000
	PRINCIPALITY MANAGEMENTS	" '*-	1	1

					Page.		Page,
		-		A	APPENDIX	—continued.	•
GILBERT AND ELI	ICE. 1	SLAN	DS P	RO.		BRITISH SOUTH AFRICA COMPANY'S TERRITORY (RHODESIA):	
Evpnyprmmp.		***	٤.,		010		843
Expenditure Exports		•••	•••	•••	810 810	COAL PRODUCED	846
IMPORTS	•••		•••		810	CUSTOMS DUTIES	844
POPULATION				•••	810	GOLD PRODUCTION	846
REVENUE	•••	•••	•••	•••	810	IMPORTS	843 847
			*		1	Population	843
ZANZIBAR PROTEC	TORA	re.				POPULATION Post Office	845
aminorphic ricorno	201411.	ш.	*			PRICES MONEY ORDERS	845 846
AREA		•••	•••	•••	811	RAILWAYS	846
CUSTOMS DUT DEBT, PUBLIC			•••		814 811	TELEGRAPHS AND TELEPHONES	845
Expenditure			***		811	WAGES	847
EXPORTS IMPORTS	•••		•••	•••	812, 813		l
IMPORTS	•••	•••	•••	•••	812, 813 811	• • • • • • • • • • • • • • • • • • • •	
Population Revenue		•••	•••	•••	811	BECHUANALAND PROTECTORATE:	I
SHIPPING	•••	····	•••		811, 812	AREA	848
						AREA CUSTOMS DUTIES	848
					1	EXPENDITURE	848
BRITISH EAST AFR	CA PR	OTEC	TORA	TE:		IMPORTS POPULATION	848 848
Area		•••			815	POPULATION POST OFFICE	848
CRIME		•••	•••	•••	815	REVENUE	848
Customs Dut	IES	•••	•••	•••	821	!	
Expenditure Exports		•••	•••	•••	815, 816 819, 821		
IMPORTS	•••	•••	•••	•••	819, 820	SOUTHERN NIGERIA PROTECTORATE:	Ì
Imports Meteorology	• •••	•••	•••,	•••	823	1	
POPULATION	•••	•••	•••	•••	815 822	AREA	849 856
RAILWAY (UG REVENUE			•••	•••	815, 816	CUSTOMS DUTIES DEBT, PUBLIC	849
Shipping	•••	•••	•••		816-818	EXPENDITURE	849
TELEGRAPHS A	ND TE	LEPH	ONES	•••	823	EXPORTS	851, 852, 85 851, 852
					1	Imports	858
COMMATTIAND DDOG	TECHEO!	D AME			i i	POPULATION (WHITE)	849
SOMALILAND PROT	EUTO.	KATE	ı:		l 1	POST OFFICE	856
AREA	•••	•••	•••		824	PRICES MONEY ORDERS	857 857
Customs Dut				••• ,	829	RAILWAYS	857
Expenditure Exports		•••	•••	•••	824 826-828	REVENUE	849
IMPORTS				•••	826, 827	SHIPPING TELEGRAPHS	950, 851 857
Population	•••	•••	•••	•••	824	WAGES	857
Post Office Revenue			•••	•••	829 824		
Shipping		•••	•••	•••	825, 826	1	,
TELEGRAPHS		•••	•••	•••	829	NORTHERN NIGERIA PROTECTORATE:	
						AREA	859
WO 137D 1 DD 0007000	0D + m				j i	CUSTOMS DUTIES	861
UGANDA PROTECT	OKAT'				(!	EXPENDITURE	859
AREA			****	•••	830	EXPORTS	860 860
CRIME	•••	•••	••••	•••	830	METEOROLOGY	861
Customs Dut Expenditure		•••	•••	•••	834 830, 831	POPULATION	859
EXPENDITURE	•••	•••	•••	•••	831, 832, 834	POST OFFICE	861 859
IMPORTS	•••		•••	•••	831, 832	REVENUE	000
METEOROLOGY		•••	•••	•••	835 830	` `	1
POPULATION RAILWAYS	•••		•••	•••	830	CYPRUS:	1
Revenue	•••	•••	•••		830, 831		
•					, i	AGRICULTURE	874 862
BRITISH CENTRA	r, A 181	RTCA	PROT	rec-	1 1	AREA	863
TORATE:	الملك	······			į ł	Customs Duties	871-873
						DEBT, PUBLIC	864
AGRICULTURE		•••	•••	•••	840 836	EDUCATION EXPENDITURE	862 863
AREA	•••	•••	•••		836	EXPORTS	866, 870
Customs Dut	IES		•••	•••	840	IMPORTS	866, 867
DERT, PUBLIC		•••	•••	•••	837	LIVE STOCK	874 876
EXPENDITURE EXPORTS		•••	•••		837 838,839	METEOROLOGY	862
EXPORTS	•••	•••	•••	•••	838, 839	POST OFFICE	873
Live Stock	•••				841	Money Orders	874
METEOROLOGY		•••	•••	•••	842 836	PRICES	875 874
POPULATION PRICES	•••	•••		•••	836 841	RAILWAYS	863
RAILWAYS	•••	•••	• •••	•••	840	SAVINGS BANK	873
REVENUE	•••	•••		•••	837	SHIPPING,	864,865
TELEGRAPHS WAGES	••• •		•••	•••	840 841	TELEGRAPHS	873 875
					1 011	WAGES	, ,,,,

13

xiii

The following Statements have been inserted for the first time in the present Publication.

Colony, &c.	No. of New Table.	Subject Matter.	Page of Volume.
	15	Postal Statistics	11
STRAITS SETTLEMENTS {	18	Railway Statistics	12
VICTORIA	40	NUMBER OF MANUFACTORIES, WORKPEOPLE EMPLOYED,	179
ſ	20	AND QUANTITY OF GOODS PRODUCED. POSTAL REVENUE AND EXPENDITURE	223
WESTERN AUSTRALIA	22	Postal Notes	224
Į.	30	NUMBER OF MANUFACTORIES, WORKPEOPLE EMPLOYED,	227
ſ	1-4	AND QUANTITY OF GOODS PRODUCED. TRADE RETURNS FOR AUSTRALIA AS A WHOLE WITH	275-298
AUSTRALIAN COMMON-	5	PLACES OUTSIDE THE COMMONWEALTH, IMPORT DUTIES ON PRINCIPAL ARTICLES	299
WEALTH.	6	Excise Duties	303
(7	BOUNTIES	304
BASUTOLAND	8	LIVE STOOK	429
ï	3	DETAILS OF REVENUE AND EXPENDITURE	430
ORANGE RIVER COLONY	6-8	" TRADE	431-2
Į,	9	SAVINGS BANK	433
ſ	2	BIRTHS, DEATHS, AND MARRIAGES	434
	3	EDUCATION	434
,	4	CRIMINAL STATISTICS	435
	12-13	SAVINGS BANKS	446
	14-16	Post Office, Money Order, and Telegraph Statistics	446-7
**************************************	18	GOLD MINING STATISTICS	448
TRANSVAAL	19	QUANTITY AND VALUE OF DIAMONDS AND SILVER PRO-	448
	20	DUCKD. PERSONS EMPLOYED IN COAL AND DIAMOND MINES	449
	21	AVERAGE PRICES OF ARTICLES OF USE OR CONSUMPTION	449
	22	" " Live Stock	450
	23	" Rates of Wages	450
	24	RAINFALL	451
LEEWARD ISLANDS	30	TELEPHONES	700
BRITISH NORTH BORNEO	3	IMPORTS AND EXPORTS OF PRINCIPAL ARTICLES	801
SARAWAK, TERRITORY OF	12	COAL PRODUCTION	808
BRITISH CENTRAL AFRICA PROTECTORATE.	2	Criminal Statistics	836
BECHUANALAND PROTEC-}	3	Postal Statistics	848
NORTHERN NIGERIA, PRO-	8	POSTAL STATISTICS	861

COMMERCIAL, LABOUR, AND STATISTICAL DEPARTMENTS,

BOARD OF TRADE,

October, 1905.

H. LLEWELLYN SMITH.

STRAITS SETTLEMENTS.

No. 1:—ESTIMATED AREA and POPULATION of EACH SETTLEMENT according to the CENSUS taken in each of the Years 1891 and 1901.

						P	OPULATI	ON.				
SETTLEMENTS.	ESTI- MATED	Wii	ITE.			Coron	TRED.				Тотац,	
SETTLEMENTS.	AREA.	(a)		Chinere.		Malays.		Other Nationalities.				
	(d)	Males.	Females.	Males.	Females.	Males.	Females.	Males.	Females.	Males.	Females.	Total.
						Census	ог 1891.					
Singapore	Sq. Miles. 247	6,218	2,883	100,446	21,462	20,899	15,093	13,767	3,786	141,330	43,224	184,554
Penang, Province Wellesley, and Dindings.(b)) (c) 600	1,784	1,293	69,569	18,351	54,049	52,707	27,482	10,383	152,884	82,734	235,618
Malacca	625	909	985	14.226	3,935	33,925	36,400	1,277	513	50,337	41,833	92 170
Тотаг,	(c) 1,472	8,911	5,161	181,211	43,748	108,873	104,200	42,526	14,682	344,551	167,791	512,312
		-				CENSUS	of 1901.					
Singapore	247	4,924	3,561	130,367	33,674	20,260	15,820	15,324	4,625	170,875	57,680	228,555
Penang, Province Wellesley, and Dindings. (b)	(c) 600	1,671	1,500	78,776	24,648	53,027	52,973	28,333	12,279	156,807	91,400	248,207
Malacca	625	813	865	15,061	4,407	34,624	38,351	971	392	51,469	44,018	95,487
TOTAL	(0) 1,472	7,408	5,926	219,201	62,729	107,911	107,147	44,628	17,296	379,151	193,098	572,249

No. 2 .- NUMBER of BIRTHS and DEATHS which were registered in the COLONY of the STRAITS SETTLE-MENTS in each of the Years 1901, 1902, and 1903.

							DEATHS.			
		Y	ears.			Males.	Females.	TOTAL,	DEATHS.	1
	1901	•••		•••		7,573	6,995	14,568	22,876	
	1902	•••	•••	•••	!	7,512	7,009	14,521	24,970	١.
	1903	•••	•••	•••		Not	stated.	15,509	(a) 23,242	

(a) Approximate figures.

21405

Note.—The estimated population of the Colony (including the Cocos-Keeling Islands) was 589,881 (392,771 males and 197,110 females) in 1993. Full details are not available.

(a) Inclusive of the British Military population (1,322 males and 31 females in 1891, and 417 males and 78 females in 1901).

(b) In 1891 the total population of Province Wellesley numbered 103,117, and of Dindings 3,615; in 1901 the figures were—for Province Wellesley 115,264, and for Dindings 4,113.

(c) Including Trans-Krean territory, 17 square miles.

(d) Exclusive of the area (54 square miles) of the Cocos-Keeling Islands, which is now included in the boundaries of the Straits Settlements under an Order-in-Council dated 20th May, 1903. The total area of the whole Colony was 1,526 square miles at the end of 1903.

No. 3.—Number of Schools and Average Enrolment of Scholars in each Settlement in each of the Years 1901, 1902, and 1903.

g.,,,,,			Number of	Average	ENROLMENT OF	Scholars.
SETT	LEMENTS.		Schools.	Males.	Females.	Total.
				19	001.	·
Singapore			39	4,520	916	5,436
Penang and I	Province We	llesley	90	5,340	979	6,319
Malneca			83	3,522	401	3,923
	Тотац		212	13,382	2,296	15,678
				1:	902.	State for a supplying the Special Spec
Singapore			38	4,827	992	5,819
Penang and I	Province We	llesley	(a) 92	5,712	891	6,603
Malucca			84	4,829	441	5,270
	TOTAL		214	15,368	2,324	17,692
			and the second comment of the second comments	19	03.	
Singapore	•••		35	4,852	1,033	5,885
Penang and I	Province We	llesley	91	5,715	939	6,654
Malacca			83	5,126	456	5,582
	TOTAL		209	15,693	2,428	18,121

⁽a) Exclusive of 1 school, closed from the middle of the year.

No. 4.—Number of Persons Apprehended, Convicted, and Acquitted in each of the Years 1901, 1902, and 1903.

				1901.	1902.	1903.
Number of Persons Apprehended	or Summone	:D { Pe	ngapore mang nlacca	38,383 24,581 2,591	30,973 23,240 3,064	37,590 21,014 2,500
		Number of	Persons	Convicted. (a))	Number of
	For Offences against Property.	For Offences against the Person,	For Gambling	For other Offences.	TOTAL.	PERSONS ACQUITTED OR DISCHARGED
				1901.		·
In Police Magistrates' Courts: Singapore Penang Malacea	1,753 1,520 134	945 1,226 189	3,828 1,738 143	25,434 13,627 1,265	31,960 18,111 1,731	5,775 5,886 792
In Superior Courts (b): Singapore Penang Malacca	236 166 18	42 36 12		72 55 3	350 257 33	281 320 31

⁽a) Including persons "cautioned and discharged" by Magistrates in Police Magistrates' Courts,(b) Including persons tried in Courts of two Magistrates,

Copyright (c) 2006 ProQuest Information and Learning Company. All rights reserved.

No. 4.—Number of Persons Apprehended, Convicted, and Acquitted in each of the Years 1901, 1902, and 1903-continued.

		Number of	Persons Con	NVICTED. (a)		Number of
	For Offences against Property.	For Offences against the Person.	For Gambling.	For other Offences.	Total.	PERSONS ACQUITTED OR DISCHARGED.
			19	002.		
In Police Magistrates' Courts :						
Singapore Penang Malacca	1,715 1,448 172	976 1,302 146	3,378 1,673 138	18,566 12,015 1,855	24,635 16,438 2,311	5,818 6,246 632
In Superior Courts (b):				•		
Singapore Penang Malacca	252 185 16	25 34 6	2	25 28 1	302 247 23	201 325 54
			1	903.		
In Police Magistrates' Courts:						
Singaporo Penang Malacca	1,680 1,448 165	1,065 1,303 208	5,987 2,524 130	23,229 9,826 1,375	31,961 15,101 1,878	5,272 6,523 531
In Superior Courts (b):				•		
Singapore Penang Malacca	164 162 20	67 48 9	6 6 2	9	293 279 49	97 338 37

 ⁽a) Including persons "cautioned and discharged" by Magistrates in Police Magistrates' Courts.
 (b) Including persons tried in Courts of two Magistrates.

No. 5 .- TOTAL GROSS AMOUNT of the PUBLIC REVENUE and EXPENDITURE in each of the Years 1901, 1902, and 1903.

		1901.	1902,	1903.
Deputation	{ Dollars & £ Dollars }	7,011,686 674,828 7,315,000 701,021	7,754,733 662,383 7,600,731 649,229	7,958,496 696,368 8,185,952 716,271

Notes.—Conversions into £ Sterling have been made at the rate of 1s. 11d. per dollar for 1901, 1s. 3½d. for 1902, and 1s. 9d. for 1903.

The Straits Settlements silver dollar is the standard coin of the Colony, by Proclamation of October 5th, 1903, issued under the Straits Settlements (Coinage) Order in Council of June 25th, 1903, and under the same Order in Council, the Mexican dollar as well as the British and Hong Kong dollars under an Order in Council of February 2nd, 1895, were treated as its equivalent. Under Notice of August 24th, 1901, Mexican, British and Hong Kong dollars cased to be legal tender in the Straits Settlements from April 15th, 1899.

No. 6.—Gross Amount of the various Branches of the Public Revenue and Expenditure during the Year 1903.

Branches of Revenue.	GROSS AMOUNT.	Branches of Expenditure.	GROSS AMOUNT.
	Dollars.		Dollars.
Light Dues	209,649	Governor	79,351
Shipping Fees (Survey, Registration.	53,273	Colonial Secretary and Resident Coun- cillors.	114,216
&c.).	00,510	Cadets	31,162
TI D	i	Land Office	66,061
Land Revenue: Premiums on Grants	64,602	Forest Department District Offices	23,781 180,819
Special Sales of Town	243,837	Government Printing Office	45,352
Lands.	! .	Treasury	285,823
Rents Timber Royalty, Registration Fees,	303,476 58,152	Audit Office Supreme Courts	39,118 139,569
«с.	50,1.12	Attorney General, Sheriffs, Courts of Requests, &c.	109,608
Licenses: (a)		Registry of Deeds	4,543
Opium Spirits	3,732,000 843,600	Police Courts	91,438 870,876
Pawnbrokers'	225,470	Police and Gaols Education	336,208
Other	55,092	Post Office	345,426
	, i	Telephone Exchange	12,677
Stamps: Revenue	501 517	Harbours, Lighthouses, &c	346,974
Judicial	501,517 101,160	Public Works and Survey Department Cost of Survey of Singapore and Din-	213,941 28,190
		dings.	•
Fines, Forfeitures, and Fees of Court	106,498	Works and Buildings	819,507 399,118
Fees of Office (registration of deeds, inspection of animals, and Chinese	160,909	Railways (including construction of Singapore-Johore Railway).	251,261
immigration fees, &c.).		Military Expenditure	1,502,616
Postal Receipts	427,978	Expenditure under Volunteers ordinance.	63,805
Telegraphs and Telephones	27,521	Ecclesiastical	23,814
Railway Receipts (b)	135,485	Hospitals and Public Health Pensions and Superannuations	[510,968 313,421
	/12017	Charitable Allowances	16,428
Reimbursements:	00.12	Interest on Loan	6,000
From Municipalities Hospital Charges	80,467 54,180	Interest on Deposits, and Exchange Allowances on Salaries.	70,558
Survey Fees	17,931	Transport	19,262
Government School Fees	29,265	Stationery for all Departments	13,307
Expenses incidental to "Currency Note Ordinance, 1899."	59,487	Library, Museum, and Botanic Gardens Chinese Protectorate and Indian Immi- gration Department.	44,811 75,254
Prisons : Sale of Prison-made Goods, subsis-	18,611	Land and Houses Purchased Queen Victoria Memorial (Enlargement	(c) 544,375 50,000
tence of prisoners recoverable,	•	of Town Hall).	70 414
&c. Other	57,683	Miscellaneous	73,314
Interest on Investments, Profit on Exchange, &c.	173,371	1	
Rates and Taxes collected in Country Districts.	150,939	;	
Christmas Island Revenue	30,299	:	
Miscellaneous	33,041	• •	
(Dollars	7,958,196	(Dollars	8,185,952
TOTAL	· · ·	TOTAL }	710 071
(ع)	696,368	(*)	716,271
Loans raised Dollars	300,000		

Note.—Conversions into £ Sterling have been made at the rate of 1s. 9d. per dollar. See note to Table No. 5, p. 3.

PUBLIC DEBT, 1903.—A sum of \$300,000 was borrowed in 1903 from the Federated Malay States for the purpose of extending the Penang pier.

⁽a) There are no imported uties per sa in the Straits Settlements, but the right of levying duties on optium and spirituous liquors, whether imported or not, is farmed under Ordinanca No. 4 of 1870. The liveness in force in 1903 were farmed for three years from January 1st, 1901.

(b) The railway from Singapore to Kranji was opened for traffic at the beginning of the year. The Singapore-Johoro and the Malacca railways were under construction.

(c) Including \$477,086 paid during the year for acquisition and compensation for land for the railway extension.

A 3

No. 7.—TOTAL GROSS AMOUNT of the RECEIPTS and PAYMENTS of the MUNICIPALITIES of SINGAPORE, PENANG, and MALACCA in each of the Years 1901, 1902, and 1903.

	_		Singapore			Penang.		Malacca.		
	-	1901.	1902.	1903.	1901.	1902.	1903.	1901.	1902,	1903.
Receipts	{ Dollars	1,500,017	1,532,817	1,850,740 161,940	716,133 68,629	816,785 69,767	584,329 51,129	30,595 2,932	32,496 2,776	31,801 3,045
Payments	`. (Dollars	1,436,612	1,491,455	1,717.492		874,872	8°3,542	31,807	31,023	32,593
'	l £	137,675	127,395	150.281	53,793	71,729	77,310	9,336	2,650	2,852

Note.—Conversions into £ Sterling have been made at the rate of 1s. 11d, per dollar for 1901, 1s. 83d, for 1902, and 1s. 9d, for 1903. See note to Table No. 5, p. 3.

No. 8.—RECEIPTS and PAYMENTS of the MUNICIPALITIES of SINGAPORE, PENANG, and MALACCA during the Year 1903.

RECHIPTS. SINGAPORE: Rates on Houses, Buildings, and I Land		PAYMENTS. SINGAPORE: Salaries and Office Contingencies	Guoss Amount. Dollars.
Rates on Houses, Buildings, and I Land	839.531	Singarore:	Dollars.
Rates on Houses, Buildings, and I Land		Calculate and Other Conditions of the	
Land			201,133
Land		Roads and Bridges	375,393
Taxes Fees and Licences		Sanitary and Scavenging	200,759
	113,702	Markets	10,798
	111,267	Registration Fees	47,853
Fines	56,121	Waterworks	124,630
Rents—Market		Slaughter Houses	85,273 30,729
Water Rates	311,492	Fire Brigade	17,854
" Fittings, &c., supplied to !		Pumping expenses during drought	12,000
private persons	38,617	Contribution to Victoria Memorial I	34,000
Compensation for land acquired by \	129,357	Hall }	21/1/10
the Government	•	Contribution to Government for Police	48,000
Premium on 50 Loan Interest	2,814 19,676	** * * * * * * * * * * * * * * * * * * *	55,412
Miscellaneous	27,888	Donation to Superannuation Fund	15,485
	10000	Interest and Sinking Fund	197,903
j		Works, Buildings, Piers, and Canals	22,018
TOTAL (Dollars	1,850,740	Exchange Allowances	1,550
\\\\\\\\\\\\\\\\\\\\\\\\\\\\\\\\\\\\\\	161,910	Special Services	118,412
į į	···	Miscellaneous	58,260
i		TOTAL Dollars	1,717,492
		TOTAL POINTS	150,281
PENANG:		PENANG:	
		Establishments and Contingencies	130,652
Rates (exclusive of Water Rates)	176,142	Roads and Bridges	100,983
Taxes	65,019 55,310	Caniforn and Continueling	95,177
Other	12,378	Lighting	22,290
Water Rates	126,017	Lighting	30,423
Abattoirs—Fees and Rents i	23,728	Works and Buildings Contribution to Government for)	46,699
Fees of Office	18,316	1 11-11-0	21,000
Reimbursements	74,082	Interest	43,900
Interest Advances refunded	15,704 18,120	Sinking Fund	17,000
Miscellaneous	4,518	Advances made	13,120
.diaccinantona	*,010	Miscellaneous	48,764
	·	momes (Dollars	572,998
TOTAL { Dollars	584,329	TOTAL POLIATS	50,137
1012" " \ £	51,129	, ~ ,	
ŀ		Government Loans Repaid Dollars	5,000
Receipts from Loans Dollars	Nil. (a)	Expenditure from Loans ,	305,544
	, ()	, Nau	200 7 10
		TOTAL Dollars	883,542 77,310
TOTAL { Dollars	581,329	· · · · · · · · · · · · · · · · · · ·	******
101/A" "] &	51,129	MALACCA: Salaries and Office Contingencies	11,175
ļ.		Roads and Bridges	8,008
	i	Sanitary and Scavenging	3,305
Malacca:		Lighting	2,081
		Works and Buildings	328
Rates (Houses and Lands)	21,732	Contribution to Government for 1	4,210
Taxes	9,047	Water Supply	525
Miscellaneous	2,040 1,982	Interest	2,461
	.,,,,,,		-1.0.
	Ì	TOTAL [Dollars	32,093
	1	TOTAL { £	2,808
		Town Donald	
		Loan Repaid Dollars	500
Tomas (Dollars	34,801	Comer Dollars	32,593
TOTAL TOTIALS	3,045	TOTAL { DOTALS	2,852
	.,		

Note,—Conversions into £ sterling have been made at the rate of 1s. 9d. per dollar. See note to Table No. 5, p. 3.

(a) There was a bank overdraft in Penang of \$59,131 in 1903.

21405

No. 9.—NUMBER and TONNAGE of VESSELS (exclusive of NATIVE CRAFT and of VESSELS under 50 Tons) Entered and Cleared in the Foreign Trade and in the Trade between the Settlements in each of the Years 1902 and 1903.

				ENT	ERED.	**		OLE	ARED.	
Sitti	LEMENTS.		1	902.	1	903.	1:	002,	1	903.
			Number.	Tons.	Number.	Tons.	Number,	Tons.	Number.	. Tons.
	*					IN FOREIG	ON TRAD	Е.		
Singapore		•	1,508	5,431,530	4,667	5,722,102	4,598	5,502,672	4,778	5,771,716
Penang	.,	,,,	2,100	2,285,237	2,296	2,485,069	2,105	2,283,637	2,353	2,505,819
Malacca		•••	874	181,191	958	217,134	776	146,712	982	199,064
	TOTAL	***	7,491	7,89%,258	7,921	8,124,603	7,479	7,933,021	8,113	8,476,599
							ł .	-	l	<u> </u>
				1:	N TRADE	BETWEEN	THE S	ettlemen	TS.	
Singapore		•••	479	219,925	549	255,855	488	190,513	512	221,946
Penang	•••	•••	330	270,795	393	362,452	330	270,795	323	335,988
Malacca			615	140,338	656	137,934	713	175,117	632	156,004
	Тотак	•••	1,424	631,058	1,598	789,241	1,531	636,425	1,467	713,938
					•		1		1	
			TOTAL	IN FOREIG	N TRADI	ZI DZA	TRADE B	ETWEEN T	HE SETT	LEMESTS
Singapõre : Sailing	,	•••	TOTAL	1N FOREIC	TRADI	25,093	TRADE B	18,930	HE SETT	LEMENTS
• •	*** ***					1	T			27,69
Sailing	 Total	•••	18	21,638	46	25,093	46	18,930	52	27,690 5,965,96
Sailing		•••	18	21,638 5,629,917	46 5,170	25,093 5,986,161	2 ¹ 010 46	18,930 5,674,255	52	27,690 5,965,96
Sailing Steam		•••	18	21,638 5,629,917	46 5,170	25,093 5,986,161	2 ¹ 010 46	18,930 5,674,255	52	27,694 5,965,965 5,993,665
Sailing Steam Penang:		•••	18 1,939 4,987	21,638 5,629,917 5,651,455	3,170 5,216	25,093 5,986,164 6,011,257	46 5,010 5,086	18,930 5,674,255 5,693,185	5.238 5.238 5.290	27,694 5,965,965 5,993,665 2,485
Sailing Steam Penang: Sailing	Тотац		18 1,939 4,987	21,638 5,629,917 5,651,455	3,170 5,216	25,093 5,986,164 6,011,257	46 5,010 5,086	18,930 5,674,255 5,693,185	52 5,238 5,290	27,69 5,965,96 5,993,663 2,48 2,839,32
Sailing Steam Penang: Sailing Steam Malacca:			18 1,939 4,987 2 2,137	21,638 5,629,917 5,651,455 1,075 2,551,957	5,170 5,216 2 2,687	25,093 5,986,161 6,011,257 2,185 2,845,036	46 5,010 5,086 2 2,133	18,930 5,674,255 5,693,185 1,075 2,533,357	52 5,238 5,290 2,290	27,69 5,965,96 5,993,663 2,48 2,839,32
Sailing Steam Penang: Sailing Steam			18 1,939 4,987 2 2,137	21,638 5,629,917 5,651,455 1,075 2,551,957	5,170 5,216 2 2,687	25,093 5,986,161 6,011,257 2,185 2,845,036	46 5,010 5,086 2 2,133	18,930 5,674,255 5,693,185 1,075 2,533,357	52 5,238 5,290 2,290	1
Sailing Steam Penang: Sailing Steam Malacca:			18 1,939 4,987 2 2,137	21,638 5,629,917 5,651,455 1,075 2,551,957	46 5,170 5,216 2 2,687 2,689	25,093 5,986,161 6,011,257 2,185 2,845,036	46 5,010 5,086 2 2,133	18,930 5,674,255 5,693,185 1,075 2,533,357	52 5,238 5,290 2,290	27,69 5,965,96 5,993,663 2,48 2,839,32
Sailing Steam Penang: Sailing Steam Malacca: Sailing			18 1,939 4,987 2 2,437 2,439	21,638 5,629,917 5,651,455 1,075 2,651,957 2,556,032	46 5,170 5,216 2 2,687 2,689	25,093 5,986,161 6,011,257 2,185 2,845,036 2,847,521	46 5,010 5,086 2 2,133 2,435	18,930 5,674,255 5,693,185 1,075 2,553,357 2,554,432	52 5,238 5,290 2,671 2,671	27,694 5,965,965 5,993,665 2,485 2,839,32 2,841,800
Sailing Steam Penang: Sailing Steam Malacca: Sailing	TOTAL TOTAL TOTAL		18 1,939 4,987 2 2,437 2,439 1,489	21,638 5,629,917 5,651,455 1,075 2,551,957 2,556,032 321,829	46 5,170 5,216 2 2,687 2,689	25,093 5,986,161 6,011,257 2,185 2,845,036 2,847,521	46 5,040 5,086 2 2,133 2,435	18,930 5,674,255 5,693,185 1,075 2,553,357 2,554,432	52 5,238 5,290 2 2,673 2,676	27,694 5,965,965 5,993,665 2,485 2,839,32 2,841,800
Sailing Steam Penang: Sailing Steam Malacca: Sailing Steam Total	TOTAL TOTAL TOTAL		18 4,939 4,987 2 2,137 2,439 1,489	21,638 5,629,917 5,651,455 1,075 2,551,957 2,556,032 321,829 321,829 22,618	2 2,687 2,689	25,093 5,986,161 6,011,257 2,185 2,845,036 2,847,521 355,068 355,068	46 5,040 5,086 2 2,133 2,435	18,930 5,674,255 5,693,185 1,075 2,553,357 2,554,432	52 5,238 5,290 2 2,673 2,676	27,694 5,965,965 5,993,665 2,485 2,839,32 2,841,805
Sailing Steam Penang: Sailing Steam Malacea: Sailing Steam Total	TOTAL TOTAL TOTAL		18 1,939 4,987 2 2,437 2,439 1,489	21,638 5,629,917 5,651,455 1,075 2,551,957 2,556,032 321,829	2,687 2,689	25,093 5,986,161 6,011,257 2,185 2,845,036 2,847,521 355,068	2 2,133 2,435 	18,930 5,674,255 5,693,185 1,075 2,533,357 2,551,432 921,829	52 5,238 5,290 2,673 2,673 2,676	27,69 5,965,96 5,993,663 2,48 2,839,32 2,841,80 355,06

Note.—Exclusive of the number and tonnage of Warships, Transports, and Ynchts, and of vessels under 50 tons. During the year 1903, 275 Warships, Transports, and Yachts, of a tonnage of 633,665, entered, and 274, of a tonnage of 633,290, cleared, at ports in the Colony.

STRAITS SETTLEMENTS.

No. 10.—NUMBER and TONNAGE of NATIVE CRAFT, and VESSELS under 50 Tons, ENTERED and CLEARED, inclusive of TRADE between the SETTLEMENTS, in each of the Years 1902 and 1903.

					ENTI	ered.		CLEARED.				
SETTLEMENTS.				1902.		1903.		1902.		1903,		
				Number.	Tonnage.	Number.	Tonnage.	Number.	Tonnage.	Number.	Tonnage.	
Singapore		•••		10,205	563,422	10,974	623,060	10,157	570,181	10,606	612,926	
Penang		•••	••	5,173	169,734	5,083	172,226	5,221	172,327	4,999	172,320	
Malacca	•••	***	•••	1,330	21,322	1,278	20,099	1,425	22,850	1,363	19,734	
	Тота	J	•••	16,708	751,478	17,335	815,395	16,803	765,658	16,968	804,930	

Note.-For Malacca, the particulars are for "Native Craft" only.

No. 11.—Total Value of Imports and Exports(a) of Merchandise and of Bullion and Specie, into and from each of the Straits Settlements, in each of the Years 1901, 1902, and 1903.

ADE		Dollars, 226,753,144 22,346,632 249,100,076	Dollars, 239,737,898 34,252,993 273,990,891	1903. SINGA Dollars, 248,444,023 43,652,918	1501. PORE. Dollars. 188,377,375 17,612,868	1902. Dollars. 202,116,246 24,829,979	1903. Dollars. 201,081,701
	•••	226,753,144	239,737,898	Dollars, 248,444,023	Dollars. 188,377,375	202,116,246	204,081,701
	•••	226,753,144	239,737,898	248,444,023	188,377,375	202,116,246	204,081,701
•••	•••	226,753,144	239,737,898	248,444,023	188,377,375	202,116,246	204,081,701
***			·	43,652,918	17,512,868	24,829,979	
• •••	***	219,100,076	273,990,891			-	45,751,568
				292,096,941	206,320,243	226,946,225	219,833,269
		-	was annual and a second and	PEN.	ANG.		· <u>*</u>
, ,	•••	56,151,228	71,171,451	89,116,652	56,164,085	70,773,235	67,210,536
•••	•••	4,817,174	5,977,761	8,636,295	3,478,972	2,936,790	6,792,242
•••	•••	60,998,402	77,149,212	97,752,817	59,643,057	73,710,025	74,002,778
		+ - ¥ - ·		MAL	AÇÇA.	lan Yapania	
		266,611	333,471	304,650	568,121	790,361	973,631
•••	•••	16,005	9,940	6,107	21,819	27,213	37,463
•••	•••	282,616	343,411	310,757	289,970	817,617	1,011,094
			TOTAL	FOR STRAI	TS ST/TTLE:	MENTS.	
•••	•••	283,171,283	311,242,820	337,865,224	245,109,581	270,679,845	272,265,868
***	•••	27,209,811	40,240,694	52,295,820	21,443,689	27,793,982	52,581,273
j De	ollars	310,381,094	351,483,514	390,160,545	266,553,270	301,178,827	324,817,141
j	£	29,744,855	30,022,550	84,139,048	25,544,688	25,750,889	28,424,125
	·			4,847,174 5,977,761 60,998,402 77,149,212 266,611 333,471 16,005 9,940 282,616 343,411 283,171,283 311,242,820 27,209,811 40,240,694 } Dollars 310,381,094 351,483,514 g 29,744,855 30,022,550		4,847,174 5,977,761 8,636,295 3,478,972 60,998,402 77,149,212 97,752,847 59,643,057 MALACCA 266,611 333,471 304,650 568,121 16,005 9,940 6,107 21,849 282,616 343,411 310,757 589,970 TOTAL FOR STRAITS SF/TTLE 283,171,283 311,242,820 337,865,224 245,169,581 27,209,811 40,240,694 52,295,320 21,443,689 } Dollars 310,381,094 351,483,514 390,160,545 266,553,270 29,744,855 30,022,550 84,139,048 25,544,688	

41402

No. 11.—TOTAL VALUE of IMPORTS and EXPORTS (a) of MERCHANDISE and of BULLION and SPECIE into and from each of the STRAITS SETTLEMENTS in each of the Years 1901, 1902, and 1903-continued.

		,			1	Imports.			Exports.	
		•			1901.	1902.	1903.	1901.	1902.	1903.
IN TRADE BETW		r C.m	·	11°m.	•		SING	APORE.		
Merchandise	BEN CH		IDEMI	,,, i.e.	4,987,675	6,397,764	6,991,419	6,464,062	7,214,276	7,495,079
Bullion and Sp	ecie	••:	•••		40,561	128,006	177,243	321,521	64,084	380,145
·	TOTAL	•••		••.	5,028,239	6,525,770	7,168,653	6,788,583	7,278,360	7,875,224
							PEN	ANG.		
Merchandise	•••				2,355,345	2.179,503	2,281.110	2,985,091	2,715,343	1,619,253
Bullion and Sp	ecie				363,000	30,180	361,820	8,300	23,700	2,095
	ллтоп			••	2,718,345	2,209,683	2,645,960	2,993,391	2,739,043	1,621,348
ı					mental to the second sec		MAL	ACCA.		
Merchandise					2.385,656	2,708,703	3,057,783	2,255,075	2,402,141	2,296,372
Bullion and Sp	ecic		•••	•••	6,875	7,148	4,612	163,486	141,565	58,620
	Total	•••	•••	•••	2,392,531	2,715,851	3,062,395	2,418,561	2,543,706	2,354,992
						TOTAL	FOR STRA	ITS SETTLE	MENTS.	
Merchandise			•••		9,728,676	11,285,970	12,333,333	11,701,228	12,331,760	11,410,704
Bullion and Spa	ecie		•••	•••	410,439	165,331	543,675	196,307	229,349	440,860
	Тотль		∫ Do	llars	10,139,115	11,451,304	12,877,008	12,200,535	12,561,109	11,851,561
	,,,,,,,	••	Ì	£	971,665	978,132	1,126,738	1,169,218	1,072,928	1,037,012
TOTAL IN FOR TRADE BETWE	ELIGN THE	TRADE SETT	LEMEN	IN NTS.						
Merchandise			Do	llars	292,899,959	322,528,790	350,198,558	256,813,809	286,011,605	283,676,572
actommuse	•••	•••	1	£	28,069,579	27,549,331	30,642,374	24,611,323	24,430,158	21,821,700
Bullion and Sp	ecio		J Do	llars	27,620,250	40,406,028	52,838,995	21,939,996	28,023,331	58,022,133
Danion and Sp		•••	}	£	2,616,911	3,451,348	4,623,412	2,102,583	2,393,659	4,639,437
	Тотль		(Do	llars	320,520,209	362,934,818	403,037,553	278,753,805	314,034,936	336,698,705
	COLAB	•••	l	E,	30,716,520	31,000,682	35,265,786	26,713,906	26,823,817	29,461,137

Note.—Conversions into £ sterling have been made at the rate of 1s. 11d. per dollar for 1901, 1s. 8½d. for 1902, and 1s. 9d. for 1903. See note to Table No. 5, p. 3.

(a) In the Return of Imports and Exports of the Straits Settlements for the year 1903 it is stated that "Imports "represent goods sent to the different Settlements for consumption and distribution, but do not include goods sent to other "countries vid Singapore and Penang, either when transhipped direct or stored till the arrival of an outgoing vessel.

"In the great majority of cases, the country shown is that of production, but the first port of shipment is as a rule "declared, and Switzerland, for instance, which has no scaboard, does, consequently, not appear in the returns.

"Goods intended for countries on the Continent of Europe are frequently shipped to ports situated in another country, "so that for comparative purposes it will be found more convenient to take the Continent of Europe as a whole.

"Exports are generally credited to the country in which the final port of discharge is situated, but large quantities of produce are shipped on optional bills of lading, and in such cases the first country named is credited with the trade."

9

No. 12.—TOTAL VALUE of IMPORTS and EXPORTS in FOREIGN TRADE (including Bullion and SPECIE) from and to EACH COUNTRY in each of the Years 1901, 1902, and 1903.

•		Imports,			EXPORTS.	
Countries.	1901.	1902.	1903.	1901.	1902.	1903.
United Kingdom	Dollars. 32,521,854	Dollars. 33,957,147	Dollars. 40,148,761	Dollars. 54,227,488	Dollars. 62,297,698	Dollars. 67,102,661
British Possessions and Protectorates:						
Gibraltar Malta	6,290 5,932	8,684 4,148	10,993 6,303	-	200 2,500	
Mauritius	36,372	19,492	22,115	94,341	230,972	216,403
Aden	(a)	41,487	65,560	(a)	87,725	150,886
India : Calcutta	21,997,395	23,659,204	21,908,644	3,543,269	4,754,214	5,031,921
Bombay and Malabar Coast	15,622,827	26,176,077	16,904,911	1,562,648	1,902,845	14,456,285
Madras and Coromandel Coast Burma	4,058,736 16,680,429	3,674,929 20,192,870	4,307,174 21,823,219	1,974,951 6,738,270	1,704,545 5,549,371	1,468,556 6,017,672
Ceylon	331,900	672,910	720,297	1,149,329	1,639,099	1,010,803
Hong Kong	31,684,401	36,494,380	56,364,314	17,014,855	15,490,884	17,742,604
Christmas and Cocos Islands British North Borneo Malay Protected States :	618,618	2,115 452,038	2,222 468,527	146,503 1,045,762	210,859 1,023,636	142,512 1,181,909
Perak	25,946,119	32,194,317	43,810,887	11,142,893	13,733,111	13,253,122
Selangor	23,192,913	26,249,055 7,139,387	27,190,159	12,458,921	12,786,507 2,485,270	14,504,173 3,112,549
Sungei Ujong Pahang	5,532,759 1,737,400	1,820,664	6,642,359 1,722,824	2,860,855 820,097	753,856	974,310
Sarawak	3,040,433	4,197,701	2,506,680	1,688,660	2,109,052	1,931,289
Labuan Australia	591,792 1,325,627	591,826 1,567,626	389,855 1,426,378	964,682 1,668,285	950,904 1,512,636	1,078,430 1,957,775
Dominion of Canada	1,748	3,564	10,010	124,071	158,544	175,589
Other British Possessions (Countries not stated)	-	-	4,283	-	22,331	32,442
TOTAL BRITISH POSSESSIONS	152,414,921	185,162,474	206,307,714	64,498,392	67,109,061	84,439,230
TORATES) J						
TOTAL BRITISH EMPIRE	184,936,775	219,119,621	246,456,475	118,725,880	129,406,759	151,541,891
Foreign Countries:						
Russia	1,488,472	41,555	1,551,796	3,528,422	4,987,257	5,471,765
Sweden	46,500 95,020	31,084 93,100	29,014 97,859	4,738 358,327	8,997 492,395	6,775 456,931
Germany	6,286,427	6,037,998	6,791,980	5,387,574	8,894,127	7,920,535
German New Guinea Holland	160,633	198,021 1,876,055	65,598 2,114,232	85,788 527,997	159,909	133,759
Dutch Possessions	1,765,812 46,591,738	47,767,576	50,857,149	51,899,432	705,805 50,484,391	1,322,508 45,967,773
Belgium	2,049,220	1,848,663	2,231,305	1,116,467	1,153,953	1,434,867
France French Possessions (including the	1,456,311	1,370,930	1,499,984	8,090,472	9,965,508	10,129,314
French Indo-China Protectorate) {	5,541,272	5,713,384	5,970,075	3,649,540	4,250,677	2,772,479
Portuguese India	2,537	7,656	31,031 82,455	80,556	31,318	30,539
Spain Italy	188,766 2,083,500	131,134 2,064,232	82,455 2,484,976	640,600 3,440,884	1,421,550 5,087,839	1,256,254 6,036,276
Austria-Hungary	2,153,815	1,901,118	1,836,951	2,033,791	2,154,215	2,630,814
Turkey (in Europe and Asia) Egypt	13,725 38,017	20,601 60,607	14,211 55,575	77,343 257,095	38,535 331,073	73,283 461,169
Egypt	(a) 392,656	240,594	259,901	(a) 339,502	198,518	83,075
Arabia		5 304	8,305		929,609	312
Persia	331	1 400 900	1 9 40 050			
Persia	913,996	5,304 1,426,320 26,420,621	1,246,256 24,704,452	681,243 14,505,715	19,854,481	818,167 16,005,761
Persia		1,426,320 26,420,621 19,679,667	1,246,256 24,704,452 21,488,242	14,505,715 8,345,855		16,005,761 12,161,546
Persia	913,996 24,675,604 15,172,643	26,420,621 19,679,667	24,704,452 21,488,242	14,505,715 8,345,855 —	19,854,481 9,854,282	16,005,761 12,161,546 672
Persia	913,996 24,675,604 15,172,643 — 4,171,441 7,970,048	26,420,621 19,679,667 	24,704,452 21,488,242 	14,505,715 8,345,855 	19,854,481 9,854,282 5,408,848 3,396,813	16,005,761 12,161,546 672 8,207,976 5,197,152
Persia Natunas Islands Siam Malay Peninsula, Native (b) Brunei China Japan Philippine Islands	913,996 24,675,604 15,172,643 — 4,171,441 7,970,048 503,317	26,420,621 19,679,667 ———————————————————————————————————	24,704,452 21,488,242 7,374,899 8,328,803 2,358,286	14,505,715 8,845,855 	19,854,481 9,854,282 5,408,848 3,896,813 2,952,567	16,005,761 12,161,546 672 8,207,976 5,197,152 1,757,657
Persia	913,996 24,675,604 15,172,643 — 4,171,441 7,970,048 503,317 1,361,062	26,420,621 19,679,667 4,759,443 7,353,110 487,368 2,003,079	24,704,452 21,488,242 	14,505,715 8,345,855 	19,854,481 9,854,282 5,408,848 3,396,813	16,005,761 12,161,546 672 8,207,976 5,197,152 1,757,657 42,310,262
Persia	913,996 24,675,604 15,172,643 — 4,171,441 7,970,048 503,317	26,420,621 19,679,667 ———————————————————————————————————	24,704,452 21,488,242 	14,505,715 8,845,855 	19,854,481 9,854,282 5,408,848 3,896,813 2,952,567 88,530,777	16,005,761 12,161,546 672 8,207,976 5,197,152 1,757,657 42,310,262 651,579
Persia	913,996 24,675,604 15,172,643 	26,420,621 19,679,667 4,759,443 7,353,110 487,368 2,003,079 810,924 13,749	24,704,452 21,488,242 7,374,899 8,322,803 2,358,286 2,169,247 549,703 1,835	14,505,715 8,345,855 	19,854,481 9,854,282 ———————————————————————————————————	16,005,761 12,161,546 6,207,976 5,197,152 1,757,657 42,310,262 651,579 6,050
Persia	913,996 24,675,604 15,172,643 — 4,171,441 7,970,048 503,317 1,361,062	26,420,621 19,679,667 4,759,443 7,853,110 487,368 2,003,079 810,924	24,704,452 21,488,242 	14,505,715 8,845,855 	19,854,481 9,854,282 	16,005,761 12,161,546 672 8,207,976
Persia	913,996 24,675,604 15,172,643 	26,420,621 19,679,667 4,759,443 7,353,110 487,368 2,003,079 810,924 13,749	24,704,452 21,488,242 7,374,899 8,322,803 2,358,286 2,169,247 549,703 1,835	14,505,715 8,345,855 	19,854,481 9,854,282 ———————————————————————————————————	16,005,761 12,161,546 6,207,976 5,197,152 1,757,657 42,310,262 651,579 6,050

Note.—See note (a) to previous table respecting the Countries of origin or destination.

(a) Aden is included with "Arabia" in the original trade returns for 1901.

(b) Exclusive of the British Malay Protected States.

(c) Conversions into £ sterling have been made at the rate of 1s. 11d. per dollar for 1901, 1s. 8½d. for 1902, and 1s. 9d. for 1903. See note to Table No. 5, p. 3.

No. 13.—RATES of CUSTOMS DUTY levied upon DUTIABLE ARTICLES IMPORTED into each of the STRAITS SETTLEMENTS during the Year 1903.

DUTIABLE ARTICLES.	RATES OF DUTY LEVIED DURING THE YEAR 1903.
IMPORT DUTIES,	Dollars, cents.
Spirits (a) and Liqueurs Per Gall,	1 50
Malt Liquors, Cider, and Perry "	0 18
Wines:	
Sparkling ,,	1 00
Still A ,,	0 50

Notes.—The right of levying the above duties on opium, and spirituous and fermented liquors "used or consumed" in any of the Settlements of the Colony was farmed in 1903.

As regards opium, there were two farms let in each of the Settlements of Singapore, Penang, and Malacca. The revenue derived from the opium and spirit farms for the three settlements amounted to \$4,575,600 in 1903. (See also Table No. 6.)

There are no Export Duties levied in the Statlements.

No. 14.—Amount Deposited in and Withdrawn from the Government Savings Banks of SINGAPORE, PENANG, and MALACCA in each of the Years 1901, 1902, and 1903, and NUMBER of DEPOSITORS and AMOUNTS standing to their CREDIT at the end of each of those Years.

			AMOUNT.					
Settlements,	Number of Depositors AT END OF YEAR.	Deposited.	Withdrawn.	Standing to Credit of Depositors at end of Year, including Interest.				
			1901.	•				
Singapore Penang and Province Wellesley. Malacca	2,745	Dollars. 361,694	Dollars. 321,708	Dollars. 487,098				
	1902.							
Singapore Penang and Province Wellesley. Malacca	2,951	416,336	379,723	538,111				
		,	1903.					
Singapore Pénang and Province Wellesley. Malacca	3,078	432,040	402,061	583,843				

⁽a) Not including methylated spirits, which are free of duty.

11

No. 15.—ESTIMATED NUMBER of LETTERS, &c., RECEIVED and DESPATCHED in each of the Years 1902 and 1903.

7	LETTERS.		Post Cards.		PRINTED PAPERS.		PATTERNS.		PARC	ELS.
SETTLE. MENTS.	Received.	Des. patched.	Received.	Des- patched.	Received.	Des- patched.	Received.	Des- patched.	Received.	Des- patched.
					190	1902.				
Singapore	3,017,000	2,473,000	234,000	158,000	1,062,000	762,000	25,000	35 ,2 00	26,626	28,376
Penang	1,035,502	1,132,639	37,544	73,346	235,326	274,430	2,938	2,210	14,814	15,801
Malacca	147,556	138,184	2,340	3,625	39,546	10,425	150	100	2,146	641
					190	3.		-	1 1	·
Singapore	3,311,672	2,880,280	336,154	195,832	1,282,762	776,594	29,484	36,270	22,447	27,680
Penang	1,460,106	1,373,240	49,374	65,443	338,338	436,358	8,944	2,701	16,628	17,701
Malacca	149,900	139,300	3,600	3,600	34,900	14,800	156	208	2,232	652
								l		<u> </u>

Note.—Similar details for the year 1901 are not available. There were 22 Post Offices open in 1902 and 1903.

No. 16.—REVENUE and EXPENDITURE of the POST OFFICES of the STRAITS SETTLEMENTS (distinguishing the Amounts paid for Salaries) in each of the Years 1901, 1902, and 1903.

	~						D	Expenditure.			
	S	ETTLE.	MENTS.	•			Revenue.	Salaries.	Other.	Tote 1.	
						_		19	001.		
							Dollars.	Dollars.	Dollars.	Dollars.	
Singapore	•••	•••	•••	•••	•••	•••	174,329	57,067	113,610	168,677	
Penang	•••	•••	•••	•••	•••		66,501	22,831	28,268	51,099	
Malacca	•••	•••	•••	•••	•••	•••	4,686	2,412	1,290	3,702	
							h —	19	102.		
Singapore				•••			234,332	71,396	164,858	236,254	
Penang	•••		•••	•••	•••	•••	68,757	27,730	40,879	68,609	
Malacca	•••	•••	•••	•••	•••	•••	5,192	4,091	3,836	7,927	
								190	03.		
Singapore	•••		•••	•••			343,030	84,857	157,951	242,808	
Penang	•••	•••		•••	•••		78,430	36 _i 366	39,190	75,556	
Malaçea	•••	•••	•••	•••	•••		5,799	4;552	4,012	8,564	

A 6

No. 17.—Total Number and Amount of Money and Postal Orders issued and paid at the Post Offices of each Settlement in each of the Years 1901, 1902, and 1903.

	Singapore.		PENANG.		MALACOA.		THROUGH ORDERS.		TOTAL.	
YEARS.	Number.	Amount.	Number.	Amount.	Number.	Amount.	Number.	Amount.	Number.	Amount.
		Dollars.		Dollars.		Dollars.		Dollars.		Dollars.
1901	36,827	749,076	18,716	359,713	3,621	65,626	17,530	615,379	76,694	1,789,794
1902	34,744	717,068 ⁻	17,970	366,797	3,395	68,927	14,747	- 554,469	70,856	1,707,261
1903	38,820	855,975	19,538	440,878	3,483	83,604	16,930	686,184	78,771	2,066,641

TELEGRAPHS.—There were 1,529 miles of line in operation in the Colony at the end of 1903, including 1,203 miles of cable between Singapore, Penang, and Malacca.

No. 18.—RAILWAY STATISTICS for the GOVERNMENT RAILWAYS for the Year 1903.

· · · · · · · · · · · · · · · · · · ·	YEAR.				LENGTH OF LINE OPEN FOR TRAFFIC AT THE END OF THE YEAR.	RECEIPTS.	Working Expenses.
					Miles.	£	£
•	1903		•••	•••	15	11,855	8,300

Notes.—Conversions into £ sterling have been made at the rate of 1s. 9d. per dollar. See note to Table No. 5, p. 3.

The above particulars are for the Singapore-Johore railway which was opened for traffic to Kranji on January 1st, 1903.

The railway was still under construction at the end of the year.

The particulars for the Province-Wellesley railway, which is a continuation of the Krian section of the Perak line, are included with those given for Perak, for which see Appendix, Federated Malay States (Perak).

Preliminary work was undertaken during the year 1903 in connection with the Malacca-Tampin railway.

No. 19.—EXTENT of LAND under VARIOUS CROPS in each of the Years 1901, 1902, and 1903.

	NATURE OF CROP.							
Settlements.	Paddy.	Cocoanut- trees, Fruit-trees, and Gardens.	Tapioca.	Spices, Essence Grasses, Gambier, and Pepper.	Sugar-cane.			
	Acres.	Acres.	Acres.	Acres.	Acres.			
		-	1901.					
Singapore	15	15,549	(b) 50	8,174	(b)			
Penang, Dindings, and Province Wellesley	58,035	94,259	(a) 9,319	(a) 10,555	(a) 15,071			
Malacea	31,686	35,279	63,227	6,147	(b)			
			1902.					
Singapore	10	15,943	(b) 50	7,894	(b)			
Penang, Dindings, and Province Wellesley	58,150	95,060	(a) 10,937	(a) 10,530	(a) 15,020			
Malacca	32,185	36,558	67,546	3,720	(b)			
		<u> </u>	1903.					
Singapore	_	15,281	(b) 50	7,714	(b)			
Penang, Dindings, and Province Wellesley	59,291	95,252	(a) 11,210	(a) 10,563	(a) 14,695			
Malacca	36,074	87,897	71,958	26,439	(b)			

 ⁽a) In addition, small quantities were sown in patches, of which no returns are available.
 (b) Cultivated only to a small extent and in patches.

No. 20.—Number of the various Manufactories, Mills, Works, &c., in each of the Years 1901, 1902, and 1903.

SETTLEMENTS.	Descriptions.	Numi	BER OF WORKS, &C.
SETTLEMENTS.	DESCRIPTIONS,	1901.	1902. 1903.
Singapore	Acrated Waters Bread and Biscuit Factories, Steam Brick Kilns Charcoal Cocoa-nut Oil Works Copra Manufactories Distilleries—Essential Oils, &c. Pineapple Brandy, and Samsu (a) Dock and Patent Slip Dyehouses Engineers', Iron and Brassfounders' Works Fishing Boats on the Register Gas Works Lime Works Lime Works Pineapple Factories Potteries Quarries, Granite Rice-cleaning Mills, Steam Sago Manufactories Saw Mills, Steam Shipbuilding Yard Soap Works Talnow Melting Works Tanneries Tin Smelting Works	9 15 21 139 5 14 2 2 5 1 31 7 194 1 3 29 11 1 9 17 16 1 9 42 20 1	9
Penang	Brick Kilns	3 1 14 2 31 2,347 1 1 6 26 22 5 6 3 8	3 2 1 1 1 1 1 1 1 1 1 1 1 1 1 1 1 1 1 1
Wellesley Province {	Brick and Lime Kilns Distillories of Samsu (a)	44 1 2 2 3 3 8 1 109 56 16 77 3 5 10 10 10 10 10 10 10 10 10 10 10 10 10	37 37 1 1 3 37 37 37 37 38 38 38 38 1 1 1 8 6 86 86 56 56 56 56 56 56 56 56 56 56 56 56 56
Malacca	Brick Kilns Cocoa-nut Oil Works Distilleries of Samsu (a) Fishing Boats on the Register Gambier Manufactories Lime Kilns Tapioca Manufactories, Steam Tin Washings	12 88 1 1,190 90 4 24 2	10 7 102 87 1 1 1 1,138 1,230 93 108 8 3 25 25 25 2 5

Note.—The number of workpeople employed cannot be stated.

⁽a) Samsu is a spirituous drink distilled from rice.

No. 21.—Average Rates of Wages for various Descriptions of Labour in each of the Years 1901, 1902, and 1903.

C'romma management			Average Rates of Wages.				
SETTLEMENTS,	DESCRIPTION OF L	1901.	1902.	1903.			
Singapore	Prædial Estate Coolies (Chinese) Domestic Trades Prædial	{ per ady 20 ;; 10 000.	60 to 96\$ 20 ,, 30 ets. 24 ,, 30\$ (a) 72 ,, 144\$ (a) 45 ,, 75 ets. 72 ,, 144\$ 25 ,, 40 ets.	60 to 96\$ 20 ,, 30 cts. 24 ,, 42\$ (a) 72 ,, 180\$ (a) 45 ,, 75 cts. 72 ,, 144\$ 25 ,, 40 cts.			
Penang	Estate Coolies (Chinese) Domestic	per annum New hands, 30 \$(a) Old hands, 36 \$(a) 72 \$(a) 72 to 144\$ \$(a) 72 216\$		New hands, 30\$(a); Old hands, 36 to 72\$ (a) 72 to 180\$ (a) 72 , 216\$			
Dindings	Trades Prædial Domestic Trades Prædial	per annum 72 , 2168 per day 40 , 60 cts. per annum 144 , 1808 (a) per day 65 , 85 cts. per annum 80 , 1088 per day 27 , 40 cts.	40 , 50 cts. 40 , 50 cts. 144 , 180\$ (a) 75 cts. to 1\$ 80 to 108\$ 27 , 40 cts.	12 " 2103 40 " 60 cts. 40 " 50 cts. 144 " 1808 (a) 75 cts. to 18 108 to 1208 35 " 40 cts.			
Malacca	Estate Coolies (Chinese) Domestic Trades	per annum	24 ,, 308 (a) 60 ,, 1448 (a) 288 ,, 300\$ 70 cts. to 1\$	24 ,, 30\$ (a) 60 ,, 144\$ (a) 288 ,, 300\$ 70 cts. to 1\$ 30 cts.			

(a) And food.

No. 22.—Average Prices of various Articles for Use or Consumption in each of the Years 1902 and 1903.

	Sing	PORE.	Pen	ANG.	MAL	ACCA.
Articles.	1902.	1903.	1902.	1903.	1902.	1903.
Wheaten Flour { Per Barrel of 196 lbs. Wheat { Per Imperial Bushel of 80 lbs. Wheaten Bread Per Loaf. Horned Cattle cach Horses " Ponies " Sheep " Goats " per 133½ lbs. Milk per 133½ lbs. Milk per Quart Butter, Fresh per lb. " Salt " Cheese " Beef " Mutton " Mutton " Per K per Catty (b) Fish per Catty (b) Fish per lb. Sugar, White per Catty (b) Salt " per lb. Sugar, White per Catty (b) Salt " per lb. Sugar, White per Catty (b) Salt " per lb. Sugar, White per Catty (b) Salt " per lb. Sugar, White per Catty (b) Salt " per lb. Tobacco (Native) per lb.	\$\\\\\\\\\\\\\\\\\\\\\\\\\\\\\\\\\\\\\	Dollars cts. 7 00 { 4 00 0 06 55 to 100\$ 200 ", 400\$ 60 ", 200\$ 6 " 15\$ 12 " 25\$ 24 00 0 24 0 85 0 75 45 to 65 cts. 0 22 ", 34 cts. 15 ", 30 cts. 25 ", 30\$ 40 to 90 cts. 0 10 0 0 8 to 16\$ 12 " 26\$ 82.10 to \$3.25 20 to 60 cts. (b)	0 05 40 to 120\$ 200 , 600\$ 60 , 250\$ 8 , 16\$ 5 , 12\$ 20 , 25\$ 18 to 24 cts. 80 cts. to \$1 60 to \$0 cts. 18 , 25 cts. 45 , 55 cts. 20 , 40 cts. 22 to \$6 cts.(a) 25 , 35 cts.(b) 45 to 70 cts. 9 , 12 cts. 0 02 20\$ 10 to 30\$ 4 , 6\$	Dollars cts. \$2.40 to \$2.80 per bag. 40 to 48 cts. (a) 0 05 40 to 1208 8 168 5 125 20 258 18 24 cts. 80 cts. to \$1 60 to 80 cts. 60 80 cts. 18 28 cts. 40 55 cts. 21 36 cts. 20 40 cts. 28 to 36 cts. (a) 25 37 cts. 0 02 6 to 168 10 288 \$3.50 to 58 35 to 80 cts. (b)	24 00 C 50 0 10 0 03 S to 24\$ \$12.75 to \$15.75 \$4.25 ,, \$4.60.	

(a) Per Gantang (1 gallon).
(b) Per Catty (1 lbs.).
(c) The rates are exclusive of duty, except for beer in Penang.

STRAITS SETTLEMENTS.—SINGAPORE.

No. 1.—Number and Tonnage of British and Foreign Vessels (exclusive of Native Craft and Vessels under 50 Tons) Entered and Cleared at Singapore in each of the Years 1901, 1902, and 1903.

				ENTERED.						CLEARED.					
	YEARS.			Вкітівн.		Foreign.		TOTAL.		BRI	rish.	Fori	eign.	TOTAL.	
				Vessels.	Tons.										
1901				2,455	2,821,129	2,479	2,631,903	4,934	5,456,032	2,448	2,819,583	2,476	2,634,416	4,924	5,453,999
1902	•••	•••	•••	2,468	3,043,137	2,519	2,608,318	4,987	5,651,455	2,516	3,059,984	2,570	2,633,201	5,086	5,693,185
1903	•••	•••	•••	2,632	3,369,322	2,584	2,641,935	5,216	6,011,257	2,623	3,317,058	2,667	2,676,604	5,290	5,993,662

Note.—Exclusive of the Number and Tonnage of Warships, Transports, and Yachts, and of vessels under 50 tons.

No. 2.—Number and Tonnage of Native Craft and Vessels under 50 Tons Entered and Cleared, with Cargoes and in Ballast, at Singapore in each of the Years 1901, 1902, and 1903.

					ENTERED.				CLEARED.					
Years.		WITH CARGOES.		IN BALLAST.		Total.		WITH C	ARGOES.	In Ba	LLAST.	То	TAL.	
			Vessels.	Tons.	Vessels.	· Tons.	Vessels.	Tons.	Vessels.	Tons.	Vessels.	Tons.	Vessels.	Tons.
1901			 10,318	561,870	69	3,384	10,387	565,254	9,353	535,477	385	18,704	9,738	554,181
1902	•••	- • •	 10,144	560,096	61	3,326	10,205	563,422	9,870	557,964	287	12,517	10,157	570,481
1903	•••	•••	 10,940	621,007	34	2,053	10,974	623,060	10,293	597,466	313	15,460	10,606	612,926

No. 3.—NUMBER and TONNAGE of SAILING and STEAM VESSELS of EACH NATION (exclusive of NATIVE CRAFT and VESSELS under 50 Tons) ENTERED and CLEARED at SINGAPORE during the Year 1903.

			ENTI	ERED.	6				CLI	EARED.		
Nationality of Vessels.	WITH CARGOES.		IN BALLAST.		To	POTAL. WITH		CARGOES.	In B	ALLAST.	TOTAL.	
	Vessels.	Tons.	Vessels.	Tons.	Vessels.	Tons.	Vessels	Ton:	Vessels.	Tons.	Vessels.	Tons.
British	2,590 35 181 13 552 1,206 168 27 122 53 51 98	3,305,840 87,219 157,192 36,053 908,208 457,651 293,804 79,734 82,146 135,782 17,550 315,021 23,041 8,770	42 3 7 10 15 	63,482 2,558 5,324 12,653 16,628 — — 85 — 2,488	2,632 38 183 13 562 1,221 168 27 122 53 59 98 31	3,869,322 89,807 162,516 36,053 920,861 474,282 293,804 79,734 82,146 135,732 17,635 315,021 23,041 11,253	2,456 37 173 10 518 1,261 164 26 119 45 49 97 31	2,294,51.7 94,985 147,505 30,300 876,839 454,040 294,643 78,567 76,212 126,655 16,386 311,939 22,209 8,578	167 4 18 2 51 40 2 	322,541 6,218 16,456 3,336 59,105 29,399 2,748 4,190 9,474 4,862 2,858	2,623 41 191 12 569 1,301 166 26 121 50 49 99	3,317,058 100,303 163,961 33,636 935,944 488,439 297,391 78,567 80,402 136,129 16,386 316,801 22,209 11,436
TOTAL	5,136	5,908,044	80	103,213	5,216	6,011,257	4,993	5,532,475	297	461,187	5,290	5,993,662

Notes.—Exclusive of the Number and Tonnage of Warships, Transports, and Yachts, and of vessels under 50 tons.

The tennage of Sailing and Steam Vessels of each nation cannot be distinguished. For the tennage of both Sailing and Steam Vessels.

of all nationalities, see Table No. 9, p. 6.

21405

No. 4.—NUMBER and TONNAGE of BRITISH and FOREIGN VESSELS (exclusive of NATIVE CRAFT and VESSELS under 50 Tons) Entered and Cleared from and to Each Country, with Cargoes and in Ballast, at Singapore during the Year 1903.

Countries		WITH C	ARGOES.		_	In Ba	LLAST.		With	Cargoes	AND IN I	SALLAST.
FROM AND TO WHICH ENTERED AND	Brit	rish.	For	EIGN.	Bri	изн.	Fort	eign.	Bri	rish.	For	EIGN.
CLEARED.	Vessels.	Tons.	Vessels.	Tons.	Vcssels.	Tons.	Vessels.	Tons,	Vessels.	Tons.	Vessels.	Tons.
						ENT	ERED.					
United Kingdom	172	502,929	41	125,966	1	56	_		173	502,985	41	125,966
British Possessions and Protectorates:				·	-	00						r
India:	3	1,652	1	1,065	_	_	_	_	3	1,652	1	1,065
Bombay and Mala- bar Coast. Burma	51	128,338	43	95,945	1	1,148	-	_	52	129,486	43	95,945
Calcutta Madras and Coromandel Coast.	84 106 30	251,644 265,945 83,428	6 5 —	6,090 4,113		7,448	1 1	2.293 1,702	84 109 30	251,644 273,393 83,428	6 6 1	6,090 6,406 1,702
Ceylon	6	15,003	12	32,029	2	2,511	-		8	17,514	12	32,029
Malacca and Penang	368	193,875	178	94,019	1	112	2	849	369	193,987	180	94,868
Christmas and Cocos Islands,	15	9,558	-	-	-	-	-	_	15	9,558	-	_
Hong Kong	141	329,168	90	241,450	12	23,451	10	12,952	153	352,619	100	254,402
British North Bornec	1	575	32	21,158	-	-	2	571	1	575	34	21,729
Sarawak	16	6,464	45	32,229	-	-	. 1	1,209	16	6,464	46	33,438
Labuan	4	3,936	7	4,234	-	;	. – i	_	4	3,936	7	4,234
Malay Protected	445	148,780	33	12,739		_			445	148,780	33	12,739
States. Australia	46	87,042	11	21,341	_	_	·	_	46	87,042	11	21,341
Foreign Countries :												
Russia	18	43,593	22	53,325	-	-	-	-	18	43,593	22	53,325
Denmark	-			-	-	- 1	3	442	_	-	3	442
Germany German New Guinea	1 1	1,199	76	256,076	_	-	- !	-	1	1,199	76	256,076
	1	1,338	1 9	156	_	-	- I	-	1	1,338	1	156
Holland Dutch Possessions	510	286,051	1,171	23,228	15	14,304	- 3	1 510	525	300,355	9 1,174	23,228
Belgium	3	7,776	1,171	451,453 28,867		14,301	_	1,513	3	7,776	1,174	452,966 28,867
Franco			33	81,615	_	_	_	_	_	-,,,,,	33	81,615
French Possessions	.17	15,558	81	118,699	1	2,083	3	4,136	18	17,641	84	122,835
(a) Spain		_ I	6	19,523	_	_	_	_	_	_	6	19,523
Austria-Hungary			14	44,114	_	- 1	_		_		14	44,114
Africa (b)	-		1	1,521	_	-	1	1,289		_	2	2,810
Arabia	-4	8,805	1	274	_				4	8,805	1	274
Natunas Islands	40	5,002	1	1,543	-	-	-	-	40	5,002	1	1,543
Siam	100	59,365	252	172,381	-		3	964	100	59,365	255	173,345
Malay Peninsula (Nativo).	68	9,337	65	10,238	_		1	201	68	9,387	66	10,439
China		271,582	103	144,138	4	7,022	5	8,015	139	278,601		152,153
Japan	140	381,823	122	375,316			. 1	2,293	140	381,823	123	377,639
Philippine Islands Sulu Archipelago	39 1	113,411 981	58	90,181	2	5,347	1	1,302	41	118,758	59	91,486
United States	25	71,629	16	 37,115	_	_	_	_	1 25	984 71,629	16	37,145
TOTALS OF BRITISH }	2,590	3,305,810	2,546	2,602,204	42	63,482	38	39,731		3,369,322		2,611,935
Vessels	5,136			80				<u></u>		5,216		
TOTAL Tons												
,												

Nate.—Exclusive of the Number and Tonnage of Warships, Transports, and Yachts, and of vessels under 50 tons.

(a) Inclusive of the French Indo-China Protectorate.

(b) So described in the original returns.

No. 4.—NUMBER and TONNAGE of BRITISH and FOREIGN VESSELS (exclusive of NATIVE CRAFT and VESSELS under 50 Tons) Entered and Cleared from and to each Country, with Cargoes and in Ballast, at Singapore during the Year 1903—continued.

Countries		WITH C	ARGOES.			In Bá	LLAST.		WITH	CARGOES	and in B	ALLAST.
FROM AND TO WHICH ENTERED AND	BRIT	usн.	For	eign.	Brit	ush.	Fori	eign.	Brit	rish.	For	EIGN.
CLEARED.	Vessels.	Tons.	Vessels.	Tons.	Vessels.	Tons.	Vessels.	Tons.	Vessels.	Tons.	22	Tons.
						CLE	ARED.					
United Kingdom	50	177,578	22	54,999	1	3,953	_	-	51	181,531	22	51,999
British Possessions and Protectorates : Mauritius	7	6,809	_	_	-	_	_	_	. 7	6,809		_
India : Bombay and Mala-	56	147,226	62	131,364	7	24,110	_	_	63	171,336	62	131,36
bar Coast, Burma Calcutta Madras and Coro-	28 117 30	72,514 288,880 84,111	12 17	20,245 43,644	27 33 2	63,216 91,744 4,248	15 3 2	26,072 5,887 4,222	55 150 32	135,730 380,624 88,359	20	46,31 49,53 4,22
mandel Coast. Ceylon	6	10,567	1	1,822	1	2,832	_	_	7	13,399		1,82
Malacca and Penang	339	167,974	170	50,077	1	2,060	2	1,835	340	170,034		51,91
Christmas Island	15	8,964	1	929	1	1,943	1	1,050	16	10,907		1,98
Hong Kong	78	171,322	38	60,879	-	_	1	135	78	171,322	1	61,01
British North Borneo	2	1,214	29	18,227	-		-	-	2	1,214	1	18,25
Sarawak	17	6,868	42	31,387	-	-	3	2,237	17	6,868	}	33,6
Labuan	-	-	1	1,123	-	_	_	-	-	-	1	1,1
Malay Protected States.	451	154,575	37	15,027	1	135	I –	_	455	154,710	37	15,0
Australia	54	99,290	9	13,714	1	2,529	-	-	55	101,819	9	13,7
New Zealand	3	9,219	-	-	-	-	-	-	3	9,219	-	-
Foreign Countries:	12	26,105	48	108,785		İ _	l _	! _	12	26,105	43	108,7
Denmark			2	7,534	_	_	l –	_	_	_	2	7,5
Germany	_	_	63	238,778	l –	-	l –	-	-	-	11	238,7
German New Guinea	-	-	1	156	-	-	1	151	-	-	2	3
Holland	4	11,108	8	21,536	i –	-	-	-	4	11,108	8	21,5
Dutch Possessions	533	342,590	1,216	472,465	70	98,641	49	41,044	603	441,234	1,295	516,5
Bolgium	41	122,660	27	100,038	-	-	-	-	41	122,660	27	100,0
France	4	8,091	31	77,969			1	1,035	4 26	8,091	32 70	79,0 88,6
French Possessions(a)	12	11,336	56	73,841	14	16,122	14	14,773	20	27,458	1	2;
Jtaly	-,	0.004	10	2,317	-		# <u>_</u>		1	2,221	10	29,
Austria-Hungary	1 1	2,224 9,193	10	29,301 7,235		1 =				9,193	1 4	7,5
Egypt Africa (b)	1	2,657		3,197		1 _	_	_	1	2,657	1	3,1
Arrica (b)	2	2,892	<u> </u>	",		_	_		2	2,892	_	-
Naturas Islands	41	5,129	1	1,001	_	_		_	41	5,129	1	1,0
Siam	100	51,664	258	192,970	3	2,455	32	33,013	103	54,119	290	226,0
Malay Peninsula	72	9,813	53	9,441	1	140	-	-	73	9,953	53	9,
(Nativo).	120	263,969	50	101,872	1	2,657	3	1,653	121	266,626	53	103,8
China	187	582,460	165	525,870		2,607	1	1,476	1	535,067	166	527,
Japan Philippine Islands	19	48,238	61	88,100	li	479	2	1,020		48,717	63	89,1
Sulu Archipelago		10,230	1	607	1 _	_"	_	_	_	_	1	
United States	47	137,277	14	31,513	1	2,667	_	_	48	139,944	14	31,
TOTALS OF BRITISH }		2,994,517	I	2,537,95	·	322,541	180	138,616	2,623	3,317,058	2,667	2,676,6
			1 000		1		297	-	1-		5,290	
TOTAL Vessels			4,993		[•	
Tons	1	5,53	32,475		1	46	1,187		I	5,9	93,662	

Note.—Exclusive of the number and tonnage of Warships, Transports, and Yachts, and of vessels under 50 tons.

(a) Inclusive of Madagascar and the French Indo-China Protectorate.

(b) So described in the original returns.

No. 5.—Total Value of the Imports and Exports (including Bullion and Specie) at Singapore, distinguishing Foreign Trade and Trade between the Settlements, during each of the Years 1901, 1902, and 1903.

				Imports.		Exports.				
	У ЕА1	.	Foreign Trade.	Trade between the Settlements.	Тотль.	Foreign Trade.	Trade between the Settlements.	Тотац,		
1901	•	Dollars	219,100,076	5,028,239	254,128,315	206,320,243	6,788,583	213,198,826		
1901	•••	ĺ £	23,872,091	481,873	24,353,964	19,772,357	650,572	20,422,929		
1902		Dollars	273,990,891	6,525,770	280,516,661	226,916,225	7,278,360	231,221,585		
1302	•••	£	23,403,389	557,409	23,960,798	19,384,990	621,693	20,006,683		
1903		Dollars	292,096,941	7,168,653	299,265,594	249,833,269	7,875,224	257,708,493		
1903	•••	(£	25,558,482	627,257	26,185,739	21,860,411	689,082	22,549,493		

Note.—Conversions into £ sterling have been made at the rate of 1s. 11d. per dollar for 1901, 1s. 8½d. for 1902, and 1s. 9d. for 1903. See note to Table No. 5, p. 3.

No. 6.—Total Value of Imports and Exports (including Bullion and Specie) at Singapore from and to each Country in each of the Years 1901, 1902, and 1903.

		IMPORTS.			Exports.	
Countries.	1901.	1902,	1903.	1901.	1902.	1903.
In Foreign Trade.	Dollars.	Dollars.	Dollars.	Dollars.	Dollars.	Dollars.
United Kingdom	26,810,271	27,074,911	31,974,676	38,385,557	36,554,692	44,165,502
British Possessions and Protectorates :						
Gibraltar	5,190	8,684	10,503	_	200	-
Malta	1,432	2,925	1,620	-	2,500	_
Mauritius	36,372	19,192	20,615	91,311	229,672	215,083
Aden	(a)	41,487	65,560	(a)	87,723	150,886
India: Calcutta Bombay and Malabar Coast Madras and Coronandel Coast Burma	17,505,058 13,022,878 2,772,413 11,076,275 210,702 22,679,679 230 618,618 3,040,433 17,238,990 5,435,793 1,737,400	19,629,327 22,179,995 2,292,998 14,247,670 553,914 24,193,679 2,115 452,038 4,197,701 11,324,043 20,682,687 7,026,067	17,261,076 12,101,038 2,826,048 16,408,398 531,266 41,139,420 2,222 468,527 2,506,680 10,766,212 21,001,081 6,565,729 1,722,824	1,989,141 1,056,928 879,177 4,516,131 802,516 13,240,709 146,503 1,015,762 1,688,660 2,861,245 11,016,199 2,236,277 819,982	2,617,828 1,302,639 887,943 4,171,901 782,664 11,714,101 210,859 1,023,636 2,109,052 3,598,923 10,859,312 2,313,714 753,506	2,693,761 12,017,027 916,357 4,876,730 432,233 14,465,620 142,512 1,181,909 1,931,289 1,325,176 12,195,137 2,975,820 974,310
Labuan	591,792	591,826	389,855	961,682	930,901	1,078,430
Australia	1,293,127	1,556,851	1,400,578	1,668,235	1,507,636	1,948,007
Canada	4,748	3,564	10,010	124,071	158,544	175,589
Other British Possessions (Countries not stated).	-	_	4,283	-	22,331	32,442
Total British Possessions (In-	110,638,723	130,226,357	134,209,544	45,180,912	45,327,695	63,058,351
Total British Empire	137,448,997	157,301,268	166,184,220	83,585,469	81,882,387	107,223,853

⁽a) Included with "Arabia" in the original returns for 1901.



No. 6.—Total Value of Imports and Exports (including Bullion and Specie) at Singapore from and to each Country in each of the Years 1901, 1902, and 1903—continued.

Countries.		Imports.			Exports.	
COUNTRIES.	1901.	1902.	1903,	1901.	1902.	1903.
IN FOREIGN TRADE—cont. Foreign Countries:	Dollars.	Dollars.	Dollars.	Dollars.	Dollars.	Dollars.
Russia	1,053,972	41,555	1,551,796	3,150,213	4,484,976	4,945,623
Sweden	46,500	31,084	29,014	4,738	8,997	6,775
Denmark	92,110	93,100	95,219	303,855	358,103	326,821
Germany	4,614,575	4,359,006	4,765,890	4,602,511	7,855,229	7,210,877
German New Guinea	160,633	198,021	65,598	85,788	159,909	183,759
Holland	1,361,037	1,471,937	1,685,890	469,200	468,677	1,183,938
Dutch Possessions	42,061,322	42,576,001	45,991,005	40,966,510	42,790,959	39,367,458
Belgium	1,771,614	1,611,004	1,969,977	896,964	940,253	1,152,699
France	1,357,957	1,255,237	1,416,088	7,326,742	8,714,418	8,031,006
French Possessions (including the	5,391,086	5,584,443	5,776,462	3,588,871	4,145,681	2,691,449
French Indo-China Protectorate). Portuguese India	2,537	7,656	31,031	30,556	31,318	30,539
Spain	188,416	122,939	75,805	433,468	1,216,402	866,341
Italy	1,830,085	1,774,493	1,759,471	2,461,493	3,031,282	3,215,312
Austria-Hungary	1,588,053	1,479,917	1,267,586	1,769,991	1,715,281	2,231,741
Turkey (in Europe and Asia)	13,725	20,601	14,211	59,503	29,535	64,953
Egypt	37,187	60,607	53,018	250,976	321,603	418,449
Arabia	(6) 352,656	157,079	142,461	(b) 339,502	196,018	83,075
Persia	331	5,301	8,305	_	_	312
Natunas Islands	913,996	1,426,320	1,246,256	681,213	929,609	818,167
Siam	21,277,875	22,113,763	18,522,123	13,455,252	18,760.426	14,817,609
Malay Peninsula (Native) (a)	14,242,165	17,891,553	20,157,119	7,888,479	9,225,383	11,614,836
Brunel	_	_		_	-	672
China ,	3,653,888	4,275,044	6,771,874	3,505,308	4,289,926	7,112,655
Japan	7,661,738	7,018,450	7,790,673	1,464,910	3,303,191	5,069,574
Philippine Islands	491,657	477,908	2,314,100	3,667,230	2,885,567	1,757,657
United States	1,161,538	1,803,895	1,830,211	24,860,898	28,421,474	28,769,460
Sulu Archipelago	321,426	810,924	549,703	486,570	765,962	651,579
Other Foreign Countries (Countries)	_	13,749	1,835	-	7,962	6,050
Total Foreign Countries	111,651,079	116,689,623	125,912,721	122,753,774	145,063,838	142,609,416
į Dollars	219,100,076	273,990,893	292,096,911	206,320,243	226,946,225	249,833,269
TOTAL IN FORRIGN TRADE	23,872,091	23,403,389	25,558,482	19,772,357	19,384,990	21,860,411
In Trade between the Settlements,						
Penang	2,597,433	8,757,964	4,435,146	4,617,230	5,125,427	5,452,035
Маlacea	2,430,806	2,767,806	2,733,507	2,171,858	2,152,933	2,123,169
TOTAL IN THADE BETWEEN Dollars	5,028,239	6,525,770	7,168,653	6,788,583	7,278,360	7,875,221
THE SETTLEMENTS	451,573	557,409	627,257	650,572	621,693	689,082
Total in Fourion Thank (Dollars	254,128,315	280,16,661	299,265,594	213,108,826	234,224,585	257,708,41-8
and in Trade between { the Settlements {	24,353,964	23,960,798	26,185,739	20,422,929	20,000,683	22,549,493

Note,—Conversions into £ sterling have been made at the rate of 1s. 11d. per dollar for 1901, 1s. 8½d. for 1902, and 1s. 9d. for 1903. See note to Table No. 5, p. 3.

(a) Exclusive of the British Malay Protected States.

(b) Including "Aden."

No. 7.—QUANTITIES and VALUE of PRINCIPAL ARTICLES (including Bullion and Specie) Imported into Singapore from various Countries during the Year 1903.

ARTICLES, AND COUNTRIES WHENCE IMPORTED.	Quantities.	Value,	Anticles, and Countries whence Imported.	Quantities.	Value.
Apparel, Hosiery, and Millinery: United Kingdom British India Hong Kong Other British Possessions Germany Holland Belgium France Spain Italy		Dellars. 697,148 116,944 256,581 17,693 1,329,147 37,933 91,250 14,150 48,010 174,022	Books and Maps: United Kingdom British India Other British Possessions Egypt China Other Foreign Countries Total	-	Dollars, 61,679 84,823 8,858 14,035 32,129 32,510 234,034
Austria-Hungary Slam China Japan Other Foreign Countries	- - - - -	42,576 34,015 28,076 312,773 14,408	Boots and Shoes: United Kingdom Hong Kong Other British Possessions Germany China Other Foreign Countries	11 11 11	131,287 156,871 8,148 21,620 16,546 13,414
Areca Nuts: Malacca and Penang Other British Possessions Dutch Possessions French India Malay Peninsular (Native) Total	Pikuls, 10,143 5,312 109,238 60 246,796	55,895 23,954 626,981 240 987,657	Bran : British India Penang	Pikuls. 284,254 42,663 3,497	347,886
Bacon and Hams: United Kingdom Hong Kong Other British Possessions United States Other Foreign Countries	Phylo	132,884 20,840 1,135 15,446 16,438	Brassware:	214,429 574,843	169,798 68,827
Beche-de-Mer: Mauritius Hong Kong Penang British North Borneo	741	11,615 22,404 33,942 17,457	Other Foreign Countries Total	=	15,709 19,299 23,569 297,202
British North Rorneo Other British Possessions German New Gulnea Dutch Possessions Sulu Archipelago Other Foreign Countries Total	1,190 2,470	25,670 32,036 506,291 20,136 3,308	Bread and Biscuits: United Kingdom British Possessions Germany Other Foreign Countries Total	=	270,871 4,488 74,732 6,555
Beer and Ale (see "Malt Liquor"). Bees' Wax: United Kingdom British India Hong Kong Other British Possessions Germany Dutch Possessions Japan Philippine Islands	Pikulz, 17 947 1,030 260 1,003 2,013 544 154	300 67,608 48,674 20,225 27,497 183,914 12,201	Butter and Cheese: United Kingdom		9,000 140,339 7,800 43,147 38,188 45,189 18,947 49,445 7,574
Other Foreign Countries Total Birds' Nests: British North Borneo Sarawak	166 6,134 	372,149 372,149 33,812 45,440	Total Ghee: Aden British India Ceylon	Pikulz, 735 5,406 697	41,021 235,650 35,451
Other British Possessions Dutch Possessions Natunas Islands Total		13,045 603,430 260 755,987	Other British Possessions French India Other Foreign Countries Total	7,756	7,555 29,069 7,843 356,586

Note.-A pikul = 1331 lbs. avoirdupois.



No. 7.—QUANTITIES and VALUE of PRINCIPAL ARTICLES (including BULLION and SPEC. 2) IMPORTED into SINGAPORE from VARIOUS COUNTRIES during the Year 1903—continued.

ARTICLES, AND COUNTRIES WHENCE IMPORTED.	Quantities.	Value.	ARTICLES, AND COUNTRIES WHENCE IMPORTED.	Quantities.	Value.
Cabinet Makers' Wares: United Kingdom Hong Kong Other British Possessions Germany Holland Austria-Hungary Japan Other Foreign Countries Total	-	Dollars. 36,918 136,439 8,037 71,491 21,602 48,629 76,851 20,317	Conl: United Kingdom British India Sarawak Australia Dutch Borneo French Indo-China Protectorate. Japan	Tons. 53,020 70,093 1,982 44,468 754 8,487 388,720	Dollars. 987,662 676,011 19,810 502,936 6,073 67,216 4,220,710
			20	** - * T	
Canvas: United Kingdom British Possessions Foreign Countries Total	-	173,297 4,557 4,713 182,567	Coffee: Malacca and Penang Malay Protected States Other British Possessions Dutch Possessions French Indo-China Colony Johor	Pikuls. 3,377 51,613 310 55,220 1 1,667	67,60 6 1,018,686 6,385 1,108,142 30 30,565
Carriages, and parts of: United Kingdom ,	_	127,032	Total	112,188	2,231,314
British 1dia Other British Possessions Germany Japan United States Other Foreign Countries Total	-	16,955 11,365 12,950 213,668 28,060 9,315	Copra: Malacca	Pikulz. 22,203 1,489 12,561 1,511 3,102 423,021	172,356 12,394 99,221 12,302 31,462 3,501,372
Coment: United Kingdom Hong Kong Penang Denmark Germany Austria-Hungary Other Foreign Countries	(hisks, 48,587 15,001 453 3,200 13,041 6,431 2,140	260,457 82,528 2,500 16,850 71,866 36,686 9,969	Natunas Islands	153,307 3,653 106,481 19,390 213 752,371	1,222,338 29,607 841,165 166,377 1,787 6,090,581
Total	88,835	480,856	Cordage :	Pikuls.	
Charcoal: British Possessions Dutch Possessions China	Pikuls. 1,322 318,110	1,061 311,994 18	United Kingdom British India Ceylon Other British Pessessions Foreign Countries	45 1,698 16,798 171 1,607	200 30,833 157,578 1,649 12,483
Total	319,446	313,073			
Chocolate and Cocoa: Ceylon Dutch Possessions Total	Pikuls. 3,131 4,005 7,136	138,961 177,444 316,405	Janilla: United Kingdom Hong Kong Other British Possessions Sulu Archipelago Philippina Islands China	Pikuls, 233 2,348 71 519 1,141	8,128 83,360 2,539 13,110 53,945
			Japan	2,536	70,883
Clooks and Watches; United Kingdom		49,958 15,678 988 59,865 20,049 127,002 92,891 80,215	Total Cotton : Raw: British Possessions Dutch Possessions	6,851 Pikuls. 243 114,476	232,040 3,095 1,089,187
United States Other Foreign Countries	=	31,692 8,632	Other Foreign Countries	126	1,078
Total		426,961	Total	114,845	1,093,360

Note.—A pikul = $133\frac{1}{3}$ lbs. avoirdupois.

No. 7—QUANTITIES and VALUE of PRINCIPAL ARTICLES (including BULLION and SPECIE) IMPORTED into SINGAPORE from VARIOUS COUNTRIES during the Year 1903—continued.

ARTICLES, AND COUNTRIES WHENCE IMPORTED.	Quantities.	Value.	Articles, and Countries whence Imported.	Quantities.	Value.
Cotton Manufactures: Blankets of Cotton: United Kingdom British Possessions Germany Holland Belgium Other Foreign Countries	Pieces. 266,386 3,570 53,922 48,705 22,053 3,860 398,556	Dollars, 117,053 2,600 68,042 40,840 26,545 4,420	Cotton Manufactures— cont. Scwing Thread: United Kingdom British Possessions Holland Other Foreign Countries Total	- - - -	Dollars. 467,611 5,235 9,900 20,768
10041	000,000	200,000			
Piece Goods: Plain: United Kingdom British India Penang Hong Kong Other British Possessions Germany Holland Dutch Possessions Belgium France Italy Austria-Hungary Japan United States Other Foreign Countries	Pieces. 1,929,680 51,075 31,472 27,286 1,220 4,777 95,083 3,070 4,347 5,193 4,998 2,700 13,415 3,885 7,367	6,533,638 162,553 86,436 121,362 3,575 14,330 271,225 11,031 11,100 16,675 33,335 11,745 24,923 22,750 17,710	Yarns: Dyed: United Kingdom British India Penang Holland Belgium Italy Other Foreign Countries Total	Bales. 8,794 302 4 366 379 186 580 122 10,733	747,119 26,142 255 36,290 27,575 19,610 53,580 14,425
Total Dyed: United Kingdom	2,185,568 Pieces.	7,332,888	Grey and Bleached: United Kingdom British India Other British Possessions Malay Peninsula (Native)	1,251 12,646 25 4	198,653 1,456,109 3,085 370
British India	213,364 17,516 31,670 55,650 1,160 19,602	1,046,380 51,286 127,371 216,041 3,530 74,078	Total	13,926	1,658,217
Dutch Possessions French India Italy Austria-Hungary Ohina United States Other Foreign Countries	8,508 9,630 46,960	13,675 13,325 229,515 53,125 21,912 13,365 25,060	Curry Stuffs: British India Penang and Malacea Malay Protected States Other British Possessions Dutch Possessions Malay Peninsula (Native) Other Foreign Countries	111111	313,110 170,991 122,809 1,045 129,250 25,442 776
		=======================================	Total	_	763,423
Printed: United Kingdom British India Penang Other British Possessions Holland Dutch Possessions Belgium France Italy Other Foreign Countries	Pieces. 633,371 2,407 6,592 596 7,713 5,102 5,820 7,007 5,912 5,460	2,330,736 9,665 28,456 2,571 22,490 18,662 18,100 23,860 25,785 18,962	Drugs and Chemicals: United Kingdom British Possessions Germany Japan United States Other Foreign Countries		226,549 10,008 21,733 61,169 10,195 18,781
Total	679,980	2,499,187	Total	_	348,435
Sarongs, Stendangs, and Kains (Native Waist Cloths and Petticoats): United ningdom British India Penang Other British Possessions Holland Dutch Possessions French Possessions Italy Other Foreign Countries	Corges.(a) 80,104 80,882 3,087 252 35,428 57,538 14,136 19,685 5,255 3,095	566,458 1,458,851 52,021 3,747 887,722 737,465 542,193 263,665 35,270 36,436	Earthenware: United Kingdom British India Hong Kong Other British Possessions Germany Holland Belgium China Japan Other Foreign Countries	——————————————————————————————————————	74,554 54,287 436,716 1,899 75,647 68,197 45,465 205,140 11,986 2,649
Total	249,432	4,083,806	Total		976,540

Note.—A pikul = 133½ lbs. avoirdupois.
(a) A corge is equal to a score.

No. 7.—QUANTITIES and VALUE of PRINCIPAL ARTICLES (including BULLION and SPECIE) IMPORTED into SINGAPORE from VARIOUS COUNTRIES during the Year 1903—continued.

ARTICLES, AND COUNTRIES WHENCE IMPORTED.	Quantities.	Value.	ARTICLES, AND COUNTRIES WHENCE IMPORTED.	Quantities.	Value.
Fancy Goods and Toys: United Kingdom British India Hong Kong Other British Possessions Germany Austria-Hungary United States Other Foreign Countries Total	- - - - - - - - - - - - - - - - - - -	Dollars. 142,879 31,710 63,423 2,003 87,460 20,760 10,056 28,700 386,991	Fruits and Vegetables: Fruits: Fresh: United Kingdom Hong Kong. Other British Possessions Malay Peninsula (Native) China Other Foreign Countries Total	= = = = = = = = = = = = = = = = = = = =	8,950 31,072 7,304 38,993 171,464 17,620 275,403
Fireworks: United Kingdom Hong Kong Other British Possessions China Other Foreign Countries Total		822 476,488 235 23,383 4,580 505,458	Dried and Preserved: United Kingdom British India Hong Kong Other British Possessions Dutch Possessions Arabia Malay Peninsula (Native) United States Other Foreign Countries		1,009 140,876 270,325 3,192 29,488 112,648 13,324 63,222 21,864 8,760
Fish: Dried and Salted: Penang and Malacea Hong Kong Malay Protected States Other British Possessions	Pikuls. 29,657 23,868 15,591 850	160,772 670,889 121,399 11,335	Total Vegetables: Fresh: Solangor		664,208
Dutch Possessions French , (a) Siam Malay Peninsula (Native) China Japan Other Foreign Countries	78,191 196,375 121,022 84,362 904 1,712 33	816,034 2,489,382 955,796 700,065 20,771 66,013 529	Other British Possessions Java China Other Foreign Countries Total	- - - -	11,560 176,388 19,130 9,624 244,792
Fishmaws: Hong Kong Other British Possessions Dutch Possessions French Indo-China Colony Japan Other Foreign Countries	Pikuls. 1,228 74 346 41 529	96,563 13,798 57,109 15,554 46,028 261	Preserved: United Kingdom British India Hong Kong Other British Possessions Dutch Possessions Siam China Japan Other Foroign Countries		10,816 23,002 325,954 2,687 63,903 12,786 309,777 18,406 21,997
Total	2,220	228,318	Gambier: Malacca Sarawak Malay Protected States	Pikuls. 11,899 -6,935 25,992	190,426 62,751 374,491
Sharks Fins: British India Ceylon Penang Other British Possessions Dutch Possessions Other Foreign Countries	Pikuls. 432 431 935 160 781 229	34,195 27,453 88,480 9,271 59,346 11,737	Other British Possessions Dutch Possessions Johor Total	328 116,197 554,506 715,852	5,205 2,151,838 7,537,192 10,321,903
Total	2,968	230,482	Glass and Glasswares: United Kingdom Hong Kong British North Borneo Labuan Malay Protected States	=	121,974 24,643 18,637 12,196 22,830
Flour, Wheat: British India Hong Kong Othor British Possessions Foreign Countrios	Pikuls. 6,533 283,290 440 1,324	42,497 2,035,441 3,145 8,929	Other British Possessions Germany Belgium French Indo-China Colony Austria-Hungary Siam Japan Other Foreign Countries	-	14,941 155,969 114,063 81,342 16,715 139,143 86,698 82,679
Total	291,587	2,090,012	Total	_	741,830
· ·			H	1	

Note.—A pikul = 1331 lbs. avoirdupois.
(a) Inclusive of the French Indo-China Protectorate.

No. 7.—QUANTITIES and VALUE of PRINCIPAL ARTICLES (including BULLION and SPECIE) IMPORTED into SINGAPORE from VARIOUS COUNTRIES during the Year 1903—continued.

			OUNTRIES during the 10		
ARTICLES, AND COUNTRIES WHENCE IMPORTED.	Quantities.	Value.	ARTICLES, AND COUNTRIES WHENCE IMPORTED.	Quantities.	Value.
Grain and Pulse: Beans and Peas: United Kingdom British India Hong Kong Other British Possessions Dutch Possessions French Indo-China Colony Siam China Other Foreign Countries	Pikuls. 113 10,563 168,710 2,031 8,998 4,813 2,167 10,589 404	Dollars. 976 49,348 758,505 10,087 42,184 24,701 12,350 47,826 2,087	Gums, &c.—cont. Borneo and India rubber: British North Borneo Labuan Sarawak Other British Possessions Dutch Possessions Other Foreign Countries Total	Pikuls. 337 113 641 80 7,968 219	Dollars. 45,675 16,585 94,426 9,579 865,978 28,355 1,060,598
Total	208,388	948,064			
Rice (exclusive of Paddy): British India: Burma	Pikuls. 2,909,802	13,904,108	Gutta Inferior: Sarawak Other British Possessions Dutch Possessions Other Foreign Countries Total	Pikuls. 53,843 553 72,740 14 127,150	393,702 9,415 538,779 332 942,228
Other Parts	96,447 245,342 16,328 221 110,552 119,933 2,807,270 166,453 5,425	451,903 1,214,070 100,261 1,323 521,560 626,462 12,803,930 627,990 39,710 30	Gutta Percha: United Kingdom Penang Malacca British North Borneo Malay Protected States Labuau	Pikuls. 25 4,740 15 444 577 192	5,000 690,154 2,200 85,407 95,459 47,620
Paddy: Penang	5,977,778 ————————————————————————————————	30,291,347 	Sarawak Dutch Possessions Malay Peninsula (Native) Sulu Archipelago Other Foreign Countries Total	860 16,955 430 1,415 42 25,695	176,191 3,445,878 78,304 115,832 6,605 4,748,650
Other British Possessions Dutch Possessions French Indo-China Protectorate, Siam Malay Peninsula (Native)	1,745 4,668 6,200 90,459 268,285	12,880 15,790 249,771 713,081	Tota! Sticklae:	Pikuls.	1,120,000
Other Foreign Countries Total	390,228	1,053,995	British Burma Hong Kong French Indo-China Colony Bali Siam	12 504 1,223 279 6,086	450 20,760 68,311 7,742 279,140
Ground-nuts: Hong Kong Other British Possessions Dutch Possessions China	Pikuls, 6,336 250 94,903 13,553	53,694 1,362 541,859 127,424	Total	8,104	376,403
Japan Total	138	725,334	Gunnies (including bags and cloth): United Kingdon British India Malay Protected States Other British Possessions	- - -	12,100 3,199,006 25,542 11,643
Gums, &c.: Benjamin: British Possessions	Pikuls.	24,538	Dutch Possessions Other Foreign Countries Total	=	9,962 2,908
Sumatra Other Foreign Countries	17,709 139	419,832 7,506			
Total	18,790	451,876			•
Copal: Malacca British North Borneo Labuan Other British Possessions Dutch Possessions Malay Peninsula (Native) Other Foreign Countries	Pikuls, 947 2,598 2,741 685 92,434 1,588 1,175	14,551 38,311 58,312 9,483 1,375,461 32,450 17,429	Hardware and Cutlery: United Kingdom British India Other British Possessions Germany Holland Belgium Austria-Hungary United States Other Foreign Countries		520,056 27,440 7,775 414,406 77,283 70,156 223,452 79,688 33,214 22,773
Total	102,168	1,540,997	Total		1,476,143
ı					

Note.—A pikul = 1331 lbs. avoirdupois.
(a) Inclusive of the French Indo-China Protectorate.



No. 7.—QUANTITIES and VALUE of PRINCIPAL ARTICLES (including Bullion and Specie) Imported into Singapore from various Countries during the Year 1903—continued.

ARTICLES, AND COUNTRIES WHENCE IMPORTED.	Quantities.	Value.	ARTICLES, AND COUNTRIES WHENCE IMPORTED.	Quantities.	Value.
Hats and Caps: United Kingdom British India Other British Possessions Germany Italy Austria-Hungary Japan Other Foreign Countries	. =	Dollars. 167,022 14,402 7,102 36,011 89,605 60,998 12,510 13,124	Iron—cont. Nails, Wire and Rose: United Kingdom Hong Kong Germany Belgium Austria-Hungary United States Other Foreign Countries	Guts. 43 93 25,459 10,058 8,555 11,429 921	Dollars. 226 562 137,889 55,702 47,566 58,965 4,682
10041 1		400,774	Total	56,558	305,592
Hides and Skins: Hides, Haw: British Burma Hong Kong Labuan Other British Possessions Dutch Possessions Siam Malay Peninsula (Native) Philippine Islands Other Foreign Countries	Pikuls. 1,002 20,632 451 754 14,364 34,068 2,677 1,870 1,117	27,268 677,652 11,489 20,783 382,095 870,047 65,762 54,107 30,479	Japanware: Hong Kong Other British Possessions Japan Other Foreign Countries Total Joss Sticks and Joss		19,180 1,120 818,763 2,592 841,655
Total	76,935	(a) 2,139,782	Paper :		8
Hides Cuttings of : Java	_	2,090	Hong Kong Dutch Possessions China Total		384,776 10 388,276 773,070
Cients' Skins: British India Coylon Other British Possessions Foreign Countries Total	=======================================	329,910 39,540 2,595 1,829	Lamps and Lampware: United Kingdom Hong Kong Other British Possessions Germany		90,587 175,692 2,102 133,628
Indiarubber (see under Gums, &c.).			United States Other Foreign Countries Total	=	14,658 10,739 427,406
Iron: Bar and Nail Rod: United Kingdom British Possessions Sweden Belgium Other Foreign Countries Total	Cuets. 34,815 1,011 1,300 31,542 227 71,895	136,088 1,466 311,596	Lard: Hong Kong Other British Possessions French Indo-China Colony China United States Other Foreign Countries Total	Pikuls. 22,269 373 2,778 21,328 6,619 71	549,475 9,295 68,582 531,840 172,725 1,736
Corrugated: United Kingdom Sclangor Foreign Countries Total	Cwts. 50,398 4 583 50,985	408,401	Live Stock: Cuttle: British India Penang Other British Possessions Dutch Possessions French Possessions (a) Siam	.No. 1,108 2,096 88 3,250 780 10,960	\$8,520 136,920 5,970 191,395 45,313 574,580
frontare: United Kingdom Ponang Hong Kong Other British Possessions Germany		877,322 25,534 21,475 7,503 75,545	Malay Peninsula (Native) Total	2,290	122,930
Dutch Possessions Belgium Austria-Hungary Siam Japan United States Other Foreign Countries		29,981 30,022 28,440 19,802 29,688 47,981 15,043	Horses and Ponies: Penang and Malacea Malay Protected States Australia Other British Possessions Dutch Possessions Other Foreign Countries	No. 73 112 874 50 492 24	22,500 57,250 258,965 13,440 60,130 2,365
Total		1,208,339	Total	1,625	

Note.—A pikul $= 133\frac{1}{3}$ lbs. avoirdupois. (a) Sic. in original.

No. 7.—QUANTITIES and VALUE of PRINCIPAL ARTICLES (including BULLION and SPECIE) IMPORTED into SINGAPORE from VARIOUS COUNTRIES during the Year 1903—continued.

ARTICLES, AND COUNTRIES WHENCE IMPORTED.	Quantities.	Value.	ARTICLES, AND COUNTRIES WHENCE IMPORTED.	Quantities.	Value.
Live Stock—cont. Swine: Sarawak Dutch Possessions French Possessions (a) Siam Malay Peninsula (Native) China	11,642 26,694 1,785	Dollars. 332 315,065 215,883 195,297 466,604 31,940	Medicines (we also Drugs and Chemicals): United Kingdom British India Hong Kong Other British Possessions Germany Dutch Possessions	= = = = =	Dollars. 52,991 36,622 1,149,117 10,104 25,950 77,033 10,723
Total Machinery (including	66,998	1,228,121	China Japan United States Other Foreign Countries	=	119,849 11,457 15,882 30,942
parts): United Kingdom Penang and Malacca Other British Possessions Germany Dutch Possessions Siam United States Other Foreign Countries Total	- - - - - -	1,095,517 14,600 27,050 74,993 16,715 11,305 61,657 25,664	Milk, Condensed: United Kingdom British Possessions Germany France Italy United States Other Foreign Countries Total	-	1,546,670 16,940 14,131 30,175 57,393 495,844 106,430 11,796 732,709
Malt Liquor: United Kingdom British Possessions Denmark Germany Belgium Other Foreign Countries.		312,061 5,841 14,788 403,891 14,445 24,625 775,651	Musical Instruments: United Kingdom Hong Kong Other British Possessions Germany Java Other Foreign Countries		46,081 11,390 11,930 72,260 34,953 22,150
Manure: Oil Cakes: British India Other British Possessions French India Dutch Possessions	Pikuls. 37,044 1,579 3,538 900	139,097 6,020 12,150 3,568	Nutmegs: British Possessions Dutch Possessions Tringganu Total	Pikuls. 68 10,014 2	3,208 404,623 80 407,911
Bones and Guano: British Possessions Dutch Possessions French Indo-China Protectorate. Total	5,260 2,940	2,336 12,110 5,790 20,236	Oilman's Stores: United Kingdom British India Hong Kong Australia Other British Possessions Germany Holland Belgium		396,132 20,419 63,463 15,038 17,592 42,208 32,364 30,035
Matches: United Kingdom Hong Kong Other British Possessions Sweden Japan Other Foreign Countries	(iases. 1 12,525 42 391 48,948 219	20 347,833 1,228 13,357 1,148,573 8,595	France Spain China United States Other Foreign Countries		36,999 14,208 20,579 103,243 23,691 815,971
Total Mats and Mattings: United Kingdom	63,026	1,519,606	Oils: Castor: British India Penang Foreign Countries	Cuses. 10,69 f 2 85	140,674 24 1,410
Hong Kong Other British Possessions Dutch Possessions French Possessions (a) China Japan Other Foreign Countries		184,525 15,924 385,152 49,728 26,228 15,910 12,758	Cocounut: British Possessions Dutch Possessions Other Foreign Countries	Pikuls. 404 41,038 99	7,170 731,772 1,597
		701,132	Total	41,541	740,539

Note. $-\Lambda$ pikul = 133 $\frac{1}{3}$ lbs, avoirdupois.
(a) Inclusive of the French Indo-China Protectorate.

No. 7.—QUANTITIES and VALUE of PRINCIPAL ARTICLES (including Bullion and Specie) Imported into Singapore from various Countries during the Year 1903—continued.

ARTICLES, AND COUNTRIES WHENCE IMPORTED.	Quantities.	Value.	Articles, and Countries whence Imported.	Quantities.	Value.
Oils—cont.	Pikuls.	Dollars.	Paper:		Dollars.
Kachang:	17 (10	217 001	United Kingdom	_	132,661
Hong Kong Other British Possessions	17,413 157	317,881 2,234	Hong Kong	_	11,840 682,360
Java	22,407	370,975	Penang Hong Kong Other British Possessions	_	8,116
China	2,399	42,952	Germany		38,367
Other Foreign Countries	390	5,928	Belgium Austria-Hungary	_	16,122
Total	42,766	739,970	Austria-Hungary China	_	273,764 191,381
2000 00	,. 00	1,	United States	entle	65,109
		2. 2 - 2 - 12 - 12 - 12 - 12 - 12 - 12 -	Other Foreign Countries	_	26,161
Liquid Fuel: Dutch Possessions	Tons. 38,298	607,964	Total		1,445,881
full of the co			Pepper:		
Lubricating: United Kingdom	Gallons. 19,671	30,072	Black:	Pikuls.	
Penang	320	364	Penang and Malacca	711	24,905
Penang Hong Kong	38,274	24,954	Sarawak Malay Protected States	2,002 9,004	66,706 311,631
United States Other Foreign Countries	404,984	215,994	Labuan	9	285
omer roreign countries	9,338	7,379	Dutch Possessions	38,275	1,190,053
Total	472.587	278,763	French Possessions (a) Malay Peninsula (Native) Siam	3,973 152,690 198	134,511 5,316,706 5,597
Petroloum :	Cuses.		Total	206,862	7,050,394
British Burma	75.240	173,344 15,100			1
Penang	4,000	15,100	1		
Russia Dutch Possessions	721,898 1,147,266	1,545,786 2,741,672	Long:	Pikula.	1.500
United States	101,826	290,950	British Possessions Dutch Possessions	32 2,796	1,560 91,006
Total	2,050,230	4,766,852	Total	2,828	92,566
British India	12,527 15,650	192,285 141,817 10,259 76,250 71,882 6,570 499,063	Sarawak Other British Possessions Dutch Possessions Malay Peninsula (Native) Natunas Islands Total	17.427 85 20,250 1,646 10 39,650	364,779 1,268 996,608 87,270 500 1,965,550
Opium (except Opium Dross and Covers): British India		11,889,959 307,536 1,344,843 23,940 29,496 2,876 620	Perfumery: United Kingdom British India Other British Fossessions Germany Holland Belgium France Other Foreign Countries	- - - - -	129,765 19,170 16,621 64,960 23,505 202,566 42,514 29,273
Total		13,099,270	10081		528,374
	-		Precious Stones: British India		129,949
Onium Dense and Cheere.			Other British Possessions		13,275
Opium Dross and Corers: Hong Kong		11.600			
Hong Kong Dutch Possessions	_	11,600 384	Dutch Possessions		27,100
Hong Kong	=	11,600 384 524			27,100
Hong Kong Dutch Possessions	=	384	Dutch Possessions		27,100 13,250
Hong Kong Dutch Possessions Siam	=	384 524	Dutch Possessions Other Foreign Countries Total		27,100
Hong Kong Dutch Possessions Siam Total	=	384 524	Dutch Possessions Other Foreign Countries Total Provisions:		27,100 13,250
Hong Kong Dutch Possessions Siam Total Paints and Dyes : United Kingdom	=	12,508 409,114	Dutch Possessions Other Foreign Countries Total Provisions: Fresh and Salted (see also "Bacon and Hams"):		27,100 13,250 183,574
Hong Kong Dutch Possessions Siam Total Paints and Dyes : United Kingdom Hong Kong	= = =	12,508 12,508 409,111 87,078	Dutch Possessions Other Foreign Countries Total Provisions: Fresh and Salted (see also "Bacon and Hams"): United Kingdom	<u>-</u> -	27,100 13,250 183,574 49,622
Hong Kong Dutch Possessions Siam Total Paints and Dyes: United Kingdom United Kingdom Other British Possessions	= = = = = = = = = = = = = = = = = = = =	384 524 12,508 409,114 87,073 14,352	Dutch Possessions Other Foreign Countries Total Provisions: Fresh and Salted (see also "Bacon and Hams"): United Kingdom Hong Kong		27,100 13,250 183,574 49,622 1,135,902
Hong Kong Dutch Possessions Siam Total Paints and Dyes: United Kingdom Hong Kong Other British Possessions Germany Holland	= = = = = = =	12,508 12,508 409,111 87,073 11,352 77,906	Dutch Possessions Other Foreign Countries Total Provisions: Fresh and Salted (see also "Bacon and Hams"): United Kingdom		27,100 13,250 183,574 49,622
Hong Kong Dutch Possessions Siam Total Paints and Dyes: United Kingdom Hong Kong Other British Possessions Germany Holland Belgium	=	12,508 12,508 409,114 87,073 11,352 77,906 9,649 152,785	Dutch Possessions Other Foreign Countries Total Provisions: Fresh and Salted (see also "Bacon and Hams"): United Kingdom Hong Kong Other British Possessions Dutch Possessions Siam	= = = = = = = = = = = = = = = = = = = =	27,100 13,250 183,574 49,622 1,135,902 11,980 112,662
Hong Kong Dutch Possessions Siam Total Paints and Dyes: United Kingdom Hong Kong Other British Possessions Germany Holland Belgium Italy	=	12,508 12,508 409,111 87,073 11,952 77,906 9,649 152,785 16,920	Dutch Possessions Other Foreign Countries Total Provisions: Fresh and Salted (see also "Bacon and Hams"): United Kingdom Hong Kong Other British Possessions Dutch Possessions Siam China		27,100 13,250 183,574 49,622 1,135,902 13,980 112,662 13,316 279,137
Hong Kong Dutch Possessions Siam Total Paints and Dyes: United Kingdom Hong Kong Other British Possessions Germany Holland Belgium	= = = = = = = = = = = = = = = = = = = =	12,508 12,508 409,114 87,073 11,352 77,906 9,649 152,785	Dutch Possessions Other Foreign Countries Total Provisions: Fresh and Salted (see also "Bacon and Hams"): United Kingdom Hong Kong Other British Possessions Dutch Possessions Siam		27,100 13,250 183,574 49,622 1,135,902 11,980 112,662

Note.—A pikul = 133½ lbs. avoirdupois.
(a) Inclusive of the French Indo-China Protectorate.

No. 7.—QUANTETIES and VALUE of PRINCIPAL ARTICLES (including BULLION and SPECIE) IMPORTED into SINGAPORE from VARIOUS COUNTRIES during the Year 1903—continued.

ARTICLES, AND COUNTRIES WHENCE IMPORTED.	Quantities.	Value.	ARTICLES, AND COUNTRIES WHENCE IMPORTED.	Quantities.	Value.
Railway and Tramway Materials: United Kingdom Sarawak Germany Java Total	=	Dollars. 39.180 529 186,555 980	Shell: Mother-o'-Pearl: British Possessions Dutch Possessions Sulu Archipelago Other Foreign Countries Total	Pikuls, 105 384 2,123 94	Dollars. 9,380 28,690 167,139 3,080
Rattans: Penang British North Borneo Sarawak Malay Protected States Labuan Other British Possessions Dutch Possessions Malay Peninsula (Native) Other Foreign Countries Total	Pikuls, 7,411 3,033 21,366 37,359 7,512 818 394,313 25,494 450	90,631 33,525 166,365 202,742 50,815 6,075 3,714,472 139,573 2,414	Silk: Raw: British Burma Hong Kong French Possessions (a) Other Foreign Countries Total Piece Goods:	Pihuls. 22 832 1,102 36 1,992	9,400 393,028 550,892 11,750 965,070
Rubber (see under "Gums," &c.). Sago: Raw: British Possessions Dutch Possessions Malay Peninsula (Native) Natunas Islands Total	Pikuls. 2,057 307,841 13,945 435 324,278	Dollars, 3,243 544,694 23,191 845	United Kingdom British India Hong Kong Other British Possessions Germany Belgium France Italy Siam China Japan Other Foreign Countries Total	4,668 2,647 132,489 1,886 2,364 837 7,658 3,240 68,132 49,894 16,443 1,572	98,366 25,785 1,617,713 12,021 56,535 23,105 161,570 62,780 294,337 641,293 132,789 23,795 3,150,089
Flour: Penang and Malacca Sarawak Malay Protected States Labuan Dutch Possessions Malay Peninsula (Native) Total	Pikuls. 1,321 119,341 8,691 42,687 197,238 11,031 375,312	5,745 498,968 15,196 167,077 766,942 43,076	Sarongs, Stendangs, and Kains (Native Waist Cloths and Petticoats): Penang Foreign Countries Total	Corges. 20 401 421	1,300 14,210 15,510
Pearl (Sago): Penang and Malacca Malay Protected States Malay Peninsula (Native) Total	Pikuls, 6,827 2,270 259 9,356	33,460 11,184 1,390 46,034	Soa, and Soda: United Kingdom Australia Other British Possessions Dutch Possessions France Other Foreign Countries Total	Pikuls. 27,739 982 1,645 1,026 381 2,521	314,810 10,650 19,572 11,701 11,854 25,738
Salt: Hong Kong Dutch Possessions French Possessions (a) Siam Malay Peninsula (Native) China Total	Pikuls, 10 340 414,480 71,862 27,480 32,600 549,772	10 230 247,076 61,159 18,842 20,470	Spirits: Arrack and Samsoo: Hong Kong Sungei Ujong Java China Total	Gallons, 91,428 566 101,236 35,100	179,932 566 78,165 59,176 317,839
Seed: Teel (Sesame): Hong Kong Other British Possessions Dutch Possessions Siam Other Foreign Countries Total	Pikuls. 3,197 1,002 30,172 2,553 817 37,741	32,913 6,796 170,817 17,650 6,882	Brandy: United Kingdom British Possessions Germany France Other Foreign Countries Total	= = = = = = = = = = = = = = = = = = = =	407,491 9,957 27,680 530,140 5,024

Note.—A pikul = $133\frac{1}{3}$ lbs, avoirdupois; a corge is equal to a score.

(a) Inclusive of the French Indo-China Protectorate,

No. 7.—QUANTITIES and VALUE of PRINCIPAL ARTICLES (including BULLION and SPECIE) IMPORTED into SINGAPORE from VARIOUS COUNTRIES during the Year 1903—continued.

Articles, and Countries whence Imported.	Quantities.	Value,	Articles, and Countries whence Imported.	Quantities.	Value.
Spirits—cont. Gin: United Kingdom British Possessions Holland Belgium Other Foreign Countries Total		Dollars. 19,164 8,021 225,193 12,560 332 265,270	Tapioca: Flake: Penang Malacca Malay Protected States Johor Total	Pikuls. 600 84,383 20,418 32,385	Dollars. 2,600 440,356 103,813 149,629
Whiskey: United Kingdom British Possessions Foreign Countries Total		412,468 3,169 13,527 429,161	Flour: Mulacca Other British Possessions Java Johor Other Foreign Countries Total	Pikuls. 33,406 3,736 12,068 2,740 405	171,201 17,741 54,111 13,087 1,462
Stationery (see also "Paper"): United Kingdom Hong Kong Other British Possessions Gormany France Austria-Hungary United States		187,916 17,750 4,639 51,929 13,487 33,481 11,125 11,577	Pearl: Malacca and Penang Malay Protected States Siam Malay Peninsula (Native) Total	Pikuls. 271,852 31,220 162 42,027 345,261	1,403,375 165,971 666 205,012 1,775,054
Other Foreign Countries Total		15,579 347,483	Tea: British India Coylon Hong Kong Other British Possessions China	Pikuls. 391 1,157 24,653 68 5,161	25,083 69,051 729,199 2,319 244,589
Steel: United Kingdom Germany Belgium United States	Civts. 67,028 4,231 45,415 89	307,383 23,428 242,076 599	Japan Other Foreign Countries Total	303 93 31,826	11,258 2,985 1,084,484
Total Sugar of all kinds :	116,763 Pikuls.	573,486	Telegraph and Tele- phone Materials; United Kingdom British Possessions Belgium	=======================================	859,633 6,598 57,500
Fenang Hong Kong Other British Possessions Java Austria-Hungary Other Foreign Countries	79,183 5,508 1,277 644,317 30,156 3,066	\$72,075 52,301 9,122 4,968,136 218,330 22,085	Other Foreign Councries Total Tin:		7,065 930,796
Total	763,537	5,612,049	Ore: Malay Protected States Australia Other British Possessions Dutch Possessions Siam Malay Parinagle (Nation)	Pikula. 452,113 8,405 159 41,320 824 10,607	27,846,361 175,307 2,025 2,620,829 17,570 606,390
British Possessions Foreign Countries Total	274 318 592	2,863 8,960 6,323	Malay Peninsula (Native) Total	507,928	31,268,482
Jaggery: British Burma Malacca Johor Total	Pikuls. 15 3,606 24 3,645	120 12,813 122 13,035	Unmanufactured: British India Malacea Malay Protected States Dutch Possessions Siam Malay Peninsula (Native) China Total	Pikuls, 27 559 99,386 20 2,317 2,368 421 105,098	2,251 52,120 8,176,953 1,426 195,041 194,261 83,646 8,655,698
Molasses: United Kingdom British Possessions Foreign Countries	Pikuls. 5 131 2,625	36 947 12,909	Tin Plates: United Kingdom Penang	=	528.447 1,010
Total	2,761	13,892	Total	-	529,457

Note.—A pikul = 1331 lbs. avoirdupois.

No. 7.—QUANTITIES and VALUE of PRINCIPAL ARTICLES (including Bullion and Specie) Imported into Singapore from various Countries during the Year 1903—continued.

		i	6		,
ARTICLES, AND COUNTRIES WHENCE IMPORTED,	Quantities.	Value.	ARTICLES, AND COUNTRIES WHENCE IMPORTED.	Quantities.	Value.
Tobacco: Cigars: United Kingdom British India Other British Possessions Germany Holland Belgium French India Egypt China Japan United States Philippine Islands Other Foreign Countries		Dollars. 49,207 56,080 7,503 49,178 92,061 14,268 25,882 17,825 30,875 23,840 258,525 284,716 13,236	Wood and Timber—cont. Timber: (a) British North Borneo Malay Protected States Other British Possessions Dutch Possessions Siam Malay Peninsula (Native) Total Woollen Manufactures, including Woollen	<u>-</u>	Dollars. 61,226 96,168 10,430 778,634 84,180 65,457
Total		922,696	Blankets: United Kingdom	_	442,831
Other: United Kingdom British India Hong Kong Penang Other British Possessions Holland Dutch Possessions Belgium China	Pikuls. 2,216 1,632 48,084 559 139 252 24,453 278 1,318	360,444 44,358 2,246,063 28,327 2,640 21,1459 782,822 18,040 50,524	Hong Kong Other British Possessions Germany Holland Belgium Italy Other Foreign Countries	 	69,689 17,408 172,320 13,975 36,090 74,265 22,464
United States Philippine Islands Other Foreign Countries	480 548. 191	32,689 10,168 8,607	Bullion and Specie: Bullion: Gold:		0.000.00
Total	80,150	3,606,171	Hong Kong Malacca Pahang Foreign Countries		2,486,246 124,202 498,848 10,460
Twine: United Kingdom British India Other British Possessions China Other Foreign Countries	Pikuls. 797 10,869 94 3,839 369	29,307 161,618 3,334 122,693 10,333	Total Specie :		3,119,756
Total	15,968	327,285	Gold: United Kingdom British India Ceylon		54,000 376,400 26,800
Umbrellas: United Kingdom Ilong Kong Other British Possessions Franco China Japan Other Foreign Countries	- - - - -	108,396 120,318 4,265 108,165 19,762 143,415 10,568	Ifong Kong Other British Possessions Other Foreign Countries Total	- - - -	13,420 1,865 36,650 2,925 512,060
Total		514,889	Silver: United Kingdom British India Penang and Malacca	=	5,031,569 9,864,814
Wood and Timber: Planks: United Kingdom Pahang Other British Possessions Dutch Possessions Malay Peninsula (Native) Siam Other Foreign Countries	= = = = =	3,290 28,850 12,082 135,316 98,478 186,631 405	Hong Kong Mahy Protected States Mahy Protected States Other British Possessions Dutch Possessions French 'ado-China Colony Portuguese India Natumas Islands Siam Malay Peninsula (Native) China		53,041 18,313,300 466,735 7,705 324,197 389,500 29,700 12,765 710,894 782,160 2,301,900
Total =	<u></u>	415,052	Philippine Islands Other Foreign Countries		1,899,260 8,805
Sandalwood: Australia Other British Possessions Dutch Possessions Siam	Pikuls. 16,377 98 1,397 40	125,573 775 9,874 200	Total Total Value of All Articles Imported (including Bullion AND Specie and	-	40,198,315
Total	17,912	136,422	INTER - SETTLEMENT TRADE)	£26,	185,789

Note.—Conversions into £ sterling have been made at the rate of 1s. 9d. per dollar. See note to Table No. 5, p. 3.

(a) Sio in original.



No. 8.--QUANTITIES and VALUE of PRINCIPAL ARTICLES (including Bullion and Specie) Exported from Singapore to various Countries during the Year 1903.

ARTICLES, AND COUNTRIES TO WHICH EXPORTED.	Quantities.	Value.	ARTICLES, AND COUNTRIES TO WHICH EXPORTED.	Quantities.	Value.
Apparel, Hosiery, and Millinery: United Kingdom British India Penang British North Bornoo Sarawak Malay Protected States Australia Other British Possessions Dutch Possessions French , (a) Siam		Dollars. 5,934 126,963 134,655 23,122 28,310 139,715 10,727 27,578 529,908 26,147 226,845	Bran: Malacca British North Borneo Malay Protected States Other British Possessions Dutch Possessions Malay Peninsula (Native) Other Foreign Countries Total	Pikuls. 50,117 4,801 62,601 11,316 63,730 7,480 160 200,295	Dollars. 115,819 11,608 133,621 23,093 140,825 17,013 456 442,435
Malay Peninsula (Native) Philippine Islands Sulu Archipelago Other Foreign Countries		21,598 17,418 20,764 6,440	Bread and Bisouits: Sarawak Malay Protected States Other British Possessions Dutch Possessions	= = =	9,505 13,421 23,993 170,786
10tal	-	1,316,121	Siam Philippine Islands Other Foreign Countries	=	122,530 17,465 22,799
Areca Nuts: British India Hong Kong Other British Possessions	Pikuls. 302,580 27,225 1,095	1,570,324 139,935 5,126	Total	_	380,499
French Possessions (a) Siam China Other Foreign Countries	39,939 30,189 5,626 903	213,155 145,578 13,957 3,552	Canos and Sticks: United Kingdom British India Other British Possessions Gormany	=	41,795 17,698 11,594 60,575
Total	407,557	2,091,627	Holland France China	=	26,125 44,052 15,398
Bacon and Hams: British Possessions French Indo-China Colony Other Foreign Countries	=======================================	12,335 12,925 14,429	Other Foreign Countries Total		236,717
Total		39,689	Coment:	Casks,	
Bêche-de-Mer: Hong Kong Penang China Other Foreign Countries	Pikuls. 23,813 6 7,212	1,123,417 300 212,213 1,787	Peinang and Malacca Malay Protected States Other British Possessions Dutch Possessions Siam Other Foreign Countries	3,129 19,470 5,477 5,252 5,541 1,206	17,674 107,267 19,759 32,995 30,732 6,144
Total	31,125	1,367,717	Total	38,075	214,571
Beer and Alo (see "Malt Liquor"). Bees' Wax: Penang and Malacca Other British Possessions Dutch Possessions French Indo-China Colony Siam Other Fereign Countries Total	Pikuls. 426 420 783 888 1,257 55	15,748 9,918 89,630 72,762 103,656 4,122 245,836	Chocolate and Cocoa: United Kingdom Hong Kong Philippine Islands Sulu Archipelago Other Foreign Countries	Pikuls. 22 22 7,948 305 55	1,800 377,262 10,137 1,290
Birds' Nests: British Burma Penang Hong Kong Bali China Other Foreign Countries	- - - - -	30,930 980 470,346 19,200 185,084 3,770	Coal: United Kingdom British Possessions Russia Dutch Possessions Siam Other Foreign Countries	Tons. 1,714 16,310 1,417 4,000 83 23,525	10 21,920 322,700 22,760 67,675 1,075
					

Note — A pikul = 1331 lbs. avoirdupois.
(a) Inclusive of the French Indo-China Protectorate.

No. 8.—QUANTITIES and VALUE of PRINCIPAL ARTICLES (including BULLION and SPECIE) EXPORTED from SINGAPORE to VARIOUS COUNTRIES during the Year 1903—continued.

ARTIGLES, AND COUNTRIES TO WHICH EXPORTED.	Quantities.	Value.	ARTICLES, AND COUNTRIES TO WHICH EXPORTED,	Quantities.	Value.
Coffee: United Kingdom British India Hong Kong Penang Other British Possessions Denmark Germany Holland Dutch Possessions Belgium France France French Indo-China Colony China United States Philippine Islands Other Foreign Countries	736 462 576 14,558 4,303 1,635	Dollars. 9,195 376,315 18,458 30,329 11,633 21,392 54,394 75,325 519,366 19,380 502,199 18,280 10,442 10,845 311,441 97,338 34,721	Cotton Manufactures— cont. Piece Goods—cont. Dycd: United Kingdom Aden British India Penang Hong Kong Labuan British North Borneo Sarawak Malay Protected States Other British Possessions Dutch Possessions French Possessions (a) Siam Malay Peninsula (Nativo) Sulu Archipelago Other Foreign Countries	6,420 60,715 4,444 201,744 22,574 33,283 40,329	Dollars. \$00 54,321 96,481 41,816 22,765 101,321 100,103 21,698 175,300 13,050 601,355 52,920 117, 395 104,134 41,580 24,910
ļ			Total	564,829	1,569,648
Copra: United Kingdom Sclangor Russia Denmark Germany Holland Belgium France Spain Italy Austria-Hungary United States Other Foreign Countries	54,652 11,768 1,714 458	18,726 18 2,763,433 31,661 200,356 67,984 306,380 760,278 474,310 441,035 99,969 16,707 4,020	Printed: British India	Piccas, 6,528 44,677 15,450 12,208 28,923 10,475 1,945 253,963 8,473 4,181 77,736 34,162 15,207 1,675	16,849 193,752 42,127 43,550 83,030 40,868 6,876 866,744 22,323 13,913 261,757 105,654 5,650
Cotton:			Total	515,583	1,756,294
Raw: United Kingdom Penang and Malacca Ilong Kong Australia Malay Protected States Other British Possessions Dutch Possessions Siam Japan United States Other Foreign Countries Total	527 958	2,351 15,694 729,008 15,087 17,008 1,734 20,581 17,628 181,653 42,939 4,057	Sarongs, Stendangs, and Kains (Native Waist Cloths or Petticoats): British India Ceylon Penang British North Borneo Sarawak Other British Possessions Dutch Possessions French India Natunas Islands	1,076 2,862 2,047 51,813 677 1,098	145,242 10,355 404,692 21,186 50,833 30,153 870,348 17,344 25,847
Cotton Manufactures: Piece Goods: Plain: British India Penang and Malacca Labuan	Pieces. 19,272 62,881 11,633	54,399 312,250 48,621	Siam	41,888 1,392 1,826 300	767,689 21,231 31,622 4,895
British North Borneo Sarawak Malay Protected States Other British Possessions Dutch Possessions French Possessions (a) Natunas Islands Malay Peninsula (Native) Philippine Islands Sulu Archipelago Other Foreign Countries	18,936 13,326 26,644 4,145 286,955 11,113 5,585 676,133 69,770 22,882 21,603 2,518	78,143 38,518 88,819 15,285 1,008,065 19,066 2,720,343 214,761 73,525 66,055 12,365	Yarn: Dyed: British Possessions Dutch Siam Malay Peninsula (Native) Sulu Archipelago Other Foreign Countries	Hales. 72 757 7,123 2,108 523 116	6,780 63,475 682,316 216,611 41,835 12,664
Total	1,253,196	4,785,715	Total	10,699	1,023,681

Note.—A pikul == 133½ lbs. avoirdupois.
(a) Inclusive of the French Indo-China Protectorate.
(b) A corge is equal to a score.



No. 8.—QUANTITIES and VALUE of PRINCIPAL ARTICLES (including Bullion and Specie) Exported from Singapore to various Countries during the Year 1903—continued.

ARTICLES, AND COUNTRIES TO WHICH EXPORTED.	Quantities.	Value.	ARTICLES, AND COUNTRIES TO WHICH EXPORTED.	Quantities.	Value.
Cotton Manufactures—	Bales.	Dollars,	Flour, Wheat: Malacca Sarawak	Pikuls, 7,145	Dillars, 42,774
cont. Yarn—cont.			Sarawak	2,131	15,001
Grey and Bleached:			Malay Protected States	36,180	256,342
British Possessions Dutch	230 4,574	25,059 576,019	Other British Possessions Dutch Possessions	2,118 60,900	15,078 $425,657$
Burnal Inda Ohina Colony	620	71,691	Malay Peninsula (Native)	2,300	17,281
Siam	2,822	319,087	Other Foreign Countries	1,738	12,339
Malay Peninsula (Native)	666 141	86,627 14,573	1		
Malay Peninsula (Native) Other Foreign Countries Total	9,115		Total	112,512	784,472
'	~_ ~_	1,000,000	t,		-
ı	,		Fruits and Vegetables :		
Jurry Stuffs:	_	13,569	Fruits: Dried and Preserved:		
Penang and Malacca Other British Possessions	=	16,732	United Kingdom	- 1	1,666,915
Java Other Dutch Possessions	- 1	507,279	1 Adam		18,445
Other Dutch Possessions	_	35,979 269,643	Hong Kong	_	27,570 18,070
Other Foreign Countries		6,077	British India Hong Kong Penang and Malacca Malay Protected States	_	21,720
		910.050	Malay Protected States		39,591 107,780
Total	-	819,279	Australia		28,516
)	. • -		Other British Possessions	-	10,540
Earthenware:	i		Russia Germany		17,680 16,830
United Kingdom	-	2,318 229,952	Holland		27,814
British India Penang and Malacca Sarawak Malay Protected States	=	95,529	Dutch Possessions	-	126,355
Sarawak		9,637	Belgium	_	27,021 74,582
Malay Protected States Other British Possessions	_	160,925 20,534	French Possessions (a)		9,943
Dutch Possessions	= i	391,363	Egypt		12,763 74,495
French , (a)		9,132	Siam Chiva	_	33,498
Siam Malay Peninsula (Native)	= 1	21,176 19,361	Japan		21,783
Other Foreign Countries		22,067	United States Other Foreign Countries	_	400,313 44,619
Total	_	981,997	Total	<i>~</i>	2,826,873
-, -	'				~ ~ ~
Fireworks:	_ '	16,583	Vegetables:		
Malacca	-	116,590	Preserved:		
Other British Possessions Dutch Possessions		14,271 174,487	United Kingdom		30,279
Franch India	_	20,469	Malay Protected States		111,299
Other Foreign Countries	-	7,311	Other British Possessions		13,206
Toinl		349,743	Dutch Possessions Malay Peninsula (Native)	_	90,457 95,234
10	-	-	Other Foreign Countries	-	4,706
Fish :			Total		345,874
Dried and Salted: British Burma	Pikuls. 58,000	955,769			
Penang and Malaeca	3,286	39,684	į)		ļ
Hong Kong Sarawak	1,261 7,098	15,018 55,364	į į		
Malny Protected States	30,226	307,523	Gambier:	Pikuls.	1
Other British Possessions	453	10,870 3,548,979	United Kingdom	189,978	2,092,437
Dutch Possessions Malay Peninsula (Native)	329,386 10,496	146,797	British India Other British Possessions	22,551 1,203	436,976 20,237
China	5,339	112,772	Russia	13,510	200,115
Philippine Islands Other Foreign Countries	614 457	13,402 6,813	Denmark	2,103 31,727	28,391 455,682
			Dutch Possessions	58,431	1,122,676
Total	446,646	5,212,991	Belgium	28,413 55,645	146,384
		وحد	France French Indo-China Colony	3,942	772,522 65,573
		r	Spain	4,800	67,879
Fishmaws:	Pikuls.	100010	Italy	13,068 6,723	180,618 107,503
United Kingdom British India	701 216	178,346 14,907	Malay Peninsula (Native)	1,608	28,542
Hong Kong	96	11,555	Japan	1,593	30,703
Other British Possessions	90	12,084	United States Other Foreign Countries	261,508 740	3,814,403 12,608
Dutch Possessions Other Foreign Countries	631 55	58,077 3,871	- Come - Confine Comment		
			- 1	647,538	

Note.—A pikul = 133½ lbs. avoirdupois.
(a) Inclusive of the French Indo-China Protectorate.

21405-1

No. 8.—QUANTITIES and VALUE of PRINCIPAL ARTICLES (including BULLION and SPECIE) EXPORTED from SINGAPORE to VARIOUS COUNTRIES during the Year 1903—continued.

Quantities.	Value.	ARTICLES, AND COUNTRIES TO WHICH EXPORTED.	Quantities.	Value.
	Dellars, 255 17,730 20,736 13,464 14,667 16,299 41,105 12,029 51,100 38,418 165,469	Ground-nuts: British Burma	Pikuls. 2,007 15,100 28,411 20,219 804 4,271 2,388 1,685	Dollars, 15,472 88,001 154,350 108,862 5,189 34,234 15,334 10,356
	110,466	Gums, &c.:	Dihula	
47,734 8,355 1,828	39,066 21,698 223,071 16,821 223,101 41,177 9,272	United Kingdom Aden British India Caylon Penang Hong Kong Other British Possessions Germany Dutch Possessions France French India United States Other Foreign Countries.	1,150 532 11,091 450 796 476 476 175 741 602 881 975 222 618	82,004 12,092 233,132 9,211 17,571 11,761 4,914 26,161 17,531 34,835 11,990 14,588 13,796
121,955	574,146	Total	19,045	495,592
993,655 59,417 588	100,680 35,370 81,332 695,534 989,410 22,059 1,296,114 401,001 195,223 405,686 5,786,212 317,685 3,305	Horneo and India Rubber: United Kingdom British Possessions Germany France Italy Austria-Hungary United States Other Foreign Countries	Pikulz. 2,923 22 339 2,534 274 303 501 3,793 60	437,996 1,704 41,782 336,121 33,485 35,001 77,846 373,372 7,980
15,175 1,929,190 3,713 538,847 58,192 539,182 4,591 72,602 34,079 3,289	83,985 10,214,217 18,855 3,007,126 315,678 2,682,477 21,442 362,081 186,695 17,488	Camphor: British India Hong Kong Penang French India Other Foreign Countries,	Pikuls, 1,820 630 1 145 57	52,810 12,589 98 15,000 1,463 81,960
21,247 16,386 1,216 6,152 7,310	83,763 63,535 56,155 9,716 16,977 21,050 3,978	Copal: United Kingdom British Possessions Russia Germany Holland Belgium France United States Other Foreign Countries	Pikuls, 43,790 458 613 9,221 1,277 2,614 7,538 45,217 1,421	887,505 4,857 10,700 144,838 16,740 66,549 117,267 728,716 13,483
	Pikula. 8,086 5,510 46,981 3,441 47,734 8,355 1,528 121,955 121,	Dollars. 255	Dollars. Countries to which Exported.	Quantities

Note.—A pikul = 183½ lbs, ayoirdupois.

4

No. 8.—QUANTITIES and VALUE of PRINCIPAL ARTICLES (including BULLION and SPECIE) EXPORTED from SINGAPORE to VARIOUS COUNTRIES during the Year 1903—continued.

1		1	Towns all mg the rea		
ARTICLES, AND COUNTRIES TO WHICH EXPORTED.	Quantities,	Value.	Articlis, and Countries to which Exported.	Quantities.	Value.
Gums, &c.—cont. Dammar (Resin): United Kingdom British India Other British Possessions Germany Dutch Possessions France United States Other Foreign Countries	Pikula. 1,284 37,770 1,391 407 793 1,075 2,548 759	Dallars, 39,894 136,358 6,751 11,570 13,421 24,170 54,279 8,967	Hides and Skins: Raw: United Kingdom Hong Kong Other British Possessions Holland Dutch Possessions France Austria-Hungary Turkey in Asia	778 212 11,010 1,293 4,842 881 1,439	Dollars, 857,568 25,064 6,004 312,495 32,896 126,607 27,351 12,895 162,197
		286,410 -	Egypt United States Philippine Islands Other Foreign Countries	3,432 588	99,524 19,654 13,014
Gutta Percha: United Kingdom Sarawak Penang Other British Possessions	Pikula, 18,077 69 288 13	3,891,464 15,600 45,516	Total	65,208	1,755,269
Germany	13,569 159 127 1,330 117 1,883	3,020 2,213,019 13,850 14,100 155,139 11 011 207,131	Tunned: United Kingdom Hong Kong Other British Possessions Dutch Possessions China Japan Other Foreign Countries	Pikulz. 8,531 7,166 337 863 838 4,773 201	290,053 287,634 13,258 34,202 33,230 192,768 7,017
Gutta Inferior : United Kingdom Germany	Pikuls. 12,012 14,225	177,859 256,638	Total Cuttings of Hides:	22,715	838,172
France United States Other Foreign Countries	8,539 113,938 1,685	87,458 928,507 14,299	Hong Kong China Japan		36,488 300 15,410
Total	150,399	1,464,661	Total	-	52,198
Sticklac: United Kingdom British India Other British Possessions Russia Germany French India Other Foreign Countries Total	Pikula, 552 4,062 152 585 2,342 266 344 8,603	40,804 194,661 7,373 31,100 103,717 17,665 15,257	Goats' Skins: British India Penang Hong Kong Dutch Possessions Slam Japan Total	 1 1 1	65,255 2,600 162,840 11,127 18,833 24,132 279,787
Gunnies (including bags and cloth):		and the second	India-rubber (see under "Gums," &c.).		
Penang and Malacca Hong Kong Sarawak Malay Protected States Other British Posessions Dutch Possessions Prench Indo-China Colony Slam China Japan Other Foreign Countries	- - - - - - - - -	43,207 89,924 17,236 37,329 20,330 882,965 782,978 933,683 1,172,932 27,932 26,693	Iron: Corragated: Malay Protected States Other British Possessions Dutch Possessions Slam Other Foreign Countries Total	Cats, 2,853 1,701 2,777 11,776 1,890	23,694 11,465 21,531 134,722 17,226 214,610
Total	_	4,055,059	Ironware: United Kingdom Penang and Malacea		2,320 32,280
Hardware and Gutlery: United Kingdom British India Penang Malay Protected States	1	650 18,021 22,296 40,578 19,419 92,509	Sarawak	11111111	14,317 10,412 12,154 114,956 13,915 67,128 12,892
Other British Possessions Dutch Possessions Freuch Indo-China Colong Siam Other Foreign Countries	=	13,000 88,521 29,961	Slam	=	59,748 12,199 20,557

Note.—A pikul = 133} lbs. avoirdupois.

21405-1

No. 8.—QUANTITIES and VALUE of PRINCIPAL ARTICLES (including BULLION and SPECIE) EXPORTED from SINGAPORE to VARIOUS COUNTRIES during the Year 1903—continued.

ARTICLES, AND COUNTRIES TO WHICH EXPORTED.	Quantities.	Value.	Articles, and Countries to which Exported.	Quantities.	Value.
Japanware: United Kingdom British India Penang Australia Other British Possessions Dutch Possessions French Possessions Siam China Other Foreign Countries		Dollars. 17,535 25,908 34,457 14,742 10,574 362,088 15,072 24,818 15,850 18,712 539,756	Machinery (including parts): United Kingdom Penang and Malacca Hong Kong Labuan Sarawak Malay Protected States Other British Possessions Dutch Possessions French Indo-China Colony Siam Malay Peninsula (Native) Other Foreign Countries	- - - - - - - - - - - - - - - - - - -	Dollars. 6,075 46,176 14,395 11,617 29,706 431,645 12,310 134,585 33,163 90,086 14,963 17,188
Togg Stieles and Togg			Total	-	841,909
Joss Sticks and Joss Paper: Malacca Malay Protected States Other British Possessions Dutch Possessions Malay Peninsula (Native) Other Foreign Countries Total	= :	15,151 6,347	Malt Liquor: United Kingdom Penang and Malacca British North Borneo Labuan Malay Protected States Other British Possessions Dutch Possessions	Doz. Battles. 76 5,509 8,089 4,343 29,317 6,107 30,088	317 23,918 31,996 16,830 123,025 25,497 117,456
Lard: British Burma Penang and Malacca Sarawak Malay Protected States Other British Possessions	Pihuls. 1,520 2,057 787 21,616	34,686 49,718 19,794 488,823	French Possessions Siam Sulu Archipelago Other Foreign Countries Total	2,781 23,436 3,293 4,244 117,283	13,103 90,229 14,364 17,615 474,350
Other British Possessions Dutch Possessions Siam Malay Peninsula (Native) Other Foreign Countries Total	418 7,532 511 5,887 111 40,439	10,870 177,892 11,435 146,360 2,900	Manure: Oil Cake: United Kingdom Australia Other British Possessions Denmark Germany Dutch Possessions	Pibuls. 275 27,140 2,473 5,045 18,351	597 .74,101 10,175 11,477 45,879
Live Stock:			Dutch Possessions Other Foreign Countries	7,579 5,417	30,059 16,387
Cattle: Malacca Malay Protected States Other British Possessions Dutch Possessions Philippine Islands Other Foreign Countries	No. 3,139 289 73 2,787 260 347	211,082 21,828 5,665 159,058 15,500 19,230	Total Matches:	66,280	188,175
Total	6,895	432,363	British India Penang and Malacca Malay Protected States Other British Possessions Dutch Possessions	=	753,835 18,833 79,486 14,050 421,897
Horses and Ponies: Penang and Malacea Malay Protected States Other British Possessions Dutch Possessions Siam Other Foreign Countries	No. 215 339 55 97 40 33	51,320 151,635 13,925 28,024 16,700 15,180	Malay Peninsula (Native) Other Foreign Countries Total		27,398 11,330 1,326,829
Total	779	276,784	Mats and Mattings: United Kingdom		600
Swine: Sarawak Malay Protected States Other British Possessions Johor Other Foreign Countries	No. 1,058 6,871 673 6,584 160	26,387 139,777 18,696 134,664 3,545	British India		20,868 14,301 29,147 13,640 52,263 125,532 22,180 18,096
Total	15,346	318,069	Total	1 _	296,627

Note.—A pikul = 1331 lbs. avoirdupois.

No. 8.—QUANTITIES and VALUE of PRINCIPAL ARTICLES (including BULLION and SPECIE) EXPORTED from SINGAPORE to VARIOUS COUNTRIES during the Year 1903—continued.

ARTICLES, AND		-	ARTICLES, AND		
COUNTRIES TO WHICH EXPORTED.	Quantities.	Value.	COUNTRIES TO WHICH EXPORTED.	Quantities,	Value.
Medicines: British India	_	Dollars. 52,736	Oils—cont. Liquid Fuel :	Tons.	Dollars.
Penang and Malacca Hong Kong Malay Protected States	_ =	19,739 432,365	Penang Dutch Possessions	821 2,740	11,806 33,215
Sarawak	_	51,418 14,002	Siam	305	5,185
Other British Possessions Dutch Possessions French Possessions (a)		6,282 181,826 26,333	Total	3,866	50,206
Siam Other Foreign Countries	=	9,319 20,621	Lubricating: Penang	Gallons. 23,682	23,956
Total	_	814,641	Malay Protected States Other British Possessions	40,410 18,118 57,426	36,311 16,799 57,399
Milk, Condensed: Penang and Malacca	_	36,170	Dutch Possessions French Possessions (a) Siam	72,792 98,568	81,179 66,731
Malay Protected States Other British Possessions	_	66,572 27,843	Other Foreign Countries	10,926	15,491
Dutch Possessions Siam Other Foreign Countries	= =	53,106 74,481 16,583	Total	321,922	297,866
Total		274,755	Petroleum: United Kingdom	Cases.	3
		· · · · · · · · · · · · · · · · · · ·	British India	121,896 48,457	316,169 129,379
Nutmegs:	Pikuls.	17.000	Penang and Malacca Hong Kong	142,574 14,573	352,572 42,132
United Kingdom British India	220 2,360	17,283 75,246	Sarawak Malay Protected States	24,783	73,680 146,288
Penang Australia	269 546	15,195 40,237	Australia Other British Possessions	67,395 3,098	9,472
Other British Possessions United States	245 2,987	4,842 210,447	Dutch Possessions French Possessions (a)	103,179 105,381	294,092 231,560
Other Foreign Countries	287	10,326	Natunas Islands Siam	6,266 23,874	17,605 67,584
Total	6,914	373,576	Malay Peninsula (Native) China	75,255 218,608	198,747 488,959 993,581
Oilman's Stores : United Kingdom		010	Japan Other Foreign Countries	458,613 3,338	993,581 10,405
British India	_	316 10,473	Total	1,417,291	3,372,228
British North Borneo	1111111	14,187 12,243			
Malay Protected States Sarawak	_	55,168 15,014 15,422	Onions and Garlic:	Pikuls.	
Australia Other British Possessions	_	18,825	British India	8,510	38,000 32,358
Dutch Possessions	_	123,579 60,721	Penang and Malacca Malay Protected States	7,162 14,501	62,595
Other Foreign Countries		20,778	Other British Possessions Dutch Possessions French Indo-China Colony	4,155 41,243	19,182 209,032 14,832
Total		346,726	Siam Malay Peninsula (Native)	3,173 2,435	11,233
Oils: Cocoanut:	Pikuls.		Philippine Islands	12,258	11,955 74,753
Penang	8,931 1,854	139,982 30,955	Other Foreign Countries	487	2,263
Hong Kong British North Borneo Sarawak	525 628	9,885 11.749	Total	96,403	476,203
Malay Protected States Other British Possessions	10,087 519	199,482 9,723	Opium (except Opium Dross		
Dutch Possessions	53,239 21,650	918,136 355,471	and Covers): United Kingdom	i –	950
Malay Peninsula (Native) China	1,603 1.772	29,141 30,723	Penang Malaeca	=	817,823 100,292
Japan United States	827 6,111	14,481 109,161	Christmas and Cocos Islands.	_	4,059
Other Foreign Countries	412	7,355	Hong Kong Brilish North Borneo		2,197,632 42,536
Total	108,158	1,866,244	Labuan Sarawak	=	40,559 226,338
Carlona	pu ·		Malay Protected States Australia	=	2,252,786 137,148
Kachang: Penang and Malacca	Pikuls. 3,552	59,982	Dutch Possessions Natunas Islands	=	2,516,069 21,255
Malay Protected States Other British Possessions	26,695 523	437,149 8,477	Siam Malay Peninsula (Native)	=	1,554,513 65,710
Dutch Possessions	827 2,596	14,215 45,300	China United States	=	937,489 90,000
Malay Peninsula (Native) Other Foreign Countries	5,590 13	95,508 242	Philippine Islands Sulu Archipelago	=	129,193 39,587
Total	39,796	660,873	Total		11,173,939

Note.—A pikul = $133\frac{1}{3}$ lbs, avoirdupois.
(a) Inclusive of the French Indo-China Protectorate.

No. 8.—QUANTITIES and VALUE of PRINCIPAL ARTICLES (including BULLION and SPECIE) EXPORTED from SINGAPORE to VARIOUS COUNTRIES during the Year 1903—continued.

	1		OUNTRIES during the Yea	1 1000-0070	1
ARTICLES, AND COUNTRIES TO WHICH EXPORTED.	Quantities.	Value.	ARTICLES, AND COUNTRIES TO WHICH EXPORTED.	Quantities.	Value.
Opium Dross and Covers: British Possessions Dutch ,	_	Dollars. 3,783 10	Provisions: Fresh and Salted (see also "Bacon and Hams"):		Dollars.
Total		3,793	United Kingdom British Burma Penang and Malacca	Ξ	195 290,843 22,390
Paints and Dyes: United Kingdom British India Penang and Malacca Hong Kong Malay Protected States Other British Possessions Dutch Possessions Siam		1,105 26,533 13,436 12,355 24,117 5,199 66,073 116,529	Sarawak Malay Protected States Other British Possessions Dutch Possessions French Indo-China Colony Natunas Islands Malay Peninsula (Native) Other Foreign Countries	= = = = = = =	14,784 332,910 31,710 312,536 47,182 12,384 204,749 18,649
Other Foreign Possessions Total		18,799 284,146	Total		1,288,332
Paper and Paperwares: British India		19,762 20,168 33,590 34,452 14,134 256,799 21,645 15,087 16,530	Rattans: United Kingdom British India Ceylon Hong Kong Australia Other British Possessions Germany Holland	Pikuls. 38,577 22,808 1,992 55,274 6,674 2,486 184,886 12,804	297,703 138,531 18,009 635,395 50,905 25,983 2,201,853 135,608
Total Pepper:	_	432,167	Belgium France French Indo-China Colony Italy	2,457 29,263 2,149 4,348	20,040 379,719 17,970 31,886
Black: United Kingdom British India Penang Hong Kong Australia	Pikuls. 19,991 331 1,501 30,750 2,972	691,731 11,114 52,093 1,021,207 94,837	Egypt Siam China United States Other Foreign Countries	3,019 1,694 27,359 89,495 1,571	19,721 16,280 252,363 1,764,925 16,032
Canada Other British Possessions	1,035 172 16,802	35,356 5,441 562,656	Total	516,856	6,022,923
Denmark	10,802 3,317 12,713 536 675 379 3,520 3,278 18,024 5,570 4,911 64,390 586	502,650 109,507 430,124 15,953 23,850 13,216 114,692 112,851 104,177 181,291 160,450 2,184,704 18,369	Rubber (see under "Gums," &c.). Sago: Flour: United Kingdom British India Other British Possessions Denmark Germany Holland	Pikuls. 409,027 18,567 3,553 11,138 6,716 69,938	1,656,105 79,198 16,563 57,809 31,691 278,382
Long: British India Other British Possessions Foreign Countries Total	Pikuls. 2,325 244 173 2,742	83,186 8,079 6,028 97,298	Belgium	15,144 20,081 2,467 27,427 51,705 60,683 1,542	61,581 84,231 12,551 121,069 233,952 266,080 7,023
White:	Pikuls,		Total	697,988	2,905,235
United Kingdom British India Hong Kong Australia Other British Possessions Germany Holland Belgium France Italy Austria-Hungary China United States Other Foreign Countries	12,618 241 1,560 6,556 96 12,732 633 535 13,606 1,010 1,825 240 9,553 399	641,166 13,631 83,082 348,263 4,680 640,087 30,849 26,725 715,825 54,469 94,334 12,097 466,675 20,422	Pearl: United Kingdom British Indin Other British Possessions Dennnark Germany French Indo-China Colony Siam Other Foreign Countries	Pikuls. 22,077 3,240 758 2,971 6,586 4,257 6,608 5,063	132,947 16,064 3,917 20,878 37,026 21,548 32,561 26,425
Total	61,604	3,152,305	Total	51,560	291,366

Note.—A pikul $= 133\frac{1}{3}$ lbs. avoirdupois.



No. 8.—QUANTITIES and VALUE of PRINCIPAL ARTICLES (including Bullion and Specie) Exported from Singapore to various Countries during the Year 1903—continued.

Soap and Soda : Pikuls. 11,706 23,790 1,214 2,093 23,790 1,181 10,788 100,109 100,109 1,181 10,788 100,109 100,109 1,181 10,788 100,109 100,109 1,181 10,788 100,109 100,109 1,181 10,788 100,109	ARTICLES, AND COUNTRIES TO WHICH EXPORTED.	Quantities.	Value.	ARTICLES, AND COUNTRIES TO WHICH EXPORTED.	Quantities.	Value.
Seed :	Malacca Malay Protected States Other British Possessions Dutch Possessions Malay Peninsula (Nativa) Other Foreign Countries	19,750 31,224 7,181 325,537 38,560 3,872	18,382 27,960 6,824 268,497 37,821 3,211	Pranay: Penang and Malacca Sarawak Malay Protected States Other British Possessions Dutch Possessions Siam	2,760 4,118 8,389 2,065 9,513 4,985	34,675 52,158 122,036 21,631 95,659 61,750
Priest P	10tai	420,074	· ' !			
Mother-o-Part : United Kingdom 2,048	Tecl (Sesame): British Burma Penang Hong Kong Other British Possessions Foreign Countries	8,892 7,924 3,450 2,031 2,295 24,592	47,488 22,155 12,478 14,274 147,172	Gin: British India Labuan Sarawak Malay Protected States Other British Possessions	Cases. 1,330 1,513 2,057 10,700 1,953 3,444 9,848	9,903 10,269 17,400 72,466 15,656 26,819 77,466
Silk :	Mother-o'-Pearl: United Kingdom Hong Kong Belgium United States	2,048 474 496 325	41,600 47,060 25,537	Whiskey: United Kingdom	/)vz. Bottles.	999
Silk Main Pikuls Pikuls Nature Pikuls Nature Nature Pikuls Nature Natur	Total	3,515	298,239	Labuan	1,568 1,509	15,508 14,771
Piece Goods Pieces Piece	Raw: British Burma Other British Possessions Dutch Possessions	1,558 13 59	4,060 31,780 144,948	Sarawak Malay Protected States Other British Possessions. Dutch Possessions Siam Other Foreign Countries	13,973 957 2,340 2,600 2,419	143,184 9,858 23,605 23,985 23,719
Piece Goods : Pieces. Total	1,988	948,685		7		
Malacca and Penang 1,214 11,706 23,790 Analy Protected States 2,093 23,790 Analy Protected States 2,093 23,790 Analy Protected States 9,772 100,109 Candy: Pikuls. Pikuls. 9,663 960,866 22,736 9,663 960,866 22,736 23,621 3,682 3,682 3,682 3,682 3,682 3,682 3,682 3,682 3,682 3,682 3,682 3,682 3,682 3,682 3,682 3,683 3,683 3,683 3,683 3,683 3,683	British India Penang	1,649 14,529 5,538 1,313 9,542 1,545 5,530 2,462	84,029 38,885 11,929 105,544 9,822 44,050 23,701	British India Penang and Malacea Hong Kong Labuan British North Borneo Sarawak Malay Protected States Other British Possessions Dutch Possessions Natunas Islands Siam Malay Peninsula (Native)	51,658 77,516 30,100 2,487 3,905 4,260 52,422 627 23,992 2,351 168,457 19,857	564,601 223,494 19,840 30,806 33,358 440,984 5,484 195,553 18,781 1,139,367 165,815
Dutch Possessions 9,772 100,109 Siam 3,842 58,856 7,798 77,98 7,798 7,9	Malacea and Penang		11.706	5 ()		3,286,341
Spirits : Arrack and Samson : Gallons. United Kingdom 28	Malay Protected States Other British Possessions Dutch Possessions Siam Other Foreign Countries	2,093 1,181 9,772 3,842 - 798	58,356 7,798	Hong Kong Other British Possessions	94,863 2,160 2,706	29,271
Arraok and Samson : Gallons United Kingdom 28 70 Malacca 20,615 14,716 Malacca 20,615 14,716 Malay Protected States 107,958 211,404 Sarawak 15,817 0ther British Possessions 4,130 5,956 Molasses : Pikuls . Pi	Total	18,900	212,047		100,843	
Other Foreign Countries 3,085 4,960 Foreign Countries 3,129 15,601	Arraok and Samson: United Kingdom Malacca Malay Protected States Sarawak Other British Possessions	28 20,615 - 107,958 15.817 4,130	14,716 211,404 18,245 5,956	Molasses :	Pikuls. 1,392	182
	Other Foreign Countries	3,085	4,960	Foreign Countries	3,129	15,601

Note.—A piķul = 133 $\frac{1}{3}$ lbs. avoirdupois.

No. 8.—QUANTITIES and VALUE of PRINCIPAL ARTICLES (including Bullion and Specie) Exported from Singapore to various Countries during the Year 1903—continued.

Taploca Pikal, Dollar, Adapt Pikal, Dollar, Adapt Pikal, Dollar, Adapt Pikal,	DATORIED HOME	JINGAT ONE U	O VARIOUS C	OUNTRIES during the Yea	r 1905conc	muea.
Finite Company Compa	COUNTRIES TO WHICH	Quantities.	Value.	COUNTRIES TO WHICH	Quantities.	Value.
Flow: United Kingdom 2,989 33,762 136,581 Chine Torsign Countries 2,732 14,678 Chine Torsign Countries 2,742 11,899 Chine Torsign Countries 2,986 Chine Torsign Countries 2,981 Chine T	Flake: United Kingdom British Possessions France United States Other Foreign Countries	77,570 3,142 56,463 23,715 3,788	449,261 17,180 283,725 113,621 20,951	Cigars: United Kingdom British India Penang and Malacca Malay Protected States Sarawak Other British Possessions Dutch Possessions		Dollars. 1,380 196,142 25,987 35,778 14,278 8,991 27,017 31,183 7,491
Poart Pikula	United Kingdom Hong Kong Other British Possessions United States	7,989 20,562 2,797 27,233	135,581 14,578 141,649	Total Other:		348,247
Total 288,300	Pearl: United Kingdom British India Ceylon Australia Canada Other British Possessions Denmark Germany France Siam United States	Pikuls. 84,621 1,852 1,245 68,523 2,923 1,923 2,693 8,901 4,202 3,027 102,790 2,969	433,460 9,862 9,488 337,865 13,429 10,035 12,918 44,880 25,888 14,654 469,351 16,270	British India Penang	915 2,938 2,816 693 345 1,474 15,629 230 13,212 350 1,907 4,575 267	49,655 120,862 104,121 36,668 15,097 72,655 590,900 9,906 589,392 14,927 41,863 135,409 13,033
Dutch Possessions G,547 238,468 Malay Peninsula (Native) 1,018 23,962 111,599 Malay Protected States 114,663 453,243 Mauritius 11,599 Malay Protected States 11,48 11,669	Total Tea: United Kingdom British India Pennar and Malacce	288,300 Pikuls. 69 450 419	13,103 1,411,153 6,010 16,239 17,525	Penang Other British Possessions Dutch Possessions Siam Other Foreign Countries		46,011 10,769 114,233 41,654 8,365
Pikuls.	Dutch Possessions Malay Peninsula (Native) Other Foreign Countries Total	402 6,547 1,018 411	19,968 298,468 23,962 11,599	Planks: United Kingdom Aden Mauritius British India		16,654 14,473 91,100 81,317
Commanufactured:	Ore: Hong Kong Pahang	33 10	600	Hong Kong Malay Protected States Australia Other British Possessions Russia Dutch Possessions		91,233 11,450 11,652 5,096 23,600 120,677
French Indo-China Colony 438 38,279	United Kingdom British India Coylon Hong Kong Canada Other British Possessions Russia Germany Dutch Possessions France	211,489 4,772 514 1,682 933 85 9,768 420 621 35,966	389,883 41,109 139,363 84,616 7,483 802,015 37,450 58,528 2,979,443	Arabia Natunas Islands Siam Maluy Peninsula (Native) China Philippine Islands Other Foreign Countries		18,114 12,602 264,327 61,576 339,636 63,688 20,657
	French Indo-China Colony Spain	438 926 24,648 14,793 1,216 7,010 178,530 288	38,279 78,457 2,063,291 1,235,339 100,068 595,666 15,661,000 25,156	British India Hong Kong Other British Possessions China Other Foreign Countries	2,061 10,491 314 5,081 696	18,618 90,397, 3,110 43,855 5,890
			<u>(b)</u>		10,010	102,010

Note.—A pikul = 133\frac{1}{3} lbs. avoirdupois.

(a) Inclusive of the French Indo-China Protectorate.

(b) Sio in original.



No. 8.—QUANTITIES and VALUE of PRINCIPAL ARTICLES (including BULLION and SPECIE) EXPORTED from SINGAPORE to VARIOUS COUNTRIES during the Year 1903—continued.

ARTICLES, AND COUNTRIES TO WHICH EXPORTED.	Quantities.	Value.	Articles, and Countries to which Exported.	Quantities.	Value.
Wood and Timber—cont. Timber: Hong Kong, Malay Protected States Other British Possessions China Other Foreign Countries Total	= =	Dollars. 87,870 12,017 9,721 151,300 5,645	Bullion and Specie—cont. Specie: Gold: United Kingdom Hong Kong Other British Possessions Dutch Possessions United States Total	. I	Dollars. 5,024 106,285 14,608 38,600 1,535 166,052
Woollen Manufactures, including Woollen Blaukets: Penang	- - - - - - -	62,521 11,261 19,350 52,110 91,126 11,858	Silver: United Kingdom British India Ceylon Penang and Malacca Hong Kong British North Borneo Sarawak Malay Protected States Other British Possessions Russia Holland		10,363,641 11,096,643 123,209 374,160 1,989,921 87,100 325,500 183,350 4,489,803 7,790 73,000 106,840
Bullion and Specie: Bullion: Gold: United Kingdom British Burma Hong Kong Malay Protected States Other British Possessions Naturas Islands Siam Malay Protected States Other Foreign Countries Total		754,658 245,450 464,402 21,600 1,930 16,904 30,738 63,457 12,727	Dutch Possessions French (a) French (a) Natunas Islands Siam Malay Peninsula (Native) China Philippine Islands Other Foreign Countries Total Total Total Value of all ARTICLES EXPORTED (INCLUDING BULLION) AND SPECIE AND INTER- SETTLEMENT TRADE)	\$257,7 £22,5	5,278,829 263,564 266,870 1,371,027 5,586,038 2,266,323 97,527 2,750 44,353,795

Note.—Conversions into £ sterling have been made at the rate of 1s. 9d. per dollar. See note to Table No. 5, p. 3.

(a) Inclusive of the French Indo-China Protectorate.

No. 9.—ABSTRACT of METEOROLOGICAL OBSERVATIONS taken at KANDANG KERBAU HOSPITAL OBSERVATORY (10 feet above sea level), SINGAPORE, in each of the Years 1902 and 1903.

	T	EMPERATU	TRE OF TH	e Air in t	HE SHADE		Me Humi		RAINFALL.	
Months.		1902.			1903.		(Complet tion =	e Satura- = 100).	ICATA	rau.
	Mean Maximum, M	Mean Iinimum.	Mean.	Mean Maximum.	Mean Maximum. Minimum. Mea		1902.	1903.	1902.	1903.
_	Deg. Fahr. I					Deg. Fahr.		Per Cent.	Inches.	Inches.
January	84.4	71.4	77.2	85.7	73.5	79.2	84	83	18.0	17.4
February	86·0 87·1	69·5 71·8	77·3 78·9	86·1 88·5	73·9 74·2	79·0 80·1	76 77	81 79	8·8 3·4	9·5 6·2
Anril	87.0	73.1	79.9	88.6	74.2	80.9	82	80	8.9	9.3
Mon	87.9	73.9	81.1	87.8	75.6	81.6	79	79	3.6	4.5
June	87.9	73.7	81.4	87.8	75.0	80.7	77	80	5.6	5.5
July	88.2	74.3	81.9	86.5	75.3	80.8	72	78	2.1	7.0
August	88.1	73.7.	81.1	85.2	73.9	79.3	75	83	4.6	12.8
September	87.6	73.1	80.5	87.1	74.7	80.8	78	77	3.5	4.9
October	87.6	71.6	79.9	86.6	74.4	80.1	78	79	2.3	4.2
November	87.4	70.8	78.9	85.8	73.4	78.8	80	82	4.5	10.1
December	85.9	70.8	78.2	85.1	72.5	77.8	83	79	12.2	10.8
FOR THE YEAR	87.1	72.4	79.7	86.7	74.3	79.9	79	80	77.5	102.5

21405-1

STRAITS SETTLEMENTS.—PENANG.

No. 1.—NUMBER and TONNAGE of BRITISH and FOREIGN VESSELS (exclusive of NATIVE CRAFT and VESSELS under 50 Tons) Entered and Cleared at Penang in each of the Years 1901, 1902, and 1903.

	ENTERED.										CLEARED.							
	YEAR	ıs,	BRITISH.		Fore	CIGN.	TOTAL.		Bri	rish.	Fori	eign.	TOTAL.					
				Vessels.	Tons.	Vessels.	Tons.	Vessels.	Tons.	Vesselz.	Tons.	Vessels.	Tons.	Vessels.	Tons.			
1901				2,037	1,575,978	423	812,718	2,460	2,388,696	2,034	1,579,299	418	808,805	2,452	2,388,104			
1902		•••	•••	1,975	1,672,706	464	883,326	2,439	2,556,032	1,973	1,671,106	464	883,326	2,435	2,554,432			
1903	•••	•••	•••	2,118	1,918,086	571	929,435	2,689	2,847,521	2,107	1,913,198	569	928,609	2,676	2,841,807			

Note.—Exclusive of the number and tonnage of Warships, Transports, and Yachts, and of vessels under 50 tons.

No. 2.—Number and Tonnage of Native Craft and Vessels under 50 Tons Entered and Cleared, with Cargoes and in Ballast, at Penang in each of the Years 1901, 1902, and 1903.

		-			ENTE	ERED.			CLEARED.						
YEAR	RS.		WITH CARGOES.		In Ballast.		To	TOTAL.		WITH CARGOES.		LLAST.	Tor.L.		
			Vessels.	Tons.	Vessels.	Tons.	Vessels.	Tons.	Vessels.	Tons.	Vessels.	Tons.	Vessels.	Tons.	
•••			4,286	130,807.	627	17,855	4,913	148,662	3,789	110,126	1,175	41,905	4,964	152,031	
			4,594	151,838	579	17,896	5,173	169,734		·	1,301	47,818	5,221	172,327	
•••	•••		4,591	159,820	492	12,406	5,083	172,226	3,696	120,015	1,303	52,305	4,999	172,320	
_				Vessels 4,286 4,594	Vessels. Tons 4,286 130,807 4,594 151,838	YEARS. WITH CARGOES. IN BA Vessels. Tons. Vessels. 	Vessels. Tons. Vessels. Tons. 4,286 130,807. 627 17,855 4,594 151,838 579 17,896	YEARS. WITH CARGOES. IN BALLAST. To Vessels. Tons. Vessels. Tons. Vessels. 4,286 130,807. 627 17,855 4,913 4,594 151,838 579 17,896 5,173	YEARS. WITH CARGOES. IN BALLAST. TOTAL. Vessels. Tons. Vessels. Tons. Vessels. Tons. 4,286 130,807. 627 17,855 4,913 148,662 4,594 151,838 579 17,896 5,173 169,734	YEARS. WITH CARGOES. IN BALLAST. TOTAL. WITH C Vessels. Tons. Vessels. Tons. Vessels. Tons. Vessels. 4,286 130,807. 627 17,855 4,913 148,662 3,789 4,594 151,838 579 17,896 5,173 169,734 3,920	YEARS. WITH CARGOES. IN BALLAST. TOTAL. WITH CARGOES. Vessels. Tons. Vessels. Tons. Vessels. Tons. Vessels. Tons. 4,286 130,807. 627 17,855 4,913 148,662 3,789 110,126 4,594 151,838 579 17,896 5,173 169,734 3,920 124,509	YEARS. WITH CARGOES. IN BALLAST. TOTAL. WITH CARGOES. IN BALLAST. Vessels. Tons. Vessels. Tons. Vessels. Tons. Vessels. 4,286 130,807. 627 17,855 4,918 148,662 3,789 110,126 1,175 4,594 151,838 579 17,896 5,173 169,734 3,920 124,509 1,301	YEARS. WITH CARGOES. IN BALLAST. TOTAL. WITH CARGOES. IN BALLAST. Vessels. Tons. Vessels. <	YEARS. WITH CARGOES. IN BALLAST. TOTAL. WITH CARGOES. IN BALLAST. TOTAL. Vessels. Tons. Vessels. Tons. <td< td=""></td<>	

No. 3.—Number and Tonnage of Sailing and Steam Vessels of each Nation (exclusive of Native Craft and Vessels under 50 Tons) Entered and Cleared at Penang during the Year 1903.

				ENTE	RED.					CLEA	RED.		
Nationality of Vessels.		With C	argoes.	In Ba	LLAST.	Ton	'AI'.	With C	ARGOES.	In Ba	LLAST.	То	TAL.
			Tons.	Vessels,	Tons,	Vessels.	Tons.	Vessels.	Tons.	Vessels.	Tons.	Vessels.	Tons.
British		2,117	1,917,204	1	882	2,118	1,918,086	2,099	1,907,409	s	5,789	2,107	1,913,19
Russian		8	21,072	_	_	8	21,072	8	21,072	_	-	8	21,07
Swedish		4	3,665	-	_	4	3,665	4	3,665			4	3,668
Norwegian		51	48,970	_	_	51	48,970	51	48,970	_	_	51	48,970
Danish		1	3,517	_	_	1	3,517	1	3,517	-	_	1	3,517
German	•••	240	488,774	1	794	241	489,568	241	489,568		1	241	489,568
Dutch		194	124,820	1	154	195	124,974	192	123,855	1	293	193	124,148
French	•••	3	8,228	_	_	3	8,228	3	8,228			3	8,228
Italian		14	35,087	_	-	14	35,087	14	35,087	_		14	35,087
Austro-Hungarian		28	94,745			28	94,745	28	94,745	_	_	28	94,748
Japanese		26	99,609	_		26	99,609	26	99,609	_	_	26	99,609
Total		2,686	2,845,691	3	1,830	2,689	2,847,521	2,667	2,835,725	9	6,082	2,676	2,841,80

Notes.—Exclusive of the number and tonnage of Warships, Transports, and Yachts, and of vessels under 50 tons.

The tonnage of Sailing and Steam vessels of each nation cannot be distinguished. For the tonnage of both Sailing and Steam vessels of all nationalities, see Table No. 9, p. 6.

_		WITH CA	RGOES.			In Ba	LLAST.		With (CARGOES A	AND IN B	allast.
COUNTRIES FROM AND TO WHICH ENTERED AND CLEARED.	Bri	risii.	For	EIGN.	Вит	ISH.	For	eign.	Bri	тізн.	For	eign.
AND UBLARED.	Vessels.	Tons.	Vessels.	Tons.	Vessels.	Tons.	Vessels.	Tons.	Vessels.	Tons.	Vessels.	Tons.
						ENTI	ered.					
United Kingdom British Possessions and Protectorates: India:	103	310,618	3	4,802	-	_	_		103	310,648	3	4,802
Bombay and the Malabar Coast, the Burma Calcutta MadrasandCoro-the MadrasandC	30 131 72	77,603 212,147 177,291	4 33 4	2,606 33,230 5,552	- - -	<u>-</u>	- - -	_ 	30 131 72	77,603 212,147 177,291	33 4	2,606 33,230 5,552
mandel Coast. (Singapore Malacca Hong Kong	26 257 81 55	71,916 271,637 24,409 129,587	1 43 12 20	1.008 58,270 8,136 45,372	1 1 1		- - - -	- - 794	26 257 81 55	71,916 271,637 24,409 129,587	1 43 12 21	1,008 58,270 8,136 46,166
Malay Protected States. Australia Foreign Countries: Germany	631 8 1	115,602 8,674 3,216	1 5	678 16,541	- -	_	-		631 8 1	115,602 8,674 3,216	1 5 60	678 16,541 229,281
Holland Dutch Possessions French Indo-China Colony.	461 —	1,598 81,371	$\frac{60}{261}$	229,281 130,812 '8,228	_ _ _	_	 1 	154	461 —	1,598 81,371 —	 262 3	130,966 8,228
Austria-Hungary Africa (a) Arabia Siam China Japan Philippine Islands America	1 5 96 95 60 3	2,020 8,482 18,445 203,869 189,714 8,975	12 - 1 6 23 74 1 2	42,955 1,010 4,068 36,617 292,807 3,999 2,485		= = = = = 882	1111111	ı	1 5 96 95 60 4	2,020 8,482 18,445 203,869 189,714 9,857	12 -1 6 23 74 1 2	42,955 1,010 4,068 36,617 292,807 3,999 2,485
Totals of British) and of Foreign.	2,117	1,917,201	569	928,487	1	882.	2	948	2,118	1,918,086	571	929,435
TOTAL { Vessels Tons		2,84	2,686 5,691		3 1,830					2,84	2,689 7,521	
:	·					CLEA	RED.		•			
United Kingdom British Possessions and Protectorates: India:	29	91,256	6	23,036	-	-	_		29	91,256	6	23,036
Bom bay and Malabar Coast. Burma Calcutta Madrasand Coromandel Coast. Coylon Singapore Malacca Hong Kong Malay Protected i	26 85 98 31 1 191 83 52 627	74,157 93,073 237,539 86,812 2,488 266,149 24,375 121,157 115,927	40 2 1	42,562 44,229 5,208 1,508 - 37,575 6,102 1,773 2,952	- 1 - - - 1	2,020 — — 1,787 —		1 11 1 11 1	26 86 98 31 1 192 83 52 627	74,157 95,093 237,539 86,812 2,488 267,936 24,375 121,157	16 40 2 1 ——————————————————————————————————	42,562 44,229 5,208 1,508 — 37,575 6,102 1,773 2,952
States. Australia Foreign Countries: Russia Denmark	2 _	5,184	2 7 1	3,580 18,462 3,517		_ 	_		2 	5,184	2 7 1	3,580 18,462 3,517
Germany Holland Dutch Possessions France French India	27 1 539 —	83,049 2,281 115,687 —	65 260 2 1	128,896 6,080 1,714	_ _ _	1,982 =	= - 1 =	293 —	27 1 545 —	83,049 2,281 117,669	261 261 1 9	259,342 129,189 6,080 1,714 32,909
Austria-Hungary Arabia Siam China Japan Philippine Islands America	1 92 108 91 1	1,640 16,784 243,967 270,405 3,381 52,098	7 11 19	32,909 4,708 26,912 266,498 10,753		_ _ _ _			1 92 108 91 1 1	1,640 16,784 243,967 270,405 3,381 52,098		4,708 26,912 266,498 10,753
Totals of British }	2,099	1,907,409	}	928,316	8	5,789	1	293	ļ	1,913,198	569	928,609
TOTAL {Vessels Tons		2,83	2,667 5,725			6,0	9082				2,676 1,807	

Note.—Exclusive of the number and tonnage of Warships, Transports, and Yachts, and of vessels under 50 tons.

(a) So asscribed in the original Returns.

No. 5.—Total Value of the Imports and Exports (including Bullion and Specie) at Penang, distinguishing Foreign Trade and Trade between the Settlements, during each of the Years 1901, 1902, and 1903.

			lmports.			Exports.			
	YEARS.	Foreign Trade.	Trade between the Settlements.	Тотац,	Foreign Trade.	Trade between the Settlements.	Total.		
1901	(Dollars	60,998,402 5,845,680	2,718,345 260,508	63,716,747 6,106,188	59,643,057 5,715,793	2,993,391 286,867	62,636,448 6,002,660		
1902	Dollars	77,149,212 6,589,828	2,209,683 188,744	79,358,895 6,778,572	73,710,025 6,296,065	2,739,043 233,960	76,449,068 6,530,025		
1903	(Dollars	97,752,847 8,553,374	2,645,960 231,522	100,398,807 8,784,896	74,002,778 6,475,243	1,621,348 141,868	75,624,126 6,617,111		

Note.—Conversions into £ sterling have been made at the rate of 1s. 11d. per dollar in 1901, 1s. 81d. in 1902, and 1s. 9d. in 1903. See note to Table No. 5, p. 3.

No. 6.—TOTAL VALUE of IMPORTS and EXPORTS (including Bullion and Specie) at Penang from and to each Country in each of the Years 1901, 1902, and 1903.

		IMPORTS.			Exports.	
Countries.	1901.	1902.	1903.	1901.	1902.	1903.
IN FOREIGN TRADE. United Kingdom	Dollars. 5,711,580	Dollars. 6,882,236	Dollars. 8,174,085	Dollars. 15,841,931	Dollars. 25,743,006	Dollars. 22,937,159
British Possessions and Protectorates: Gibraltar Malta Mauritius India: Calcutta Bombay and Malabar Coast	1,100 4,500 4,492,337 2,599,949	1,223 4,629,877 3,996,082	490 4,683 1,500 4,644,569 4,803,873	1,554,128 505,720 1,095,774	1,300 2,136,386 600,206	1,320 2,338,157 2,439,258 2,639,258
Madras and Coromandel Coast Burma Ceylon Hong Kong Malay Protected States Austral! ,	1,286,323 5,604,154 91,198 9,004,722 18,554,731 32,500	1,382,831 5,945,200 118,966 12,390,701 26,422,822 11,275	1,481,126 6,414,821 186,031 15,224,894 39,223,951 25,800	1,095,774 2,221,836 346,813 3,774,146 9,326,961	816,602 1,377,470 856,435 3,776,783 11,485,543 5,000	522,169 1,140,942 578,570 3,276,981 10,165,762 9,768
TOTAL BRITISH POSSESSIONS (INCLUDING PROTECTORATES)		51,808,977	72,011,738	18,825,378	21,055,725	20,472,930
TOTAL BRITISH EMPIRE	47,383,094	61,691,213	80,185,823	34,667,309	46,798,731	43,410,089
Foreign Countries: Russia	431,500 1,671,852 404,775 4,392,924 277,606 98,384 150,186 350 253,415 565,762 830 40,000 3,397,729 890,038 517,553 308,310 11,665,24	1,678,992 404,118 5,035,300 237,659 115,693 126,181 8,195 289,739 421,171 ——————————————————————————————————	2,640 2,026,090 428,342 4,102,956 261,328 83,846 193,613 6,650 725,505 569,365 -2,557 117,440 6,177,404 1,284,911 603,025 538,130 14,186 339,036	378,209 51,472 785,063 58,797 10,870,603 219,503 763,730 60,669 207,391 263,797 17,840 6,119 1,050,463 421,827 753,127 72,184 8,013,622 24,975,748	502,251 134,292 1,038,598 237,128 7,635,216 213,700 1,251,090 101,996 205,148 2,053,557 438,931 9,000 9,470 2,500 1,091,061 595,179 1,118,922 93,622 93,622 67,000 10,106,303	526,142 130,110 709,658 138,570 6,531,178 282,168 2,098,308 81,030 389,913 2,820,964 399,073 8,330 42,720 1,158,152 512,712 1,093,261 127,578 13,540,602
TOTAL IN FOREIGN Dollars TRADE &	60,998,402 5,815,680	77,149,212 6,589,828	97,752,847 8,553,374	59,643,057 5,715,793	73,710,025 6,296,065	74,002,778 6,475,243
IN TRADE BETWEEN THE SETTLE- MENTS. Singapore, Dindings, and Dollars Malacca £	2,718,345 260,508	2,209,683 183,744	2,645,960 231,522	2,993,391 286,867	2,739,043 233,960	1,621,348 141,868
TOTAL IN FOREIGN TRADE Dollars AND IN TRADE BETWEEN C.	63,716,747 6,106,188	79,358,895 6,778,572	100,398,807 8,784,896	62,636,448 6,002,660	76,449,068 6,530,025	75,624,126 6,617,111

Note.—Conversions into £ sterling have been made at the rate of 1s. 11d. per dollar in 1901, 1s. 8½d. in 1902, and 1s. 9d. in 1903. See note to Table No. 5, p. 3.

No 7.—QUANTITIES and VALUE of PRINCIPAL ARTICLES (including BULLION and SPECIE)
IMPORTED into PENANG from VARIOUS COUNTRIES during the Year 1903.

ARTICLES, AND COUNTRIES WHENCE IMPORTED.	Quantities.	Value.	ARTICLES, AND COUNTRIES WHENCE IMPORTED.	Quantities.	Value.
Apparel, Hosiery, and Millinery: United Kingdom British India		Dollars. 275,164 21,269	Coffee: Singapore and Malacca Malay Protected States Sumatra	Pikuls. 255 8,915 43	Dollars, 4,562 154,277 870
Singapore	=	25,604 184,971 4,508 305,106	Total	9,213	159,709
Germany Austria-Hungary China Japan Other Foreign Countries	= = = = = =	13,627 45,925 42,593 7,855	Cotton: Raw: Singapore Dutch Possessions	Pikuls. 336 294	3,180 3,614
Total		926,622	Total	630	6,794
Areca Nuts: Malacca Dindings Malay Protected States Dutch Possessions Other Foreign Countries Total Bacon and Hams: United Kingdom	Pikuls. 17,285 73 6,872 74,911 169 99,310	78,760 320 35,147 359,027 657 473,911	Cotton Manufactures: Piece Goods: Plain: United Kingdom British India Singapore Hong Kong Germany Holland Other Foreign Countries	Picecs. 665,374 8,551 21,067 150 12,670 11,149 4,569	1,869,248 21,565 126,442 600 32,125 22,850 18,137
Singapore Hong Kong China	=	170 19,397 530	Total	723,530	2,090,967
Total		29,336	Dyed: United Kingdom	Pieces. 436,670	1,005,664
Bamboo and Rattanware: Hong Kong Other British Possessions Foreign Countries	Ξ	112,717 1,279 5,688	British India Singapore Hong Kong Germany Holland Italy	78,889 5,538 270,655 72,345 91,793 169,274	196,216 18,195 801,933 142,695 187,509 354,685
Total	-	119,684	Austrin-Hungary Japan Other Foreign Countries	13,841 15,730 9,104	88,550 80,155 18,440
Beer and Ale (see "Malt Liquors").			Total	1,163,839	2,797,042
Bran: British India Other British Possessions Siam	Pikuls. 160,833 660 12,298	352,531 1,452 34,945	Printed :	Pieces,	C60 C6*
Total	173,791	(a) 389,028	United Kingdom British India Singapore	141,383 9,430 12,849	682,685 23,965 58,909
Cement: United Kingdom Hong Kong Germany	Casks. 22,588 16,550 2,756	134,385 117,200 16,080	Gerinany Holland Italy Total	17,294 240 7,510 188,706	74,650 1,100 14,125 855,484
Germany Belgium Austria-Hungary	2,245 56	11,390 855	Samue Standance and		
Total	44,195	279,410	Sarongs, Slendangs, and Kains (Native Waist Cloths, Petticoats, &c.): United Kingdom	Corges. 528	9,027 707,880
Coal: Calcutta Singapore French Indo-China Protectorate.	Tons. 6,263 2 2,009	65,750 40 14,500	British India Singapore French India Italy Austria-Hungary Other Foreign Countries	17,945 3,785 2,999 4,645 1,780 374	707,880 72,031 152,280 66,220 18,195 4,820
Total	8,274	80,290	Total	32,006	1,030,453
Copra: British Burma Malacca and Dindings Malay Protected States Duton Possessions Other Foreign Countries	Pikuls. 3,948 4,742 15,558 48,889 619	33,000 32,398 117,679 391,568 4,577	Curry Stuffs: British India Malay Protected States Foreign Countries		48,336 8,472 1,921
Total	73,756	579,217	Total	_	58,729

Note.—A pikul == 133\frac{1}{2} lbs. avoirdupois; a corge is equal to a score.

(a) Sio in original.

No. 7.—QUANTITIES and VALUE of PRINCIPAL ARTICLES (including BULLION and SPECIE) IMPORTED into PENANG from VARIOUS COUNTRIES during the Year 1903—continued.

ARTICLES, AND COUNTRIES WHENCE IMPORTED.	Quantities.	Value.	ARTICLES, AND COUNTRIES WHENCE IMPORTED.	Quantities.	Value.
Earthenware: United Kingdom Hong Kong Other British Possessions	-	Dollars. 48,865 117,744 9,089	Fruits and Vegetables— cont. Vegetables: Preserved:		Dollars.
Germany China Other Foreign Countries		12,371 23,818 14,365	British India Hong Kong Other British Possessions Foreign Countries		9,278 101,703 5,182 6,662
Total		226,252	Total		122,825
Fancy Goods and Toys: United Kingdom British Possessions Germany Other Foreign Countries	- - -	25,930 13,816 13,006 12,667	Ghee: British India Other British Possessions French India	Pikuls. 4,526 49 2	188,217 1,910 95
Total		65,419	Total	4,577	190,222
Firewood: British Possessions Sumatra Siam Kedah		394 280 48,805 279,846	Glass and Glassware: United Kingdom Other British Possessions Germany Other Foreign Countries Total	_ _ _ _ _	52,780 20,778 \$3,339 16,547
Total		329,324	Grain and Pulse: Beans and Peas: British India	Pikula. 4,913	21,231
Fireworks: Hong Kong Other British Possessions China	- 1	759,285 900 720	Singapore Hong Kong Total	337 89,318 94,568	1,660 441,444 467,338
Total	a Africa	760,905	Rice: British Burma	Pikuls. 1,014,808	5,031,817
Fish: Dried and Salted: British India Ceylon Singapore, Dindings, and \ Molacca	Pikuls, 20,993 505 769	75,757 15,565 7,379	Singapore Other British Possessions French India Siam Kedah Other Foreign Countries	24,597 940 2,737 21,088 20,553 227	141,551 5,906 17,437 132,260 96,628 1,458
Hong Kong Malay Protected States Sumatra Kedah Other Foreign Countries	12,278 5,089 5,973 2,190 930	635,057 32,025 47,664 9,688 12,527	Total	1,087,950	5,127,057
Total	48,727	\$35,662	Paddy: British Possessions Sunatra Siam Kedah	Pikuls. 6,309 8,250 7,335 41,114	13,983 20,773 15,079 100,025
Fishmaws: British India Hong Kong Other British Possessions	Pikula, 859 804 85	143,197 28,372 9,080	Total	63,008	149,860
Foreign Countries Total	1,293	186,341	Gums, &c: Gutta Percha: British Possessions Dutch Possessions	Pikuls. 4 2,041	710 245,881
Flour: Wheat:	Pikuls.	000	Other Foreign Countries Total	2,121	8,776 255,367
British India Hong Kong Total	193,015 193,042	1,350,086 1,350,356	India Rubber: Dutch Possessions	Pikuls. 89	12,920
Fruits and Vegetables: Fruits:			Gunnies (including bags and cloth): Calcutta	_	312,715 8,768
Dried and Preserved: Hong Kong Other Eritish Possessions China		252,671 10,457 - 4,510	Singapore and Malacca Malay Protected States Dutch Possessions Siam	=	20,784 15,216 11,385
Total		267,638	Total	_	368,818

Note.—A pikul = 1331 lbs. avoirdupois.

ARTICLES, AND COUNTRIES, WHENCE IMPORTED.	Quantities.	Value.	Articles, and Countries whence Imported.	Quantities.	Value.
Hardware and Gutlery: United Kingdom British India Singapore Other British Possessions Germany Belgium Other Foreign Countries	- - - - - - -	Dollars, 170,314 10,929 10,931 3,806 64,676 40,562 20,719	Live Stock—cont. Horses and Ponics: Singapore	No. 201 42 75 1,242 4	Dollars. 51,025 16,250 9,965 95,972 417
Hides: Raw: British Burma Malacca Hong Kong Malay Protected States Dutch Possessions Siam Kedah	Pikuls. 627 454 8,599 1,286 776 496 156	15,485 10,204 259,393 35,309 17,818 16,711 4,168	Pontry: Siam Kedah Total Swine: British Possessions Sumatra	Dozens. 4,349 12,097 16,446 No. 109 2,309	17,414 48,132 65,546 2,457 26,240
Total Tanned: Madras and Coromandel!	12,394 	359,088	Siam China	32,299 1,632 10 36,359	460,060 27,523 210 516,490
Coast I Achinese Ports Total	164 5 169	10,290 450 10,740	Machinery (including pacts): United Kingdom Ceylon Singapore Germany		191,548 300 17,477 33,804
Cuttings of Hides: British Possessions	-	6,291	Other Foreign Countries Total		8,349 251,478
Iron: Corrugated: United Kingdom Ironware:	Cwts. 14,158	126,988	Malt Liquor: United Kingdom British Possessions Germany	Doz. Bottles. 35,673 3,251 130,200	134,915 11,770 470,998
United Kingdom Singapore Hong Kong Other British Possessions	=	227,774 13,1 5 9 26,766 1,366	Other Foreign Countries Total	1,940	7,350 625,033
Germany	- - - - -	51,910 11,297 13,095 14,470 17,019	Matches: Houg Kong Japan Total		166,139 16,790 182,929
Total Joss Sticks and Joss	_	379,866	Modicines : United Kingdom British India Hong Kong		29,890 10,422 638,055
Paper: Hong Kong China		219,589 86,630	Other British Possessions Foreign Countries Total		1,667 11,850 • 691,884
Lard: Hong Kong Singapore Kedah United States	Pikuls. 14,350 628 1 1,994	336,219 • 426,655 16,673 31 47,630 490,989	Milk, Condonsed: United Kingdom Singapore Germany Italy Austria-Hungary Other Foreign Countries		8,544 8,058 23,050 238,395 15,125 6,625
Cattle: British India Sumatra Siam Kedah	No. 3,802 238 10,747 10,520	342,775 10,025 450,640 524,430	Nutmegs: Perak Dutch Possessions Siam	Pikuls. 32 1,656 8	220 88,533 480
Total	25,307	1,327,870	Total	1,696	89,233

Note.-A pikul = 1331 lbs. avoirdupois.

21405-1

No. 7.—QUANTITIES and VALUE of PRINCIPAL ARTICLES (including Bullion and Specie) IMPORTED into PENANG from VARIOUS COUNTRIES during the Year 1903—continued.

ARTICLES, AND COUNTRIES WHENCE IMPORTED.	Quantities.	Value.	ARTICLES, AND COUNTRIES WHENCE IMPORTED.	Quantities.	Value.
Oilman's Stores : United Kingdom British India Singapore		Dollars. 58,661 3,918 8,455 107,487	Precious Stones: British Burma	_	Dollars. 369,300
Hong Kong Germany Holland United States	<u>-</u>	107,487 18,510 12,300 17,700	Provisions: Fresh and Salted (see also "Bacon and Hams");		
Other Foreign Countries Total		21,013	United Kingdom British India Hong Kong	=	135,444 12,045 670,165
Oils: Cocoa-nut.	Pikuls.		Other British Possessions Germany Holland Kedah	=	14,776 100,342 21,763 9,617
Singapore Other British Possessions Dutch Possessions	6,430 6,019 115 1,917	84,700 96,774 1,751 30,87 5	China United States Other Foreign Countries	=	40,810 30,370 17,920
Total	14,481	214,098	Total		1,053,252
Liquid Fuel: Singapore Dutch Possessions	Tons. 307 3,561	5,500 65,250	Rattans: British Possessions	Pikuls. 1,318	11,826
Total	3,868	70,780	Dutch Possessions Other Foreign Countries Total	5,920 68 7,306	64,639
Petroleum . British Burma Sumatra United States	Cases. 15,000 313,375	40,500 932,350	Rubber (see under "Gums,"		77,153
United States Total	371,975	1,122,850	&c.).		
Opium (except Opium Dross and Covers) : British India	**	2240250	Salt: British India Arabia	Pikuls. 34,498 205,726	21,240 117,440
Hong Kong Singapore	Ξ	3,342,350 9,800 791,435	Other Foreign Countries Total	2,755 242,979	1,742 140,422
Total Opium Dross and Covers:		4,143,585	Silk: Piece Goods:	Pieces.	
Hong Kong	····	15,300	British India Singapore Hong Kong	679 4,730 221,796	9,045 35,310 1,830,023
Paper and Paperwares: United Kingdom Hong Kong Singapore	=	125,876 860,851 12,127	France China Other Foreign Countries	602 6,389 1,349	10,550 80,915 18,970
Belgium Austria-Hungary China	=	22,780 163,491 37,560	Total	235,545	1,984,813
Other Foreign Countries Total		16,426 739,111	Sarongs, Stendangs, and Kains (Native Waist Cloths and Petticoats): British India	Corges. 2,041	83,502
Perfumery: United Kingdom	_	63,977	Other British Possessions Japan	73 3	55,502 580 400
Singapore	=	32,687 21,212 3,100	Total	2,117	84,482
Other Foreign Countries Total	===	23,595 26,715 171,286	Spirits: Arrack and Samsov: Singapore	Gallons. 2,220	4,820
Pepper: Hlack: Prittab Personalana	Pikuls.	14,156	Hong Kong China	60,925 6,640	13,380 163,142
Dutch Kedah	39,475 6,713 1,269	910,249 191,284 42,320	Total Brandy, Gin, and Whiskey:	69,785	181,942
Total	38,968	1,158,009	United Kingdom Ceylon Singapore Germany	- =	303,186 130 18,834
White: Dutch Possessions	Pikuts, 741	87,857	Holland Belgium France	=	58,366 61,600 4,930 187,165
1	Pikuls.	•	''' '''		-0-1400

Note.—A pikul = 1834 lbs. avoirdupois; a corge is equal to a score.

No. 7.—QUANTITIES and VALUE of PRINCIPAL ARTICLES (including BULLION and SPECIE) IMPORTED into PENANG from VARIOUS COUNTRIES during the Year 1903—continued.

ARTICLES, AND COUNTRIES WHENCE IMPORTED.	Quantities.	Value.	Articles, and Countries whence Imported.	Quantities.	Value.
Sugar of all kinds:	Pikuls.	Dollars.	Umbrellas:		Dollars.
Singapore	9,354	67,365	United Kingdom	-	4,180
Hong Kong Perak	8,865 161,528	75,541 706,021	Hong Kong Other British Possessions	_	107,468 7,540
Germany	3,911		Japan	- 1	13,024
Austria-Hungary Kedah	23,145 350	184,679 1,560	Other Foreign Countries	······································	7,692
Total	207,153	1,065,561	Total		169,904
					
Candy: Foreign Countries	Pikula, 181	1,990	Wine of all kinds: United Kingdom		30,372
*			Singapore Other British Possessions	;	16,620 730
Jaggery:	Pikuls. 127	2,055	Germany		31,180
Manager	141	±,0,00	Holland		39,810
			Belgium France	_	9,180 18,852
Molasses:	Pikuls.		Other Foreign Countries		860
British Possessions	2,160	3,293	Total		147,604
Ten :	Pikuli.	1			
Ceylon Hong Kong	560 16,621	35,793 658,040			
Other British Possessions		5,180	Woollen Manufactures, including Woollen		
Chiv	194	14,510	including Woollen Blankets:		
Japan	1,878	89,233	United Kingdom	_	93,728
Total	19,323	802,758	Singapore		30,119
			Hong Kong		85,952 54,085
Tin :	-	,	Italy		22,280
Ore: British Burma	Pikula. 129	£ 2**0	Other Foreign Countries		9,620
Malay Protected States	378,214	5,650 18,360,203	7		
Siam	6,222	300,620	Total	-	295,784
Kedah	196	9,290			————
Total	384,761	18,675,763	Bullion and Specie.		
		1	Bullion:		
Unmannfactured : British Burms	Pikuls. 188	16,651	Gold : Hong Kong		2,571,650
Malay Protected States	238,417	19,512,246	tiong rong		
Siam	51,319	4,256,385	i.		
Total	289,924	23,785,282	Specie :		
Tobacco:			British India	_	136,000
Gigara: Unl/ed Kingdom		39,759	Hong Kong		23,240
Bialta		4,623	,		
British India	_	55,241	Total	_	159,240
Singapore		26,507 11,064	1		41-21-V
Germany	-	30,394		,	1
Japan Philippine Islands	_	65,310 14,186	Silver:	•	
Other Foreign Countries		10,908	United Kingdom British India	_	654,761
-			British India Singapore		4,574,194 361,820
Total	-	257,992	Hong Kong Perak		397,800
		7 70 17 18 25142		_	25,850 2 3 6,240
Other:	Pikuls.		Siam	=	16,460
United Kingdom	761	100,432	Kedah	-	600
British India Singapore	1.906 563	29,137	ľ		
Malacca	2	34,342 55	Total	-	6,267,225
Hong Kong	19,251	852,140			
Holland	204	18,245			
Other Foreign Countries	5,778	242,089 6,130	ARTICLES IMPORTED	\$100,	398,807
Total	28,626	1,282,570	(INCLUDING BULLION) AND SPECIE AND INTER- SETTLEMENT TRADE)	£8,7	84,896

Notes.—A pikul = 133 $\frac{1}{2}$ lbs, avoirdupois. Conversions into £ sterling have been made at the rate of 1s. 9d. per dollar. See note to Table No. 5, p. 3.

No. 8.—QUANTITIES and VALUE of PRINCIPAL ARTICLES (including BULLION and SPECIE) EXPORTED from PENANG to VARIOUS COUNTRIES during the Year 1903.

- EXPORTED	HOM LENA	NG to VARIO	US COUNTRIES during the	e 1 car 1,000.	
Articles, and Countries to which Exported.	Quantities.	Value.	ARTIOLES, AND COUNTRIES TO WHICH EXPORTED.	Quantities.	Value.
Apparel, Hosiery, and Millinery: British India Singapore and Malacca Malay Protected States Dutch Possessions Siam Other Foreign Countries		Dollars. 4,752 3,050 77,159 13,040 16,613 540	Confectionery: Perak Other British Possessions Dutch Possessions Total	= = = = = = = = = = = = = = = = = = = =	Dollars. 16,256 3,749 25,184 45,189
Total	-	115,154			,
Areca Nuts: British India Singapore Hong Kong French India Other Foreign Countries Total	Pikuls. 138,234 2,662 30,553 4,837 605	976.360 15,055 199,392 21,697 2,549 1,223,053	Copra: United Kingdom Singapore Russia Germany Holland Belgium France Spain Italy Austria-Hungary	Pikuls. 16 7,820 61,036 39,554 2,705 10,722 75,453 38,497 26,873 4,205	130 72,410 580,732 396,050 22,800 90,900 737,613 353,963 240,654 36,000
Bacon and Hams: Malay Protected States	_	224	Total	266,881	2,537,252
Dutch Possessions Total		229 453	Cotton : Raw: British Possessions	Pikuls, 86	880
Bark, Mangrove:	Pikuls.	40.405	Siam	24	260
Hong Kong Other British Possessions Foreign Countries	48,180 626 2,606	63,685 718 3,712	Total	110	1,140
Total	51,412	68,115	Cotton Manufactures:		
Beer and Ale (see "Malt Liquor"). Bran: Singapore and Malacca Hong Kong Malay Protected States Dutch Possessions	Pikuls. 25,240 3,533 87,557 33,266	49,684 8,315 142,190 71,942	Piece Goods: Plain: British India Singapore Malay Protected States Dutch Possessions Siam Total	Pieces. 64,837 17,260 9,682 78,772 1,875	126,554 35,800 21,189 131,831 4,260 319,134
Siam Kedah Total	11,179 62 160,837	22,662 124 . 294,917	Dyed: British Burma Singapore	Picces, 3,440 21,999	10,194 37,295
Gement : Malay Protected States Other British Possessions Dutch Possessions Other Foreign Countries	Casks. 12,172 15 21,848 163	75,356 93 138,271 1,039	Malacca	143 13,227 128,756 9,492 7,945 300	500 39,311 263,708 21,931 10,944 1,000
Total	34,198	214,759	10tai		
Cocoanuts: British Burma Hong Kong Perak Kedah	=	124,749 17,898 930 2,228	Printed: British India Singapore Dutch Possessions Other Foreign Countries	Pieces. 200 1,181 17,735 22	1,330 4,170 32,690 66
. Total		145,805	Total	19,138	38,256
Coffee: United Kingdom British India Hong Kong Germany United States Other Foreign Countries	Pikuls. 20 1,448 810 2,309 874 201	250 21,161 12,984 35,950 17,480 4,083	Curry Stuffs: British Burma Singapore and Malacca Hong Kong Malay Protected States Dutch Possessions Other Foreign Countries	-	214,052 49,028 44,498 26,468 43,024 5,148
Total	17,002	91,908	Total		376,218
1	,	ı li	1	1	

Note —A pikul = 1831 lbs. avoirdupois.



No. S.—QUANTITIES and VALUE of PRINCIPAL ARTICLES (including BULLION and SPECIE) EXPORTED from PENANG to VARIOUS COUNTRIES during the Year 1903—continued.

ARTICLES, AND COUNTRIES TO WHICH EXPORTED.	Quantities.	Value.	ARTICLES, AND COUNTRIES TO WHICH EXPORTED.	Quantities,	Value.
Fireworks: British India Malay Protected States Dutch Possessions French India Other Foreign Countries	= = = =	Dollars. 150 85,337 46,773 31,776 7,242	Grain and Pulse—cont. Paddy: Singapore Hong Kong Malay Protected States Foreign Countries	Pikuls. 3,157 25,112 1,693 2,182	Dollars. 13,252 74,618 4,160 5,708
Total		171,278	Total	32,144	97,738
Fish: Dried and Salted: British Burma	Pikuls. 20,739 7,354 388 13,284 15,416 10,110 954	101,412 43,902 3,193 63,719 84,275 84,589 8,535	Gums, &c.: Borneo and India Aubber: United Kingdom Foreign Countries Total	3,940	531,350 9,800 541,150
Total	68,245	389,625	Gutta Percha: United Kingdom Singapore	Pikuls. 400 1,961	71,200 177,870
			Total	2,361	249,070
Fishmaws: United Kingdom British Possessions Foreign Countries Total	Pikuls. 2,066 62 8 2,136	383,960 4,607 1,475 390,042	Hides: **Raw and Tanned: **United Kingdom **Hong Kong Other British Possessions Germany **Belgium **Belgium	Pikuls. 5,112 776 118 781 853	177,521 26,431 5,576 34,400 34,700
Flour, Wheat: British Burma Malay Protected States Dutch Possessions Siam Kedah	Pikuls. 2,705 42,962 16,929 1,742 1,158	18,682 279,875 111,778 11,457 7,959	Japan Other Foreign Countries Total Cuttings of Hides:		28,475 14,846 321,949
Total	65,496	429,751	British Possessions	-	9,715
Grain and Pulse: Bean and Peus: Hong Kong Malay Protected States Other British Possessions Dutch Possessions Siam Other Foreign Countries	Pikuls. 2,429 14,052 1,831 10,875 2,608 132	9,978 62,314 8,314 51,339 12,506 688	Ironware, Hardware, and Cutlery: Malay Protected States Other British Possessions Dutch Possessions Other Foreign Countries Total	- 1	13,836 4,985 9,931 6,360 35,112
Total	31,922	145,139	Lard: British Burma Malay Protected States Dutch Possessions	Pikula. 255 2,567 2,149	5;885 53,791 43,017
Rice: British India	Pikuls, 1,190 113,553 143,320	6,752 516,368 704,793	Other Foreign Countries Total	331	8,525 111,218
Hong Kong Malay Protected States Dutch Possessions Siam Kedah China Japan	204,373 582,607 476,556 23,383 2,185 127,588 16,146.	950,054 2,642,571 2,252,911 106,178 10,331 589,326 80,710	Live Stock : Cattle : Singapore and Malacca Malay Protected States Dutch Possessions Kedah	No. 738 1,467 5,081	35,863 70,231 254,105 175
Total	1,690,901	7,859,994	Total	7,289	360,374

Note,—A pikul=1331 lbs. avoirdupois.

No. 8.—QUANTITIES and VALUE of PRINCIPAL ARTICLES (including BULLION and SPECIE) EXPORTED from PENANG to VARIOUS COUNTRIES during the Year 1903—continued.

ARTICLES, AND COUNTRIES TO WHICH EXPORTED.	Quantities.	Value.	ARTICLES, AND COUNTRIES TO WHICH EXPORTED.	Quantities.	Value.
Live Stock—cont.	No.	Dollars.	Oils—cont.	Cases.	Dollars.
Poultry: Malay Protected States Dutch Possessions	41,062 8,435	172,619 36,274	Petroleum: British Burma Singapore, Dindings, and	6,626	17,708
Total	49,497	208,893	Malacca Malay Protected States	2,024 85,060	8,063 190,604
			Dutch Possessions Siam Kedah	7,093 5,466 206	19,868 16,176 590
Swine: Perak Dutch Possessions	No. 18,030 2,412	222,974 35,348	Total	106,475	253,009
Total	20,442	258,322	Opium :		•
Mace: United Kingdom British India Singapore United States Other Foreign Countries	Pikuls. 459 261 10 353 61	74,730 30,783 1,500 43,280 5,850	Singapore and Dindings Malay Protected States Achinese Ports Siam Kedah China Total		19,419 2,381,154 387,630 445,910 324,178 10,600 3,568,891
Total	1,144	156,143	Pepper:		
Malt Liquor: Malay Protected States Other British Possessions Dutch Possessions Other Foreign Countries	Doz. Bottles, 52,487 418 95,688 1,815	208,109 1,626 377,413 6,270	Black: United Kingdom British India Ceylon Singapore Hong Kong Itolland Spain	Pikuls. 9,667 2,187 438 1,463 1,069 2,190 516 837	330.850 70,399 12,180 53,697 31,963 74,430 16,655 10,900
Total	150,408	593,418	Spain ltaly Austria-Hungary	1,348 5,635	43,780 182,483
Matches: British India Malay Protected States Dutch Possessions Other Foreign Countries	- I	11,388 46,982 43,164 7,483	Egypt	1,184 575 20,491 872 47,972	40,630 18,925 665,976 26,612 1,579,480
Total		109,017	White: United Kingdom	Pikuls. 7,540	412,000
Medicines: Malay Protected States Other British Possessions Foreign Countries Total		12,031 11,738 12,983 36,752	Oritish India Other British Possessions Germany Holland Belgium French India Italy Austria-Hungary United States	248 196 920 587 1,458 6 421 253 590	14,267 10,945 53,150 32,660 80,840 240 22,150 15,560 26,900
			Total	12,159	668,712
Nutmegs: United Kingdom British India Hong Kong	Pikuls. 988 810 85	99,200 25,920 1,700	Long	N	il.
Holland United States Other Foreign Countries	250 2,766 81	22,925 242,935 6,380	Precious Stones: Hong Kong China	=	299,200 3,300
Total	4,980	398,460	Total		302,500
Oils: Cocca-nut: British Burma Malay Protected States Dutch Possessions Siam Kedah	Pikuls. 7 2,342 6,399 277 307	182 42,728 115,655 5,445 5,029	Provisions: Fresh and Salted (see also "Bacon and Hams"): British Burma Malay Protected States Other British Possessions Dutch Possessions Dutch Possessions Siam Kedah		44,083 138,411 5,194 97,980 69,724 8,924
Total	9,332	168,989	Total		364,316

Note.—A pikul == 1331 lbs. avoirdupois.

No. 8.—QUANTITIES and VALUE of PRINCIPAL ARTICLES (including Bullion and Specie) EXPORTED from Penang to various Countries during the Year 1903—continued.

ARTICLES, AND COUNTRIES TO WHICH EXPORTED.	Quantities.	Value.	ARTICLES, AND COUNTRIES TO WHICH EXPORTED.	Quantities.	Value.
Rattans: British India Singapore Other British Possessions Foreign Countries	Pikuls. 2,167 2,727 502 37	Dollars. 34,475 38,409 3,654 446	Sugar of all kinds—cont. Molasses: British Possessions Foreign Countries	Pikuls. 40 7,055	Dollars. 368 8,080
Total	5,433	76,984	Total	7,095	8,448
Rubber (see under "Gums," &c.). Sago: Flour and Pearl: British India Ceylon Hong Kong Other British Possessions Foreign Countries	Pikuls. 32,270 2,121 6,896 11,607 28 611	168,402 9,785 97,544 58,046 141 2,921	Tapioca: Flake: United Kingdom British Possessions Germany Belgium France United States Total	Pikuls. 46,261 1,363 640 3,900 14,792 4,366 71,212	277,993 4,648 3,778 24,295 86,280 17,930
Total	53,533	276,839	Flour: United Kingdom Hong Kong Other British Possessions Belgium	Pikuls. 268,399 3,971 4,394 3,367	761,144 11,793 12,780 11,565
Spirits: Arrack and Samsoo: Dindings Perak Sclangor Sumatra	Gallons, 1,074 28,208 10,705 774	962 35,675 12,787 1,185	France United States Other Foreign Countries Total	22,875 28,876 4,911 336,793	68,300 104,630 15,352 985,564
Kedah Siam Total	12,612 26,621 79,994	17,044 33,555 101,208	Pearl: United Kingdom Singapore Other British Possessions Sweden	Pikuls. 9,404 7,190 2,907 1,688	51,215 34,340 16,383 7,500
Brandy, Gin, and Whiskey: Singapore Malay Protected States Other British Possessions Dutch Possessions Siam Kedah	`	11,811 163,546 2,000 57,236 11,742 7,177	Denmark Germany Belgium France United States Total	24,633 24,887 3,959 3,453 17,192	130,111 123,675 21,500 19,781 91,525 496,030
Total		253,512	Tea: British India Malay Protected States Dutch Possessions	Pikuls. 2,234 6,985 1,432	48,563 152,665 29,440
Sugar of all kinds: United Kingdom British India	Pikuls. 107,719 11,651	500,633 83,851	Other Foreign Countries Total	10,911	7,906 (a) 236,574
Singapore Dindings and Malacca Hong Kong Malay Protected States Dutch Possessions Siam	6,240 185 85,760 88,302 18,398 3,609	33,651 1,229 532,803 515,840 128,260 21,778	Tin: Ore: United Kingdom Germany Total	Pikuls. 88 253	4,000 7,740 11,740
Kedah China Other Foreign Countries	1,526 3,943 2,147	10,967 16,500 11,583	Unmanufactured :	Pikuls,	
Total	324,480	1,857,095	United Kingdom British India Hong Kong Other British Possessions	211,235 10,184 4,445 50	18,488,178 897,266 385,865 4,420
Candy: Perak Foreign Countries Total	Pikuls. 38 34 72	446 476 922	Holland Spain Spain	505 160 14,385 168 421	37,380 14,310 1,164,459 12,350 33,310
Jaggory : Perak Siam	Pikuls. 6 54	53 491	Italy	29,269 5,271 170 136,785	2,510,830 413.577 15,000 12,307,816 1,430
Total	60	544	Total	413,065	36,286,191

Note.—A pikul = 133 lbs, avoirdupois.

(a) Sic in original.

No. 8.—QUANTITIES and VALUE of PRINCIPAL ARTICLES (including Bullion and Specie) Exported from Penang to various Countries during the Year 1903—continued.

APTICLES, AND COUNTRIES TO WHICH EXPORTED.	Quantities.	' Value.	Articles, and Countries to which Exported.	Quantities.	Value.
Tobacco: Cigars: United Kingdom Malay Protected States Other British Possessions Foreign Countries	= = = = = = = = = = = = = = = = = = = =	. Dollars. 100 9,041 3,150 5,733	Bullion and Specie—cont. Specie: Gold: British Burma Perak Dutch Possessions		Dollars. 18,500 2,430 3,645
Total		18,024	Total		24,575
Other: British India Singapore and Malacca Hong Kong Malay Protected States Dutch Possessions Siam Kedah Total	Pikuls. 1,153 470 6,999 6,677 2,412 540 204	36,465 7,525 97,735 143,004 59,547 15,141 6,915	Silver: United Kingdom British India Ceylon Singapore and Dindings Hong Kong Malay Protected States Dutch Possessions Siam Kedah China		675,000 3,029,206 32,600 2,095 183,832 1,606,061 844,614 226,490 34,254 22,110
Bullion and Specie: Bullion: Gold: Hong Kong		11,500	TOTAL VALUE OF ALL ARTIOLES EXPORTED (INCLUDING BULLION) AND SPECIE AND INTERSETTLEMENT TRADE).	\$75,62 £6,61	<i>'</i>

Notes.—Conversions into £ sterling have been made at the rate of 1s. 9d, per dollar. See note to Table No. 5, p. 3. A pikul = $133\frac{1}{2}$ lbs. avoirdupois.

No. 9.—Abstract of Meteorological Observations taken at Penang (20 feet above sealevel), in each of the Years 1902 and 1903.

		TEMPERAT	TURE OF TH	E AIR IN T	HE SHADE.			UMIDITY	Pars	WALL.
Months.		1902.			1903.			n = 100).	Italiae anii,	
	Mean Maximum,	Mean Minimum.	Mean.	Mean Maximum.	Mean Minimum.	Mean.	1902.	1903.	1902,	1903.
January		Deg. Fahr. 73·3	Deg. Fahr. 80·6	Deg. Fahr. 90·1	Deg. Fahr. 74·6	Deg. Fahr. 81·5	Per Cent. 66	Per Cent. 68	Inches. 1.01	Inches.
February	90.1	72.1	80.2	91·1	74.8	81.3	66 ,	68	2.68	3.26
March	91.7	73.6	81.4	91.9	74.8	82.1	69 .	68	5.94	0.32
April	90.3	74.7	81.4	91.2	74.1	81:3	74	. 71	10.62	5.43
May	90.6	74.8	81.2	90-9	75·5	81.2	73	67	5.42	7.82
Juné	89.5	74.3	80.4	90.5	74.4	82.0	72	67	7.78	8:31
July	90.1	73.9	81.2	88.7	73.8	80.2	69	71	2.30	10.27
August	88.6	74.1	80.3	88.5	73.9	79.9	71	71	. 6.69	5·51
September	88.5	73.8	79.8	88.5	73.6	79.8	71 `	71	11,:55	13.43
October	89.2	74.3	80.4	87.7	73.5	79.5	71	73	9.52	24.21
November	88.2	74.1	80.2	87·1	73.5	79.0	71	74	9•90	14.70
December	88.3	74.2	80.2	87-6	73.9	79:3	71	73	12.52	4.31
FOR THE (YEAR.)	89.5	73 9	80.6	89.5	74.2	80.6	70	71	85.93	103.76

STRAITS SETTLEMENTS.—MALACCA.

No. 1.—Number and Tonnage of British and Foreign Vessels (exclusive of Native Craft) Entered and Cleared, at Malacca, in each of the Years 1901, 1902, and 1903.

					ENTE	RED.	1				CLEA	RED.		,
YEAR	s.		Brit	rish.	Fore	EIGN.	То	ral.	Brit	rish.	Fori	EIGN.	To	TAL.
			Vessels.	Tons.	Vessels.	Tons.	Vessels.	Tons.	Vessels.	Tons.	Vessels.	Tons.	Vessels.	Tons.
1901			1,401	283,651	106	17,842	1,507	301,493	1,400	283,538	106	17,842	1,506	301,380
	••		•	293,607	109	28,222	'	321,829	1,380	293,607	109	28,222	1,489	321,829
1903	••		1,445	314,759	169	40,309	1,614	355,068	1,445	314,759	169	40,309	1,614	355,068

Note.—Exclusive of the number and tonnage of Warships, Transports, and Yachts.

No. 2.—Number and Tonnage of Native Craft Entered and Cleared, with Cargoes and in Ballast, at Malacca, in each of the Years 1901, 1902, and 1903.

				ENTE	RED.					CLEA	RED.		
Y	EARS.	.With C	ARGOES.	In Ba	LLAST.	Тот	TAL.	With C	argoes.	In Ba	LLAȘT.	Тот	AL.
		Vessels.	Tons.	Vessels.	Tons.	Vessels.	Tons.	Vessels.	Tons.	Vessels.	Tons.	Vessels.	Tons.
1901	•••	 1,255	20,503	278	3,688	1,523	24,191	1,332	19,715	278	6,572	1,610	26,287
1902		 1,164	18,454	166	2,868	1,330	21,322	1,191	19,021	234	3,829	1,425	22,850
1903	•••	 1,165	18,342	113	1,757	1,278	20,099	1,195	16,658	1,68	3,076	1,363	19,734

No. 3.—NUMBER and TONNAGE of STEAM VESSELS of EACH NATION (exclusive of NATIVE CRAFT) ENTERED and CLEARED, at MALACCA, during the Year 1903.

				· · · · · · · · · · · · · · · · · · ·	ENTE	ERED.					CLEA	RED.	<u> </u>	
Nationa Vess		OF	With C	argoes.	In Ba	LLAST.	To	ΓA L.	With C	ARGOES.	In Ba	LLAST.	To:	ral.
			Vessels.	Tons.	Vessels.	Tons.	Vessels.	Tons.	Vessels.	Tons.	Vessels.	Tons.	Vessels.	Tons.
British		٠	1,445	314,759	_	_	1,445	314,759	1,445	314,759	-	_	1,445	314,759
German	•••		22	10,238	-		22	10,238	22	10,238	-	_	22	10,238
Dutch	•••	•••	98	20,230	-	-	98	20,230	98	20,230	-	_	98	20,230
Italian	•••		49	9,841	-		49	9,841	49	9,841	-	, —	49	9,841
Тотаь			1,614	355,068		_	1,614	355,068	1,614	355,068	_		1,614	355,068

Notes.—Exclusive of the number and tonnage of Warships, Transports, and Yachts. No sailing vessels entered or cleared at Malacca during the year 1903.

No. 4. — NUMBER and TONNAGE of BRITISH and FOREIGN VESSELS (exclusive of NATIVE CRAFT) ENTERED and CLEARED from and to EACH COUNTRY, with CARGOES and in BALLAST, at MALACCA, during the Year 1903.

	1 2000.				<u> </u>						D	
Countries		WITH C	ARGOES.			In Ba	LLAST.		WITH	ARGOES .	AND IN B	ALLIAST.
FROM AND TO WHICH ENTERED AND CLEARED.	Brit	rish.	Fore	eign.	Brit	ish.	For	eign.	Brit	rish.	Fore	ign.
AND GLEARED.	Vessels.	Tons.	Vessels.	Tons.	Vessels.	Tons.	Vessels.	Tons.	Vessels.	Tons.	Vessels.	Tons.
						ENTI	ered.					
British Possessions and Protectorates: Singapore	621	129,294	21	1,955	1	-	_		621	129,294	21	1,955
Penang	9	3,295	5	3,390	_	_	_	_	9	3,295	5	3,390
Malay Protected } States	668	165,554	49	23,891	_	-	_	_	668	165,554	49	23,891
Foreign Countries: Sumatra	23	2,959	3	720	_	_	_	_	23	2,959	3	720
Johor	124	13,657	91	10,353					124	13,657	91	10,353
TOTALS OF BRITISH }	1,445	314,759	169	40,309	_	_	-		1,445	314,759	169	40,309
(Vessels		1	614				<u>~</u>			1,	614	
TOTAL { Tons		355	,068		_					355,	068	
					CLEARED.							
British Possessions and Protectorates: Singapore	587	137,862	43	17,902	_		_	_	587	137,862	43	17,902
Penang	2	240		-	-	_	_	_	2	240	_	_
Malay Protected } States }	621	147,331	14	9,492	_	-	_	_	621	147,331	14	9,492
Foreign Countries : Sumatra	7	707	1	240	_	-	_	_	7	707	1	240
Johor	228	28,619	111	12,675					228	28,619	111	12,675
TOTALS OF BRITISH } AND OF FOREIGN }	1,445	314,759	169	40,309		_			1,445	314,759	169	40,309
TOTAL Vessels		1,	614				_		1		614	
TOTAL Tons		355,	068				<u> </u>			355	,068	

Note.—Exclusive of the Number and Tonnage of Warships, Transports, and Yachts. No sailing vessels entered or cleared at Malacca during the year 1903.

No. 5.—Total Value of the Imports and Exports (including Bullion and Specie) at Malacca, distinguishing Foreign Trade and Trade between the Settlements, in each of the Years 1901, 1902, and 1903.

				Imports.			Exports.	
	YEARS.		Foreign Trade.	Trade between the Settlements.	TOTAL.	Foreign Trade.	Trade between the Settlements.	Total.
1901		{Dollars	282,616 27,084	2,392,531	2,675,147 256,368	589,970 56,539	2,418,561 231,779	3,008,531 288,318
1902	10° •••	{Dollars	343,411 29,333	2,715,851	3,059,262 261,312	817,577 69,835	2,543,706 217,275	3,361,283 287,110
1903	•••	Dollars	310,757 27,191	3,062,395 267,960	3,373,152 295,151	1,011,094 88,471	2,354,992 206,062	3,366,086 294,53 3

Note.—Conversions into £ sterling have been made at the rate of 1s. 11d. per dollar in 1901, 1s. 8½d. in 1902, and 1s. 9d. in 1903. See note to Table No. 5, p. 3.

No. 6.—Total Value of Imports and Exports (including Bullion and Specie), at Malacca, from and to Each Country, in each of the Years 1901, 1902, and 1903.

à		Imports.			EXPORTS.	
Countries.	1901.	1902.	1903.	1901.	1902.	1903.
IN FOREIGN TRADE. Malay Protected States	Dollars. 104,684	Dollars. 127,140	Dollars, 86,432	Dollars. 492,102	Dollars. 725,641	Dollars. 907,949
Foreign Countries : Frevoh Indo-China	_	2,760		_	_	_
Sumatra	137,492	156,272	173,188	62,319	58,216	69,137
Siam		_	4,925	_	_	_
Malay Peninsula (Native)	40,440	57,239	46,212	35,549	33,720	33,948
China		_		-	_	60
(Dollars	282,616	343,411	310,757	589,970	817,577	1,011,094
TOTAL IN FOREIGN TRADE	27,084	29,333	27,191	56,539	69,835	88,471
IN TRADE BETWEEN THE SETTLEMENTS. Singapore and Penang Dollars	2,392,531	2,715,851	3,062,395	2,418,561 231,779	2,543,706 217,275	2,354,992 206,062
TOTAL IN FOREIGN TRADE AND IN Dollars TRADE BETWEEN THE SETTLE- MENTS.	2,675,147 256,368	3,059,262 261,312	3,373,152 295,151	3,008,531 288,318	3,361,283	3,366,086 294,533

Note.—Conversions into £ sterling have been made at the rate of 1s. 11d. per dollar in 1991, and 1s. 8½d. in 1902, and 1s. 9d. in 1903. See note to Table No. 5, p. 3.

No. 7.—QUANTITIES and VALUE of PRINCIPAL ARTICLES (including BULLION and SPECIE) IMPORTED into MALACCA from VARIOUS COUNTRIES during the Year 1903.

ARTICLES, AND COUNTRIES WHENCE IMPORTED.	Quantities.	Value.	ARTICLES, AND COUNTRIES WHENCE IMPORTED,	Quantities.	Value.
Areca Nuts: British Possessions Sumatra Johor	Pikuls. .52 .160 6,833	Dollars. 157 556 25,840	Cotton: Raw: Singapore	Pikuls.	Dollars. 3,144
Total	7,045	26,553	Cotton Manufactures: Piece Goods: Plain:	Pieces.	
Bacon and Hams: Singapore	-	65	Singapore Penang	11,138	44,010 68
Beer and Ale (See "Malt Liquor"). Bran:	Pikuls.	110 147	Dyed: Singapore	Pieces, 4,895 20	11,394
Singapore Penang Siam	47,059 30,439 1,200	116,147 74,328 3,000	Penang Total	4,915	11,454
Total	78,698	193,475	Printed:	Picces. 9,115	31,620
Coal: Singapore	Tons. 50	500	Curry Stuffs :		
Coffee: British Possessions Johor	Pikuls. 5 35	100 462	Singapore Penang Malay Protected States Sumatra	= =	11,534 16,297 404 606
Total	40	562	Total		28,811

Note.—A pikul = 1331 lbs. avoirdupois.

No. 7.—QUANTITIES and VALUE of PRINCIPAL ARTICLES including (BULLION and SPECIE) IMPORTED into MALACCA from VARIOUS COUNTRIES during the Year 1903—continued.

COUNTR	cles, a ies wh forted	ENCE		Quantities.	Value.	ARTICLES, AND COUNTRIES WHENCE IMPORTED.	Quantities.	Value.
Earthenwa					Dollars.	Live Stock:	No.	. Dollars.
Singapore Penang	•••	•••	•••	_	17,751 40	Cattle: Singapore	2,867	206,280
Johor					žŏ	Penang	568	36,510
	Total				17,811	Selangor Johor	20	1,200 1,400
	Tour	•••	•••	_	17,011	1	'	
					-	Total	3,474	215,390
Fish : Dried and :	altal.			Pikuls.		1		
Singapore				9118	20,122	Horses and Ponics:	No.	
Penang		***	•••	1,164	21,410	Singapore	117	23,230
Malay Pro Sumatra		States		1,019 42,767	1,829 100,689	Penang	6 9	1,100 630
Johor	•••	•••	•••	101	82			
	M-1-1				144 120	Total	132	24,960
	Total	•••	•••	47,499	144,132			
				Salanda atauri		Machinery:		
						Singapore	-	6,150
Flour, Who				Pikuls.	10.151	Penang		40
Singapore	•••	•••	•••	7,072	42,151	Total		6,190
ambier :				ntt of		Malt Liquor:	Doz. Bottles.	
singapore				Pikuls. 45	1,120	Singapore	3,400	12,481
Penang	•••			20	360	Penang	37	97
Sungei Uj Sumatra		•••	•••	3,218	57,210	Total	3,437	12,578
Sumatra		•••	•••	30	134	Total	5,151	12,010
	Total	•••	•••	3,313	58,824	Matches:		
					4-2	Singapore	_	14,072
Irain and		e :				Milk, Condensed:		
Beans and				Pikuls.	01.000	Singapore	_	19,242
Singapore Penang	•••	•••	•••	4,891 36	24,882 241			
Sumatra				Ğ	30	Oil:	Pikuls,	
	Total			4,936	25,153	Kachang: Singapore	401	6,620
	TOMI	•••	•••	9,550	20,100	Penang	24	250
					-	Total	425	6,870
Rice :				Pikuls.		1		
Singapore				198,392	1,041,868			
Penang	•••	•••		86,077	418,995	Petroleum: Singapore	Cases. 30,140	20.512
Selangor Foreign Co	 mntrie	•••	***	175 390	\$75 2,140	Sumatra	17,300	82,518 41,500
I orongin or							15,110	
	Total	•••	•••	285,034	1,463,878	Total	47,440	124,018
			1					
						Onions and Garlie:	Pikuls. 1,996	10,514
Paddy: Singapore				Pikuls. 4,719	13,765	Penang	1,433	7,203
Penarg	•••	•••	•••	1,264	3,792	(D-4.3		
=	Total			5,983	17,557	Total	3,429	17,717
	->(4)	•••	•••	0,000				
(ron :			i			Opium: Singapore		103,546
Bar and No	zil Itod		í	Cwts.	-	1	<u> </u>	
Singapore	•••	•••		3,458	20,369			
						Opium Dross and Covers: Singapore	_	580
ronware :					3.4 ##0	Provisions:		
Singapore Penang	•••	•••	•••	_	14,752 120	Fresh and Salted (see also		
- onenë		•••				"Bacon and Hame"):	!	18,509
	Total	•••			14,872	Singapore Other British Possessions		`466
long Stick	9 9 4 4	100				Sumatra	- :	150
Joss Sticks Singapore		rhe	.		16,236	Total	- :	19,125
			- 1	'	.,	1		,

Note.—A pikul = $133\frac{1}{3}$ lbs. avoirdupois.

No. 7.—QUANTITIES and VALUE of PRINCIPAL ARTICLES including (BULLION and SPECIE) IMPORTED into MALACCA from VARIOUS COUNTRIES during the Year 1903—continued.

ARTICLES, AND COUNTRIES WHENCE IMPORTED.	Quantities.	Value.	ARTICLES, AND COUNTRIES, WHENCE IMPORTED.	Quantities.	Value.
Spirits: Arrack and Samsoo: Singapore	Gallons. 23,262	Dollars. 13,863	Tea : Singapore Tobacco :	Pikuls. 376	Dollars. 15,061
Brandy, Gin, and Whiskey: Singapore	_	32,236	Cigara: Singapore Penang		5,303 460
Sugar of all kinds: Singapore Penang Total	Pikuls. 7,461 -172 7,633	63,003 1,291 64,294	Total Other: Singapore Penang Johor	Pikuls. 2,348 366 10	5,763 110,115 14,630 400
Jaggery: Penang	Pikuls.	18	Total Vegetables, Preserved : Singapore	2,724	125,145 14,757 785
Sugar Candy: Singapore	Pihuls. 221	2,674	Penang Total		15,542
Tapioca: Flake, Flour and Pearl: British Possessions Johor Total	Pikuls. 1,142 965 2,107	5,958 5,653 11,611	Bullion and Specie: Specie: Silver: Singapore Penang Malay Protected States Foreign Countries	_ _ _ _	3,975 637 750 5,357
Refuse: British Possessions		1,606	Total Value of ALL		10,719
Johor		1,681	TOTAL VALUE OF ALL ARTICLES IMPORTED (INCLUDING BULLION) AND SPECIE AND INTER- SETTLEMENT TRADE).]	73,152 95,151

Notes.—Conversions into £ sterling have been made at the rate of 1s. 9d, per dollar. See note to Table No. 5, p. 3. A pikul = $133\frac{1}{3}$ lbs, avoirdupois.

No. 8.—QUANTITIES and VALUE of PRINCIPAL ARTICLES (including Bullion and Specie) EXPORTED from MALACCA to VARIOUS COUNTRIES during the Year 1903.

ARTICLES, AND COUNTRIES TO WHICH EXPORTED.	Quantities.	Value.	ARTICLES, AND COUNTRIES TO WHICH EXPORTED.	Quantities.	Value.
Areca Nuts: Singapore Penang Selangor Total	Pikuls. 2,124 17,011 658	Dollars. 6,569 63,513 2,632	Copra: Penang Malay Protected States Sumatra Total	Pikuls, 4,740 15,752 1 20,493	Dollars, 33,963 105,734 18
Bricks and Tiles: Singapore Penang Malay Protected States Foreign Countries		9,011 800 1,836 8,667	Curry Stuffs: Singapore		18,832 335 110 19,277
Total		14,814	Fish: Dried and Salled: Singapore Penang Malay Protected States Sumatra	Pikuls, 55 44 3,406 35	1,803 1,685 10,312
Coffee : Singapore	Pikuls.	334	Johor	4,356 7,896	7,591 21,429

Note.—A pikul = 1333 lbs. avoirdupois.

No. 8.—QUANTITIES and VALUE of PRINCIPAL ARTICLES (including BULLION and SPECIE) EXPORTED from MALACCA to VARIOUS COUNTRIES during the Year 1903—continued.

ARTICLES, AND COUNTRIES TO WHICH EXPORTED.	Quantities.	Value.	ARTICLES, AND COUNTRIES TO WHICH EXPORTED.	Quantities.	Value.
Gambier: Singapore Penang	Pikuls. 10,466 1,697 139	Dollars. 163,976 26,467	Sugar of all kinds: Malay Protected States Sumatra	Pikuls. 209 24	Dollars. 1,960 224
Malay Protected States Total	12,302	192,906	Total	233	2,184
Grain: Rice: Penang Malay Protected States Sumatra Johor Total	Pikuls, 120 17,988 • 2,363 3,565	835 89,268 11,667 18,220	Jaggery: Singapore Penang Malay Protected States Sumatra	Pikuls. 2,237 397 721 3,308 6,663	6,260 2,297 4,226 10,989
Paddy: British Possessions Foreign Countries	Pikuls. 107 39	314 125 439	Tapioca: Flake: Singapore Penang Sungei Ujong	Pikula. 77,646 1,144 3	400,376 6,522 15
Gum, &c.:			Total	78,793	406,913
Dammar: Singapore Penang Total	Pikulz. 1,941 63 2,004	15,121 191 15,312	Flour: Singapore	Pikuls. 36,610 1,337	194,045 5,643
Resin :	Pikuls.	<u> </u>	Other British Possessions Total	37,917	199,688
Singapore Other British Possessions	1,615 1,131	21,188 2,890			LL WE JOREN
Total	2,746	24,078	Pearl: Singapore	Pikuls. 230,396 6,139	1,046,235 32,007
Live Stock: Poultry: Sclangor Other British Possessions	Dozen. 1,644 63	8,178 400	Sclangor Total	236,711	954 1,079,196
Johor Total	1,714	8,635	Refuse: British Possessions Foreign Countries	_	6,647 3,176
Swine: Singapore Malay Protected States Sumatra	No. 398 . 30,674 1	5,500 677,230 24	Total	Pikuls.	9,823
Total	31,073	686,754	Tea: British Possessions	186	9,070
Mats and Mattings: Penang Selangor Foreign Countries	-	8,137 9,424 3,632	Tobacco: Cigars: Penang	_	10
Total Pepper:	Pikula.	21,193	Other: British Possessions	Pikuls.	1,757
Black: Singapore Penang Selangor	285 671 50	9,412 18,500 1,500	Sumatra Total	46	1,872
Total	1,006	29,412	Bullion and Specie:		
White and Long: Singapore	Pikuls.	115	Silver: Penang Other British Possessions Sumatra	=	57,600 11,068 27,418
Rattans: Singapore Penang Selangor	Pikuls 244 90 2,305 50	1,630 1,080 26,763 65	Total Total Value of all)	-	96,085
Johor Total	2,689	29,538	ARTICLES EXPORTED (INCLUDING BULLION) AND SPECIE AND INTER- SETTLEMENT TRADE)		366,086 29 4, 5 33

Notes.—Conversions into £ sterling have been made at the rate of 1s, 9d, per dollar. See note to Table No. 5, p. 3.

A pikul = 1331 lbs. avoirdupois.

STRAITS SETTLEMENTS.—MALACCA.

No. 9.—Abstract of Meteorological Observations taken at Malacca (12 feet above sea-level) in each of the Years 1902 and 1903.

				TEMPERAT	URE OF TH	E Air in ti	ie Shade.			UMIDITY	Rere	FALL.	
Mont	HS.			1902.			1903,			Saturation = 100).			
			Mean Maximum,	Mean Minimum.	Mean.	Mean. Maximum.	Mean. Minimum.	Mean.	1902,	1903.	1902.	1903.	
January			Deg. Fahr. 87·4	Deg. Fahr. 67.6	Deg. Fahr. 78.6	Deg, Fahr. 89'8	Deg. Fahr.	Deg. Fahr. 79.6	Per Cent.	Per Cent. 93	Inches.	Inches. 3.09	
February			88.8	68-1	78.7	89:3	69.8	79-3	91	93	6.23	3.36	
March		•••	90.3	70-1	79-6	89-2	69.7	79:3	91	91	3.79	1.02	
April	•••		89.7	69-4	79.4	89-2	70:3	79.7	94	91	13.21	1.66	
Мау		•••	85:9	69-6	79.4	3 8·7	70.6	79-7	95	91	8.01	2:31	
June		•••	898	70.0	79.8	89.7	70.2	79-5	16	93	8:14	8.75	
July	•••		89.7	69-9	79-5	89.0	694	79-7	95	93	4.91	7:59	
August	•••	•••	894	, 70·1	79-4	89-3	69.7	79-6	91	95	10-13	11.88	
September	•••		89:9	70:3	79.7	89-5	69.2	78:5	91	93	7:51	4.71	
October			\$8 · \$	69-0	78.7	90.0	70:3	79-6	91	95	7:75	13.68	
November			89:3	70:3	79-1	89-6	702	79-3	95	91	\$·\$0	8.23	
December	•••	•••	89.0	70·0	7:1:0	89.7	69.8	78.9	95	95	5.03	2:50	
For the	Year		89.2	69.5	79-2	89:4	69-9	79:3	91	94	88.58	74.78	

No. 1.—AREA, and POPULATION of each SEX (exclusive of the MILITARY and SHIPPING POPULATION (b)), in the several PROVINCES, according to the CENSUS taken in each of the Years 1891 and 1901.

					Popula	TION. (b)		
PROVINCESA		AREA (a)		Census of 1891	•		Census of 1901	l.
			Males.	Females.	Тотаь.	Males.	Females.	TOTAL.
Western		Square Miles.	398,162	361,071	762,533	489,350	431,333	920,683
Sabaragamuwa		1,901	141,755	116,871	258,626	176,768	144,987	321,755
North-Western	•••	2,997	174,655	145,415	320,070	195,711	157,915	353,626
Central	•••	2,300	262,651	211,836	474,487	339,219	283,613	622,832
Uva	••• 1	3,155	88,134	71,067	159,201	100,936	85,788	186,674
North-Central	•••	4,002	11,345	, 33,988	75,333	43,278	35,837	79,110
Northern		3,363	160,361	158,935	319,296	171,721	169,212	340,936
Eastern	'	4,037	77,381	71,063	148,444	90,516	83,086	173,602
Southern	•••	2,146	218,632	211,167	489,799	288,715	278,021	566,736
TOTAL	•••	25,365 (c)	1,593,376	1,414,413	3,007,789	1,896,212	1,669,742	3,565,954

Note.—The total estimated population at the end of 1903 was 3,740,562 persons. No further details are available.

[a] The areas of the several provinces have been revised since 1891. The area of the Colony has been further revised to 25,481 square miles in 1901, but details are not yet available.

[b] Exclusive of the Military and Shipping population which numbered 4,435 in 1891, and 7,165 in 1901. In 1901 there were 4,313 prisoners of war on the island, who are likewise excluded from the above figures.

[c] Inclusive of the area (32 square miles) of the Colombo lake.

No. 2.—Total Number of Births, Marriages, and Deaths in the several Provinces in each of the Years 1901, 1902, and 1903.

Provinces.	•		1901.			1902.			1903.			
PROVINCES.	· ·	Births.	Marriages,	Deaths.	Births,	Marriages.	Deaths.	Births.	Marriages.	Deaths.		
Central	•••	20,158	2,101	18,751	22,621	1,599	18,404	23,632	2,051	15,844		
Eastern	•••	7,514	510	5,575	7,836	436	5,326	8,437	171	4,973		
North-Central	•••	3,798	1,406	3,041	3,028	598	3,396	3,039	527	3,542		
Northern		14,585	2,838	8,967	13,311	2,017	9,895	13,356	2,045	12,297		
North-Western		14,580	3,226	9,081	14,843	2,572	10,985	16,327	4,114	9,033		
Sabaragamuwa		12,628	2,525	9,978	13,386	2,304	9,347	14,587	1,853	8,846		
Southern	•••	23,334	4,047	14,934	25,687	9,893	14,544	26,042	4,170	14,250		
Uva	•••	7,439	869	7,594	7,968	1,362	6,982	8,329	1,497	6,395		
Western		30,216	6,719	20,892	33,216	7,006	21,274	34,278	6,805	20,904		
TOTAL	}	134,252	23,736	98,813	141,896	27,817	99,653	148,027	23,533	96,084		

Note.—The registration of births and deaths in the Colony is compulsory.

(a) Exclusive of Mohammedan marriages, which are seldom registered by public officers.

No. 3.—Total Number of Immigrants and Emigrants from and to India in each of the Years 1901, 1902, and 1903.

	•						Number.	
						1901.	1902.	1903.
Im	nigrants from India			•••	 	120,603	87,763	63,446
Emi	grants to India	•••	•••	•••	 	118,343	63,917	47,715

No. 4.—Number of Persons Apprehended, or Summoned, Convicted, and Acquitted in each of the Years 1901, 1902, and 1903.

NUMBER OF PERSONS APPREHENT	DED OR S	UMMONED				$\cdots \begin{cases} 1901 \\ 1902 \\ 1903 \end{cases}$	79,342 81,085 79,569			
	1		Number of Persons Convicted.							
	YEARS.	For Cattle Stealing.	For Offences against Property.	For Offences against the Person.	For other Offences.	TOTAL.	PERSONS ACQUITTED OR DISCHARGED			
(1901	447	6,398	7,432	8,176	22,453	38,519			
In Police Magistrates' Courts	1902	530	7,398	7,385	11,093	26,406	33,141			
Į	1903	421	6,612	7,523	8,040	22,596	38,479			
(1901	_	_	_	11,566 (a)	11,566	4,489			
In Municipal Magistrates' Courts	1902	_	-	_	13,126(a)	13,126	5,462			
· ·	1903		<u> </u>	- 1	11,097 (a)	11,097	4,817			
ſ	1901	77	459	562	174	1,272	1,239			
In Superior Courts	1902	31	488	459	112	1,090	1,007			
{	1903	11	451	193	183	1,138	937			

Nuts.—This statement is exclusive of cases dealt with under the Village Communities' Ordinance.

(a) Mostly charges of vagrancy, cruelty to animals, and offences against the police.

No. 5.—Number of Schools of various Descriptions, Number of Teachers Employed therein, and Number of Scholars of Each Sex in each of the Years 1901, 1902, and 1903.

		~			Number of	Number of	Num	BER OF SCHOLA	ars.
Descripti	ion o	e Scu)OL.	YEARS.	Schools,	Teachers.	Males.	Females.	Total.
			ſ	1901	502	719	44,275	9,559	53,834
Public	•••	•••	{	1902	511	732	48,570	10,942	59,512
			Į	1903	523	752	49,642	11,181	60,823
			(1901	1,407	h d	88,811	40,616	129,427
State-aided	•••	•••	{	1902	1,424	Not stated.	88,866	41,025	129,891
			l	1903	1,460)	94,933	42,698	137,631
			ſ	1901	8	8)	rl	252
Military	•••		{	1902	7	7	Not reparat	ely shown.	866
			Į	1903	6	G	}	ij	340
			٢	1901	2,062	2,156	27,332	7,886	35,218
Private	•••	•••	{	1902	1,753	1,944	27,760	9,244	37,004
			{	1903	1,785	1,968	30,654	9,151	39,805

No. 6.—Total Gross Amount of the Public Revenue and Expenditure in each of the Years 1901, 1902, and 1903.

 		1901.	1902.	1903.
REVENUE	Rupees.	26,437,102	27,198,056	29,423,309
REVENUE) £	1,762,473	1,813,204	1,961,554
Evanyaran	Rupees.	29,216,747	28,042,105	27,078,759
EXPENDITURE (a)	le .	1,947,783	1,869,474	1,805,251

Note.—Conversions into £ sterling have been made at the rate of 1 4d. per rupee.

No. 7.—Gross Amount of the various Branches of the Public Revenue and Expenditure during the Year 1903.

BRANCHES OF REVENUE.	GROSS AMOUNT.	Branches of Expenditure.	GROSS AMOUNT.
0	D		
Customs:	Rupees.	Carromon and Carrotoriat	Rupees.
Import Duties Export Duties (on Arrack, Horns,	7,367,188 84.255	Governor and Secretariat Treasury and Audit Office	401,132
	84,200	m	100,825
and Chanks). (a)	121.087	Treasurer, Miscellaneous Services Civil Service	716.310
Royalty on Plumbago exported Royalty on Elephants exported	1.600	35) 13 3 6 3 3	676,104
Royalty on Elephants exported	358.060	Master Attendant, Colombo	61,269
Warehouse Rent, &c Port, Harbour, Wharf, and Lighthouse		Customs Department Port and Marine Department	131,128
Dues.		Defence:	343,219
Tolls (roads, bridges, ferries, and	424,035	Contribution to Imperial Government	1,912,109
canals).		Volunteers	223,628
Excise:	1.010.000	Other (Fortifications at Colombo, &c.)	78,613
Salt	1,213,680	Police Department	735,150
Arrack, Rum and Toddy	3,535,551	Prisons Department	538,781
Licenses	19,536	Provincial Administration	1.147,622
Stamps (Revenue)	1,589,016	Judicial and Legal Departments	977,497
Post Office:	500.000	Medical Department	385,875
Postage	733,998	Hospitals and Dispensaries	1,225,519
Commission on Money and Postal	75,601	Education	1,038,697
Orders.	n1 ~10	Ecclesiastical	11,623
Transit and Conveyance of Foreign	31,548	Survey Department	656,937
Mails. Other	17,235	Museum and Botanic Gardens Forest Department	150,338
	201,149	0	271,735
Telegraph Receipts Telephone Receipts	19,451	70 (1 10)	59,343
Police Rates (including Assessed Taxes)	140,056	Dallanan Danastarant	1.104,039
Fines and Forfeitures	170,765	Tr. 1 Direction 1 and 1	4,510,597 375,867
Land Sales (including premia on sales)		Public Works Donartmont	010,001
" Revenue (other than rents)	4,831	That a latter land and	433,844
Rents:	1,001	Annual Ordinary Expenditure	1.948,378
Government Buildings and Houses	59,835	Extraordinary	1,334,199
Land	104,672	Government Stores	85,022
Government Sales:	101,012	Pensions	1,307,183
Timber and Firewood	309,279	Charges on account of Public Debt :	1,001,100
Pearl Fishery	827,308	Interest	2,730,121
Other	48,846	Sinking Fund	720,466
Reimbursements, Fees, &c.:	1	Exchange	227,342
Medical Aid (a)	318,898	Miscellaneous	93,916
Survey Fees	81,404		/,
Water Supply (Colombo)	107,500		
School receipts (fees, books, &c.)	41,926	Тотац	26,714,828
Irrigation Works	58,255	!	,,
Other	185,274		
Railway Receipts	8,355,676	l l	
Interest on Investments, Bank Balances, &c.	506,729	EXPENDITURE FROM SURPLUS FUNDS:	
Overpayments Recovered	19,662	Railway Construction	180,747
Unclaimed Deposits	13,570	Irrigation Works	54,534
Profits on New Coins	153,501	Survey and Public Works	128,650
Miscellaneous	49,153	*	
(Rupees	29,423,309	(Rupees	27,078,759
Тотаь }		GRAND TOTAL {	
. (£)	1,961,554	(£]	1,805,251

Note.—Conversions into £ sterling have been made at the rate of 1s. 4d. per rupee.

⁽a) Inclusive of sums paid into the Sinking Fund.

⁽a) The revenues from Export Duties on Cinchona Bark, Cocoa and Coffee, and part of the revenue from Export Duties on Tea are included under "Medical Aid." The remainder of the export duties on Tea, imposed for the purpose of increasing its consumption in foreign lands, is carried to a special Tea Fund. For the total amount of export duties collected on all articles by the Customs authorities, see Table No. 17, p. 79.

No. 8.—Amount of Public Debt incurred for various Purposes outstanding on 31st December 1901, 1902, and 1903, with the Rates of Interest payable thereon.

PURPOSE OF LOAN.	RATES OF	AMOUNT OF	Public Debt (OUTSTANDING
TORROSE OF HOAN.	Interest.	1901.	1902.	1903.
Improvement of Harbour of Colombo	31°/0 4°/0 4°/0 4°/0 1°/0 3°/0 3°/0	£ 108,744 } 387,000 309,200 1,136,900 450,000 1,000,000 3,391,844	£ 99,008 381,000 306,700 1,126,100 450,000 2,400,000 4,762,808	£ 88,931 375,100 304,300 1,115,000 450,000 2,400,000
Irrigation Works (Loan from Savings Bank) Railways and other Public Works	41°1° 4°1°	Rupees. 225,367 3,000,000	Rupees. 210,507 3,000,000	Rupees. 194,980 3,000,000
Total	_	3,225,367	3,210,507	3,194,980

No. 9.—Number and Tonnage of British and Foreign Vessels Entered and Cleared in each of the Years 1901, 1902, and 1903.

		ENTERED.						CLEARED.						
Years.	BR	ITISH.	Fo	Foreign.		TOTAL.		British.		Foreign.		OTAL.		
	Vessels.	Tons.	Vessels.	Tons.	Vessels.	Tons.	Vessels.	Tons.	Vessels.	Tons.	Vessels.	Tons.		
1901	2,978 2,969	3,306,647 3,537,989	389 449	1,250,960 1,443,595	3,367	4,557,607 4,981,584	3,020 2,971	3,124,625 3,491,893	416 458	1,346,338	3,436 3,429	4,470,963 4,973,672		
1903	2,947	3,581,000	505	1,603,690	3,418 3,452	5,184,690	2,957 2,957	3,538,358	500	1,481,779 1,593,690	3,429	5,132,048		

No. 10.—Number and Tonnage of Vessels of Each Nation Entered and Cleared, with Cargoes and in Ballast, during the Year 1903.

	and in Dalbast, during the lear 1905.												
Nationality			ENT	ERED.			CLEARED.						
OF	WITH	WITH CARGOES.		In Ballast.		TOTAL.		WITH CARGOES.		IN BALLAST.		TAL.	
Vessels.	Vessels.	Tons.	Vessels.	Tons.	Vessels.	Tons.	Vessels.	Tons.	Vessels.	Tons.	Vessels.	Tons.	
British: United Kingdom Colonial Russian Norwegian Danish German Dutch French Spanish Italian Austro-Hungarian Maldivian Japanese	1,416 1,129 11 5 4 138 1 90 14 1 55 65 69	2,964,462 104,771 32,084 9,007 13,193 557,020 3,198 216,859 43,396 1,829 165,694 8,110 238,691	206 128 36 	504,097 7,920 95,173 	1,622 1,257 47 5 9 165 1 115 29 1 59 73 69	3,468,559 112,691 127,257 9,007 23,271 642,985 3,198 279,312 87,839 1,829 180,301 9,750 238,691	1,269 732 31 - 5 149 - 97 26 - 37 58 51	2,889,669 71,665 86,850 16,783 603,040 233,804 79,031 115,516 6,938 176,250	343 540 16 5. 4 16 1 18 .3: 1 22 15	574,014 43,423 40,907 9,007 6,488 39,945 3,198 45,508 8,808 1,829 64,785 2,649 62,441	1,612 1,272 47 5 9 165 1 115 29 1 59 73 69	3,413,683 115,088 127,257 9,007 23,271 642,985 3,198 279,312 87,839 1,829 180,301 9,587 238,691	
TOTAL	2,998	4,358,314	454	826,376	3,452	5,184,690	2,455	4,229,046	1,002	903,002	3,457	5,132,048	

Notes.—Certain disorepancies exist between the Country and Nationality tables of shipping in the original returns, in regard to the number and tonnage of British and Foreign vessels entered and cleared during 1903.

The nationalities of the sailing and steam vessels cannot be separately stated, but the total tonnage of Sailing vessels entered and cleared in 1903 was 287,464 tons, and of Steam vessels, 10,029,274 tons.

c

21405-1

No. 11.—NUMBER and TONNAGE of BRITISH and FOREIGN VESSELS ENTERED and CLEARED from and to EACH COUNTRY, with CARGOES and in BALLAST, during the Year 1903.

United Kingdom 185		For Vessels.	REIGN.	Brī		IN BALLAST.				WITH CARGOES AND IN BALLAS			
United Kingdom 185 British Possessions: South Africa 6 Natal 5 East Africa 3 (in eluding Zanzibar). Mauritius 14 Seychelles — India 2,138 Maldive Islands 69 Straits Settlements. Christmas — Island. Hong Kong 61 Australia 57 Foreign Countries: Russia 8 Denmark — Germany 1 Dutch Possessions. Belgium 1 France 2 French Possessions. Spain — Austria-Hungary. Egypt 1 Siam — China — Japan 7 America (a) 1		Vessels.	Foreign.		Вкітіѕн.		EIGN.	Bri	ITISH.	For	EIGN.		
British Possessions: South Africa 6 Natal 5 East Africa (in cluding Zanzibar). Mauritius 14 Seychelles India 2,138 Maldive Islands 69 Straits Settlements. Christmas - Island. Hong Kong 61 Australia 57 Foreign Countries: Russia 8 Denmark Germany 1 Dutch Possessions. Belgium 1 France 2 French Possessions. Spain 2 Spain 1 Austria - Hungary. Egypt 1 Siam China Japan 7 America (a) 1			Tons.	Vessels.	Tons.	Vessels.	Tons.	Vessels.	Tons.	Vessels.	Tons		
British Possessions: South Africa 6 Natal 5 East Africa (in cluding Zanzibar). Mauritius 14 Seychelles India 2,138 Maldive Islands 69 Straits Settlements. Christmas - Island. Hong Kong 61 Australia 57 Foreign Countries: Russia 8 Denmark Germany 1 Dutch Possessions. Belgium 1 France 2 French Possessions. Spain 2 Spain 1 Austria - Hungary. Egypt 1 Siam China Japan 7 America (a) 1					ENTI	ERED.							
sions: 6 Natal 5 East Africa (in eluding Zanzibar). 3 Mauritius 14 Seychelles — India 2,138 Maldive Islands 69 Straits Settlements. 15 Christmas — Island. 57 Foreign Countries: 8 Denmark — Germany 1 Dutch Possessions. 1 Belgium 1 France 2 French Possessions. 29 Spain — Austria - Hungary. 1 Egypt 1 Siam — China — Japan 7 America (a) 1	5 596,901	27	97,099	31	113,192	1	.2,137	216	710,093	28	99,23		
South Africa 6 Natal 5 East Africa (including Zanzibar). 3 Mauritius 14 Soychelles — India 2,138 Maldive Islands 69 Straits Settlements. 15 Christ mas Island. — Hong Kong 61 Australia 57 Foreign Countries: Russia 8 Denmark — Germany 1 Dutch Possessions. 1 Belgium 1 France 2 French Possessions. 29 Spain — Austria - Hungary. 1 Egypt 1 Siam — China — America (a) 1					·								
East Africa (in el u ding Zanzibar). Mauritius 14 Soychelles — India 2,138 Maldive Islands 69 Straits Settlements. Christmas — Island. Hong Kong 61 Australia 57 Foreign Countries: Russia 8 Denmark — Germany 1 Dutch Possessions. Belgium 1 France 2 French Possessions. Spain — Austria - Hungary. Egypt 1 Siam — China — Japan 7 America (a) 1	6 12,621	_		12	29,676	_		18	42,297		_		
Cin cluding Zanzibar	5 6,227	_		10	16,408		_	15	22,635	_	_		
Mauritius 14 Seychelles — India 2,138 Maldive Islands 69 Straits Settlements 15 Christmas — Island — Hong Kong 61 Australia 57 Foreign Countries: Russia 8 Denmark — Germany 1 Dutch Possessions 1 Belgium 1 France 29 French Possessions 29 Spein — Austria - Hungary 1 1 Egypt 1 Siam — China — America (a) 1	3 10,280	3	5,185	-	_	_	-	3	10,280	3	5,1		
India 2,138 Maldive Islands 69 Straits Settlements. 15 Christ mas Island. — Hong Kong 61 Australia 57 Foreign Countries: Russia Russia — Germany 1 Dutch Possessions. 1 Belgium 1 France 2 French Possessions. 29 Spein — Austria - Hungary. 1 Egypt 1 Siam — China — Japan 7 America (a) 1	4 34,217	2	5,202 1,660	3	9,309	4	12,127 1,761	17	43,526	6 2	17,3 3,4		
Maldive Islands 69 Straits Settlements Christ 15 Christ - Island 61 Australia 57 Foreign Countries: Russia Russia 8 Denmark Germany 1 Dutch Possessions sions 1 France 2 French Possessions 29 Spain Austria - Hungary 1 Egypt China Japan America (a) 1	8 1,910,277	31	101,238	224	185,528	17	46,446	2,362	2,095,805	48	147,6		
Straits Settlements. Christmas — Island. — Hong Kong — 61 Australia — ForeignCountries: Russia 8 Denmark — — Germany 1 Dutch Possessions. 1 Belgium 1 France 2 French Possessions. 29 Spain — Austria - Hungary. 1 1 Egypt 1 Siam — China — Japan 7 America (a) 1		_		7	2,103	_		76	12,646	_	-,•		
Island. 110ng Kong 61 Australia 57 ForeignCountries: 1 Russia 8 Denmark — Germany 1 Dutch Possessions. 1 Belgium 1 France 2 French Possessions. 29 Spain — Austria - Hungary. 1 Egypt 1 Siam — China — Japan 7 America (a) 1	1 '	13	35,270	29	91,293	19	50,906	44	134,980	32	86,1		
Australia 57 ForeignCountries: Russia 8 Denmark — Germany 1 Dutch Posses- sions. Belgium 1 France 2 French Posses- sions. Spain — Austria - Hun- gary. Egypt 1 Siam — China — Japan 7 America (a) 1	-	_	_	1	1,944	-	-	1	1,944	_	_		
ForeignCountries: Russia 8 Denmark — Germany 1 Dutch Posses- 1 sions. Belgium 1 France 2 French Posses- 29 sions. Spain — Austria - Hungary. Egypt 1 Siam — China — Japan 7 America (a) 1	1 178,410	53	172,608	-	_	15	48,424	61	178,410	68	221,0		
Russia 8 Denmark — Germany 1 Dutch Posses- sions. 1 Belgium 1 France 2 French Posses- sions. 29 Spain — Austria - Hun- gary. 1 1 Siam — China — Japan 7 America (a) 1	7 200,576	26	106,870	2	5,562	8	23,456	59	206,138	34	130,3		
Denmark — Germany 1 Dutch Possessions. 1 Belgium 1 France 2 French Possessions. 29 Spain — Austria - Hungary. 1 Egypt 1 Siam — China 7 America (a) 1													
Germany 1 Dutch Possessions. 1 Belgium 1 France 2 French Possessions. 29 Spain - Austria - Hungary. 1 Egypt 1 Siam - China - Japan 7 America (a) 1	8 21,493	6	17,825	6	17,360	18	45,851	14	38,853	24	63,6		
Dutch Possessions. 1 Belgium 1 France 2 French Possessions. 29 Spain Austria - Hungary. 1 Egypt 1 Siam China Japan America (a) 1	_	3	10,107	-	_	5	9,632	-	_	8	19,7		
sions. 1 Belgium 1 France 2 French Possessions. 29 Spain Austria - Hungary. 1 Egypt 1 Siam China Japan 7 America (a) 1	1 1,475	52	228,519	1	2,155	4	15,836	-2	3,630	56	244,3		
France 2 French Possessions. 29 Spain - Austria - Hungary. 1 Egypt 1 Siam - Ohina - Japan 7 America (a) 1	ĺ '	3	9,981	-		4	12,483	1	2,145	7	22,4		
French Possessions. 29 Spain — Austria - Hungary. 1 Siam — China — Japan 7 America (a) 1	,	26	93,829	_	-	-	_	1	3,515	26	93,8		
Spain — Austria - Hungary. 1 Egypt 1 Siam — China — Japan 7 America (a) 1		-41 11	107,081 296	7	15,741	-	9,961 - 	2 36	5,702 18,355	45 11	·117,0		
Austria - Hungary. Egypt 1 Siam — China — Japan 7 America (a) 1	_	8	23,942	1	2,761	4	11,388	1	2,761	12	35,3		
Siam — China — Japan 7 America (a) 1	1 3,855	28	85,595	_	_	1	3,999	1	3,855	29	89,5		
China — Japan 7 America (a) 1	1 1,563	_	-	2	4,644	2	3,069	3	6,207	2	3,0		
Japan 7 America (a) 1	_	2	3,530	4	8,838	-		4	8,838	2	3,5		
America (a) 1	-	_	-	-	- '	1	2,993	_	-	1	2,9		
	7 19,557	57	185,134	1	4,278	-		8	23,835	57	185,1		
Manila —	1 1,685	 -	-	-	-	-	-	1	1,685	-	-		
ı		-	-	1	2,865	4	12 _i 250	1	2,865	4	12,2		
TOTALS OF BRITISH AND OF FOREIGN 2,605	5 3,067,343	393	1,290,971.	342	513,657	112	312,719	2,947	3,581,000	505	1,603,6		
(Vessels	2,998			454				3,452 5,184,690					
TOTAL TONS	2,998 4,358,314			*04 826,376				5,184,690					

(a) So described in the original Returns.

No. 11.—Number and Tonnage of British and Foreign Vessels Entered and Cleared from and to Each Country, with Cargoes and in Ballast, during the Year 1903—continued.

		With C	ARGOES.			In Ba	LLAST.		WITH CARGOES AND IN BALLAST.			
COUNTRIES FROM AND TO WHICH ENTERED AND CLEARED.	Bri	TISH.	For	EIGN.	Bri	TISH.	For	EIGN.	Bri	TISH.	For	EIGN.
AND OBBARDO.	Vessels.	Tons.	Vezsels.	Tons.	Vessels.	Tons.	Vessels.	Tons.	Vessels.	Tons.	Vessels.	Tons.
						CLEA	RED.					
United Kingdom	323	1,044,529	23	81,845	26	76,092	_	_	349	1,120,621	23	81,848
British Posses.												
sions : South Africa	22	26,736	_		1	1,160	_		23	27,896	_	
East Africa (including Zanzibar):	-		4	7,016	2	6,830	_		2	6,830	4	7,010
Mauritius	14	39,624	1	2,137	2	5,973	-	_	16	45,597	1	2,137
Aden	_	-	-		3	7,998	-	_	3	7,998	-	_
India	1,469	1;395,749	41	126,698	807	420,864	52	146,639	2,276	1,816,613	93	273,337
Maldive Islands	56	8,770	-	-	14	2,139	-		70	10,909	_	-
Straits Settle- ments.	9	40,155	8	24,872	8	17,299	3	9,036	17	57,454	11	33,908
Hong Kong	23	65,652	51	165,856	9	26,403	8	19,913	32	92,055	59	185,76
Australia	67	227,735	30	122,492	1	1,997	-	-	68	229,732	30	122,49
ForeignCountries:												
Russia	3	6,960	30	83,292	1	1,671	16	40,907	-4	8,631	46	121,199
Denmark	-	-	1	3,590	-		1	1,158	-	-	2	4,748
Germany	1	1,944	72	299,219	2	6,066	1	2,931	3	8,010	73	302,150
Dutch Posses- sions.	_	-			4	8,975	-	-	-4	8,975	_	-
France	3	8,156	38	94,446	1	2,546	11	26,797	4	10,702	49	121,24
French Posses- sions.	52	3,893	7	28	3	182	2	1,932	55	4,075	9	1,960
Spain	_	_	12	35,487		-	-	_	-	_	12	35,48
Austria - H u n- gary.	1	3,842	25	76,272	1	2,689	5	18,269	2	6,531	30	94,54
Egypt	-	_	1	3,012	9	21,490	-	- .	9	21,490	1	3,01
Japan	1	3,881	35	129,975	1	3,363	2	6,526	2	7,214	37	136,50
America (a)	15	40,646	8	26,658	3	6,349	_	_	18	46,995	8	26,65
Manila			9	27,849		_	3	8,808			12	36,65
TOTALS OF BRITISH AND OF FOREIGN	2,059	2,918,272	396	1,310,774	898	620,086	101	282,916	2,957	3,538,358	500	1,593,69
TOTAL VESSELS TONS	2,455 4,229,046				1,002 903,002			3,457 5,132,018				

⁽a) So described in the original Returns.

No. 12.—Number and Tonnage of Vessels Entered and Cleared at each Port, with Cargoes and in Ballast, during the Year 1903.

			ENTE	ERED.			CLEARED.						
Ports.	With (Cargoes.	In B	ıllast.	To	tal.	With (Cargoes.	In B	llast.	То	tal.	
	Vessels.	Tons.	Vessels.	Tons.	Vessels.	Tons.	Vessels.	Tons.	Vessels.	Tons.	Vessels.	Tons,	
Batticaloa	45	3,941	8	1,111	53	5,052	51	3,593	8	953	59	4,54	
Beruwala	69	5,231	-		69	5,231	14	146	51	4,488	65	4,634	
Colombo	2,117	4,013,020	268	726,266	2,385	4,739,286	1,967	3,923,302	397	777,044	2,364	4,700,34	
Galle	139	259,094	39	87,865	178	346,959	137	270,454	39	70,157	176	340,611	
Jaffna	24	4,370	1	279	25	4,649	30	2,306	40	3,927	70	6,23	
Kankesanturai	51	10,619	_		51	10,619	7	2,527	20	7,878	27	10,400	
Knýts	436	28,373	26	1,341	462	29,714	84	4,140	302	20,250	386	24,39	
Mannar	1	26	9	1,292	10	1,318	12	786	7	1,158	19	1,94	
Pesalai	5	284	16	2,634	21	2,918	18	1,296	17	3,288	35	4,584	
Point Pedro	28	2,822	1	272	29	3,094	29	2,806	. 34	4,702	63	7,500	
Pukulam	8	204	71	5,081	79	5,285	23	1,034	-14	4,111	67	5,14	
Trincomalee	58	28,769	15	235	73	29,004	30	13,355	ಕ	2,614	38	15,98	
Valluvettiturai	14	1,388	-	_	14	1,388	38	2,740	19	2,027	57	4,76	
Other Ports	3	173			3	173	15	561	16	405	31	90	
TOTAL	2,998	4,358,314	454	826,376	3,452	5,184,690	2,455	4,229,046	1,002	903,002	3,457	5,132,04	

No. 13.—Total Value of the Imports and Exports of Merchandise, and of Bullion and Specie, each of the Years 1901, 1902, and 1903.

						Imports		Exports.			
	Years.				Merchandise	Bullion and Specie.	Total.	Merchandise.	Bullion and Specie.	Total.	
1901				$\dots \left\{ egin{array}{ll} \operatorname{Rupees} \\ \mathbf{\pounds} & \dots \end{array} \right.$	104,050,036 6,936,669	8,576,890 571,793	112,626,926 7,508,462	87,251,110 5,816,741	2,658,178 177,212	89,909,288 5,993,953	
1902				$\dots \left\{ egin{array}{ll} \operatorname{Rupees} \\ \pounds & \dots \end{array} \right.$	97,883,264 6,525,551	11,585,002 772,333	109,468,266 7,297,884	98,234,390 6,548,959	1,168,500 77,900	99,402,890 6,626,859	
1903	···			{ Rupees £	100,887,073 6,725,804	15,372,563 1,024,838	116,259,636 7,750,642	102,228,735 6,815,249	6,535,600 435,707	108,764,335 7,250,956	

Note.—Conversions into \pounds sterling have been made at the rate of 1s. 4d, per rupee.

(a) Excluding the value of bunker coal supplied to steamships.



No. 14.—TOTAL VALUE of IMPORTS and EXPORTS (including BULLION and SPECIE) from and to EACH COUNTRY, distinguishing the EXPORTS of DOMESTIC and OTHER PRODUCE, during the Year 1903.

							Exports.	
Cot	NTRIES.	•			Imports.	Produce of Ceylon.	Produce of other Countries.	Total.
United Kingdom				•••	Rupees. 32,890,451	Rupees. 53,875,036	Rupees. 258,982	Rupees. 54,134,018
British Possessions :								
Gibraltar					996	8,129	28	8,157
Malta	••••	•••	•••		3,687	145,097	413	145,510
Cape of Good Hope Natal	•••	•••	•••	•••	150,796 842	83,527 49,650	2,650 2,429	86,177 52,079
British East Africa (neludin	g Zanzil	bar)	•••	4,596	33,529	1,420	31,919
Mauritius	•••	•••	•••	•••	38,275	48,381	9,692	58,078
Aden		•••	•••	•••	9,990	13,326	56	13,382
British India Maldive Islands (dep		of Cevic	 (ar	•••	63,673,033 1,448,317	3,668,800 34,355	7,344,713 40,145	11,013,519 71,500
Straits Settlements			••••		947,165	696,577	78,382	774,959
Hong Kong	• •••	•••	•••	•••	1,259,690	207,602	3,287	210,889
British North Borned Australia:—	•••	•••	•••	•••	116	22	-	22
New South Wales	•••	•••			378,087	2,875,004	505	2,875,509
Victoria	•••	•••	•••	•••	2,830,369	2,653,019	1,929	2,654,948
South Australia Western Australia	• •••	•••	•••		344,727 449,482	618,475 268,081	240 744	618,713 268,825
Tasmania	•••	•••			8,220	38,771	500	39,271
Queensland		•••	•••		22,066	276,914	755	277,669
New Zealand		•••	•••		40,250 1,135	1,385,356	2,125	1,387,481
Dominion of Canada Newfoundland	•••	•••	•••		1,155	2,409,345 69,620	_ 60	2,409,409 69,620
British West Indies	•••	•••	•••		_	6,679	-	6,679
British Guiana	•••	•••	•••	'		195	·	195
Other British Possess	-			nten)	8,797	40,139	10,197	50,330
TOTAL B	atish P	Possessi	ONS]	71,620,136	15,630,593	7,500,273	23,130,866
TOTAL B	итізн Е	EMPIRE	•••	•••	104,510,587	69,505,629	7,759,255	77,261,884
Foreign Countries :								
Russia (in Europe an	l Acial				897,421	6,018,743	1,085	6,019,828
Sweden		•••	•••		250,442	65,380	100	65,480
Norway		•••	•••		39,466	7,638	38	7,670
Denmark		•••	•••	•••	11,998	224,357	7,000	224,357
Germany Holland		•••	•••	•••	2,061,008 488,582	7,069,284 801,699	54,262	7,123,546 301,699
Dutch Possessions		•••	•••	•••	1,791	13,644	9,884	23,528
Belgium		•••	•••	•••	469,883	2,662,663	2,161	2,661,821
France	•••	•••	•••	•••	744,550	1,754,506	4,746	1,759,252
French Possessions : Madagascar				•••		16,614	! _	16.614
New Caledonia		•••		•••			350	350
Cochin-China	• •••	•••				l –	75	73
Portugal Mozambique		•••	•••	•••	8,830	41,931	192	42,125
Spain		•••	•••	•••	26,978	258,148	_ '	258,148
Switzerland		•••	•••	•••	370,763	1,440		1,440
	•••	•••	•••	•••	369,440	688,441	6,387 1,593	694,829 1,164,969
Italy		•••			985,007	1,163,376 1,034		1,164,500
Austria-Hungary		• • • •						29,663
Austria-Hungary Greece Turkey (in Europe as	d Asia)	•••	•••		=	29,040	625	
Austria-Hungary Greece Turkey (in Europe an Egypt	••••	•••	•••		31,521	29,040 212,722	31,388	244,110
Austria-Hungary Greece Turkoy (in Europe an Egypt India (excluding Bri	••••	•••	•••	 	2,340,037	29,040		244,110
Austria-Hungary Greece Turkoy (in Europe au Egypt India (excluding Bri Arabia Persia	ish Foss	•••	•••			29,040 212,722	31,388 3,639 —	244,110 95,804 — 6,618
Austria-Hungary Greece Turkoy (in Europe as Egypt India (excluding Bri Arabia Persia China	ish Foss	•••	•••	 	2,340,037 558 — 207,883	29,040 212,722 91,665 — 6,618 1,886,766	31,388 3,639 — — — 9,060	244,110 95,304 — 6,618 1,895,892
Austria-Hungary Greece Turkoy (in Europe as Egypt India (excluding Bri Arabia Persia China Japan Japan	ish Foss	sessions) 	•••		2,340,037 558 — 207,883 1,583,484	29,040 212,722 91,665 — 6,618 1,886,766 98,296	31,388 3,639 —	244,110 95,304 — 6,618 1,895,832 99,585
Austria-Hungary Greece Turkoy (in Europe as Egypt India (excluding Bri Arabia Persia Unita Japan Siam	ish Foss	sessions)			2,840,037 558 — 207,883 1,583,484 8,030	29,040 212,722 91,665 — 6,618 1,886,766	31,388 3,639 — — — 9,060	244,110 95,304 — 6,618 1,895,892
Austria-Hungary Greece Turkey (in Europe as Egypt India (excluding Bri Arabia Persia China Japan Siam Borneo (excluding B Philippine Islands	ish Foss	sessions)			2,340,037 558 — 207,883 1,583,484	29,040 212,722 91,665 — 6,618 1,886,766 98,296	31,388 3,639 — — 9,060 1,289 — — 400	244,110 95,804 6,618 1,895,832 99,583 — 255 — 8,952
Austria-Hungary Greece Turkoy (in Europe as Egypt India (excluding Bri Arabia Persia China Japan Siam Borneo (excluding B Philippine Islands United States	ish Foss	sessions)	 mec)		2,340,037 558 — 207,883 1,583,484 8,030 115,101 11,077 721,687	29,040 212,722 91,665 — 6,618 1,886,766 98,296 — 255 — 8,552 8,545,632	31,388 3,639 — 9,060 1,289 — — 400 5,346	244,110 95,804 6,618 1,895,832 99,585 255 8,952 8,952
Austria-Hungary Greece Turkoy (in Europe at Egypt India (excluding Bri Arabia Persia Japan Siam Borneo (excluding B Philippine Islands United States South America	ish Foss	sessions) orth Bor	rnec)		2,840,037 558 — 207,883 1,583,484 8,030 115,101 11,077	20,040 212,722 91,665 ———————————————————————————————————	31,388 3,639 — 9,065 1,289 — 400 5,346 48	244,110 95,804 6,618 1,895,832 99,585 — 255 — 8,952 8,559,978
Austria-Hungary Greece Turkey (in Europe as Egypt India (excluding Bri Arabia Persia Japan Japan Borneo (excluding B Philippine Islands United States South America Other Foreign Coun	ritish No	orth Bor	rnec)		2,340,087 558 207,883 1,583,484 8,030 115,101 11,077 721,887 312	20,040 212,722 91,665 — 6,618 1,886,766 98,296 — 255 — 8,552 8,545,632 12,416 185,067	31,388 3,639 — 9,060 1,289 — 400 5,346 48 859	244,110 95,304
Austria-Hungary Greece Turkoy (in Europe at Egypt India (excluding Bri Arabia Persia Japan Japan Borneo (excluding B Philippine Islands United States South America	ritish No	orth Bor	nec)		2,340,087 	20,040 212,722 91,665 — 6,618 1,886,766 98,296 255 — 8,552 8,545,632 8,546,632 1,2416 185,067	31,388 3,639 — 9,06c 1,289 — 400 5,346 48 859 — 193,524	244,116 95,304 6,618 1,895,832 99,585 99,585 8,952 8,952 8,559,975 12,464 185,917
Austria-Hungary Greece Turkey (in Europe as Egypt India (excluding Bri Arabia Persia China Japan Borneo (excluding B Philippine Islands United States South America Other Foreign Coun	ritish No	orth Bor	nec)		2,340,087 558 207,883 1,583,484 8,030 115,101 11,077 721,887 312	20,040 212,722 91,665 — 6,618 1,886,766 98,296 — 255 — 8,552 8,545,632 12,416 185,067	31,388 3,639 — 9,060 1,289 — 400 5,346 48 859	244,110 95,304 — 6,618 1,895,832 99,585

Note.—Conversions into £ sterling have been made at the rate of 1s. 4d. per rupee.

(a) Excluding the value of bunker coal supplied to steamships.

No. 15.—QUANTITIES and VALUE of PRINCIPAL ARTICLES (including BULLION and SPECIE) IMPORTED from VARIOUS COUNTRIES during the Year 1903.

	i	1	H	Ī	1
ARTICLES, AND COUNTRIES WHENCE IMPORTED,	Quantities.	Value.	ARTICLES, AND COUNTRIES WHENCE IMPORTED.	Quantities.	Value.
Ammunition and Explosives: United Kingdom British Possessions Germany Other Foreign Countries	=	Rupees. 161,876 24,944 78,275 4,173	Boots and Shoes: United Kingdom British Possessions Foreign Countries Total	=	Rupces. 144,871 3,009 4,498
Total		269,268	Total		
Apparel (ready-made) : United Kingdom		265,765	Brassware : United Kingdom British India Foreign Countries	Civits. 407 1,005 27	43,349 125,682 3,233
British India Other British Possessions Germany	=	31,175 2,163 61,225 48,939	Total Bricks and Tiles:	1,439	172,264
Other Foreign Countries Total		12,372	United Kingdom British India Foreign Countries	=	18,827 642,964 2,562
Arms (guns, rifles, pistols and revolvers):			Total	_	664,353
United Kingdom British Possessions Foreign Countries	=	40,662 3,610 15,815 60,087	Butter, Frozen or Tinned: United Kingdom British India	Lbs. 13,078 130,091	11,756 90,070
Total		60,087	Australia: Victoria Other Australian States Other British Possessions Foreign Countries	61,222 14,794 2,624 13,750	44,366 11,266 1,615 10,963
Bacon and Hams: United Kingdom Australia Other British Possessions	Cwts. 2,088 82 4	146,627 6,175 451	Total	235,559	170,036
Foreign Countries Total	2,235	4,345 157,598	Casks and Shooks: United Kingdom British India Other British Possessions Foreign Countries	No. 2,793 7,218 1,222 98	31,606 79,580 12,804 1,640
Beer and Ale: In the Wood: United Kingdom Foreign Countries	Gallons. 151,074 3,658	173,832 3,785	Total	11,331	125,630
Total	154,782	177,617	Cement: United Kingdom British Possessions Germany	Cwts. 42,842 1,086 34,062	88,201 2,427 64,532
In the Bottle: United Kingdom British India Germany	Gallons. 42,486 606 44,498	101,235 1,682 93,721	Belgium Other Foreign Countries Total	16,647 7,368 102,005	30,000 16,558 201,718
Other Foreign Countries	11,896	22,752	Coal (including bunker		
Total Total of Buer and Ale	99,486 Gallons. 254,218	219,890 	coal): United Kingdom British India New South Wales Japan	Tons. 246,507 231,300 12,161 26,370	4,955,375 8,508,297 262,050 397,700
ŀ			Total	516,338	9,123,422
Bisouits: United Kingdom British Possessions Gernany Other Foreign Countries Total	Lbs, 440,133 19,628 339,509 9,499	165,694 6,469 107,166 2,209	Coffee, Mixed and Un- mixed: United Kingdom British India Straits Sottlements Austria-Hungary	Lbs. 18,780 2,456,241 56 44,800	6,205 678,855 15 11,625
			Total	2,519,877	696,700
Books, Printed: United Kingdom British India Other British Possessions Foreign Countries		122,646 35,224 534 13,810	Cotton: Raw: United Kingdom British India India, Foreign	Cwts. 360 7,639 5	10,033 221,792 20



No. 15.—QUANTITIES and VALUE of PRINCIPAL ARTICLES (including BULLION and SPECIE) IMPORTED from VARIOUS COUNTRIES during the Year 1903—continued.

ARTICLES, AND COUNTRIES WHENCE IMPORTED.	Quantities.	Value.	Articles, and Countries whence Imported.	Quantities.	Value.
Cotton—cont. Yarn, Twist, and Thread: United Kingdom	_	Rupees.	Fibre, Palmyrah : British India	Cwts. 15,798	Rupees. 159,461
British India Foreign Countries Total		146,581 26,765 332,036	Fire-arms (see under "Arms"),		
Manufactures of (a): United Kingdom British India Straits Settlements Other British Possessions Germany	= = = = = = = = = = = = = = = = = = = =	3,414,373 1,665,350 10,644 518 85,591	Fish: Cured and Salted: United Kingdom British India Other British Possessions India, Foreign Other Foreign Countries	Cwts. 17 189,459 236 6,511 6	469 1,475,669 2,726 52,092 109
Holland Switzerland Italy India, Foreign United States Other Foreign Countries		140,213 68,886 82,216 21,943 82,999 30,699	Maldire: British India Maldive Islands	Civts. 1,636 48,115	1,531,065 44,653 1,385,309
Total	_	5,603,432	Other British Possessions Total	49,881	5,350 1,435,312
Curry Stuffs: Chillies. India, British ,, Foreign Total	Cwts. 72,595 52 72,617	942,897 674 943,071	Flour, Wheat: United Kingdom British India Other British Possessions United States Other Foreign Countries	Cwts. 400 109,821 1,324 1,815 229	3,011 1,230,001 11,694 12,001 2,402
Coriander, Cummin, Fennel, and Mathe Sceds: British India	Cwts. 42,421	451,276	Total	113,589	1,259,109
Hong Kong Foreign Countries Total	42,493	720 616 452,612	Fruit, Preserved: United Kingdom British India Straits Settlements Australia	-	59,548 95,504 1,294 36,362
l'umarind, l'urmerio, and Garlic: British Indin	Civts. 37,040	262,884	Foreign Countries Total		19,260 211,968
Other British Possessions India, Foreign Total	1,884 181 39,105	14,025 751 277,660	Ghee: United Kingdom British India Other British Possessions	Cwts. 6 3,236 5	307 129,443 210
Druggists' Stores: United Kingdom British India Other British Possessions		251,659 16,629 1,254	Foreign Countries Total Glass and Glassware :	3,258	130,569
Germany United States Other Foreign Countries Total	=	18,475 11,016 7,469 301,502	United Kingdom British Possessions Germany Belgium Austria-Hungary	=	101,596 10,705 68,756 41,816 14,309
Earthen and Chinaware:		001 501	Other Foreign Countries Total		9,710
United Kingdom British India Other British Possessions Germany India, Foreign Other Foreign Countries	· =	291,581 43,352 105 46,679 13,438 14,898	Grain and Pulse: Beans and Peas: United Kingdom British India Maldive Islands Straits Settlements	Cwts. 81 57,546 88 5,891	725 388,178 598 33,249
Total	_	410,053	Hong Kong Foreign Countries	56,731 1,882	271,949 10,967
Fancy Goods: United Kingdom British India Other British Possessions Germany Japan Other Foreign Countries		194,940 38,561 2,518 13,554 29,330 29,031	Total Gram: British India Other British Possessions India, Foreign	Cwts. 83,881 783	705,666 423,918 3,991 249
Total		307,929	Total	84,702	428,158

(a) Includes Piece Goods, Muslin, Lace and Net.

No. 15.—QUANTITIES and VALUE of PRINCIPAL ARTICLES (including Bullion and Specie) Imported from Various Countries during the Year 1903—continued.

Articles, and Countries whence			į į	l.	
IMPORTED.	Quantities.	Value.	ARTICLES, AND COUNTRIES WHENCE IMPORTED.	Quantities.	Value.
Grain and Pulse—cont. Paddy: India, British " Foreign	Cuts. 614,467 668	Rupces. 2,080,525 3,940	Iron and Steel—cont. Nails and Rivets: United Kingdom British India Germany	Cwts. 6,543 31 4,002	Rupees. 70,690 414 35,734
Total	615,135	2,081,465	Belgium United States Other Foreign Countries	2,585 1,802 1,448	23,377 16,143 12,205
Rice: United Kingdom British India Straits Settlements Other British Possessions India, Foreign Other Foreign Countries	Cwts. 5,148,582 52,126 493 322,249 1,059	6 33,430,740 352,588 3,115 2,094,623 7,610	Total Jewellery: United Kingdom		158,563
Total		35,888,682	British India Other British Possessions Foreign Countries	=	263,344 1,046 16,118
Gunny Bags: United Kingdom British India Other British Possessions	=	94 162,865 3,121	Total		381,436
China	_	1,260	Lamps: United Kingdom British Possessions Germany Austria-Hungary	=	46,259 7,388 22,636 16,725
Haberdashery: United Kingdom British India Straits Settlements	=	711,475 519,764	Other Foreign Countries Total		1,144 94,152
Straits Settlements Other British Possessions France Germany Austria-Hungary Other Foreign Countries		11,380 4,241 12,769 41,406 20,701 19,403	Lead (see also "Tea Lead"): Pig: United Kingdom Australia:	Civts. 701	4,419
Total		1,341,139	South Australia Other Australian States New Zealand China	25,282 7,711 2,500 1	287,060 76,655 25,000 18
Hardware: United Kingdom British India Other British Possessions	=	935,243 21,771 1,320	Total	36,195	393,152
Germany Austria Hungary United States Other Foreign Countries	<u>-</u>	67,189 22,078 16,486 10,159	Linen Piece Goods: United Kingdom British Possessions Foreign Countries	<u>-</u> .	36,680 3,279 3,227
Total		1,074,196	Total		43,186
Hats and Bonnets: United Kingdom British India Foreign Countries		124,798 17,569 5,864	Live Stock: Goats: British India	No. 55,673	320,133
Total Iron and Steel: Galvanized: United Kingdom		148,231 	Horned Cattle: British India Australian States	No. 21,357 35	474,475 3,440
British Possessions Germany United States of America Other Foreign Countries	4,031 1,308 1,230	36,491 11,692 10,881	Total	21,392	477,915
Total	52,313	582,910	Horses: British India Victoria Queensland Japan	No. 132 270 28 1	22,435 100,400 9,000 300
Hoop, Bar, Rod, and Angle: United Kingdom British India Other British Possessions	Cwts. 33,138 1,911 40	210,408 9,426 42	Total	431	132,135
Sweden Germany Belgium Austria-Hungary	3,969 14,584 23,429 29	31,732 93,227 122,680 261	Sheep: British India Victoria	No. 35,806 12	208,880 200
Total	77,100	467,776	Total	35,318	209,080

No. 15 —QUANTITIES and VALUE of PRINCIPAL ARTICLES (including Bullion and Specie) Imported from various Countries during the Year 1903—continued.

ARTICLES, AND COUNTRIES WHENCE IMPORTED.	Quantities.	Value.	ARTICLES, AND COUNTRIES WHENCE IMPORTED.	Quantities	Value.
Machinery: Tea-preparing: United Kingdom British India Foreign Countries	=	Rupees. 500,395 540 8,378	Milk, Preserved: United Kingdom Straits Settlements Switzerland Other Foreign Countries	= = =	Rupees, 11,911 3,370 220,629 5,076
Total	-	509,313	Total	_	240,986
Oil-expressing: United Kingdom British India Germany Total		35,269 150 2,059 37,478	Oil: Caster: United Kingdom British India Foreign Countries	Cwts. 92 4,562 86	5,976 91,249 1,781 99,006
Sewing Machines: United Kingdom British India Germany Other Foreign Countries Total	- -	29,773 254 8,133 4,608 42,768	Kerosine: British India Russia in Asia United States China	Gallons. 29,251 2,445,155 284,195 4 2,761,605	18,428 856,854 179,042 3
Locomotives (other than Railway Locomotives): United Kingdom	No. 1	8,745	Liquid Fuel: Straits Settlements Borneo, Foreign	Gallon*. 472,172 1,150,008	47,217 115,000
Other Machinery: United Kingdom British Possessions Germany United States Other Foreign Countries	- - - -	468,529 8,575 21,205 68,425 515	Total Onions: United Kingdom British India	1,622,180 Civts. 44 177,606	162,217
Total		567,249	Victoria Foreign Countries	152	758 475
Manures : Castor-seed Poonac (used as Manure) : British India	Cwts. 144,082	485,908	Total Oplum: British India Foreign Countries	Lbs. 21,450	386,112 457
Other Kinds (including Chemical Manures): United Kingdom		217,970	Total	21,500	386,569
British India Other British Possessions Germany Belgium Switzerland India, Foreign Other Foreign Countries	-	644,552 21,921 440,496 31,538 65,004 18,807 7,580	Painters' Colours : United Kingdom British Indin Foreign Countries	Cwts. 7,077 485 416	113,877 13,249 9,815
Total	_	1,447,868	Total	7,978	136,441
Matches: United Kingdom British India Sweden Austria-Hungary Other Foreign Countries	= = = = = = = = = = = = = = = = = = = =	2,052 755 206,304 48,038 3,303	Paper, Printing and Writing (see clso "Stationery"): United Kingdom British India Germany Italy Austria-Hungary Other Foreign Countries	Reams. 51,274 5,211 3,378 18,435 24,623	244,638 8,351 10,668 13,601 29,643 10,030
Total		260,452	Total	107,121	316,931

No 15.—QUANTITIES and VALUE of PRINCIPAL ARTICLES (including BULLION and SPECIE) IMPORTED from VARIOUS COUNTRIES during the Year 1903—continued.

(es during the Year 1903—		
Articles, and Countries whence Imported.	Quantities,	Value.	Articles, and Countries whence Imported.	Quantities.	Value.
Pertumery: United Kingdom British Possessions Germany France Other Foreign Countries	; ; ;	Rupces. 58,628 10,220 31,672 9,929 3,888	Silk Manufactures United Kingdom British India Other British Possessions Germany Holland France		Rupecs. 277,649 99,606 7,496 12,997 65,516 42,196
Total		114,337	China Japan Other Foreign Countries	=	23,254 43,732 4,849
Poonac (other than for Manure) (a): Gingelly:	• •		Total	-	577,295
India: British Foreign	Cwts. 380,700 7,710	1,522,805 30,813	Soap, Common and Toilet: United Kingdom	_	259,099
Total	388,410	1,553,648	British India Straits Settlements Australia :	_	19,211 382
Other: British India Belgium	Ciots. 60	220 5	Victoria Other Australian States Germany Other Foreign Countries	-	100,692 14,634 15,843 13,366
Total	60	225	Total	_	423,227
Potatoes: United Kingdom British India Other British Possessions Gormany France Italy Total	Cvots. 649 38,037 1,991 4,083 7,290 33,614	3,337 190,188 7,660 14,788 35,976 106,659	Spirits: Brandy: United Kingdom British Possessions Germany France Total	Gallons. 1,194 196 707 45,628	18,275 1,069 1,935 336,000 357,279
Railway Materials: Rails and Fish Plates: United Kingdom British India Foreign Countries Total	Cuts. 43,107 176 238 43,521	107,767 1,136 4,069	Gin: United Kingdom British India Germany Holland Other Foreign Countries	Gallons. 7,634 4 10,298 59,387 691 78,014	40,462 36 22,053 186,574 3,005
Sleepers and Keys: United Kingdom British India Belgium Total	- - - -	175,734 136 70 175,940	Whiskey: United Kingdom British Possessions Foreign Countries Total	Gallons. 83,175 46 90 83,311	512,444 331 705 518,480
Other Railway Materials: United Kingdom British India Belgium United States Total		31,207 76 150 12,316 43,749	Stationery (see also "Paper"): United Kingdom British Possessions Foreign Countries Total		152,457 -5,604 13,992 171,953
Total Railway Materials	—	332,661	Stores:		
Seeds, Plants, and Roots: United Kingdom British India Other British Possessions Foreign Countries	= = =	7,784 357,825 3,638 1,026	Government: United Kingdom British India Western Australia Other British Possessions Bolgium United States Other Foreign Countries	- - - - - - - - - - - - - - - - - - -	8,902,586 467,476 63,808 6,389 32,546 41,160 15,910
Total	_	370,273	Total	_	4,529,825
•	1	ا` ا	lt -	ſ	,

⁽a) The so-called cake left after expressing the oil from the gingelly, cocoanut and other seeds.



No. 15.—QUANTITIES and VALUE of PRINCIPAL ARTICLES (including Bullion and Specie) Imported from various Countries during the Year 1903—continued.

Sugar: Candy and Refined: United Kingdom Mauritius British India Other British Possessions Germany Bolgium Austria-Hungary Other Foreign Countries Total Unrefined (exclusive of palm and jaggery): United Kingdom British India Maldive Islands Foreign Countries Total	Cwts. 6,873 1,946 9,878 86,006 649 9,278 1,380 81,865 798 198,673 Cwts. 1 9,695 42 9,738	Rupees. 77,133 20,001 148,180 915,296 9,355 79,584 15,037 647,626 8,847 1,921,059	Textiles, &c.—cont. Other mixed textilex: United Kingdom British India Other British Possessions Germany		Rupect. 32,438 21,303 368 28,714 4,859 87,672
Unrefined (exclusive of palm and jaggery): United Kingdom British India Maldive Islands Foreign Countries	Cwts. 1 1 9,695 42 9,738	16 106,647 3 637	Cigars: United Kingdom British India Other British Possessions Germany Itolland Egypt	59,197 7,520 385 2,394	15,147 1,196
and jaggery): United Kingdom British India Maldive Islands Foreign Countries Total	$ \begin{array}{r} $	106,647 3 637	United Kingdom British India Other British Possessions Gormany Itolland Egypt	59,197 7,520 385 2,394	15,147 1,196
		107,303	Other Foreign Countries Total	2,691 4,925 1,661 81,896	9,733 10,918 16,350 10,580 5,875 250,369
Palm and Jaggery: British India Other British Possessions Total	Cicts. 15,433 16 15,449	77,165 119 77,284	Other Tobacco (including Snuff): United Kingdom British India Other British Possessions United States Other Foreign Countries	Lbs. 169,391 7,944 456 69,224 2,339	157,212 7,500 678 51,744 3,920
Tea : United Kingdom British Possessions Foreign Countries	<i>Lbs.</i> 110 114 20,656	95 103 1,417	Total	249,357	221,054
Total	20,880	1,615	Umbrollas: United Kingdom British India France Other Foreign Countries		347,656 969 21,943 5,031
Tea Chests: United Kingdom	-	449,307	Total		375,599
British India	-	58,008 1 36,070 53,886 935,966 6,069	Watches and Clocks: United Kingdom Brit'sh India Other British Possessions Foreign Countries		56,158 36,287 1,596 18,604
		\$*** \$***	Total	-	112,645
Tea Lead: United Kingdom British India Foreign Countries Total	Ciots. 38,099 211 20 38,330	556,418 3,465 314 560,227	Wines of all kinds: United Kingdom Australia Other British Possessions Gormany	Gallons, 10,724 6,149 191 4,335	89,241 19,362 1,293 18,792
Textiles of mixed materials (see also "Cotton," "Linen," "Silk," and "Woollen Goods").			France	29,856 1,408 7,805 1,768 62,239	153,496 8,256 21,036 12,054 323,530
Piece Goods: United Kingdom British India Other British Possessions Holland India, Foreign Other Foreign Countries	3'ards, 107,178 591,485 2,265 138,550 270,593 16,460	107,918 212,497 4,403 45,831 86,377 12,081	Wood and Timber: Wrought: United Kingdom British Possessions Norway Germany Other Foreign Countries	=	1,974 3,626 34,584 18,224 11,773
Total	1,126,531	469,107	Total		70,181

No. 15.—QUANTITIES and VALUE of PRINCIPAL ARTICLES (including Bullion and Specie) Imported from various Countries during the Year 1903—continued.

ARTICLES, AND COUNTRIES WHENCE IMPORTED.	Quantities.	Value.	ARTICLES, AND COUNTRIES WHENCE IMPORTED.	Quantities.	Value.
Wood and Timber—cent. Unwrought: Teak: British India Straits Settlements Siam	Tons. 9,086 201 44	Rupecs. 949,332 21,600 4,400	Bullion and Specie: Bullion: Silver: British India		Rupecs. 2,300
Total Other Unwrought timber: United Kingdom Straits Settlements Other British Possessions	9,331	975,332 9,388 31,500 8,222	Gold: United Kingdom Australia: Western Australia Victoria Cape Colony Foreign Countries	- - - - -	6,365,185 375,000 2,340,000 150,000 5,310
Total Woollens (including Berlin Wool and Carpets) : United Kingdom British India		2,850 51,960 267,478 138,594	Silver: United Kingdom British India Straits Settlements Mauritius China Total		753,138 5,136,200 224,830 12,000 8,600
Other British Possessions Germany Other Foreign Countries Total		37 73,334 16,327 495,770	TOTAL VALUE OF ALL ARTICLES IMPORTED (INCLUDING BUL- LION AND SPECIE))	Rs. 116,;	

Note.—Conversions into £ sterling have been made at the rate of 1s. 4d. per rupee.

No. 16.—QUANTITIES and VALUE of PRINCIPAL ARTICLES of DOMESTIC PRODUCE EXPORTED to VARIOUS COUNTRIES during the Year 1903.

ARTIGLES, AND COUNTRIES TO WHICH EXPORTED.	Quantities.	Value.	ARTICLES, AND COUNTRIES TO WHICH EXPORTED.	Quantities.	Value.
Areon Nuts: United Kingdom British India Maldive Islands Mauritius Germany India, Foreign Total	Cwtz. 1,071 107,495 3,010 367 149 5,415	Rupees. 11,070 1,075,085 26,383 3,150 1,650 57,321	Cinnamon: Plantation: United Kingdom British Possessions Germany Helland Belgium France Spain Italy Austria-Hungary United States	Cwts. 8,797 599 16,238 2,225 5,853 1,313 4,460 3,164 965 6,024	Rupees. 443,368 30,190 818,143 112,140 194,192 66,175 224,781 159,466 48,636 303,609
Cardamoms: United Kingdom British India Other British Possessions Germany Egypt Japan	Crots. 4,719 2,054 69 783 199 216	572,272 191,165 8,408 76,199 22,367 21,086	Other Foreign Countries Total Wild: British India	869 48,502 Cwts. 12	43,821
Other Foreign Countries Total	8,160	15,922	Cocon: United Kingdom Straits Settlements Australia New Zealand Dominion of Canada Other British Possessions Germany	Cwts. 45,721 3,992 550 357 597 3 4,040	1,739,226 151,356 20,946 13,580 22,709 130 153,681
Cinohona Bark: United Kingdom British India Foreign Countries Total	139,700 56 32,099	9,779 4 2,247	Germany Belgium France Spain United States Other Foreign Countries	1,040 911 1,263 367 1,082 215	153,681 34,655 48,045 13,961 41,159 8,197

No. 16.—QUANTITIES and VALUE of PRINCIPAL ARTICLES of DOMESTIC PRODUCE EXPORTED to VARIOUS COUNTRIES during the Year 1903—continued.

ARTICLES, AND COUNTRIES TO WHICH EXPORTED.	Quantities,	Value,	ARTICLES, AND COUNTRIES TO WHICH EXPORTED.	Quantities.	Value.
Coconnuts: United Kingdom British Possessions Germany Belgium Egypt Other Foreign Countries	No. 9,087,480 238,222 1,469,295 599,405 2,057,714 172,473	Rupecs. 438,169 9,297 67,184 31,198 95,369 8,418	Cotton: Kapok: (a) United Kingdom British India Foreign Countries	Lbs. 47,214 84,534 19,926	Rupees. 13,564 6,858 6,039 26,461
Cocoanut, Desiccated: United Kingdom Australia New Zealand Other British Possessions Germany Holland Belgium France Austria-Hungary United States Other Foreign Countries Total Coffee: Plantation:	Cwts. 108,738 6,856 2,577 859 14,502 2,975 4,993 2,639 1,250 17,168 1,593 164,150 Cwts.	2,061,204 149,018 52,965 18,422 266,557 55,298 86,017 25,408 22,770 330,438 35,502	Fibre: Coir (cocoanut fibre): United Kingdom Australia Other British Possessions Germany Holland Belgium United States Other Foreign Countries Total Kitul (a species of palmfibre): United Kingdom British India Belgium	Cicta. 63,168 5,099 3,467 20,655 25,167 8,057 910 132,189 Cicta. 2,928 28 3	379,008 18,591 20,802 123,930 15,816 151,002 48,342 5,610 793,134
United Kingdom Australia New Zealand Other British Possessions Other Foreign Countries	7,701 402 180 325 176	440,189 22,978 10,289 18,577 10,060	Total Palmyrah (a species of palm- fibre): United Kingdom	2,959 Cuts. 2,223 164	128,265 35,276 3,174
Liberian and Arabian: United Kingdom British Possessions Total	Civia, 79 110	1,659 4,658 6,317	British Possessions Germany Belgium Other Foreign Countries Total	5,171 2,437 582 10,577	82,728 31,913 7,583 163,674
Coir: Rope (made from coir): United Kingdom Straits Settlements Other British Possessions Foreign Countries	Cwts. 108 20,144 260 255	1,080 201,440 2,600 2,550	Horns: Deer, Sambur, So.: United Kingdom British Possessions Belgium Total	Cwts, 1,106 205 16 1,327	62,869 5,153 368 -68,390
Yarn: United Kingdom Australia Other British Possessions Germany Belgium France Italy United States Other Foreign Countries	20,767 Ciwts. 61,535 6,933 1,972 12,222 1,794 898 2,595 1,055 1,000	207,670 646,117 72,797 20,706 128,646 18,837 9,429 27,248 11,078 10,499	Oil: Citrosella: United Kingdon	0zz. 5,744,746 472,898 163,200 1,269,792 9,110,461 498,880	200,533 19,478 8,367 50,500 392,352 20,948 692,178
Total Copperah (Cocoanut Puli): United Kingdom British India Russia in Europe Denmark Germany Holland Belgium France Italy Austria-Hungary Japan	90,034 Cicts. 5,486 993 211,059 19,998 274,925 4,000 56,241 94,278 35,987 28,998 50	945,357 69,908 8,698 2,005,660 192,825 2,843,737 3,9702 647,737 1,076,343 356,832 289,578 500	Cocoanut: United Kingdom Natal British India Straits Sottlements Other British Possessions Sweden Germany Holland Belgium Prance Italy Austria-Hungary United States Other Foreign Countries	Cicts. 423,681 1,101 27,457 11,399 11,399 2,222 23,654 3,161 16,128 15,784 8,428 47,006 105,809 1,034	6,791,654 17,649 440,135 182,726 12,119 35,619 379,173 50,671 258,531 253,018 135,101 753,607 1,696,118 16,575

⁽a) The so-called cotton down enveloping the seeds of the silk cotton-tree.

C 7

21405-1

No. 16.—QUANTITIES and VALUE of PRINCIPAL ARTICLES of DOMESTIC PRODUCE EXPORTED to VARIOUS COUNTRIES during the Year 1903—continued.

		1	1	1	*
ARTICLES, AND COUNTRIES TO WHICH EXPORTED.	Quantities.	Value.	ARTICLES, AND COUNTRIES TO WHICH EXPORTED.	Quantities.	Value.
Plumbago: United Kingdom British India	Cwts. 115,704 803	Rupees. 1,446,300 10,037	Tea: United Kingdom Malta British East Africa (in-	Lbs. 97,267,487 371,530	Rupees. 37,934,320 144,897 29,394
Australia Russia in Europe Germany Holland	3,089 4,158 77,735 955	38,613 51,975 971,688 11,937	cluding Zanzibar). Cape of Good Hope Natal	75,367 159,118 67,726	62,056 26,413
Belgium France Japan	36,203 1,867 3,715	452,537 23,337 46,438	Other British Possessions in Africa. Mauritius	84,375 79,339	32,906 30,942
United States Other Foreign Countries	237,143 733 482,105	2,964,287 9,170 6,026,319	British India Straits Settlements Hong Kong Australia:	470,112 241,987 504,129	183,343 94,375 196,611
Poonac of all kinds : (c) United Kingdom	Crots.		New South Wales Victoria South Australia	7,049,311 6,312,031 1,475,557	2,749,232 2,461,692 575,467
British Possessions Germany Belgium	2,005 25 155,214 142,532	9,012 225 799,736 654,364	Western Australia Tasmania Queensland New Zealand	645,086 88,404 647,101 3,333,296	251,583 34,478 252,370 1,299,985
France Total	6,103 305,879	36,483 1,499,820	Dominion of Canada Newfoundland Other British Possessions Russia in Asia	6,062,849 178,000 63,521 3,668,102	2,364,511 69.420 24,772 1,430,560
Rubber: Raw: United Kingdom British Possessions	_	205 5,717	,, in Europe Sweden Denmark	6,484,337 60,826 26,556 598,462	2,528,891 28,722 10,357 233,400
Foreign Countries Total		2,960 8,882	Belgium France Madagascar	167,549 441,527 42,598	65,344 172,196 16,614
Manufactured: United Kingdom Foreign Countries	Cwts. 363 26	75,218 9,566	Mozambique Austria-Hungary Turkey Egypt China	101,360 79,433 47,601 125,506 4,775,270	39,530 30,979 18,565 48,947 1,862,355
Total Shells:	389	84,784	Other Foreign Countries in Asia. United States South America	408,580 6,926,010 28,759	159,346 2,701,144 11,216
Chank: British India	No. 1,156,153	46,246	Other Foreign Countries Total	149,227,236	26,679 58,198,622
Tortoise: United Kingdom British Possessions	Lbs. 945 152	12,598 195	Tobacco: Unmanufactured:	Lbs.	(b)
Total	1,097	12,793	British India	4,151,994	894,682
Other: United Kingdom British Possessions Foreign Countries	Ciots. 1,906 3,732 1,986,	18,696 26,982 6,684	Cigars: Straits Settlements	Lbs. 112	30
Total	7,624	52,362	Other manufactured: Cape of Good Hope	Lbs. 160	100
Skins, Dressed: United Kingdom British India Other British Possessions Egypt Other Foreign Countries	Cwts. 2,749 6,691 39 974 78	140,134 241,525 3,030 44,343 5,240	Wood and Timber, of all sorts: United Kingdom British India Other British Possessions	·	66,117 97,548 564
Total	10,581	434,272	Germany Belgium Other Countries	=	35,085 15,700 13,068
Spirits, Arrack : British India Straits Settlements India, Foreign	Gallons. 70,499 115 2,005	126,041 373 3,550	Total		228,082
Total	72,619	129,964	TOTAL VALUE OF ALL ARTICLES OF DOMESTIC PRODUCE EXPORTED	Rs. 100	,871,556 ,724,771
			<u> </u>	<u> </u>	!·

Note.—Conversions into £ sterling have been made at the rate of 1s. 4d, per rupee.

(a) Of the total quantity of Ceylon tea exported, 8,236,768 lbs. were green, the remainder being black tea.

(b) Sie in original.

(c) The so-called cake left after expressing the oil from cocoa-nut pulp or gingelly seeds.

THIS VOLUME IS TIGHTLY BOUND

No. 17.--RATES and AMOUNT OF CUSTOMS DUTIES LEVIED on PRINCIPAL DUTIABLE ARTICLES IMPORTED, and on all DUTIABLE ARTICLES EXPORTED, during the Year 1903.

PRINCIPAL	Duti.	ABLE .	Arti	CLES.		RATES OF DUTY LEVIED DURING THE YEAR 1903.	AMOUNT RECEIVED.
I	MPORT	Duti	es.			Rs. cts.	Rupees.
Arms and Ammu						Guns, fowling pieces and rifles, single-barrelled, 5 Rs. each; double-barrelled, 10 Rs. each. Gunpowder, fine, 25 cents per lb.; coarse, for blasting, 8 cents per lb. Pistols, single-barrelled, each, 2 Rs., 25 cents; double-barrelled and Revolvers, 4 Rs., 50 cents each. Shot, 75 cents per cwt. Dynamite, detonators and percussion caps, 20 per cent ad val.	84,478
Beer, Ale, Porter, Liquors Cotton Manufacti	and al ares :	l other	. Ma	$$ p_e	r gallon	In wood, 13 cents; in bottle, 17 cents	35,776
Piece Goods: Grey Shirting Grey Domes Sheetings, Other Thread, Yarn, a Grey Mule T	tics, Teaclor and Tw wist, N	Long ths ist: os. 30-	Clot 	nets hs, (ad val. " " "	On an assessed value of 55 cents per lb., 4 per cent. On an assessed value of 45 cents per lb., 4 per cent. 4 per cent. On an assessed value of 45 cents per lb., 4 per cent. On an assessed value of 90 cents per lb., grey	245,786
Turkey Red		 			"	weight, 4 per cent. On an assessed value of 55 cents per lh., grey weight, 4 per cent. Chillies, 1 R.; Coriander Seed, 60 cents; Cummin Seed, 1 R. 15 cents; Fennel Seed,	
Curry Stuffs				;	per cwt.	75 cents; Garlie and Turmeric. 65 cents; Mathe Seed. 55 cents; Tamarind, 25 cents;	
Earthenware and Fish:	China	ware			ad val.	other, 5½ per cent. ad val. 5½ per cent.	22,673
Cured and Salt Maldive Grain and Pulse:	•••				per cwt.	0 50 1 00	} 148,002
Paddy Barley (solely t	 for bre	 wing)	•••		"	0 33 0 33 0 50	3,079,421
Other Haberdashery Hardware					ad val.	5½ per cent 5½ ,,	73,426 58,717
Oil, Kerosine Spirits of all kind Sugar:	 Is and (Cordial	 s, per	-	gallon gallon	Brandy, Gin, Whiskey, Rum, Liqueurs. and Cordials, 6 Rs., and in proportion for any greater or less strength, but not to be less than 5 Rs. per liquid gallon; Other, 7 Rs.	709,390
Candy and refit Unrefined Palm and Jagg	•••			; 	per cwt. "	3 00 1 75 0 75	621,361
Tobacco: Unmanufactur Manufactured Cigars and Snu	ed				per lb.	0 25 0 40 1 50	216,512
Wines			•••	per	gallon	Sparkling. in bottle, 2 No. 50 cents; Claret and Still Hock, in bottle, 1 R. 25 cents; other, in bottle, 1 R. 50 cents; Claret and Still Hock, in wood, and Ginger, in wood or bottle,	62,932
Woollen manufac	tures	•••	•••		ad val.	50 cents; other, in wood, 1 R.	27,594
						A MOUNT OF DUTY RECEIVED ON $\{\mathcal{E}(a) \dots \mathcal{E}(a) \}$	7,478,146 498,543
	XPORT	Duti	ES.			 	
Cinchona Bark Cocoa Coffee Tea:	 		 	-	cwt. ,,	0 05 0 10 0 10	140,022
For medical ai ,, increasing in foreig Chanks, alive and	const n land	s	n }	per 1	" 00 lbs. · 1,000	10 cents, with an additional duty of 30 cents to 2 00 June 1st, 1905, then 20 cents.	446,111 2.312
Horns: Deer and Samt Spirits. Arrack Plumbago (Roya Elephants (Roya	lty)	···. ,	• • •	proof pe	r cwt, gallon er cwt, r head	14 00 1 25 0 25 200 00	15,667 66,276 121,087 1,600
		,		-	Тота	AMOUNT OF DUTY RECEIVED ON $\{\mathcal{L}(a) \dots \mathcal{L}(a)	793,075 52,872

⁽a) Conversions into £ sterling have been made at the rate of 1s. 4d. per rupee.

(b) Except cut horns, which are prohibited from exportation for two years from 1st September, 1904.

(c) No elephants can be shipped for export without the production of a permit for their removal from the District in which they were captured.

(d) Liquid fuel, the product of petroleum, with a flashing point not under 150 deg. Fah., Abel's close test, Free. 2140a—1

No. 18.—Amounts Deposited in and Withdrawn from the Government and Post Office Savings Banks in each of the Years 1901, 1902, and 1903, with the Number of Banks, Depositors, and Amount standing to Credit of Depositors at the end of each of those Years.

					N		Amount.								
DESCRIPTION OF SAVINGS BAY	ΝK.	YEARS. S.		Number of Savings Banks.	Number of Depositors at End of Year.	Deposited.	Withdrawn.	Standing to credit of Depositorsatend of Year, includ- ing Accrued Interest.							
	١	1901		1	27,694	Rupees. (a) 1,576,655	Rupees. 1,608,482	Rupees. 3,976,660							
Government .	{	{	{	{	{	{	{	{	1902		1	29,846	(a) 1,688,751	1,491,868	4,173,543
	l	1903		1	30,840	(a) 1,690,649	1,554,364	4,309,827							
	ſ	1901		147	54,426	(b) 786,261	769,925	1,322,613							
Post Office .	}	1902	•••	150	57,007	(b) 927,311	811,720	1,454,858							
	l	1903	•••	149	58,121	(b) 7,948,665	840,889	1,605,042							

⁽a) Including interest.

No. 19.—Number of Post Offices and Estimated Number of Letters, Post Cards, Books Newspapers, &c., and Parcels, Dealt with in each of the Years 1901, 1902, and 1903.

Delivery.	YEARS		LETTERS. POST CARI		BOOK PACKETS, NEWSPAPERS, &C.	PARCELS.
[1901		No. 8,490,718	No. 1,474,070	No. 2,632,476	No. 261,785
Internal	1902		8,216,640	1,455,948	3,547,908	291,370
į.	1903		9,797,868	1,937,520	3,618,756	279,332
ſ	1901		5,919,324	651,016	2,176,602	93,074
External (from and to places abroad).	1902		6,130,998	879,282	2,916,864	104,482
	1903		4,502,574	782,514	2,445,714	112,973
ſ	1901		14,410,042	2,125,086	4,809,078	354,859
Тотац	1902		14,347,638	2,335,230	6,464,772	395,852
Į	1903		14,300,442	2,720,034	6,064,470	392,305

Note.-There were 326 Post Offices in Ceylon in 1901, 336 in 1902, and 343 in 1903.

No. 20.—Number of Money Order Offices, and Amount of Money Orders Issued and Paid, in each of the Years 1901, 1902, and 1903.

				Number of	AMOUNT OF MONEY ORDERS.				
	YEA	YEARS. MONEY ORDER OFFICES. Issued.				Paid.			
_					Rupees.	Rupees.			
1901				148	3,503,733	588,179			
1902		•••	•••	150	3,769,889	591,064			
1903			•••	150	3,968,223	653,654			

⁽b) Excluding interest.

No. 21.—Number of Telegraph Offices, Number of Telegrams Dealt with, and Length of Telegraph and Telephone Line and Wire, in each of the Years 1901, 1902, and 1903.

					Length of						
	Years.		Number of Telegraph Offices,	NUMBER OF TELEGRAMS DEALT WITH.	TELEC	RAPII.	Telephone.				
					Line.	Wire.	Line.	Wire.			
					Miles.	Miles,	Miles.	Miles.			
1	901		80	571,791	1,446	2,491	38	205			
1	902	•••	85	580,407	t.519	2.721	38	319			
1	903	•••	91	628,247	1,544	2,814	41	366			

Note .-- The particulars are exclusive of submarine cable lines.

No. 22.—STATISTICS of GOVERNMENT RAILWAYS for each of the Years 1901, 1902, and 1903.

	1901.	1902.	1903.
GOVERNMENT RAILWAYS. Length of Line open on 31st December	297 <u>i</u>	3684	3913
Number of Passengers conveyed (Excluding Season-ticket No. ; holders).	5,503,228	5,549,338	5,991,127
Number of Season-ticket holders	29,155 520,547 1,332,109	29,848 518,757 1,414,340	33,483 548,539 1,524,206
RECEIPTS :	2,793,848 274,835 4,772,547 96,901	2,813,080 284,126 4,785,574 92,726	3,037,032 269,055 4,942,083 90,444
Total Receipts "	7,938,131	7,975,506	8,338,614
Working Expenses ,,	4,736,701	4,907,101	4,603,440
Receipts per train mile	5:96 8:56 57,970,083	5·64 3·47 63,436,712	5·47 3·02 66,847,026

Note.—The gauge of the Government lines is 5 ft. 6 in., with the exception of two extensions having a gauge of 2 ft. 6 in. only. There are no private Railways in Ceylon.

No. 23.—ACREAGE and PRODUCTION of PRINCIPAL CROPS in each of the Years 1901, 1902, and 1903 (so far as can be stated).

YEARS.	Cinchona.	CINNAMON.	COCOA.	COCOA- NUTS.	Con	PPEE.	PADDY.	OTHER GRAIN.	TEA.		TOBACCO.	
	Acres.	Acres.	Acres.	Acres.	Acres.	Cwts.	Acres.	Acres.	Acres.	Lbs.	Acres.	
1901	421	37,731	23,934	846,458	5,062	9,722	670,433	120,079	387,000	145,299,018	13,453	
1902	1,281	38,889	32,628	853,186	3,757	11,436	700,714	104,494,	386,000	148,991,241	13,071	
1903	1,259	41,790	33,725	880,409	4,875	9,862	711,870	123,306	406,224	151,120,009	14.327	

Note.—Cotton is grown in the Colony, but no details of production are available.

S2 CEYLON.

No. 24.—NUMBER of each KIND of LIVE STOCK in each of the Years 1901, 1902, and 1903.

YEARS.	Horses.	Horned Cattle.	Goats.	SHEEP.	Pigs.
٠	No.	No.	No.	No.	No.
1901	 3,954	1,476,747	151,091	91,316	87,962
1902	 3,628	1,347,827	147,385	86,639	91,815
1903	 7,101	1,421,533	149,543	89,604	91,514
1					

No. 25.—Average Prices of various Articles of Consumption in the Western Province of Ceylon in each of the Years 1901, 1902, and 1903.

	AR	TICLES.		ľ						1									
					1901.					1902			1903.						
					Rs.	cts.		Rs.	ets.	Rs.	cts.		Rs.	cts.	Rs.	cts.		Rs.	cts
Beer (count	ry bre	wed) (a)	per Gallon		2 R:	3, 25	cts.			2 R	s. 25	cts.			2 R	s. 25	cts.	
Bread, Who	aten			per Lb.	0	14	to	0	25	0	14	to	0	25	0	11	to	0	20
Butter : Fresh				,,	1	50	,,	1	871	1	50	11	1	871	1	50	11	1	87
Salt	•••	•••		"	1	50	,,	1	62	1	50	"	1	62	1	00	••	1	50
Cheese	•••	•••		,,	1	00	,.	1	25	1	00	32	ì	25	1	0ŭ	"	1	25
Coffee		•••		"	1	00	,,	1	25	1	00	"	1	25	1	00	,,	1	25
Flour, Who	aten	•••		,,	0	10	;;	0	50	0	10	,,	0	50	0	10	,,	0	35
Rice	•••	•-•		per Bushel	4	00	"	5	00	4	00	"	5	00	4	00	11	5	00
Salt		•••		per Lb.	0	$03\frac{1}{2}$	11	0	06	0	03;	,,	0	06	0	031	11	0	06
Spirits : Arrack		•••	•••	per Gallon	4	50 n	nd u	pwa	rds.	4	48 a	nd u	pwai	ds.	4	48 a	nd u	pwa	rds.
Sugar	•••	•••		per Lb.	0	16	to	U	25	0	16	to	0	25	0	16	to	0	25
Tea	'	•••	•••	,,	0	25	71	0	75	0	25	"	0	75	0	25	,,	0	75
Tobacco, m	anufa	ctured		,,	1	$12\frac{1}{2}$,,	l	50	1	121	**	l	50	1	121	,,	1	50
Wheat		•••		per Bushel	4	00	**	S	00	1 4	00	,,	s	00	1	00	٠,	5	00

⁽a) Prices in the Colombo District of the Western Province only.

No. 26.—Average Rates of Wages Paid for Different Kinds of Labour in the Western Province of Ceylon in each of the Years 1901, 1902, and 1903.

Dusanyan	DESCRIPTION OF LABOUR.			RATES OF WAGES IN THE WESTERN PROVINCE.														
DESCRIPTI	0.5 0.	r DABOUR.		1901.		1902.			1903.									
			R	. et	8,	Rs.	cts.		Rs.	cts.		Rr.	ctr.	Rs.	cts.		Rs.	cts.
Dradial		Per Day Per Annum		30) to	0	44	-	0	30	to	0	44	0	80	to	0	-##
riciiai	•••	Per Annum	\$c	00	,,	144	00	Į	80	00	•1	144	00	80	00	,,	144	.00
Domostis		Per Day	0	15	٠,,	0	50	- 1	0	15	11	0	50	0	15	,,	1	00
Domestic	•••	$\left\{egin{aligned} & Per \ Day \ & Per \ Annum \end{aligned} ight.$	60	00	,,	300	00		60	00	1*	300	00	60	00	,,	300	00
m 1		(Per Day	0	50	٠.,	1	00		Q	50	,,	1	00	1	00	,,	2	00
Trades	•••	{ Per Day Per Annum	60	-, 00	۰,,	360	00		180	00	"	240	00	180	00	,,	180	00

No. 27.—Abstract of Meteorological Observations taken at Colombo (40 feet above sea-level) in each of the Years 1902 and 1903.

				TEMPERA	TURE OF TH	E AIR IN TH	e Shade.				
Монт	Монтия. 1902			1902.	1902.				RAINFALL.		
			Absolute Maximum.	Absolute Minimum,	Mean.	Absolute Maximum.	Absolute Minimum.	Mean.	1902.	1903.	
January			Deg. Fah. 91.8	Deg. Fah. 65.2	Deg. Fah. 78.5	Deg. Fah. 92.8	Deg. Fah. 73.0	Deg. Fah. 80·7	Inches, 1.95	Inches. 4·16	
February		•••	92.6	69.8	80.4	93.9	68.5	81:3	4.57	3.95	
March	•••	•••	93·4	72.2	82.4	94.0	72.8	83.8	6.85	2.53	
April		•••	93.2	72.8	83.4	93.0	72.8	83.2	10.01	7.62	
May		•••	90.2	72.8	82.7	92.2	69.6	80.4	11.89,	20.76	
June	•••	•••	91.7	73.0	82.8	89.2	70.8	81.8	9.84	5.42	
July		•••	88.2	74.5	80.6	89.4	73:3	81.2	4.63	5.02	
August	•••		89•2	75·0	82.0	90.5	71.6	81.2	2.78	7.54	
September	•••		90.0	72.0	80.9	89-2	72.5	81.0	8.18	8.06	
October			90.7	72.7	79:3	89.6	72.8	80.5	31.47	11:17	
November			90.7	71.5	79-9	90.7	70:5	81.0	20-10	0.94	
December	•••	•••	89.4	71.6	79.5	90.0	70-2	79.0	6:43	2.20	
For TH	ie Yea	R	93-4	65.2	81.0	94.0	68.5	81.3	118:70	79:39	

MAURITIUS.

[Seychelles was created a separate Colony by an Order-in-Council dated August 10th, 1903. The particulars for Seychelles are excluded from the figures given for Mauritius in all Tables. For Seychelles, see p. 103.]

No. 1.—AREA, and POPULATION of EACH SEX, distinguishing INDIAN and GENERAL POPULATION according to the CENSUS taken in each of the Years 1891 and 1901, and as estimated on 31st December, 1903.

ÅREA.	YEARS.	Indian Population.			Population. a)	TOTAL (excluding the Military Population).				
		Males.	Females.	Males,	Females.	Males.	Females.	Total.		
Square miles. 705	1891 (Census) 1901 (.,) 1903 (Estimated)	147,499 143,100 144,538	108,421 115,986 118,232	58,539 56,452 56,946	56,129 55,485 54,928	206,038 199,552 201,484	164,550 171,471 173,160	370,558 371,023 374,644		

Note.—The particulars in the Table are exclusive of the area (24 sq. miles) and population (5,119 in 1903) of Rodrigues and other Dependencies of Mauritius (a) The ordinary population of the Colony, exclusive of Indians.

No. 2.—Number of BIRTHS, DEATHS, and MARRIAGES in each of the Years 1901, 1902 and 1903.

Sections of Posulation.	YEARS.	Births. (a)	DEATHS. (a)	Marriages,
[1901	3,815	4,605	627
General (b)	1902	3,719	4,127	665
Į.	1903	3,844	4,330	568
ſ	1901	9,095	10,366	608
Indian	1902	9,776	8,589	575
Ł	1903	9,767	10,704	529
(1901	12,910	14,971	1,235
TOTAL	1902	13,495	12,716	1,240
· · · · · · · · · · · · · · · · · · ·	1903	18,611	15,034	1,092

(a) Exclusive of still-births.(b) The ordinary population of the Colony, exclusive of Indians.

No. 3.-STATISTICS of IMMIGRATION and EMIGRATION for the Years 1902 and 1903.

No. No. No. 1902 8,676 6,239 1903 5,587 5,780			Y EARS.	,		Immigrants.	EMIGRANTS.
	1					No.	No.
1903 5,587 5,780	1902	 	•••			 8,676	6,239
	1903	 		•••	•••	 5,587	5,780

No. 4.—Number of Government and Grant-in-Aip Schools and of Teachers employed therein, Average Number of Scholars on the Rolls, and in Average Attendance, in each of the Years 1901, 1902, and 1903.

·			Average Number of Scholars.							
DESCRIPTION OF SCHOOLS.	Number of Schools.	Number of Teachers,	(N THE ROLLS	3.	In Average				
		(a)	Males.	Females.	TOTAL.	ATTENDANCE.				
	1901.									
Government Schools Schools assisted by Grants-in-Aid	75 97	153 197	6,489 5,958	2,863 3,710	9,352 9,668	5,584 6,374				
			1	902.						
Government Schools Schools assisted by Grants-in-aid	72 87	143 189	Cannot	be given {	9,322 9,736	5,611 6,384				
			1	903.						
Government Schools Schools assisted by Grants-in-aid	68 87	135 167	} Cannot	be given {	7,853 8,906	5,313 6,275				

⁽a) Exclusive of monitors and monitresses.

No. 5.—Number of Persons Apprehended or Summoned, Convicted, and Acquitted in each of the Years 1901, 1902, and 1903.

Number of Person	S APPRE	HENDED OR SU	MMONED			$\dots \left\{ ^{1901}_{1902} \atop 1903 \right.$	20,400 20,257 21,492
			Number o	F PERSONS CO.	SVICTED.		NUMBER OF
	Years.	For Prædial Larceny.	For other Offences against Property.	For Offences against the Person.	For other Offences,	Total.	Peksons Acquitted of Discharged.
ĺ	1901	255	1,506	651	18,465	15,877	4,468
In Inferior Courts	1902	316	1,493	668	15,216	15,693	4,191
Į.	1903	283	1,382	741	14,269	16,675	4,670
ſ	1901	_	7	12	2	21	(a) 22
In the Supreme Court	1902	_	17	32	_	49	(b) 34
L	1903	-	68	43	-4	115	(b) 64

⁽a) Including 5 persons found insane.
(b) " 6 " "

No. 6.—Total Gross Amount of the Public Revenue and Expenditure during the six months ended 30th June, 1901, and during each of the Years ended 30th June, 1902, and 1903.

•	1901.	1902,	1903.
	Six Months ended 30th June.	Years ended	l 30th June.
REVENUE (a) $\begin{Bmatrix} Rx. \\ \pounds \end{Bmatrix}$	468,330 312,220	914,075 609,383	922,160 614,778
 EXPENDITURE (b) $\begin{cases} Rx. \\ \pounds \end{cases}$	456,030 304,020	904,307 602,871	957,518 628,345

Note.—The term Rx. = tens of rupees. Conversions into £ sterling have been made at the rate of 1s. 4d. per rupee.

(a) Exclusive of loans raised.

(b) Inclusive of sums paid into the sinking funds for redemption of debt.

No. 7.—Gross Amount of the various Branches of Public Revenue and Expenditure during the year ended 30th June, 1903.

BRANCHES OF REVENUE.	Gross Amount.	BRANCHES OF EXPENDITURE.	* Gross Amount.
Customs:	Rx.		Rx.
Import Duties	248,383	Governor and Legislature	9,662
Export Duties	49,675	Colonial Secretary's Department	6,066
Warehouse Rent	3,818	Receiver General's Department	13,636
watehouse items) ",010	Auditor General's Department	5,868
Harbour Duce:	}	Surveyor General's Department	6,321
7321	3,086	Customs Department	26,090
** * · · ·	2,547	Port and Marine Department	24,630
Anchorage and Other Dues	14,537	Registrar General, Registration and	
	135,591	Mortgage Department	7,674
Excise Duty on Rum	287	Post Office and Telegraph Department	15,960
ransfer, Registration, and Mortgage Fees	30,276	Judicial Departments	48,581
Stamp Duties	13,891	1 1 1 1 1 1 1 1 1 1	14,364
Stamp Duties	10001	1 333	52,720
l'axes :		Medical and Health Dept. (including)	•
	5,530	Quarantino)	80,515
*	1,820	1 n.v	69,312
	338	1	12,735
Tobacco Plantations	333		12,360
· · · · · · · · · · · · · · · · · · ·		1 "	2,189
licenses;	55,513	1	188,318
Shops		1	18,516
Other	9,125		55,714
and Sales	42	l'ensions and Charitable Allowances	
'ostal receipts	12.488	Plague Services	19,722
Celegraph receipts	2,327	I nave was	
fines and Forfeitures	3,375	Public Works:	
fees of Court or Office	8,313	Recurrent	52,045
Education—College Fees	2,747	Extraordinary	10,072
Iospital and Asylum Charges	2,186	Mare-aux-Vacoas Water Supply	5,088
Burial Fees	1,771	Drainage Works	1,954
Hare-aux-Vacoas Water Supply	1,209	Storekeeper General	3,429
nterest, Commission, &c	51,870	Contribution towards Military Expendi-	46,686
tailways Receipts	237,750	ture	
		1 5 5	
Voods and Forests :	43	Dependencies:	. 100
Rents	2,823	Rodrigues	4,136
Shooting Leases	463	Oil Islands	1,317
Other	3,406	Charge on account of Public Debt	83,694
Mircellancous	13,940	Interest and Exchange	20,991
i		Miscellaneous	37,093
	444.544	1	A
Rx.	922,160	Rx.	957,518
TOTAL	411 550	TOTAL }	600 045
1.5	614,773	(£)	638,345
		1	
loan raised (a) £	200,000	Loans repaid from Sinking Funds £	2,200

Note.—The term Rx. = tens of rupees. Conversions into £ sterling have been made at the rate of 1s. 4d. per rupee.

(a) For purposes of this loan, see note (b) to the next Table.

No. S.—Total Amount of the Public Debt outstanding on the 30th June, in each of the Years 1901, 1902, and 1903. with the various Rates of Interest payable thereon.

Purpose for which Incurred.	RATE OF	Amount of Public Debt Outstanding on 30th June,					
PORPOSE FOR WHICH INCORRED.	Interest.	1901.	1902.	1903.			
Railways	410/0	£ 43,993	£ 42,193	£ 40,693			
" and Water-Supply	4%	542,691	539,791	539,091			
Planters' Loan, 1903 (b)	4°,0	_	_	200,000			
Public Works, &c. (a)	3012	600,000	600,000	600,000			
TOTAL	_	1,186,684	1,181,984	1,379,784			

House of Commons Parliamentary Papers Online. Copyright (c) 2006 ProQuest Information and Learning Company. All rights reserved.

Note.—The Sinking Fund amounted to £95,777 on 30th June of the year 1903. In addition, Securities to the value of £70,706 were held in trust on behalf of the Government of Mauritius on account of the 3% Loan,

(a) This loan was raised to meet the wants and necessities created by the hurricane of 1892, and to provide funds for certain public works.

(b) The Colonial Government state that the Planters' Loan was raised in 1903 to assist planters in financial difficulties caused by reduction of the sugar crop in 1901-02, and also by the disease on draught animals which had increased the cost of cultivation and manufacture of Sugar."

MAURITIUS. 87

No. 9.—Statement of the Revenue, Expenditure, and Debt of the Municipal Corporation of Port Louis in each of the Years 1901, 1902, and 1903.

	YEAR	8.	Revenue.	Expenditure.	DEBT. (a)
1901 1902 1903			 Rx. 47,409 44,283 42,235	Rx. 44,819 47,288 45,135	£ 127,600 and Rx. 25,345 £ 126,400 and Rx. 23,236 £ 125,000 and Rx. 24,106

Note.—The term Rx. = tens of rupees. The rupee = 1s. 4d.
(a) Excluding interest.

No. 10.—Number and Tonnage of British and Foreign Vessels Entered and Cleared in each of the Years 1901, 1902, and 1903.

-:							ENTI	ERED.			CLEARED.						
		Yr.	ARS.		Bur	risii.	Fon	agn.	То	ΓAL.	Виг	risii.	Fou	ugn.	To	TAL.	
					Vessels.	Tons.											
-	1901				211	289,206	81	112,200	292	401,406	203	285,401	79	112,188	282	397,592	
	1902	•••	•••		189	277,169	76	100,815	265	378,014	192	279,707	75	100,327	267	380,031	
	1903	•••	•••	•••	184	277,383	68	114,154	252	391,537	185	278,961	68	114,281	253	388,212	

Nate,—The above figures include entries and clearances from and to the Dependencies of Mauritius, for particulars of which see Table No. 12.

No. 11.—Number and Tonnage of Sailing and Steam Vessels of Each Nation Entered and Cleared during the Year 1903.

					ENT	ered.		GLEARED.							
NATIO O Ves			SAIL	ING.	STI	AM.	To	ral.	SAII	ING.	STE	AM.	Ton	AL.	
			Vessels.	Tons.	Vessels.	Tons.	Vessels.	Tons.	Vessels.	Tons.	Vessels.	Топн,	Vessels.	Tons.	
British		•••	68	30,696	116	246,687	181	277,383	70	31,396	115	212,565	185	278,961	
Norwegian	•••	•••	5	2,080	1	1,066	6	3,146	5	2,080	1	1,066	6	3,146	
Danish	•••	••• ,	1	385	-	_	1	385	1	385	_	_	1	385	
German	•••	•••	_	- ,	9	15,058	9	15,058	_	_	9	15 058	9	15,058	
French	•••	•••	3	3,510~	45	90,187	48	93,697	3	3,510	46	91,177	49	94,687	
Italiau		•••	4	1,868	_	_	4	1,868	3	1,005	-	_	3	1,005	
Тота	VI.	•••	81	38,539	171	352,998	252	391,537	82	38,376	171	349,866	253	388,242	
						l		1			<u> </u>				

Note.—The above figures include entries and clearances from and to the Dependencies of Mauritius, for particulars of which see Table No. 12.

MAURITIUS. 88

No. 12.—NUMBER and TONNAGE of BRITISH and FOREIGN VESSELS ENTERED and CLEARED FROM and TO EACH COUNTRY, with CARGOES and in BALLAST, during the Year 1903.

		WITH C	Argoes.		<u> </u>	In Ba	LLAST.		WITH (CARGOES .	and in B	allijst.
COUNTRIES FROM AND TO WHICH ENTERED AND CLEARED.	BRI	risii.	For	EIGN.	Bri	risit.	For	EIGN.	Bri	risii.	For	EIGN,
GLEARED,	Vessels.	Tons.	Vessels.	Tons.	Vessels.	Tons.	Vessels.	Tons.	Vessels.	Tons.	Vessels.	Tons.
						ENT	ERED.					
United Kingdom	31	72,977	3	6,813	_	_	_	_	31	72,977	3	6,843
British Possessions: Cape Colony Natal Mombassa Aden Soychelles (a)	12 2 - 1 9 31	26,521 1,917 		2,386 75 =	_ 	14,036 — —	5 - -	1,220 4,315 — —	18 2 - 1 9 31	40,557 1,917 1,169 1,807 5,839	5 3 1 —	1,220 6,701 75 —
Dépendencies of Mauritus. Continental India Singapore Hong Kong Australia	- 9 - 44 - 9 - 9	5,839 88,814 7,863 13,181	2 - 1	1,209 	1111	1111	= =		- Q	85,814 7,863 13,184	- - 4 1	1,209 4,559 729
Foreign Countries: Germany Dutch Possessions Belgium France Madagascar Réunion Portuguese Posses-	- 4 3 -10 2 1	3,123 6,896 7,330 3,403 2,565	1 1 33 8 5	1,714 337 64,960 4,602 8,831				1,691 8,659 2,084	- 4 3 - 10 4 6	3,123 6,896 7,330 4,929 10,749	1 - 33 4 9	1,714 337 64,900 6,293 17,490 2,084
sions in Africa. United States South America	2 4	836 8,421	=	=	=	=	=	_	2 4	836 8,421	=	=
Vessel returned in distress (b).	1	972				-	_	_	1	972	_	_
TOTALS OF BRITISH AND OF FOREIGN	171	253,637	55	96,185	13	23,746	13	17,969	184	277,383	ซีซี	114,154
TOTAL { Vessels Tons		3 49, 8	:26 :22			41,3	26 715			391 _, 1	852 537	
	Ē		+ 			CLEA	RED.		,			
United Kingdom	6	13,297	1	1,691	-	-		-	6	13,297	1	1,691
British Possessions; Cape Colony Natal Seychelles (a) Dependencies of Mauritius.	12 10 10 32	16,468 23,691 2,059 5,963	=	3,159	1 2 2	148 5,423	_, =		13 12 10 32	16,616 29,114 2,059 5,963	6 1 -	3,159 88 —
Continental India Singapore Hong Kong Australia Barbados	51 1 -8	102,425 972 	-8 -4 -1	17,063 4,559 1,707	26 - 4 3	64,370 - 4,924 1,327	-3 -2 -	3,694 	77	166,795 972 — 13,097 1,327	11 -4 3 -	20,757 4,559 4,164
Poreign Countries : Dutch Possessions France Madagascar Réunion Cape Verde Islands Guann United States South America	-3 -2 -1 -	1,631 3,475 5,120 1,692		46,855 19,786 — —	1 - 5 - 2 - 2	2,504 3,465 — 2,488 4,546	- 2 6 - - 1		- 4 - 8 - 2 2 2 1 2	4,035 6,940 5,120 2,488 1,592 4,546	- 24 2 15 - - 1	46,355 2,190 29,621 — — 1,797
TOTALS OF BRITISH AND OF FOREIGN	139	184,766	53	94,290	46	89,195	15	19,991	185	273,961		114,281
Toral Vessels		279,0.	02 56			109,1	86			388,2	53 42	

Note.—Port Louis is the only port of entry or clearance within the Colony.

(a) Scychelles was created a separate Colony by an Order-in-Council, dated August 10th, 1903.

(b) Vessels in distress are charged pilotage and other harbour dues.

No. 13.—TOTAL VALUE of the Imports and Exports of Merchandise, and of Bullion and Specie, in each of the Years 1901, 1902, and 1903.

			IMPORTS. (a)		Exports. (a)					
YEAR	s.	Morchandisc.	Bullion and Specie.	Total.	Merchandise.	Bullion and Specie.	Total.			
•••	Rupees	31,570,296 2,104,687	45,499 3.033	31,61 <i>5</i> ,795 2.107.720	28,182,917 1.878.861	1,133,138	29,316,055 1,954,404			
•••	Rupees	29,735,308	1,108,213	31,143,521	32,147,870	4,211,260	36,389,130			
•••	Rupees	36,444,711	3,113,895	39,558,606	34,581,883	1,492,527	2,425,942 36,074,410 2,404,961			
	•••	{ £ Rupees } £ { Rupees }	$\begin{array}{c c} & & & & & & & \\ & & & & & & & \\ & & & & & & \\ & & & & & & \\ & & & & & & \\ & & & & \\ & & & & & \\ & & & & \\ & & & & \\ & & & & & \\ & & & & \\ & & & & \\ & & & & \\ & & & & \\ & & & & \\ & & & & \\ & & & & \\ & & & & \\ & & & & \\ & & & & \\ & & & & \\ & & & & \\ & & & & \\ & & & \\ & & & & \\ & & & & \\ & & & & \\ & & & & \\ & & & & \\ & & & & \\ & & & & \\ & & \\ & & & \\ & & & \\ & & & \\ & & & \\ & & & \\ & & & \\ & & & \\ & &$	YEARS. Morchandisc. Bullion and Specie.	YEARS. Morchandisc. Bullion and Specie. Total. { Rupees } 31,570,296 45,499 31,615,795 31,615,795 31,615,795 31,615,795 31,615,795 31,17,720 31,143,521 31	Years. Morchandisc. Bullion and Specie. Total. Merchandisc. { Rupees \$\infty\$ 2,104,687 \$\infty\$ 3,033 \$\infty\$ 2,107,720 \$\infty\$ 1,878,861 \$\infty\$ \$\infty\$ \$\infty\$ 1,982,354 \$\infty\$ 93,881 \$\infty\$ 2,076,235 \$\infty\$ 2,143,191 \$\infty\$ Rupees \$\infty\$ 36,444,711 \$\infty\$ 3,113,895 \$\infty\$ 39,558,606 \$\infty\$ 34,581,883	YEARS. Morchandisc. Bullion and Specie. Total. Merchandisc. Bullion and Specie. Rupees 31,570,296 45,499 31,615,795 28,182,917 1,133,138 £ 2,104,687 3,033 2,107,720 1,578,861 75,543 {Rupees 29,735,308 1,108,213 31,143,521 32,147,870 4,241,260 £ 1,982,354 93,881 2,076,235 2,143,191 282,751 {Rupees 36,444,711 3,113,895 39,558,606 34,581,883 1,492,527			

Note.-Conversions into £ sterling have been made at the rate of 1s. 4d. per rupce.

No. 14.—TOTAL VALUE of IMPORTS and EXPORTS (including Bullion and SPECIE) from and to EACH COUNTRY, distinguishing the EXPORTS of DOMESTIC and OTHER PRODUCE, during the Year 1903.

								Exports.	
	Count	ries.				Імгокта.	Produce of Mauritius. (a)	Produce of other Countries.	Total.
Inited Kingdom	***	•••	•••	•••	•••	Rupees. 10,106,342	Rupees. 4,247,527	Rupees. 190,934	Rupes. 4,348,861
iritish Possession	: :				Ì				
Cape of Good H	ope.	•••	•••	•••		110,491	3,785,658	96,035	3,881,093
Natal	•••	•••	•••	•••		3,786	299,146	40,358	339,504
Zanzibar	•••	•••	•••	•••		2,157	_	-	_
Seychelles (b)	•••	•••	•••	•••]	202,507	55,768	151,650	207,418
Dependencies of	Maurit	ius (c)	•••	•••]	489,999	45,839	415,146	160,983
Aden	•••	•••	•••	•••		74,472	8,503	-	8,50
India	***	***	•••	•••		16,747,513	23,078,784	1,074,620	24,153,40
Ceylon	***	•••	•••	•••]	66,283	23,445	254,991	278,430
Straits Settleme	::iå	•••	•••	•••]	211,593	23,796	18,014	41,810
Hong Kong	•••	•••	••	•••		8,089	865,288	17,791	883,079
Australasia	***	•••	•••	***		967,962	961,351	378	961,729
Canada	•••	•••	•••	•••		29,274	_	-	
Newfoundland	•••	•••	•••	•••		2,005	-	-	-
Jamaica	•••	•••	,	•••		66		-	
Total	Britis	n Poss	ES8101	is		18,916,207	29,146,978	2,068,983	31,215,96
TOTAL	BRITIS	н Емр	IRE	•••		29,022,549	83,891,904	2,169,917	35,564,822

⁽a) The value of the exports of articles, the produce and manufacture of the Colony, is exclusive of shipping charges amounting to Rs. 2,123,669 in 1903.
(b) Seychelles was created a separate Colony by an Order in Council, dated August 10th, 1903.
(c) For the Imports from and Exports to the carious Dependencies, see Table No. 15, p. 91.

⁽a) Including Imports from and Exports to the Dependencies of Mauritius.

9ò

No. 14.—TOTAL VALUE of IMPORTS and EXPORTS (including Bullion and Specie) from and to EACH COUNTRY, distinguishing the EXPORTS of DOMESTIC and OTHER PRODUCE, during the Year 1903—continued.

MAURITIUS.

									Exports.	
		Coun	tries.				Imports.	Produce of Mauritius.	Produce of other Countries.	Total. (a)
Foreign Cou	ntries	;				-	Rupees.	Rupees.	Rupees.	Rupees.
Russia	•••	•••	•••	•••	•••	•••	220,744	_	- 1	****
Sweden	•••	•••	•••	•••	•••	•••	6,138	-	1 - i	
Norway	•••		,	•••	•••	•••	636	_	i - i	
Denmark	•••	•••	•••	•••	•••	•••	35,076	****	!	-
Germany	•••	•••		•••	•••		1,550,817		<u> </u>	and a
Holland		••6	•••	•••	•••	•••	136,802	_	<u> </u>	
Duich Pos	testion	8:							1	
Sandalw	ood Is	land	•••	•••	•••	•••	111,577	1,161	27,527	28,688
Java	•••	•••	•••	•••	,	•••	18,139		-	_
Belgium	•••	•••	•••	•••		•••	2,327,559		_	_
France	•••	•••	•••		•••	•••	2,912,320	243,776	92,950	336,726
French Pos	eresurio:	ns:							:	
Algeria	•••	•••	•••	•••		•••	2,797	***	-	
Madagas	car (i	ncludi	ng Glo	ricuse	Island)	560,685	200	33,510	33,710
Réunion		•••	•••	•••	,	•••	225,187	61,596	10,115	71,711
Pondich	rry	•••	•••			•••	89,793	-	3,112	3,142
Cochin-C	hina	•••	•••		•••	•••	50,692	6,906	_	6,996
Portugal	•••		•••			•••	15,730	·	_	-
Spain	•••	•••		•••		•••	119,503	-	: -	
Switzerlan	d	•••	•••	•••	***	•••	37,179	****	· 	_
Italy			•••	•••	•••	•••	10,474	66	15	81
Austria-III	ingary	•••	•••	•••	•••	***	13,827			
Turkey			•••	•••	•••		13	-		·
Egypt	•••	•••	***	•••	•••		12	P	·	
Ārabia	•••	***	•••	•••	•••	•••	2,042		-	-
China		•••	***	•••	,,,		235,635		-	
Japan		•••	•••		***	•••	56,808	-		,
United Sta		•••	•••	•••	•••	}	614,944		_	_
Philippine			•••	•••	•••		376	-		
Chili			•••	•••	•••	***	106,100	_	_	
Brazil					•••		39,006		_	-
Argentine				•••			769,553	-	_ 1	
To	TAL I	oneic	n Coi	UNTHI	않		10,273,264	313,705	167,259	100,031
laggage and	l Pos	tal P	arcels	(Cour	tries	not }	262,793		28,624	28,621
		 -			(Ru	реев	89,558,606	33,708,610	2,965,860	25,074,410
		Tot	AL .	••	· { £		2,637,240	2,247,241	157,720	2,404,961

Note.—Conversions into £ sterling have been made at the rate of 1s. 4d. per rupee.

(a) The value of the exports of articles, the produce and manufacture of the Colony, is exclusive of shipping charges amounting to Rs. 2,123,669 in 1903.

MAURITIUS. 91

No. 15 .- TOTAL VALUE of IMPORTS from and of EXPORTS to the DEPENDENCIES of MAURITIUS during the Year 1903.

D	KPEND	KNCIES.				IMPORTS. (FROM DEPENDENCIES.)	Exports. (To Dependencies.) (a)
Rodrigues		••				Rupecs. 110,201	Rupees, 237,443
Agalega	•••	•••	•••	•••	•••	121,650	59,241
Coetivy	•••	•••	•••	•••	•••	7,076	12,670
Diego Garcia	•••	•••	•••	•••	•••	76,168	55,523
Eagle Island	***	•••	•••	•••		9,198	7,194
Peros Banhos	•••	***	***	•••	•••	32,225	21,770
St. Brandon	•••	•••	***	•••	•••	33,929	8,686
St. Juan de Nova		•••	•••	***	•••	17,714	9,583
Six Islands	•••	•••	•••	•••	•••	20,104	15,237
Solomon Islands	•••	•••	•••	***	•••	29,731	12,961
Tromlin Island	***	***	***	,.,	•••	-	203
	OTAL.			{ Ru)CCM	489,999	448,813
T	•••	•••	E		32,667	29,558	

Note.-Conversions into £ sterling have been made at the rate of 1s, 4d, per rupee.

No. 16.—QUANTITIES and VALUE of PRINCIPAL ARTICLES (including BULLION and SPECIE) IMPORTED from VARIOUS COUNTRIES during the Year 1903.

Articles, And Countries where Imported,	Quantities.	Value.	ARTICLES, AND COUNTRIES WHENCE IMPORTED.	E .	Quantities.	Value.
Ammonia, Sulphate of: United Kingdom	Kilos. 3,983,785	Rupees, 897,383	Bacon and Hams; United Kingdom, British Possessions Foreign Countries		Ailor. 32,302 3,119 360	Itupees. 43,723 4,181 461
Apotheoaries' Wares: United Kingdom British Possessions France Other Foreign Countries	= =	55,485 4,727 110,155 6,840	Total Bags, Empty	•••	35,781	48,365
Total ltodrigues		176,707 4	Gunny; India		2,562,908	693,992
Apparel, Wearing : United Kingdom	<u> </u>	33,033	Straw: Madagascar		338,100	50,356
India Other British Possessions France Pondicherry China Other Foreign Countries	=	24,575 238 44,482 10,769 10,122 5,427	Beef, Salted: United Kingdom Zanzibar United States		A710s. 66,935 1,350 216,798	38,360 1,064 128,854
Total	-	128,646	Total		285,083	168,278

The kilo = 2.2046 lbs.

Note.—The totals shown for each article are exclusive of Imports from the Dependencies of Mauritius, the Imports (if any) from such Dependencies being shown separately.

⁽a) Exclusive of the value of sugar (domestic produce) exported from Mauritius to the above Dependencies, amounting to Rs. 17,172.

No. 16.—QUANTITIES and VALUE of PRINCIPAL ARTICLES (including Bullion and Specie) Imported from various Countries during the Year 1903—continued.

Articles, and Countries whence Imported.	Quantities.	Value.	ARTICLES, AND COUNTRIES WHENCE IMPORTED.	Quantities.	Value.
Beer and Ale: United Kingdom Foreign Countries	Litres. 659,733 17,349	Rupees. 164,403 6,701	Copper Sheets and Nails: United Kingdom France	Kilos. 15,631 178	Rupces. 14,990 247
Total	677,082	171,104	Total	15,809	15,237
Boots and Shoes: United Kingdom India Straits Settlements France Other Foreign Countries Total	Pairs. 7,005 68,250 212 24,479 2,230	41,159 52,177 177 40,862 5,444 139,819	Cotton Manufactures: Plain: United Kingdom India Foreign Countries Total	Metres. 3,605,043 463,873 27,339 4,096,255	447,446 76,664 7,941 532,051
Bran: India Australia Argentine Republic Total	Kilos. 1,939,655 23,492 131,411 2,094,558	345,541 1,261 11,515 358,317	Coloured: United Kingdom India Straits Settlements Germany Belgium France Pondicherry	Metres. 4,220,103 339,633 3 51,400 23,519 166,955 134,961	606,174 49,303 1 28,793 14,276 57,538 20,189
Brassware (including brass ornaments): United Kingdom India Foreign Countries	<u>-</u>	2,324 12,533 5,411	Other Foreign Countries Total	29,100	7,707
Total		20,268	Earthen and Chinaware: United Kingdom British Possessions France	l .	10,206 1,340 33,385
Butter: United Kingdom India Australia Denmark Other Foreign Countries	Kilos. 114 1,017 16,421 12,298 6,207	166 1,869 30,109 32,892 11,004	France Other Foreign Countries Total		10,054 54,985
Total	36,057	76,040	Dried or Salted: United Kingdom India Cape Colony Other British Possessions	Kilos. 38,490 202,340 154,106 13,182	19,956 51,948 101,373 5,194
Coal: United Kingdom India Australia	8,410,448	1,723,753 338,608 233,896 8,234	Madagascar United States Other Foreign Countries Total	199,188 16,409 7,861 631,576	66,209 7,140 2,140 253,960
Foreign Countries Total	56,009,402	2,304,491	Dependencies	120,000	109,500
Coffee: Aden India Ceylon Other British Possessions Java	Kilos. 91,377 68,754 65,034 38,117 36,595	47,081 29,099 20,828 8,652 18,138	Pickled: United Kingdom Canada Other British Possessions Foreign Countries	Xilos. 151,911 114,390 4,536 11,537	29,575 26,119 1,010 2,305
Brazil Other Foreign Countries	75,515 21,298	39,006 10,847	Tctal St. Brandon	282,374	59,009 12,345
Confectionery: United Kingdom British Possessions Foreign Countries Total	= = =	57,477 1,862 9,351 68,690	Flour, Wheat: United Kingdom India Australia Argentine Republic Other Foreign Countries	Kilos, 1,118 7,083,556 46,890 114,730 49,300	406 921,409 10,140 26,069 9,360
Rodrigues		48	Total	7,295,594	967,384

The kilo = 2 2046 lbs.; the litre = 1 76077 pints; the metre = 39 37 inches.

Note.—The totals shown for each article are exclusive of Imports from the Dependencies of Mauritius, the Imports (if any) from such Dependencies being shown separately.

ARTICLES, AND COUNTRIES WHENCE IMPORTED.	Quantities,	Value.	Articles, and Countries whence Imported.	Quantities.	Value.
Ghee : India	<i>Kilos.</i> 147,053	Rupers. 131,262	Hardware and Cutlery: United Kingdom British Possessions Germany	_	Rupecs. 887,914 5,900 118,663
Glass and Glassware: United Kingdom British Possessions Germany France Other Foreign Countries	- - - -	18,406 4,351 9,690 37,673 7,049	Germany Belgium France Other Foreign Countries Total		20,444 114,177 8,729 1,155,827
Total		77,169	Iron:		
Grain and Pulse: Dholl: India	Kilos. 4,581,421	505,360	Bars: United Kingdom Belgium Total	Kilos. 1,219,651 17,590	138,112 1,788 139,895
		·	20		200,000
Gram: India	Kilos. 3,632,201	333,447	Nails: United Kingdom India Foreign Countries	Kilos. 112,925 4,766 15,746	31,667 1,032 4,192
Oats : India	Kilos. 2,848,674	264,029	Total	133,437	36,891
Australia Argentine Republic Total	1,494 140,976	172 8,252	Shect:	Kilos.	
Total	2,991,144	272,453	United Kingdom	311,601	52,977
Beans, Peas, and Lentils: United Kingdom India Foreign Countries	Kilos. 7,112 1,678,723 54,737	1,502 181,354 8,638	Wrought: United Kingdom Foreign Countries	Kilos. 499,473 1,249	84,512 392
Total	1,740,572	191,494	Total	500,722	84,904
Rodrigues	8,994	2,162	Yamallanı		
Rice: India Straits Settlements Cochin-China	Kilos. 63,174,125 300,000 337,500	6,973,888 25,415 50,692	Jewellery: United Kingdom British Possessions France Other Foreign Countries	=	6,837 7,518 26,934 4,610
Madagascar China	3,500 206,536	858 30,646	Total		45,899
Total	64,021,661	7,081,499			
Wheat: Cape Colony India Total	Kilos, 18,000 183,815	3,977 20,050 24,027	Lard: United Kingdom India Australia France China United States	Kilos. 1,204 52,050 4,844 86,188 189,372 19,040	779 34,150 3,923 69,942 72,514 16,292
			Total	352,698	197,600
Haberdashery: United Kingdom India Other British Possessions Germany Holland France Switzerland Other Foreign Countries		197,415 32,891 825 30,703 14,987 250,953 17,524 11,889 3,308	Leather, Wrought (see also "Boots and Shoes"): United Kingdom Australia Other British Possessions France Other Foreign Countries		12,686 10,662 1,851 48,407 1,555
Total		560,495	Total	_	75,161

The kilo $=2\cdot2016$ lbs.

Note.—The totals shown for each article are exclusive of Imports from the Dependencies of Mauritius, the Imports (if any) from such Dependencies being shown separately.

No. 16.—QUANTITIES and VALUE of PRINCIPAL ARTICLES (including BULLION and SPECIE) IMPORTED from VARIOUS COUNTRIES during the Year 1903—continued.

Phosphate and Super phosphate of: United Kingdom 314,000 25,007 United Kingdom 314,000 25,007 United Kingdom 9,924 11,675 11,946 11,945 11	ARTICLES, AND COUNTRIES WHENCE IMPORTED.	Quantities.	Value.	ARTICLES, AND COUNTRIES WHENCE IMPORTED.	Quantities.	Value.
United Kingdom		Kilos.	Rupees.	United Kingdom	854	700
Live Stock:	United Kingdom	314,000	25,907	United States	14,585	11,946 4.186
Modegascar April	Live Stock:			Total	30,103	28,509
Rodrigues	Madagascar	4,078		Meat, Fresh Frozen :		
	Total	4,083	416,967			286,208
India	Rodrigues	70	2,410			
Algeria	India Australia	410 681	212,840			21,071
Total	Algeria	1	707	Militory Stores		
Six Islands				United Kingdom	=	
Mules						
Argentine Republic				Total		1,312,314
Argentine Republic			1.209			
Total	Argentine Republic		336,694			5,199
Machinery and Mill Work (except Automobiles, 3/2). Total	Total	774	337,903	India France	=	49
Work (azcept Automobiles, λρ.): United Kingdom	Machinery and Mill					900
Section Sect	Work (except Automo-			Total		108,825
Relgium	United Kingdom Germany	_	170,595 5.702	Oil:		
Total	Belgium	_	5,703	(T.) (156,944
Automobiles, Road Engines, Locomodires, Trucks, &c. United Kingdom	Total			•		
Locamedices, France Cornary Cocca-nut Litres.	•		·	Total	545,136	157,163
Germany	Locomotives, Trucks, &c.					-
Belgium	Germany	_	1,270,984	India	15	
Manure : Guano : Kilos. 36,365 India Mustard : Kilos. S41,569 283,343 France 10 2 15,733 India	Belgium	-	2,257,371	'		
Manure : Guawo : Kilos. 36,365 India Mustard : Kilos. \$41,569 283,343 France 10 2 280,000 15,733 India]		
Guano : Kilos. 888,005 36,365 India Mustard : Kilos. 841,569 283,348 France 10 2 280,000 15,733 India	Total		5,018,457	Dependencies	14,411	284,947
Total 1,168,015 52,100 Dependencies 1,025,978 18,149 Other surts (a): United Kingdom 22,58,620 India 25,5400 3,583 Australia 71,729 11,129 Argentine Republic 638,632 42,390 Other Foreign Countries 25,706 4,328 Other Foreign Countries 1,068,015 Total 12,032 120,404 United States 10,555 174,975 Total 22,517 395,379 Total 22,517 395,379 Pistachio: Kilos. Kilos. Pistachio: Kilos. India 399,887 150,032 Argentine Republic 638,632 42,390 Pondicherry 62,032 22,348 Other Foreign Countries 25,706 4,328 China 23,375 7,776	Seychelles France	888,005 10	2	T. 32.		283,848
Dependencies 1,025,978 18,149 Russia 12,032 220,404	m			D. C. I	774	
Other svrts (a): Kilos. Total	į			Russia	12,032	220,404 174 975
Other sorts (a): Kilos. 2,255,620 293,528 India 204,667 19,557 Pistackie: Kilos. Ceylon 25,400 3,583 Pistackie: Kilos. Australia 71,729 11,129 India 399,887 150,032 Argentine Republic 638,632 42,390 Pondicherry 62,032 22,348 Other Foreign Countries 25,706 4,328 China 23,375 7,776	pondono>	1,020,010	10,110	m.,		
	United Kingdom India Ceylon Australia Argentine Republic	2,258,620 204,667 25,400 71,729 638,632	19,557 3,583 11,129 42,390	Pistachio: India Pondicherry	Kilos. 399,887 62,032	150,032 22,348
	<u> </u>					<u>_</u>
				,	, ,	

The kilo = 2.2046 lbs.; the hectolitre (100 litres) = 22 gallons.

Note.—The totals shown for each article are exclusive of Imports from the Dependencies of Mauritius, the Imports (if any) from such Dependencies being shown separately

(a) As given in the original trade returns, but see also "Ammonia," "Lime." "Potash," and "Soda."

MAURITIUS. 9

No. 16.—QUANTITIES and VALUE of PRINCIPAL ARTICLES (including BULLION and SPECIE) IMPORTED from VARIOUS COUNTRIES during the Year 1903—continued.

ARTICLES, AND COUNTRIES WHENCE IMPORTED.	Quantities.	Value.	ARTICLES, AND COUNTRIES WHENCE IMPORTED.	Quantities.	Value.
Oil—cont. All other Oil: United Kingdom India France United States Other Foreign Countries		Hupees. 47,896 65,394 55,621 94,372 6,803	Soap: United Kingdom British Possessions Foreign Countries Total	Kilos. 1,052,245 1,020 11,891	Rupees. 291,049 381 3,892 295,322
Total Peros Banhos	_	270,086	Soda, Nitrate of : Chili	Kilos. 732,866	106,100
Painters' and Dyers' Colours and Materials: United Kingdom India Foreign Countries Total	= -	69,975 1,468 3,583 75,026	Spirits: Brandy: United Kingdom Australia France Spain Total	Litres. 890 90 37,026 1 38,007	1,028 115 75,332 4 76,479
Perfumery: United Kingdom British Possessions France Other Foreign Countries Total	=	10,109 3,931 65,835 2,099 81,974	Whiskey: United Kingdom France	Litres. 34,586 9	60,032
Pockets, Empty (bags): India	No. 555,000	90,255	Stationery: United Kingdom British Possessions France Other Foreign Countries	<u>-</u> -	77,899 3,022 42,002 10,687
Potash: Nitrate of: India	Kilos, 1,240,567	265,423	Total Sugar:		133,610
Sulphate of : United Kingdom	Kilos. 141,280	26,851	Hav: India Germany Total	Xilos. 304 75 379	107 9
Potatoes: British Possessions France Réunion China	Kilos. 128,468 257,373 212,193 9,876	12,277 24,882 28,247 768	Refined: United Kingdom Germany Total	Kilos, 160 77 237	40 22 62
Provisions, Preserved (see also "Beef" and "Meat"): United Kingdom. British Possessions France	——————————————————————————————————————	48,166 2,096 36,975 12,399	Candy: United Kingdom India China Total	Kilos. 155 754 521 1,430	113 278 142 533
Other Foreign Countries Total Dependencies		11,559 19,814 118,950 1,209	Sulphur: United Kingdom France Total	Kilos. 74,918 731,336 806,254	10,189 193,395 203,584
Salt: United Kingdom Aden India	Xilos. 316,862 2,216,000 75	16,883 23,938 6	Tea: United Kingdom Caylon Other British Possessions China	Kilos. 540 40,315 2,988 9,021	786 35,043 2,883 5,301
Total	2,532,937	40,827	Total	52,864	44,013

The kilo = 2.2046 lbs.; the litre = 1.76077 pints.

Note.—The totals shown for each article are exclusive of Imports from the Dependencies of Mauritius, the Imports (if any) from such Dependencies being shown separately.

No. 16.—QUANTITIES and VALUE of PRINCIPAL ARTICLES (including BULLION and SPECIE) IMPORTED from VARIOUS COUNTRIES during the Year 1903—continued.

ARTICLES, AND COUNTRIES WHENCE IMPORTED	Quantities.	Value.	Articles, and Countries whence Imported.	Quantities.	Value.
Tobacco: Unmanufactured: India Seychelles	Kilos. 39,148 12 202	Rupces, 26,898 14 90	Wood and Timber—cont. Shooks: United Kingdom India	Bundles. 37,930 8,531	Rupees. 129,721 17,547
Total	39,362	27,002	Total	46,461	147,268
Rodrigues	29,092	14,423			
Cigars: United Kingdom India	Kilos. 215 6,098	1,164 12,281	Shingles: India Straits Settlements Total	76,600 1,028,000 1,104,600	1,951 28,509 30,460
Hong Kong United States Other Foreign Countries	1,288 414	7 10,435 2,101	Timber: United Kingdom	Cubic Metres.	1,273
Total	8,017	25,988	India Australia Other British Possessions Foreign Countries	402 525 25 43	68,164 34,491 549 1,832
Other Manufactured: United Kingdom British Possessions Réunion	Kilos. 162 397 54,342	759 231 185,358	Total	1,001	106,309
United States Other Foreign Countries	82,845 976	131,688 1,835	Dependencies		
Total	138,722	319,871	Woollen Manufactures of all Mads (a): United Kingdom		82,734
Wine: Claret (in wood): Australia France	Hectolitres. 16 14,419	401 505,239	British Possessions Germany Franco Other Foreign Countries	=======================================	5,024 10,951 52,346 8,184
Spain	1,704	49,088	Total	_	105,205
Total	16,139	554,728	Bullion and Specie: Bullion: Silver: India	Kilos. 160	13,787
United Kingdom British Possessions France Spain Other Foreign Countries	1111	118 4,271 120,220 19,307 4,671	Specie : Gold : United Kingdom	_	70,000
Total	_	148,587	Silver :		
Wood and Timber: Boards and Planks: United Kingdom	Cubic Metres.	94,337	India France		3,030,000 108
Australia Straits Settlements Other British Possessions	1,000 2,361 2	59,704 97,394 320	Total	-	5,030,108
Foreign Countries Total	35	1,087 252,842	TOTAL VALUE OF ALL ARTICLES IMPORTED (INCLUDING BULLION AND SPECIE)	Rupees 39,	•

The kilo = 2·2046 lbs.; the hectolitre (100 litres) = 22 gallons; the cubic metre = 1·308 cubic yards.

Note.—The totals shown for each article are exclusive of Imports from the Dependencies of Mauritius, the Imports (if any) from such Dependencies being shown separately.

(a) Including goods made of wool mixed with other materials.

(b) Conversions into £ sterling have been made at the rate of 1s. 4d. per rupee.

No. 17.—QUANTITIES and VALUE of PRINCIPAL ARTICLES of DOMESTIC PRODUCE EXPORTED to VARIOUS COUNTRIES during the Year 1903.

Articles, and Countries to which Exported.	Quantities.	Value.	ARTICLES, AND COUNTRIES TO WHICH EXPORTED,	Quantiti es .	Value.
Fibre, Aloe: United Kingdom France	Kilos. 964,864 553,820	Rupees. 340,541 189,492	Spirits, Rum : Aden Seychelles	Litres, 15,198 30,255	Rupces. 2,229 7,766
Total	1,518,684	530,033	Total	45,453	9,995
			Dependencies	8,878	12,343
Machinery and Mill Work: Natal Réunion	=	5,100 60,096	Sugar, Raw: United Kingdom Cape Colonies Natal	Kilos. 18,681,580 18,505,947 1,525,052	3,736,308 3,784,677 293,457
Total	_	65,196	Seychelles India Cevlon	238,307 121,386,848	46,516 22,788,390
Molasses : India Ceylon	Kilos. 11,207,800 25	280,345 5	Hong Kong	116,722 4,800,558 4,888,497 113,707 31,367 37 688	23,340 856,745 960,646 22,742 6,274 6,936
Hong Kong	204,600	6,830	Total	170,326,273	32,526,031
Total	11,412,425	287,180	Dependencies	90,268	17,172
Oil, Cocoanut : United Kingdom Natal	Hectolitres. 4,455 7	109,522 72	Vanilla : United Kingdom Australia France	Kilos 1,405 34 2,047	38,131 646 49,414
			Total	3,486	88,191
Total	4,462	109,594			Max
Rodrigues	5	158	TOTAL VALUE OF ALL ARTICLES OF DO- MESTIC PRODUCE EXPORTED	Rupees 33, £ 2,	708,610 217,241 (a)

The kilo = $2 \cdot 2046$ lbs.; the hectolitre (100 litres) = 22 gallons.

Note.—The totals shown for each article are exclusive of Exports to the Dependencies of Mauritius, the Exports (if any) to such Dependencies being shown separately.

(a) Conversions into £ sterling have been made at the rate of 1s. 4d. per rupee.

No. 18 .- RATES and AMOUNT of CUSTOMS DUTIES levied on PRINCIPAL DUTIABLE ARTICLES IMPORTED and EXPORTED during the Year 1903.

PRINCIPA	RATES OF DUTY LEVIED DURING THE YEAR 1903.	AMOUNT RECEIVED				
•	IMPORT	Dutie	s.			
Apparel		::: ::: ::: ::: ::: ::: ::: ::: ::: ::	h)	 ad val per 100 Bags per Hectolitre per Dor. Hottlire per 100 Kilos. per 100 Kilos. per 100 Kilos. per 100 Kilos. per Liote ad val per 100 Kilos. per 100 Kilos. per 100 Kilos. per 100 Kilos. per Kilo.	7 85 1 20 10°/ ₆ 0 80 0 55 5 00 1 32 10°/ ₆ 10°/ ₆ 1 00 0 90 22 00	Rupees, 15,070 10,654 83,100 46,523 10,287 10,507 17,274 21,978 19,175 8,622 74,545 4,681 67,702 59,464 18,131

No. 18,—RATES and AMOUNT of CUSTOMS DUTIES levied on PRINCIPAL DUTIABLE ARTICLES IMPORTED and EXPORTED during the Year 1903—continued.

		Prin	CIPAL	DUTIA	BLE	ARTICL	ES.			RATES OF DUTY LEVIED DURING THE YEAR 1903.	Amount Received.
			IMPOR	T DUT	1 FQ	cont					
			anti Oti		1100	conc.				Rs. cts.	Rupces.
Grain and Puls			•••	•••	•••	•1 •	•••		r 100 Kilos.		51,577
		am ts	••	•••	•••	•••	•••	•••	"	1 10	40,500 34,059
		ce	••	•••	•••	•••	•••	•••	"	0 60	395,465
Haberdashery		•••	•••		•••	•••		•••	"ad ral.		50,613
Hardware and	Cutler	y	•••	•••	•••	•••	•••	•••	,,	10%	52,620
Lard	•••	•••	•••	•••	•••	•••	•••	pc	r 100 <i>Kilos</i> .		16,141
Machinery and	Milla	ork	•••				•••	ner	1,000 Kilos.	1 R. 10 cts. (when the crane is used 2 Rs.)	554
macminery and	MILLER	01 1	•••	•••	•••	•••	•••	1,	1,000 21110	$\{(10 cts.) (a).\}$	
Matches	•••	•••	•••		•••	•••	•••		s Boxes (b)	1 10 3 30	66,484
Oil : Castor	•••	•••	•••	•••	•••	•••	•••	pe	r 100 Kilos.	3 30	18,520
										(When imported from) Oil Islands, 6 cts.;(c)	
Cocoanut	•••	***	•••	•••	• •	•••	• • •	pe	r Hectolitre	from elsewhere,	11,632
										[1 R. 65 cts.)	
Gingely	•••	•••	•••	•••	•••	•••	•••	per	r 100 Kilos.	2 75	5,188
Mustard	•••	•••	•••	•••	•••	•••	•••	•••	· Hectolitre	2 75	23,474
Petroleuz Pistachio		•••	•••	• •	× • •	•••	•••	per	· 11ectolitre · 100 Kilos.	4 00 2 75	70,452 13,879
Opium, Crude		•••	•••	•••	•••	•••	•••	pe	per Kilo.	22 00	42,887
Painters' Colou	 Ira and	Mate	rials	•••		•••	•••	•••	ad ral.		6,667
Paper, Cigarett			***	•••					oss weight)	4 40	23,797
Provisions, Pre	served	(d)	•••	•••	•••	•••		•••	ad val.	10%	11,068
Salt	••.	•••	•••	•••	•••	•••	•••	per	· 100 Kilos.	2 00	53,758
Soap (ordinary	, not i				•••	•••	•••	•••	"	1 40	15,509
Spirits : Brand	ly.	•••	•••	•••	•••	•••	•••	•••	per Litre	17 11	54,343 5,179
Genev Rum		•••	•••	•••	•••	•••	•••	•••	"	} 1 32(e) {	39,052
Whish	kev	•••	•••	···	•••	•••	•••	•••	"	[] []	54,696
	•••	•••	•••	•••	•••	•••	•••	•••	ad ral.	10%	9,114
Tea	•••	•••	•••	•••	•••	•••	•••	•••	per Kilo.	0 40	23,152
Tobacco : Ciga	rs	•••	•••	•••	•••	•••	•••	•••	11	3 30	27,173
Man	ufactu	red (e	xcept (Cigars)	•••	•••			11	$ \left\{ \begin{array}{ll} \text{Butted or Stemmed,} \\ 2 \text{ Rs. } 15 \text{ cts.} \\ \text{Other,} 2 45 \end{array} \right. $	398,578
Unm	anufa	ctured	l			•••		•••	**	1 85(f)	92,793
Wine, in bottle				each			•••		Doz. Bottles	Sparkling, 2 R. 50 cts.	, , , , , ,
•	~ (110¢	#D010	· · · · · · · ·	cacity)	•••	•••		•		Other, 1 50	170,520
" other Wood and Tim	hon - 11	···	n	lanka	•••	•••	•••		Hectolitre ad ral.	7 65(g) 10° _{lo}	9,979
Wood and Tim Shooks	Der: 1	oaras 		ianks	•••	•••	•••	ner .	as cat. Bundle (h)	0 65	26,576
Timber		•••	•••	•••	•••	•••	•••		ad ral.	10%	6,583
Woollen Manui		28	•••	•••	•••	•••	•••	•••	••• ,,	10°/ ₀	15,735
						CEIVED	ON	ARTICLE		ED (including Rupees	2,683,371
	surch	arge)	•••	•••	•••	•••	•••	•••		`\ & `	178,891
											
			EX	PORT I	UTII	.s.				Rs. cts.	Runees.
Sugar								1101	· 100 Kilox.	0 32	545,833
Sugar Goods exported	from	Bond	•••	•••	•••	•••	•••	per 1	1,000 Kiles.		1,502
landed in	n tran:	sit for	· other	ports	•••	•••		<i>j</i>	"	1 00(i)	
,, ,, f	rom ve	essels	in dist	ress and	l re-s		•••		"))	_
										1	
										(Rupees	546,835
To	TAL A	MOUN.	T OF	Dutt 1	RECEI	VED ON	AR	TICLES E	XPORTED .	{ Rupees	36,453
										` ~	20,200

The kilo = 2.2046 lbs.; the hectolitre (100 litres) = 22 gallons.

The kilo = 2·2046 lbs.; the hectolitre (100 litres) = 22 gallons.

Notes.—A surcharge of 4 per cent. on the amounts payable at the rates given above was levied during 1903.

Animals, and goods other than tobacco (see (f) note), oils, and spirits, the produce of any Dependency of Mauritius (not including the Seychelles), were admitted Free of duty.

The exchange on goods from gold entrency countries was fixed at 15 rupees per & sterling for 1903.

(a) Automobiles, Steam Engines and trucks used for Agricultural purposes, Free from 1st July, 1902.

(b) Containing each not more than 100 matches, and a proportional duty on boxes containing more than 100.

(c) Provided that the proprietors or lessees of the Oil Islands pay into the Treasury Its. 6,000 on or before the 30th January in each year; otherwise \(\frac{1}{2} \) dependence or lessees of the Oil Islands pay into the Treasury Its. 6,000 on or before the 30th January in each year; otherwise \(\frac{1}{2} \) dependence or lessees of the Oil Islands pay into the Treasury Its. 6,000 on or before the 30th January in each year; otherwise \(\frac{1}{2} \) dependence for under-proof, but a proportionate increase for over-proof.

(c) There was no allowance for under-proof, but a proportionate increase for over-proof.

(f) Unmanufactured tobacco, grown and produced in any of the Dependencies (not including the Seychelles), 35 cts. per kilo.

(g) With an additional duty of R. 1 32 cts. per hectolitre for each degree, or fraction of a degree, of alcohol above 16 degrees (Gay Lussao) contained in Bordeaux, Provence, and similar wines.

(k) Containing not more than sufficient to make one barrel, cask, or tierce, with a proportional duty on bundles containing more than this quantity.

(i) No duty was charged on goods transhipped direct from vessel to vessel without being landed.

MAURITIUS.

No. 19.—Amount Deposited in and Withdrawn from the Government Savings Bank during the half-year ended 30th June, 1901, and the years ended 30th June, 1902 and 1903, with the Number of Depositors and the Total Amount Standing to their credit at the end of each of those periods.

		Amount,			
Years.	NUMBER OF DEPOSITORS AT END OF YEAR.	Deposited.	Withdrawn.	Standing to Credit of Depositors at end of Year, including Interest credited.	
p. 1		Rs.	Rs.	Rs.	
1901 (Six months ended 30th June)	24,489	461,417	602,993	2,859,029	
1902	25,732	981,492	1,125,041	2,797,256	
(Years ended 30th June)	25,668	889,347	1,053,008	2,723,594	

No. 20.—Number of Post and Telegraph Offices and Estimated Number of Letters, Newspapers, &c., and Telegrams Dealt with in each of the Years 1901, 1902, and 1903.

	or Offices 1903. Telegraph.		YEARS.	Letters.	Post Cards.	News- Papers.	Parcels.	Telegrams.
σt	54 {	Internal External (from and to places abroad)	1901 1902 1903 (1901 1902 1903	No. 1,479,081 1,495,114 1,506,443 452,759 616,100 720,069	No. 123,894 121,917 140,816 10,836 6,325 8,074	No. 1,377,275 1,412,306 1,510,417 489,024 535,208 551,122	No	No. 66,532 67,597 69,097 — — —
		Тотаь	1901 1902 1903	1,931,840 2,111,214 2,226,512	134,730 128,242 148,890	1,866,299 1,947,514 2,064,539	13,909 14,202 13,689	- - -

Note.—There were 225 miles of Telegraph line open at the end of 1903.

There are also private cable lines from Mauritius and Seychelles to Zanzibar; and from Mauritius to Australia viā Rodrigues and Cocos-Keeling Islands.

No. 21.—NUMBER of MONEY ORDER OFFICES and AMOUNT of MONEY ORDER TRANSACTIONS between the COLONY and PLACES ABROAD in each of the Years 1901, 1902, and 1903.

	Number of						AMOUNT OF MONEY ORDERS.			
	,	Years.	•		Money Order Off	TICES.	Issued.	PAID.		
1901					60	{	£ 5,218 and Rs. 214,920	£ 8,707 and Rs. 52,075		
902		•••			60	{	£ 5,488 and Rs. 164,560	£ 14,866 and Rs. 83,365		
1903	•••	•••	•••		61	{	£ 7,290 and Rs. 143,376	£ 14,496 and Rs. 108,032		

21405-1

D 2

No. 22.—LENGTH OF GOVERNMENT RAILWAYS OPEN for TRAFFIC, NUMBER OF PASSENGERS and TONNAGE OF GOODS CARRIED, NUMBER OF TRAIN-MILES TRAVELLED, and AMOUNT OF RECEIPTS and EXPENDITURE in each of the Years 1901, 1902, and 1903.

		-			1901.	1902.	1903.
Length of Lines open for Traff	ic	•••		Miles	104	101	117
Number of Passengers (exclus ,, ,, Season-ticket holde	ve of	scason 	-ticket	holders)	1,906,275 11,565	2,047,468 11,418	2,157,115 11,814
Quantity of Goods carried: Sugar			 	Tons	113,172 97,732 130,463	114,420 105,301 155,356	151,184 157,993 177,635
Total quantity o	t Goo	ods carr	1ea	,,	341,367	375,077	486,812
Total Train-mileage Ear 'ngs per mile open , , train mile Expenditure per mile open , , train mile				Miles Rupees " " "	500,648 19,447 4-02 16,088 3-33	517,917 19,955 3-99 13,669 2-73	559,379 22,886 4'25 21,331 3'97
RECEIPTS: Coaching Traffic: Passengers—Ordinary Scason Parcels, Horses, Dogs, Total Coaching			•••	Rupees	776,151 255,575 47,801	797,570 255,487 55,521	\$38,701 261,579 70,996
Total Coaching	•••	•••	•••	"	3.27.2.2.2.2.2.2.2.2.2.2.2.2.2.2.2.2.2.2		
Goods Traffic: Sugar Sugar Canes Other Merchandise Total Goods				"	428,299 44,801 124,822 897,925	420,566 57,736 444,842 923,144	542,331 82,621 540,480 1,165,432
Zonei Goong	•••	•••	•••	"	001,020	020,111	1,100,432
Miscellaneous	•••	•••	•••	,,	35,266	33,574	43,432
TOTAL RECEIPTS	•••	•••	•••		2,012,721	2,065,296	2,380,143
EXPENDITURE: Maintenance of Way and V Locomotive Power and Ro Traffic Charges General Charges	Vorks	Stock 	•••))))))	288,182 798,541 205,273 48,621	289,995 725,395 204,793 51,352	598,415 876,955 299,233 65,180
TOTAL EXPENDITE		a)		" -	1,340,617	1,271,535	1,839,783

Note.—There are no Pricate railways in the Colony.

(a) In addition, Rs. 321,167 were spent on Rolling Stock in 1901, and Rs. 141,229 on Rolling Stock, Sanitary Works, &c., in 1902, and Rs. 378,672 in 1903.

No. 23.—Approximate Extent of Land under Principal Grops on Sugar Estates in each of the Years 1901, 1902, and 1903.

YEAR	s.	SUGAR CANE. ALOES. COPPLE. EMBREVADES, BEANS, PEAS, TEA.		MANIOC.	TOTAL EXTENT UNDER CROP.			
1901		Arpents. 79,938	Arpents. 2,961	Arpents.	Arpents.	Arpents.	Arpents.	Arpents. 89,174
1902		67,143	2,582	13	2,821	105	627	75,394
1903		76,716	2,852	15	2,774	110	562	84,737

Yote.—The above figures, it is stated, are approximate only, having been compiled by the Colonial Government from returns furnished by Managers of certain Sugar Estates.

No. 24.—ESTIMATED NUMBER of VARIOUS KINDS of LIVE STOCK on SUGAR ESTATES in each of the Years 1901, 1902, and 1903.

YEARS.	Horses and Ponies.	Mules and Asses.	Horned Cattle,	Ѕнеер,	GOATS.	Pigs.	
1901 1902 1903	No. 392 423 758	No. 3,245 212 158	No. 10,849 8,381 6,891	No. 715 736 789	No. 4,355 4,215 4,485	No. 4,507 4,096 3,801	

Note.—The above figures, it is stated, are approximate only, having been compiled by the Colonial Government from returns furnished by Managers of certain Sugar Estates.

No. 25.—Average Prices of various Articles of Use or Consumption in October of each of the Years 1901, 1902, and 1903.

		AVERAGE PRICES.	
Artioles.	1901.	1902.	1903.
Wheaten Flour	Rs. cts. 7 30 0 10 Rs. 100 to Rs. 130 Rs. 325 to Rs. 511 Rs. 16 to Rs. 18 Rs. 30 to Rs. 40 4 00 2 72 0 12 1 50 Rs. 75 to Rs. 55 Rs. 70 to Rs. 72 10 25 31 00 1 80	Rs. cts. Rs. 9 to Rs. 10 0 10 Rs. 100 to Rs. 130 Rs. 325 to Rs. 511 Rs. 16 to Rs. 18 Rs. 30 to Rs. 40 4 000 2 60 0 12 R. 1 60 cts. to R. 1 70 cts. Rs. 115 to Rs. 120 Rs. 10 10 cts. to Rs. 10 40 cts. Rs. 30 to Rs. 34 1 80	Rs. cts. 7 75 0 10 Rs. 100 to Rs. 125 Rs. 300 to Rs. 450 Rs. 15 to Rs. 18 Rs. 15 to Rs. 25 4 00 2 00 0 12 1 50 80 00 45 00 10 75 26 00 2 00
ties, during year ended lst August) Per 50 Kilos. Wine Per Cusk Beer Per Cusk Tobacco Per 50 Kilos.	S 40 100 00 7 00 155 00	8 40 Rs. 93 5 cts. to Rs. 120 Rs. 5 to Rs. 9 Rs. 170 to Rs. 173	6 80 110 00 7 00 193 00

Note.—The kilo = $2\cdot2016$ lbs.; the litre = $1\cdot76077$ pints.

No. 26.—Average Rates of Wages for various Descriptions of Labour in each of the Years 1901, 1902, and 1903.

n.			*		RATES OF WAGES.	
יע	KSCHIP	TION (OF LABOUR.	1901.	1902.	1903,
Prædial Domestic			{ Per Day { Per Annum (a)	Rs. cts. Rs. cts. 0 70 to 0 75 72 00 to 96 00 75 cts. 180 00 to 300 00 1 25 to 2 50 Rs. 240	Rs. cts. Rs. cts. 0 70 to 0 75 72 00 to 96 00 75 cts. 180 00 to 300 00 1 25 to 2 50 Rs. 240	Rs, cts, Rs, cts, 0 80 to 1 60 84 00 to 96 00 75 cts, 180 00 to 300 00 1 30 to 2 50 Rs, 300,

(a) With rations, lodgings, and medical care.
(b) With lodgings and medical care.
(c) With rations, lodgings, and medical care, when employed on estates.

21405-1

102 MAURITIUS.

No. 27.—ABSTRACT of METEOROLOGICAL OBSERVATIONS taken at the ROYAL ALFRED OBSERVATORY (179 feet above sea-level) in each of the Years 1902 and 1903.

		(Temperatu	JRE OF THE	e Air in t	HE SHADE		Humi (Com	plete			
Months.			1902.			1903.		Satur == 1		RAINFALL.		
		Absolute Maximum.	Absolute Minimum.	Mean.	Absolute Maximum.	Absolute Minimum.	Mean.	Mean. 1902.		1902.	1903.	
January		Deg. Fahr. 87:5	Deg. Fahr. 61·7	Deg. Fahr. 77:8	Deg. Fahr. 89:0	Deg. Fahr. 66-6	Deg. Fahr. 78:9	Per cent. 73.0	Per cent. 80.4	Inches. 2:34	Inche 9:38	
February		88.1	67.8	77.8	87.8	68.8	78-9	79-9	82-1	17:51	6.15	
March		85-2	67-4	76.2	87.6	70.8	78·S	78-2	82.5	5.40	7.60	
April	•••	85.6	62.2	75-3	84.6	62.8	75.5	78:3	82.2	1.75	6.2	
May		83.0	59-6	72.4	81.8	58:5	72-2	75-9	75:3	1.95	1.00	
June		81.0	59-7	70.5	79-6	56.5	70.0	75:3	75:3	1.69	2.10	
July		78:3	86.5	69-0	79-4	551	68.3	76·0	71·8	2.18	1:59	
August		80:3	61.9	69-1	78.7	56:3	68-5	73-9	71:3	0.63	1.8	
September		81.8	55-1	70.7	80-5	554	684	71-2	70.2	1.32	177	
October		85.8	61.0	73.7	82.0	57-2	70:3	71.2	69-8	1.86	1.20	
November		89-9	59-3	76:5	88.4	60-1	73-6	69-8	66-3	1.34	1.0	
December	•••	88.2	68.0	78-1	88.2	65:4	75-8	78 [.] 6	72.4	10-02	2.8	
FOR THE Y	KAR	89-9	51.9	74.0	89.0	55-1	73·3	74.5	75:0	47:99	43.0	

SEYCHELLES.

Note.—The Seychelles Islands were constituted a separate Colony, to be known and designated as the Colony of Seychelles, by an Order in Council dated August 10th, 1903.

No. 1.—Area, and Population of each Sex, according to the Census taken in each of the Years 1891 and 1901, and as estimated on 31st December, 1903.

Area.	YEARS,	(c.	Population xclusive of Shippin	g).
1		Males.	Females.	TOTAL.
Square Miles.	[1891 (Consus)	8,302	8,138	16,440
148[(4)	1901 (,,) 1903 (Estimated)	9,805 10,267	9,432 9,705	19,237 19,972
 •				

⁽a) These figures represent the area of the Colony of Soychelles, which includes the Scycholles Islands, the Amirantes, Alphonse Island, Bijontur Island, St. Francois Island, St. Pierre Island, the Cosmeledo group, Astere Island, Assumption Island, Providence Island, the Aldabra Islands, and Flat Island.

No. 2.—Number of Births, Deaths, and Marriages in each of the Years 1901, 1902, and 1903.

Years.		Birtus.	DEATHS.	Marriages.
1901		620	357	149
1902		691	319	141
1903 ,,,		669	465	119

No. 3.—Number of State-aided Primary Schools and of Scholars of each Sex on the Rolls, with the Average Attendance, in each of the Years 1901, 1902, and 1903.

n			NUMBER OF	Sen	OLARS ON THE RE	LLS.	AVERAGE
Description of S	CHOOL	les.	SCHOOLS.	Mules.	Females.	TOTAL	ATTENDANCE.
nggan no nangan mana ana mana nangan mana nangan mana nangan mana nangan mana nangan mana nangan mana nangan m					1901.		
Roman Catholic	•••		13	967	1,155	2,122	1,481
Church of England	•••		6	130	213 ,	343	227
TOTAL	•••	•••	19	1,097	1,368	2,465	1,708
				**************************************	1902.	The state of the s	
ltoman Catholio	•••		12	994	1,211	2,203	1,461
Church of England	•••		3	83	153	236	167
TOTAL	•••	•••	15	1,077	1,364	2,441	1,628
					1903,		
Roman Catholic	•••		12	957	1,104	2,061	1,359
Church of England			3	54	115	170	148
TOTAL	•••		15	1,011	1,220	2,231	1,507

Note.—There were also 8 Secondary Schools open in 1902 and 7 in 1903, but complete details cannot be given.

No. 4.—Number of Persons Apprehended or Summoned, Convicted and Acquitted in each of the Years 1901, 1902, and 1903.

NUMBER OF PERSONS A	Apprehendro	or Summon	ED			{1901 1902 1903	1,239 1,453 1,385
			Number (of Persons C	Convicted.		Number
	YEARS.	For Prædial Larceny.	For other Offences against Property.	For Offences against the Person.	For other Offences.	TOTAL.	PERSONS ACQUITTED OR DISCHARGED.
In Inferior Courts { In the Court of Sey- chelles.	1901 1902 1903 1901 1902 1903	14 15 16	8 20 37 40 43 56	95 122 69 38 30 10	705 863 834 59 71 109	808 1,005 910 151 159 191	88 191 199 62 98 55

No. 5.-TOTAL GROSS AMOUNT of the PUBLIC REVENUE and EXPENDITURE in each of the Years 1901, 1902, and 1903.

	1	1901.	1902.	1903, (4)
: Revenue	Rx.	45,671 30,447	39,415 26,277	46,767 31,178
EXPENDITURE	ltx.	38,335 25,657	45,736 30,491	51,633 34,422

Note.—The term Rx. s= 10 rupees. Conversions into £ sterling have been made at the rate of 1s. 4d, per rupee.

(a) Inclusive of the Revenue and Expenditure of Local Boards of Health excluded in years prior to 1903.

It is stated in the report to the Blue Book for 1903 that "in terms of Ordinance No. 32 of 1902, the Local Boards have no longer separate funds of their own, and their expenditure is limited by annual votes of the Legislature."

No. 6.—Gross Amount of the various Branches of Public Revenue and Expenditure during the Year 1903.

BRANCHES OF REVENUE.	GROSS Amount.	BRANCHES OF EXPENDITURE.	Gnoss Amount.
Customs: Import Duties Export Pilotage and Harbour Dues Licenses &c.: Licenses (wholesale and retail spirit, &c.) Fines and Forfeitures, and Stamp Duties. Taxes: Local Rate Other Fees, Reimbursements-in-Aid, &c.: Registration Fees Other Post and Money Order Office Rent of Crown Lands and Buildings Interest on Investments Sale of Government Stores and Produce Miscellaneous	Rx. 22,728 295 306 4,490 903 6,052 666 1,477 1,687 3,518 1,521 1,030 1,686 408	Administrator and Legislature Treasury, Customs, and Revenue Departments. Audit Department Port, Marine, and Lighthouse Departments Legal Department Police Prison Medical, Hospital, and Dispensaries Departments. Local Boards of Health Ecclesistical Department Post Office Public Works: Recurrent Extraordinary Hotanic Station Subsidies: (a) Telegraphs (including subsidy to Reuter's Agency). Mails Pensions and Gratuities Charge on account of Public Debt Loss on Exchange Printing (including Departmental Expenses.) Stationery Transport of Lunaties to Mauritius Miscellaneous	Rx. 2,397 1,574 471 1,441 3,406 3,862 4,056 1,161 3,102 4,047 1,010 2,918 1,406 2,580 6,476 1,613 1,575 2,880 1,361 1,482 474 503 222 75 1,238
Total { lix	46,767 31,178	TOTAL { Rx.	51,633 34,422

Note.—The term Rx. = 10 rupees. Conversions into £ sterling have been made at the rate of 1s. 4d. per rupee.

(a) The ielegraph subsidy to the Eastern and South African Telegraph Company, Ltd., amounts to 8,000l, per annum payable for 20 years from November 23rd, 1893. Of this sum, Seychelles contributes 1,000l, and Mauritius 7,000l, annually.

The mail subsidy was granted to the Messageries Maritimes Company from August 8th, 1901, at the rate of 2,000 frames per call. The mail steamers, which are to carry four weekly inward and outward mails, are exempt from all harbour dues.

It is stated in the Blue Book report for 1903 that "there is no contract, and so there are no penalties for non-observance of the conditions of agreement beyond the loss of the subvention for calling."

No. 7.—TOTAL AMOUNT of PUBLIC DEBT outstanding at the end of each of the Years 1901, 1902, and 1903, with the RATE of INTEREST payable thereon.

RATE OF INTEREST.	AMOUNT OF PUBL	IC DEBT OUTSTANDING AT	THE END OF
NATIVE STATES	1901.	1902.	1903.
	c	£	e
24 per cent	19,562	19,112	18,650
1		•	

Note.—A loan of £20,000 was advanced in April 1960, by the Imperial Treasury for the construction of new roads and for the survey of the Island of Mahé.

No. S.—Number and Tonnage of British and Foreign Vessels Entered and Cleared in each of the Years 1901, 1902, and 1903.

			ENTE	RED.					CLEA	RED.		
Ynang.	Butt	1811.	Fort	aas.	Tor	rai	. Bur	18)1.	Fon	gan.	Ton	TAIL.
	Vestela.	Tons.	Vessels,	Tons,	Vessels,	Tons.	Vessels.	Tons.	Vessels.	Tons.	Versels.	Tons.
1901	 55	78,834	31	90,668	89	169,502	35	78,415	314	90,547	89	168,962
1902	 n 7	41,249	50	78,476	87	119,725	36	39,831	49	78,431	85	115,262
1903	 38	57,843	13	78,382	81	136,225	39	59,694	42	77,719	81	137,413

No. 9.—Number and Tonnage of Sailing and Steam Vessels of each Nation Entered and Cleared during the Year 1903.

				ENTI	ered.					CLEA	RED.		
Nationality of Vernie,	-	SAILING. STRAM.		TOTAL SA		Sail	Sailing.		STEAM.		AL,		
		Vessels.	Tons.	Vessels.	Tons.	Vessels.	Tons.	Vessels.	Tons.	Vessels.	Tons.	Vessels.	Tons.
British		17	3,442	21	54,401	38	57,843	17	3,348	22	26,246	39	59,694
Norwegian	.	ı	747	-	_	1	767	1	767	_	_	1	767
German		1	663	13	18,787	14	19,450	_	-	13	18,757	18	18,787
French		_		28	58,165	28	58,165	-		28	58,165	28	58,165
TOTAL		19	4,872	62	131,353	§1	131,853	18	4,115	63	133,298	81	137,418

21405-1

106 SEYCHELLES.

No. 10.—Number and Tonnage of British and Foreign Vessels Entered and Cleared from and to each Country, with Cargoes and in Ballast, during the Year 1903.

G		WITH (Argoes.			In Ba	LLAST.		WITH	CARGOES .	AND IN B	A LLAST
COUNTRIES FROM AND TO WHICH ENTERED AND CLEARED.	Bri	TISH.	For	EIGN.	Bri	rish.	For	EIGN.	Brī	TISH.	For	EIGN.
AND OHEARED.	Vessels.	Tons.	Vessels.	Tons.	Vessels.	Tons.	Vessels.	Tons.	Vessels.	Tons.	Vessels.	Tons
			·			ENT	ERED.					
United Kingdom	1	1,029	-	_	-	-	-		1	1,029	_	_
British Possessions : Cape Colony	-	_	_	_	3	6,516	1	663	3	6,516	" 1	6
Natal	_	_	-	-	1	569	1	767	1	569	.' 1	7
Zanzibar	-	_	5	8,428	-		-		-	_	5	8,4
Perim	-	_	1	96	-	_	-		-	_	1	
British East Africa Protectorate.	_	-	-	_	6	20,685	-	-	6	20,685	-	_
Mauritius	10	2,004			2	2,892	-	-	12	4,896	i – l	نند
Aden	1	1,168	-	_	1	5,600	1	640	2	6,768	1	6
India	9	10,123	1	1,781	-			_	9	10,123	1	1,7
Ceylon	-	_	4	6,808	-	- 1	1	490	-	_	5	7,2
Singapore	1	161	-	-	-	-	-	-	1	161	-	_
Foreign Countries : German East Africa	_	-	_	<u>. </u>	_		1	640	_	_	1	6
France	_	_	12	24,339	_		-		-		12	24,3
French East Africa	_	-	_		_	_	3	9,867		-	3	9,8
Madagascar	1	161	12	23,863	_		-	_	1	161	12	23,8
Portuguese East	_	- 1	_	_	1	2,575	-	_	1	2,575	_	
Africa. Italian East Africa	_	-	_	_	1	4,360	-	_	1	4,360	-	_
TOTAL OF BRITISH AND OF FOREIGN,	23	14,646	35	65,315	15	43,197	8	13,067	38	57,843	43	78,3
TOTAL { Vessels			58				23				81	
(Tons		79 	,961			56 	5,261			130	3,225	
						CLEA	RED.					
United Kingdom	1	569	-	_		- 1	- 1	_	1	569	_	_
British Possessions : Zanzibar	3	4,289	3	5,185	1	2,575	_ !	_	4	6,864	3	5,1
British East Africa	2	4,118	2	3,404	_	_	_ '		2	4,118	2	3,4
Protectorate. Mauritius	12	4,737	_	_	8	28,860	:		20	33,597	_	
Aden	_		_	_	1	1,029	1	490	1	1,029	, ,]	4
India	3	277	_	_	2	4,595	_ !		5	4,872	_	-
Ceylon	_		5	8,428	2	3,866	1	640	2	3,866	6	9,0
Singapore	1	161	_		_	_	_		1	161	_	-,-
Foreign Countries : German East Africa			_	_	_	_	1	640	_	_ !	1	i 6
Belgium	_	_	.,	767	_	_			_		1	7
France	_		12	23,863				_	_	_	12	23,8
Madagascar	2	258	13	24,435	1	4,360	3	9,867	3	4,618	16	34,3
Total of British and of Foreign.	24	14,409	36	66,082	15	45,285	6	11,637	39	59,694	42	77,7
(Vessels	<u> </u>		60		<u> </u>		.21				81	•
TOTAL }		60 .21 81 80,491 56,922 137,413										

107

No. 11.—Total Value of the Imports and Exports of Merchandise and of Bullion and Specie in each of the Years 1901, 1902, and 1903.

				Imports.		Exports.			
	YEARS.		Merchandise.	Bullion and Specie,	TOTAL.	Merchandise.	Bullion and Specie,	TOTAL.	
190		Rupees	1,149,646	61,000	1,210,646	1,417,515	65,730	1,483,245	
130	٠	£ (76,643	4,067	80,710	94,501	4,382	98,883	
190	,	Rupees	861,159	82,660	943,819	1,094,268	143,137	1,237,405	
130	· ···	a f	57,410	5,511	62,921	72,951	9,543	82,494	
1903	1002	§ Rupees	966,642	58,000	1,024,642	825,526	142,800	968,326	
130.	· · · ·	} £	64,442	3,867	68,309	55,035	9,520	64,555	

Note.—Conversions into £ sterling have been made at the rate of 1s. 4d. per rupee.

No. 12.—TOTAL VALUE of IMPORTS and EXPORTS (including BULLION and SPECIE) from and to EACH COUNTRY, distinguishing the EXPORTS of DOMESTIC and OTHER PRODUCE, during the Year 1903.

			Exports.	
COUNTRIES.	Imports,	Produce of Seychelles.	Produce of Other Countries.	Total.
United Kingdom	Rupees. 275,461	Rupees. 349,641	Rupees. 925	Rupees. 350,566
British Possessions and Protectorates:				
Natal		1,141	_	1,141
Zanzibar	6,179	56,413	10,500	66,913
Mauritius	166,814	127,347	97,200	224,547
Aden	19,746	13,335	7,250	20,585
India	318,787	20,168	27,188	47,356
Ceylon	1,161	3,013	3,500	6,513
Singapore	4,900	_	_	_
Hong Kong		720	-	720
TOTAL BRITISH POSSESSIONS AND PROTECTORATES	517,587	222,137	145,638	367,773
TOTAL BRITISH EMPIRE	793,048	571,778	146,563	718,311
Foreign Countries : Germany	2,587	400	60	460
Holland		11,000	_	11,000
France	219,226	192,900	_	192,900
Madagascar	3,684	30,693	40	30,733
Réunion	5,762	11,594	3,108	14,702
Switzerland	35	• 190	_	190
Delagoa Bay	300	_	1 - 1	
TOTAL FOREIGN COUNTRIES	231,594	246,777	3,208	249,985
Rupees	1,024,642	818,555	149,771	968,326
TOTAL { £	68,309	54,570	9,985	64,555

Note.—Conversions into £ sterling have been made at the rate of 1s. 4d. per rupee.

No. 13.—QUANTITIES and VALUE of PRINCIPAL ARTICLES (including Bullion and Specie) Imported from various Countries during the Year 1903.

ARTIOLES, AND COUNTRIES WHENCE IMPORTED.	Quantities.	Value.	Articles, and Countries whence Imported.	Quantities.	Value.
Apparel :		Rupces.	Coffee:	Kilos.	Rupecs. 11,630
United Kingdom British Possessions France	=	2,981 822 1,178	Aden India	51,664 13,275	3,318
Total		4,981	Total	64,939	14,948
			Confectionery and Preserves:		
Articles de Mode :		1.017	United Kingdom	-	8,775 306
Mauritius	=	$^{1,914}_{25}$	France	=	4,551
France			Réunion		4
Total	_	13,441	Total ;	-	13,636
Beer, Ale, and Stout : United Kingdom	Doz. Bottles.		Cotton Manufactures (see also "Thread"):		
United Kingdom Mauritius	831 47	4,816 236	United Kingdom	- 1	64,057
Foreign Countries	247	1,054	India Other British Possessions	= ;	13,704 410
Total	1,125	6,106	France		15,027
•	,	- 1	Total	_	93,198
Bicycles, &c., and Ac- cessories:			Drugs: United Kingdom		4,700
United Kingdom	-	642	Mauritius	=	1,870
· · ·		665	India France		77 4,770
Total	-	1,307	Other Foreign Countries		60
Biscuits:			Total	-	11,477
United Kingdom	-	3,919	1 1 2		
British Possessions France	=	250 933	Flour : Zanzibar	Kilos. 14,400	2,285
Total		5,102	Aden	13,500	1,915
10041		0,102	India Foreign Countries	153,247 2,425	20,836 622
Boots and Shoes (Leather):	.		Total	183,572	25,658
United Kingdom British Possessions	_	3,831 1,143			
France Other Foreign Countries	- i		Glassware:	!	
			United Kingdom	=	2,059 1,738
Total		11,008	Mauritius	_	. 6
Butter and Ghee:			Germany France	=	204 1, 4 62
United Kingdom	= 1	333 2,071	Total		5,469
Other British Possessions	_	216 213	10001		
Total		2,833	Grain and Pulse:		
		2,000	Dholl and Lentils:	Kilos. 1,125	152
Caustic Soda :			India Mauritius	78,190 9,787	6,885 1,300
United Kingdom	- 1		,		
Mauritius France	= !	3,110 5,763	Total	89,102	8,337
Total	- 1	12,473	Rico:	Kilos.	
China Darcalain and			Mauritius	161,962 4,875	22,480 773
China, Porcelain, and Earthenware:	-		Aden India	2,108,712	224,490
United Kingdom British Possessions	= !	2,903 851	Total	2,275,549	247,743
Germany	_ !	418	1		
France		2,857	Haberdashery and Mil-		•
Total	-	7,029	United Kingdom	-	18,844
			Mauritius India	=	7,293 7,194
Coal:	Tons.	99 7*^	Other British Possessions	-	179
United Kingdom India	1,872 93	33,750 2,833	France Other Foreign Countries	= i	31,995 318
Total	1,965	36,583	Total		·65,823

Note.—The kilo = 2.2046 lbs.



No. 13.—QUANTITIES and VALUE of PRINCIPAL ARTICLES (including Bullion and Specie) Imported from Various Countries during the Year 1903—continued.

			as during the real 1909		
ARTICLES, AND COUNTRIES WHENCE IMPORTED.	Quantities.	Value.	ARTICLES, AND COUNTRIES WHENCE IMPORTED.	Quantities.	Value.
Hardware and Cutlery, see under "Lamps, &c."		Rupees,	Soap: United Kingdom India	=	Rupees. 1,945 3,377
Iron and Manufactures of Iron (see also			France Total		5,828
"Lamps, &c."): United Kingdom	<u>:</u> }	41,156	2000		
Mauritius Other British Possessions	_	1,898 1,253	Spirits and Liqueurs: United Kingdom		13,246
France Other Foreign Countries	=	14,968 134	Mauritius India	_	11,455
Total		59,409	France Other Foreign Countries	=	16,988 108
Lamps, Hardware, and Cutlery:			Total		41,803
United Kingdom British Possessions	=	5,632 547	G4a4iau aura	<u> </u>	·= . tp·== .
Germany France	=	450 3,685	Stationery: United Kingdom	_	6,465
Total		10,314	India Mauritius France	=	342 3,800
Oil:		- ,			750
Petroleum : Zanzihar	Cases. 355	1.204	Total		11,357
India Other British Possessions	627 303	1,204 1,972 1,057	Sugar:	Kilos.	
Total	1,285	4,233	Mauritius	241,172 2,025 14,000	41,410 365 2,699
Paints, Colours, and Pig- ments:			Total	257,197	44,474
United Kingdom British Possessions France	=	2,092 396 1,435	•		
Total		3,928	Sugar Candy: India	Kilos. 67	27
Paper:			Tea:	V:1	
United Kingdom British Possessions	=	2,792 212	United Kingdom British Possessions	Kilos. 125 3,719	221 917
France Total		2,504 5,508	Total	3,844	1,138
Perfumery:		0,000			
United Kingdom British Possessions	=	216 45	Thread of all kinds: United Kingdom	_	3,947
France Réunion	_	2,790	France		994
Total		3,053	- Total	_	4,941
Potatoes and otner			Tinware:		
Vegetables:	Kilos, 80,678	3,325	United Kingdom British Possessions France	=	786 897
Other British Possessions France	845 20,394	51 2,269	Total .		752
Total	101,917	5,645	10081		2,435
Provisions:		0.010	Tobacco of all kinds: United Kingdom	Kilos. 221	1,323
India Mauritius	=	8,613 1,064	Zanzibar India	582 835	1,111 2,053
Other British Possessions France	_	1,691 183 4,072	Other British Possessions Réunion	425 1,252	1,518 4,768
Other Foreign Countries		263	Total	3,315	10,773
Total		15,886	Wine of all live		
Salt: United Kingdom	Kilos. 14,092	00:	Wine of all kinds: Mauritius	-	46
Mauritius Other British Possessions	35,041 154,749	295 2,056 972	Germany France Réunion	= 1	220 59,315
Total	203,882	3,323	Total		59,641
-		-,525			
ı	1	Į!	l l	1	

Note,—The kilo = 2.2046 lbs,

21405-1

D 7

No. 13.—QUANTITIES and VALUE of PRINCIPAL ARTICLES (including BULLION and SPECIE) IMPORTED from VARIOUS COUNTRIES during the Year 1903—continued.

ARTIOLES, AND COUNTRIES WHENCE IMPORTED.	Quantities.	Value.	ARTICLES, AND COUNTRIES WHENCE IMPORTED.	Quantities.	Value.
Wood and Timber : Deal : Mauritius India Singapore Foreign Countries Total	_ _ _ _ _	Rupees. 1,165 75 1,551 1,352 4,143	Bullion and Specie: Specie: Mauritius India Total	=	Rupees. 56,000 2,000 58,000
Woollen Manufactures: United Kingdom Mauritius France Total		3,139 165 1,372 4,676	TOTAL VALUE OF ALL ARTICLES IMPORTED (INCLUDING BULLION AND SPECIE).	Rs. 1	,024,642 68,309

Note.—Conversions into £ sterling have been made at the rate of 1s. 4d. per rupee.

No. 14.—QUANTITIES and VALUE of PRINCIPAL ARTICLES of DOMESTIC PRODUCE EXPORTED to VARIOUS COUNTRIES during the Year 1903.

ARTICLES, AND COUNTRIES TO WHICH EXPORTED.	Quantities.	Value.	ARTICLES, AND COUNTRIES TO WHICH EXPORTED.	Quantities.	Value.
Cloves: Hong Kong Mauritius France	Kilos. 1,623 137 109	Rupces. 409 27 133	Oil, Cocoanut: United Kingdom Zanzibar Mauritius Aden	Hectolitres. 226 420 15,525 472	Rupees. 1,294 8,672 101,244 10,373
Total	1,869	569	India Ceylon	384 79	10,733 1,983
Cocoa : United Kingdom France: Total	Kilos. 2,035 1,790 3,825	947 842 1,789	France Madagascar Réunion Total	1,107 262 18,501	780 19,297 6,601 160,977
Cocoanuts: United Kingdom Natal Zanzibar Aden India Coylon Réunion Other Foreign Countries	2000 47,220 22,758 733,083 105,541 226,700 27,850 40,206 35,668	30 1,001 1,207 13,999 2,379 7,085 557 1,673 1,017	Shell, Tortoise: United Kingdom British Possessions France Total Soap: Zanzibar Mauritius Madagascar	Kilos. 812 108 175 1,095 Kilos. 168,495 4,900 64,326	13,167 500 4,290 17,957 46,015 200 10,446 190
Coffee: Mauritius France	Kilos. 795 25	300	Switzerland Total Vanilla:	6,300 234,421(a) . Kilos.	56,851
Total	820	305	United Kingdom Germany	37,402 40	322,656 400
Manure: Guano: United Kingdom Mauritius India	Tons. 964 880 1	9,640 8,802 25	France Total	22,342 59,784	180,938 503,994
Holland Total	1,100 2,945	29,467	TOTAL VALUE OF ALL ARTICLES OF DOMESTIC PRODUCE EXPORTED.	}	18,555 54,570

Notes.—Conversions into £ sterling have been made at the rate of 1s. 4d. per rupee. The kilo = $2 \cdot 2046$ lbs. the hectolitre (100 litres) = 22 gallons.

(a) Sie in original.

SEYCHELLES.

No. 15.—RATES and AMOUNT of CUSTOMS DUTIES levied on PRINCIPAL DUTIABLE ARTICLES IMPORTED and on all DUTIABLE ARTICLES EXPORTED during the Year 1903.

Articles.	RATES OF DUTY LEVIED DURING THE YEAR 1903,	Amount Received.
IMPORT DUTIES.		
Ale, Beer, and Stout:	Rs. cts.	Rs.
In wood per Hectolitre	10 00	1,687
,, bottles (not above 1 litre each) per Doz. Bottles	1 , 50	()
Boots and Shoes	15 %	1,028
4 000 141	1 00	1,902
Coal per 1,000 Avios. Coffee per 100 Kilos.		3,896
Cotton Manufactures (including thread of all kinds) ad ral.	15 %	10,471
Flour per 100 Kilos.	1 '00	1,836
Grain : Rice	0 70	17,067
Haberdashery and Millinery ad val.	15 %	6,962
Iron, Manufactured: Machinery and apparatus for the manufacture and improved per 1.000 Kilos. Machinery and apparatus for the manufacture and important apparatus for the manufacture and important provenent of sugar, rum, or other produce of the provenent of sugar.	When using crane, Rs. 2.50 per 1,000 kilos.; otherwise,	Nil.
Colony when using the crane	Free.	[·]
All other, including lamps, hardware and cutlery ad ral.	15 %	5,469
Spirits of all kinds per Litre	15 % (b)	116,314
Sugar:		\$
Refined and Sugar Candy per 100 Kilos.	5 00	3
Other ad val.	15 %	6,671
	2 50	Nil.
Manufactured (amount signary)	3 00	8,685
Cirora	+ 3 00	1,259
Wines:	Not sparkling :	17
In casks per l'ectolitre	Rs. 10 to 15 Feb., 1903, then Rs. 9,	
" bottles (not above I litre each) per Doz. Bottles	Rs. 4 to 15 Feb., 1903, then Rs. 2.	i.l
" other vessels per Litre.		
	(c) Sparkling: 15 cts. per bottle not above 1 litre each.	
TOTAL AMOUNT OF DUTY RECEIVED ON ALL ARTICLES IMPORTED	{ Rupces	227,280 15,152
		AMOUNT
Export Duties	Rs. ets.	PAID INTO THE TREASURY.
Enport Duties	Rs. cts.	PAID INTO THE TREASURY.
EXPORT DUTIES Guano ver Ton	1	PAID INTO THE

Note.—The kilo = 2.2046 lbs.; the hectolitre (100 litres) = 22 gallons.

(a) Conversions into £ sterling have been made at the rate of 1s. 4d. per rupee.

(b) No allowance for under-proof, but a proportionate increase for over-proof as ascertained by Sykes' hydrometer.

(c) And a further duty of 5 cts. to 15th February, 1903, and of 3 cts. thereafter, per degree or fraction of a degree of alcohol, and per litre above 16 degrees, according to Gay Lussac's alcohometer, contained in Bordeaux, Provence, and similar wines.

No. 16.—Amounts Deposited in and Withdrawn from the Government Savings Bank in each of the Years 1901, 1902, and 1903, with the Number of Depositors and the Total Amount standing to their Credit at the end of each of those Years.

l		İ			Amount.	
Y	EARS.		Number of Depositors.	Deposited (including interest credited).	Withdrawn.	Standing to Credit of Depositors at end of Year (including interest credited).
1901			246	Rupees. 69,051	Rupees. 71,746	Rupees. 58,797
1902	•••	•••	279	79,516	85,649	52,664
1903	•••	•••	291	31,621	26,218	58,067

No. 17.—ESTIMATED NUMBER of LETTERS, NEWSPAPERS, &c., RECEIVED FROM and DESPATCHED TO PLACES ABROAD in each of the Years 1901, 1902, and 1903.

Delivery.	Years.	LETTERS.	Post Cards.	Newspapers.	BOOK PACKETS, SAMPLES, AND CIRCULARS.	Parcels.
Internal	1901 1902 1903	No. 10,273 32,585 34,076	No. — — 200	No. 3,724 10,880 12,348	No. 	No.
External (from and to Places outside the Colony).	1901	113,859	1,532	63,998	5,193	1,759
	1902	121,796	1,592	66,623	27,465	1,975
	1903	130,940	3,770	65,380	24,440	1,588
TOTAL {	1901	124,132	1,552	67,722	5,193	1,759
	1902	154,381	1,592	77,503	27,465	1,975
	1903	165,016	3,970	77,728	24,440	1,588

Note.—There were 2 Post Offices open in 1901 and 3 in 1902 and 1903. There are no telegraphs (other than the submarine cable, for particulars of which see note (a) Table No. 6) or telephones in Seychelles.

No. 18.—Number of Money Order Offices and Amount of Money Order Transactions between the Colony and Places Abroad in each of the Years 1901, 1902, and 1903.

	v.	EARS.		NUMBER OF MONEY	AMOUNT OF MONEY ORDERS.		
	11	DAKS.		ORDER OFFICES.	Issued.	Paid.	
1901			 	1	Rupees. 64,302	Rupees. 22,107	
1902	•••	•••	 	3	58,587	19,610	
1903	•••	•••	 	3	60,413	16,597	
						1	

RAILWAYS.—There are no railways in the Colony.

AGRICULTURAL AND LIVE STOCK STATISTICS.—It is stated in the original returns that it is not possible to give the acreage under crops, the principal of which are vanilla and cloves. Cocoanuts are also produced in large quantities, and coffee is grown, principally, for local consumption.

In 1903 there were about 150 horses, 1,000 cattle, and 200 sheep in the Colony.

No. 19.—Average Prices of Various Articles of Use or Consumption in each of the Years 1901, 1902, and 1903.

					Average Prices.						
	ARTICLE	S.			19	01.	Ì	1902.		1903.	
Beef Boor Brandy Cheese Coffee Live Stock : Goats Horned Cattle Horses Sheep Swine Milk Pork Rice Salt Tea Tobacco, Native Wheaten Bread Wheaten Flour Wine		per Lite	per rep	\$ Kilo Quart \$\frac{1}{2} Kilo \$'' Each \$\frac{1}{2} Kilo \$'' \$\frac{1}{2} Kilo \$'' \$\frac{1}{2} Kilo \$'' " " " " " " " " " " " " " " " " " "	0 0 0 0	cts. 50 00 00 25 50 00 00 00 00 00 00 00 00 00 10 00 00 00	1 0 20 100 500 25 Rs. 2 0 0 0 0 1 1	50 00 5 ets. to Rs. 3. 25 50 00 00 00 00 00 00 00 00 0	20 100 Rs. 200 t 25 Rs. 20 t 0 7 cts. t 0	cts, 50 00 00 25 25 20 50 00 00 00 00 00 00 00 00 00 00 00 00	

No. 20.—RATES of WAGES for VARIOUS DESCRIPTIONS of LABOUR in each of the Years 1901, 1902, and 1903.

Description of Labour	RATES OF WAGES.					
2 300 MAR A COLO MAR A	1901.	1902.	1903.			
Prædial (including rations) Per Annum	Rs. Rs. 144 to 192	Rs. Rs. 144 to 192	Rs. Rs. 120 to 192			
Domestic ,,	192 ,, 300	192 ,, 300	120 ,, 300			
Trades: Carpenters , , ,	300 ,, 480	300 ., 480	300 " 480			
Masons,	300 ,, 420	3 00 , 420	300 ., 420			
Blacksmiths ,,	300 ,, 600	300 , 720	300 , 720			

No. 21.—ABSTRACT of METEOROLOGICAL OBSERVATIONS taken at the PORT OFFICE, SEYCHELLES (16 feet above sea-level), in each of the Years 1902 and 1903.

						TEMPERA	ATURE OF TH	e Lir in th	e Shade.			
	1	Month	s.			. 19	02.	19	03.	RAINFALL.		
						Absolute Maximum.	Absolute Minimum.	Absolute Maximum.	Absolute Minimum.	1902,	1903.	
January		1.4				Deg. Fahr. 81·4	Deg. Fahr. 71:8	Deg. Fahr. 85:3	Deg. Fahr. 72·2	Inches. 15:44	Inches. 17.84	
February	•••	•••	•••			86.7	71.8	86.0	72.0	14.72	15:12	
March	•••	•••	•••		•••	87.0	72.5	88.5	72:3	9.87	14.61	
A pril	•••	•••		•••	•••	88.0	72.8	88-2	72.9	1.76	16.70	
May		•••	•••			86.8	72-2	88∙0	72.4	3.96	16.85	
June	•••	•••	•••			81.4	68.0	83.9	73.7	0.76	20.01	
July	•••	•••	•••	•••		83.2	68.3	82.3	72.0	0.92	3.79	
August	•••	•••	,	•••		84-1	69:7	82.7	70.6	4.11	0.61	
September		•••	•••			81.8	71.6	82.9	68·6	2.51	3.90	
October	•••	•••		•••	}	86-1	69.7	81.0	69•6	8.60	1.89	
November	•••	•••	•••	•••		86.2	71.7	84.2	68.0	10.53	12.09	
December	•••	•••	•••	•••		86.0	71.5	S6·7	69-1	14.63	9-52	
	Fo	R THE	YEAR			88.0	68.0	88.5	68.0	87:81	132.96	

LABUAN.

No. 1.—Area, and Population of each Sex, according to the Census taken in each of the Years 1891 and 1901.

AREA. (Including	YEARS.	Population.				
Dependencies.)	1 EARS.	Males.	Females.	Total.		
Sq. Miles.	1891 (Census)	3,531	2,322	5,853		
30.23	1901 (,,)	5,017	3,394	8,411		

Note.—It is remarked in the original returns that the figures for 1901 are probably understated. Later figures are not available.

BIRTHS AND DEATHS .- Registration is not compulsory.

No. 2.—Number of Persons Apprehended or Summoned, Convicted, and Acquitted in each of the Years 1901, 1902, and 1903.

Number of Persons A	PPREHENDE	d or Summor	NED		***	{ 1901 1902 1903	157 158 198		
			Number of Persons Convicted.						
	YEARS.	For Prædial Larceny.	For other Offences against Property.	For Offences against the Person.	For other Offences.	TOTAL.	PERSONS ACQUITTED OR DIS- CHARGED.		
(1901	_	30	31	22	83	6 8		
In Inferior Courts {	1902	_	20	27	9	56	97		
Ų	1903		49	39	36	124	74		
ſÌ	1901	-	2	1	11	11	7		
In the Superior Court	1902	-	3	1	3	7	6		
U	1903	-	1	-	_	1	_		

No. 3.—Total Gross Amount of the Public Revenue and Expenditure in each of the Years 1901, 1902, and 1903.

 		1901.	1902.	1903.
Revenue	{ Dollars £	46,347 4,442	56,104 4,792	56,261 4,923
Expenditure	{ Dollars	64,583 6,189	68,785 5,875	68,459 5,990

Note.—Conversions into & sterling have been made at the rate of 1s. 11d. for 1901, 1s. 81d. for 1902, and 1s. 9d. for 1903.

LABUAN. 115

No. 4.—Gross Amount of the various Branches of the Public Revenue and Expenditure during the Year 1903.

Branches of Revenue.	Gross Amount.	BRANCHES OF EXPENDITURE.	Gross Amount.
Import Duties and Licences (farmed): Opium	Dollars, 24,334 4,887 3,932 1,570 3,526 3,359 5,887 2,962 941 1,838 3,035	Governor, and Staff Residents and District Officers Treasury and Customs Audit Office Land and Survey Department Medical Staff and Hospitals Judicial Department Police and Gaols Harbour Department Postal Department Works and Buildings, Roads, Streets, and Bridges Printing and Stationery Allowances Pensions Municipal Expenses Transport Miscellaneous	Dollars. 5,215 6,393 5,158 500 1,216 6,860 1,217 7,073 3,024 3,723 12,306 260 1,053 10,589 1,666 1,003 1,003 1,363
TOTAL $\left\{ \begin{array}{lllll} \$ \\ \pounds \end{array} \right.$	56,261 4,923	TOTAL {\$	68,459 5,990

Note.—Conversions into £ sterling have been made at the rate of 1s. 9d. per dollar.

Public Debt Nil.

No. 5.—Number and Tonnage of British and Foreign Vessels Entered and Cleared in each of the Years 1901, 1902, and 1903.

			ENT	ERED.			CLEARED.							
YEARS.	Bri	British, Foreign.		TOTAL.		British.		Foreign.		TOTAL.				
	Vessels.	Tons.	Vessels.	Tons.	Vessels.	Tons.	Vessels.	Tons.	Vessels.	Tons.	Vessels.	Tons.		
1901	61	53,439	149	129,375	210	182,814	61	53,439	149	129,375	210	182,814		
1902 1903	56 75	50,351 48,832	150 161	120,062 122,015	206 236	170,413 170,847	56 75	50,351 48,832	150 161	120,062 122,015	206 236	170,41		

No. 6.—Number and Tonnage of Sailing and Steam Vessels of each Nation Entered and Cleared during the Year 1903.

VALITY SAILING.			ENTERED.				CLEARED.						
ry	SAILING.		STEAM.		TOTAL.		SAL	SAILING,		STEAM.		TOTAL.	
	Vessels.	Tons.	Vessels.	Tons.	Vessels.	Tons.	Vessels,	Tons.	Vessels.	Tons.	Vessels.	Tons.	
	_	_	75	48,832	75	48,832	_	-	75	48,832	75	48,832	
	_ '		1	222	1	222	_	-	1	222	1	222	
	_		14	10,265	14	10,265	-	_	14	10,265	14	10,265	
	_	_	145	111,503	145	111,503	_	-	145	111,503	145	111,503	
	- ;		1	25	1	25	_	-	1	25 (1	25	
	-	_	236	170,847	236	170,847	_		236	170,847	236	170,847	
		Vessels.	SAILING.	SAILING. ST.	SAILING. STEAM. Vessels. Tons. Vessels. Tons. — 75 48,832 — 1 222 — 14 10,265 — 145 111,503 — 1 25	SAILING. STEAM. TO Vessels. Tons. Vessels. Tons. Vessels. Tons. Vessels.	SAILING. STEAM. TOTAL.	SAILING. STEAM. TOTAL. SAILING. Vessels. Tons. Vessels. Tons. Vessels. Tons. Vessels. Tons. Vessels.	SAILING. STEAM. TOTAL. SAILING.	SAILING. STEAM. TOTAL. SAILING. ST.	SAILING. STEAM. TOTAL. SAILING. STEAM.	SAILING. STEAM. TOTAL. SAILING. STEAM. TO	

No. 7.—Number and Tonnage of British and Foreign Vessels Entered and Cleared from and to each Country, with Cargoes and in Ballast, during the Year 1903.

1	EACH C	OUNTR	ı, widi	OARGO	es and	III DA	masi, u	uring	the Yea	r 1500.		
		WITH C	ARGOES.			In B	ALLAST.		With C	Argoes .	and in B	ALLAST.
COUNTRIES FROM AND TO WHICH ENTERED AND CLEARED,	Brit	risii.	For	EIGN.	Brit	ISH.	Fori	ngn.	Brit	risii.	For	EIGN.
KIN UMAKIN.	Vessels.	Tons.	Vessels.	Tons.	Vessels.	Tons.	Vessels.	Tons,	Vessels.	Tons.	Vessels.	Tons.
		_				ENT	ERED.					
United Kingdom	2	4,071			l _ ,	_		_	2	1,071	_	_
British Possessions: British India	_ '		1	: ! 871	_ '		·		_	. —	1	871
Singapore	11	12,801	72	52,320	-	_	_ ;	_	11	12,801	72	52,320
Hong Kong	-	_	-	İ —	- 1	_	1	2,862	-	_ :	1	2,862
British North Borneo, Sarawak	19	12,397	39 1	23,685	_ ;	_	- :	_	49 —	12,397	39 1	23,685 222
Foreign Countries: Dutch Possessions	2,	3,312	G	5,485	_ ,	_	, i	3,188	2	3,312	10	8,673
Germany		_ '		865	-	_	1	_	_		1	865
Belgium	_ '	_	1.	867	- '	-	¦	-	_ ;	-	1	867
France	- !	-	2	1,254	-	_	-	-	- :	_	2	1,254
Brunei	4	268	-	l –	-	_	· -	_	4	268	_	-
Philippine Islands	3	7,152	31	28,169		8,801	2	2,227	7	15,953	33	30,396
TOTALS OF BRITISH }	71	40,031	151	113,738	1	8,801	7	8,277	75	48,832	161	122,015
TOTAL { Vessels			225				11				236	
Tons		153,	769			17,	,078			170,	347	
	- mg		*_	·		CLEA	RED.	mag song				with a section of the section of
British Possessions: Singapore	9	8,447	62	12,200	_		1	767	9	8,147	63	42,967
Penang	1	882	_	_	_	-	_	_	1	882	_	-
Hong Kong	1	941		_	_		_	_	1	941	_	_
British North Borneo.	48	13,217	39	23,763	-	_	-	_	48	13,247	39	23,763
Sarawak	-	-	1	222	-	_	-		- ;	-	1 '	222
Australia	1	2,169	_	_	-	-	-		1	2,169	- ;	_
Foreign Countries : Russia	1	2,178	_		_	_	_	_	1	2,178	_	_
Dutch Possessions	5	13,604	7	6,799	-	_	-	_	5	13,604	7	6,799
France	-	-	1	2,386	-	-		-	-	- ;	1	2,386
Saigon	-	-	18	16,768	-	_		-	-	-	18	16,768
China	- '	-	1	867	-	-	` -	-	-	- [1	867
Japan	1	1,893		-	-			-	1	1,893	-	-
Brunel	6	402	-	-	-	-	-	-	6	402	-	_
Philippine Islands	1 }	3,370	31	28,213	-		-		1	3,370	31	28,243
United States	1	1,699							1	1,699		
TOTALS OF BRITISH } AND OF FOREIGN }	75 !	48,832	160	121,248			, 1	767	75	48,832	161	122,015
TOTAL { Vessels			235				1				236	
(Tons		170,0)80				767			170	,847	

Note .- Victoria is the only port of entry or clearance in the Colony.

No. 8.—TOTAL VALUE of the IMPORTS and EXPORTS of MERCHANDISE, and of BULLION and Specie, in each of the Years 1901, 1902, and 1903.

				IMPORTS.			Exports. (a)	
	У ЕА	ARS.	Merchandisc.	Bullion and Specie (Treasure).	Total.	Merchandisc.	Bullion and Specio (Treasuro).	Тотаь.
1901		$$ $\left\{egin{array}{l} ext{Dollar} \ ext{\pounds} \end{array}\right.$	150.010	261,906 25,099	1,835,981 175,918	1,077,124 103,224	15,850 1,519	1,092,974 104,743
1902	•••	$$ \mathcal{E} \mathcal{E}	1 110 10-	269,600 23,028	1,918,743 166,455	1,168,733 99,829	30,212 2,581	1,198,945 102,410
1903		\cdots $\left\{egin{array}{l} ext{Dollar} \ oldsymbol{arepsilon} \end{array} ight.$	s 2,219,237 196,808	380,505 33,294	2,629,712 230,102	1,606,820 140,596	269,174 23,553	1,875,994 164,149

Note.—Conversions into £ sterling have been made at the rate of 1s. 11d. for 1901, 1s. 84d. for 1902, and 1s. 9d. for 1903.

(a) Inclusive of the value of the exports in Native boats to the neighbouring coast ports.

No. 9.—Total Value of Imports and Exports from and to each Country during the Year 1903.

						Exponts. (a)	7
	Countr	IES.		IMPORTS. Produce of Labuan.		Produce of other Countries.	Total.
Singapore British Nort Sarawak Brunei	th Borneo				Countries not	distinguished.	
	Total	•••	{Dollars &	2,629,712 230,102	181,377 15,870	1,694,617 148,279	1,875,994 164,149

Note.—Conversions into $\mathfrak L$ sterling have been made at the rate of 1x, 9d, per dollar, (a) Inclusive of the value of the exports in Native boats to the neighbouring coast ports.

No. 10.—QUANTITIES and VALUE of PRINCIPAL ARTICLES (including BULLION and SPECIE) IMPORTED from VARIOUS COUNTRIES during the Year 1903.

PRINCIPAL ARTICLES.	Quantities.	Value.	PRINCIPAL ARTICLES.	Quantities	Value.
	—	Dollars, 17,496 274,209 103,872 269 367,773	Oil: Kerosene Other Opium Provisions Rattans Sago Flour Salt Salt Spirits and Wine Sugar Timber Gree also "Rattans")	Piculs 17,752 Piculs 3,118 Piculs 3,771	Dollars. 22,564 29,699 40,839 129,779 68,050 308,313 5,455 52,545 29,754 7,462
Cutch Dannar and Copal I Gutta Percha Rubber, Raw Hides and Horns I Honware Machinery Matches	"iculs 4,498	112,225 79,272 78,998 39,840 17,082 4,630 72,096 7,632	Tobacco Bullion and Specie (Treasure) TOTAL VALUE OF ALL ARTICLES IMPORTED (INCLUDING BULLION AND SPECIE)	\$2,629 £230	62,016 380,505 742

Notes.—The countries from which the articles were imported cannot be stated.

The picul = 1331 lbs.

Conversions into £ sterling have been made at the rate of 1s. 9d. per dollar.

118 LABUAN.

No. 11.—QUANTITIES and VALUE of PRINCIPAL ARTICLES (including BULLION and SPECIE) EXPORTED during the Year 1903.

PRINCIPAL ARTICLES.	Quantities.	Value.	PRINCIPAL ARTICLES.	Quantities.	Value.
Cloth		Dollars. 85,767	Oil: Kerosene		Dollars. 18,718
Coal: Domestic Produce Foreign ,		147,959 115,074	Other	_	10,482
Total	. 27,161	263,033	Oplum	_	33,510
Cotton, Raw	Piculs.	380	Provisions		39,702
Grain: Rice and Paddy	Picula. 27,907	190,986	Rattans	Piculs. 12,645	68,008
Gums: Cutch	Tons. 1,157	112,225	Sago Flour: Domestic Produce Foreign ,,	Picula. 1,030 75,506	29,372 278,491
Damar and Copal	1	\$6.030	Total	76,536	307,863
Gutta Porcha	Piculs, 392	76,013	Spirits and Wine	Piculs,	37,381
Rubber, Raw	Piculs. 208	39,282	Sugar	1,179	14,370
Horns and Hides: Domestic Produce Foreign ,		1,040 15,509	Tobacco	Piculs. 174	13,870
Total	576	16,549	Bullion and Specie (Treasure)	_	269,174
Live Stock		4,085	TOTAL VALUE OF ALL ARTICLES EXPORTED (IN- CLUDING BULLION AND SPECIE) (a)	\$1,872 £164	•

Notes.—The several countries to which the articles were exported cannot be stated.

The picul = 1331 lbs.

Conversions into £ sterling have been made at the rate of 1s. 9d. per dollar.

(a) Inclusive of the value of Exports in Native boats to the neighbouring coast ports.

No. 12.—RATES of CUSTOMS DUTIES LEVIED upon DUTIABLE ARTICLES IMPORTED and EXPORTED during the Year 1903.

Artic	dles.			RATES OF D	
Import 1	OUTIES.				
Beer and Porter (a)	S		per gallon	Dollars 0	cents. 25
Spirits and Liqueurs (a):-	אין א	r doz, reput	ed gt. hottles	0	50
Gin	•••	per casa	of 15 flasks	7	50
Liqueurs, absinthe, cordials, spirituous liquors, bever bitters of all kinds, containi (small bottles)			reputed qts.	4	00
Other spirits		S	per gallon	1	50
Other sparies	***	per doz	reputed qts	3	00
Wines (a) :					
Sparkling	•••	per doz,	reputed qts.	4	ŌÜ
Still: If under \$8 per dozen in val	ue	{ per doz.	per gallon reputed gts.	•	50 00
If over " " "	•••	}	per gallon	1	00
Tobacco (b) :		(per nos	repaira qu.	(\$14 per case of	140 packages
Chinese	•••	•••	•••	of 6 tabils e	200 packages
Java, Sumatra, Palembang, an	d dry na	itive	per kati	50 cts. to 3rd then 70 cts.	
Borneo	•••	pe	r 1,000 belei	Ų	50
European, American, Philippin	r, and a	ll other tob	acco per lli.	0	80
Cigars and cigarettes	•••	***	per lb.	0	80
Export	Duty.				
Conl	•••	***	per ton	3 <i>4</i> .	(e)

Note.—The Kati = $1\frac{1}{2}$ lbs. The Tabil = $1\frac{1}{2}$ ozs.

No. 13.—ESTIMATED NUMBER of LETTERS, POST CARDS, NEWSPAPERS, TELEGRAMS, &C., DEALT WITH from and to PLACES outside the Colony in each of the Years 1901, 1902, and 1903.

Years.	Letters.	Post Cards.	Book Packets, Samples and Circulars,	Parcels.	Newspapers.	Telegrams.
1901 1902 1903	No. 84,694 89,302 108,221	No. 2,270 3,376 4,870	%o. 15,989 - 16,074 21,199	No. 1,727 2,107 2,937	No. 37,951 41,852 39,090	No. 667 689 not stated

Net.-There is one Post Office and one Private Telegraph Office in Labuan.

⁽a) The right of levying duty on Beer, Spirits, Liqueurs, and Wines imported was formed in 1903.

(b) The Government collects the duty on tobacco, and received \$2,503 in 1903.

(c) This duty is virtually a royalty on the produce of the Coal Point mines. On coal sold locally and exported, the royalty was 30, per ion, and 1d, per ton on seven coal.

120 LABUAN.

No. 14.—Number of Money Order Offices and Amount of Money Order Transactions between the Colony and Places Abroad in each of the Years 1901, 1902, and 1903.

		Years			NUMBER OF MONEY ORDER	Amount of Mo	ONEY ORDERS.
			•		Offices.	Issued.	Paid.
		,				Dollars.	Dollars.
1901		:	•••		1	18,877	841
1902		;			1	15,428	781
1903	•••			•••	1	14,555	735
		·					

PRIVATE RAILWAY.—There were 14 miles of line open for traffic at the end of 1903.

This railway connects the Coal Point Mines with Victoria Harbour.

Particulars as to Receipts and Working Expenditure cannot be given.

No. 15.—QUANTITY and VALUE of COAL PRODUCED in each of the Years 1901, 1902, and 1903.

1		YEAR	s.		Quantity.	VALUE.	
1901 1902 1903				 	Tons. 18,119 19,098 13,943	£ 16,495 15,493 12,946	

Note.—Conversions into £ sterling have been made at the rate of 1s. 11d. for 1901, 1s. 8½d. for 1902, and 1s. 9d, for 1903.

No. 16.—Average Prices of Various Articles of Use or Consumption in each of the Years 1901, 1902, and 1903.

		•	ARTIC	7 700					Average Prices.	
			ARTIC	ues.				1901.	1902.	1903.
Live Stock Horned Horses Sheep Goats Swine	Cattle		es) 	•••	•••	•••	each " " "	\$ cts. 13.00 to 18.00 40.00	\$ cts. 13.00 to 18.00 50.00 , 80.00 10.00 , 15.00 2.00 , 5.00 15.00 , 18.00	\$ cts. 13.00 to 18.00 50.00 , 80.00 10.00 , 15.00 2.00 , 5.00 15.00 , 18.00
Butter, Sa	lt	•••	•••	••••	•••	. :	ner lb.	0.75	0.75	0.75
Cheese	•••	•••	•••	•••	•••	•••	,,	0.60	0.60	0.60
Milk (fres	h)		•••	•••	pe	r repu	ted qt.	0.10	0.10	0.10
Beef		•••	•••	•••	•••	•••	per lb.	18 to 20 cents.	18 to 25 cents.	18 to 25 cents.
Mutton	•••	•,•	•••	•••	•••		,.	0.50	0.50	0,40
Pork	•••	•••	•••	•••		•••	,,	0.38	25 to 38 cents.	25 to 38 cents.
Rice	•••	•••	•••	•••	•••	•••	,,	0,05	0.07	0.07
Coffee	•••	•••	•••	•••	•••	•••	,,	25 to 35 cents.	25 to 35 cents.	25 to 35 cents.
Tea	•••	•••	•••	•••			,,	65 ,, 75 ,,	65 ,, 70 ,,	65 to 70 cents.
Sugar		•••	•••	•••	•••		,,	0.12	12 ,, 14 ,,	12 to 14 cents.
Salt	•••	•••	•••	•••	•••	•••	"	0.05	0.05	0.05
Brandy	•••	٠٠.		•17	2	per do:	en qts.	25.00	25.00	25.00
Beer	•••	•••				,, ,	,, ,,	4.50	4,50	4,50
Tobacco (Ameri	can)		•••			per lb.	2,00	2,00	2,00
Wheaten	Bread		•••		• - •	.,,	11	8 to 10 cents.	8 to 10 cents.	8 to 10 cents.
Wheaten 1	Flour		•••	p	er bag	(46 to	50 768.)	2.50 to 3.00	2.50 to 3.00	2.50 to 3.00

LABUAÑ. 121

No. 17.—RATES of WAGES for VARIOUS DESCRIPTIONS of LABOUR in each of the Years 1901, 1902, and 1903.

DESCRIPTION OF LABOUR.		RATES OF WAGES.	
DESCRIPTION OF DABOUR.	1901.	1902.	1903.
Prædial (Kandayan, Tutong, and Brunei <i>per day</i> Malays).	35 to 40 ets.	35 to 40 cts.	40 to 70 cts.
Domestic: Cooks per annum	\$114 to \$180	\$144 to \$180	\$144 to \$180
Nurses	\$180 "\$300	\$180 ,, \$300	\$180 ,, \$300
Other "	\$108 ,, \$180	\$108 ,, \$180	\$128 ,, \$180
Trades: Engine drivers (Malays) ,,	\$300 ,, \$360	\$300 " \$360	\$300 ,, \$ 360
Smiths (Chinese) per day	\$1	\$1	\$1
Carpenters: Malay ,,	50 cts.	50 cts.	60 to 70 cts.
Chinese ,,	80 cts.	80 cts.	80 cts. to \$1
Masons (Chinese)	80 cts.	80 cts.	80 cts.

No. 18.—Meteorological Observations taken in Labuan (42 feet above sea-level) in each , of the Years 1902 and 1903.

`					Dire	FALL.					
Mo	orths	•			1902.			1903.		Itali	rauu,
				Absolute Maximum.	Absolute Minimum.	Mean.	Absolute Maximum.	Absolute Minimum.	Mean.	1902.	1903.
January				Deg. Fah.	Deg. Fah. 72	Deg. Fah. 81·1	Deg. Fah. 92	Değ. Fah. 74	Deg. Fah. 84·2	Inches. 20.8	Inches. 0.5
February	•••	•••		88	72	80.1	90	73	82.4	7:3	1.0
March	•••	•••	•••	90	73	81.6	91	74	83·1	6.8	12.7
April		•••		89	74	82.7	93	75	87:3	17:3	4.0
Мау	•••		.:	91	7-1	83.8	92	75	85-1	11.9	8.2
June	•••	•••		90	7-1	82.8	91	73	83.6	9·1	20.2
July				90	73	82.8	92	75	84.6	11.0	12.0
August			•••	90	72	82.5	90	75	83.0	22.5	17.2
September		•••		89	72	82.9	89	74	82.5	9.2	16.4
October		•••	•••	93	72	82.6	89	73	82.6	25·1	17.7
November		•••		91	73	83.4	89	74	81.7	16.6	16.7
December	•••		•••	91	74	83.2	89	74	81.0	10.9	11.2
For	THE ?	Year		93	72	82.5	93	73	83*4	168.5	138.4

HONG KONG.

No. 1.—Area, and Population of each Sex, according to the Census taken in January of each of the Years 1897 and 1901.

April	Vruna	-		Population.	
AREA.	YEARS.	-	Males.	Females. TOTAL.	
Sq. miles.	1897 (Census).	Civil Population Floating Population, and Shipping Naval and Military TOTAL	21,807	No. 59,454 208,039 11,916 33,723 - 5,118 71,370 246,880	
30.5	1901 (Census).	Civil Population Floating Population, and Shipping Naval and Military TOTAL	25,402	63,045 243,805 14,698 40,100 — 13,237 77,743 297,142	

Note:—The above figures are exclusive of the area and population of land leased on the Kowloon Peninsula to the British Government in 1898. The area is about 376 square miles, and the population was estimated to number 102,254 persons in 1901.

No. 2.—Number of Births and Deaths registered as occurring in the British and Foreign Community and among the Chinese in each of the Years 1901, 1902, and 1903.

		BIRTHS.			DEATHS.	
<u></u>	Males.	Females.	Total.	Males.	Females.	TOTAL.
		<u> </u>	19	01.		
British and Foreign Community	No. 124	No. 116	No. 240	No. 320	No. 92	No. 412
Chinese Community	552	296	848	3,969	2,693	(a)6,670
TOTAL	676	412	1,088	4,289	2,785	(a)7,082
		·	190)2.	·	<u> </u>
British and Foreign Community	123	111	234	247	105	352
Chinese Community	633	333	966	4,291	2,119	(b)6,431
TOTAL	756	444	1,200	4,538	2,224	(b)6,783
			19	03.	·	···
British and Foreign Community	150	135	285	236	72	(c) 309
Chinese Community	521	228	749	3,281	2,554	(d)5,860
TOTAL	671	363	1,034	3,517	2,626	6,169

NOTE.—It is stated in the Report on the Blue Book for 1903 that "the excess of deaths over births is explained by the fact that thousands of Chinese families are represented in Hong Kong by men culy, and that a large proportion of the population of the Colony is a floating population of adult males. It should also be added that a large proportion of births among the Chinese remains unregistered."

- (a) Including 8, sex unknown. (b) "21, """ (c) "1, """" (d) "25, """

No. 3.—Number of Government and State-Aided Schools and Scholars of each Sex on the Rolls in each of the Years 1901, 1902, and 1903.

	NUMBER OF		OLARS ON THE ROL	LS.
KIND OF SCHOOL.	Schools.	Males.	Females.	TOTAL.
		190	l.	
Government (a) State-aided	13 71	No. 2,250 2,869	No. 584 2,377	No. 2,834 5,246
Тотац	. 84	5,119	2,961	8,080
		190	2,	
04.4	13 67	2,116 2,511	445 2,302	2,561 4,813
TOTAL	80	4,627	2,747	7,374
		190	3.	
001-13-3	13 69	2,217 3,073	431 2,332	2,648 5,405
TOTAL	82	5,290	2,763	8,053

Note:—The information given in the above table is incomplete, the particulars for a few State-aided schools not being available.

available.

(a) Inclusive of Queen's College, with 1,483 scholars on the rolls in 1901 and 1,484 in 1902 and 1903, but exclusive of the Belilios Reformatory, for which particulars are not available.

(b) Exclusive of one Government school, particulars for which are not available.

No. 4.—Number of Persons Apprehended by the Police or Summoned before the Police Magistrates, and Number Convicted and Acquitted in the Superior and Inferior Courts of the Island (exclusive of the Marine Magistrate's Court), in each of the Years 1901, 1902, and 1903.

Number of Persons	s App	REHENDED O	R SUMMONEI) ,,, ,,,			$\dots \begin{cases} 1901 \\ 1902 \\ 1903 \end{cases}$	17,067 18,057 16,442
				Number o	f Persons C	ONVICTED.		Number of Persons
		YEARS.	For Gambling.	For Offences against Property	For Offences against the Person.	For other Offences.	TOTAL.	ACCQUITTED OR DIS- CHARGED.
In Inferior Courts	{	1901 1902 1903	1,447 1,290 1,037	1,911 2,042 2,519	805 831 849	10,368 11,836 9,837	14,531 • 16,002 (a) 13,747	2,276 2,236 Not stated.
In Superior Courts	{	1901 1902 1903	 	7 7 37	54 55 56	21 12 13	82 74 106	16 24 72

(a) Sie in original.

No. 5.—Number of Persons Apprehended by the Police or Summoned before the Marine Magistrate, and Number Convicted and Acquitted in the Marine Magistrate's Court, in each of the Years 1901, 1902, and 1903.

							1901.	1902.	1903.
	MARIN	е Мас	ISTRA'	ге'в С	OURT.		No.	No.	No.
Per	ons Apprehende	d or S	ummo	ned			 50	83	25
١,	, Convicted		•••	•••		•••	 47	78	19
	, Acquitted	•••		•••			 3	5	6

124 HONG KONG.

No. 6.—Total Gross Amount of the Public Revenue and Expenditure in each of the Years 1901, 1902, and 1903.

	1901.	1902,	1903.
REVENUE Dollars	4,213,983	4,901,074	5,238,858
(£	403,840 4.111,722	418,633 (b)5,909,549	458,400 5,396,669
EXPENDITURE (a) $\left\{ \begin{array}{cccccccccccccccccccccccccccccccccccc$	394,040	(b)504,774	472,209

Note.—Conversions into £ sterling have been made at the rate of 1s. 11d. per dollar for 1901, 1s. 8½d. for 1902, and at 1s. 9d. for 1903.

(a) Inclusive of payments into the Sinking Fund for the redemption of the debt.

(b) It is stated in the Finance returns that the increase was, for the most part, due to the plague.

No. 7.—Gross Amount of the Various Branches of the Public Revenue and Expenditure during the Year 1903.

Branches of Revenue.	GROSS AMOUNT.	BRANCHES OF EXPENDITURE.	Gross Amount,
Light Dues	Dollars. 74,960	Governor and Legislature	Dollars. 83,471
Rents:		Colonial Secretary's Department	74,148
Lands		Treasury	48,876
Stone Quarries	00'000	Registrar-General's Department	35,150
Slaughter Houses	98,086		
Other	32,310	Public Works and Sanitary Depart-	(a) 619,228
Stamp Duties	509,159	Post Office	334,177
Assessed Taxes (Police, Lighting, &c.,	942,233		•
Rates)	1	Audit Department	15,149
Licences:	}	Harbour-Master's Department	123,373
Arms		Land Court	39,540
Opium Monopoly Spirit Retailers', &c	017,000	Lighthouses	35,563
Pawnbrokers' Boat, Junk, Steam Launch, and	94,896	Bacteriological Department	12,039
Chinese Passenger Ship	f 10,002		•
Carriages, Chairs, &c Other	108,977 59,331	Magistracy	38,046
Fines and Forfeitures	85,039	Police	650,998
	,	Judicial Departments	137,622
Fees of Court	25,514	Ecclesiastical	2,000
Fees of Office, Reimbursements-in-aid, &c.	: 1	Education	130,620
Surveying Steam Ships	34,208		•
Emigrants (Medical Examination) Chinese Emigrants' Certificates	1 0'00"	Observatory	22,781
Registration of Companies	8,697	Medical Departments	212,186
" " " Deeds Storage of Gunpowder	29,171 22,410	Botanical and Afforestation Department	31,924
Shipping and Discharging Crews and	24.003	Pensions, Retiring Allowances, and	
Sunday Cargo-working Permits		Gratuities	213,703
Hospital Patients, treatment of Queen's College	00'001	Charitable Allowances	3,558
Other	00,040		
Post Office	. 414,868	Charge on account of Public Debt	178,191
Profit on Subsidiary Coins	76,440	Works and Buildings : Ordinary	529,580
*** /		Extraordinary (including Water)	•
	,	Works, Survey of New Territory, Law Courts, Gaol Extensions, &c.)	649,831
Night-soil Contract	. 52,200	Transport Military Expenditure :	14,849
Premiums on Land Sales	. 510,166	Volunteer Expenses	37,966
Miscellaneous	. 55,927	Contributions to the Imperial Government towards Expenses	961,408
		Miscellaneous	160,742
Dollar	5,238,858	Dollars	5,396,669
TOTAL	458,400	TOTAL	472,209

Note.—Conversions into £ sterling have been made at the rate of 1s. 9d. per dollar.

(a) The increased expenditure is partly due to the inclusion of expenses on account of the plague previously charged to "Miscellaneous" services.

HONG KONG.

No. 8.—TOTAL AMOUNT of PUBLIC DEBT outstanding at the end of each of the Years 1901, 1902, and 1903, with the RATE of INTEREST Payable thereon.

RATE OF INTEREST.	Amount of	PUBLIC DEBT OU	ITSTANDING.		ANDING TO THE (IE SINKING FUND	
	1901.	1902.	1903,	1901.	1902.	1903,
3½ per cent	£ 341,800 ·	£ 341,800	£ 341,800	£ 20,364	£ 23,989 (a)	£ 26,694(a)

⁽a) Market value of securities.

No. 9.—Number and Tonnage of British and Foreign Vessels Entered and Cleared in each of the Years 1901, 1902, and 1903.

				ENT	ERED.			CLEARED.								
	YEARS.	BRITISH, FOREIGN.			To	TAL.	Brr	TISH.	For	EIGN.	Te	OTAL.				
		Vessels.	Tons.	Vessels.	Vessels. Tons.		Tons.	Vessels.	Tons.	Vessels.	Tons.	Vessels.	Tons.			
1901		 3,360	4,615,022	·	4,399,933		9,014,955	'	4,598,617	1	4,376,865	1	8,975,48 2 9,841,965			
1902		 3,552 4,229	4,786,401 5,633,562	,	5,081,085 5,325,731		9,867,486		5,616,734	i .	5,056,579 5,327,321		10,944,055			

Note.—The above figures are exclusive of Junks engaged in the Coasting Trade, but inclusive of those engaged in Foreign Trade. For number and tonnage of Junks engaged in both the Coasting and Foreign Trade, see Table No. 13.

No. 10.—Number and Tonnage of Vessels of Each Nation Entered and Cleared, with Cargoes and in Ballast, during the Year 1903.

			ENT	ERED.					CLE	ARED.	·····	
NATIONALITY OF VESSELS.	WITH CARGOES.		In BA	ALLAST.	То	TAL.	With (Cargoes.	In B	ALLAST.	То	TAL.
	Vessels.	Tons.	Vessels.	Tous.	Vessels.	Tons.	Vessels.	Tons.	Vessels.	Tons.	Vessels.	Tons.
British Sarawak Russian Swedish Norwegian Danish German Dutch Prench Portuguese Italian Austro-Hungarian Chinese Japanese Amorican Steam Launches trading to Ports outsidethe Colony. Other (b)	4 166 25 215 23 794 20 572 89 12 32 32 396 10,941 410 104	5,307,763 2,676 28,324 216,285 44,333 1,182,672 33,340 417,918 16,368 32,732 82,227 194,305 885,764 968,776 93,075	378 	325,794 2,457 5,418 101,898 4,343 164,740 1,235 5,642 948 21,717 60,639 401,237 48,699 7,593 164 2,758	585 93 12 42 345 15,803 468 114 1,765	5,633,562 2,676 30,781 27,364 321,183 48,676 1,347,612 31,575 423,560 17,316 32,732 106,944 1,347,001 1,017,383 216,987 93,239	13 26 191 17 752 18 567 80 13 39 11,312 390 104	5,185,967 21,203 21,691 186,950 35,156 1,136,561 28,801 407,199 13,752 33,526 105,549 226,454 1,116,314 858,228 212,059 92,470	275 3 6 5 122 10 184 17 12 - 3 19 4,651 79 11	130,767 2,007 6,578 4,972 128,645 13,520 205,695 6,976 15,372 3,402 1,854 27,063 235,144 163,655 8,193 769	4,220 3 19 31 313 27 936 22 584 92 23 343 15,963 469 115 1,765	5,616,784 2,007 30,781 26,666 1,312,256 35,777 422,571 17,154 13,526 107,403 253,517 1,351,458 1,021,783 220,252 93,259 4,660
TOTAL	19,204	9,738,191	5,615	1,221,102	24,819	10,959,293	19,530	9,684,883	5,486	1,259,172	24,966	10,944,035

Nota.—The tonnage of Sailing and Steam vessels of each nation entered and cleared cannot be given separately.

(a) Junks engaged only in the Foreign Trade. For particulars of Junks engaged in the Coasting Trade, see Table No. 13.

(b) Under no flag, the vessels not being registered.

126 Hong Kong.

No. 11.—NUMBER and TONNAGE of BRITISH and FOREIGN VESSELS ENTERED and CLEARED from and to each COUNTRY, with CARGOES and in BALLAST, during the Year 1903.

		WITH C	ARGOES.			In Ba	LLAST.		With	Cargoes A	and in B	ALLAST.
COUNTRIES FROM AND TO WHICH ENTERED AND CLEARED.	Bri	тіѕн	For	EIGN.	Brit	rish.	For	EIGN.	BRI	TISH.	For	EIGN.
	Vessels.	Tons.	Vessels.	Tons.	Vessels.	Tons.	Vessels.	Tons.	Vessels.	Tons	Vesšels.	Tons.
						ENTE	RED.					
United Kingdom British Possessions : Mauritius	143	424,271	23 3	82,415 3,357	_	_	_	_	143	424,271	23	82,415 3,357
India and Straits Settlements. Wei-hai-Wei	159 1	347,095 1.062	90 —	264,596	- 3	S,403	1 1 1 1 1 1 1 1 1 1 1 1 1 1 1 1 1 1 1	1,521	159 4	347,095 9,465	9ï _	266,117
North Borneo Australia and New Zealand.	23 40	43,260 74,214	20 12	21,798 29,053	_	=	=	Ξ	23 40	43,260 74,214	20 12	21,798 29,053
Canada Foreign Countries :	24	68,807	_	-	-	_	_	_	24	68,807		_
Continent of Europe Kiauchow Java and other Islands in the Indian Archipelago.	105	11,284	131 1 58	242,157 3,883 69,546	-	=	2	955 — —	- 4 105	11,284	133 1 58	243,112 3,883 69,516
Macao Philippine Islands Siam Cochin China Ports of Hainan and the Gulf of	913 162 14 50 16	577,824 208,640 18,877 57,779 13,699	799 80 294 144 327	78,999 189,599 339,221 155,828 236,889	28 - 1 6	336 37,897 	314 49 — — 2	16,528 68,571 — — 1,841	915 190 14 51 22	578,160 246,537 18,877 58,469 14,769	1,113 129 294 144 329	95,527 258,170 339,221 155,828 238,730
Tonquin. Coast of China Russia in Asia Japan Formosa United States "North Pacific"	1,896 	2,561,921 	12,961 1 241 81 84 3	1,792,713 3,154 552,367 65,799 297,645 1,404	331 3 3 -	267,245 2,155 5,967 2,031	$-\frac{4,865}{1}$ $-\frac{1}{2}$	801,774 	2,227 1 207 30 70	2,829,166 2,155 481,554 21,043 214,023	17,826 1 242 82 84 5	2,594,487 3,154 554,507 67,187 297,645 1,994
Totals of British } AND OF FOREIGN }	3,851	5,307,768	15,353	4,430,423	378	325,791	5,237	895,808	4,229	5,633,562	20,590	5,325,731
TOTAL { Vessels Tons		19, 9,738,	204 191				5,615 1,102			24, 10,959	819 293	
						CLEA	RED.					
United Kingdom British Possessions: Mauritius	48	154,110	11	•	1	2,198	_	_	49	156,308	11	42,126 4,559
India and Straits Settlements.	161 7	15,394	142	4,559 428,645	25	55,148	10	12,292	186	459,881 15,394	152	440,937
North Borneo Australia and New Zealand.	8 15	13,152 27,007	14 16	16,468 21,613	 4 2	5,013 2,616	- 5 1	6,659 1,640	12 17	18,165 29,653	19	23,127 23,253
Canada Foreign Countries :	21	60,000	-	_	-	_	_	-	21	60,000	-	-
Continent of Europe Kiauchow Java and other Is- lands in the In-	-13	28,062	16 6 10	71,599 10,350 10,905	_ 		= 6	7,756	$-\frac{1}{27}$	1,930	46 6 16	71,599 10,350 18,661
dian Archipelago. Macao Philippine Islands Siam Cochin China Ports of Hainan and the Gulf of	914 202 35 12 20	610,496 298,752 34,272 14,610 13,906	901 82 144 94 366	92,101 218,461 131,309 125,378 227,219	 14 2 47 11	33,812 4,030 58,178 14,791	177 12 72 55 75	16,093 10,154 66,246 59,655 83,028	914 216 37 59 31	610,496 332,564 38,302 72,788 28,697	1,081 91 216 149 441	108,194 228,615 197,555 185,033 310,247
Tonquin, Coast of China Russia in Asia Japan Formosa United States South America "North Pacific"	2,266 1 155 31 33 —	3,018,863 2,158 361,446 29,319 93,701 4,056	13,495 8 180 5 52 1 5	2,420,894 8,431 464,569 4,473 194,140 1,332 4,344	79 -76 - - - -	100,219	4,645 1 98 - 2 1 1	369,475 617 188,740 	2,845 1 231 31 33 — 2	3,119,112 2,158 493,155 29,319 93,701 4,056	18,140 9 278 5 54 2 6	2,790,369 9,048 653,309 4,473 197,137 3,270 5,459
TOTALS OF BRITISH }	3,915	5,185,967	15,585	4,498,916	275	480,767	5,161	828,405	4,220	5,616,734	20,746	5,327,321
TOTAL { Vessels Tons		19 9,684	530 ,883			1,259	,436 ,172			24 10,944	,966 ,055	

Note.—The above figures are exclusive of Junks engaged in the Coasting Trade, but inclusive of those engaged in Foreign Trade. For number and tonnage of Junks engaged in both the Coasting and Foreign Trade, see Table No. 13.

No. 12.—Number and Tonnage of Vessels Entered and Cleared at each Port, with Cargoes and in Ballast, during the Year 1903.

			<u> </u>	ENT	ERED.					CLE.	ARED.		
Ports.		With (CARGOES.	In B	ALLAST.	То	TAL.	With (CARGOES.	In Ba	LLAST.	То	TAL.
		Vessels.	Tons.	Vessels.	Tons.	Vessels.	Tons.	Vessels.	Tons.	Vessels.	Tons.	Vessels.	Tons.
Aberdeen		299	8,424	13	419	312	8,843	49	1,101	198	3,111	247	4,212
Cheung Chaú		244	3,472	42	465	286	3,937	97	1,821	193	2,094	290	3,915
Hunghòm		543	9,854	112	2,870	655	12,724	233	6,727	429	6,012	662	12,739
Shau-Ki Wán		362	5,670	132	5,946	494	11,616	297	_ 11,176	250	4,706	547	15,882
Stanley	•••	23	807	4	66	27	873	18	922	7	38	25	960
Tai 0		76	3,244	14	. 521	90	3,765	52	2,178	36	1,652	88	3,830
Victoria	•••	15,637	9,528,121	4,004	1,050,061	19,641	10,578,182	16,924	9,452,824	2,769	1,114,173	19,693	10,566,997
Sham-Shui-po		1,999	178,245	1,291	160,732	3,290	338,977	1,853	208,025	1,538	127,233	3,391	335,258
Other		21	354	3	22	24	376	7	109	16	153	23	262
TOTAL	•••	19,204	9,738,191	5,615	1,221,102	24,819	10,959,293	19,530	9,684,883	5,436	1,259,172	24,966	10,944,055

Note.—The above figures are exclusive of Junks engaged in the Coasting Trade, but inclusive of those engaged in Foreign Trade. For number and tonnage of Junks engaged in both the Coasting and Foreign Trade, see Table No. 13.

No. 13.—Total Number and Tonnage of Junks Entered and Cleared, with Cargoes and in Ballast, distinguishing those engaged in the Coasting Trade, during the Year 1903.

		···	ENT	ered.					CLEA	RED.		
_	WITH C	ARGOES.	In Ba	LLAST.	То	TAL.	Wirn (Cargoes.	In Ba	LLAST.	То	TAL.
	Vessels.	Tons.	Vessels.	Tons.	Vessels.	Tons.	Vessels.	Tons.	Vessels.	Tons.	Vessels.	Tons.
Junks.				1							 	
Coasting Trade	 8,705	306,472	20,467	761,327	29,172	1,067,799	6,151	217,520	22,892	851,195	29,043	1,068,715
Foreign Trade	 10,941	885,764	4,862	161,237	15,803	1,317,001	11,312	1,116,314	4,651	235,144	15,963	1,351,458
TOTAL	 19,616	1,192,236	25,329	1,222,564	44,975	2,414,800	17,463	1,333,834	27,543	1,086,339	45,006	2,420,173

TRADE RETURNS:—There is no Customs House in Hong Kong, and no complete Returns of Trade can be given—the quantities of the Imports and Exports of Opium only being available.

No. 14.—Number and Description of Live Stock in each of the Years 1901, 1902, and 1903.

No. No. No. No. No. No. No. No. No. No. 287 1902 192 782 6 334 1903 218 1,127 9 130		YEARS,	ì	Horses.	HORNED CATTLE.	Ѕневр.	GOATS.
	1901				No. 923		No. 287
1903 218 1.127 9 130	1909	·		192	782	6	384
1,111	190:	3		218	1,127	9	130

No. 15.—Average Prices of various Articles of Use or Consumption in each of the Years 1901, 1902, and 1903.

	I	Artic	LES.			1	901				1	902				1	903		
Wheaten :	Flour		ner per	Bag (50 lbs.)	Dolla	rs ets	. I	ollar 2	s ets. 30	Dollar 2	rs ets	. E	olla 3	rs ets.	Dollar 2	r? ets 75	to	ollar 2	ets.
Wheaten :	Bread		•••	per Lb.	0	05	17	0	08	υ	04	,•	0	09	0	04	"	0	09
Horned Ca	attle	•	•••	per Head	8	00	,,	60	00	12	00	**	75	00	14	00	**	60	00
Horses	•••	•••	•••	27		From		100	00	:	From		100	00	1	From	ı	100	00
Sheep	•••		•••	,,	9	00	to	12	00	9	00	to	15	90	10	00	to	14	00
Goats		•••	•••	,,	5	00	17	6	00	6	00	,,	8	00	6	00		.8	00
Swine	•••	•••	•••	"	3	00	"	35	00	16	per			00	18		pic to		00
Milk	•••		•••	per Quart		20	ets	3,			24	cts	٠.		0	20	"	0	24
Butter, Sa	lt	•••	•••	per Lb.	0	45	to	0	85	0	85	to	1	00	0	85	"	1	00
" Fı	esh (a)	•••	;;		\$ 2	40	ets.		0	90	,,	ı	10	0	90	"	1	10
Cheese				,,	0	40	to	0	60	0	45	.,	0	60	0	45	٠,	0	50
Beef				11	0	11	,,	0	20	0	16	,,	0	13	0	16	,,	0	18
Mutton	•••		•••	,,	0	25	٠,	0	30	0	22	"	0	32	0	. 22	17	0	24
Pork	•••	•••	••.	,,		\$ 0	18	cts.		0	18) i	0	22	0	20	"	0	28
Rico	•••			"	0	031	to	0	05	0	05	,,	0	08	0	05	**	0	06
Coffee	•••		•••	,,		40	cts	١.		0	45	.,	0	ទីប	0	25	,,	0	30
Tea	•••			,,	0	20	to	0	50	0	90	,,	1	00	0	90	,,	1	00
Sugar	•••		•••	,,	0	07	,,	0	08	0	08	,,	0	10	0	07	,,	0	08
Salt, Tabl	e	•••	•••	in 2 Lb. Jars		25	ct	₹.		0	25	,,	0	50	0	26	11	0	28
Brandy		•••	per .	Dozen Quarts	6	50	to	24	75	8	00	,,	30	00	8	00	,,	30	00
Wine	•••	•••	-	, ,	7	25	"	45	00	9	00	"	25	00	9	00	,,	25	00
Beer	•••	•••		,, ,,		\$ 4		ets.		4	50	"	5	00	4	50	,,	5	00
Товнесо (Cake)		•••	per Lb.	0	30	to	0	45	0	25	,,	0	50	o	25	,,	0	50
" in	Tins	•••		• "	1	00	"	1	10	0	60	••	ı	00	0	60	to	1	00

(a) Supply very limited.

No. 16.—Average Rates of Wages for various Descriptions of Labour in each of the Years 1901, 1902, and 1903.

DESCRIPTION OF LABOUR.	1901,	1902.	1903,
Domestic Servants employed by Chinese per Annum Chinese employed by Foreigners "	\$12 to \$48 (a) \$48 ,, \$180	\$12 to \(\tau\) \$48 ,, \$180	\$12 to \$48 (a) Not stated.
Prædial	Paid in kind.	Paid in kind.	Paid in kind.
Trades (Chinese Workmen) per Annum	\$36 to \$72 (a)	\$36 to \$72 (a)	\$96 to \$108 (a)
Ordinary competent Mechanics: Blacksmiths and Fitters per Day	30 cts. to \$1 50 cts.	60 cts. to \$1 50 cts.	60 cts. to \$1 50 cts.
Carpenters and Joiners "	20 cts. , 75 cts. (a)	50 cts. ,, 75 cts. (a)	50 ets. " 75 ets. (a
Masons and Bricklayers "	20 cts. " 50 cts. (a)	50 cts. ,, 60 cts. (a)	50 cts. " 60 cts. (a
Labourers ,,	20 cts. " \$1	25 cts " \$1	25 cts. ,, \$1

(a) With board and lodging.

129

No. 17.—Abstract of Meteorological Observations taken at Hong Kong (109 feet above sea-level) in each of the Years 1902 and 1903.

				TEMPERA	TURE OF TI	ie Air in t	HE SHADE.		Mean H	UMIDITY		
Mont	нs.			1902.			1903.		(Complete	Saturation 100).	RAIN	FALL.
			Absolute Maximum,	Absolute Minimum.	Mean.	Absolute Maximum.	Absolute Minimum.	Mean.	1902.	1903.	1902.	1903.
January		•••	Deg. Fahr. 78·0	Deg. Fahr. 48.5	Deg. Fahr. 63·1	Peg. Fahr. 73.8	Deg. Fehr.	Deg. Fahr. 58:3	Per cent.	Per cent.	Inches.	Inches.
February			75.3	40•5	59-5	72.8	41.9	59-1	60	73	0.0	02
March	••	•••	79.5	53•7	68-1	79.8	56.2	66.3	81	89	0.2	2.7
April	•••		86.8	56.8	73-1	83.5	62.0	72:4	83	83	1.8	4.7
May	•••	•••	89-1	70.6	79-4	87.0	66.3	75:4	84	87	26.7	14.0
June	•••	•••	89.3	71.9	80.3	90.5	73.4	82.0	83	82	15.2	25.0
July	•••		92.2	74.0	81.8	92.4	73.8	81 7	82	81	16:3	11.2
August	••	•••	90.6	74.2	81.8	91.2	73-1	80.9	83	85	26.5	15.0
September	•••		91.2	69-6	80.8	87.7	73.0	78.6	55	84	0.6	16 6
October			86.3	65.4	76.7	87:1	57-4	76.1	70	70	0.9	1.7
November			80-1	62.8	71.5	85:3	46.7	67-2	74	62	5-4	1-1
December			76-9	51-1	64.6	74.7	45.8	61·1	75	56	3.0	01
FOR THE	YEAR	·	92.2	40.2	73-4	92.4	41.9	71-5	16	77	97.5	53.7

AUSTRALIA:-NEW SOUTH WALES.

No. 1.—Area, and Population of each Sex, according to the Census taken in each of the Years 1891 and 1901 and as estimated on 31st December, 1903.

Area,	YEARS.	Population. (a)			
	I LARS.	Males.		TOTAL.	
Square Miles.	1891 (Census of 5th April) 1901 (,, of 31st March) 1903 (Estimated)	612,562 712,456 754,632	519,672 646,677 676,997	1,132,234 1,359,133 1,431,629	

Note,—The population of Sydney and Suburbs at the Census of 1901 was 481,830.

(a) Including Chinese and Aborigines. In 1901 the Chinese numbered 11,263, and the Aborigines 4,287.

No. 2.—Number of Births and Deaths of Each Sex, and Number of Marriages, in each of the Years 1901, 1902, and 1903.

BIRTHS.		DEATHS		DEATHS.			
I EARS.	Males.	Females	TOTAL.	Males.	Females.	TOTAL.	Marriages,
1901 1902 1903	19,149 19,322 18,377	18,726 18,513 17,589	37,876 37,835 35,966	9,327 9,535 9,428	6,694 7,111 7,069	16,021 16,616 16,497	10,538 10,486 9,769

No. 3.—Number of Immigrants and Emigrants of each Sex, by Sea and by Land, from and to various Countries, in each of the Years 1901, 1902, and 1903.

Countries.	Immigrants.			EMIGRANTS. (a)		
Coustries,	1901.	1902.	1903.	1901.	1902.	1903.
By SEA:— United Kingdom Australian States New Zealand "China, India" Other British Possessions Other Foreign Countries	4,579 46,982 13,706 1,191 2,252 7,429	4,864 46,899 13,161 1,410 6,080 8,777	4,249 42,529 12,868 1,755 2,313 6,856	5,221 43,426 12,169 1,290 2,953 4,421	5,956 36,540 12,803 1,461 6,386 4,254	5,136 34,909 13,204 2,007 4,293 4,077
Males Females	50,234 25,905	54,942 26,249	46,121 24,449	44,332 25,168	43,431 23,969	39,529 24,097
Total by Sea	76,139	81,191	70,570	69,500	67,400	63,626
Br Land :— (b) Males Females	56,341 31,132	52,128 27,381	54,320 27,464	68,025 23,000	57,032 29,275	56,004 28,185
TOTAL BY LAND	87,473	79,509	81,784	101,025	86,307	84,189
TOTAL BY SEA AND BY LAND	163,612	160,700	152,854	170,525	153,707	147,815

Note.—The number of males and females who migrated from and to each country cannot be separately stated. State-assisted immigration has ceased since the year 1899.

(a) Including allowance made for unrecorded departures by sea.

(b) " " traffic other than by railways.

No. 4.—Number of Schools, of Teachers Employed therein, and of Scholars on the Rolls and in Average Attendance, together with the Amounts granted by Government and raised by Voluntary Contributions, &c., for State Schools, in each of the Years 1901, 1902, and 1903.

					Son	OLARS.		STATE EXPEN- DITURE (net). (0)	
YEAR	s.	NUMBER OF SCHOOLS.	Number of Teachers.	Ои	THE ROLLS.	(a)	In Average		VOLUNTARY CONTRI- BUTIONS, FEES, &C.
				Males. Females.		Тотаь.	ATTEN- DANCE.	(1100). (0)	1, (60)
					STATE SO	нооьз. (b)		-	
1901		2,819	5,237	No. 127,451	No. 115,022	No. 242,473	No. 151,969	£ 682,281	£ 89,986
1902		2,847	5,127	129,764	111,530	214,294	156,430	730,750	94,384
1903	;	2,863	5,565	129,672	114,493	214,165	151,901	780,332	92,320
			PRIVAT	E (DENOMIN	ATIONAL ANI	Undenomi	national) Sc	moors.	
1901	•••	889	3,353	26,608	33,671	60,282	48,137	<u> </u>	-
1902		868	3,339	26,035	32,901	58,939	47,195	-	-
1903		811	3,368	25,518	32,710	58,258	46,982	-	_
			REPORMATO	TY AND INDU	strial Scho	OOLS AND CH	ARTTABLE IN	STITUTIONS.	
1901		11	51	869	455	1,324	h r	_	_
1902		15	41	966	514	1,180	Not stated.	-	_
1903		15	52	976	490	1,466	staten.		-

(a) For the State Schools, the number of individual scholars attending school in the year is given, deductions being made for scholars attending more than one school during the year; and for the Private and other Schools the number of scholars on the rolls in the December quarter is given.

(b) Sydney Grammar School is included with the State Schools, but the four colleges affiliated to the University of Sydney are excluded from the table.

(c) Exclusive of residence allowances to Schools (estimated at £35,000 in each of the above-mentioned years), and endowments of Cadet Corps, amounting to £7,369 in 1901, £6,021 in 1902, and £5,738 in 1903.

No. 5.—Number of Persons Apprehended or Summoned, Convicted, and Acquitted in each of the Years 1901, 1902, and 1903.

NUMBER OF PERSON	s Агрики 	ended or Su	anoned			(1991 1902 (1903	58,681 60,373 61,394
			Химнки	or Persons Co	SVICTED.		Number of Persons
No diplom as	YEARS,	For Offences against Property.	For Offences against the Person.	For Offences against Good Order.	For other Offences,	TOTAL.	Acquitte, or Dis- charged,
ſ	1901	2,973	1,674	31,995	9,320	48,962	8,457
In Inferior Courts	1902	3,533	1,651	36,430	9,159	50,776	8,326
Į	1903	3,759	1,516	35,386	10,718	51,379	8,596
ſ	1901	476	179	12	63	730	(4) 484
In Superior Courts	1902	548	146	16	65	773	(b) 151
l	1903	633	153	28	82	896	ەدە. (<i>ا</i>)

(a) Including "Offences against the person and property."
 (b) Including cases in which the Jury disagreed.

21405-1

No. 6.—Business of Supreme and Circuit Courts (Civil Side), and of the Divorce and Matrimonial Causes Court, in each of the Years 1901, 1902, and 1903.

							1901.	1902.	1903.
COMMON LAW:						No.	2,890	3,533	4,030
Wiles Issued	•••	•••	•••	•••	•••	. 10.	2,030	0,000	1,000
Causes set down for her	iring	•••	•••	•••	•••	,,	280	264	300
Amount for which Jud	gments	were s	igned		•••	£	309,346	475,161	285,801
Equity:									
Originating Summons (cedure Act, 1900 ")	under"	Supre	me Cou	ırt Pr	0- }	No.	53	63	79
Statements of Defence	•••	•••	•••	•••	•••	**	87	86	91
Claims	•••	•••	•••	•••	•••	**	131	176	163
Petitions	•••	•••	•••	•••	•••	"	58	136	117
Summonses Motions	•••	•••	•••	•••	•••	11	114	86	96
Decrees and Orders	•••	• • •	•••	•••	•••	11	159	140	135
Master's Certificates	***	***	•••	•••	•••	11	668	797	806 377
master a Certificates	•••	•••	•••	•••	•••	"	296	406	3//
TESTAMENTARY;							~		
Probates	•••	•••				N_{θ} .	1,676	1,729	1,787
Amount sworn to	•••	•••	•••	•••	•••	£	6,210,296	5,188,311	6,345,098
Letters of Administrati	on			•••		No.	981	1,053	1980
Amount sworn to	•••	•••	•••		•••	£	793,163	619,279	834,784
DIVORCE AND MATRIMO: Divorce:	SIAL:							•	
Petitions filed Decrees nisi:	•••	•••	•••	•••	•••	No.	354	332	280
Made absolute						,,	233	206	51
Not made absolute			•••	•••	444	"	16	28	87
Petitions dismissed,	not pro	creded	with.	and	un-	"	- "	98	1
tried	••	***		•••		"	105	. ה ני	142
Judicial Separation:								1	1
Petitions filed	***	•••	•••	•••	•••	*1	33	37	30
Decrees granted	···	•••	•••	•••	•••		15	22	12
Petitions not proceed	el with	or dist	nizred				18	' 15	18

Note.-The figures for 1903 for "Divorce" and "Judicial Separation" are liable to revision.

No. 7.—STATEMENT of PROCEEDINGS in BANKRUPTCY in each of the Years 1901, 1902, and 1903.

			l'etitions i;	S BANKRUPTCY	Number	AMOURT OF			
	Years,		By Debtors, Executors, Trustees, &c.	By Creditors.	TOTAL.	OF SEQUESTRA- TIONS.	Liabilities Scheduled,	Assets Scheduled.	Court Fres,
1901			No. 359	No. 103	No. 462	438	£ 207,092	£ 103,478	& 3,465
1902	***	•••	373	112	485	458	281,201	124,427	3,891
1903	•••	***	364	117	183	463	230,429	123,037	1,041

No. 8.—TOTAL GROSS AMOUNT of the PUBLIC REVENUE and EXPENDITURE in each of the Years ended 30th June, 1901, 1902, and 1903.

_		1901.	1902,	1903,							
ł	Years ended 30th June.										
REVENUE (a) (c)		£ 10,885,543	£ 11,178,214	£ 11,532,231							
Expendituen (b) (c)	,	10,653,450	10,916,418	11,333,984							

(a) Exclusive of loans raised. (b) Exclusive of loans repaid and of expenditure from loans on public works, &c. (c) The balance of the Commonwealth Revenue returned to the Figure only is brought to account in the Treasury statement. See note (a) to the next Table on p. 135.

E 3

No. 9.—Gross Amount of the various Branches of the Public Revenue and Expenditure during the Year ended 30th June, 1903.

Branches of Revenue.	GROSS AMOUNT.	Branches of Expenditure.	GROSS AMOUNT.
STATE REVENUE.	£	STATE EXPENDITURE.	!
Customs	η -	Civil List:	, 20
Excise	(a)	Governor, Ministers, Judges, &c. Pensions (except Old Age Pensions)	49,005
Post Office		Old Ago Pensions: Administration of Act (b) Commission to Bank (b)	6,827 13,710
Stamp Duties: Probate, Settlement, and Companies'	210,415	Pensions	532,941
Death Duties.		тотан	ı 553,508 İ
Other	236,882		
Тотац	477,327	Land Appeal Court, President, and Members.	4,000
Licenses:		Executive and Legislative ; Allowances to Parliamentary Representatives.	35,014
To retail Fermented and Spirituous Liquors.	95,661	Miscellaneous	37,989
All other licenses	27,285	Тоты,	73,003
TOTAL	122,916		2 1 2 TA
	a y - Marine Miller Aller Andrewsky - American	Treasurer and Secretary for Finance and Trade: Treasury	
		Customs	· (a)
Income Tax	221,306	Stamp Duties Collection Land and Income Taxes	4,605 38,497
		Board of Health	29,022
		Expenses, Bubonic Plague (outstanding claims).	23,095
r 1 m	980 479	Department of Navigation :	i
Land Tax	320,653	Lighthouses	7,140
	72	Stores, Stationery, and Printing (Public	70,920 157,783
Land Revenue:		Departments). Postage and Telegraphic Messages	16,836
Auction Sales, Sales of Improved	119,770	(Public Departments). (a)	1
Lands, &c.		Glebe Island Abattoirs	2,498 5,497
		Interest on Savings Bank and Trust	148,555
Conditional Purchases:	10,222	Funds Deposits. Payment to Railway Department for	18,000
Deposits and Improvements Instalments and Interest	\$05,723	conveyance of Members of Parlia-	10,000
Balances	107,231	ment, Distinguished Visitors, School	
Homestead Selections (Improvements and Rent).	27,600	children, and others. Water and Sewerage Rates on Public	10,651
Pastoral Occupation:		Buildings. Public Debt Expenses: Commission on Payments in England	2,192
Pastoral Leases	78,799	by Government Financial Agents.	· ·
Conditional Leases	164,341 117,321	Management, &c. of Inscribed Stock Commission on Payment of Interest	
Homestead Leases	23,712	and Debentures, Sydney.	1
Annual Leases Settlement Leases	51,482 51,490	Exchange on Remittances Darling Harbour Resumptions :	7,758
Improvement Leases	42,691	Interest on compensation money	173,700
Western Land Division Leases	77,752	Other Expenses	2,621
Other Leases, &c Mineral Licenses and Leases, Mineral	9,540 48,174		33,382
Hights and Royalty on Minerals, &c.		TOTAL	830,549
Timber Licenses, &c Fees	33,081 36,783		
Miscellaneous	44,953	Postmaster-General	(u)
Total,	1,870,691	Chief Secretary: Departments of Chief Secretary,	33,531
		Statistician, and Auditor-General. Agent-General for the State	8,804
	1	Military and Naval Defence (c) Military Contingents to South Africa	(a) 13,243
Fines, Forfeltures, and Fees, &c. (other	158,056	Police	416,379
than Land Revenue, Pilotage, and School Fees).		Lunatic Asylums	147,239
convert conj.		1	
		Carried forward	647,659

21405--1

⁽a) The Customs, Excise, Postal, and Defence Departments are controlled by the Commonwealth Government. See note (a) on p. 135.

(b) The cost of administering the Old Age Pension Act is charged to the Department of the "Treasurer and Secretary for Finance and Trade."

(c) For amounts spent out of loans on Fortifications and Military Works, see Table No. 10.

No. 9.—Gross Amount of the various Branches of the Public Revenue and Expenditure during the Year ended 30th June, 1903—continued.

BRANCHES OF REVENUE.	GROSS AMOUNT.	Branches of Expenditure.	Gross Amoun
STATE REVENUE—cont.	£	STATE EXPENDITURE-cont.	£
Mint Receipts	16,316	Brought forward	647,659
Railway and Tramway Receipts:		Chief Secretary—cont. Asylums for the Infirm and Destitute and Charitable Allowances (includ- ing Grants to Hospitals, &c.) and	250,450
Railways	3,443,517 754,272	Poor Relief.	{
•		Aborigines Protection Board Federal Celebrations (outstanding	15,686 124
TOTAL	4,197,789	claims). Royal Visit in 1901, Decorations, &c.	390
		(outstanding claims). Coronation Celebration Expenses Commercial Agents in London, South	3,170 4,773
Navigation Department	3,155	Africa, &c.	
Harbour and Light Rates	31,582	Sydney Harbour Trust Parks, Recreation Reserves, Botanic	88,485 23,330
Harbour Dues	9,279	Gardens, &c. (See also under "Sec- retary for Lands.")	
Тотац	44,016	Municipal Rates on Government Buildings.	21,643
		Commissions, Inquiries, &c Miscellaneous	11,298 19,282
Pilotage Fees	28,844	Тотат, (а)	1,086,290
Rents, &c. (exclusive of land): Wharfage and Tonnage	156,921	Administration of Justice: Department of Attorney-General and Justice.	60,743
Rents of Houses, Shops, and Wharfs, &c. (Sydney Harbour Trust).	91,147	Registrar-General and Examiner of Patents.	36,119
Government Buildings and Premises	12,108	Sheriff	29,857
Glebe Island Abattoir Receipts Store Rent and Carriage of Gunpowder	3,056 7,603	Coroners Bankruptcy and District Courts	7,716 9,307
Darling Harbour Resumptions	63,423	Petty Sessions	90,136
Miscellaneous	20,857	Prisons Public Service Board	102,013 9,696
Тотат,	355,115	Arbitration Court Miscellaneous	5,820 19,880
		Тотаг	371,287
Interest on Advances, Investments, &c,	61,658		
Sales of Property	10,814	Secretary for Lands :	}
Metropolitan Board of Water Supply and Sewerage: Water Rates and Receipts	200 000	Department of Lands Survey of Lands Trigonometrical Survey of the State Western Land Board Purchase, Improvement, and Main-	218,026 88,907 3,021 9,723 10,480
Sewerage Rates and Receipts	229,098 147,391	tenance of Parks, &c.	17,746
Тотац	376,489		
		Тотац	347,903
Hunter District Water Rates	32,530	Secretary for Mines and Agriculture :	
Public School Fees	81,247	Department of Mines Agriculture	66,617 42,099
Payments towards the support of Patients) in the Lunatic Asylums and Children }	21,870	Grants in Aid of Agricultural, &c. Societies.	12,622
in Industrial Schools.) Receipts under Fisheries Act		Miscellaneous TOTAL	25,828
Overpayments and Appropriations	5,620 27,605		
recovered. Unclaimed Balances, Curator of Intestate Estates.	5,494	Public Instruction, Labour and Industry: Education Labour and Industry Branch. (See also	824,968 3,680
Other Unclaimed Moneys, &c	7,613	under "Public Works.") Industrial Schools	17,364
Collections by Government Printer	6,177	Museum and Public Library Observatory	12,881 4,384
Miscellaneous Receipts	25,922	Endowments	18,642 21,779

⁽a) Inclusive of sums expended on Federal Celebrations (124L), and on South African Contingent (8,436L) not included under Department of Chief Secretary in the original returns.



AUSTRALIA:-NEW SOUTH WALES.

No. 9.—Gross Amount of the various Branches of the Public Revenue and Expenditure during the Year ended 30th June, 1903—continued.

BRANCHES OF REVENUE.	Gross Amount.	BRANCHES OF EXPENDITURE.	Gross Amount
COMMONWEALTH REVENUE.	£	STATE EXPENDITURE—cont.	£
Balance of Revenue collected by the Commonwealth within the State and	3,053,133	Public Works: Department of Public Works—Estab-	106,129
returned. (a)		lishment. Harbours and Rivers and Dredge	130,838
		Service. Public Wharfs and Resumed Properties	9.403
		Architect Roads and Bridges, Public Watering	59,253 591,265
		Places and Artesian Boring. Metropolitan Water Supply and Sewerage.	115,589
		Hunter District Water Supply, and Sewerage.	10.843
		Labour Commissioners and Labour Burcau,	9,981
		Miscellaneous	40,361
		TOTAL	1,073,662
		Railway and Tramway Working Branch :	
		Commissioners for Railways Railway and Tramway Working Ex- penditure.	13,337 2,948,554
		Total of Working Branch	2,961,891
		Public Debt—Interest (b)	2,619,766
		Sydney Branch of the Royal Mint	14,933
		Endowments (other than Educational): Municipal Institutions Miners' Accident Relief Act Fire Brigades Other Endowments	20,455 9,562 13,661 693
	1	Тотаь	44,371
		Parliamentary Electorates and Elections Act, 1893.	10,451
		Refunds: Land Revenue Railway and Tramway Revenue Taxation Miscellaneous	65,464 118,001 36,451 16,246
		Тотац	236,162
TOTAL REVENUE (including the balance of Commonwealth Revenue returned		Miscellaneous	6,439
of Commonwealth Revenue returned to the State) (a)	11,532,231	TOTAL EXPENDITURE (a)	11,333,984
Loans raised	4,787,302	Redemption of Debt: Payments into Redemption Fund from General Revenue:	ar unc
Treasury Bills issued	1,975,000	Railway Loans Other Loans Loans Repaid Treasury Bills repaid	75,000 44,413 109,300 252,500

⁽a) In accordance with the provisions of the "Commonwealth of Australia Constitution Act, 1900," the Customs, Excise, Post Office, and Defence Departments were transferred to the Commonwealth Government in 1901. After deducting the proportion of Commonwealth expenses charged to the State from the sums received, the balance of revenue is returned to the State.

(b) For Interest paid on Savings Bank and Trust Funds Deposits, see under Department of "Treasurer and Secretary for Finance and Trade."

21405-1

No. 10.--Amount of Expenditure for various Purposes from Loans in each of the Year's ended 30th June, 1901, 1902, and 1903.

						AMOUNT	Expended from	LOANS.
Branches	s of Exper	NDITU	JRE.			1901.	1902.	1903.
		ľ	Yea	rs ended 30th Ju	ne.			
Railways					1	£ 750.091	£ 1,616,506	£ 1,214,638
m	•••	•••	•••	•••		335,656	627,166	469,117
m-1		•••	•••	•••	•••	127,859	39,287	
Water Supply (including Water C	 Vancanimitian	and	Irrigati			242,832	266,964	365,813
Sewerage	OHSCL VAUION		migau	•		289,859	219,241	188,768
Whamen and Darler			•••		••• 1	161,039	1,440,176	1,770,289
Thurbarra 1 70' 177 2						314,160	258,211	247,057
					•••	289,403	252,868	205,834
					!	130,499	150,777	73,471
II Tout out to "137 of						229		
Fortifications and Military Works, a	nd Naval St	ation	(Sydney	Har	bour) i	65,218	3,851	
Forest Reserves, for thinning out				•••		n,all	<u> </u>	11
To promote settlement under Crov	vn Lands A	ct of	1895		'	<u></u>	5 l	_
Compensation for cancellations un	der Mining	Act	of 1889	•••	'	58	_	10
A Assessment to Grant .						46,701	39,529	158,933
Clearing and Improving Crown La	ands		•••	•••		105	23,585	3,774
Blockholders' Loan Fund		•••		•••	•••	- 1	_	2,000
Municipal Works taken over by th	he State (a)	••	•••	•••	•••	-	_	9,100
Total Expenditure on Pub	lic Works, a	ke.			[2,788,120	4,938,212	4,708,815
Loans replaced by New Loans					••• ;	861,500	1,468,100	461,500
TOTAL E	EXPENDITU	RE			••• ;	3,649,620	6,406,312	5,170,315

⁽a) It is stated that the expenditure on the municipal works is not necessarily chargeable to the year in which the transfers were made.

No. 11.—Total Amount of Public Debt outstanding on 30th June in each of the Years 1901, 1902, and 1903, with the Rates of Interest Payable thereon.

	Da	те ог І	Samo a	en			AMOUNT OF	Public Debt Ou 30th June.	TSTANDING O
	IVA	IB OF I	AIRKE	51.			1901.	1902.	1903.
Funded	Debt :—						.£	! .e	£
	3 per cent;	•••	•••	•••	•••	,	10,139,772	14,265,072	17,285,07
1	34		•••	•••	••	•••	29,326,200	30,300,197	30,567,19
	34 .,	•••	•••	• • •	•••	•••			1,500,00
	4. "	•••	• •	•••	•••	••• 1	21,065,440	21,065,440	21,065,44
	41 ., 5	•••	•••	•••	•••	•••	3,700	3,700 (a) 461,650	3,70
ì	4.	•••	•••	•••	***	•••	(a) \$52,550 92,000	12,300	(a) 57,35 7,30
	· ,.	•••	•••	•••	•••	••	32,000	12,000	1,00
	To	4k			•••		61,479,662	66,108,359	70,486,36
Unfund	led Debt :					ì			-
	3 per cent.	•••	•••		•••	•••	1,658,084	2,316,126	2,196,12
1	31, ,,	•••	•••	•••	•••		2,000,000	2,000,000	2,000,00
Į.	4 "	•••	•••	•••	•••	•••	(b) 2,223,500	(b) 1,138,000	(b) 3,010,50
1	To'	ral			•••	!	5,881,584	5,481,126	7,206,62

⁽a) Includes debentures to the amount of £1,650 which were overdue or unpresented and had ceased to bear interest.
(b) Includes Treasury Bills to the amount of £4,000 in 1901, £6,500 in 1902, and £4,000 in 1903 which were overdue or unpresented and had ceased to bear interest.

No. 12.—RECEIPTS and PAYMENTS of the SYDNEY MUNICIPAL COUNCIL, the METROPOLITAN BOARD of WATER SUPPLY and SEWERAGE, and the several BOROUGHS and MUNICIPAL DISTRICTS of the COLONY in each of the Years 1901, 1902, and 1903.

		RECEIPTS.		Payments.			
: 	1901.	1902.	1903.	1901.	1902.	1903.	
Sydney Municipal Council (years) ended 31st December) Metropolitan Board of Water Supply	£ 262,879 328,638	£ 213,697 358,612	.e 273,747 366,411	£ 251,390 353,473	£ 229,594 376,541	£ 246,749 395,155	
and Sowerage (years ended 30th June) Boroughs and Municipal Districts (years ended first week of February)	544,581	596,817	586,152	516,325	571,143	601,417	

No. 13.—RECEIPTS and PAYMENTS of the MUNICIPAL COUNCIL of the CITY of SYDNEY during the Year 1903.

RECEIPTS.	AMOUNT.	Payments.	AMOUNT.	
City Rate	£ 179,558	Salaries	£ 16,694	
Contributions, &c.—Paving, Kerbing, &c.	4,455	Lighting City	14,861	
Rents and Dues from Markets and Sale)	39,608	Markets and Sale Yards—Wages, General Works, &c	9,917	
Other Rents	7,221	Contributions to Sinking Fund, Interest, Commission, and Exchange	77,353	
Hawkers', Porters', and Hoarding	1,618	City Improvements	123,613	
Organ Recitals, &c	1,596	Miscellaneous	4,281	
Miscellaneous	39,688	Тотал	246,749	
Тотан	273,747	Repayment of Loans	10,000	

Note.—The outstanding debt of the Municipality of Sydney amounted to £1,585,000 and the Sinking Fund to £306,758 on the 31st December, 1903.

No. 14.—RECEIPTS and PAYMENTS of the METROPOLITAN BOARD of WATER SUPPLY and SEWERAGE during the Year ended 30th June, 1903.

RECEIPTS.	AMOUNT.	Рачм	ENTS.		AMOUNT.
Water and Sewerage Rates (a)	366,411	Management Maintenance Interest Depreciation Total (a)		::-	£ 30,658 87,228 270,775 6,494 395,155

(a) Including Receipts and Payments in respect of the supply of Water to some Suburban and Country Municipalities.

No. 15.—RECEIPTS and PAYMENTS of the several BOROUGHS and MUNICIPAL DISTRICTS of the COLONY (excepting the CITY of SYDNEY) during the Year ended the 2nd February, 1903.

RECEIPTS.	AMOUNT.	PAYMENTS.	Amount.
Ordinary Rates	£ 260,957	Salaries and Office Expenses	£ 63,925
Special Rates—Lighting	92,560	For Public Works	291,654
" Water, &c	47,216	For Lighting and Watering	105,561
Subscriptions	9,190	Interest (a)	68,255
Nuisances Prevention Charges	48,547	Miscellaneous	72,022
Miscellaneous	76,961]	,
Total	535,431	TOTAL	601,417
From Government	50,721		
TOTAL	586,152	Repayment of Loans	141,471
Receipts from Loans	137,949	Payments to Sinking Funds	3,939

Note.—The outstanding debt of the Boroughs and Municipal Districts (other than Sydney) amounted to £1,346,511 and the Sinking Fund to £17,135 on the 2nd February, 1903.

The Receipts and Expenditure of the various Water Supply and Sewerage Boards are not included in the above table.

(a) Inclusive of repayments of some loans, paid off by regular instalments, which covered interest.

No. 16.—Total Estimated Capital Value and Estimated Annual Value of Rateable Property in the City of Sydney and in Suburban and other Municipal Districts and Boroughs in each of the Years 1901, 1902, and 1903.

				*** * * * * * * * * * * * * * * * * * *	
	YEARS.	CITY OF SYDNEY.	Suburban Municipalities, (a)	OTHER MUNICIPALITIES. (a)	Тотаь.
	1901	£ 43,370,000	£ 46,690,600	£ 37,936,300	£ 127,996,900
Estimated Capital Value	1902	44,795,100	48,618,200	36,606,500	130,019,800
l	1903	44,834,400	51,337,200	38,046.700	134,218,300
(1901	2,168,500	3,020,200	2.920,500	8,109,200
" ¡Annual Value	1902	2,239,750	3,215,520	2,624,890	8,080,160
	1903	2,291,780	3,377,890	2,681,750	8,351,420

⁽a) The figures are for the years ended 3rd February, 1902, 2nd February, 1903, and 1st February, 1904.

No. 17.—Number and Tonnage of British and Foreign Vessels Entered and Cleared (including Inter-State Shipping) in each of the Years 1901, 1902; and 1903.

ENTERED.									CLEARED.							
Years		British.		Foreign.		TOTAL.		British.		Foreign.		TOTAL.				
		Vessels.	Vessels. Tons.		Tons.	Vessels.	Tons.	Vessels.	Tons.	Vessels.	Tons.	Vessels.	Tons.			
1901		1	3,545,893		650,515	· +	4,196,408	'	3,630,759	ì	694,067	1	4,324,826			
1902 1903		1	3,710,291 3,800,229		679,795 701,502	1	4,390,086 4,501,731		3,672,507 3,811,334		665,551	1	4,338,058 4,503,670			

No. 18.—Number and Tonnage of Sailing and Steam Vessels of each Nation Entered and Cleared (including Inter-State Shipping) during the Year 1903.

1			ENTI	ered.					CLEA	RED.		:
NATIONALITY OF VESSELS.	of Sailing.		Ste	STEAM.		TAL.	SAII	ING.	STI	LAM.	TOTAL.	
	Vessels.	Tons.	Vessels.	Tons.	Vessels.	Tons.	Vessels.	Tons.	Vessels.	Tons.	Vessels.	; Țons.
British: United Kingdom Commonwealth of	259 129	421,001 30,137	473 1,883	1,348,407 1,710,888		1,769,408 1,741,025		465,299 32,227	453 1,839	1,305,741 1,688,653		1,771,040 1,720,880
Other Colonial Russian Swedish	75 3 2	35,888 4,866 3,157		253,908	250 3 2	289,796 4,866 3,157	81 3 2	36,110 4,866 3,157	195	283,304	$\frac{3}{2}$	319,414 4,866 3,157
Norwegiau Danish German Dutch	18 4 35 2	15,371 4,138 56,517 3,591	- 50 - 70	176,038	24 4 95 2	21,419 4,138 232,555 3,591	16 4 40 2	14,677 4,093 60,658 3,591	14 58	7,608 173,556	30 4 98 2	22,285 4,093 234,214 3,591
French Italian Japanese United States	$\frac{37}{30}$	62,670 41,128 — 98,849	25	93,602 	30 25	156,272 41,128 -66,195 164,687	38 28 — 83	65,319 35,490 87,772	55 1 25 17	92,829 2,601 66,222 65,840	93 29 25 100	158,148 38,091 65,222 153,612
Chilian Hawaiian Tahitan	2 1 1	2,781 100 312	= 1	301	106 2 1 2	2,781 100 613	3 1 —	3,957 100	=		1 -	3,957 100
TOTAL	687	780,506	2,692	3,721,225	3,379	4,501,731	739	817,316	2,657	3,686,354	3,396	4,503,670

No. 19.—Number and Tonnage of British and Foreign Vessels Entered and Cleared from and to-EACH COUNTRY, with CARGOES and in Ballast, during the Year 1903.

Countries		WITH C	Cargoes.			In Ba	LLAST.		-	WITH CA	RGOES AN LLAST.	Œ
FROM AND TO WHICH ENTERED AND	Bri	rish.	For	EIGN.	Bri	risii.	For	EIGN.	Bri	risii.	For	EIGN.
. CLEARED.	Vessels.	Tons.	Vessels.	Tons.	Vessels.	Tons.	Vessels.	Tons.	Vessels.	Tons.	Vessels.	Tons
	ı					ENTE	RED.				×	
Jnited Kingdom	168	565,086	2	3,612	ı	3,423	_	_	172	568,509	1 2	3,61
British Possessions:	1	Í		ŕ		,					-	,
Cape of Good Hope	1	3,498	-	_	58	112,813	34	11,806	59	116,311	34	44,80
Natal	2	4,720	-	-	26	46,569	9	11,535	28	51,289	9	11,53
Zanzibar	· 	,	-		Name.	-	2	3,515	-	-	2	3,51
British East Africa					-	_	1	544			' l	54
Maurițius	; 2	3,969	_	_	4	5,239	1	1,728	. 6	9,208	1	1,72
Aden India	. 21	52,155		· -	1	4,216	-	_	1 21	4,246	_	
India Ceylon	1	1,930		_	- 2	3,745		_	3	52,155 5,675	_	_
Straits Settlements	8	12,723	8	11,979	1	2,529			9	15,252	_ s	11,97
Hong Kong	13	19,336	_ `		_ `		1	1,339	13	19,336	1	1,33
Western Australia	111	208,569	_	_	26	52,106	6	6,189	137	260,675	6	6,18
South Australia	266	257,134	2	4,361	22	32,814	8	10,666	288	289,948	10	15,02
Victoria	657	430,991	14	33,851	260	367,061	33	49,772	917	798,052	47	83,62
Queensland	510	463,306	- 1	- 1	58	102,787	ı	1,573	568	566,093	1	1,57
Tasmania	256	267,314	-	_	4	4,228	3	2,967	260	271,542	3	2,96
New Zealand	249	323,628	4	1,189	39	78,605	3	5,023	288	402,233	7	6,21
Fiji	21	18,491	2	390	2	2,921		-	23	21,412	2	39
Ocean Island	3	5,188	-	- 1	-	- 1			В	5.188	-	_
Canada	14	33,445	2	3,281	-	- 1			14	33,445	2	3,28
oreign Countries:						1			1	1.500	1	1.02
Norwaj Germany	· 5	1,529 9,338	1 45	1,234	_	- 1			5	1,529 9,338	45	1,23 153,17
German Possessions	3	3,329	1.	153,177 151	_	_	_ ₁	91	3	3,329	20	24:
Dutch Possessions	2	5,325	_ '		_ 2	5,185	1	_".	1	10,356		
Belgium	1	1,084	_	_	1	- 1	_		1	1,084		
France	_ ' '		15	37,901	_	_	2	4,167	`	_	17	42,068
New Caledonia	,— ,	[36	53,241		_	8	6,048		_	44	59,289
Tahiti	_ :	<u> </u>	1	301		_	1	312	-	- 1	2	613
Portuguese East Africa	'	_	_	_	6	8,694	14	17,741	6	8,691	14	17,74
Italy	'	- i	1	1,409	_	_	_	_·		-	1	1,40
Asia Minor	- ;	_	1	2,876	-	-			-	- 1	1	2,87
Borneo	3	5,495	-	- 1	-	- 1	-	-	3	5,495		_
Japan	19	38,947	13	34.671	1	2,153	3	1,891	20	41,100	16	39,56
Philippine Islands	-	-	-	-	4	7,916	2	2,978	4	7,916	2	2,97
Hawaiian Islands	-	[1	1,740	3	5,868	2	2,898	3	5,868	3	4,63
South Sea Islands	42	27,076	5	1,849	1	1,389	2	1,514	43	28,165	7	3,36
United States	, 61	127,945	78	148,802	2.	4,415	2	3,196	63	132,360	80	151,99
Mexico		_	-	-		-	1	1,525	- ,	9,090	1	1,52 1,52
Peru	- '	_	- _.		1	2,238	1	1,527	_ 1	2,238	1	1,67
Chili Brazil		_	1	1,670	_	_	_ ı	1,581	_		1	1,58
17			_	_	_ ,	1,824	1	2,936	1	1,821	1	2,93
Argentine Republic	26	50,034	- 9	12,752	_ '	1,024	'	-,5,,,,	26	50,034	9	12,755
TOTALS OF BRITISH !		2,941,431		510,437	528	858,798	143	191,065		3,800,229		701,50
and of Foreign									<u> </u>			
(Véssels		2,7	708			67	l			3,3	79	
TOTAL Tons						1,049,86		· .		4,501,7		
(10113		3,451,8	100			4,023,00	,,	-	l	-1000 -110		

No. 19.—NUMBER and TONNAGE of BRITISH and FOREIGN VESSELS ENTERED and CLEARED from and to EACH COUNTRY, with CARGOES and in BALLAST, during the Year 1903—continued.

Countries		With Ca	ARGOES.			In Ban	LLAST.		w	ITH CAR	GOES AND LLAST.	•
FROM AND TO WHICH ENTERED AND	Brit	ish.	Fore	IGN.	BRIT	ısn.	Fore	ign.	BRIT	ISH.	Fore	IGN.
Cléareó,	Vessels.	Tons.	Vessels.	Tons.	Vessels.	Tons.	Vessels.	Tons.	Vessels.	Tous.	Vessels.	Tons.
						CLEA	RED.					
Jnited Kingdom	148	533,233	3	5,593		_	_		148	533,233	3	5,59
British Possessions: Cape of Good Hope	17	38,219	6	0 110	,	0.160			18	40,379	6	8,11
	12	35,508	l °	8,113	. '	2,160	_		12	35,508	_ "	, 0,11
15	4	5,508		_			_	_	4	5,508	_	_
India	27	79,979		_	_ 1	2,598	_		28	82,577	_	_
Ceylon	3	6,200	2	6,574	i	1,894	_	_	4	8,094	2	6,57
Straits Settlements	20	32,897	10	16,188	1	2,329	_		21	35,226	10	16,18
Hong Kong	7	13,396	_	_	7	17,312	∥ _	_	14	30,708	_	_
New Guinea	2	168	_	-	_	<u> </u>	∥ —	_	, 2	168	- '	_
Western Australia	119	219,943	1	3,320	2	1,277	-	 	121	221,220	1	3,3
South Australia	248	241,421	∥ —	_	17	6,807	1	1,561	265	248,228	1	1,5
Victoria	828	761,076	13	34,671	78	8,179	1	1,612	906	769,255	14	36,2
Queensland	500	435,948	2	4,991	23	40,410	1	2,932	523	476,358	3	7,9
Tasmania	177	191,346	∥ –	-	8	5,889	-	-	185	197,235	∥ —	-
New Zealand	272	353,671	6	5,208	29	48,957	-	-	301	402,628	6	5,2
Fiji	12	47,129	9	2,108	1	1,174	-	-	43	48,303	9	2,1
Norfolk Island	1	330	-	_	\ —		l –	-	1	330	1 -	-
Ocean Island	3	4,901	-	-	-	-	-	-	3	4,901	-	-
Canada	12	28,970	-	-	-	-	-	-	12	28,970	-	-
Foreign Countries :	1			1	1		1	}	1	1 -) 	
Germany		<u> </u>	37	136,315		-	-	-	1	-	37	136,3
German Possessions	3	3,303	5	1,187	1	-	-	-	3 2	3,308	5	1,1
Holland	2	3,315	3	4,937		-	1 -	-	11	3,315	3 2	4,9
Dutch l'ossessions	1 .	24,852	2	1,972	-	-	-	1,143		24,852 1,613	1.	1,5
Belgium France	1 .	1,613	12	-	1 -	i –	,	1,110	6	15,499	12	33,5
	1 -	15,499 2,542	41	33,215 52,981		3.300		1,756	1	5,842	43	54,5
Portuguese East		3,546	-"	-	- "	3.300	-	-	1	3,546		- "
Italy	_	-	2	2,816	- 1	_	1	1,229	_	-	3	3,0
Borneo	1	1,331	-	_	1	1,331	-	-	2	2,662	-	-
China	. 4	5,273	-	-	-	-	l –	-	4	5,273	-	
Japan		46,654	12	31,551	.] -	-	-	-	26	46,654	12	31;6
Philippine Islands	34	1 '	ã	7,842	: []	2,196	-	-	35	77,977	5	7,8
Hawaiian Islands	16		77	82,553		1,716	17	-	17	27,590	77	82,
South Sea Islands	31	14,232	5	4,836		3,152	-	i -	34	17,384	. 5	4,
United States	1	1	54	128,578		-	2	751		134,104	56	129,5
Mexico	1	1 '	3	3,298		-	1 -	-	11	18,059	3	3,5
. Panama	1	1 '	6	6,834		-	'-	-	6	8,630	6	6,8
· .Ecuador	1	1 '	3	2,503		-	, -	-	2	3,739	3	2,
Peru	i		7	8,419		-	1	1,579		21,231	8	9,9
Chili	140	221,227	52	80,935	1	-	1	1,028		221,227	53	81,9
Argentine Republic			<u> </u>					11,707		<u> </u>	1	1,7
TOTALS OF BRITISH AND OF FOREIGN	2,828	3,660,653	378	677,038	178	150,681	12	15,298	3,006	3,811,33	. 390	692
Vessels		3,	206		1 .		190			3	,396	
TOTAL Tons	.]	4,337,	691		1	165	979		1	4,503	,670·	: T
,					Ί		-		1	,	•	

150

No. 20.—NUMBER and TONNAGE of VESSELS ENTERED and CLEARED at EACH PORT (including Inter-State Shipping), with CARGOES and in BALLAST, during the Year 1903.

			ENT	ERED.					CLEA	ARED.		
Ponts.	WITH (Cargoes.	In B.	ALLAST.	То	TAL.	WITH	Cargoes.	In Ba	LLAST.	TOTAL.	
	Vessels.	Tons. Vessels.	Tons.									
Sydney	1,915	3,193,435	78	155,531	1,993	3,348,966	1,348	2,492,746	61	92,699	1,409	2,585,415
Newcastle	124	173,111	550	861,329	674	1,034,440	1,106	1,574,417	37	64,718	1,143	1,689,165
Port Stephens	_	-	1	96	1	96	12	2,747	_	_	12	2,747
Clarence River	100	12,900	_	_	100	12,900	118	16,646	6	1,404	124	18,050
(Yamba). Richmond River	51	6,579	-	-	51	6,579	51	6,579	<u> </u>	_	51	6,579
Tweed River	22	2,518	-	_	22	2,518	22	2,518		_	22	2,518
Twofold Bay (Eden)	86	27,010	1	15	87	27,025	63	38,389	37	417	100	38,806
Wollongong	_	-	25	31,121	25	31,124	145	172,890	1	716	146	173,606
Murray River : Wentworth	163	19,017	16	1,768	179	20,785	170	18,319	48	5,995	218	21,314
Moama (a)	208	15,245	_	_	208	15,245	25	1,581	_	_	25	1,581
Swan Hill	39	2,053	_	_	39	2,053	146	10,859	_	_	146	10,859
Тотан	2,708	3,451,868	671	1,049,863	3,379	4,501,731	3,206	4,337,691	190	165,979	3,396	4,503,670

⁽a) Vessels which entered at Moama cleared, for the most part, at Wentworth or Swan Hill.

No. 21.—Number and Tonnage of Sailing and Steam Vessels Built and of those Registered in the State in each of the Years 1901, 1902, and 1903, and Number and Tonnage of Vessels on the Register at the end of each of those Years.

	Desci	117102	7 or 7	Vessel	s.			THE YEAR.		REGISTERED, THE YEAR,	VESSELS ON THE REGISTER AT THE ENI OF THE YEAR,		
							No.	Tons.	No.	Tons.	No.	Tons.	
									1	901.			
Sailing				•••			11	617	28	5,166	523	61,525	
Steam	•••	•••	•••	•••	•••		12	1,076	20	7,063	499	78,919	
т	OTAL	•••	•••	•••	·		23	1,723	48	12,229	1,022	140,441	
						ľ		I	1	902.		·	
Sailing				•••			16	927	25	1,995	523	57,772	
Steam	•••	•••		•••	•••	!	16	1,061	38	6,020	516	71,953	
T	OTAI,	•••	•••	•••	•••		32	1,991	63	8,015	1,039	129,725	
						;			· · · · · · · · · · · · · · · · · ·	1903.		<u> </u>	
Sailing	•••	•••		•••	•••		17	767	28	1,742	527	65,386	
Steam	•••		•••		•••	•••	26	1,341	42	C,424	540	67,469	
T	OTAL	•••	•••	•••		;	43	2,108	- 70	8,166	1,0 7	122,955	

21405-1 P: 7

No. 22.—Total Value of the Imports and Exports (including Inter-State Trade) (a) of Merchandise and of Bullion and Specie in each of the Years 1901, 1902, and 1903.

	**	=	(Including	IMPORTS. Inter-State To	rade.) (a)	EXPORTS. (Including Inter-State Trade.) (a)				
	YEARS	3,	Merchandise.	Bullion and Specie. (b)	Total.	Merchandise.	Bullion and Specie. (b)	TOTAL.		
			£	£	£	£	£	£		
1901	•••	•••	 23,071,065	3,857,153	26,928,218	22,933,610	4,417,514	27,351,124		
1902	•••		 22,642,140	3,332,070	25,974,210	19,749,055	3,794,996	23,544,051		
1903		•••	 23,395,271	3,374,898	26,770,169	21,683,333	5,054,778	26,738,111		

Note.—The value of goods transferred from other Australian States into New South Wales and transhipped to countries oversea was included in the Import and Export returns for the first time during the last four mouths of the year 1903. The total value of such goods included in the Table for that period amounted to £813,193.

No. 23.—TOTAL VALUE of IMPORTS and EXPORTS (including Bullion and Specie) from and to EACH COUNTRY, distinguishing the EXPORTS of DOMESTIC and OTHER PRODUCE, during the Year 1903.

	_		Expo	orts.	
Countries.	Imports.	Produce of New South Wales.	Produce of other Aus- tralian States.	Produce of other Countries.	TOTAL.
United Kingdom	£ 6,651,820	£ 5,866,257	£ 1,469,037	£ 224,465	£ 7,559,759
British Possessions: Gibraltar Malta Cape of Good Hope Natal Zanzibar Mauritius Aden India Coylon Straits Settlements Hong Kong British Now Guinea Western Australia South Australia Victoria Queensland Tasmania Now Zealand Fiji Christuas Island Norfolk Island Dominion of Canada Newfoundland Dominion of Canada Newfoundland Janaica Trinidad Trinidad British Guiana	1,029 1,038 313 8 11,515 42 252,169 189,462 35,289 8,817 31,746 638,100 1,958,728 4,468,435 4,886,827 840,162 1,001,300 101,770	2,828 7,306 130,021 158,914 — 6,458 1 182,723 9,805 64,356 29,238 7,941 232,988 1,988,552 2,656,116 963,353 170,151 419,510 67,520 1,415 15,427 — —		8 24 5,096 3,759 ————————————————————————————————————	2,836 7,530 338,200 172,531 — 6,627 13 586,195 480,678 68,783 234,464 24,553 375,147 2,160,280 3,192,973 1,791,513 356,955 1,116,032 227,898 2,548 9,366 4,557 23,850 — —
TOTAL BRITISH POSSESSIONS: Including Inter-State Trade	14,667.885	7,117,770	1,935,873	2,129,634	11,183,277
Excluding ,, ,, ,,	1,877,633	1,106,610	1,458,075	741,694	3,306,379
TOTAL BRITISH EMPIRE: Including Inter-State Trade Excluding , , ,	21,319,705 8,527,453	12,984,027 6,972,867	3,404,910 2,927,112	2,354,099 966,159	18,7 4 3,036 10,866,138

 ⁽a) For details of the Inter-State Trade, see the next table,
 (b) Excluding gold quartz and concentrates.

No. 23.—TOTAL VALUE of IMPORTS and EXPORTS (including Bullion and Specie) from and to EACH COUNTRY, distinguishing the EXPORTS of DOMESTIC and OTHER PRODUCE, during the Year 1903—continued.

			Expe	ORTS.	
Countries,	Imports.	Produce of New South Wales,	Produce of other Australian States.	Produce of other Countries.	Total.
Foreign Countries: Russia Sweden Denmark Norway German Possessions Holland Dutch Possessions in the Indian Seas Belgium France Cochin China New Caledonia Tahitt Portugal Portugal Portugal Portugal Switzerland Austria-Hungary Greece Turkey Egypt Arabia Persia Kerguelen Islands Rerguelen Islands Hawaiian Islands South Sea Islands (including New Hobrides). United States Cuba Mexico Costa Rica Panama Venezuela Brazil Uruguay Chili Brazil Uruguay Chili Argentine Republic	£ 2,991 39,312 5,078 70,095 811,950 43,098 555,391 78,619 257,248 107 14,769 373 7,468 2,572 27,422 60,821 26,140 18,027 23,682 18,345 2,612 5,311 451 15 2,127 175,212 127,474 25,380 714 93,401 2,779,590 18,929 309 206 66 339 2 6,056 611,261	# 98	107,887 2,785 14,657 1100,871 125,716 16,473 16,473 164 17 164 17 16,631 17 16,631 17 17 18 18 18 18 18 18 18 18 18 18 18 18 18	# 830	2 928 750 10 1,917,375 51,959 44,900 48,516 1,025,348 1,866,487 131,821 143 3,586 196 108,645 115 467 350 13,561
TOTAL FOREIGN COUNTRIES	5,450,461	5,681,777	1,872,319	440,979	7,995,075
TOTAL: Including Inter-State Trade Excluding ,, ,, ,,	26,770,169 13,977,917	18,665,804 12,651,614	5,277,229 4,799,431	2,795,078 1,407,138	26,738,111 18,861,213

Note.—See note to the previous Table No. 22.

The Trade Returns for 1903 were compiled by the Federal Government, and detailed information for that Year respecting importation and exportation of various Articles into and from each of the States of the Commonwealth cannot be given.

For comparative purposes, the trade of each State with various Countries is given. For detailed returns relating to the Trade and Import and Excise duties for the Commonwealth as a whole, see Tables 1-6, pages 275-304.

.21405

No. 21.—QUANTITY and VALUE of GOLD RECEIVED for COINAGE from VARIOUS COUNTRIES at the Sydney Branch of the Royal Mint, and Value of Gold Coin and Bullion Issued therefrom, together with the Amount Retained as Mint Charges, in each of the Years 1901, 1902, and 1903.

		-		-					1901.	1902.	1903.
	OEIVED FOR (COINAG	Е:								
	Western Aust	1:-						0:8.	974	632	718
	South Austra		•••	•••	•••	•••	•••	Oza.	2,270	2,098	10
**			•••	•••	•••	•••	•••	11	200,626	167,215	163,675
,,	New South W		•••	•••	•••	•••	•••	39			
33	Queensland	•••	•••	•••	•••	•••	•••	35	543,921	502,403 9.448	572,979
71	Tasmania	•••	•••	•••	•••	•••	•••	27	17,436		6,025
17	New Zealand		•••	•••	•••	•••	•••	71	91,925	113,254	118,038
"	Other Countr	ics	•••	•••	•••	•••	•••	11	7,418	1,237	15
	Total	•••						0:s. E	\$64,570 3,015,014	796,287 2,874,143	861,460 3,076,407
Coin		•••	•••	•••			•••	Ozs.	65 232	. 40 151	54 209
	TOTAL			•••	•••	•••	•••	Ozs. £	\$61,635 3,015,266	796,327 2,874,297	\$61,514 3,076,616
Gond Cor	n and Bulli	on Issi	jed, V	ALUE	or:						
Sover	eigns	•••	•••	•••	•••	•••	•••	£	3,012,000	2,813,000	2,806,000
	Sovereigns	•••		***	•••	•••	•••	£	`	42,000	115,500
Bars o	or Ingots	•••	•••	•••	•••	•••	•••	£	18,815	2,553	159,626
	TOTAL Y	VALUE	•••	•••	•••	•••		£	3,030,845	2,857,553	3,081,126
AMOUNT	RETAINED AS	MINT	CHAI	GES			•••	£	9,623	8,108	8,793

No. 25.—Average Amount of the Liabilities and Assets of Banks, in respect of their Transactions within the State, for the Quarter ended 31st December of each of the Years 1901, 1902, and 1903, and Total Amount of Capital paid up on 30th June of each of those Years.

					1901.	1902.	1903.
ter efficiency of the state of					LIABILITIES,		
Notes in circulation Bills Balanco due to other Banks Deposits not bearing Interest Bearing Interest					 £ 1,499,937 218,943 100,496 12,841,799 20,416,857	£ 1,451,415 208,521 207,610 12,587,007 20,472,785	1,378,612 228,059 65,979 12,501,637 19,986,224
			٠			Assets.	
Coin	 er debt	 s due	to the	 Banks	 5,814,180 171,545 1,744,664 259,203 379,181 35,068,787	6,329,551 223,172 1,789,902 287,025 346,997 34,654,744	5,824,539 226,307 1,804,956 304,418 316,904 34,686,452
						OAPITAL.	
Capital paid up on 30th June (b)		•••	•••	•••	 16,807,069	16,811,963	15,776,619

⁽a) Inclusive of Queensland Government Treasury notes.

(b) The figures given represent the total Capital of all banks transacting business within the State of New South Wales. Some of the Australian banks transact business in several States, but there is no special allocation of the Capital to each State.

No. 26.—Number of Depositors' Accounts opened and Closed, and Amount deposited and withdrawn at the Post Office and Trustee Savings Banks in each of the Years 1901, 1902, and 1903, with the Number of Accounts remaining open and the Amount standing to the Credit of Depositors at the end of each of those Years.

		Number	DEPO	SITORS' ACCO	UNTS.		Amoun	r.
YEARS.	YEARS. OF BRANCHES.		Opened during the Year,	Closed during the Year.	Remaining open at the end of the Year.	Deposited during the Year.	Withdrawn during the Year.	Standing to Credit of Depositors at end of Year, including Interest credited.
			Pos	T OFFICE SA	vings Bank,			
		560	No. 64,933	No. 46,005	No. 216,917	£ 3,473,286	£ 3,013,515	£ 6,647,289
1.600		562 563	65,101 57,962	51,298 51,328	230,755 237,389	3,790,221 3,370,641	3,521,507 3,642,661	7,100,109 7,038,425
	_ '	alabiahiran Tidahahan	1	TRUSTEE SAV	ings Bank.		!	
1901		13	15,730	10,995	89,364	2,367,723	2,220,051	(a) 5,161,121
1902	•••	13	15,911	12,818	92,157	2,568,450	2,570,660	(a) 5,325,356
1903	•••	12	15,873	13,763	94,567	2,538,050	2,705,027	(a) 5,326,198

⁽²⁾ Including sums deposited on behalf of Penny Banks, amounting to £2,172 in 1901, £1,523 in 1902, and £1,534 in 1903.

No. 27.—Number of Post Offices, of Persons Employed in the Postal and Telegraph Service, Length of Mail Routes, Distance travelled by Mail Conveyances, and Total Amount of Revenue and Expenditure of the Postmaster-General's Department in each of the Years 1901, 1902, and 1903.

		Oppices.		Pensons		DISTANCE		MASTER-GENE DEPARTMENT	
YEARS.	talent de la constitución de la		,	EMPLOYED IN POSTAL AND TELE-	LENGTH OF MAIL ROUTES.	TRAVELLED BY MAIL CONVEY-	Rove	nue.	
	Post.	Receiving.	Total.	GRAPH SER- VIOE. (4)	1000113.	ANCIES.	Post Office.	Telegraphs and Telephones.	Expenditure.
	No.	No.	No.	No.	Miles.	Miles.	£	Æ	£
1901	1,681	521	2,208	5,636	37,219	12,117,900	596,552	273,516	790,783
1902	1,693	523	2,216	5,724	36,015	12,012,300	610,434	284,080	759,619
1903	1,703	520	2,228	5,726	36,000	11,986,800	652,761	259,841	884,963
		<u> </u>		<u> </u>				<u> </u>	

⁽a) Including persons partly employed in the Service, but excluding Mail Contractors, who numbered 984 in 1901, 973 in 1902, and 996 in 1903.

No. 28.—NUMBER of LETTERS, NEWSPAPERS, PARCELS, &c., TRANSMITTED in each of the Years 1901, 1902, and 1903.

		LETTERS.		LETTER	Post	News-	PACKETS AND BOOK	Parcels.
	Ordinary.	Registered.	TOTAL.	CARDS.	CARDS.	PAPERS.	PARCELS.	Z KRODIJS.
				190)1.			
Inland	No. 64,856,310	No. 833,394	No. 65,689,731	No. 791,200	No. 1,442,050	No. 41,571,970	No. 11,461,597	No. 591,656
Inter-state (Australian Commonwealth) New Zealand	10,605,140	299,106	10,905,216	57,060	105,210	8,435,250	2,093,046	100,797
International	3,625,960	80,777	3,706,737	<u> </u>	83,230	2,310,430	925,248	44,043
Total	79,088,440	1,213,277	80,301,717	851,260	1,630,490	52,317,650	14,479,891	736,496
				190	2.			
Inland	No. 72,614,320	No. 821,144	No. 73,135,464	No. 905,170	No. 1,511,450	No. 37,773,680	No. 13,129,324	No. 631,261
Inter-state (Australian Commonwealth)	9,875,370	175,338	10,050,708	63,010	117,940	7,115,570	2,068,598	102,928
New Zealand	924,050	15,189	939,239	1,730	1,976	822,810	205,377	9,987
International	3,568,310	83,424	3,651,731	_	102,980	2,049,260	806,613	41,352
TOTAL	86,982,950	1,095,095	\$8,077,145	969,910	1,734,340	47,763,350	16,209,912	785,528
		4 man		190	3.			
Inland	No. 73,888,100	No. 710,277	No. 74,598,377	No. 1,034,230	No. 1,682,000	No. 27,725,960	No. 12,245,488	No. 667,041
Inter-state (Australian Commonwealth).	9,702,610	135,559	9,838,199	71,720	168,980	7,064,980	2,125,115	114,067
New Zealand	1,036,610	14,261	1,050,901	1,780	2,640	\$19,450	244,927	11,427
International	5,601,010	6\$,421	3,669,461	: - !	119,920	2,290,450	855,562	41,794
Тотаг	88,228,420	928,521	89,156,941	1,107,730	1,973,540	37,900,840	15,471,092	834,329

No. 29.—NUMBER and AMOUNT of MONEY ORDERS ISSUED and PAID, and AMOUNT of COMMISSION CHARGED, in each of the Years 1901, 1902, and 1903.

		М	ONEY ORD	ens Issue	D.	М	ояет Ов	DERS PAIR) .	Соммізвіох
	Yrans	Inland.	Inter- State.	Inter- National.	TOTAL	Inland.	Inter- State.	Inter- National.	TOTAL.	ON MONEY ORDERS.
1901 1902 1903	\{\text{Number}\} \text{Amount £} \text{Number} \text{Amount £} \text{Number} \text{Amount £} \text{Mumber}	368,738 1,295,122 438,492 1,436,625 447,346	71,869 207,987 57,700 187,571 52,216 189,146	42,161 134,379 42,604 186,953 41,830 128,956	482,768 2,637,488 538,796 1,761,149 541,392 1,772,186	370,182 1,290,929 438,425 1,440,190 443,228 1,442,581	73,005 264,411 67,239 246,477 60,558 236,547	35,833 114,890 40,197 125,896 49,497 156,167	478,520 1,669,730 545,861 1,812,063 563,288 1,835,295	17,650
								1		<u> </u>

No. 30.—NUMBER and AMOUNT of POSTAL NOTES PAID, and REVENUE COLLECTED, in each of the Years 1901, 1902, and 1903.

		POSTAL NOTES PAID.									
			Issued in New	South Wales.			her States of nonwealth.	REVENUE			
YEARS.		Paid in N Wa	ew South les.		er States of nonwealth.	Paid in N Wa	ow South	Collected.			
· · · · · · · · · · · · · · · · · · ·			Number. Amount.		Amount,	Number,	Amount,				
1901		1,335,077	£ 492,067	65,767	£ 26,365	64,635	£ 25,673	£ 12,141			
1902		1,323,638	472,681	85,542	33,475	99,731	41,361	11,022			
1903]	1,435,524	525,423	136,088	56,181	130,984	55,351	11,627			

⁽a) Inclusive of the value of stamps affixed to the Postal Notes.

No. 31.—STATE TELEGRAPH and TELEPHONE STATISTICS for each of the Years 1901, 1902, and 1903.

(Particulars relating to Railway Telegraph Lines are not included.)

	TRLE	A SHTANG	ND TE	જાણમાં	ones,				1901.	1902,	1903.
NUMBER of TE		en Statie Es in uso					***		978 13,778	783 11,510	987 16,155
TREGRAPHS: Length of Li " " W	ne Ire				•••	•••	***	Miles.	14,272 46,153	14,356 58,907	11,395 62,356
learphones; Length of Li	ine (esti	mated)		•••	•••		•••	,,	15,885	17,727	19,479
Trilegrams : Inland : Despatch Inter-State : Despatch Received	ıed	•••						Λο. "	2,220,622 449,102 473,378	2,306,481 468,397 489,463	2,215,823 500,094 526,628
International Despatel Received In Transit	ied	***	••• •••	 		•••	•••	35 21 1*	72,785 59,360 174,118	79,805 68,170 215,050	78,795 74,019 245,232
	TOTAL	Telegu,	/ NY	•••	•••	•••	•••	,1	3,449,315	3,627,869	3,638,591
" Inter " Teleg	ected; ad Tele State nations rams in	•	ms	 		•••		e c c c	126,292 69,598 174,046 118,501 508,437	125,616 90,520 155,802 125,431 500,369	99,846 81,697 139,863 84,175 405,581
Actual Rever	nue rec ralasian	eived at t Offices a	he adj	ustme le Con	nt of a	Balar s	ices}	£	186,135	183,855	153,018
Гегерноке Re	ST4130	:	•••	***	•••	•••	•••	£	81,852	96,200	105,002
	end	Cost or of the phones)						£	1,204,528	1,257,442	1,253,150

⁽a) There are also telephone stations in the country used in conjunction with the Telegraph Service.

No. 32.—Statistics of State Railways in each of the Years ended 30th June, 1901, 1902, and 1903.

		1901.	1902.	1903.		
STATE RAILWAYS.		Years ended 30th June.				
LENGTH OF LINE OPEN FOR TRAFFIC ON 30TH JUNE	Miles	2,846	3,026	3,139		
Passengers carried (passenger journeys)	No.	29,261,324	50,885,214	32,384,138		
GOODS AND LIVE STOCK CARRIED	Tons	6,398,227	6,167,552	6,596,241		
Train miles run	Miles	10,763,697	11,649,059	11,548,338		
RECEIPTS: Passenger Traffic	£ £ £	1,370,530 {	1,172,710 195,086 1,874,304 389,533 57,053	1,169,225 201,319 1,541,651 366,299 36,399		
TOTAL RECEIPTS	£	3,573,779	3,658,686	3,314,893		
WORKING EXPENSES: Maintenance of Way, Works, and Buildings Locomotive Power Garriage and Waggon Repairs and Renewals Traffic Expenses General Charges Other Charges	£	2,043,201	521,983 875,582 184,282 588,938 68,854 20,284 7,546	486,596 925,584 164,245 605,210 68,218 7,070 9,876		
TOTAL WORKING EXPENSES	£	2,043,201	2,267,369	2,266,299		
NET EARNINGS	£	1,530,578	1,401,317	1,049,594		
Receipts per train mile	£	6s. 7·68d. 3s. 9·56d.	6s. 3·58d. 1,259 3s. 10·71d. 778	5s. 8·89d. 1,093 3s. 11·10d. 747		
ROLLING STOCK: Engines	No ,, ,, ,, ,, ,, ,.	495 407 1,057 10,048 1,050	518 427 1,073 11,183 1,052	559 462 1,115 11,443 1,056		
TOTAL COST OF CONSTRUCTION AND EQUIPMENT	£	38,932,781	40,565,073	41,654,977		
Cost of Construction and Equipment per mile open at end	of year £	13,677	13,407	13,272		

Note.—A gauge of 4 ft. 81 in. has been adopted for all the State Railways.

No. 33.—STATISTICS of PRIVATE RAILWAYS in each of the Years 1901, 1902, and 1903.

	Length of Line Open	Pas-	Goods	Live				ck.	Capital Expended		
YEARS.		sengers Carried.	Carried.	Stock Carried.	Miles Run.	Receipts.	(ex- cluding Interest). (a)	Engines,	Coaching.	Mer- chandise.	on Lines Open,
1901 1902 1903	Miles. 81 81	No. 82,017 56,296 55,645	Tons. 613,277 514,793 549,751	No. 22,258 344,891 47,854	Miles. 220,956 191,296 191,773	£ 145,259 120,351 118,049	£ 59,952 56,984 54,258	No. 19 19	No. 21 21 22	No. Cannot be given. 593 583	£ 537,652 550,325 553,389

Note. -The gauge of the private lines varies from 3 ft. 6 in. to 5 ft. 3 in. (a) Exclusive of the particulars of one private line, 3 mile in length.

No. 34.—STATISTICS of STATE TRAMWAYS in each of the Years ended 30th June, 1901, 1902, and 1903.

Years ended 30th June.	Length of Line Open for Traffic at end of Year.	Passengers Carried (Pas- senger Fares Collected).	Tram Miles Run.	Total Receipts.	Total Working Expenses.	Net Profit.	Total Cost of Construction Equipment.
1901 1902	Miles. 79‡ 104 124}	No. 93,703,685 108,135,111 130,405,402	Miles. 6,835,926 9,344,154 13,695,630	£ 551,674 631,757 752,034	£ 462,471 541,984 654,165	£ 89,203 89,773 97,869	2,194,493 2,829,363 3,371,587

Notes.—A gauge of 4 ft. $8\frac{1}{2}$ ins. has been adopted for all the State Tramways. There were $6\frac{3}{4}$ miles of private tram lines in 1903, statistics with regard to which are not available.

No. 35.—EXTENT of LANDS GRANTED, and SOLD UNCONDITIONALLY, with the PRICE thereof, in each of the Years 1901, 1902, and 1903.

1	EXTENT OF LAND GRANTED.		Exti	ENT OF LAND	Sold.		,
YEARS.	For Public Purposes and Volunteer Land orders.	Town Lots.	Suburban Lots.	Country Lets.	Special Sales.	TOTAL.	Total Price.
i901	 Acres. 1,646	Acres. 645	Acres. 1,636	Acres. 46,836	Acres.	Acres. -49,562	£ 116,562
1902	 1,835	389	2,344	48,178	1,022	:51,933	115,625
i903	 513	628	1,371	38,633	576	41,208	117,879

No. 36.—CONDITIONAL PURCHASES OF LAND.—TRANSACTIONS in respect thereof in each of the Years 1901, 1902, and 1903.

Transactions,	1901.	1902.	1903.
Conditional Purchases applied for during the year $\left\{ egin{array}{ll} N_0 & Aares \end{array} \right.$	2,277 549,898	2,340 400,710	2,113 332,897
,, confirmed during the year $\left\{ egin{array}{ll} No. \\ Acres \end{array} \right.$	1,555 360,910	1,691 360,235	1,823 297,267
", finally completed, and on which deeds Acres were issued during the year	500,554	1,005,391	792,448
Cotal Extent of Land in process of alienation at the end of each year: Under system of Conditional Purchase	20,044,703 1,550,985	19,369,027 1,673,966	18,823,660 1,784,949
Total Extent of Land alienated under system of Conditional Purchase for which deeds had been issued up to the end of each year	4,212,189	5,217,580	6,010,028
Amount received during the year for Land sold, or in process of sale under Deferred Payment System:			
Deposits and Improvements	66,905 864,475 59,224 37,705 191,075	48,532 800,149 53,485 54,281 130,053	41,162 778,512 52,020 29,479 132,629
Total £	1,219,384	1,066,500	1,033,802
onditional Purchases transferred to other owners during { No. the year	13,877 2,011,148	11,384 1,649,637	11,706 1,651,176
Total net amount received for sales to the end \ s of each year	25,047,861	26,095,835	27,112,523
Balance of Purchase Money outstanding at end to feach year	9,922,411	9,092,000	S,759,634

(a) After a certain number of years selectors may pay off the whole of the balance of the purchase money.

No. 37.—NUMBER of HOLDINGS of LAND of an ACRE or more in AREA (not being held on Crown Leases), classified according to the size of Holdings, and Total Extent of such Holdings, with the Acreage thereof under Crop, in each of the Years ended 31st March, 1902, 1903, and 1904.

	1902.		1	1903.		,	1904.	
Holdings		-	Year	s ended 31st	t March.			
of Various Sizes.	NUMBER OF HOLDINGS, EXTENT OF HOLDINGS,	EXTENT UNDER CROP. (a)	NUMBER OF Holdings.	Extent of Holdings.	EXT UNI CROI	NUMBER OF Holdings.	EXTENT OF HOLDINGS.	EXTENT UNDER CROP. (a)
From 1 to 5 acres " 6 " 15 " " 16 " 30 " " 51 " 100 " " 51 " 100 " " 51 " 100 " " 301 " 400 " " 401 " 500 " " 501 " 600 " " 601 " 700 " " 701 " 800 " " 901 " 1,000 " " 1,001 " 1,500 " " 1,501 " 2,000 " " 2,001 " 3,000 " " 3,001 " 4,000 " " 5,001 " 7,500 " " 7,501 " 10,000 " " 7,501 " 10,000 " " 7,501 " 10,000 " " 7,501 " 10,000 " " 20,001 " 3,000 " " 30,001 " 5,000 " " 20,001 " 30,000 " " 20,001 " 30,000 " " 30,001 " 40,000 " " 30,001 " 40,000 " " 30,001 " 30,000 " " 30,001 " 40,000 " " 30,001 " 30,000 " " 30,001 " 30,000 " " 30,001 " 30,000 " " 30,001 " 30,000 " " 30,001 " 30,000 " " 30,001 " 30,000 " " 30,001 " 30,000 " " 30,001 " 30,000 " " 30,001 " 30,000 " " 30,001 " 30,000 " " 30,001 " 30,000 " " 30,001 " 30,000 "	12,190 31,099 6,017 57,886 3,821 87,277 7,076 291,288 8,884 703,299 4,759 1,206,842 4,141 1,428,606 2,238 1,024,788 1,555 370,142 2,402 1,551,755 973 735,155 662 584,919 2,901 2,491,714 887 1,574,515 946 2,325,106 452 1,567,999 278 1,259,083 348 2,114,906 228 1,972,427 224 2,742,731 148 3,646,786 59 2,060,121 40 1,805,832 110 9,963,333	6 16,741 27,598 6 63,319 126,082 209,023 153,628 179,388 112,472 89,931 146,672 6 65,419 46,302 53,576 165,926 6 4753 34,488 66,565 39,752 51,865 53,347 65,725 29,709 39,429	12,824 6,132 3,913 7,037 7,037 9,648 4,813 4,256 2,278 1,577 2,388 955 702 2,388 939 475 2,872 939 475 234 144 152 543 110	Acres. 33,047 58,953 80,440 292,970 702,585 1,158,508 1,218,019 1,467,194 1,042,292 878,761 1,544,083 720,728 602,202 703,776 2,576,173 1,546,310 2,306,817 1,649,772 1,292,841 1,292,842 1,292,842 1,292,843 3,728,680 1,892,800 1,933,841 9,946,987	Acres. 6,658 16,509 27,267 61,613 122,563 205,003 154,260 181,356 117,349 94,427 143,716 61,035 45,946 103,583 69,710 38,031 64,920 45,834 34,947 72,656 27,910 31,802 43,988	13,290 6,484 4,047 7,143 9,064 9,863 5,012 2,302 1,585 2,430 979 711 755 2,160 886 952 475 291 227 144 152 56 40 111		Acres. 7,019 18,457 29,420 65,890 132,924 231,609 177,810 203,872 135,344 109,120 165,041 70,332 59,162 196,435 112,836 125,726 73,281 35,725 64,020 50,180 52,829 52,370 74,202 37,110 25,556 51,192
Тотаї,	70,829 46,617,82	2,162.666	72,127	47,144,475	.2,153,314	74,128	47,507,611	2,415,385

Note.—Of these holdings, the greater part were freehold, the extent held under leasehold tenure (from private persons) being 4,019,604 acres in 1901-2, 3,965,520 acres in 1902-3, and 3,845,755 acres in 1903-4.

(a) Exclusive of lands under permanent artificially sown grasses, and cultivated Crown lands. For total area under all crops, see Table No. 38.

No. 38.—EXTENT of LAND under the PRINCIPAL KINDS of CROPS, and EXTENT of LAND ENCLOSED but NOT UNDER CULTIVATION, in each of the Years ended 31st March, 1902, 1903, and 1904.

				ACR	EAGE C	F LANI	UNDER	VARIOUS	CROPS.				LAND EN-
YEARS ENDED 31ST MARCH.	Wheat.	. Maize.	Barley.	Oats.	Rye.	Broom Millet.	Potatoes.	Tobacco.	Sugar Cane.			CIPAL	CLOSED, BUT NOT UNDER CULTIVA- TION
										Hay.	Green Food.	OTHER CROPS.	(excluding Crown Lands).
	Acres.	Acres.	Acres.	Acres.	Acres.	Acres.	Acres.	Acres.	Acres.	Acres.	Acres.	Acres.	Acres.
1902	1,392,070	167,333	6,023	32,245	3,377	2,574	26,158	182	20,809	442,163	580,899	2,746,209	42,412,928
1903	1,279,760	202,487	4,557	42,992	3,303	1,901	19,444	317	20,301	491,918	586,775	2,726,721	43,086,396
1994	1,561,111	226,834	10,057	51,621	4,912	2,212	20,851	407	20,219	496,017	629,594	3,098,441	43,252,427
				·									

Note.—For particulars respecting grape vines, see Table No. 40...

⁽a) Inclusive of 1,342 acres double cropped in 1901-2, 3,253 acres in 1902-3, and 3,021 acres in 1903-4.

No. 39.—AMOUNT of PRODUCE of the PRINCIPAL CROPS in each of the Years ended 31st March, 1902, 1903, and 1904.

YEARS ENDED 31ST MARCH,	Wheat.	Maize.	Barley.	Oats.	Rye.	Broom Millet (Fibre).	Potatoes.	Tobacco,	Sugar Cane.	Hay.
	Bushels.	Bushels.	Bushels.	Bushels	Bushels.	Cwte.	Tons.	Cwts.	Tons.	Tons.
1902	14,808,705	3,844,993	103,361	687,179	37,610	16,862	39,146	1,971	187,711	472,621
1903	1,585 097	3,049,269	18,233	351,758	33,900	10,413	30,732	2,604	183,105	248,379
1904	27,834,141	6,836,740	174,147	1,252,156	80,118	16,449	56,743	5,320	227,511	816,810
	ž.			i						

Note.—The drought seriously affected some of the crops in 1902-3.

No. 40.—EXTENT of LAND PLANTED with GRAPE VINES, and QUANTITIES of WINE and BRANDY PRODUCED in each of the Years ended 31st March, 1902, 1903, and 1904.

Years ended	L	LAND PL	ANTED.		Produce.					
31st March.	31st March. For Wine.		Unproductive,	TOTAL.	Wine,	Brandy.	Table Grapes.			
	Acres,	Acres.	Acres.	Aores.	Gallons.	Gallons,	Cwts.			
1902	4,889	2,503	1,214	8,606	868,479	9,351	69,500			
1903	5,041	2,701	1,048	8,790	806,140	(a) 12.877	71,220			
1904	5,101	2,796	1,043	8,940	1,086,820	(a) 20,101	84,260			

(a) Including the output from one wine distillery.

No. 41.—NUMBER of BEE HIVES and PRODUCTION of HONEY and BEESWAX in each of the Years ended 31st March, 1902, 1903, and 1904.

Years	s END	ED 31:	ST .	Bee	HIVES.	PRODU	CTION.
	MARC	н,		Productive.	Unproductive.	Honey.	Beeswax,
				No.	No.	Lbs.	Lbs.
1902		•••		12,174	10,915	2,259,177	51,735
1903				37,980	8,263	1,815,480	37,207
1904		•••		45,094	13,236	2 147,295	49,589

No. 42.—Number of Horses, Horned Cattle, Sheep, and Pigs in the State on 31st December in each of the Years 1901, 1902, and 1903.

YEARS D	S END: ECEMI		3T	Horses,	Horned Cattle.	Sheep.	Pigs.		
				No.	No.	No.	No.		
1901				486,716	2,047,454	41,857,099	265,730		
1902				450,125	1,741,226	26,649,424	193,097		
1903	•••	•••		458,014	1,880,548	28,656,501	221,592		
	<u>.</u>								

No. 43.—Number and Amount of Mortgages on Land and Live Stock, and of Preferential Liens on Wool and Growing Crops Registered in the State, and Number and Amount of Mortgages on Land Discharged, in each of the Years 1901, 1902, and 1903.

:	190)1.	190	2.	190)3.
	NUMBER.	Amount.	NUMBER.	AMOUNT.	Number.	Amount.
Mortgages on Land.		£		£		£
Contracts Registered: Under Deeds Registration Act 22 of 1897 Under Real Property Act of 1900	l. 1'ene	3,917,935 5,036,375	3,936 5,548	3,762,91 4 5,668,098	4,346 6,320	4,199,853 6,273,535
TOTAL	8,226	8,954,310	9,484	9,430,112	10,666	10,473,388
Dischurges Registered: Under Deeds Registration Act, 1897 Under Real Property (Torrens') Act of 1862	1 9'500	3,549,924 3,927,230	2,906 4,047	3,140,189 3,823,662	2,898 4,131	2,615,447 2,940,407
Тотац	. 6,366	7,477,154	6,953	6,963,851	7,029	5,555,854
Mortgages on Live Stock. Mortgages Registered	3,371,782	1,191,813	1,872 3,025,382 57,407 10,704	649,007 — —	2,030 2,303,295 64,417 13,143	845,979
PREFERABLE LIENS ON WOOL. Liens Registered Number of Sheep subject to Liens	1,741 5,278,236	717,249	1,617 4,977,621	791,621	1,399 3,045,995	569,899
Liens on Growing Crops. Liens Registered	1,390	131,814	1,077	109,342	1,607	181,234

Note.—The above figures, so far as relating to the Amount of mortgages, and to the mortgages discharged, are to some extent incomplete, the sum advanced not being in all cases stated in the deeds, and the foreclosures not being formally registered as discharges.

No. 44.—Number of the undermentioned Manufactories, &c., and Average Number of Workpeople Employed therein, together with the Quantity of Goods Produced, in each of the Years 1901, 1902, and 1903.

Description of Manufactories, &c.	FACT	MBER FORIES VORKS	OR	OF W EMPLO ing Ma		ople nclud- Over-	CLASS OF GOODS.	QUANTITY PRODUCT				
	1901.	1902.	1903.	1901.	1902.	1903.		1901.	1902.	1903.		
Boot and Shoe Factories	100	102	93	3,979	4,098	4,288	Boots and Shoes made Pairs Slippers and Canvas and Cloth Shoes	2,821,724 512,584	8,052,914 451,588	3,166,475 397,531		
Brickworks (b)	182	182	163	1,823	1,973	1,921		159,254,000	180,727,000	202,681,000		
Breweries	51	46	45	1,016	1,033	969	Ale, Beer, &c., manu- factured, which Galls.	13,253,600	14,029,648	13,201,098		
Distilleries	(a) 1	1	(d)2	10	10	18	paid excise duty J Spirit distilled Pf. Galls.	88,680	479,559	592,865		
Flour Mills	89	81	79	889	812	751	Flour made Tons	191,504	185,147	121,074		
Gas Works (a)	38	42	39	650	648	716	Gas made $\begin{cases} 1000 \\ Cubio Ft. \end{cases}$	2,138,631	2,804,814	2,487,807		
Soap and Candle Fac-	44	40	47	583	425	520		233,700 3,897,468	175,822 2,965,766	199,807 3,231,842		
Sugar Mills	12	s	6	695	633	586	Sugar " Cwts. Molasses " Galls.	390,375 1,300,909	430,884 1,073,640			
Sugar Refineries	1	1	1	450	531	415	Sugar melted Cwts. (Tobacco manufactured Lbs.		1,179,200 3,089,613	1,284,380 3,329,938		
Tobacco, Cigar, and I	20	18	23	1,061	1,118	1,095	Cigars " "	67,128 457,276	66,380 634,175			
Woollen and Tweed Mills	4	4	4	234	276	280	Woollen Cloth and Tweed manu- factured Yds. Flannel manufactured Yds. Blankels Pairs	525,020 3,428 5,000	14,500	17,208		
							Rugs , No.	900				

Note.—Establishments not using machinery and employing less than four hands are excluded.

(a) Excluding persons connected with the distribution of gas.

(b) In 1903, pipes, tiles and pottery to the value of 73,769L were also made at the brickworks.

(c) The distillery ceased working in June 1895, but recommenced in September 1901.

(d) Including one wine distillery. At the various wine distilleries 120,000 gallons of wine were distilled, the quantity of brandy produced being 20,000 proof gallons.

No. 45.—Number of various Kinds of Manufactories, Works, &c., and Average Number of Workpeople Employed therein, in each of the Years 1901, 1902, and 1903.

Description of Manufactories, &c.	Number	of Manuf or Works		Works (including	AGE NUMB PEOPLE EMI Managers, and Clerks)	Overseers,
	1901.	1902.	1903.	1901.	1902.	1903.
Treating Raw Materials, the Product of Pastoral Pursuits:						
Boiling-down, Oil, and Grease Establishments Chaff-outting Establishments Tanneries Wool Washing and Fellmongering Establishments	25 52 108 73	27 46 106 74	18 51 96 77	275 326 1,059 1,459	315 255 1,115 1,610	239 288 907 1,458
Connected with Food or Drink, or the Preparation thereof:						
Aërated Waters Manufactories Biscrit Factories Butter and Butterine Factories Crameries Condiment, Coffee, and Spice Factories Confectionery Manufactories Lee Manufactories and Refrigerating Works Jam and Fruit Canning Establishments Meat and Fish Preserving and Bacon-Curing Establishments.	218 8 130 158 19 17 11 11 28	201 6 125 119 15 19 34 9	201 5 125 97 19 20 31 10 29	1,228 845 673 236 568 805 703 616 1,127	1,343 894 637 187 363 803 593 679 1,012	1,335 856 730 142 525 809 369 636 806
Clothing and Textile Fabrics:						
Clothing (Slop) Manufactories	30 172 10 7 14 181	29 188 10 7 19 189	39 220 15 6 21 201	3,124 2,587 330 602 370 2,869	2,571 2,593 474 454 653 2,863	3,105 2,876 543 186 856 2,935
Connected with Building:	1		1			
Joinery Works	45 20 8 9 315	50 21 9 10 331	52 23 11 11 333	519 329 133 150 4,088	777 444 148 155 3,930	731 461 159 162 3,936
Metal Works, Machinery, &c. :						
Agricultural Implement Manufactories Iron, Brass, and Copper Works and Foundries— Machinery, Engineering and Railway and Tram-	8 206	9 232	8 218	92 9,782	82 10,138	56 8,986
way Works J Smelting and Ore-dressing Works Tinsmithing Works Wire-working Establishments	37 23 4	30 26 6	31 32 6	3,008 288 268	2,558 333 258	2,873 352 236
Miscellaneous:						
Bedding, Flock, and Upholstering Factories Chemical Works (including Drugs and Patent Medicines) Coach and Waggon Manufactories Coke Works Cooperage Works Electric Light and Power Works Electric Light and Power Works Furniture and Cabinet Making Factories Comment March Works Comment Patent Works Comment Patent Works Comment Patent Works Comment Patent Works Comment Patent Works Comment Patent Works Comment Patent Works Comment Paten	26 14 178 10 13 8 51 76 18	22 15 176 10 13 8 58 78 17	21 18 180 12 13 6 73 80	481 401 1,777 319 261 1,280 245 1,159 476	492 137 1,566 283 210 1,012 413 1,303 425	382 487 1,518 323 174 696 431 1,309 363
Glass and Bottle Works Paper-making, Paper Bng, Box, &c., Manufactories Printing and Bookbinding Establishments Rope and Cordage Works Saddle, Harness, Whip, &c., Manufactories Ship and Boat Building (including Repairing) Yards	(a) 7 283 5 52 13	11 202 5 43 11	14 291 5 46 21	(a) 285 5,151 189 652 216	522 5,275 141 432 392	622 5,361 157 421 763

Note.—For various other manufactories, &c., showing quantity of goods produced therein, see the previous Table. Establishments not using machinery and employing less than four hands are excluded.

(a) Paper Bag, Box, &c., Manufactories only.

No. 46.—QUANTITY and VALUE of MINERALS PRODUCED in each of the Years 1901, 1902, and 1903. [From the "Mining" Part of the Statistical Register of New South Wales.]

MINERAL OR METAL.		QUANTITY.			VALUE.	
MINERAL OR METAL.	1901.	1902.	1903.	1901.	1902.	1903.
Alunite Tona	3,146	3,644	2,485	£ 9,438	£ 10,932	£ 6,212
Bismuth Tons	21	10	22	6,665	3,100	9,537
Chrome Iron Ore Ton	2,483	500	1.951	7,774	1,740	7,342
Coal (b) ,	5,968,426	5,942,011	6,351,846	2,178,929	2,206,598	2,319,660
Coke (b) ,,	128,882	126,872	160,592	105,665	89,605	108,764
Copper and Regulus Vain	·	_	_	412,292	307,806	446,286
Diamonds Cara	9,322	11,995	12,239	9,756	11,326	9,987
Iron Oxide Ton	129	188	1,191	229	395	1,182
Gold: From Native Ores Ozz	213,689	190,316	295,778	737,164	681,970	1,080,029
., Imported Ores,	53,372	109,973	175,602	181,118	395,803	612,334
Kerosene Shale Ton	54,774	62,880	34,776	41,489	59,717	28,617
Lead, pig ,,	691	3,687	3,428	10,809	37,677	38,161
" in Matte "	782	818	19	7,002	7,433	197
"Carbonate "	1,915	106	57	\$2,690	2,518	228
Opal Vali	c	_	-	120,000	140,000	100,000
Platinum 022	390	375	530	779	750	1,061
Silver-Lead and Ore: Ore Ton	400,157	365,646	330,581		1,334,819	1,387,648
Metal ,.	16,921	15,413	18,483	1,00.1,51.5	1,004,010	1,507,010
Silver 02	. 448,501	1,067,221	1,099,373	50,181	105,360	113,755
Tin and Tin Ore Val	e -	-	-	76,544	59,593	155,723
Zinc Spelter and Concentrates Ton	632	1,261	20,754	4,057	10,625	86,587
Other Minerals (a) Valu	v			4,287	3,035	11,636
Total (c) Val	· -	-	_	5,854,150	5,173,832	6,524,946

⁽a) Exclusive of Cinnabar, Emeralds, and Turquoises, which were found in small quantities, but no information as to their value is obtainable.
(b) The value of coal used in coke-making is not included in the coal figures.
(c) Including the value of gold produced from imported ores, as shown in the Table.

No. 47.—Number of Persons Employed in Mining for various Minerals in each of the Years 1901, 1902, and 1903.

[From the "Mining" part of the Statistical Register of New South Wales.]

		COAL.		Shale.				Gold.						vį	
Years.	Above ground.	Under ground.	Total.	Above ground.	Under ground.	Total.	Соррен.	Alla Euro- peans.	uvial. Chinese.	, ·	Total.	Silver and Silver Lead.	Tıx.	OTHER	GRAND TOTAL.
	No.	No.	No.	No.	No.	No.	No.	No.	No.	No.	No.	No.	No.	No.	No.
1901	2,547	9,641	12,191	76	148	224	2,964	4,936	473	6,655	12,064	6,298	1,428	1,446	36,615
1902	2,765	10,050	12,815	97	202	299	1,699	5,098	336	5,176	10,610	5,382	1,288	1,602	33,695
1903	3,007	10,910	13,917	62	138	200	1,816	5,515	391	5,311	11,247	6,035	2,502	1,842	37,559

155

No. 48.—Average Retail Prices of various Articles of Use or Consumption during the Year 1904.

[From the "Year Book of New South Wales, 1905."]

4	rticli	s.	Prices.		Artic	CLES.		PRICES.	
Mheat Maize Bread Rice Plour Tea Sugar Coffee (fresh) Mutton (fresh) Pork Veal		per Bushel per 2 lb, Loc per Lb, per 100 Lbs per Jb, per Jb, r r r	2s, 6d, to 5s, 3d, 3d, 3d, 1s, 3d, to 1s, 9d,	Butter:— Freeh Salt Milk Eggs Bacon Cheese Salt Potatoes Soap Starch Tobacco Wine (Colonia Beer	 		per Lb. per Quart per Doz. per Lb. per "Cut. " per" Lb. per Gallon	7d, to 2s, 6d, to 1s, 4d, to 6d, 8d, to 2s, 3d, 6d, to 11d, 7d, to 1s, 3d, 3s, 6d, to 6s, 21s, 5d, to 6d, 2s, 7d, to 8s, 2s, to 6s, 1s, 6d,	

Note.—It is stated in the original returns that the prices of clothing and provisions in Sydney are sometimes as low as in London.

No. 49.—Average Rates of Wages paid for various Descriptions of Labour and Number of Workpeople Employed in the Metropolitan Factories under the operation of the Factories Act in each of the Years 1901, 1902, and 1903.

[From the "Industrial Wages" Part of the Statistical Register of New South Wales.]

DESCRIPTION OF LABOUR.	AVERAG	E RATES OF WAGES.	Number of Workpeople,
DESCRIPTION OF LABOUR.	1901.	1902, 1903,	1901. 1902. 1903.
Tanucries: Beamsmen per week Fleshers Rollermen Tanners and Curriers General Labourers	£ s. d. 2 2 3 9 1 19 3 1 19 9 1 13 6	£ 4, d, C 4, d, 2 3 1 2 2 11 2 0 8 2 6 0 2 1 9 2 1 3 2 3 7 1 14 6 1 11 4	68 70 73 9 7 5 10 12 12 135 120 32 81 80 109
Wool Washing Establishments : Washers , Pullers , Sorters , Skinmen ,	2 1 6 2 6 0 2 1 9 1 18 6	$\begin{array}{c ccccccccccccccccccccccccccccccccccc$	61 73 26 65 103 82 16 7 4 6 2 2
Aërated Water Manufactories : Bottlers	1 11 3 1 4 9 2 8 0 2 11 9 0 16 3	1 13 0 1 14 4 1 6 4 1 7 7 3 2 6 2 9 0 2 6 10 2 14 8 0 16 10 0 14 2	$\begin{array}{c ccccccccccccccccccccccccccccccccccc$
Butter Factories : Butter-makers ,, Milk-testers ,,	2 5 0 1 16 6	2 0 0 2 5 0 1 15 0 1 15 0	1 1 1
Flour Mills: Millers ,, Purifiers ,, Wheat samplers ,,	2 4 6 2 6 0 2 0 9	2 10 10 2 13 10 2 6 0 2 4 3 2 10 0 2 10 0	29 19 30 5 5 7 6 1 1
Clothing and Textile Factories: Tailoring (Order): Coat-makers (males) , Outters (males) , Pressers ,	2 7 0 4 5 3 2 7 0	2 7 6 2 13 5 4 10 4 4 16 9 2 4 8 2 12 3	123 97 205 39 38 42 52 52 60
Trouser hands: Males , Females ,	1 10 9 0 17 9	$\begin{array}{c ccccccccccccccccccccccccccccccccccc$	15 8 14 111 52 239

Note.—The maximum and minimum rates of wages cannot be stated. The average rates of wages were obtained from returns furnished by proprietors of factories under the Factories Act,

No. 49.—AVERAGE RATES of WAGES paid for VARIOUS DESCRIPTIONS of LABOUR and NUMBER of WORKPEOPLE EMPLOYED in the METROPOLITAN FACTORIES under the operation of the Factories Act in each of the Years 1901, 1902, and 1903—continued.

_	_			Α	VERAC	e Ra	TES	or or	WAG	ES.	Numbe	R OF WORK	PEOPLE.
Description	OF LA	BOUR.	!	190	01.	1	902	.	1	903.	1901.	1902.	1903.
Clothing and Textile F	etories-	-cont.	!			1						1	
Dressmaking and Milli	nerv Es	tab-	1			1						1	
lishments:	-			U x				d.		s. d.			0.50
Bodice and Blouse ha	ınds		per werk	0.1			15	5		15 6	195	173 318	250 419
Dressmakers piecewo		•••	**	0 16 0 1-			$\frac{16}{12}$	8	0	13 - 6 $11 - 4$	379 45	45	36
Machinists			,,	0 1			14			16 5	76	79	152
Milliners	•••			0.1	7 3	0	19	0		15/11	101	124	176
Sleeve hands Skirt hands	•••	•••	••	0 13 0 13			14 15		0	11 5 14 8	22 146	12	18 224
		***	••			,	•						
Boot and Shoe Factori				1 10	0 0	, 1	11	3		12 6	1 1	1 2	2
Blockers Boot upper-makers	•••	•••	"	2 1		1 2	10	i l	3	3 4	3	30	3
Clickers	•••	•••	"	1.1	7 3	2	3	10	2	2 9	215	165	206
Fitters	•••	•••	- ;;	2			.1	2		17 6	2	3	387
Makers Lining cutters	•••	•••	"	1 1	7 G 3 3		17 2	7		$\frac{19}{2} \frac{7}{8}$	267 22	315 36	32
			"	•		'	-	- 1		-			
Brick and Tile Works : Brickmakers			ļ	2 :	3 0	1	16	0	2	3 8	53	6 -	33
Brickmakers Burners	•••	•••	"	$\frac{2}{2}$ 10		3		0	3	0 0	59	62	70
Moulders		•••	"	9	0 (2	8	0	2	3 9	5	5	9
Pitmen	•••	•••	12	$\frac{5}{2}$	9		11	8	2	9 9	75	92	82 50
Setters Tile dressers	•••	•••	,,	2 1	2 0		12 15	6 '	-	9 10 12 11	42 4	56 2	16
	•••	•••	"	•	••	ľ	• • •	1					
Potteries :				1 2	7 0	1 0	7	7	0	8 9	3	5	7
Burners Claymen	•••	•••	"	1 11		2 2	7 3	5		8 9 13 0	1 1	10	6
Moulders	•••	•••	"	i i			16	4		16 6	6	6	-4
Pipe-makers		•••	"	2	7 9	2	2	9		4 4	15	8	7
Potters	•••	•••	,		1 3			2		3 2	13	27	24 6
Throwers	***	•••	"	2	2 3	"	13	5	2	11-10	11	9	ľ
Say-mills and Timber	yards :			_							6	50	104
Sawyers	•••	•••	"		2 3	2	4	2		3 10 11 9	63 9	76 12	104 10
Saw-sharpeners Tailers-out	•••	•••	"		8 6		15 10	0		9 11	13	24	36
Labourers		•••	"	i 1			13			14 9	129	143	149
Stone-dressing and Saw Masons	ing:			2	8 6	3	3	6	3	0 4	7	2	6
Planing - machinemen		•••	"	2 .	1 9	2	33	11	2	0 5	6	5	6
Quarrymen	•••	•••	,,	2 1	5 9	3	1	1	2	16 2	7	16	7
Maria Wash 35 31											1	i	
Metal Works, Machiner			1										
Brass Works and Coppe			į.	2	2 0	2	4	0	2	6 2	29	29	23
Brass-moulders Brass-finishers	•••	• •	"	2 2	3 3	2	8	i l	5	$\frac{0}{6} \frac{2}{2}$	65	39	41
Coppersmiths	•••	•••	"	2 1	6 0	3	3	5	3	1 8	10	14	17
Fitters and Turners	•••	•••	",	2	9 9	1 2	8	5	3	3 0	15 C	25	4 2
Polishers	•••	•••	"	2	2 0	2	6	7	2	6 6	6	5	*
Engineering:												10	
Blacksmiths	•••		,,		5 6			4		17 9	81	42 36	56 43
strikers	•••	•••	.,	1 1 2 1:			11	4		14 0 15 S	69 227	225	210
Fitters and Turners Furnace-men	•••		"		1 0		15			13 3	10	10	11
Moulders	•••		"	2 1	16	2	16	10	2	10 3	74	43	76
Pattern-makers	•••	•••	12	3	2 9	3	0	10	2	19 6	30	37	37
Ironworks, Foundries	and Bo	oiler											
making :						١.				11 11	00	22	27
Blacksmiths	•••	•••	,,	$\frac{2}{1}$	0 6		13 15	9		$\frac{11}{9} \frac{11}{4}$	20 19	22 24	13
" strikers Boiler-makers	•••	•••	"	$\frac{1}{2}$ 1			0	0		0 6	61	61	91
Fitters and Turners	•••	•••	"	$\tilde{2}$ i	9 3	2	9	2	2	11 2	25	38	38
Furnace-men	•••	•••	"	2	3 9		4			4 5	16	22	20
Moulders	•••	•••	,.	2 1			16	6		14 6 19 0	117	131 8	118
Pattern-makers Pipe-moulders	•••	•••	i		0 0		1 15			16 0	15	22	16
•			"	•		~	•"	•	-	•	1		
Railway Carriage, Spr				2	5 9	0	9	2	١,	11 4	20	15	3
Blacksmiths strikers	•••	•••	"		59 86		11		1	5 0	21	12	2
Carriage builders	•••		"	2 1	0 3	2	1.1	10	3	0 0	37	114	3
Fitters and Turners	•••		"		0 6		$\frac{9}{17}$			$\begin{array}{ccc} 2 & 0 \\ 17 & 9 \end{array}$	16 4	7	1 4
Spring-makers			. 1	2	76			- 11	,	17 9			. 4

Note.—The maximum and minimum rates of wages cannot be stated. The average rates of wages were obtained from returns furnished by proprietors of factories under the Factories Act,

No. 49.—Average Rates of Wages paid for various Descriptions of Labour and Number of Workpeople Employed in the Metropolitan Factories under the operation of the Factories Act in each of the Years 1901, 1902, and 1903—continued.

N	m					Av.	ERAG	E RA	TE	or	Wag	ES.		Numbe	R OF WORK	PEOPLE.
DESCRIP	TION O	F LAI	our.		1	1901		1	1902	2.	i 1	1903	3.	1901.	1902.	1903.
Metal Works, Mac Smelting, &c. Wo Furnace-men Smelters	hinery, rks: 		cont.	per weck	2	s. 18 15	d. 6 3	£ 2 3	2. 15 4	0	2	*. 11 12	11	2 8	3 6	101
Furniture Factoric	94 :			-	_				_	_						
Cabinet-makers	Chines	 o)	•••	., ,,		14	8 3		13	$\frac{5}{2}$		8 10	0 8	58 106	66 103	111 85
Chairmakers Polishers	•••		•••	,, ,	2 2		0 3		7 17	4	2 2	8	6 5	19 20	18 28	$\frac{25}{40}$
" (Chines	30)		•••	"	1	9	3	1	9	9	1	8	8	95	87	94
Wood-turners an	d Carv		 ninese	» "	$\frac{2}{1}$	4 13	$\frac{3}{2}$		18 12	$\frac{2}{11}$	1	14 9	3 4	13 9	14	8
Bedding and Upho	lsterin	g Fact	ories	.											1	
Mattress makers Upholsterers	•••	•••	•••	"	1 2	19 6	0 3		18	8 1	1 2	19 9	6 2	23 47	20 56	29 69
Upholstresses			•••	"		17	9		16		ī		õ	iö	ii	17
Coach and Carriage					4+		•	 	_	,,		6	,	,,	61	63
Body-makers Painters		•••	•••	"	2 2	3	6 6	2 2	-4	11	2 2	4	5 0	75 77	63	. 86
Trimmers Wheelwrights	•••	•••	•••	"	2 2	7	6	2 2	6	5	2 2	8	0	13 30	12 23	19 23
				"	_	•			•	-	[Ī	-			
Gas Works : Boilermen				,,		16	6			1		17	8	10	26	9
Firemen	•••	•••	•••	"		12	6		14 16	0			0	32 74	28 92	35 108
Stokers Lamplighters	***		•••	"		13	3 0		13	3		1 13		160	157	170
Electric Light and	Power	Work	8 :							_	_		•	,		*
Engineers Electricians	•••	•••	•••	"		10 13	3		11 17			16 10		16 13	23	18 9
General hands	•••			:.		14		_	<u></u>	1		15		34	3	Ĭ
Printing and Boo lishments: Bookbinders		•			2	ñ	9	2	9	9	2	s	2	84	62	91
Compositors		•••		"	2	6	9	2	8	6	2	8	10	428	430	434
***************************************	e work hine p			,,		10 16	0		11			1 16	6 0	60 44	26 46	6 2
Cutters		•••	•••	"	2	1	ö	2	5	2	2	3	5	24	19	23
Folders and sew				u		10	9	0 2	10			13	7	250 246	332 202	$\frac{162}{216}$
Letter-press mad Linotype hands			•••	.,		16 11	9 6	4		0		19	1	13	35	58
Saddle, Harness, V	Vhip, &	co. Ma	nu-													••
Collar-makers Cutters	•••	•••	•••	,,	2	2 15	0		16	3		2 13	49	11 5	13	$\frac{19}{2}$
Harness-makers	•••	•••		"	1	17	6	1	17	0	2	4	9	94	65	` 61
Saddle-makers Whip-makers	•••	•••	•••	"		3 10	9		18 16	3 3	1	7	8 6	24 1	16 2	17 1
Sailmakers			,		2	16	0	2	6	9	2	9	5	51	19	19
Ship and Boat Bui	ldina S	····		"	-		-					-				1
Boat-builders	ming i	aras ;		,,		11	0	2	7	3		12	8	24	34	20
Boiler-makers	•••	•••	•••	"	3 2	6	6	3	4	4		9	3	2 3	11 9	6
Engineers Joiners .	•••	•••	•••	,,		1	3	3	5 1	6 1 :		2	0 3	16	37	14
Pattern-makers Shipwrights				"		_	9	3	2	4 9	3 3	6	0 6	-	2 76	1 41
Docks and Slips.																
Boiler-makers	•••	•••	•••	,,			9	3	0	7		0	.8	158	117	78
Engineers Joiners	•••	•••	•••	19		18 19	6		18°	6		12 18		106 25	88 15	73 15
Pattern-makers		•••		"	3	3	9	3	3	7	3	3	4	12	9	6
Shipwrights	•••	•••	•••	,,	3	10	3	3	11	5	3	7	10	- 66	54	63
Shipping : Firemen				per month	9	0	0		10	U		10		 }		
Seamen (Steame				· "	. 7		0	6 5	10	0		10		}	Not stated	
" (Sailing				,,						v			w			

Note.—The maximum and minimum rates of wages cannot be stated. The average rates of wages were obtained from returns furnished by proprietors of factories under the Factories Act.

No. 49.—Average Rates of Wages paid for various Descriptions of Labour and Number of Workpeople Employed in the Metropolitan Factories under the operation of the Factories Act in each of the Years 1901, 1902, and 1903—continued.

		······································		Avi	ERAC	ee Ra	TE	s or	Wagi	кз.		Numi	ER OF WORK	PEOPLE.
Description (of Labo	UR.	1	901.		1	902	·.	1	903		1901.	1902.	1903.
Coal Mines: Miners (a) · Northern mines Southern mines		•				3s. to								
Banksmen :	***	• "	£	8. (đ.	£	я.	đ.	ي ا	я,	đ.			
Northern mines Southern mines			6s. to	8 7.e.			8 7#		6s. 6	8 1. to	0 8#.			
Railways and Tramways : Gangers				9	'n	0	9	0	0	9	0			
		"	1 6	7.5		lŏ	7	57	lő	7	53	H		
Fettlers Labourers		•	1 0	6 5		1 6		111	1 6		1	11		
Locomotive engine-driv		- 19		13			13	21		12		H		
a firemen			lŏ	8 1			9	()		8		H		
cleaners		•	Ιŏ	5 3			5	11		5		H		
Signalmen	***		Ò	9 :			9	21		9	1	li		
Shunters			0	8	õ	0	8	2	0	8	01	11		
Guards			0	9 1	114		10	01	0	9	101			
Porters		• 1)	0	6	81	0	6	þį	U	6	101	i i		
House and Building Trad	cs:				·									
Bricklayers	***	• 17			0		11	0		11				
Carpenters	•••	. ,.			0		9	16		9	6	l i		
Stonemasons	•••	- 17			0		11	0		11	0	ll		
Painters	•••			9	Ď.		.9	9		9	4	11		
Plasterers Slaters	•••	,,		10 10	0		10 10	0		10 10	0			
Slaters	•••	• "	1 0	10	v	ľ	IV	ν	ľ	w	U	!!		
Municipal Employés (City			١	3	0	3	3	0	١.		0	! }	Not stated	•
Carters Gangers (b)			3 3	0	0	• • • • • • • • • • • • • • • • • • • •	5	ö	3	6 10	0	H		
Metal gatherers				ıŏ	ŏ		10	8		10	ŏ	! !		
Park rangers (c)				11	3		n	ä	1 3		ő	\$		
Street cleaners		••	l ĩ		ö	Ιĩ	*;	ő	Ι "		v			
Tar-payers and asphalte		- 11		š	ŏ	1 2	S	ŏ	2	8	0			
Watchmen (c)	•••	. 11	2		ò	5	9	Ü		ÿ	ŏ	11		
Domestic (d)	••	••		-	•		-	-		-	-			
Females :	•••		١,	2	6	١,	2	6	Λ.	19	0			
General rervants				14	0		14	ö		13	Ü	H		
House and Parlourmaid		***		12	6		12	6		12	ŏ			
Laundresses				17	Ğ		17	Ğ		17	Ğ	11		
Nursemaids			Ĭ		ŏ		ii	ö		11	ŭ	l i		
Males ·		,,												
Coachmen		. ,	0	18	9	0	17	6	0	17	6	11		
Cooks	*** *	•	2	Ö	Ò	1	17	Ģ	l i	17	6	li		
" (Chinese)	•••	**	l ī	9	Ó		12	Ġ	1	12	6	I		
*	D								ļ			[]		
Agricultural and Pastoral Boundary riders (d)			1	17	6	، ا	17	6		16	0	H		
Farm labourers (d)	***	•	1 .	17	6		16	0		16	0			
Shearers		per 100 sheep	"	0	0		110	0		10	Ö	11		
Married couples (wife co	nk) (d)	nerannan	70	0	Ü	70	Ü	ő	70		0	11		
Married couples (wite co	(husban	а <i>регания</i> А	1 "	v	•	۱ ′	U	v	l ''	U	"			
∞ok) (d)	(11480311		80	0	o I	80	0	0	80	0	0	H		
Stockmen (d)			48		ŏ		10		45	ő		H		
		- "	~	-	-	1		_	"	•		ľ		

Note.—The maximum and minimum rates of wages cannot be stated. The average rates of wages were obtained from returns furnished by proprietors of factories under the Factories Act.

⁽a) The rates of pay given were those ruling for work actually done. It is stated that it does not follow that the miners were able to secure regular employment at the above rates. The Union rules fix 434 hours as the maximum working hours for miners.
(b) The rate for 1902 is inclusive of 5x. per week allowance for a bicycle. Similar particulars for the Years 1901 and 1903 are not stated.
(c) Working 7 days per week.
(d) Board and lodging, or rations, were provided in addition to the rates quoted.



No. 50.—Abstract of Meteorological Observations taken at the Sydney Observatory (146 feet above sea-level) in each of the Years 1902 and 1903.

				Темреват	TURE OF TH	E AIR IN T	HE SHADE.			AN DITY,	Division	FALL.
Монті	ıs.			1902.			1903.		(Complet tion=	e Satura- = 100.)	ICAINFAILL.	
			Absoluto Maximum.	Absolute Minimum.	Mean.	Absolute Maximum.	Absolute Minimum.	Mean.	1902.	1903.	1902.	1903.
January			Deg. Fah. 92·2	Deg. Fah. 58·1	Deg. Fah. 71·2	Deg. Fah. 89·1	Deg. Fah. 57:3	Deg. Fah. 71.0	Per Cent. 70·5	Per Cent. 71.7	Inches.	Inches. 2·28
February			96:3	58.6	72-1	98-1	59-3	73.5	67•8	68.0	0.31	1.02
March		•••	97:0	54*4	68-4	91-1	59-4	72.4	70-3	79-1	2:37	3.77
April	•••	•••	80-1	51.8	63-4	82-9	51:3	65:2	73-1	70-5	2.63	1.72
May	•••	•••	75:3	45.2	58-2	73·0	44.7	58-2	71/4	73-8	1.19	3.22
June	***	•••	68:5	42.3	51.8	64.9	38.4	53.7	70-3	68-6	0.28	1-74
July	•••	•••	71.9	41.4	52.8	68.0	41.0	52·1	74.9	72-6	9-21	5:34
August	•••		65-1	40:3	53-2	70.0	42.9	53·9	7 <u>5</u> -2	71.0	6:32	5.12
September		•••	78·1	44-4	59-1	85.0	44-4	60.0	71.0	66.8	2.09	4.33
October	•••		81:1	50-4	63-4	77-9	48.8	61.0	74-4	79.0	10.81	4.12
November	•••		95.0	56.7	69-8	95-1	51.4	65.3	73.0	73-2	2.79	1.96
December	•••		100.0	60.2	71.7	S6·3	57:5	6 9∙ ₹	72.5	71.7	2.80	3.92
FOR THE	YEAR		100.0	40.3	63-2	98-1	38-4	63.0	72:3	72-2	42.90	38:57

AUSTRALIA:--VICTORIA.

No. 1.—Area, and POPULATION of each Sex according to the CENSUS taken in each of the Years 1891 and 1901, and as estimated on 31st December, 1903.

		P	OPULATION. (1)
AREA.	YEARS.	Males.	Females.	TOTAL.
Square Miles. 87.884	1891 (Census) 1901 (,,) 1903 (Estimated)	No. 598,414 603,884 605,524	No. 541,991 597,457 603,601	No. 1,140,405 1,201,841 1,209,125

Note.-The population of Melbourne and Suburbs ("Greater Melbourne") at the Census of 1901 was 496,079. (a) Including Aborigines, numbering 652 in 1901.

No. 2.—TOTAL NUMBER of BIRTHS and DEATHS of EACH SEX, and of MARRIAGES, in each of the Years 1901, 1902, and 1903.

.,		Bratus,			DEATHS.		
Years.	Males.	Females.	TOTAL.	Males,	Females.	TOTAL.	Manniages.
1901	No. 15,876	No. 15,132	No. 31,008	No. 9,035	No. 6,869	No. 15,901	No. 8,406
1902	15,583	14,878	30,461	9,152	7,025	16,177	8,477
1903	15,115	14,454	29,569	8,626	6,969	15,595	7,605

No. 3.—Number of Immigrants and Emigrants of Each Sex, by Sea and by Land, from and to various Countries, in each of the Years 1901, 1902, and 1903.

Countries.	1	IMMIGRANT	·.		EMIGRANTS	
COUNTRIES,	1901.	1902.	1903.	1891,	1902.	1903,
By Sha: United Kingdom Australian States New Zealand and South Seas South Africa Other British Possessions Foreign Countries Males Females TOTAL BY Sha (a)	11,180 66,847 3,889 4,785 2,269 4,197 61,118 31,989	8,392 64,699 4,258 4,216 1,190 4,608 56,984 30,673	2,459 44,677 3,122 794 796 908 33,275 19,481 (a) 52,756	8,097 69,998 4,453 3,715 1,108 2,755 	8,645 72,401 6,853 5,460 1,365 3,209 62,968 34,970 97,933	2,637 52,498 5,952 3,611 983 578 40,803 25,356 (a) 66,159
BY LAND (i.e., by rail only): Males Females TOTAL BY LAND	9,564 4,834 (b) 14,398	14,121 7,576 21,697	11,463 6,645 18,108	7,172 3,982 (b)11,154	10,750 5,971 16,721	9,611 6,959 15,570
Total by Sea and by Land	(b) 107,505	109,254	(a) 70,864	(b) 101,280	114,654	(a) 81,729

Note.—The number of males and females who migrated from and to each country cannot be separately stated.

⁽a) From the beginning of 1903 the migration returns were amended so as not to include persons who merely called at the ports of Victoria on their way to other places.

(b) Migration by land for nine months only is included for 1901.

No. 4.—Number of Schools, Teachers, and Scholars of each Sex on the Rolls in each Description of School during the half-year ended 30th June, 1901, and each of the Years ended 30th June, 1902 and 1903.

				1	Number	NUMBER	Sono	LARS ON THE I	lours.
Descr	IPTION OF	Sonoo	ls.		of Schools,	TEACHEUS.	Males.	Females.	TOTAL.
							1901 (b).		
State Schools Private Schoo	(a) l s :	•••			1,967	_	110,481	101,631	215,112
Collèges a Other	nd Gramma	r Scho	ols •••	:::	6 862	}	Cannot	be stated.	i
	TOTAL,	***	•••	.,.	2,835	-			
						. ಇಗಳ ೯೮೬ಕರೂ ಪ್ರಚ	1901-2.		The state of the later of
State Schools Private Schoo	(a)		•••		2,011	5,066	132,266	125,089	257,355
	and Gramma	r Scho	ools 		6 872	72 2,379	1,305 21,812	25,218	1,395 47,030
	TOTAL		•••		2,919	7,517	155,383	150,307	305,690
							1902-3.		
State Schools Private School	(a)				1,988	5,037	Cannot	e stated.	251,653
Colleges Other	and Gramms	r Scho	sols		798	2,369	Cannot be stated	i. 24,221	45,650
	TOTAL		•••						

⁽a) It is estimated that 192,650 distinct individual children (not enrolment) attended State Schools in the first half of the year 1901, 223,241 in 1901-2, and 224,178 in 1902-3, the average attendance in those periods being 149,833, 150,939, and 150,268 respectively.

(b) Figures for the half-year ended 30th June, 1901.

No. 5.—Number of Offences for which Persons were brought before the Magistrates at Courts of Petty Sessions, Number of Persons Summarily Convicted for Offences, and Number Committed or Held to Bail for Trial at Superior Courts in each of the Years 1901, 1902, and 1903.

							Orre		PERSONS,				
		YEARS	i.			Against Property.	Against the Person.	Other,	TOTAL.	Committed or held to Bail for Trial.	Convicted.		
1901			4>1			3,521	2,152	46,414	52,057	825	38,203		
1902	***			•••	•••	3,981	2,275	10,170	16,726	800	31,481		
1903	•••	•••			•••	3,923	2,091	42,141	48,160	828	36,395		

No. 6.—Number of Persons brought before Courts of Assize and General Sessions, Number Convicted of Various Offences, and Number Acquitted or Discharged in each of the Years 1901, 1902, and 1903.

Химві	er or	OF PERSONS BROUGHT BEFORE THE COURTS												
			Nu	MBER OF PER	SONS CONVICTE	n.		Number of						
YEAR	s.	for Horse, Sheep, and Cattle Stealing.	For Offences against the Person and Property.	For other Offences against Property.	For Offences against the Person.	For other Offences.	Total.	Persons Acquitted on Dischanged,						
1901		22	102	125	106	38	393	203						
1902		22	119	122	81	37	381	251						
1903		39	120	118	55	39	371	199						

21405 - 1

No. 7.—NUMBER of CIVIL CAUSES HEARD in COURTS OF PETTY SESSIONS, in COUNTY COURTS, and in the SUPREME COURT, with the AMOUNTS CLAIMED in the VARIOUS COURTS, and the AMOUNTS AWARDED, in each of the Years 1901, 1902, and 1903.

		1901.	1902.	1903.
	Causes heard No.	17,646	20,421	22,012
Courts of Petty Sessions	Amount of vebt or Damages Claimed £	104,884	116,936	126,051
	(Amount Awarded £	86,199	96,166	107,502
	Causes heard No.	572	622	584
County Courts	{ Amount Sued for £	137,227	169,968	126,670
	Amount Recovered £	43,222	52,202	42,004
	Causes entered No.	159	198	175
G	Amount of Damages laid in Declarations £	69,788	109,012	148,516
Supreme Court	Causes heard No.	97	101	122
	Amount Awarded £	4,640	6,717	11,135

No. 8.—Number of Inquests held, and Causes of Death reported, in each of the Years 1901, 1902, and 1903.

		(Dom) -	CAUSES OF DEATH, ACCORDING TO THE VERDICTS RETURNED.							VERDICTS
YĘARS.		TOTAL NUMBER OF INQUESTS HELD.	DISEASE OR NATURAL CAUSES.	Intem- perance.	Accident.	Homicide.	SUICIDE.	EXECU-	Un- SPECIFIED OR DOUBTFUL CAUSES.	of "Still- born"
1901		1,717	964	6	390	14	92	_	248	3
1902		1,510	882	3	366	9	124	2	122	2
1903		1,435	814	1	357	1	125	-	107	_

No. 9.—Number of Insolvencies, Liquidations, &c., and Amount of Liabilities, Assets, and Deficiency, as shown by Insolvents' Schedules, in each of the Years 1901, 1902, and 1903.

	1901.	1902.	1903.
Insolvencies, Liquidations, &c.: Insolvencies, Voluntary No. Compulsory " Deeds of arrangement " Liquidations by arrangement " Total "	290 37 183 — 510	371 32 206 3 612	475 29 194 1
Amount of Liabilities (as shown by the schedules): Of Insolvents £ In deeds of arrangement , In liquidation by arrangement , Total ,	216,198 222,608 ————————————————————————————————————	359,802 200,128 4,828 564,758	184,957 202,475 25,129 412,561
Amount of Assets (as shown by the schedules): Of Insolvents	86,391 189,909 ——————————————————————————————————	267,259 178,337 2,802 448,398	71,887 164,481 12,724 249,092
Amount of Deficiencies ,,	162,507	116,360	163,469

163

:		1901.	1902.	1903.
		Yea	rs ended 30th J	une.
	REVENUE (a) (c) Expenditure (b) (c)	£ 8,050,626 7,959,619	£ 8,032,245 8,334,462	£ 7,958,001 7,679,650

(a) Exclusive of loans raised and repayment of advances.
(b) Exclusive of expenditure from loans, repayment of loans, and payments into the Mallee Land Fund towards redemption of debt.
(c) Inclusive of Commonwealth Revenue and Expenditure in respect of Victoria. For details for 1902-3, see the next table.

No. 11.—Amount of various Branches of General Revenue and Expenditure during the Year ended 30th June, 1903.

Branches of Revenue.	AMOUNT.	BRANCHES OF EXPENDITURE.	AMOUNT.
STATE REVENUE.	£	STATE EXPENDITURE.	£
Customs		Governor and Establishment	8,380
Excise	(a)	Executive and Legislative:— Payments to Members	22,939
Post Office J		Legislative Council and Assembly Electoral Expenses	21,233 24,875
Wharfage Rates paid to General Revenue	43,976	Salaries of Ministers, &c Audit Office and Public Service Board	8,494 13,830
Ports and Harbours (d) (chiefly Ton-)	27,616	Treasury Customs and Excise	25,694 (a)
Stamp Duties (b)	173,637	Income Tax Office Harbours and Lighthouses	13,621 33,694
Duties on Estates of Deceased Persons	161,636	Marine Board Endowments to Municipalities	3,941 20,000 10.911
Duties on Bank Notes	18,434	Chief Secretary's Office Agent-General Defences	3,510 (a)
Land Tax	92,867	Registrar-General and Registrar of Titles (including Government)	42,283
Income Tax	415,048	Statist)	264,422
Licenses	17,062	Gaols and Penal Establishments Industrial and Reformatory Schools	51,919 70,622
Land Revenue:— Land Sales (including Rents count- ing towards Purchase Money) (e) Rents of Crown Lands (not counting towards Purchase Money):—	251,685	Hospitals for Insano Actuary and Registrar of Friendly Societies Public Health and Vaccination Inspector of Factories and Shops	138,239 2,641 18,413 5,604
Pastoral	47,234	Charitable Institutions Government Printer	91,666 62,131
(including Miners' Rights) Other (not agricultural)	15,699 41,551	Judicial and Legal :—	02,101
Mint Charges	16,552	Judges Crown Law Officers	42,659 19,217
Railways	3,033,596	Sheriffs Police Magistrates	12,479 15,247
Water Supply :		Clerks of Court	5,861 18,413
Sale of Water Interest on Loans to Corporations to for Water Works	40,837 132,181	Other Judicial and Legal Expenditure Crown Lands :	8,950
Public Works (exclusive of Railways)	7,355	Survey and Management Public Parks, Gardens, &c Extermination of Rabbits and Wild {	66,324 12,295 16,642
Rents (other than Lands)	3,461	Animals Agriculture and Grants to Agricul-	94,225
Interest	25,248	tural and Horticultural Societies	5 2,220
Sale of Property	4,996	Mining:— Departmental Expenses (c)	39,315
Sale of Books and Documents, &c	60,413	Other Expenditure Post Office	14,646 (a)
Carried forward	4,631,087	Carried forward	1,355,365

(a) See under "Commonwealth Revenue and Expenditure" on the next page.
(b) Partly estimated, as stamp duty, postage, and fees are all collected by means of one class of stamps.
(c) Including receipts from sale, &c., of Mallee Lands, which receipts are devoted to the redemption of debt.
(d) Exclusive of Melbourne Harbour, which is under a Trust.
(e) The cost of general management of Water Supply is included with "Mining" departmental expenditure.

No. 11.—Amount of various Branches of General Revenue and Expenditure during the Year ended 30th June, 1903—continued.

BRANCHES OF REVENUE,	AMOUNT.	BRANCHES OF EXPENDITURE.	AMOUNT.
STATE REVENUE—cont.	£	STATE EXPENDITURE—cont.	£
Brought forward	4,631,087	Brought forward	1,355,365
Fees (a)	97,873	State School Education University Endowment	631,129 13,500
Fines and Forfeitures (inclusive of) Land Act Penalties)	10,046	Technological Schools, Libraries, { Museums, Science, &c }	45,196
Reimbursements in Aid (b)	71,724	Public Works :	
Transfers from Trust Funds	4,902	Departmental Expenses Roads and Bridges Works and Buildings	30,826 6,054 66,434
Repayments to the credit of appropriations	3,107	Railways :— Working and Maintenance	·
Miscellaneous	12,144	Water Supply (c)	1,849,989 25,467
·		Interest:— On Public Debt On Advances and Savings Bank Deposits Management of Public Debt Mint (Subsidy) Retiring Allowances Old-age Pensions Advertising Fire Brigades Extra Working Expenses, Savings Banks (d) Miscellaneous	1,890,430 83,247 17,226 20,000 4,810 337,226 215,973 3,544 16,262 13,663 34,479
Total State Revenue	4,830,883	Total State Expenditure	6,669,820
COMMONWEALTH REVENUE (c):	•	COMMONWEALTH EXPENDITURE (e):	
Customs and Excise	2,499,014	Customs and Excise	64,770
Post and Telegraph	622,700	Post and Telegraph Defence	597,008 258,852
Other	5,407	Proportion of "New" Expenditure actually distributed	98,172 28
TOTAL COMMONWEALTH REVENUE COLLECTED IN THE STATE	3,127,121	TOTAL COMMONWEALTH EXPENDITURE CHARGED TO THE STATE	1,018,830
TOTAL REVENUE (inclusive of Commonwealth Revenue collected in the State)	7,958,004	TOTAL EXPENDITURE (inclusive of Commonwealth Expenditure charged to the State)	7,679,650
Repayment of Advances for :— Rabbit-proof Fencing	536	Expenditure from Loans (for details) see the next Table)	729,403
Seed Advances Act	39		
Settlement on Lands, Prospecting, &c. Mint Subsidy returned	9,371 4,340	Loans repaid :— Funded Debt	2,063,686
Loans raised :— Funded Debt	(f) 2,752,629	Payments into Mallee Land Fund } for Redemption of Debt	9,372

⁽a) Partly estimated, as stamp duty, postage, and fees are all collected by means of one class of stamps.

(b) Chiefly received for the maintenance of industrial school children, prisoners, lunatics, and inebriates, and for packing produce for export.

(c) The cost of general management of Water Supply is included with "Mining" departmental expenditure.

(d) It was provided that, owing to the amalgamation of the Post Office and Trustee Savings Banks, a sum sufficient to cover the extra working expenses should, for a period of five years, be paid by the Government to the Commissioners of Savings Banks.

(e) In accordance with the provisions of the "Commonwealth of Australia Constitution Act, 1900" the Customs, Excise, Post Office and Defence Departments were transferred to the Commonwealth Government in 1901.

After deducting the propertion of the Commonwealth expenses charged to the State from the sums received, the balance of revenue is returned to the State. In the above Table the Commonwealth and State Revenue and Expenditure in Victoria are, however, separately distinguished.

(f) Raised, for the most part, for the purpose of the repayment of other loans.

No. 12.—AMOUNT of EXPENDITURE for VARIOUS PURPOSES from LOANS in each of the Years ended 30th June, 1901, 1902, and 1903, and TOTAL AMOUNT of DEBT incurred for each of such purposes outstanding on each of those dates.

Branches of Expenditure.		OT EXPENDED RING THE YE 30TH JUNE.		AMOUNT OF PUBLIC DEBT OUT- STANDING ON 30TH JUNE.		
	1901.	1902.	1903.	1901.	1902.	1903.
Railways	£ 490,857 ————————————————————————————————————	£ 467,937 	£ 354,916 115,405 — 12,039	£ 37,951,964 2,359,157 5,473,408 766,908	£ 38,404,525 2,082,387 5,601,797 765,744 151,024	£ 38,903,114 2,082,387 5,736,478 776,751 151,467
State Schools	4,717 — 294,378 932,265	34,332 — 281,215 884,275	247,043 729,403	1,125,009 353,245 275,544 1,101,905 49,546,275	1,156,190 352,729 275,554 1,619,057 50,408,957	1,226,732 354,820 275,554 1,590,647 51,097,900

No. 13.—Total Amount of Public Debt outstanding on the 30th June in each of the Years 1901, 1902, and 1903, with the RATES of INTEREST payable thereon.

D	T	_		AMOUNT OF PUB	LIC DEBT OUTSTANDI	ng on 30th June.
KATES	of Interes	г.		1901.	1902.	1903.
Funded Debt:— 3 per cent. 3½ " 4 " 4¼ " Not stated (a)				£ 8,325,480 12,410,000 23,810,795 5,000,000	9,098,162 12,500,000 23,810,795 5,000,000	£ 10,086,105 12,700,000 23,310,795 5,000,000 1,000
	TOTAL			 49,546,275	50,408,957	51,097,900
Unfunded Debt:— 31 per cent. 31 " 4 "			••• ••• •••	 275,000 	275,000 250,000	250,000 100,000 —
	TOTAL	•••	•••	 525,000	525,000	350,000

⁽a) Debentures overdue but not yet presented for payment, and not previously included in the Public Debt in the original financial accounts.

No. 14.—Total Amount of Receipts and Payments of Cities, Towns, Boroughs, and Shires in each of the Years 1900-1, 1901-2, and 1902-3.

		1900-1.	1901-2.	1902-3.
G		£ 1,105,262 175,972	£ 1,201,230 99,304	£ 1,180,453 98,609
TOTAL RECEIPTS		1,281,231	1,300,534	1,279,062
PAYMENTS (a)		1,327,254	1,295,726	1,198,229

Note.—The financial year of Melbourne and Geelong ended on 31st August, except in the year 1903 when for Melbourne the year was changed to 31st December. In all other municipalities the financial year ended on 30th September.

(a) Including repayment of loans. See the next table.

21405-1

No. 15.—Amount of various Branches of Municipal Revenue and Expenditure during the Year 1902-3.

BRANCHES OF REVENUE.	Amount.	Branches of Expenditure.	AMOUNT.
CITIES, TOWNS, AND BOROUGHS. Rates (General, Water, &c.)	£ 451,383 72,790 7,729 49,042 13,725 31,024 55,514 93,061	CITIES, TOWNS, AND BOROUGHS. Salaries, &c. Public Works Construction of Private Roads, &c. Flagging and Asphalting Footpaths Interest Payments to Sinking Funds Street cleansing, Sanitary Works, &c Lighting Contributions to Fire Brigades Contributions to Charitable Institutions Repayment of Loans out of Revenue	£ 63,086 227,013 15,279 162,654 24,268 103,549 60,125 14,424 6,651 14,629
TOTAL Government Subsidies TOTAL	774,268 5,682 779,950	Miscellaneous	59,065 750,643
SHIRES. Rates (General, Water, &c.) Licences Registration of Dogs Market and Weighbridge Rents and Dues. Contributions towards construction of private roads, flagging, footpaths, &c. Sanitary Fees Rents Miscellaneous TOTAL Government Subsidies	321,136 34,158 7,242 3,480 7,852 13,694 2,567 16,056 406,185	SHIRES. Salaries, &c	72,644 235,392 4,028 30,984 7,143 21,986 8,540 2,106 5,780 1,750 3,540 58,693
Тотаь	499,112	Тотар	447,586

Note.—The financial year of Melbourne and Geelong ended on 31st August, except in the year 1903 when for Melbourne the year was changed to 31st December. In all other municipalities the financial year ended on 30th September.

No 16.—Amount of Debt of Municipalities outstanding at the end of each of the Financial Years 1900-1, 1901-2, and 1902-3.

	AMOUNT OF DEBT.				
	1900-1.	1901-2.	1902-8.		
Cities, Towns, and Boroughs Shires	£ 3,645,697 607,607	£ 3,633,947 620,114	£ 3,572,920 639,131		
TOTAL	4,258,304	4,254,061	4,212,951		

Note,-See note to Table No. 15.

No. 17.—Total Estimated Capital and Annual Value of Rateable Property in Cities, Towns, and Boroughs, and in Shires in each of the Years 1900-1, 1901-2, and 1902-3.

	1900-1.	1901-2.	1902-3.
CITIES, TOWNS, AND BOROUGHS.	£	£	£
Estimated capital value of rateable property " annual " "	67,302,423 4,765,632	77,289,493 5,223,282	92,099,451 5,308,546
Shires,			
Estimated capital value of rateable property ,, annual ,, ,,	106,889,381 5,771,865	107,812,500 5,661,805	111,803,468 5,880,886

Note.—See note to Table No. 15.

No. 18.—Number and Tonnage of British and Foreign Vessels Entered and Cleared (including Inter-State Shipping) in each of the Years 1901, 1902, and 1903.

					ENTER	RED.(a)					CLEAI	RED.(a)		
	YEARS.					Foreign. Total.			Br	TISH.	Fori	EIGN.	Total,	
	Vessels. Tons. Vessels. Tons.		Vessels.	Tons.	Vessels.	Tons,	Vessels.	Tons.	Vessels.	Tons.				
190! 1902 1903			2,217 2,110 2,045	2,964,004 2,941,008 2,988,008	201 168 159	428,222 425,477 421,280	2,278	3,392,226 3,366,485 3,409,288	2,159 2,119 2,104	2,918,274 2,946,103 3,022,857	188 167 159	404,991 426,452 425,709	2,286	3,323,265 3,872,555 3,448,566

⁽a) Including River Murray traffic.

No. 19.—Tonnage of Sailing and Steam Vessels of each Nation Entered and Cleared (including Inter-State Shipping) during the Year 1903.

			ENTE	RED.(a)					CLEA	RED.(a)		
NATIONALITY OF Vessels.	SAII	LING.	ST	EAM.	To	ral.	SAII	LING,	ST	EAM.	To	ral.
	Vessels.	Tons.	Vessels.	Tons.	Vessels.	Tons.	Vessels.	Tons.	Vessels.	Tons.	Vessels.	Tons.
British :												
United Kingdom	71	113,971	395	1,269,908	466	1,383,879	63	101,390	397	1,288,835	460	1,390,225
Australasian	88	18,099	1,491	1,586,030	1,579	1,604,129	86	21,903	1,558	1,610,7:29	1,644	1,632,632
Russian	1	1,565	-	-	1	1,565	2	3,224	-	-	2	3,224
Swedish	2	3,119	1	1,711	3	4,830	5	5,974	-	-	5	5,974
Norwegian	16	15,946	1	1,612	17	17,558	7	7,020	1	1,612	8	8,632
German	8	13,660	52	216,063	60	229,723	7	12,863	53	218,846	60	281,709
Dutch	2	3,591	-	_	2	3,591	3	4,965	-	-	3	4,965
French	12	20,041	27	74,516	39	91,557	14	23,390	27	74,516	41	97,906
Italian	11	17,303	-	-	11	17,303	14	20,793	-		14	20,793
Austro-Hungarian	1	1,382	_	_	1	1,382	1	1,382	_	-	1	1,382
Japanese	-	_	13	34,671	13	34,671	_	-	13	34,683	13	84,683
American (U.S.)	12	16,100	_	_	12	16,100	11	15,006	1	1,435	12	16,441;
Total	224	224,777	1,980	3,184,511	2,204	3,409,288	213	217,910	2,050	3,230,656	2,263	3,448,566

⁽a) Including River Murray traffic.

21405—1

No. 20.—Number and Tonnage of British and Foreign Vessels Entered and Cleared from and to each Country, with Cargoes and in Ballast, during the Year 1903.

	 	With	CARGOES.		1		LLAST.		r	CARGOES .	AND IN I	BALLAST.
COUNTRIES FROM AND TO WHICH ENTERED AND CLEARED,	Br	ITISH.	For	EIGN.	Bri	TISH.	For	EIGN.	BR	ITISH.	For	EIGN.
OLEARED,	Vessels.	Tons.	Vessels.	Tons.	Vessels.	Tons.	Vessels.	Tons.	Vessels.	Tons.	Vessels.	Tons.
		·		<u> </u>	'	ENTE	RED.(a)			······	·	,
United Kingdom	170	566,196	3	4,587	_	_	_		170	566,196	3	4,587
British Possessions : Cape Colony	1	2,496	_		_	_	2	1,603	1	2,496	2	1,603
Natal	2	4,720	1	797	_	_	-	_	2	4,720	1	797
Mauritius	4	2,686	_		_	-	-	_	4	2,686	_	_
India	23	57,206	_	_	-		-	_	23	57,206	-	_
Ceylon	;	1,577	_	_	-	_	- 1	-	1	1,577	_	_
Straits Settlements	4	7,445	_	_	_	_	-	_	4	7,445	-	-
Hong Kong	29	52,931	_		_	_	-		29	52,931	-	
Western Australia	119	211,651	_	_			1	486	119	211,651	1	486
South Australia	77	50,752	_	-	1	1,608	1	1,436	78	52,360	1	1,436
New South Wales	831	1,350,468	33	124,553	32	10,153	1	776	863	1,360,621	34	125,329
Queensland	109	144,312	-	_	1	3,363	_	_	110	147,675	_	_
Tasmania	453	181,101	_		2	57	_ !	_	455	181,158	_	
New Zealand	90	141,937	_	_	_	-			90	141,937		
Fiji	1	2,036	_		_	_		_	1	2,036	_	_
Malden Island	2	574	2	1,492	_	_	_	_	2	574	2	1,492
Ocean Island	9	13,051	_	_		_			9	13,051		_
Dominion of Canada.	_	_	2	3,276	-	-	-	-	-	-	2	3,276
Foreign Countries : Russia	_	_	1	1,345	_	_	_	_	_	_	1	1,345
Sweden	2	3,132	1	1,659	_	_	_		2	8,132	1	1,659
Norway	4	6,465	5	6,864	-	_	_	_	4	6,465	5	6,864
Germany	3	4,374	31	121,298	- 1	_	_	_	3	4,374	31	121,298
Holland	1	1,579	_	_	f	-	_	_	1	1,579	_	_
Java	13	33,564	_	_		_ !	_	_	13	33,564		_
Belgium		_	1	1,731	_			_	_	_	1	1,731
France	_	_	14	36,735	_	_	_		<u> </u>	_	14	36,735
Italy	_	_	3	7,120	_	_	_	_	_	_	3	7,120
China	1	1,901	_	_	-	_		_	1	1,901	_	
Japan	_	<u>-</u>	13	34,671	- !	_	_	_	_	_	13	34,671
Borneo	3	4,973	_	_		_			3	4,973	_	_
United States	51	114,678	40	65,428	_	_	_	_	51	114,673	40	65,428
Chili	1	767	_	_	_	_	_	_	1	767		
Argentine Republic	5	10,260	4	5,423	-	-	-		δ	10,260	4	5,423
TOTALS OF BRITISH AND OF FOREIGN	2,009	2,972,827	154	416,979	36	15,181	5	4,301	2,045	2,988,008	159	421,280
(Vessels		2	,163				41			2	,204	-
TOTAL { Tons		3,389			·	19	,482			3,409	,288	

(a) Including River Murray traffic.

${\bf AUSTRALIA:--VICTORIA.}$

No. 20.—Number and Tonnage of British and Foreign Vessels Entered and Cleared from and to each Country, with Cargoes and in Ballast, during the Year 1903—continued.

		WITH C	ARGOES.			In Ba	LLAST.		Wita	Cargoes .	and in B	ALLAST.
COUNTRIES FROM AND TO WHICH ENTERED	Brit	rish.	For	EIGN.	Bri	risii.	For	EIGN.	Bri	TISH.	For	EIGN.
AND CLEARED.	Vessels.	Tons.	Vessels.	Tons.	Vessels.	Tons.	Vessels.	Tons.	Vessels.	Tons.	Vessels.	Tons.
						CLEAR	ED.(a)					
United Kingdom	149	496,055	2	3,440	_	_	_	_	149	496,055	2	3,440
British Possessions : Cape Colony	14	34,950	3	3,644	_	_	_	_	14	34,950	3	3,644
Natal	7	17,448	_	, 	_	_	:		7	17,448	_	_
Mauritius	3	1,992			_	_	_	_	3	1,992		_
India	22	62,445	_	_	_	_	_	_	22	62,445		_
Straits Settlements	4	7,362	_	_	1	283	_	_	5	7,615	_	
Hong Kong	23	41,012		_	_		_	_	23	41,012	_	
Western Australia	142	255,433	_	_	3	479	_	_	145	255,912	_	
South Australia	64	33,117	2	4,435	5	5,612	4	6,486	69	38,729	6	10,921
New South Wales	710	1,218,758	59	188,699	205	289,628	28	42,083	915	1,508,386	87	230,782
Queensland	130	150,308	_	_	_	_		_	130	150,308	_	_
Tasmania	506	224,704	_	_	28	23,323		_	534	248,027	_	
New Zealand	69	129,838	_	_	4	1,550	_	_	73	131,388	_	
Fiji	۱ _	\ <u></u>	_	_	_	_	1	753		_	1	753
Malden Island	1	287	2	1,276	_	_	1	486	1	287	3	1,762
Foreign Countries : Germany	_	_	17	80,756	-	_		_	_	-	17	80,756
Java	1	1,822	_	_	1	1,953	_		2	3,775	-	
Belgium	_	_	1	3,483	_ '	_	_	_ ^	_	_	1	3,483
France	3	8,360	13	36,215	_	_	_	_	3	8,360	13	36,215
New Caledonia	_	_	_	_	1	1,203	1	1,157	1	1,203	1	1,157
Portuguese East	2	4,486	_	_	_	_	_		2	4,486	-	_
Africa. Italy	_	-	1	1,229	_		_	-	_	-	1	1,229
Sandwich Islands	_	_	_	_	_	_	1	1,400	 	_	1	1,400
Japan	-		13	34,683	_	_	_	_		_	13	34,683
United States	_	_	4	6,602	1	1,227	1	1,580	1	1,227	5	8,182
Philippine Islands	1	2,196	∥ –	-	-		-	_	1	2,196	-	
Chili	2	2,817	1	1,460	1	2,075	3	4,471	3	4,892	4	5,931
Argentine Republic	-	-	-	_	1	2,134	1	1,371	1	2,134	1	1,371
TOTALS OF BRITISH } AND OF FOREIGN, }	1,853	2,693,390	118	365,922	251	329,467	41	59,787	2,104	3,022,857	159	425,709
$ ext{Total} \left\{ egin{array}{l} ext{Vessels} \ ext{Tons} \end{array} ight.$			1,971 9,312			38	292 9,254				2,263 8,566	

(a) Including River Murray traffic.

21405—1 F 5

No. 21.—NUMBER and TONNAGE of VESSELS ENTERED and CLEARED at each PORT (including Inter-State SHIPPING), with CARGOES and in BALLAST, during the Year 1903.

				ENTI	ERED.	•				OLE	ARED.		
Pours.		WITH C	ARGOES.	In Ba	LLAST.	То	TAL.	With (ARGOES.	In Ba	LLAST.	То	TAL,
		Vessels.	Tons.	Vessels.	Tons.	Vessels.	Tons.	Vessels.	Tons.	Vessels.	Tons.	Vessels.	Tons,
Echuca Geolong Melbourne Mildura Portland Swan Hill Warruambool		68 63 1,953 42 19 8	10,918 104,180 3,245,896 4,500 21,696 639 1,977		96 9,326 6,806 — 3,254	69 70 1,962 42 19 32 10	11,014 113,506 3,252,702 4,500 21,696 3,893 1,977	103 85 1,671 36 18 55	15,311 149,306 2,862,308 3,500 21,453 6,887 547	10 275 —	15,646 372,280 343 303 682	103 95 1,946 36 19 58	15,311 164,952 3,234,588 3,500 21,796 7,190 1,229
Total (a)	•••	2,163	3,389,806	41	19,482	2,204	3,409,288	1,971	3,059,312	292	389,254	2,263	3,448,566

⁽a) Including River Murray traffic.

No. 22.—Number and Tonnage of Sailing and Steam Vessels Built and of those Registered in the State in each of the Years 1901, 1902 and 1903, and Number and Tonnage of Vessels on the Register at the end of each of those Years.

De	SCRIPTION	N OF	Vess	KLS.			ILT DURING YEAR.		REGISTERED THE YEAR.	AT THE F	THE REGISTER END OF THE EAR.
•					•	No.	Tons.	No.	Tons.	No.	Tons.
				-				1	901.		
Sailing	•••			•••		3	48	6	826	222	35,894
Steam	•••		•••		•••	2	388	9	18,368	150	68,028
	TOTAL	•••	•••	•••	•••	5	436	15	19,194	372	103,922
								1:	902.		
Sailing		•••		•••		_	_	3	1,881	223	87,545
Steam	•••	•••	•••		•••	1	43	9	19,366	153	72,805
	TOTAL .	•••	•••	•••		1	43	12	21,247	376	110,350
								19	03.		
Sailing	•••	···	•••	•		_	-	3	334	223	86,055
Steam	•••			•••		2	54	7	9,104	159	77,071
	TOTAL .	•••	•••	•••		2	54	10	9,438	382	113,126

No. 23.—TOTAL VALUE of the IMPORTS and EXPORTS (including INTER-STATE TRADE) (a) of MERCHANDISE and of BULLION and Specie in each of the Years 1901, 1902, and 1903.

	¥	EARS.			(Includi	IMPORTS. ng Inter-State Tra	ide.) (a)	(Includir	EXPORTS. ng Inter-State Tra	de.) (a)
	_				Merchandise.	Bullion and Specie.	Total.	Merchandise.	Bullion and Specie.	Тотац.
1901	•••			•••	£ 17,682,912	£ 1,244,428	£ 18,927,340	£ 14,340,636	£ 4,305,461	£ 18,646,097
1902	•••		•••		16,880,391	1,389,854	13,270,245	13,890,706	4,319,817	18,210,523
1903	•••	•••	•••	•••	16,772,366	1,086,805	17,859,171	14,278,117	5,428,953	19,707,070

Note.—The value of goods transferred from other Australian States into Victoria and transhipped to countries oversea was included in the Import and Export Returns for the first time during the last four months of the year 1903, the total value of such goods included in the Table for that period amounted to £265,353.

(a) For details of the Inter-State Trade, see the next Table.



No. 24.—Total Value of Imports and Exports (including Bullion and Specie), from and to each Country, distinguishing the Exports of Domestic and other Produce, during the Year 1903.

						Expo	orts.	
Cour	TRIES.			IMPORTS.	Produce of Victoria.	Produce of other Australian States.	Produce of other Countries.	Total.
United Kingdom		•• •••	•••	£ 5,977,947	£ 2,258,341	£ 896,214	£ 125,349	£ 3,279,904
British Possessions :				4				
Gibraltar Malta	•••		•••	- 25	687	_	-	687
Maita Cape Colony			•••	2,010	7,211 899,783	1,849	25,635	7,211 927,267
Natal			•••	229	257,314	2.780	38,870	298,964
Orange River Col Transvaal			•••	_	37 448	_	5 260	42 708
Zanzibar			•••		92		16	108
Mauritius Aden			•••	54,829 149	2,751 173	367	800 14	3,918 187
India			•••	447,177	2,113,611	3,481	267,335	2,384,427
Ceylon Straits Settlemen			•••	233,718	996,346	641 9	170,946	1,167,933
Hong Kong			•••	29,447 198,961	15,651 82,967	_ "	5,498 1,209	21,158 84,176
British New Guir	iea .		•••		975			975
Western Australia			•••	221,989 904,962	1,015,911 460,845	23,134 100,796	203,557 295,810	1,242,602 857,451
New South Wales			•••	3,297,545	3,016,877 574,799	784,952	626,252	4,428,081
Queensland Tasmania		 	•••	400,766 694,294	574,799 : 591,576	9,105 73,517	154,616 586,384	738,520 1,251,477
New Zealand				1,043,509	156,697		358,553	528,202
Fiji Malden Island			•••	50,096 6,569	7,851 1,286		2,564 1,045	10,415 2,348
			•••	53,074	- 1,200	_ ''		-,010
			•••	<u> </u>	5	- ;	8	7
Cook Islands Dominion of Cana	•		•••	28,720	14	_ ;	210	8 224
Jamaica				178		-		
TOTAL BRIT	ish P	OSSESSIO	NS :					
Includin	•	r-State	Trade	7,668,247	10,203,907	1,013,600	2,739,589	13,957,096
Excludir	g	",	"	2,118,691	4,543,899	22,096	872,970	5,498,965
TOTAL BRI				1				
Includin	-	r-State	Trade	13,646,194	12,462,248	1,909,814	2,864,938	17,237,000
Excludir	ıg	n	"	8,126,638	6,802,240	918,310	998,319	8,718,869
Foreign Countries :-	_							
Russia			•••	337	-	_	_	_
Sweden Norway			•••	36,181 103,034	1 = 1	= '	_	_
Denmark	··· ·		•••	2,254				
Germany New Britain			•••	796,897	364,548 5	176,296	28,149	568,993 5
Holland			•••	17,217	3,903	1,050	1,010	5,963
Dutch Possession	3:			i				
Java Other			•••	533,578	29,697 306		894	30,591 306
Belgium			•••	150,672	136,347	295,149	483	431,979
France Madagascar			•••	108,906	562,290 272	403,743	1,73 <i>7</i> 8	967,770 280
Cochin China			•••	226	83 ,	= .		83
New Caledonia			•••	1,555	268	1	29	298
New Hebrides Tahiti			•••	_ 18	191 86	_ 17	_144	352 86
Portugal				2,414	-	- 1		
Portuguese East . Spain			•••	7,715	3,044	= \	- 48	3,092
Switzerland			•••	2,416		303	50	353
Italy			•••	62,310 1,416	12,307	4,330 130	5,164 30	21,801 165
Austria-Hungary Greece			•••	14,616	_ " !		_ "	
Turkey			•••	46	7,010	_ '	— 30	1 010
Egypt Arabia			•••	3,951 365	1,910	=	30	1,940
Asia Minor				8,154	i	}	23	23
Siam Borneo			•••	7,721	182 95	= 1	- 6	182 101
Corea			•••	·	348	_	16	364
Ohima			•••	37,419	3,805	-	687	4,492

No. 24.—TOTAL VALUE of IMPORTS and EXPORTS (including Bullion and Specie), from and to each Country, distinguishing the Exports of Domestic and other Produce, during the Year 1903—continued.

			Ехр	orts.	
Countries.	Imports.	Produce of Victoria.	Produce of other Australian States.	Produce of other Countries.	Total.
Foreign Countries—cent. Japan Philippine Islands Guam (Ladrone Islands) South Sea Islands Hawaiian Islands United States Cuba Chili Argentine Republic Brazil Peru	137,057 41,410 — 1,976,015 9,984 — 126,121 22,969	£ 15,360 20,574 13,670 978 523 170,248	£ 10,987 4,243 — 139,306 — — — — — — — — — — — — — — — — — — —	£ 1,490 1,760 10,404 104 24 2,743	£ 27,837 22,334 28,217 1,082 547 312,297
Total Foreign Countries	4,212,977	1,368,382	1,046,655	55,033	2,470,070
TOTAL:— Including Inter-State Trade Excluding ,, ,,	17,859,171 12,339,61 <i>5</i>	13,830,630 8,170,622	2,956,469 1,964,965	2,919,971 1,053,352	19,707,070

The Trade Returns for 1903 were compiled by the Federal Government, and detailed information for that Year respecting importation and exportation of various Articles into and from each of the States of the Commonwealth cannot be given.

For comparative purposes, the trade of each State with various Countries is given. For detailed returns relating to the Trade and Import and Excise duties for the Commonwealth as a whole, see Tables 1-6, pages 275-304.

No. 25.—QUANTITY and VALUE of GOLD RECEIVED for COINAGE, distinguishing the COUNTRIES of PRODUCTION, at the MELBOURNE BRANCH of the ROYAL MINT, and VALUE of GOLD COIN and BULLION ISSUED therefrom, together with the AMOUNT of MINT CHARGES in each of the Years 1901, 1902, and 1903.

								1901.	1902.	1903.
GOLD RECEIVED FOR C		AGI: :				******			_	
Western Australi	h	***	•••	•••	•••	•••	028.	67,023	55,387	51,396
South Australia	•••	•••	•••	***	•••	***	"	31,791	27,382	28,637
Victoria	•••	•••	•••	***	•••	•••	"	805,812	825,335	812,823
New South Wales	• • • •	•••	•••	•••	•••	***	11	10,055	8,824	9,037
Queensland Tasmania	•••	***	•••	•••	•••	•••	"	267	42	1,104
Tasmania New Zealand	•••	•••	•••	***	•••	***	"	37,356	32,948	21,892
Other Countries		•••	•••	•••	•••	•••	**	89,245	185,848	166,513
Other Countries (,")	•••	•••	•••	•••	•••	"	6,553	6,319	6,125
Light Gold Coin	•••	•••	•••	•••	•••	•••	,,	137	158	64
TOTAL	•••					{	0:s. £	1,048,239 4,077,194	1,142,243 4,470,378	1,097,501 4,313,140
GOLD COIN AND BULL	ion I	SSUED.	VALU	E OF:						
Sovereigns		•••	•••	•••		•••	£	3,987,701	4,267,157	3,521,780
Half-Sovereigns	•••	•••	•••	***	•••	•••	£	· — 1	'-' I	`
Bullion	•••	•••	•••	•••	•••	•••	£	87,534	195,410	792,594
TOTAL VA	LUE	•••	•••	•••		•••	£	4,075,235	4,462,567	4,314,374
MINT CHARGES ON GO	LD						£	9,050	9,488	9,184

Note.—Only gold coins are struck at the Melbourne Mint.
(a) Further details respecting the countries of production cannot be stated.

House of Commons Parliamentary Papers Online. Copyright (c) 2006 ProQuest Information and Learning Company. All rights reserved. No. 26.—AVERAGE AMOUNT of the LIABILITIES and ASSETS of BANKS, in respect of their Transactions within the State, for the Quarter ended 31st December of each of the Years 1901, 1902, and 1903, and Total Amount of Capital and Profits at the last Declaration of Dividends.

Item	14.						AMOUNT.	
						1901.	1902.	1903.
							LIABILITIES.	
Notes in Circulation	•••					£ 947,597	£ 940,082	£ 913,590
Bills in Circulation	•••	•••	•••	•••		132,035	130,390	124,353
Balances due to other Banks			•••	•••		158,804	194,934	86,088
Deposits not bearing Interest	•••	•••		•••		12,220,566	11,978,484	11,280,423
,, bearing Interest	•••	•••	•••	•••		18,397,496	18,981,740	19,148,880
							Азвета,	
Coin						6,594,654	6,980,887	5,923,998
Bullion	•••	•••				420,662	416,025	528,689
Landed and other Property	•••	•••		•••		2,741,317	1,999,574	1,957,544
Notes and Bills of other Banks				•••		313,165	342,292	326,880
Balances due from other Banks	•••	•••		•••		126,980	195,944	152,207
Notes and Bills discounted, Investo to the Banks.	ments, a	nd all	other	Debts	due	31,263,826	29,861,071	30,401,807
						CA	PITAL AND PROPI	тв.
Capital paid up (a)	•••	•••				15,827,886	14,760,316	14,392,320
Amount of last Dividend	•••		•••	•••		371,024	418,555	396,488
Reserved Profits after declaration o	f Divide	nd				3,521,620	3,828,311	4,045,092

⁽a) The figures given represent the total Capital of all banks transacting business within the State of Victoria. Some of the Australian Banks transact business in several States, but there is no special allocation of the Capital to each State.

No. 27.—NUMBER of DEPOSITORS' ACCOUNTS OPENED and CLOSED, and AMOUNT DEPOSITED and WITHDRAWN at the TRUSTEE SAVINGS BANKS, in each of the Years ended 30th June, 1901, 1902, and 1903, with the NUMBER of ACCOUNTS remaining open and the AMOUNT standing to the CREDIT of DEPOSITORS at the end of each of those Years.

		Химвик о	e Oppices.	Dero	вітова Ассо	UNTS.		AMOUNT.	
YEA END 30TH J	ED	Banks,	Agencies at Post Offices.	Opened during the Year,	Closed during the Year.	Remaining open at the end of the Year,	Deposited during the Year,	Withdrawn during the Year.	Standing to Credit of Sepositors at end of Year, including Interest oredited.
				No.	No.	No.	K	£	£
1901		48	326	69,422	51,466	393,026	5,706,269	5,353,819	9,662,007
1902		52	323	72,006	54,906	410,126	6,451,531	6,190,942	10,131,604
1903		63	325	71,397	63,012	418,511	7,662,101	7,668,352	10,341,857
								ļ	

No. 28.—Number of Friendly Societies in Victoria, Number of Members thereof, Amount to Credit of their Funds, and Amount of Investments, at the end of each of the Years 1900, 1901, and 1902, with the Income and Expenditure of the Societies during those Years.

					1900.	1901.	1902.
Number of Societies Number of Branches Number of Benefit Members				*** ***	29 1,111 97,937	1,132 100,783	28 1,146 102,364
Income: Sick and Funeral Fund Medical and Management F Other Funds	und	•••	•••	*** ***	0,500	} 371,800 Cannot 1	£ 369,914 be given.
TOTAL INCOME		•••	•••		370,938		
Expenditure: Sick and Funeral Fund— Sick Pay Funeral Donations Other Expenses Medical and Management F Medical Attendance and Management Other Expenses Other Funds TOTAL EXPENDE	Medicine 				24,802 19,883 100,706 51,041 10,187 1,675	116,603 24,163 (a) 101,095 53,211 (a) 22,985 Cannot b	114,442 24,242 (a) 104,435 53,273 (a) 27,073 o given. (b) 323,465
Sick and Funeral Fund Medical and Management F Other Funds	und	•••			48,541	Cannot be given.	1,313,463 50,827 55,967
TOTAL		•••	•••		1,316,370	_	1,420,257
Investments: At Interest (on mortgage, as In Halls and other Freehold		ntures a	and banks	·)	1 40 000	1,099,934 144,739	3,156,127 135,175

Note.-The returns for 1903 are not yet available.

No. 29.—Number of Post Offices, of Persons Employed in the Post Office Service, Length of Mail Routes, Distance Travelled by Mail Conveyances, and Amount of Revenue and Working Expenses of the Post and Telegraph Department in each of the Years 1901, 1902, and 1903.

			((a))	Persons	Leágth	Dištance		AND TELEGI EVARTMENT,	
	YEARS.		Post,	Receiving.	Total.	Employed in the Post Oppice Service. (b)	OP MAIL ROUTES,	TRAVELLED BY MAIL CONVEYANCES.	From Post and Money Order Offices.	From Tele- graphs and	Total Working Expenses, (c)
١		Ī	No.	No.	No.	No.	Miles.	Miles.	£	£	£
	1901	٠,	1,637	18	1,655	3,962	12,874	8,404,438	109,413	173,081	517,609
١	1902	٠ !	1,645	18	1,663	3,955	12,898	8,437,494	403,830	190,208	559,206
	1963		1,616	18	1,664	4,017	21,940	8,153,470	445,139	193,439	582,520

⁽a) Exclusive of 15 Travelling Offices in each of the above mentioned years.
(b) Including persons partly employed in the Service, but excluding Mail Contractors, who numbered 890 in 1901, 880 in 1902, and 914 in 1903.
(c) The returns do not distinguish Post Office and Telegraph, &c., working expenses separately.

 ⁽a) The "other expenses" of the Sick and Funeral Fund, are included with those of the "Medical and Management" Fund.
 (b) Excluding the expenses of funds other than the Sick and Funeral and Medical and Management Funds.

No. 30.—Number of Letters, Newspapers, Parcels, &c., Posted and Received in each of the Years 1901, 1902, and 1903.

		LETTE	RS AND POST	CARDS.	' PACKETS		_
		Ordinary.	Registered.	Total.	(Ordinary). (a)	Newspapers.	Parcels.
					1901.		
Posted: Inland Inter-State International	 	No. 70,721,539 4,038,424 1,295,183	No. 908,470 230,037 40,389	No. 71,630,009 4,268,461 1,335,572	No. 9,873,052 1,700,851 590,051	No. 14,021,002 6,730,697 1,314,365	No. 206,409 53,658 7,598
Total Postep	•••	76,055,146	1,178,896	77,231,012	12,163,954	22,096,061	267,665
RECEIVED: Inter-State International		5,220,670 1,366,915	101,893 49,949	5,322,563 1,416,894	740,702 268,202	2,072,011 2,937,116	22,661 18,789
TOTAL RECEIVED	•••	6,587,615	151,812	6,739,457	1,008,901	5,029,187	41,153
			<u>'</u>	·	1902.	·	
POSTED: Inland Inter-State International		No. 84,511,094 4,794,918 1,197,864	No. 1,091,193 45,212 37,521	No. 85,605,287 4,810,160 1,235,388	No. 9,935,898 1,714,681 512,118	No. 23,200,332 7,182,888 1,115,640	No. 233,886 66,510 7,601
TOTAL POSTED	•••	90,503,876	1,176,959	21,680,835	12,193,030	31,193,960	312,997
RECEIVED: Inter-State	,,.	4,801,439	103,031	4,901,470	971,999	2,139,672	31,369
International	•••	1,701,771	55,128	1,757,202	3,80	1,615	21,532
Total Received	•••	6,503,213	158,159	6,661,672	6,91	3,286 I	52,901
					1903.		
-		No.	No.	No.	No.	No.	No.
Posted:		91,98	33,321	91,983,321	10,255,195	26,669,313	281,771
Inter-State International	•••	4,918.354 1,106,202	56,478 39,282	4,974,832 1,115,481	1,780,276 459,588	7,304,600 1,300,602	78,011 7, 879
Total Posted	•••	28,40	93,637	98,403,637	12,495,959	35,271,515	367,691
RECEIVED: Inter-State		5,715,483	95,768	5,811,251	1,158,510	2,432,224	57,046
International		1,651,406	53,233	1,707,639	3,39	4,281	24,314
TOTAL RECEIVED	•••	7,366,889	152,001	7,518,890	6,98	5,015	61,390

⁽a) Including printed matter, commercial papers, and samples of merchandise.

No. 31.—Number and Amount of Money Orders Issued and Paid, Amount of Commission charged thereon, and Number of Money Order Offices in each of the Years 1901, 1902, and 1903.

į	316	oner Ord	ens Issue	D.	:	Мойка О	RDERS PA	ID,	Com-	Nимвен ор
YEARS.	Inland.	Inter- State.	Inter- national.	Total.	Inland.	Inter- State.	Inter- untional.	Total.	ON Money	Money Order Oppices
1901-{ Number Amount £	135,164 467,267	58,801 142,825	32,466 90,526	228,931 700,613	137,499 466,925	127,782 481,916	88,629 105,884	298,860	£ Not stated.	. 167
1902 Number Amount £	116,746 192,548	26,821 122,984	31,067 91,259	217,634 706,791	145,059 491,605	121,192 411,077	36,959 120,631	,306,510 1,053,313	Not stated.	17ā
1903 \{\begin{aligned} Number \\ Amount \mathcal{E} \end{aligned}	152,822 511,167	29,125 121,289	33,717 88,561	215,694 721,017	151,564 510,734	116,745 143,011	50,457	318,766 1,121,807	10,107	473

No. 32.—Number and Amount of Postal Notes Paid and Amount of Commission charged thereon in each of the Years 1901, 1902, and 1903.

				•	•	· Postal No	TES PAID.			
	Va	•••			Issued in	Victoria.			her States of nonwealth.	Commission on
	YEA	.RS.		Paid in V	ictoria.		er States of nonwealth.	Paid in	Postal Notes.	
				Number.	Amount.	Number.	Amount.	Number.	Amount.	
			İ		£		£		£	£
1901		•••		1,317,527	504,039	43,784	19,171	75,032	28,205)
1902				1,318,423	498,174	68,616	30,207	114,311	46,805	Not stated.
1903	•••	•••		1,375,631	514,464	100,222	44,512	177,144	77,341	11,070

⁽a) Inclusive of the value of stamps affixed to the Postal Notes.

No. 33.—STATE TELEGRAPH and TELEPHONE STATISTICS for each of the Years 1901, 1902 and 1903.

			-				1901.	1902.	1903.
NUMBER of STATIONS Telegraph	s (a):						. 640	655)
Telephone							. 203	220	878
TELEGRAPHS (a):- Length of Line		•••	•••			Miles	6,468	6,589	6,596
" of Wire						**	15,356	15,611	15,883
TELEPHONES (a):— Length of Line		•••				Miles	1,177	1,221	1,253
" "Wire	•••	•••		•••		••• ,,	17,763	21,308	22,995
" "Cable : "Aerial …						,,	225	229	235
Underground	•••				•••	,,	47	54	57
CELEGRAMS:— Inland: Despatched	•••	•••	•••		•••	No	1,623,985	1,618,128	1,706,497
Inter-State :— Received	•••	•••				,,	(b) 349,811	447,943	536,245
Despatched	•••				•••	,,	(b) 410,970	• 434,807	476,881
International :— Received				•••		,,	(b) 22,099	44,421	50,395
Despatched	•••	•••	•••	•••		,,	(b) 22,725	41,822	50,320
ALUE of INTERNATI	ONAL	TELEG	RANS	DESPA	TCHED	£	58,639	57,453	63,044
TET TELEGRAPH REC	EIPTS		•••		•••	É	111,062	(c) 113,882	106,839

⁽a) Inclusive of Telegraphs and Telephones under the control of the Railway Department.
(b) New Zealand business is included with the figures shown for "Inter-State" for the year 1901.
(c) Revised figures:

AUSTRALIA: - VICTORIA.

No. 34.—STATISTICS of STATE RAILWAYS in each of the Years ended 30th June, 1901, 1902, and 1903.

\$	STAT	e Raii	LWAY	rs.					1901.	1902.	1903.
-									Yer	urs ended 30th J	une.
LENGTH OF LINE OPEN FO	r Tr	AFFIC (on 30	тн Јо	NE			Miles	3,221	3,294	3,376
Passengers carried .	••	•••			•••	•••	•	No.	54,704,062	57,465,077	54,798,073
Goods and Live Stock c	ARRII	ED		•••	•••	•••	•••	Tons	3,381,860	3,433,627	3,093,997
TRAIN MILES RUN	••	•••	•••	•••		•••	•••	Miles	11,066,016	11,284,944	10,286,272
RECEIPTS:								1	,		
Passenger Traffic .	••	•••	•••	•••	•••	•••	•••	£	1,368,311	1,378,746	1,325,565
Mails, Parcels, and oth	ier Co	aching	g Tra	iffic	•••	•••	•••	£	192,583	201,472	199,775
	••	•••	•••	•••	•••	•••	•••	£	1,555,068	1,552,753	1,218,557
	••	•••	•••	•••	•••	-••	•••	£	156,826	166,709	236,213
Other Receipts	••	•••	•••	•••	•••	•••	•••	£	65,009	68,163	66,748
TOTAL RECEIP	TS	•••	•••	•••	•••	•••	•••	£	3,337,797	3,367,843	3,046,858
Expenditure :											
Maintenance of Way a	nd W	orks	•••	•••	•••	•••	•••	£	518,488	501,938	528,253
Locomotive Charges .	•••	•••	•••	•••	•••	•••	•••	£	646,192	710,105	641,319
Carriage and Waggon	Repai	rs, &c.	•••	•••	•••	•••	•••	£	147,153	145,359	133,614
	•••	•••	••	•••	•••	••.	•••	£	609,000	610,442	582,167
		•••	•••	•••	•••	•••	•••	£	56,018	43,385	42,498
Pensions and Gratuitie	98	•••	•••	•••		•••	•••	£	90,443	93,745	93,507
Compensation	••	•••	•••	•••	•••	•••	•••	£	7,945	31,145	10,729
TOTAL WORKI	ng E	EXPENS	ES	•••	•••	•••	•••	£	2,075,239	2,166,119	2,032,087
NET EARNING	s				•••	•••		£	1,262,558	1,201,724	1,014,771
Receipts per train-mile .		•••	•••	•••	•••	•••	•••	•••	6s. 0·39d.	5s. 11.62d.	5x, 11.09d
" " average mile o	pen	•••	•••	•••	•••	•••	•••	£	1,034	1,031	913
Working expenses per train	ı-mile	e (incl	uding	g pensi	ns and	l gratu	ities)		3s. 9d.	3s. 10·07d.	3s. 11.41d
gratuities).	age r	nile op	en ((includ	ing pe	nsions	and	£	643	663	609
ROLLING STOCK :										·	
Engines		•••	•••	•••	•••			No.	528	536	547
Coaching			•••	•••	•••			,,	1,147	1,179	1,179
Merchandise		•••		•••	•••			"	9,201	9,478	9,642
Vans and Sundries .	:	•••	•••	•••	•••	•••	•••	"	528	541	533
TOTAL COST OF CONSTRUCTOR EACH YEAR	TION	and E	QUII	MENT	UP TO	30тн Ј	June 	} £	40,145,404	40,613,784	40,974,493
Cost of Construction and I	·							£	12,464	12,330	12,137

Note.-There are no Private railways in the State.

No. 35.—EXTENT of CROWN LANDS ALIENATED by GRANT or SALE, and AMOUNT REALIZED therefrom, in each of the Years 1901, 1902, and 1903, and TOTAL EXTENT ALIENATED and remaining UNALIENATED at the end of each of those Years.

	EXTENT AL	IENATED. (a)		Average	TOTAL EXTENT	
YEARS.	GRANTED WITHOUT PURCHASE.	SOLD.	AMQUNT REALIZED. (a)	PRICE PER ACRE.	ALIENATED UP TO END OF YEAR.	UNALIENATED.
	Acres.	Acres.	£	£ s. d.	Acres.	Acres.
1901	7	406,138	438,363	1 1 7	20,095,245	36,150,515
1902	97	(b) 523,477	555,538	1 1 3	(b) 20,697,937	35,626,779
1903	2,153	507,927	542,011	1 1 4	21,129,061	35,116,699

⁽a) The acreage shows the extent of land finally alienated in the year, and the amount realized is the sum for which the land was originally sold. A large proportion of the land, however, had been selected and partly paid for in previous

years.
(b) Revised figures.

No. 36.—EXTENT of CROWN LANDS LEASED or LICENSED for PASTORAL OCCUPATION on the 31st December, 1901, 1902, and 1903, and AMOUNT of RENT PAYABLE thereon in each of those Years.

•	Num	BER OF	EXTENT	of Land.	RENT P	'AYABLE.
YEARS	Leases.	Licenses.	Leased.	Licensed.	Leases.	Licenses.
			Acres.	Acres.	£	£
1901	9,697	8,912	10.824,297	6,286,412	27,603	23,541
1902	10,910	9,861	11,175,147	6,020,945	29,468	25,194
1903	11,494	9,478	6,668,353	2,800,924	25,492	20,389
			l			

No. 37.—Number of Cultivated Holdings and Extent of Land under Cultivation, with Acreage under various Crops, and Produce thereof, in each of the Years ended 31st March, 1902, 1903, and 1904.

ARCH.		ATED	NGS.	NT:OF UNDER- 7ATION.			Acrea	GE OF LA	ואט שא	DER V	Various C	rops.			11X 0W.
Xears ended 31st Alarch.		NUMBER OF CULTIVATED	Пого	EXTENT:0F LAND UNDER CULTIVATION. (a)	Wheat	Maize.	BARLEY.	OATS.	POTA- TOES.	SUGAR BEET.	To.	HAY.	Green Forage. (h)	VINES.	LAND IN FALLOW.
1902		41,1	53	Acres. 3,810,413	Acres. 1,754,417	Acres. 10,020	Acres. 32,423	Acres. 329,150	Acres. 40,058	Acre 40		Acres. 659,239	Acres. 195,749	Acres. 28,592	
1903	·· ,	40,8	59	4,304,508	1,994,271	10,906	37,716	433,489	49,706	178	171	580,884	596,780	28,374	492,305
1904	2	Notst	ited	4,984,255	1,968,599	11,810	47,760	433,638	48,930	217	129	733,353	995,830	28,513	632,521
						•	Produ	CE OF TH	E CROP	s.				-	
YEAR 31st		ENDE ARCH		WHEAT	MAIZI	E. BA	RLEY.	OATS.	Ротат	OES.	Товассо.	SUGAI BEET.		AY.	Wini.
				Bushels	s. Bushel	s. Bu	shels.	Bushels.	Ton	ıs.	Cwts.	Tons.	To	ons.	Gallons.
1902		•••	•••	12,127,38	615,4	72 6	93,851	6,724,900	125,	174	345	380	88-	,369	1,981,475
1903		•••		2.569,30	750,5	24 5	61.144	4,402,982	168,7	759	781	1,575	60	,272	1,547,188
1904		•••	•••	28,525,57	9 904,2	39 1,2	18,003	13,434,952	167,7	736	848	3,386	1,233	3,063	2,551,100

 ⁽a) Including land under artificial grasses in connection with cultivated holdings.
 (b) Including artificial grasses in connection with cultivated holdings. The whole area under permanent artificial grasses was not ascertained.

No. 38.—Number of each kind of LIVE STOCK according to the Census taken on 31st March, 1901, and as Estimated on 31st March, 1902, 1903, and 1904.

On 31st March.	Horses.	HORNED CATTLE.	Sнеер.	Pics.
1901 (Census)	No. 392,237	No. (a)1,602,384	No. 10,841,790	No. 350,370
1902	-	(b) 483,65 0	_	_
1903		(b) 510,546	_	_
1904	-	(b) 515,179		_

⁽a) Of which 472,940 were on dairy farms.

(b) The figures for the years 1902 and 1903 relate only to milch cows on agricultural and dairy farms. In 1904 the number of milch cows on pastoral holdings is also included. No further statistics as to Livé Stock are available for these years.

No. 39.-Number and Amount of Mortgages on Land and Live Stock, and of Liens on Wool and Crops, and Number and Amount of Releases of the same Registered in each of the Years 1901, 1902, and 1903.

			Mor	rgages and	Liens Reg	ISTERED.			•	
			On Land.		On Livi	з Ѕтоск	Ox V	Voor.	0 x 0	ROPS.
Yı	ARS,	Number Registered.	Number in which the amount was stated.	Amount stated.	Number.	Amount.	Number.	Amount.	Number.	Amount (a)
1901		 7,688	7,185	£ 5,768,957	706	£ 165,806	287	£ 86,691	737	£ 116,159
1902	•••	 8,951	8,467	7,626,922	717	118,648	278	66,570	565	82,999
1903	•••	 9,199	Not stated.	6,452,908	742	99,517	229	48,029	(b)3,855	206,737
<u> </u>				Releases	REGISTER	ED.				
1901	•••	 5,940	5,059	£ 4,777,258	64	£ 1,492				
1902		 5,985	5,257	5,472,950	66	1,250	}	Cannot	be stated.	
1903		 4,241	Not stated.	5,324,527	64	731	IJ	•		

⁽a) These figures are incomplete, the full amounts secured and released not always being stated.
(b) Of this number 2,955 were liens to the Board of Land and Works under the Seed advances Act, 1:03.

No. 40.—NUMBER of the undermentioned MANUFACTORIES, &C., and AVERAGE NUMBER of WORKPEOPLE EMPLOYED therein, together with the QUANTITY of GOODS PRODUCED in each of the Years 1901, 1902, and 1903.

Description of Manufactories, &c.	FAC	MRER TORIE Vorks	S OR	OF WEMPLO	AGE NU ORKPE OYED (inagers and Cl	ople nclud- Over-	MATERIALS USED AND CLASSES OF GOODS PRODUCED.	Qt	JANTITIES. ((a)
	1901.	1902.	1903.	1901.	1902.	1903.		1901.	1902.	1903.
Boot and Shoe Factories	111	132	136	4,871	5,101	5,267	Boots and Shoes made Pairs Bootand Shoe Uppers , , , Slippers made ,	3,125,799 66,057 92,174	3,613,487 72,391 216,483	3,574,761 99,222 150,012
Brickworks and Potteries	109	107	110	1,582	1,451	1,581	Bricks made (b) No.	86,769,000	92,503,080	79,105,831
Breweries	47	41	44	1,133	1,112	1,063	Sugar used Cwts. Malt , Bushels Hops Lbs. Beer made Gallons	650,214	115,258 625,441 677,262 17,162 680	102,651 552,042 569,981 15,473,149
				-			(Wine used (a) Gallons Malt Hushels Other Grain vsed SugarsandMolasses used Cuts., Beer (allons Spirits distilled Proof Gallons Spirits manufactured (d) into	148,584 123,894 20,005 25,480 2,265 490,550	128,272 16,744 14,474 15,893 — 190,644	207,621 Notstated. 1,187 41,083
Distilleries	9	9	6	137	73	34	Brandy Proof Gallons Whisky " Gin " Rum " Rectified Spirits " Spirits, methylated	97,722 100,726 17,860 69,710 52,372	62,736 17,134 5,568 5,078 33,149	Notstated. 1,706 Not stated. 38,642
			,				(including about Signer cent. of added maphtha, ke.) Total Spirits manufactured ,,	95,778	51,297 174,962	Not stated.

⁽a) Inclusive of the quantities of materials used and of goods produced in a few small factories for which other particulars are not available.

(b) In 1903 pipes, tiles, and pottery to the value of £116,304 were also made.

(c) Exclusive of wine used in the manufacture of Spirits in Vineyard Distilleries amounting to 228,352 proof gallons in 1901, 293,242 in 1902, and 277,325 in 1903.

(d) Exclusive of spirits for fortifying wine made by vine-growers amounting to 38,058 proof gallons in 1901, 49,867 in 1902, and 56,851 in 1903.

No. 47.—Number of the undermentioned Manufactories, &c., and Average Number of Workpeople lemployed therein, together with the Quantity of Goods Produced in each of the Years 1901, 1902, and 1903—continued.

DESCRIPTION OF MANUFACTORIES, &C.	FAC	MBER TORIE VORKS	SOR	OF W EMPLO ing Ma	AGE NU ORKPE OYED (in angers and Cl	ople nclud: ,Over-	MATERIALS USED AND CLASSES OF GOODS PRODUCED.	Qı	UANTITIES. (a)
	1901.	1902.	1903.	1901.	1902.	1903.		1901.	1902.	1903,
Flour Mills	70	65	63	704	664	661	Wheat ground into Flour Bushels Flour produced Tons Other grain operated upon Bushels	9,482,175 190,845 75,704	8,491,224 170,696 126,765	5,762,849 115,368 139,702
Gas Works	46	47	47	625	758	679	Gas made 1000 Cubic Feet Coke produced Tons	1,567,649 84,546	1,642,653 92,308	1,628,889 94,947
Soap and Candle Works	26	22	20	504	486	485	Soap made Cwts. Candles ,, ,,	143,140 47,313	165,188 49,406	151,414 45,052
Sugar and Treacle Re-	2	2	2	324	346	344	Refined Sugar made Cwts.	1,052,742 40,320	879,521 51,052	1,025,583 51,109
Tanneries, Fellmon- geries, and Wool- washing Establish- ments	97	95	94	1,658	1,635	1,640	Hides tanned No. Sheepskins tanned , Other Skins , , Sheepskins stripped , Wool washed (weight) after washing)	406,260 585,886 272,572 615,614 8,511,171	424,786 247,333 255,719 453,660 5,279,916	397,376 526,132 287,669 925,263 6,197,723
Tobacco, Cigar, and Snuff Manufac- tories	14	13	12	1,374	1,293	1,268	Raw Tobacco used— Imported Leaf Lbs. Colonial , , Tobacco made , Cigars , No. Cigarettes , , Snuff Lbs.	2,542,580 230,113 2,365,831 13,025,840 125,693,600 1,133	1,379,905 205,484 1,630,510 11,936,455 100,817,104 550	2,052,100 304,049 2,390,976 9,336,975 58,928,535 813
Woollen Mills	9	10	9	1,075	1,122	1,138	Cloth and Tweed made Yards Flannel, &c. " Pairs Blankets " Pairs Shawls " No.	818,975 2,229,617 49,302 4,600	708,749 2,612,343 67,609 5,718	662,381 3,201,275 77,601 6,565

⁽a) Inclusive of the quantities of materials used and of goods produced in a few small factories for which other particulars are not available.

No. 41.—Number of various kinds of Manufactories, &c., and Average Number of Workpeople Employed therein, in each of the Years 1901, 1902, and 1903.

Description of Manupactories, &c.		Number of otories of		Workfi (inclu	GE NUMBE KOPLE EMPI ding Manag ers, and Cle	LOYED Jers,
	1901.	1902.	1903.	1901.	1902.	1903.
Treating Raw Materials, the Product of Pastoral Pursuits: Boiling-down and Tallow-rendering Establishments Bone Mills and Manure Manufactories	20 19 177	19 21 187	16 19 186	92 130 970	99 136 1,103	84 113 1,014
Connected with Food or Drink, or the Preparation thereof: Aërated Waters, Cordnals, &c., Works	129 4 219 12 16 12 23 16 42	134 4 212 12 18 16 24 15	132 4 207 9 19 16 30 19 38	1,061 1,073 1,114 243 768 87 1,957 137 847	1,053 957 1,018 259 808 139 1,616 163 883	1,029 769 993 245 932 122 1,503 176
Oatmeal, Maizena, Starch, Arrowroot, and Macaroni Manufactories	8 5	17 4	17 3	352 72	59	379 63

No. 41.—Number of various kinds of Manufactories, &c., and Average Number of Workpeople Employed therein, in each of the Years 1901, 1902, and 1903—continued.

Description of Manufactories, &c.		NUMBER OF		Works (incl	AGE NUMBI PEOPLE EMP uding Mana seers, and C	LOYED gers,
	1901.	1902.	1903.	1901.	1902.	1903.
Clothing and Textile Fabrics: Clothing and Tailoring Establishments Dressmaking and Millinery Establishments Hat and Cap Manufactories Hosiery Manufactories Underclothing and Shirt Manufactories Waterproof and Oilskin clothing Factories	221 205 26 5 53 6	301 389 32 15 104 8	305 442 33 17 115 8	5,838 4,938 1,048 131 2,424 272	7,040 6,489 1,170 313 3,325 249	6,965 7,149 1,129 326 3,172 207
Metals Works, Machinery, &c.: Agricultural Implement Manufactories	55 28 9 — 178 7 44	51 32 13 80 218 8 55	52 37 12 92 231 15 53 12	983 469 49 — 5,119 1,629 752 151	789 516 60 650 4,975 1,351 823 188	1,114 499 57 685 4,614 1,777 788 208
Miscellaneous: Arms, Ammunition, &c.: Ammunition, Blusting Powder, Fireworks and Fuse Manufactories Blacking, Blue, Washing Powder, &c., Manufactories	5 10	5 12	5 10	245 212	28 4 279	342 298
Books, Paper, Printing, &c.: Account Book, Stationery, and India-rubber Stamp Manufactories Fancy Box, &c., Manufactories Paper and Strawboard Factories Printing, Paper Bag, and Lithographic Establishments	14 9 3 213	19 10 3 237	21 12 3 245	1,133 241 194 4,322	1,122 329 202 4,742	1,147 361 154 4,706
Carriages and Harness: Coach, Carriage, Waggon, &c., Manufactories Saddle and Harness Manufactories Saddle-tree, Saddlers' Ironnongery, &c., and Whip Manufactories Chemical and Gum-refining Works Dyeing and Feather-dressing Works	191 47 5 22 2	232 46 6 26 4	239 44 4 29 4	1,961 451 40 891 76	2,289 407 40 490 116	2,200 348 23 514 149
Furniture, Bedding, &c.: Cabinet Works (including Billiard Table Makers) Upholstery, Bedding, Flock, and Bedstead Manufactories Goldsmithing, Jewelling, Gold-beating, and Electro-plating Works Rope, Twine, Mat, Bag, and Sack Manufactories Rubber goods (including Cycle Tyre Works)	75 26 44 7	112 29 50 11 2	125 34 52 11	1,105 418 512 454	1,276 136 616 477 582	1,296 477 594 479 593
Ships and Boats: Graving Docks, Patent Slips, &c Ship and Boat Builders	7 3	8 2	6 2	104 15	16 4 10	86 12
Stone, Clay, Glass, &c.: Glass (including Glass Bevelling, &c.) and Asbeetos Works } Lime and Cement Works Stone and Marble Sawing, Polishing, Monumental, and Filter Works	18 13 2 35	24 16 3 40	25 14 4 38	561 265 381	775 265 41 382	850 201 63 4
Wood Working (see also Furniture): Saw Mills, Moulding, and Joinery Works Wood Carving and Turnery Works	177 18	208 28	215 30	3,481 105	3,3 <u>4</u> 7 157	3,27 4 15 4

Note.—For various other manufactories, &c., showing quantities of goods produced therein, see the previous Table.

No. 42.—ESTIMATED NUMBER of MINERS EMPLOYED at the GOLD FIELDS during the Quarter ended 31st December in each of the Years 1901, 1902, and 1903, and ESTIMATED QUANTITY and VALUE of GOLD PRODUCED in each of those Years.

[From the "Population" and "Production" Parts of the Statistical Register of Victoria.]

	Estimati	ED NUMBER OF M	liners.		Gold Producei	o.
YEARS.				QUAN	TITY.	
	Alluvial.	Quartz.	TOTAL.	Crude.	Fine.	VALUE. (a)
1901	12,886	14,891	27,777	Ozs. 789,562	Ozs. 732,361	£ 3,106,433
1902	11,963	14,140	26,103	777,738	720,866	3,067,204
1903	11,158	14,694	25,852	822,424	767,351	3,262,282

⁽a) Based on the average value of Victorian Gold received at the Mint, viz., £3 18s. 8¼d, in 1901, £3 18s. 10¼d. in 1902, and £3 19s. 4d. in 1903.

No. 43.—Lowest and Highest PRICES of GOLD per Ounce in the several MINING DISTRICTS during the Quarter ended 31st December in each of the Years 1900, 1901, and 1902.

												QUA	RTE	R E	NDF	:р 3	187	Di	ECE	MH	ER						
	Disti	RICTS.							1900).						1901				1				1902).		-
Ballarat								d. 0	· to	£		d. 6	£ 3	#. 10			£	s. 3	d. 6	Ï		17			£	*. 4	d. 0
Beechworth				•••		3	0	0	,,	4	3	0	3	0	0	,,	4	3	0	1	3	0	0	,,	·i	4	0
Bendigo			•••	•••		3	10	v	,,	4	3	6	3	17	0	,,	4	3	U		3	17	0	11	4	3	0
Maryborough						2	15	o	,,	4	2	6	2	0	0	**	4	3	0		3	10	0	**	4	2	6
Castlemaine				•••		3	17	0	**	4	3	0	3	17	0	"	ı	2	6	1	3	17	0	1)	-1	3	0
Ararut and St	awell		•••	•••		3	12	G	,,	-1	3	0	3	12	6	•1	ŧ	3	6		3	Ú	U	11	4	3	6
Gippsland						3	0	0	**	4	2	0	2	18	0	"	4	3	0		3	0	0	,,	4	2	6

No. 44.—QUANTITY and VALUE of METALS (other than GOLD (a)) and MINERALS raised in each of the Years 1901, 1902, and 1903.

[From the "Production" Part of the Statistical Register of Victoria.]

						QUANTITY.			VALUE.	
NAME OF M	ETAL	or Mi	NERA	··· -	1901.	1902.	1903.	1901.	1902.	1903.
Silver				0:1.	54,362	47,683	40,533	£ 6,550	£ 4,900	£ 4,898
Black Coal (b)	•••	•••	•••	Tons	209,329	225,164	64,200	147,191	155,850	40,818
Brown "	•••	•••	•••	,,	150	_	5,661	37	-	2,827
Tin Ore	•••	•••	•••	17	77	10	33	4,181	500	2,165

⁽a) For gold statistics, see Tables Nos. 42 and 43.
(b) The average number of persons employed at the collieries in each of the Years 1901, 1902, and 1903 was 1,011, 1,330, and 468 respectively. The number employed at the end of each year was 827, 1,303, and 377 respectively. The reduction in the output of coal in 1903 was due to a strike.

AUSTRALIA:-VICTORIA.

No. 45.—Wholesale and Retail Prices of various Articles in Melbourne in each of the Years 1901, 1902, and 1903.

		Article	•				PRICES.	
	2	XKT10LF	25.			1901.	1902.	1903.
							WHOLESALE PRICES.	
Wheaten Flour Cattle, Fat Bull ", Cow Horses, Draugh ", Weight Sheep, Fat—Mc	locks s t carryin	g Hack			per Ton r Head "" "" ""	5l. 10s. to 6l. 15s. 4l. 10s. to 19l. 3l. 15s. to 11l. 15l. to 48l. 17l. to 45l. 5s. to 19s. 6s. 6d. to 1l. 3s. 6d.	6l, 15s, to 12l, 5s, 4l, 10s, to 27l, 15s, 3l, 10s, to 13l, 10s, 17l, to 47l, 5s, 20l, to 60l, 2s, 6d, to 1l, 5s, 6s, 9d, to 1l, 13s, 6d,	91. 12s. 6d. to 13l. 4l. to 18l. 4l. to 11l. 13s. 6d. 19l. to 46l. 25l. to 40l. 5s. to 1l. 4s. 6d. 9s. 6d. to ll. 10s.
							RETAIL PRICES.	
Fowls Butter Gheese Milk Beef Mutton Pork Bacon Ham Coffee, pure Rice Tra Sugar, refined Sult, ordinary Potatos Cabbages Spirits:				pe	Couple per Lb. r Quart per Lb. " " " " " " " " " " " " " " " " " " "	3s. 6d. to 7s. 11½d. to 1s. 7d. 5d. to 11d. 3d. to 5d. 4d. to 10d. 2d. to 6½d. 4d. to 8½d. 4d. to 11; 8d. to 1s. 1½d. 1s. 6d. to 1s. 8d. 2½d. to 2½d. 1s. to 2s. 2½d. 3d. 3s. to 8s. 6d. 4d. to 3s. 6d.	3s, 6d, to 7s, 6d, 10d, to 2s, 6d, to 1s, 3d, to 5d, 3d, to 11d, 2d, to 63d, 4d, to 10d, 6d, to 1s, 1d, 8d, to 1s, 3d, 1s, 6d, to 1s, 9d, 24d, to 3d, 1s, to 1s, 9d, 2d, 4d, to 1s, 9d, 2d, 4d, to 5s, 4d, to 1s, 9d, 2d, 4d, to 5s, 4d, to 5s,	5s. to 7s. 6d. 8d. to 1s. 5d. 8d. to 1s. 5d. 8d. to 1s. 3d. to 6d. 5d. to 1s. 21d. to 6jd. 6d. to 9d. 7d. to 1s. 3d. to 3d. 1s. 6d. to 2s. 21d. to 3d. 21d. 1s. 6d. to 2s. 6d. 4d. 1s. 6d. to 5s. 9d. 4d. to 2s. 6d.
Brandy Whiskey Ale: English		,	per er Dozen	•		5s. to 6s. 6d. 3s. 6d. to 6s. 6d. 9s. to 11s. 6d.	5s. to 7s. 3s. 6d. to 6s. 6d. 9s. to 11s. 6d.	5s. to 7s. 3s. 6d. to 6s. 6d.
Colonial Wine, Colonial Tobacco: Imported Colonial		::: ::: :		n 	per Lb.	4s. 6d. to 5s. 6d. 10s. 6d. to 1l. 10s. 4s. 10d. to 6s. 6d. 3s. 2d. to 4s. 10d.	5s. 6d. to 6s. 6d. 10s. 6d. to 11. 10s. 5s. 3d. to 6s. 9d. 3s. 2d. to 4s. 10d.	6s. to 7s. 6d. 10s. to 1l. 14s. 5s. 6d. to 6s. 6d. 3s. 3d. to 5s.

No. 46.—AVERAGE PRICES of AGRICULTURAL PRODUCE in February and March, &c., of each of the Years 1901, 1902, and 1903.

						Potar	COES.
YEARS,	WHEAT.	Oats.	BARLEY (Multing).	Maize.	HAY.	Early Crop. (February- March.)	Main Crop. (After March.)
	Per Bushel.	Per Bushel.	Per Bushel.	Per Bushel.	Per Ton.	Per Ton.	Per Ton.
	s. d.	s. d.	s. d.	s. d.	£ s. d.	£ *. d.	£ s. d.
1901	2 5	1 61	2 101	2 8	1 19 4	8 13 11	2 15 10
1902	2 101	2 4	3 9}	2 101	2 15 5	3 17 7	4 4 4
1903	6 0	3 23	4 53	5 14	5 0 1	4 11 3	2 7 1

No. 47.—RATES of WAGES, (with Rations), PAID for VARIOUS DESCRIPTIONS of LABOUR on FARMS and PASTORAL HOLDINGS in each of the Years ended March 1902, 1903, and 1904.

[From the "Production" Part of the Statistical Register of Victoria.]

			RATES O	F WAGES.		
DESCRIPTION OF LABOUR.	19	01.	19	02.	19	03,
	Maximum.	Minimum.	Maximum.	Minimum.	Maximum.	Minimum.
Married Couples per Weck	s. d. 40 0	s. d. 15 0	s. d. 45 0	# d. 10 0	s. d. 35 0	s. d. 15 0
Female Servants ,,	17 6	5 0	15 0	5 0	20 0	6 0
Men Cooks ,,	_	_	-	-	30 0	12 0
Ploughmen "	30 0	10 0	30 0	10 0	25 0	12 0
Farm Labourers , ,,	30 ð	10 0	30 O	10 0	25 0	12 6
Stockmen per Annum	787.	25 <i>l</i> .	781.	26 <i>l</i> .	701.	397.
Boundary Riders "	652,	207.	65 <i>ì</i> .	267.	657.	307.
Shepherds "	552.	207.	52 l .	2 0 <i>l</i> .	52 <i>l</i> .	251.
Shearers, Hand (a) per 100 Sheep	20 0	12 6	2 0 0	13 0	20 0	12 6
" Machine (a) "	20 0	12 0	20 0	12 0	16 0	13 6
Sheepwashers per Week	30 0	15 0	30 0	10 0	35 0	15 0

⁽a) It is believed that in case of some of the highest rates rations are not found.

No. 48.—RATES of WAGES PAID for VARIOUS DESCRIPTIONS of LABOUR in MELBOURNE during the Year 1903.

[From the "Production" part of the Statistical Register of Vicaria.]

										R	ATES OF	WAG	es.	
		Descrip	TION	or L	AHOUR	•			Maxin	num.	Minir	num.	General	Rate
reating Raw Mate	erials,	the Pro	luct	of Pasi	toral P	ursuite	 R;		.	d.	4.	d.	1.	d,
Beamsmen		•••		•••	•••	•••	•••	per Week	50	0 1	40	0	45	0
Curriers			•••	•••		•••	***	•	60	ŏ	40	Ò	48	0
Tanners		•••					•••	"	45	Ŏ	34	Q	10	Ò
onnected with Fo Aerated Waters Cordial Ma Bottlers	and (Drink, o Cordial V 	r the forks	Prepa	ration 	thereo	f: :::	,. ,,	-	-	=	- -	60	0
Biscuit Factorie	ag •							1					İ	
Biscuit Ma		***						•	37	6	35	0	35	0
Cake Make		•••	•••	•••	•••	•••	***	**	54	ŏ	40	ŏ	40	õ
		•••	•••	•••	•••	•••		**		•		-	1	
Butter and Che														
Butter Mal	cers a	nd Churi	iers	•••	•••	•••	•••	,,	50	0	36	0	42	0
Cheesemak	era	•••	•••	•••	•••	•••	•••		70	0	45	0	50	0
Jam, Fruit Pre	in	or Dialele			1 Vina	W.	mles e	ı						
Foremen		g, I mare	•					ı	60	0	35	0	50	0
General H	nds (mala)	•••		••	•••	•••	**	35	ŏ	30	ŏ	30	ŏ
		female)					***	••	21	ŏ	14	ŏ	14	ŏ
**	,	remaie)	•••	•••	***	•••	•••	**		٠ ا	• • •	••	1 "	•
Malteters	•••	•••	•••	•••	•••	•••	•••	,,	70	0	45	0	45	0
lothing and Text Clothing and T	ailori	ng Estab	lishn	ents:				-			00	٥	0.5	•
Cutters, Or	der	***	•••	•••	•••	•••	•••	**	140	0	60	0	80	0
, St	ock		•••	•••	•••	•••	***	"	80	0	50	0	60	0
Machinists	(fem	ale)	•••	***	•••	•••	•••	.,	30	0	20	0	25	0
		•••	•••		•••	•••		••	60	0 1	45	0	50	U
Tailors Tailoresses		•••	•••	•••				= 7	35	n i	20	0	25	n

No. 48.—RATES of WAGES PAID for VARIOUS DESCRIPTIONS of LABOUR in MELBOURNE during the Year 1903—continued.

[From the "Production" part of the Statistical Register of Victoria.]

	_		_						R	ATES OF	WAG	ES.	
	Descri	PTION	OF LA	ABOUR	•			Maxir	num.	Minin	num.	Genera	Rate
lothing and Textile Fal Dressmaking and Mi				ıts:				ε,	d,	s.	d,	s.	ů.
Dressmakers (fer		•••	•••	•••	•••	•••	per weck	120	0	40	0	60	0
Machinists	**	•••	•••	•••	•••	•••	,,	25	0	16	0	20	0
Milliners	**	•••	•••	•••	•••	•••	" ,	80	0	40	0	40	0
Shirtmakers (female))	•••	•••	•••	•••	•••	"	30	0	16	0	17	6
on Foundries, Enginee	ring an	d Boile	ermak	ing Wo	rks :		-						
Blacksmiths		•••	•••	•••	•••	•••	,,	72	U	34	0	60	0
Strikers		•••				•••	,,	45	v	39	0	42	0
Boilermakers and Pla	iters			•••				72	0	60	0	66	0
		•••	•••	•••	•••	•••	"		-	1		1	•
Fitters and Turners	•••	•••	•••	•••	•••	•••	,,	66	0	54	0	60	0
Furnacemen and Eng	;ine-dri	vers			•••		,,	60	0	48	0	54	0
Moulders (heavy)	•••	•••			•••		1	72	U	60	0	60	0
Diomidora (monty)	•••	•••	•••	•••	•••	•••	"		v	1 3	•	1 "	-
" light	•••	•••	•••	•••	•••	•••	,,	60	0	42	Ú	48	0
Riveters	•••	•••	•••	•••	•••	•••	,,	72	O	60	0	66	0
												1	
iscellaneous Trades: Boot and Shoe Make	e, Finis	thers, (licker	s, Stuf	f Cutte	rs, &c.	,,	60	0	45	0	45	0
Brickworks and Pott	aries :												
Burners	•••			•••	•••		per hour	1	0	Ö	101	1 -	-
Setters	•••	•••		•••		•••	٠,,	-	-	-	•	0	111
Cabinet and Billiard	Table V	Vorks:								1			
Cabinet Makers		•••	• •••	•••	•••	•••	per week	70	0	48	Ù	48	0
Billiard Table M	akers	•••	•••	•••	•••	•••	"	60	0	54	0	54	0
Carriage and Harnes	s Enctor	ries ·								Ì			
Body Makers		•••	•••		•••	•••	,,	55	0	40	Ü	45	U
Trimmers	•••	•••	***	•••	•••	•••	"	60	O	40	0	45	0
Painters	• • • • • • • • • • • • • • • • • • • •	•••	•••	***	•••	***		54	0	40	0	18	
Saddle and Harr	iess Mni	Kera	•••				,,						Ŏ
				•••	•••	•••	10 11	55	Ŏ	18	ů	48	Q
Printing, &c., Establ	ishment	's:		•••	•••	•••			Ō		Û	48	Ó
Printing, &c., Establ Printers-Comp	ositors	હ્ય : 	•••	•••	•••			55 80	0	48 52	0	48 52	.0
Printers—Comp	ositors nista	•••	•••				* t	80 60	0 0	48 52 52	0	52 52	0
Printers—Comp Machi Linoty	omitorm nimta 'pe Oper	 rators	•••	•••	•••	•••	11 11 12	80 60 80	0 0 0	52 52 70	0	52 52 80	0 0 0
Printers—Comp	ositors nista	•••	•••				11 11	80 60	0 0	48 52 52	0	52 52	0 -0 U
Printers—Comp "Machi "Linoty Lithographers Saw Mills, Moulding	ositors nists 'pe Oper , Joiner	rators	•••	•••	•••	•••	11 11 12	80 60 80 60	0 0 0 0 0	52 52 70 52	0 0 0	52 52 52 80 52	0 0 0 0
Printers—Comp "Machi "Linoty Lithographers Saw Mills, Moulding Carpenters and	ositors nists The Oper Joiner Joiners	rators	•••	•••	•••	•••	11 11 12	80 60 80 60	0 0 0 0 0 0	52 52 70 52 48	0 0 0 0	52 52 52 80 52	0 0 0 0
Printers—Comp , Machi , Linoty Lithographers Saw Mills, Moulding Carpenters and . Machinists	ositors nists 'pe Oper , Joiner Joiners	rators ry, &c.,	 Work	 ж:			11 12 12 11 24 24	80 60 80 60 60	0 0 0 0 0 0 0 0 0 0 0 0 0 0 0 0 0 0 0 0	52 52 70 52 48 45	0 0 0 0	52 52 80 52 84 54	0 0 0 0 0
Printers—Comp "Machi "Linoty Lithographers Saw Mills, Moulding Carpenters and	ositors nists The Oper Joiner Joiners	rators ry, &c.,	 Work	 s:	•••		91 92 99 99	80 60 80 60	0 0 0 0 0 0	52 52 70 52 48	0 0 0 0	52 52 52 80 52	0 0 0 0 0
Printers—Comp " Machi " Linoty Lithographers Saw Mills, Moulding Carpenters and Machinists Sawyers Ship and Boat Build	ositors nists The Oper Joiners 	rators ry, &c., 	Work	 ж:			11 12 12 11 24 24	55 80 60 80 60 60 64 57	0 0 0 0 0 0 0 0 0 0 0 0 0 0 0 0 0 0 0 0	52 52 70 52 48 45	0 0 0 0 0 0 0	52 52 80 52 80 52 54 62 48	0 0 0 0
Printers—Comp "Machi" Linoty Lithographers Saw Mills, Moulding Carpenters and Machinists Sawyers Ship and Boat Build Boatbuilders	ositors nists The Oper Joiners 	rators ry, &c., 	Work	 ж:			# # # # # # # # # # # # # # # # # # #	80 60 80 60 60	0 0 0 0 0 0 0 0 0 0 0 0 0 0 0 0 0 0 0 0	52 52 70 52 48 45	0 0 0 0	52 52 80 52 54 62 48	0 0 0 0 0 0
Printers—Comp " Machi" " Linoty Lithographers Saw Mills, Moulding Carpenters and Machinists Sawyers Ship and Boat Build Boatbuilders Shipwights	ositors nists 'pe Oper Joiners ing Yar	rators ry, &c.,		 			" " " " " per day	55 80 60 80 60 60 64 57	0 0 0 0 0 0 0 0 0 0 0 0 0 0 0 0 0 0 0 0	52 52 70 52 48 45	0 0 0 0 0 0 0	52 52 80 52 84 54 48	0 0 0 0 0
Printers—Comp "Machi" Lithographers Saw Mills, Moulding Carpenters and Machinists Sawyers Ship and Boat Build Boatbuilders Shipwrights Foundry and Sh	ositors nists pe Oper , Joiner folners , ing Yar ip Smit	rators ry, &c., rds &c.	 	## ## ## ## ## ## ## ## ## ## ## ## ##			# # # # # # # # # # # # # # # # # # #	55 80 60 80 60 60 64 57	0 0 0 0 0 0 0 0 0 0 0 0 0 0 0 0 0 0 0 0	52 52 70 52 48 45	0 0 0 0 0 0 0	52 52 80 52 54 62 48	0 0 0 0 0 0
Printers—Comp "Machi "Linoty Lithographers Saw Mills, Moulding Carpenters and a Machinists Sawyers Ship and Boat Build Boatbuilders Shipwrights Foundry and Sh	ositors nists pe Oper Joiner Joiner Joiner ing Yar ip Smit h Board	rators ry, &c., rds &c hs l and I	Work	*: 			" " " " " per day	55 80 60 80 60 60 64 57	0 0 0 0 0 0 0 0 0 0 0 0 0 0 0 0 0 0 0 0	52 52 70 52 48 45	0 0 0 0 0 0 0	52 52 80 52 84 54 48	0 0 0 0 0 0
Printers—Comp , Machii , Linoty Lithographers Saw Mills, Moulding Carpenters and Machinists Sawyers Ship and Boat Build Boatbuilders Shipwrights Foundry and Sh comeatic Servants (wit Coachmen, Footmen,	ositors nists pe Oper Joiner Joiner Joiner ing Yar ip Smit h Board	rators ry, &c., rds &c hs l and I	Work	*: 			" " " " per day	80 60 80 60 60 64 57	0 0 0 0 0 0 0 0 0 0 0 0 0 0 0 0 0 0 0 0	18 52 52 70 52 48 45 45	0 0 0 0 0 0	52 52 52 50 50 52 54 52 48 48	0 0 0 0 0 0 0 0
Printers—Comp. "Machi" Linoty Lithographers Saw Mills, Moulding Carpenters and Machinists Sawyers Ship and Boat Build Boatbuilders Shipwrights Foundry and Sh comestic Servants (wit Coachmen, Footmen, Female: Cooks	ositors nists pe Oper Joiner loiners ing Yar ip Smit h Board Groom	rators ry, &c., rds &c hs l and I	Work	*: 			" " " " per day	80 60 80 60 60 64 57 60	0 0 0 0 0 0 0 0 0 0 0 0 0 0 0 0 0 0 0 0	48 52 70 52 48 45 45 45	0 0 0 0 0 0	52 52 80 52 54 64 62 48 12 11	0 0 0 0 0 0 0 0
Printers—Comp. "Machi" "Linoty Lithographers Saw Mills, Moulding Carpenters and a Machinists Sawyers Ship and Boat Build Boatbuilders Shipwrights Foundry and Sh Omestic Servants (wit Coachmen, Footmen, Female: Cooks General Servant	ositors nists pe Oper Joiner loiners ing Yar ip Smit h Board Groom	rators ry, &c., rds &c. hs l and I	Work : codgin	#: g):			per day	55 80 80 80 60 60 64 57 60 	0 0 0 0 0 0 0 0 0 0 0 0 0 0 0 0 0 0 0 0	18 52 52 70 52 48 45 45 45 45	0 0000	52 52 52 58 80 52 52 48 12 11	0 0 0 0 0 0 0 0 0 0 0
Printers—Comp " Machi" " Linoty Lithographers Saw Mills, Moulding Carpenters and Machinists Sawyers Ship and Boat Build Boatbuilders Shipwrights Foundry and Sh Domestic Servants (wit Coachmen, Footmen, Female: Cooks General Servant Housemaids	ositors nists 'pe Oper ''. Joiner Joiners '' ing Yar '' ip Smit h Board Groom	rators ry, &c., rds &c hs l and I	Work	#: #: #: #: #: #:			per day	55 80 60 60 64 57 60 30	0 0 0 0 0 0 0 0 0 0 0 0 0 0 0 0 0 0 0 0	48 52 70 52 48 45 45 45 45		52 52 52 52 54 52 48 48 12 11	
Printers—Comp. "Machi" "Linoty Lithographers Saw Mills, Moulding Carpenters and a Machinists Sawyers Ship and Boat Build Boatbuilders Shipwrights Foundry and Sh Omestic Servants (wit Coachmen, Footmen, Female: Cooks General Servant	ositors nists 'pe Oper ''. Joiner Joiners '' ing Yar '' ip Smit h Board Groom	rators ry, &c., rds &c. hs l and I	Work	 k):			per day	55 80 80 80 60 60 64 57 60 	0 0 0 0 0 0 0 0 0 0 0 0 0 0 0 0 0 0 0 0	18 52 52 70 52 48 45 45 45 45	0 0000	52 52 52 58 80 52 52 48 12 11	0 0 0 0 0 0 0 0 0 0 0 0

Note.—Owing to changes in the classification in the original returns comparative figures for years prior to 1903 cannot be given.

The returns have been compiled from information collected direct from Employers or their Agents.

No. 49.—Abstract of Meteorological Observations taken at Melbourne (91 feet above sea-level) in each of the Years 1902 and 1903.

			ŗ	l'emperatu	RE OF THE	E AIR IN T	HE SHADE	•	Mean H			
Mont	нв,			1902.			1903.	(complete tion =		RAINFALL,		
			Absolute Maximum,	Absolute Minimum.			Absolute Minimum.	Mean.	1902.	1903.	1902.	1903.
January	•••		Deg. Fahr. 103·0	Deg. Fahr. 46.2	Deg. Fahr. 66.0	Deg. Fahr, 105.0	Deg. Fahr. 48.8	Deg. Fahr. 65'2	Per Cent. 62	Per Cent.	Inches. 1.53	Inches.
February	•••	•••	95.3	47:3	62.8	104-4	42.7	64.4	65	63	0.95	1.36
March	•••	•••	95-1	40.3	61-1	99-8	43.2	64.8	70	67	5:44	2.93
April	•••	•••	88.2	43.9	57.8	88.2	44-4	57-5	75	74	0.57	3.76
Мау	•••	•••	71.7	37·1	54.6	71.2	33-4	51.4	79	83	1.02	1.94
June	•••	•••	60.6	35•3	48.5	60·1	33-1	48.0	85	81	2.70	3.35
July	•••	•••	64-4	31.0	48-4	68.2	28.4	47·1	77	80	0.57	1-14
August	•••	•••	68.5	29.6	47.3	67·8	30.3	49-4	79	72	0.88	0.48
Septembe	r	•••	80∙0	85.0	52.9	80.2	34.4	53:3	73	70	3.30	3.18
October	•••	•••	\$2.5	39.0	56-4	87.7	10.8	59.0	75	71	0.76	2.77
November	•	•••	101-4	45.0	64-1	93-9	41-9	62.0	63	70	0.98	4.28
December	·	•••	101-7	48.0	62.9	95.6	45.5	62·U	70	74	4.35	2.30
Гов тиз	e Yı	CAR	103.0	29.6	56.9	105.0	28-4	57.0	73	72	23.08	28:43

AUSTRALIA: -SOUTH AUSTRALIA.

No. 1.—Area, and Population of Each Sex according to the Census taken in each of the Years 1891 and 1901, and as estimated on 31st December, 1903.

Area.	Years.	Population (exclusive of the Northern Territory). (a)				
Ales.	Tears.	Males.	Females.	Total.		
Square Miles. 380,070	1891 (Census) 1901 (Census)	163,902 182,820	15 4,76 5 179,576	318,667 362,396		
· ·	1903 (Estimated)	183,584	181,107	(b) 364,691		

Note.—The population of Adelaide and Suburbs at the Census of 1901 was 162,261.

(a) Including aborigines numbering 3,888, according to the Census of 1901. For 1891 and 1901 the figures are inclusive of the population on board vessels in harbours in the Northern Territory.

(b) Excluding aborigines.

No. 2.—Number of Births and Deaths of each Sex, and of Marriages, Registered in each of the Years 1901, 1902, and 1903.

		Births.			DEATHS.		
YEARS!	Males,	Females,	TOTAL.	Males.	Females.	Total.	MARRIAGES.
1901 1902 1903	4,665 4,579 4,461	4,414 4,348 4,011	9,079 8,927 8,475	2,206 2,316 2,171	1,768 1,920 1,702	3, 974 4,236 3,873	2,804 2,876 2,260

Note.—The above figures are exclusive of the Northern Territory.

No. 3.—Number of Immigrants and Emigrants of each Sex from and to various Countries in each of the Years 1901, 1902, and 1903.

	13	IMIGRANTS. (a)	E	MIGRANTS. (a)	
Countries.	Males,	Females.	Тотал,	Males.	Females,	TOTAL,
			190	1.		
United Kingdom Australian States (b) New Zealand Other British Possessions Foreign Countries	551 51,222 264	386 31,222 {	937 81,555 2 887 899	351 51,094 103	294 30 ₁ 985 {	645 81,166 2 925 152
Total (b)	52,037	31,743	83,780	51,548	31,332	82,880
			190:	2.		AUG. SALES
United Kingdom	515 43,388 299	351 27,226 {	866 69,494 3 1,117 416	451 43,857 146	27,967 { 72	768 70,448 7 1,369 218
Total (b)	44,202	27,694	71,896	41,454	28,356	72,810
	w = 0 = 0 + 1 + 1 + 1 + 1 + 1 + 1 + 1 + 1 + 1 +		1908			
United Kingdom Australian States (h) New Zealand Other British Possessions Foreign Countries	400 41,221 248	308 28,182 { 106	708 68,927 1 475 354	326 40,797 106	244 28,585 {	570 68,787 1 594 168
Total (b)	41,869	28,596	70,465	41,229	28,886	70,115

Note.—Passengers by rail, as well as by sea and the River Murray, are included in the above table.

(a) Exclusive of the Northern Territory.

(b) Migration by sea and by land cannot be separately stated. Immigrants from, and Emigrants to, the Northern Territory are included.

No. 4.—Number of Schools aided by Government, of Scholars instructed thereat during the Year, Average Daily Attendance of Scholars, and Receipts from School Fees, &c., in each of the Years 1901, 1902, and 1903.

YEARS.	Number of Schools,	Number of Teachers. (a)	NUMBER OF CHILDREN INSTRUCTED DURING THE YEAR.	AVERAGE DAILY ATTENDANCE OF SCHOLARS.	RECEIPTS (FEES, RENTS, AND SUNDRIES).	
1901	706	1,331	63,183	43,789	£ 10,703	
1902	716	1,351	62,962	43,500	11,250	
1903	715	1,320	61,977	42,752	12,258	
l		1	İ			

⁽a) Inclusive of pupil-teachers and monitors.

No. 5.—Number of Writs issued, &c., in the Supreme Court (Civil Side) in each of the Years 1901, 1902, and 1903.

-		-					1901.	1902.	1903.
COMMON LAW: Write issued		•••				No.	110	175	128
Actions entered for Trial	•••	•••	•••	•••	•••	11	17	20	19
Amounts for which Judgm	ents w	ere si	gned	•••	•••	£	3,515	39,998	12,784
EQUITY: Originating summonses Petitions	•••	•••			•••	No.	82 129	77 136	85 164
TESTAMENTARY: Probates (a) Amount sworn to	•••	•••	•••		•••	No. ₤	784 1,887,851	704 1,702,234	675 2,266,263
Letters of Administration Amount sworn to	(b) 					No. £	193 69,525	209 87,868	244 197,748
MATRIMONIAL: Petitions for Divorce ,, ,, Judicial Sepa	 ration				•••	No.	13 1	20 2	18
APPELLATE JURISDICTION: Cases from Insolvency Cou ,, Local Courts	rt 				•••	"	- 7	- 2	• 9

⁽a) Including probates resealed (37 in 1901, amounting to 169,003*l.*, 33 in 1902, amounting to 325,442*l.*, and 33 in 1903, amounting to 194,829*l.*), but exclusive of second grants.

(b) Including administrations resealed (3 in 1901, amounting to 540*l.*, 9 in 1902, amounting to 3,474*l.*, and 6 in 1903, amounting to 4,117*l.*), but exclusive of second grants.

No. 6.—Number of Summonses Issued, Number of Cases Tried before a Jury, Amount of Claims sued for, &c., in the Local Courts (Civil Side) in each of the Years 1901, 1902, and 1903.

,	Ykars.		Number of Summonses	Number op Cases tried	AMOUNT	AMOUNTS FOR WHICH JUDGMENT WERE OBTAINED.			
			ISSUED.	BEFORE A JURY.	CLAIMS SUED FOR.	After hearing.	By Default.		
1901		•••	11,582	4	# 100,132	£ 9,860	£ 26,780		
1902 1903		•••	19100	4	107,409 100,788	7,479 6,430	29,867 23,743		

No. 7.—NUMBER of CASES HEARD and DETERMINED, and of CASES PRELIMINARILY INVESTIGATED in the MAGISTRATES' COURTS (SUMMARY JURISDICTION), in each of the Years 1901, 1902, and 1903.

	Cases heard upon Informations laid, &c.						HEARD "MINOR ES" ACT.	Juven Offend		Cases Preliminarily Investigated.	
У ЕА	RS.	Drunken-ness.	Other Cases.	Cases Dis- missed,	Cases not pro- ceeded with.	Convictions.	Dis- missals.	Committed to Refor- matories and Indus- trial Schools. (a)	Dis- missed.	Com- mitted to Supreme Court,	Dis- missed.
1901 1902 1903		0.204	No. 2,690 2,835 2,429	No. 463 419 454	No. 334 243 496	No. 267 240 319	No. 49 34 53	No. 32 49 56	No. 53 2 4	No. 212 209 193	No. 116 145 104

⁽a) In addition to the Juvenile Offenders committed to Reformatories and Industrial Schools, 38 offenders were whipped in the year 1902 and 26 in 1903.

No. 8.—Number of Persons convicted in the Supreme and Circuit Courts for various Offences, and Number of Criminals executed, in each of the Years 1901, 1902, and 1903.

	NATO	RE OF	OFFE	ecrs.				1901.	1902.	1903,
Against the Person Bigamy Manslaughter Murder	•••	Frio						No.	No.	No. 2 2
Miscellaneous	•••	LONIE	 	 SRT TI	 me Pre	 RSON	•••	3 6	4	10
Embezzlement Horse and Shet Larceny Breaking and intent to ste Breaking and s Stealing in Dw Receiving Stole Forgery Stealing from t	enterial tealing	ing a ing from House	Shop,	Wareh	use, sh		,	3 11 9 23 — 24 7 13 10	2 3 3 36 — 8 2 8 13 1 6	3 5 33 1 21 1 17 12 1 13
Тот.	LL FE	Lonies	AGAIN	st P	ROPER	TY	•••	105	82	107
Conspiracy Indecent Assault Assault Obtaining Money Attempt to comm Other Misdemean	or Go it Sui	ods und	ler fals	e pret	•••			3 7 8 5 2 3	3 5 4 -2	2 4 1 2 9
ŀ		SDEME. NVICTI						184	100	130
CRIMINALS EXEC	JTED							Nil.	Nil.	Nil.

⁽a) In some cases one offender was convicted of two or more different c. ences. The convictions shown above represent 98 offenders in 1901, 80 offenders in 1902, and 100 offenders in 1903.

No. 9.—Total Number of Insolvencies, Amount of Liabilities and Assets, and of Fees paid into the Treasury in each of the Years 1901, 1902, and 1903.

			1901.	1902.	1903.
Private Arrangements	1	۲ō.	139	183	198
Adjudications issued		,,	26	35	24
Amount of— Liabilities, as shown in Insolvents' Schedules .		£	36,900	40,798	15,221
Assets " " "		"	20,824	25,138	14,633
Fees &c., paid into the Treasury	••	"	625	689	611

No. 10.—TOTAL GROSS AMOUNT of PUBLIC REVENUE and EXPENDITURE in each of the Years ended 31st December, 1901 and 1902, and during the Year ended 30th June, 1903.

	1901. (c)	1902. (c)	1903. (c)
_	Year ended 31	ist December.	Year ended 30th June.
	£	£	£
REVENUE (a)	2,598,907	2,406,545	2,483,095
Expenditure (b)	2,679,901	2,500,856	2,409,027

No. 11.—GROSS AMOUNT of the VARIOUS BRANCHES of PUBLIC REVENUE and EXPENDITURE during the Year ended 30th June, 1903.

Branches of Revenue.	GROSS AMOUNT.	BRANCHES OF EXPENDITURE.	GROSS AMOUNT
STATE REVENUE.	£	STATE EXPENDITURE.	£
Customs	}	Civil List	12,129
Excise Post Office	} (a)	The Legislature: Payment of Members Other Charges	10,600 15,954
Stamp Duties	55,282		
Probate and Succession Duties	104,028	Treasurer's Department: Treasury Customs	4,293 (a)
Land and Income Tax	218,541	Land and Income Tax Department	10,113
Licenses, Business	19,176	Marine Board Agent-General Stamp Duty Department	19,585 4,655 1,277
Land Revenue:		Interest and Exchange	22,609
Proceeds of Sales	36,723	Produce Export Department Agricultural Department Botanic Garden	11,424 9,965 5,400
Rents, Licenses, &c	101,046	Other Charges	6,470
Carried forward	534,796	Carried forward	134,474

⁽a) In accordance with the provisions of the "Commonwealth of Australia Constitution Act, 1900," the Customs, Excise, Postal, and Defence Departments were transferred to the Commonwealth Government in 1901. After deducting the proportion of Commonwealth Expenses charged to the State from the sums received, the balance of revenue is returned to the State. For amount, see the next page.

Note.—Exclusive of the revenue and expenditure, so far as possible, of the Northern Territory, for which see Table No. 4, p. 208.

(a) Exclusive of Loans raised.

(b) Exclusive of expenditure from Loans on Public Works and payments to Sinking Fund and in redemption of Loans.

(c) The balance only of the Commonwealth Revenue returned to the State is brought to account in the South Australia Treasury Statement. See Note (a) to the next Table.

No. 11.—Gross Amount of the various Branches of Public Revenue and Expenditure during the Year ended 30th June, 1903—continued.

BRANCHES OF REVENUE.	GROSS AMOUNT.	Branches of Expenditure.	GROSS AMOUNT.
STATE REVENUE—cont.	£	STATE EXPENDITURE—cont.	£
Brought forward	534,796	Brought forward	134,474
Land Revenue—cont.)	Chief Secretary's Department: Printing and Stationery Offices	22,581
Endowed Lands	11,189	Police	76,339 14,553
Railways and Tramways	1,074,765	Hospitals, Board of Health, &c	31,207
Waterworks	114,665	Lunatic Asylums Poor Relief Commissioner of Audit and Audit Office	27,462. 42,305 5,964
Marine Board	23,811	Defences (Military and Naval)	(a)
Education	5,684	Contribution to Australasian Naval Defence Force	(b) 17,394
Rents (other than from Land)	2,210	Retiring Allowances, &c Other Charges	25,336
Interest, Exchange, &c	31,469	Commissioners of Crown Lands: Department of Lands, Mines and Roads	10,702
Reimbursements in Aid	78,621	Survey	22,565 5,747
Miscellaneous	39,656	Woods and Forests Public Works Other Charges	71,156 20,910
TOTAL STATE REVENUE	1,916,866	Commissioner of Public Works and Minister of Industry:	20,020
COMMONWEALTH REVENUE. Balance of Revenue collected by the Commonwealth within the State and returned (a)	566,229	Commissioner of Public Works Engineer-in-Chief Railways Supply and Tender Board Works and Buildings Department Department of Industry Public Works Other Charges	1,048 36,323 629,755 12,262 4,240 582 32,528 4,972
		Post Offices and Telegraphs	(a)
		Minister of Education and Attorney- General's Department, (amalgamated April 1st, 1902): Education Department	155,888 6,586 9,759 4,750 11,061 9,443 6,145 8,384
		Grants to Local Bodies	28,915
		Fire Brigades Board	3,862
		Interest on Public Debt	913,829
TOTAL REVENUE (including the balance of Commonwealth Revenue returned to the State) (a)	2,483,095	Total State Expenditure(a)	2,409,027
Loans raised: Treasury Bills	607,225	Redemption of Debt: Payments to Sinking Fund: From Land Sales , General Revenue Treasury Bills Expenditure from Loans on Public Works	578 59,997 13,317 465,555

Note.—The accounts are exclusive, so far as possible, of the revenue and expenditure of the Northern Territory, for which see Table No. 4, p. 208.

(a) In accordance with the provisions of the "Commonwealth of Australia Constitution Act, 1900," the Customs, Excise, Postal, and Defence Departments were transferred to the Commonwealth Government in 1901. After deducting the proportion of Commonwealth Expenses charged to the State from the sums received, the balance of revenue is returned to the State.

(b) Now paid by the Commonwealth Government.

No. 12.—Amount of the Public Debt, classed according to the Services for which the Debt was originally incurred, outstanding on 30th June in each of the Years 1901, 1902, and 1903.

_	Amount of De	BT OUTSTANDING	ом 30тн Јиме.
Services.	1901.	1902.	1903.
Railways and Tramways	£ 10,847,423 809,566	£ 10,807,423 809,566	£ 10,767,423 809,566
Harbour Works: Lighthouses and Jetties Deepening and Improvement of Port Adelaide and Outports Waterworks and Development of Interior by Sinking Wells, &c. Sewers and Drainage Construction of Roads and Bridges Defences, War Vessel, &c. Agricultural Farm and College, Improvements on Crown Lands, &c. Public Buildings and Schoolhouses Public Purposes—Aid to Revenue Northern Territory—Public Purposes	142,486 818,885 3,962,923 910,020 1,417,725 254,815 1,512,340 779,875 3,381,255 1,661,492	142,486 818,885 3,962,923 910,020 1,392,725 254,815 1,512,340 779,875 3,395,495 2,510,992	142,486 818,885 3,962,923 910,020 1,367,725 254,815 1,512,341 779,574 4,005,620 2,511,492
TOTAL FUNDED AND UNFUNDED DERT	26,448,805	27,297,545	27,843,370

No. 13.—TOTAL AMOUNT of PUBLIC DEBT outstanding on 30th June in each of the Years 1901, 1902, and 1903, with the RATES of INTEREST payable thereon.

			Amount of Di	Amount of Debt outstanding on 30th June.					
Nature.		RATE OF INTEREST.	1901.	1902.	1903.				
	ſ	Per cent.	£ 5,894,505	£ 5,958,745	£ 5,962,345				
		31,	3,363,000	3,363,000	3,363,000				
Funded Debt: Bonds and Stock	. {	4	16,302,400	16,302,400	16,302,400				
		5	290,000	290,000	290,000				
	l	6	598,900	533,900	468,900				
TOTAL FUNDED DEBT	•••		26,448,805	26,448,045	26,386,645				
Unfunded Debt: Treasury Bills		83	_	849,500	1,456,725				

No. 14.—AGGREGATE AMOUNT of RECEIPTS and EXPENDITURE of MUNICIPAL CORPORATIONS in each of the Years ended 31st December, 1901, 1902, and 1903, and of DISTRICT COUNCILS in each of the Years ended 30th June 1901, 1902, and 1903.

			RECE	EIPTS.				Expenditure.						
		UNICIPA PORATIO		District Councils.			BRANCHES OF		UNICIPA		DISTRICT COUNCILS.			
Branches of Receipts.	1901.	1902.	1903.	1901.	1902.	1903.	Expenditure.	1901	1902.	1903.	1901.	1902.	1903.	
	Years ended 31st December.			Years ended 30th June.				Years ended 31st December.			Years ended 30th June.			
Rates	£ 87,289	£ 87,960	£ 85,702	£ 63,321	£ 63,193	£ 61,207	Office Expenses and Salaries.	£ 11,637	£ 11,360	£ 10,415	£ 18,186	£ 17,700	£ 18,030	
Crown Lauds	3,834	3,686	3,957	14,547	13,643	13,316	District Roads	55,533	53,651	55,544	65,406	66,355	64,642	
Miscellaneous	45,873	57,504	54,288	43,401	29,087	30,359	Main Roads	8,422	6,954	6,602	85,463	75,967	65,449	
TOTAL	136,996	149,150	143,917	121,269	105,923	107,882	Miscellaneous	78,921	87,512	86,516	44,907	37,155	40,264	
GovernmentGrants,	17,712	15,538	16,428	93,112	83,858	76,140				<u> </u>	Ĭ		<u>-</u> -	
&c. Total Receipts	L. RECEIPTS 154,708 164,688 160,375 214,381 189,781 184,02	184,022	Total Expendi- { ture.	154,513	164,477	159,077	213,962	197,177	188,385					

(a) Including Main Road Funds.

No. 15.—TOTAL ASSESSED ANNUAL VALUE of PROPERTY rateable by MUNICIPAL CORPORATIONS in each of the Years ended 31st December 1901, 1902, and 1903, and of DISTRICT COUNCILS in each of the Years ended 30th June 1901, 1902, and 1903.

								1901.	1902.	1903.
						 		Yea	rs ended 31st Decem	ber.
Municipal Corp Adelaide Port Adelai Other	•••	•••	 			 	 	£ 434,538 152,758 590,554 1,177,850	£ 440,098 153,765 602,128 1,195,991	£ 443,638 153,735 611,452 1,208,825
								1901.	1902.	1903.
								Y	ears ended 30th Jun	e.
District Counc	ils	•••	 	•••	•••	 	 	1,412,507	1,433,036	1,452,413

No. 16.—Number and Tonnage of British and Foreign Vessels Entered and Cleared (including Inter-State Shipping) in each of the Years 1901, 1902, and 1903.

				ENT	ERED.			CLEARED.							
YEARS.		Bri	TISH.	Foreign.		TOTAL.		British.		For	REIGN.	TOTAL.			
j		Vessels.	Tons.	Vessels.	Tons.	Vessels.	Tons.	Vessels.	Tons.	Vessels.	Tons.	Vessels.	Tons.		
1901		910	1,641,739	162	324,959	1,072	1,966,698	921	1,667,652	161	329,848	1,082	1,997,500		
1902 1903		864 936	1,609,669	135	334,943	999	1,944,612	890	1,653,493	149 106	361,247 311,805	1,039 1,023	2,014,740		
1309	•••	930	1,735,796	111	324,751	1,047	2,060,547	917	1,713,802	106	311,503	1,023	2,025,607		

Note.—The above figures are exclusive of the Entries and Clearances at Port Darwin, Northern Territory, for which see Table No. 5, p. 209. Entrances and Clearances in trade between South Australia and Port Darwin (Northern Territory) are included in the table,—trade with the Northern Territory being treated as Foreign.

No. 17.—NUMBER and TONNAGE of SAILING and STEAM VESSELS of EACH NATION ENTERED and CLEARED (including Inter-State Shipping) during the Year 1903.

			ENT	ERED.			CLEARED.							
Nationality of Vessels,	SAI	LING.	STEAM.		То	Total.		SAILING.		STEAM.		TAL.		
T ESSELS.	Vessels.	Tons.	Vessels.	Tons.	Vessels.	Tons.	Vessels.	Tons.	Vessels.	Tons.	Vessels.	Tons.		
British	122	95,553	814	1,640,243	936	1,735,796	118	89,566	799	1,624,236	917	1,713,802		
Russian and Fin-	2	3,001	_	_	2	3,001	2	3,000	_	_	2	3,000		
Swedish and Norwegian	8	9,465		_	8	9,465	7	8,424	_	-	7	8,424		
Danish	2	3,081	_	_	2	3,081	2	3,081	-	_	2	3,081		
German	9	12,774	49	210,321	58	223,095	7	9,509	49	203,935	56	213,444		
Dutch	ι	483		_	1	483	-	_	-	i –		_		
French	6	10,278	21	57,381	27	67,662	5	8,568	20	54,563	25	63,131		
Italian	5	7,587	_	_	5	7,587	5	7,616	_	_	5	7,616		
Austro-Hungarian	1	1,382	_		1	1,382	1	1,382		· _ !	1	1,382		
American (U.S.)	5	6,214	_		ا 5	6,214	6	8,946		' -	6	8,946		
Chilian	2	2,781	_	_	2	2,781	2	2,781	l –	-	2	2,781		
TOTAL	163	152,599	884	1,907,948	1,047	2,060,547	155	142,873	868	1,882,734	1,023	2,025,607		

21405-1

Note. - See note to preceding table.

No. 18.—Number and Tonnage of British and Foreign Vessels Entered and Cleared from and to each Country, with Cargoes and in Ballast, during the Year 1903.

	WITH	CARGOES.	In B	Allast.	WITH CARGOES	AND IN BALLAST.
COUNTRIES FROM AND TO WHICH ENTERED AND CLEARED.	Вигтівн.	Foreign.	British.	Foreign.	British.	Foreign.
AND GLEARED.	Vessels. Tons.	Vessels. Tons.	Vessels. Tons.	Vessels. Tons.	Vessels. Tons.	Vessels. Tons.
			ENT	ERED.		······································
United Kingdom	139 461,419	_ - -	3 2,092		142 463,511	- -
British Possessions: Cape Colony Natal Zanzibar Mauritius India Hong Kong Coylon Straits Settlements Western Australia Victoria New South Wales Queensland Tasmania New Zealand Islands in the Pacific Dominion of Canada	- 694 17 41,903 4 5,906 1 1,577 2 5,091 128 226,428 152 228,880 360 603,738 3 5,308 3 4,447 8 2,432 1 1,756 2 3,921	1 1,231	6 9,159 1 2,595 1 1,682 11 12,295 12 19,375 6 8,210 1 569	5 6,738 1 433 1 919 5 7,807 2 2,704 1 2,932 2 3,449 	6 9,159 1 2,595 1 1,582 1 694 17 41,903 4 5,906 1 1,577 2 5,091 139 238,723 164 248,255 366 61,948 3 5,308 40 5,016 8 2,432 1 1,756 2 3,921	5 6,738 2 1,714
Foreign Countries: Russia Sweden and Norway Gormany Java Belgium France New Caledonia Delugoa Bay United States Argentine Republic	8 19,921 1 1,491 — — — — — — — — — — — — — — — — — — —	1 991 3 4,417 30 120,527 — — — — — — — — — — — — — — — — — — —			3 19,921 1 1,491 1 1,608 27 61,203 1 2,196	1 991 3 4,417 30 120,527 — — — 12 32,678 2 4,930 2 2,147 16 25,367 1 1,382
TOTALS OF BRITISH AND OF FOREIGN.	891 1,678,311	92 297,572	42 57,485	19 27,179	936 1,735,796	111 324,761
TOTAL Vessels Tons	1,97	986 5,883	8-	61 4,664		1,047 0,547
			CLEA	RED.	Annan Landon - a - salas - a -	
United Kingdom	98 , 336,301	5 9,280	-! -		98 336,301	5 9,280
British Possessions: Cape Colony Natal India Hong Kong Western Australia Victoria Now South Wales Queensland Tasmania Now Zealand	1 2,177 1,785 4,270 3 4,414 144 248,004 244 457,504 344 601,306 2 2,504 30 4,982 9 4,205	3	2 2,011 23 34,461 7 1,107		1 2,177 2 1,785 2 4,270 3 4,414 144 248,004 246 459,615 367 635,767 2 2,504 37 6,089 9 4,205	3 3,389 1 3,305 2 1,957 27 94,111 14 21,805 — — — — — — — — — — — — — — — — — — —
Foreign Countries : Germany Belgium France New Caledonia	4 5,576 2 3,195	30 121,905 8 11,438 12 33,257 2 4,925		1 2,654	4 5,576 2 3,195 —	30 121,905 8 11,438 12 33,257 3 7,579
Totals of British and of Foreign.	885 1,676,223	292,756	32 37,579	12 19,049	917 1,713,802	106 311,805
TOTAL { Vessels Tons	1,968	979 3,979	56	44 3,628	1 2,025	,023 ,607

Note.—The above figures are exclusive of the Entries and Clearances at Port Darwin, Northern Territory, for which see Table No. 5, p. 209. There were no entrances or clearances in trade between South Australia and Port Darwin (Northern Territory) in 1903.

No. 19.—Number and Tonnage of Vessels Entered and Cleared at each Port (including Inter-State Shipping), with Cargoes and in Ballast, during the Year 1903.

			Ente	ERED.			Cleared,						
Ports.	With (Cargoes.	In Ballast,		TOTAL.		WITH CARGOES.		In Ballast.		TOTAL.		
	Vessels.	Tons.	Vessels.	Tons.	Vessels.	Tons.	Vessels.	Tons.	Vessels.	Tons.	Vessels.	Tons.	
Adelaide	750 8 24 14 — 22 80 41 1 46	1,774,636 11,848 11,163 21,064 ————————————————————————————————————	- 17	26,921 11,825 6,505 1,998 588 31,197 5,630	775 8 24 20 6 1 22 	1,801,557 11,848 11,163 32,889 6,505 1,998 6,985 12,709 94,705 4,172 76,016	703 24 12 33 22 1 80 81 23	1,725,009 16,015 12,866 30,547 6,985 72 12,399 131,592 33,494	31 1 10 2	37,421 114 — — — — — — — — — — — — — — — — —	734 1 24 12 33 22 1 80 91	1,762,430 114 16,015 12,866 30,547 6,985 72 12,399 147,864	
TOTAL	986	1,975,883	61	84,664	1.047	2,060,547	979	1,968,979	44	56,628	1,023	2,025,607	

Note.—The above figures are exclusive of the Entries and Clearances at Port Darwin, Northern Territory, for which wer Table No. 5, p. 209. There were no entrances or clearances in trade between South Australia and Port Darwin (Northern Territory) in 1903.

No. 20.—NUMBER and TONNAGE of VESSELS BUILT, and of VESSELS added to and deducted from the REGISTER, in each of the Years 1901, 1902, and 1903, and NUMBER and TONNAGE of SAILING and STEAM VESSELS belonging to PORT ADELAIDE at the end of each of those Years.

				Bu	ilt.		Vessels Registered.		VESSELS DEDUCTED FROM		VESSELS BELONGING TO PORT ADELAIDS AT THE END OF THE YEAR.						
	YEARS	i.				ILEGIS	reked,	, THE RE	GISTER.	SAII	SAILING,		STRAM.		ÁL.		
				Vessels.	Tons.	No.	Tons.	No.	Tons.	No.	Tons.	No.	Tons.	No.	Tons.		
1901	•••		•••	_	_	8	3,633	4	1,114	218	18,943	109	29,661	327	48,60		
1902			•••	_		11	6,299	7	1,798	221	19,775	110	33,330	331	53,105		
1903		•••	•••	-	-	7	8,451	10	3,960	216	19,560	113	38,036	(a) 329	57,596		

Note.—The Number and Tonnage of Sailing and Steam Vessels registered during each Year cannot be separately stated.

(a) Sic in original.

No. 21.—Total Value of the Imports and Exports (including Inter-State Trade) (a) of Merchandise, and of Bullion and Specie, in each of the Years 1901, 1902, and 1903.

						(Including	Imports, Inter-State Trac	le.) (a) (b)	Exports (Including Inter-State Trade.) (a) (b)				
	YEARS,					Mer- chandise.	Bullion and Specie.	Total.	Mer- chandise.	Bullion and Specie.	Тотац.		
1901						£ 7,252,618	£ 118,970	£ 7,371,588	£ 7,273,686	£ 742,203	£ 8,615,889		
1902	•••			•••		6,069,727	4,055	6,073,782	7,085,385	613,129	7,698,514		
1903	•••	•••	•••	•••		6,344,295	274,332	6,618,627	7,479,223	821,222	8,300,445		

Note.—The above figures do not include Imports into and Exports from the Northern Territory, but the trade of South Australia with the Northern Territory is included. For the value of the Imports into and Exports from the Northern Territory, see Tables Nos. 7 and 8, p. 210.

(a) For details of the Inter-State Trade, see the next Table.

(b) Exclusive of the value of the Imports and Exports of Live Stock overland from or to other Australian States (for which see Table No. 23, p. 197).

No. 22.—TOTAL VALUE of IMPORTS and EXPORTS (including Bullion and Specie) from and to Each Country, distinguishing the Exports of Domestic and other Produce, during the Year 1903.

			Expor	rs. (a)	
Countries.	IMPORTS.	Produce of South Australia.	Produce of other Australian States.	Produce of other Countries.	Тотац.
United Kingdom	£ 1,929,885	£ 1,565,909	£ 195,763	£ 24,704	£ 1,786,376
British Possessions: Gibraltar Malta St. Helena Cape Colony Natal Mauritius Aden India Ceylon Straits Settlements Hong Kong New Guinea Western Australia Northern Territory of South Australia Victoria New South Wales Queensland Tasmania New Zealand Fiji	8	5			1,868 1,868 51,960 32,286 823 278,020 413,762 2,629 7,089 32 736,078 15,362 958,503 2,755,928 213,328 28,622 41,338 1,374
Malden Island	1,023 5,983 94	36	=	10	46 —
Including Inter-State Trade Excluding , , TOTAL BRITISH EMPIRE: Including Inter-State Trade	3,722,507 278,638 5,652,392	3,003,177 199,401 4,569,386	1,831,270 578,181 2,027,033	704,306 53,650 729,010	5,539,053 831,232 7,325,429
Excluding , , ,	2,208,523	1,765,310	773,944	78,351	2,617,608
Russia Sweden Sweden Sweden Sorway Sweden Shorway Sweden S	5,589 12,360 3,126 3,126 5 224,940 3,791 205,170 45,565 24,779 2 75 122 7,440 727 2,592 2,442 437 1,809 13,869 909 390,195 572 19,719 966,235	138,991 233 28,446 108,043 287,855 265 — 1,478 — 3,796 15 2,864 16,147 —	76,848 75,099 17 187,956 29,582 — 694 — 14,890 — 385,086	50 	50
TOTAL: Including Inter-State Trade Excluding , ,	6,618,627 3,174,758	5,157,519 2,353,443	2,412,119 1,159,030	730,807 80,151	8,300,445 3,592,624

⁽a) Exclusive of the value of the Imports and Exports of Live Stock overland from or to other Australian States. for which see Table No. 23, p. 197.

No. 23.—RETURN showing the Number of SHEEP, CATTLE, and HORSES IMPORTED and EXPORTED OVERLAND from and to VICTORIA, QUEENSLAND, and NEW SOUTH Wales in each of the Years 1901, 1902, and 1903.

							DESCRIP	TION OF	Ѕтоск.			
STATES FROM AN IMPORTED AND			ľ,		Sheep.			Cattle.			Horses.	
				1901.	1902.	ls V	1901.	1902.	1903.	1901.	1902.	1903.
Imported from Victoria New South Wales Queensland	•			No. 36,677 79,467 2,487	No. 149,507 95,258 21,800	No. 80,454 21,078 27,266	No. 2,163 653 7,973	No. 5,522 552 15,738	No. 5,276 373 14,990	No. 252 156 581	No. 920 636 829	No. 264 339 1,701
Тотаь		•••	•••	118,631	269,565	128,798	10,789	21,812	20,639	989	2,385	2,307
Exported to Victoria Now South Wales Queensland Western Australia				38,167 16,432 —	17,913 21,341 1,060	145,690 71,401 400 18,074	1,228 741 —	2,131 1,165 —	4,482 1,610 173	2,481 103 128	2,020 69 —	2,566 242 10 33
TOTAL	•••	•••	•••	54,599	40,281	235,565	1,969	3,373	6,265	2,712	2,089	2,851
Excess of Impor Excess of Expor	ts ts			64,032	229,281	106,767	8,820	18,139	14,374		296 —	544

Notes.—The above figures are not included in the detailed Returns of Imports and Experts. The figures do not include sheep introduced from or into the neighbouring States for grazing purposes. The value of the above stock cannot be stated.

The Trade Returns for 1903 were compiled by the Federal Government and detailed information for that Year respecting importation and exportation of various Articles into and from cach of the States of the Commonwealth cannot be given.

For comparative purposes, the trade of each State with various (undries is given. For detailed returns relating to the Trade and Import and Excise duties for the Commonwealth as a whole, see Tables 1-6, pages 275-304.

No. 24.—AVERAGE AMOUNT of the LIABILITIES and ASSETS of BANKS, in respect of their Transactions within the STATE, for the Quarter ended 31st December of each of the Years 1901, 1902, and 1903, and TOTAL AMOUNT of CAPITAL and PROFITS at the last DECLARATION of DIVIDENDS.

	1901.	1902.	1903,
		Liabilities.	
Notes in Circulation	£ 394,602 15,610 36,601 2,426,379 3,476,942	£ 361,372 12,180 34,341 2,402,877 8,523,237	£ 380,116 11,993 34,716 2,427,661 3,618,402
		Assets.	
Coined Gold, Silver, and other Metals Gold and Silver in Bullion or Ingots Government Securities Landed Property and Bank Premises Notes and Bills of other Banks Balances due from Notes and Bills discounted and all other Debts to Banks	1,640,857 15,218 105,972 462,830 38,923 79,608 4,273,098	1,521,669 22,298 105,972 489,622 46,124 79,453 4,262,900	1,548,877 16,672 95,972 428,402 61,931 49,857 4,345,736
	Ca	PITAL AND PROFIT	rs.
Capital paid up on 31st December (a)	10,821,260 335,151 3,560,328	9,749,789 345,848 3,855,354	9,749,830 353,848 4,008,236

⁽a) The figures given represent the total Capital of all banks transacting business within the State of South Australia. Some of the Australian Banks transact business in several States, but there is no special allocation of the Capital to each State.

No. 25.—Number of Depositors' Accounts opened and closed, and Amount deposited and Withdrawn at the Savings Banks in each of the Years ended 30th June, 1901, 1902, and 1903, with the Number of Accounts remaining open and the Amount standing to the Credit of Depositors at the end of each of those Years.

		DEP	ositors' Accou	NTS.		Amount.	
YEARS ENDED 30TH JUNE.	Number of Branches,	Opened during the Year.	Closed during the Year.	Remaining open at the end of the Year.	Deposited during the Year,	Withdrawn during the Year.	Standing to Credit of Depositors at end of Year, including In- terest credited.
1901 1902	147 151	No. 13,184	No. 7,769	No. 111,537	£ 1,918,709	£ 1,727,807	£ 3,782,575
1963	155	13,252 12,599	8,353 8,686	116,436 120,319	1,985,689 2,159,347	1,903,664 2,076,423	3,974,709 4,172,720

No. 26.—Number of Post Offices, of Persons Employed, Length of Mail Routes, Distance Travelled by Mail Conveyances, and Total Amount of Revenue of the Post and Telegraph Department in each of the Years 1901, 1902, and 1903.

Number of Post Offices.	Number of Persons Employed.	Lergth of Mail Routes. (a)	Distance Travelled by Mail Conveyances. (a)	Revenue of the Post and Telegraph Department.
713	1,945	Miles. 16,482	Miles. 3,575,724	£ 274,654
702	1,974	16,039	3,618,113	263,912
706	1,973	16,207	3,627,047	268,364
	713 702	Post Offices. Persons Employed. 713 1,945 702 1,974	Post Offices. Persons Employed. Routes. (a)	Post Offices. Persons Employed. Routes. (a) Conveyances. (a)

(a) Including Northern Territory.

No. 27.—NUMBER of SHIP and INLAND LETTERS, PACKETS, and NEWSPAPERS TRANSMITTED by the South Australian Postal Department in each of the Years 1901, 1902, and 1903.

		LETTE	ers Transm	ITTED.	Packe	TRANSMI	TTED.	Newspai	PERS TRANS	MITTED.
\ \ \ \ \ \ \ \ \ \ \ \ \ \ \ \ \ \ \	ears.	Ship.	Inland.	TOTAL.	Ship.	Inland,	Total.	Ship.	Inland,	TOTAL.
1901		No. 4,745,070	No. 16,656,418	No. 21,401,518	No. 695,653	No. 605,189	No. 1,300,812	No. 3,114,128	No. 6,682,913	No. 9,827,071
1902	2	4,296,786	16,437,843	20,784,629	866,161	615,361	1,511,525	2,892,405	7,789,973	10,682,378
190:	3	4,430,701	19,935,770	24,366,471	1,042,542	1,702,089	2,741,631	2,822,208	5,429,338	8,251,546

No. 28.—NUMBER of MONEY ORDER OFFICES, and NUMBER and AMOUNT of MONEY ORDERS ISSUED and PAID, and of POSTAL NOTES PAID in each of the Years 1901, 1902, and 1903.

			Mone	Y ORDERS.		Postal	Notes.
Years.	Money Order Offices,	Isst	JED,	PA	ID.	PA	ID.
		Number.	Amount.	Number.	Amount,	Number.	Amount.
1901	No. 193	99 526	£ 264,330	81,078	£ 283,875	294,907	£ 97,576
1902	193	78,041	246,826	82,479	295,372	297,207	100,156
1903	195	71,933	251,655	82,932	310,059	320,227	110,647

G 4

21

No. 29.—Number of State Telegraph Stations, Length of Lines and Wire, Number of Messages Transmitted by the South Australian Telegraph Department and Amount of Receipts in each of the Years 1901, 1902, and 1903.

		LENG	ти ог	Number		R	ECEIPTS.		
YEARS.	Number of Stations,	Line. (a)	Wire.	OF MESSAGES TRANS- MITTED. (b)	Local Lines.	Inter- colonial Line.	South Australian Portion of International Reccipts.	Тотац.	GROSS VALUE OF INTER- NATIONAL MESSAGES.
	!	Miles.	Miles.		£	£	£	£	A
1901	286	5,763	17,853	1,224,109	20,376	27,980	52,483	100,839	515,208
1902	287	5,776	18,265	1,260,487	18,745	21,210	41,696	81,681	423,670
1903	290	6,039	19,419	1,511,785	19,510	19,646	30,257	(a) 69,413	809,629

(a) Excluding railway telegraphs, but including length of telephone lines and also of telegraph lines running through the Northern Territory of South Australia.
(b) Including International Messages and Messages in transit.
(c) Excluding Telephone Revenue (£23,153) included in previous years.

No. 30.—Statistics of the State Railways and Tramways in each of the Years ended 30th June, 1901, 1902, and 1903.

	O	23							1901.	1902.	1903.
	ът	ATI; R	AULWA	YS.					Y	ears ended 30th	June.
LENGTH OF LINE OF	en for	TRAF	.10 05	30ті	ı Jun	Е		Miles	1,736	1,736	1,736
Passengers Carrier	·	•••	•••	•••	•••	•••	•••	No.	8,863,632	9,643,058	9.061,488
Goods and Live St	OCK CAI	RRIED	•••		•••	•••		Tona	1,628,444	1,392,257	1,319,617
Ton-Mileage of Goods	and Liv	e Stoci	c	•••	•••			Miles	202,649,157	170,523,167	165,337,307
Average Receipts (God	ds and	Live St	ock) p	er Ton	per M	lile	•••	đ.	1.00	0.96	1.02
TRAIN MILES BUN	•••	•••	•••	•••	•••	•••		Miles	4,393,181	4,196,138	3,770,351
RECEIPTS :										-	PRINCIPLE THE PRINCIPLE IN
Passenger Traffic Mails, Parcels, an	c other	Coachi	···		•••	•••	•••	£	295,972 63,200	293,099 76,578	281,666 60,371
Goods	u ouici	•••	ig rec	crives	•••	•••	•••	£	786,057	616,426	631,162
Live Stock	•••	•••	•••	•••	•••	•••	•••	£	56,962	64,619	72,360
Other Receipts	•••	•••	•••	•••	•••	•••	•••	£	34,425	31,453	31,053
Тота	L RECE	IPTS	•••	•••	•••	•••	•••	£	1,236,616	1,085,175	1,076,612
WORKING EXPENSES	:										
Maintenance of W	'ay, Wo	rks, and	l Buil	dings	•••	•••	•••	£	185,292	166,691	139,297
Locomotive Powe	r	•••	•••	•••	•••	•••	•••	£	292,271	278,839	265,343
Horse Power Carriage and Wag	Dar	!	.1 15		•••	•••	•••	£	1,642 68,654	1,372	1,328
Traffic Expenses	gon ner				•••	•••	•••	£	164,589	64,733 161,254	51,874 150,410
General Charges	•••	•••	•••	•••	•••	•••	•••	£	15,029	15,234	14,596
Compensation	•••	•••	•••	•••	•••	•••	•••	£	1,562	1,391	1,663
Tota	L EXPE	NDITUI	RE	•••	•••	•••	•••	£	729,039	689,517	624,511
NET	EARNIN	GS	•••	•••	•••	•••	•••	£	507,577	895,658	452,101
Receipts per Train Mi	ما								5s. 7.56d.	5s. 2.07d.	5s. 8.53d.
Average	Mile on	en	•••	•••	•••	•••	***	æ	712	625	620
Working Expenses per	r Train	Mile			•••				3s. 3.83d.	3r. 3.44d.	3s. 3.75d.
n n n	Avera	ge Mile			••	•••	•••	£	420	397	360
ROLLING STOCK :											
Engines and Moto	rs	•••	***	•••	•••	•••	•••	No.	345	345	346
Coaching Vehicle	3		•••	•••	•••	•••	•••	No.	411	431	435
Goods and Live S Departmental Wa			and C	ranes		•••	•••	No. No.	6,128 261	6,122 269	6,021 273
TOTAL COST OF CON			-			•••	•••	£	13,156,291	13,275,037	13,400,796
											' '
Cost of Construction a	ınd Equ	ıpment	per M	tile op	en at e	end of	year	£	7,577	7,646	7,718

Note.—The figures refer only to the State railways in South Australia proper. For particulars of the State railways in the Northern Territory, see Table No. 9, p. 211.

There are no private railways in South Australia.

No. 31.—Number of Lots, and Average Price of Land Sold for Cash, or of which the Credit Purchase was completed, and Total Amount Realised therefrom, in each of the Years 1901, 1902, and 1903.

								LAND	Sold.	Average Price	Amount
			_					No. of Lots.	Extent.	per Acre.	Realised.
			•	-					1:	001.	
By Auction :		•••	•••					No. 239	Acres.	£ s. d. S5 15 3	r J
Suburban Country	•••	•••		•••	•••	•••	•••	_		=	
Sales at Fixed Price	•••		,			•••		121	11,043	106	71,725
Credit Sales-Purchas	e com	pleted		•••		•••	•••	155	57,460	101	
Sales of Portions of S	ections	under	Claus	o 25, A	ct 15 o	£ 1872	•••	9	208	136]
Totai,	•••	•••		•••	•••	••		527	68,774		74,725
									19	002.	
By Auction:								No.	Acres.	£ s. d.	£
Town Suburban	•••	•••	•••	•••	•••	•••	•••	107		15 11 1]
Country	•••	•••	•••	•••	•••	***	***	-		- !	
Sales at Fixed Price	•••	•••	•••	•••	•••	•••	•••	116	18,355	0 19 10	124,469
Credit Sales-Purchas	e com	pleted	•••	•••	•••	•••	•••	267	101,393	1 0 10	
Sales of Portions of S	ection	s under	Claus	e 25. <i>1</i>	et 18 c	f 1872	•••	y	211	101	J
Total		•••		•••	•••	•••	•••	499	119,988	,	124,169
									19	03.	
By Auction :		•••					•••	No. 93	Acres. 26	£ s. d. 13 8 10	, £
Suburban Country	***	•••	•••	***		•••	•••	2 ,	16	1 7 6	
Sales at Fixed Price	•••	•••	•••	•••		•••		181	30,470	0 15 5	110,426
Credit Sales-Purchas	a com	pleted	•••		•••	•••	•••	293	114,431	101	1
Sales of Portions of Se	ctions	under	Clause	25, A	et 18 o	£ 1872	•••	_	-		1
Total		•••			•••	•••	••	572	144,943	_	140,426

No. 32.—EXTENT of CROWN LANDS ALIENATED and LEASED, and of LAND remaining UNOCCUPIED on 31st December, 1901, 1902, and 1903.

	YEA	its.	EXTENT ALIENATED (WHOLLY OR CONDITIONALLY).	EXTENT HELD UNDER LEASE,	Extent Unoccupied,
1	1901	•••	Acres. 8,058,697	Acres. 85,577,155	Acres. 149,578,748
South Australia (except Northern Territory)	1902	•••	8,106,436	89,252,601	145,885,760
l	1903	•••	8,143,987	90,330,012	144,770,771
ſ	1901	•••	473,278	112,654,288	221,989,234
Northern Territory	1902		473,278	113,865,968	220,777,554
	1903	•••	473,278	104,638,788	230,004,734
ſ	1901	•••	8,562,175	198,231,443	371,567,982
TOTAL	1902	••	8,579,714	203,118,572	366,663,314
	1903	•••	8,617,265	191,968,83)	374,775,503

215

No. 33.—Amount received at the Treasury for the Sale and Occupation of the Crown Lands in each of the Years ended 30th June, 1901, 1902, and 1903.

						AMOUNT.	-
Sources of Receipts	s.				1901.	1902,	1903.
•					Yen	rs ended 30th Jui	ie.
Purchase Money and Interest, &c. :		-			£	£	£
Land Sales Ronts, &c. :	• •	••	•••	•••	40,875	41,130	36,723
Gold Leases, &c., and Licenses					1,508	1,161	1,591
Grazing and Cultivation Leases	***		•••	•••	1,720	776	811
Homestead Leases	•••	•••	•••	•••	4,091	3,112	3,550
Mineral Leases and Licenses	•••	***	•••	•••	1,284	1,566	1,514
Pastoral and Annual Leases, &c	•••	•••	***	•••	26,758	27,946	25,142
Closer Settlement Act—Perpetual Leases	•••	•••	***	***	2,176	7,115	7,274
Other Perpetual Leases		•••	•••		20,838	21,197	21,101
Right of Purchase Leases	•••	•••	***	•••	24,913	21,785	23,532
Lands granted as Educational Endowmen	t.e	•••	•••	•••	6,236	4,898	6,532
Woods and Forests	•••	•••	•••	•••	3,250	3,138	4,625
Miscellaneous	•••	•••	***	•••	18,339	13,996	13,530
TOTAL	•••		•••		151,888	148,420	148,958

No. 34.—Area of Orown Lands Leased for Depasturing Purposes, and Number of Depasturing Certificates, at the end of each of the Years 1901, 1902, and 1903.

		EASED FOR FURING.	DEPAST	uning Centie Issued. (a)	TCATES		
Years.	Number	Extent	Number	Cattle.			
	of Linkes.	Lénsed.	Certificates	Large,	Small.		
		Sq. Miles.		No.	No.		
1901	536	107,681	242	4,668	47,268		
1902	533	113,139	1921	6,892	144,485		
1903	510	114,638	179	2,982	49,703		

(a) Exclusive of Depasturing Certificates is ened by District Councils.

No. 35.—Extent of Land under the Principal Grops and Fallow in each of the Years ended 31st March, 1902, 1903, and 1904.

	:								EXTENT UNDER CROP.				
	NAT	ork o	r Pris	CIP.	a. Cho	rs.		_	1902.	1903,	1904.		
1									Years ended 31st March,				
For Grain :								1	Acres.	Acres.	Acres,		
Wheat	•••	•••	•••	•••	•••	•••	•••	•••	1,743,152	1,746,842	1,711,174		
Barley	•••	•••	•••	•••	•••	•••	•••	*** !	15,517	21,493	28,697		
Oats	•••	•••	•••	•••	•••	•••	•••	•••	34,660	50,296	57,558		
Peas For Green F	oraga	•	•••	•••	•••	•••	•••	••• •	4,938	5,452	6,461		
Lucerne	•••	•••	•••	•••	•••		•••	[11,523	12,811	16,970		
Other kin	ds, and	Sown	Grasse	8	•••	•••	•••	1	11,523 25,682	25,732	26,389		
Hay		•••	•••	•••	•••	•••	•••		369,796	325,789	370,152		
Potatoes .	•••	•••	•••	•••	•••	***	**		6,218	7,763	8,616		
Vineyards	•••	•••	•••	•••	•••	•••	•••		20,860	21,692	22,617		
Orchards	•••	***	•••		•••	•••	•••		16,315	17,376	18,725		
Fallow Land	đ	•••	•••	•••	•••	•••	•••	••• '	862,738	888,916	1,010,141		
													
	TOTAL.	ExTE	XT 17X	DER	CULTI	VATION		1	3,122,800	3,137,175	3,291,083		

Note,-Exclusive of the Northern Territory, for which there are no returns.

No. 36.—Gross Produce and Average Yield per Acre of the Principal Crops in each of the Years ended 31st March, 1902, 1903, and 1904.

					G	ross Produc	Е,	Average Yield per Acre.			
NATURE O	r Pi	RINCIPAL	Croi	·s.	1902.	1903.	1901,	1902.	1903.	1904.	
					Years ended 31st March,			Years ended 31st March.			
					Bushels.	Bushels.	Bushels,	Bushels.	Bushels,	Bushels.	
Wheat	•			•••	8,012,762	6,354,912	13,209,465	4.60	3.61	7.72	
Barley	•		•••	•••	243,362	317,155	187,920	15.68	14.76	17.00	
Onts				•••	469,254	620,823	902,936	13.24	12:31	15.69	
Lang					97,577	89,651	121,580	19.76	16.11	; 18.80	
					Tone.	Tons.	Tons.	Tons.	Tons.	Tons.	
Potatoes			•••		15,059	28,312	31,115	2.11	3.65	3.65	
Hay	•		***	***	316,167	208,825	179,723	0.91	0.95	1:30	
Wattle Bark	•		•••	•••	8,566	9,212	8,170		_	· —	
					Gallons.	Gallons.	Gallons.			1	
Wine made makers).	(by	growers	and	wine-	2,431,563	2,573,424	2,581,195	-		-	
					Cwee.	Cwts.	Cwts.			i	
Grapes sold			••	***	252,160	235,918	260,511			,	
Raisins made			•••	***	7,310	11,562	13,063	-		_	
Currents dried			•••	•••	3,113	1,886	10,106		-		

Volc.-Exclusive of the Northern Territory, for which there are no returns.

No. 37.—NUMBER of each KIND of LIVE STOCK in each of the Years ended 31st March 1902, 1903, and 1904.

	:	NUMBER OF LIVE S	rock.
Description of Stock.	1902,	1903,	1901.
		Years ended 31st Ma	rch.
Horses	165,303	; 161,625	176,615
Horned Cattle (a)	225,256	213,313	211,610
Sheep and Lambs	3,012,216	1,880,540	5,298,720
Pig*	88,886	82,777	88,216
Goats	8,869	8,754	11,650

Note.—Exclusive of the number of Live Stock in the Northern Territory, for which see Table No. 10, p. 211.

(a) Including 74,395 milch cows in 1901-2; 75,011 in 1902-3; and 83,346 in 1903-4.

No. 38.—Number and Amount of Mortgages on Land and of Preferable Liens on Wool Registered in the State, and Number and Amount of Mortgages Discharged, in each of the Years 1901, 1902, and 1903.

				Number.		Angunt,		
-			1901.	1902.	1903.	1901.	1902.	1903.
Mortgages on Land,					~ -			
Contracts Registered: In General Registry Office In Lands Titles Registration Office	•••		48 3,731	59 3,962	54 4,115	£ 29,631 1,517,627	£ 19,922 1,517,156	£ 38,973 2,001,906
Total	•••		3,779	4,021	4,169	1,517,258	1,537,078	2,040,881
Discharges Registered : In General Registry Office In Lands Titles Registration Office Total		 	51 8,022	65 3,031	69 3,515	280,077 1,199,911	71,733 934,384	64,135 1,497,903
10ац	•••	***	3,078	8,099	3,584	1,779,988	1,006,117	1,562,038
PREPERABLE LIERS ON WOOL	١.							-
Number of Liens Registered Number of Sheep ,, Amount of Liens ,,	 		360,175	330,506 —	71 152,176 —		- 81,012	<u> </u>

No. 39.—Number of Bills of Sale Registered, with Amount of Liabilities thereon, in each of the Years 1901, 1902, and 1903.

		2			Bills of Sali: Registered.	Amount of Liabilities thereon.		
; ;	1901	•••			No. 1,137	£ 170,171		
	1902 1903	***			1,570 1,571	186,178 172,029		

No. 40.—NUMBER of VARIOUS MANUFACTORIES and other ESTABLISHMENTS, with the NUMBER of WORKPEOPLE EMPLOYED therein, on the 31st March in each of the Years 1902, 1903, and 1901.

		4 114			W	orkpeople	Employ	ed.	
NATURE OF INDUSTRY,	Mint	er of Wo	rk⊲, «c.		Males.			Females.	•
	1901-2,	1902 3.	1907 4.	1901-2.	1902 3.	1903 1.	1901 - 2,	1902-3.	1903-4.
Manufacture of Agricultural Implements Aërated Waters and Cordials Blacksmiths' and Whoelwrights' Shops Bievele Making and Repairing Boot and Shoe Factories Breweries and Malting Brickyards Brickyards Butter and Cheese Factories and Creameries Cabinetmaking, Upholstery, and Furniture Works Clothing, Tailoring, and Dressmaking Establishments. Coachbuilding, Wagon, and Trolley Works Confectionery, Bread, and Biscuit Factories Distilleries Electrical Engineering and Lighting Works Foundries and Mechanical Engineering Works Foundries and Mechanical Engineering Works Foundries and Mechanical Engineering Works Galvanized fron Works, Ac. Gas Works Jam Making, Fruit Preserving, &c., Factories Meat Preserving, Bacon and Ham Curing Patent Slips and Boathuilding Yards Potteries Printing, Bookbinding, Stationery, &c., Works Saddlery and Harness Manufactories Salt Works Saw Mills Firewood Cutting Smelting Works Soap and Candle Works Tanneries Tobacco and Cigar Factories	31 36 49 52 78 23 77 67 78 25 109 9 4 60 111 78 12 8 5 40 26 27 19 12 12 12 15	10077 100 20 100	34 32 (a)98 10 22 38 55 63 307 125 10 52 41 125 16 49 16 6 49 16 6 (a) 3	No. 283 158 158 158 158 158 159 142 142 143 159 160 172 173 173 174 175 175 175 175 175 175 175 175 175 175	No. 20 56 6 7 7 7 7 7 7 7 7 7 7 7 7 7 7 7 7 7	X6.55 133 149 159 159 159 159 159 177 178 178 178 178 178 178 178	No. 1 5 1 1 1 1 1 1 1 1 1 1 1 1 1 1 1 1 1	No. 3 116 3 12,382 13 14 15 15 15 15 15 15 15	No. 1 3 406 1 2 2 769 1 1 1 1 1 1 1 1 1 1 1 1 1 1 1 1 1 1 1

⁽a) Including Machinists.
(c) Including Tinware Works.

No. 41.—NUMBER of GOLD and MINERAL CLAIMS and LEASES, and GOLDFIELDS LIGENCES granted, with the EXTENT of LAND CLAIMED and the AMOUNT of RENT payable for GOLD and MINERAL LEASES, in each of the Years 1901, 1902, and 1903.

Years		Mineral	L CLAIMS.	Gold	Minen	IAL LEASES.	Golt	Leases.	Goldpields Licences
YEA	KS	Number.	Extent Claimed.	CLAIMS.	Number.	Amount of Annual Rent.	Number.	Amount of Annual Rent,	(Miners' Rights) Granted,
			Acres.	No.	The second secon	£ s. d.		£ s. d.	No.
1901		680	26,700	171	34	63 0 0	64	62 17 0	2,294
1902		462	16,170	6	18	34 14 0	47	45 10 0	1,380
1903		344	12,000	4	25	38 0 0	27	26 3 0	1,740

Note .- For the quantity of gold and other minerals produced, see the next Table.

⁽b) Cabinetmaking, Upholstery, and Joinery Works.(d) Including Cigarette Pactories.

No. 42.—QUANTITY and VALUE of VARIOUS KINDS of MINERALS PRODUCED in each of the Years 1901, 1902, and 1903.

Van	YEARS. GOLD.			Silver					m		
IEA	RS.	GO	LD,	AND SILVER LEAD.	Me	etal.	O	re.	TIN.	Coz	Л.
		Oz.	Ŧ	£	Cwts.	£	Tons.	£	£	Tons.	£
1901		27,490	93,222	12,067	134,719	468,606	1,869	23,911	5,584	60	38
1902		28,198	95,079	19,760	136,937	388,162	2,579	42,550	6,078	! _ !	
1903		27,829	90,031	2,071	129,812	417.116	7,069	54,922	10,772	_	_
				<u> </u>				·			

No. 43.—AVERAGE MARKET PRICES of WHEAT per Imperial Bushel, and PRICES of FAT SHEEP and CATTLE per Head, in the ADELAIDE MARKETS, in each of the Years 1901, 1902, and 1903.

		Merino Fa	r Wethers,		FAT CATTLE	, PER HEAD.					
-	WHEAT, PER IMPERIAL BUSHEL.		HEAD.	Pri	ine.	Go	od.				
	DUSHEL.	Prime.	Good.	Bullocks.	Cows.	Bullocks.	Cows.				
				1901.							
January	s. d. 2 10		s. d. s. d. 11 0 to 14 0	£ s. £ s. 11 0 to 13 0	£ s. £ s. 7 0 to 10 0	£ s. £ s. 7 10 to 9 10	£ s. £ s. 3 10 to 5 10				
March	2 81	15 0 , 18 0	11 6 , 13 0	11 10 ,, 14 0	7 0 , 10 10	8 0 , 10 10	3 10 , 6 10				
Мау	2 10	15 6 , 19 0	11 6 ,, 14 0	13 0 ,, 14 10	7 10 ,, 10 0	9 0 , 12 0	3 10 , 7 0				
July	2 10	16 6 ,, 20 0	12 6 ,, 15 6	11 0 ,, 11 10	8 0 , 10 0	8 0 , 10 10	3 10 ,, 7 0				
September	2 101	18 0 ,, 21 0	13 0 ,, 17 0	10 0 ,, 13 0	7 10 ,, 9 10	7 10 , 9 10	30,610				
November	2 101	12 6 ,, 13 6	11 0 , 12 0	9 10 ,, 11 0	7 10 ,, 9 0	60,90	30,60				
				1902.							
January	s. d. 2 11		s. d. s. d. 10 6 t) 12 0	£ s. £ s. 12 10 to 15 0	£ s. £ s. 8 0 to 9 0	£ s. £ s: 9 0 to 11 0	£ x. £ s. 7 0 to 8 0				
March	3 5	13 6 , 17 0	11 6 , 13 6	14 0 ,, 16 0	8 0 ,, 10 0	10 0 ,, 12 10	60,710				
May	4 0	18 0 , 21 0	14 0 , 16 0	13 0 ,, 15 0	80,90	10 10 ,, 12 0	6 10 ,, 7 10				
July	4 1	21 0 ,, 25 0	16 0 , 19 0	13 0 ,, 16 0	10 10 ., 12 0	10 0 ., 12 0	70,80				
September	4 71	20 0 ,, 23 0	17 0 , 19 0	12 0 ., 15 0	10 0 , 11 10	10 0 ,, 11 10	8 10 , 9 10				
November	5 l	12 0 , 15 0	10 6 , 11 6	13 0 ,, 16 0	9 0 ,, 11 0	10 0 ,, 12 0	70,810				
				1903.							
January	s. d. 5 10	s. d. s. d. 14 6 to 17 0	s. d. s. d. 12 6 to 14 0	£ s. £ s. 11 0 to 14 0	£ s. £ s. 9 0 to 12 0	£ s. £ s. 9 0 to 11 10	£ s. £ s. 7 0°to 9 10				
March	5 10	15 0 ,, 18 0	13 0 ,, 15 0	12 0 ,, 14 0	10 10 ,, 12 0	10 0 ,, 11 10	8 0 , 9 10				
May	5 4	19 0 ,, 21 0	15 6 ,, 19 0	13 10 "16 0	10 0 ,, 12 0	10 0 ,, 12 10	8 0 ,, 10 10				
July	5 4	20 0 ,, 22 0	17 0 ,, 19 0	11 0 "14 0	9 0 ,, 11 0	9 10 ,, 11 0	7 0 , 9 0				
September	4 10	21 0 ,, 23 6	18 0 ,, 21 0	10 10 ,, 13 0	8 10 ,, 10 0	9 0 ,, 10 10	610 "80				
November	3 3	16 0 ,, 18 6	14 0 ,, 16 0	10 10 ,, 13 10	8 0 ,, 10 0	9 0 ,, 11 0	610 ., 80				

AUSTRALIA: -- SOUTH AUSTRALIA.

No. 44.—Average Rates of Wages in the State of South Australia for various Descriptions of Labour in each of the Years 1901, 1902, and 1903.

[From Part 3 (Production) of the Statistical Register of South Australia.]

	n							Aven	AGE R	ATES (of WAGI	s.	
	DESCRI	PTION C	F LABO	JR.		•	1	901.] 1	902.		1903	3.
Domestic, with	Board and l	Lodging	:				£	s. d.	£	s. d	. 4	3.	d.
General Ser	vants, Male				•••	per Annum	45	0 0	45	0. 0.	. 4	5 0	0
Cooks, Male	Fema			•••	•••	per Week	25 1	0 0 8 0		0 U 8 O		5 0 1 8	0
" Fem		•••			•••	per meen	ō ı		0	14 0		0 14	0
House and		ids		•••	•••	"		0 0		10 0		0 10	0
Laundresses	•••	•••	•••	•••	•••	"	0 1	2 .0	1 0	12 0		0 12	v
	uples, with	ı Board	and L	odging,	both	per Annum	50	0 0	50	0 0	 i š	0 0	,0
workers. Single Men,	with Boar	d and Lo	deine				40	0 0	40	0 0	: .	0 0	0
Harvest har	ids	:	··· ···			per Week	1		L 1	5 0		1 5	0
Milkmen, w Dairymaids		nd Lodg	ing	•••	•••	"	0 1	5 · 0 0 · 0		15 0 10 0		0 15 0 10	0
.Man and W	ife, dair ý w	ork, wit	h Board	and Loc	dging))))	ĭ			5 0	,	1 5	0
Cheesemake	rs (Good H	ands)	**	27		;;	0 1	5 0	1 0	15 0	1	0 15	0
Hotel:				-			l		!		1		
Barmen, wi	ț <u>h</u> Board ar	ıd Ļodgi	ing		•••	"	11			10 0		1 10	0
Barmaids "Boots" an	d Men Som	ante wi	th Board	and To	wioino	33	01			·15 0 15 0		0 15 U 15	0
Ostlers, wit				••••	 MR)))•	0 1		. 0	17 0	ļ	0 17	0
Stablehelps				dging	***	"		0 0		10 0	1	0 10	0
Sheep and Cattle	Stations.					i			1		1 -		
Shepherds,	Married, wi	th doub	le rations				35	0 0	35	0 0		5 0	0
,, i	Siñgle, with	rations,	if Hutke	eper is p	provide	d "	25	0 0	25	0.0		5 0	0
Hutkeepers	***	11	keeping		wn nu	.s ,,		0 0	30	0 0		0 0	o
Man and W	ife	**	•••	•••		-97 12	60	o o	60	0 0	6	Ŏ Ŏ	0
Men for Ger		"	•••	•••	•••	- "		0 0,	40	0. 0		0 0	0
Bush Carpe Men Cooks	nters	17	•••	•••	•••	"		0 0	65 45	0 0		5 0 5 0	0
Teamsters		"	•••	•••	•••	"	45	0 0	45	0 0	4	5 0	0
Bullock Dri		"	•••	•••	•••	"		0 0	52	0 0			0
Sheepdrover Stockmen	:s	"	•••		•••	"		0 0	70	0 0	1 6	0 0	0
Coltbreaker		17	•••		•••	"	70	0 0	70	υΟ	7	0 0	Ô
Water Draw	ers	11	•••	•••	•••	22	40	0 0	40	0 0		0 0	0
Well Sinker Wool Presse	s (Averag ers (with	rations	ngs, cor	tract	WOFK,	per Week	. 2	0 0	2	0 0		2 0	0
		e earnin	gs per 10		ing cos	t of rations					,		
		4 0111-111-17											
and cook'	s wages):						. 1	0 0	1	0 0		1 0	0
and cook' Nort	s wages):			•••	•••		1	0 0	1	0 0 18 6		1 0 0 18	0
and cook' North South	s wages) :	•••			•••		1	0 0					
and cook' North South	s wages): 1 1-East		 ng (count	 ry distr	 icts)	 per Day	. 0	5 6	0	18 6 5 6	ı	0 18	6
and cook' North South Trades, &c.: Bakers, wit ,, wit	s wages) : n n-East n Board and hout	 I Lodgin		,	 icts)	per Day	0	5 6 8 4	0 0	5 6 8 4	ı	0 18 0 5 0 8	6 6 4
and cook' Nort South Frades, &c.: Bakers, wit , wit Blacksmith	s wages): 1 1-East 1 Board and hoùt	 l Lodgin 		·	•••	"	0 0 0 1	5 6 8 4 0 0	0 0 0	18 6 5 6	ı	0 18	6
and cook' North South Trades, &c.: Bakers, wit ,, wit	s wages): 1 1-East h Board and hout s ers	 I Lodgin		•••	-	•	0 0 0 1 0 0	5 6 8 4 0 0 1 3 9 2	0 0 0 0 0 0	5 6 8 4 10 0 1 3 9 2	ı	0 18 0 5 0 8 0 10 0 1 0 9	6 4 0 3 2
and cook' Nortl Soutl Trades, &c.: Bakers, wit , wit Blacksmith Boiler-mak Bookbinder Bricklayers	s wages): 1 1-East h Board and hout s srs	 I Lodgin 				per Hour per Day	0 0 0 1 0	5 6 8 4 0 0 1 3 9 2 0 0	0 0 0 0 0 0 0 0 0 0 0 0 0 0 0 0 0 0 0 0	5 6 8 4 10 0 1 3 9 2 10 0	ı	0 18 0 5 0 8 0 10 0 1 0 9 0 10	6 4 0 3 2 0
and cook' Norti Soutl Frades, &c.: Bakers, wit Blacksmith Boiler-make Bookbinder Bricklayers Brickmaker	s wages): 1 1-East h Board and hout s s s	 I Lodgin 			 per 1	per Hour per Day ,000 bricks	0 0 0 1 0 0	5 6 8 4 0 0 1 3 9 2 0 0 0 6	0 0 0 0 0 0 0 0 0 0 0 0 0 0 0 0 0 0 0 0	5 6 8 4 10 0 1 3 9 2 10 0 10 6	i	0 18 0 5 0 8 0 10 0 1 0 9 0 10 0 10	6 4 0 3 2 0 6
and cook' Nortl Soutl Trades, &c.: Bakers, wit , wit Blacksmith Boiler-mak Bookbinder Bricklayers	s wages): 1 1-East n Board and hout s s s abourers	Lodgin				per Hour per Day	0 0 1 0 0 0 1 0 0 0 1 0 0 0 1 0 0 0 1 0 0 0 1 0 0 0 1 0 0 0 1 0 0 0 1 0 0 0 1 0 0 0 1 0 0 0 1 0 0 0 1 0 0 0 1 0 0 0 1 0 0 0 0 1 0 0 0 0 1 0 0 0 0 1 0	5 6 8 4 0 0 1 3 9 2 0 0 0 6 7 0 5 3	0 0 0 0 0 0 0 0 0 0 0 0 0 0 0 0 0 0 0 0	18 6 5 6 8 4 10 0 1 3 9 2 10 0 10 6 7 0 5 3	;	0 18 0 5 0 8 0 10 0 1 0 9 0 10 0 10 0 7 0 5	6 4 0 3 2 0 6 0 3
and cook' North South Frades, &c.: Bakers, wit Blacksmith Boiler-make Bookbinder Bricklayers Brickmaker Builders' Lt Butchers, w	s wages): n Board and hout s rrs s s ubourers ith Board a kers	Lodgin and Lodg	wing		per 1,	per Hour per Day ,000 bricks per Day	0 0 0 0 0 0 0 0 0 0 0 0 0 0 0 0 0 0 0 0	5 6 8 4 0 0 1 3 9 2 0 0 6 7 0 5 3 9 0	0 0 0 0 0 0 0 0 0 0 0 0 0 0 0 0 0 0 0 0	18 6 5 6 8 4 10 0 1 3 9 2 10 0 10 6 7 0 5 3 9: 0	!	0 18 0 5 0 8 0 10 0 1 0 9 0 10 0 7 0 5 0 9	6 4 0 3 2 0 6 0 3 0
and cook' North South Trades, &c.: Bakers, wit ", wit Blacksmith Boiler-make Bookbinder Bricklayers Brickmaker Builders' La Butchers, w Cabinet Ma Carpenters	s wages): 1. East 1. Board and hout 1. East 1. Board and hout 1. East	Lodgin	ing		per 1,	" per Hour per Day ooo bricks per Day " " " " "	0 0 1 0 1 0 0 1 0 0 0 0 0 0 0 0 0 0 0 0	5 6 8 4 0 0 0 1 3 9 2 0 0 0 6 7 5 3 9 9 0	0 0 0 0 0 0 0 0 0 0 0 0 0 0 0 0 0 0 0 0	5 6 8 4 10 0 1 3 9 2 10 0 10 6 7 0 5 3 9: 0 9 0	;	0 18 0 5 0 8 0 10 0 10 0 10 0 10 0 7 0 5 0 9 0 9	6 4 0 3 2 0 6 0 3 0 0
and cook' Norti Souti Frades, &c.: Bakers, wit Blacksmith Boiler-make Bookbinder Bricklayers Brickmaker Buiders' Lt Butchers, w Cabinet Ma Carpenters Carriage Bu	s wages): 1	Lodgin	ying		per 1,	per Hour per Day ,000 bricks per Day ,,	0 0 1 0 1 0 0 1 0 0 0 0 0 0 0 0 0 0 0 0	5 6 8 4 0 0 1 3 9 2 0 0 6 7 0 5 3 9 0	0 0 0 0 0 0 0 0 0 0 0 0 0 0 0 0 0 0 0 0	18 6 5 6 8 4 10 0 1 3 9 2 10 0 10 6 7 0 5 3 9: 0	:	0 18 0 5 0 8 0 10 0 1 0 9 0 10 0 7 0 5 0 9	6 4 0 3 2 0 6 0 3 0
and cook' North South Frades, &c.: Bakers, with "with Blacksmith Boiler-mak Bookbinder Bricklayers Bricklayers Bricklayers Gathers' La Butchers, w Cabinet Ma Carpenters Carriage Bt Cigar Make Coopers	s wages): 1-East 1 Board and hout 1 S S S 1 S S 1	Lodgin	ying	arnings	per 1,	" per Hour per Day ooo bricks per Day " " " " "	0 0 0 1 0 0 0 0 0 0 0 0 0 0 0 0 0 0 0 0	5 6 4 0 0 1 3 2 0 0 0 6 7 0 0 5 3 9 9 0 0 8 8 0 9 0	0 0 0 0 0 0 0 0 0 0 0 0 0 0 0 0 0 0 0 0	5 6 8 4 10 0 0 1 3 9 2 10 0 0 10 6 7 0 3 9 9 0 9 8 6 8 0 9 0	1	0 18 0 5 0 8 0 10 0 10 0 10 0 10 0 7 0 5 0 9 0 8 0 8 0 9 0 9 0 9 0 9 0 9 0 9 0 9 0 9	6 4 0 3 2 0 6 0 3 0 0 0 0 0
and cook' Norti Souti Frades, &c.: Bakers, wit Blacksmith Boiler-make Bookbinder Bricklayers Brickmaker Buiders' Lt Butchers, w Cabinet Ma Carpenters Carriage Bu Cigar Make Coopers Curriers	s wages): 1-East h Board and hout sers sers subourers with Board skers uilders rs (piece w	Lodgin Lodgin Lodgin Lodgin Lodgin Lodgin Lodgin Lodgin	ging	arnings	per 1,	ner Hour per Day 000 bricks per Day """"""""""""""""""""""""""""""""""""	0 0 0 0 0 0 0 0 0 0 0 0 0 0 0 0 0 0 0 0	5 6 8 4 0 0 1 3 2 0 0 0 6 0 7 7 5 9 9 0 6 8 8 9 0 9 8 6 0 9 9 8 6 0 9 9 8 6 0 9 9 8 6 0 9 8 6 0 9 8 6 0 9 9 8 6 0 9 8 6 0 9 9 8 6 0 9 9 8 6 0 9 9 8 6 0 9 9 8 6 0 9 9 8 6 0 9 9 8 6 0 9 9 8 6 0 9 9 8 6 0 9 9 8 6 0 9 9 8 6 0 9 9 8 6 0 9 9 8 6 0 9 9 8 6 0 9 9 8 6 0 9 9 9 8 6 0 9 9 9 9 9 9 9 9 9 9 9 9 9 9 9 9 9 9	0 0 0 0 0 0 0 0 0 0 0 0 0 0 0 0 0 0 0 0	5 6 8 4 10 0 11 3 2 10 0 6 7 0 3 9 0 0 8 6 8 9 0 8 6		0 18 0 5 0 8 0 10 0 10 0 10 0 10 0 7 0 5 0 9 0 8 0 8 0 8 0 8 0 8 0 9 0 8 0 8 0 9 0 9 0 9 0 9 0 9 0 9 0 9 0 9	6 6 4 0 3 2 0 6 0 3 0 0 6 0 0 6
and cook' Norti Soutl Frades, &c.: Bakers, wit Blacksmith Boiler-make Bookbinder Bricklayers Brickmaker Builders' Lt Butchers, w Cabinet Ma Carpenters Carriage Bu Cigar Make Coopers Curriers Day Labour	s wages): 1-East h Board and hout sers s s bourcers with Board a ckers rs (piece w rs (piece w ers	Lodgin	ging	arnings	per 1,	per Hour per Day 000 bricks per Day	0 0 1 0 0 0 0 0 0 0 0 0 0 0 0 0 0 0 0 0	5 6 4 0 0 1 3 2 0 0 0 6 7 0 0 5 3 9 9 0 0 8 8 0 9 0	0 0 0 0 0 0 0 0 0 0 0 0 0 0 0 0 0 0 0 0	5 6 8 4 10 0 0 1 3 9 2 10 0 0 10 6 7 0 3 9 9 0 9 8 6 8 0 9 0		0 18 0 5 0 8 0 10 0 10 0 10 0 10 0 7 0 5 0 9 0 8 0 8 0 9 0 9 0 9 0 9 0 9 0 9 0 9 0 9	6 4 0 3 2 0 6 0 3 0 0 0 0 0
and cook' Norti Souti Frades, &c.: Bakers, wit Blacksmith Boiler-make Bookbinder Bricklayers Brickmaker Builders' Lt Butchers, w Cabinet Ma Carpenters Carriage Bt Cigar Make Coopers Curriers Day Labout French Pol Galvanized	s wages): 1-East h Board and hout sers sers subourers with Board a kers suilders sures crs (piece w sures	Lodgin Lodgin Lodgin Lodgin Lodgin Lodgin Lodgin Lodgin Lodgin Lodgin Lodgin	ging	arnings	per 1,	ner Hour per Day 000 bricks per Day """"""""""""""""""""""""""""""""""""	0 0 1 0 0 0 0 0 0 0 0 0 0 0 0 0 0 0 0 0	5 6 4 0 1 3 2 0 0 6 0 7 5 5 3 0 9 9 6 6 0 9 8 8 9 0 0 8 8 9 0 0 8 9 8 0 0 9 8 0 0 9 8 0 0 9 8 0 0 9 8 0 0 9 8 0 0 9 8 0 0 9 8 0 0 9 8 0 0 9 8 0 0 0 9 8 0 0 0 9 8 0 0 0 9 8 0 0 0 0		18 6 5 6 4 10 0 1 3 9 2 10 0 6 10 7 0 5 3 9 9 0 6 8 6 0 9 8 6 9 0 8 0		0 18 0 5 0 8 0 10 0 9 0 10 0 10 0 10 0 10 0 7 0 9 0 9 0 8 0 8 0 9 0 9 0 9 0 9 0 9 0 9 0 9 0 9	6 4 0 3 2 0 6 0 0 0 0 0 0 0 0 0 0 0 0 0 0 0 0 0
and cook' North South Frades, &c.: Bakers, wit Blacksmith Boiler-make Bookbinder Bricklayers Brickmaker Builders' Lt Butchers, w Cabinet Ma Carpenters Carriage Bu Cigar Make Coopers Curriers Day Labout French Pol Galvanized Harness Ma	s wages): n-East n Board and hout sers subourers with Board a kers sers subourers su	Lodgin Lodgin Lodgin Lodgin Lodgin Lodgin Lodgin Lodgin Lodgin Lodgin Lodgin	ying	arnings	per 1,	per Hour per Day 000 bricks per Day """"""""""""""""""""""""""""""""""""	0 0 1 0 1 0 0 0 0 0 0 0 0 0 0 0 0 0 0 0	5 6 4 0 0 3 2 0 0 6 0 0 0 7 7 5 9 9 0 6 8 8 0 0 6 6 9 9 0 0 6 0 9 8 7 0 0 0 0 0 0 0 0 0 0 0 0 0 0 0 0 0 0		18 6 5 6 4 10 0 0 1 3 2 10 0 0 10 7 0 5 3 9 9 0 6 8 6 0 9 0 8 6 9 0 8 7 0		0 18 0 5 0 0 8 0 0 10 0 0 10 0 0 10 0 0 10 0 0 10 0 0 9 0 0 8 0 0 8 0 0 8 0 0 8 0 0 9 0 0 0 9 0 0 0 9 0 0 0 9 0 0 0 0 0 0 0 0 0 0 0 0 0 0 0 0 0 0 0	6 4 0 3 2 0 6 0 0 0 0 0 0 0 0 0 0 0 0 0 0 0 0 0
and cook' North South Frades, &c.: Bakers, wit Blacksmith Boiler-make Bricklayers Bricklayers Bricklayers Bricklayers Cabinet Ma Carpenters Carriage Br Cigar Make Coopers Curriers Day Labour French Pol Galvanized Harness Ma Iron Mould	s wages): 1-East 1-Board and hout 1-East 1	d Lodgin "" "" "" "" "" "" "" "" ""	ying	arnings	per 1,	ner Hour per Day ooo bricks per Day ner Day ner Day ner Day ner Day ner Day ner Day ner Day ner Day ner Day ner Day ner Day	0 0 0 0 0 0 0 0 0 0 0 0 0 0 0 0 0 0 0 0	5 6 4 0 1 3 2 0 0 6 0 7 5 5 3 0 9 9 6 6 0 9 8 8 9 0 0 8 8 9 0 0 8 9 8 0 0 9 8 0 0 9 8 0 0 9 8 0 0 9 8 0 0 9 8 0 0 9 8 0 0 9 8 0 0 9 8 0 0 9 8 0 0 0 9 8 0 0 0 9 8 0 0 0 9 8 0 0 0 0		18 6 5 6 8 4 10 0 0 1 3 9 2 10 0 6 7 5 3 9: 0 9 8 6 6 9 9 8 6 9 9 0 8 7 0 9 8 6		0 18 0 5 8 0 0 8 0 0 10 0 0 10 0 0 10 0 0 10 0 0 10 0 0 9 0 0 9 0 0 8 0 0 9 0 0 0 9 0 0 9 0 0 9 0 0 9 0 0 9 0 0 9 0 0 9 0 0 9 0 0 9 0 0 9 0 0 9 0 0 9 0 0 9 0 0 9 0 0 9 0 0 9 0 0 9 0 0 9 0 0 0 9 0 0 0 9 0 0 0 9 0 0 0 9 0 0 0 9 0 0 0 9 0 0 0 0 0 0 0 0 0 0 0 0 0 0 0 0 0 0 0	6 4 0 3 2 0 6 0 0 0 0 0 0 0 0 0 0 0 0 0 0 0 0 0
and cook' North South Frades, &c.: Bakers, with Blacksmith Boiler-mak Bricklayers Bricklayers Bricklayers Bricklayers Cabinet Ma Carpenters Carriage Bt Cigar Make Coopers Curriers Day Labout French Pol Galvanized Harness Ma Iron Mould Machinists Masons	s wages): 1-East 1 Board and hout 1 S S S 1 S S	d Lodgin "" "" "" "" "" "" "" "" ""	ying	earnings	per 1,	per Hour per Day 000 bricks per Day """"""""""""""""""""""""""""""""""""	0 0 1 0 0 0 0 0 0 0 0 0 0 0 0 0 0 0 0 0	5 5 4 0 3 2 0 6 0 0 0 0 0 0 0 0 0 0 0 0 0 0 0 0 0		18 6 6 8 4 10 0 0 1 1 3 3 9: 0 0 0 8 6 6 0 0 0 8 0 0 8 6 6 6 0 0 0 8 6 6 6 10 0 0 0 0 0 0 0 0 0 0 0 0 0 0 0		0 18 0 5 8 0 0 8 8 0 0 10 0 0 10 0 0 10 0 0 10 0 0 9 0 0 0 9 0 0 0 9 0 0 0 9 0 0 0 0 9 0 0 0 0 0 0 0 0 0 0 0 0 0 0 0 0 0 0 0	6 6 4 0 3 2 0 6 0 3 0 0 6 0 0 0 0 0 0 0 0 0 0 0 0 0
and cook' North South Frades, &c.: Bakers, wit Blacksmith Boiler-make Bookbinder Bricklayers Brickmaker Buiders' La Butchers, w Cabinet Ma Carpenters Carriage Bu Cigar Make Coopers Curriers Day Labout French Pol Galvanized Harness Ma Iron Mould Machinists Masons Millers	s wages): 1-East 1-E	and Lodgin	average e	arnings	per 1,	per Hour per Day 000 bricks per Day """"""""""""""""""""""""""""""""""""	0 0 1 0 0 0 0 0 0 0 0 0 0 0 0 0 0 0 0 0	5 5 4 0 3 2 0 6 0 0 0 0 6 0 0 0 0 6 0 0 0 0 0 0 0		18 6 6 8 4 10 0 0 10 10 6 8 10 0 0 0 10 6 8 8 0 0 0 0 8 6 6 0 0 0 0 8 6 6 0 0 0 0		0 18 0 5 0 8 0 10 0 10 0 10 0 10 0 10 0 0 10 0 7 0 0 5 0 0 8 0 0 9 0 0 8 0 0 9 0 0 8 0 0 9 0 0 9 0 0 9 0 0 0 9 0 0 0 9 0 0 0 9 0 0 0 0 0 0 0 0 0 0 0 0 0 0 0 0 0 0 0	6 6 4 0 3 2 0 6 0 3 0 0 6 0 0 0 0 0 0 0 0 0 0 0 0 0
and cook' North South Frades, &c.: Bakers, wit Blacksmith Boiler-make Bookbinder Bricklayers Brickmaker Builders' Lt Butchers, w Cabinet Ma Carpenters Carriage Bt Cigar Make Coopers Day Labout French Pol Galvanized Harness Me Iron Mould Machinists Masons Millers Milners	s wages): 1-East 1-Board and hout sers sers subourers with Board a kers suilders surs sishers suilders suishers surs sis	d Lodgin "	average c	arnings	per 1,	per Hour per Day 000 bricks per Day """"""""""""""""""""""""""""""""""""	0 0 0 0 0 0 0 0 0 0 0 0 0 0 0 0 0 0 0 0	5 5 4 0 3 2 0 6 0 0 0 0 0 0 0 0 0 0 0 0 0 0 0 0 0		18 6 6 8 4 10 0 0 1 1 3 3 9: 0 0 0 8 6 6 0 0 0 8 0 0 8 6 6 6 0 0 0 8 6 6 6 10 0 0 0 0 0 0 0 0 0 0 0 0 0 0 0		0 18 0 5 8 0 0 8 8 0 0 10 0 0 10 0 0 10 0 0 10 0 0 9 0 0 0 9 0 0 0 9 0 0 0 9 0 0 0 0 9 0 0 0 0 0 0 0 0 0 0 0 0 0 0 0 0 0 0 0	6 6 4 0 3 2 0 6 0 3 0 0 6 0 0 0 0 0 0 0 0 0 0 0 0 0
and cook' North South Frades, &c.: Bakers, wit Blacksmith Boiler-make Bookbinder Bricklayers Bricknaker Buiders' La Butchers, w Cabinet Ma Carpenters Carriage Bu Cigar Make Coopers Day Labout French Pol Galvanized Harness Ma Iron Mould Machinists Masons Millers Miners Painters an Plasterers	s wages): 1-East 1 Board and hout 1 S S S S S S S S S S S S S S S S S S	and Lodgin	average e	earnings	per 1,	per Hour per Day 000 bricks per Day """"""""""""""""""""""""""""""""""""	0 0 0 0 0 0 0 0 0 0 0 0 0 0 0 0 0 0 0 0	5 \$ 0 1 9 2 0 6 0 0 0 6 0 0 0 0 6 6 0 0 0 0 0 0 0		18 6 5 6 8 4 4 1 1 1 3 9 2 2 1 1 1 0 6 6 7 7 0 0 9 9 0 0 6 6 0 0 9 0 0 8 8 6 6 6 0 9 0 0 8 8 6 6 1 0 9 0 0 8 8 9 0 0 8 8 9 0 8 8 6 8 8 8 8 8 8 8 8 8 8 8 8 8 8 8 8		0 18 0 5 8 0 0 10 0 0 0 10 0 0 0 10 0 0 0 10 0 0 0 10 0 0 0 10 0 0 0 10 0 0 0 10 0 0 0 10 0 0 0 10 0 0 0 10 0 0 0 0 10 0 0 0 0 0 0 0 0 0 0 0 0 0 0 0 0 0 0 0	6 6 4 0 3 2 0 6 0 3 0 0 6 0 0 0 0 0 0 0 0 0 0 0 0 0
and cook' North South Frades, &c.: Bakers, wit Blacksmith Boiler-make Bookbinder Bricklayers Bricknaker Builders' Lt Butchers, w Cabinet Ma Carpenters Carriage Bt Cigar Make Coopers Day Labout French Pol Galvanized Harness Me Iron Mould Machinists Masons Millers Millers Painters an Plasterers Saddlers	s wages): 1-East h Board and hout s d d Glaziers d Glaziers s s s s s s s s d Glaziers s s s s s s s s s s s s s s s s d Glaziers s	and Lodgin	average e	arnings	per 1,	per Hour per Day 000 bricks per Day """"""""""""""""""""""""""""""""""""		5801900075599889000066000000000000000000000000000		18 6 5 6 6 8 4 4 10 1 3 3 9 2 2 11 10 6 6 7 7 0 0 3 9 9 0 0 8 8 6 6 9 0 0 8 8 6 8 6 9 0 0 8 8 6 8 6 9 0 0 8 8 6 8 6 9 0 0 8 8 6 8 9 0 0 8 8 6 8 9 0 0 8 8 8 6 8 9 0 0 8 8 8 6 8 9 0 0 8 8 8 6 8 9 0 0 8 8 8 8 9 0 0 8 8 8 8 9 0 0 8 8 8 8		0 18 0 5 8 0 0 10 0 0 0 0 0 0 0 0 0 0 0 0 0 0 0 0 0 0 0	6 6 4 0 3 2 0 6 0 3 0 0 6 0 0 0 0 0 6 0 0 0 0 0 0
and cook' North South Trades, &c.: Bakers, with Blacksmith Boiler-make Bricklayers Bricklayers Bricklayers Bricklayers Cabinet Ma Carpenters Carriage Br Cigar Make Coopers Curriers Day Labour French Pol Galvanized Harness M Iron Mould Machinists Masons Millers Miners Painters an Plasterers Sawyers	s wages): 1-East 1 Board and hout 3 SSSSSSSSSSSSSSSSSSSSSSSSSSSSSSSSSSS	and Lodgin and Lodgin and Lodgin corkers), corkers)	average c	earnings	per 1,	per Hour per Day ooo bricks per Day "" "" "" "" "" "" "" "" "" "" "" "" "		5 \$ 0 1 9 2 0 6 0 0 6 0 0 0 0 0 6 6 0 0 0 0 0 0 0		18 6 5 6 6 8 4 4 1 1 3 3 9 2 2 1 1 1 0 6 6 7 0 3 9 9 0 0 6 8 8 0 0 0 0 8 7 0 0 0 6 8 0 0 8 0 0 8 0 0 8 0 0 8 0 0 8 0 0 8 0 0 8 0 0 0 8 0 0 8 0 0 8 0 0 8 0 0 8 0 0 8 0 0 8 0 0 8 0 0 8 0 0 8 0 0 0 8 0 0 0 8 0 0 0 8 0 0 0 8 0 0 0 0 8 0 0 0 0 8 0		0 18 0 5 8 0 0 10 0 0 0 10 0 0 0 10 0 0 0 10 0 0 0 10 0 0 0 10 0 0 0 10 0 0 0 10 0 0 0 10 0 0 0 10 0 0 0 10 0 0 0 0 10 0 0 0 0 0 0 0 0 0 0 0 0 0 0 0 0 0 0 0	6 6 4 0 3 2 0 6 0 3 0 0 6 0 0 0 0 0 0 0 0 0 0 0 0 0
and cook' North South Trades, &c.: Bakers, wit Blacksmith Boiler-make Bookbinder Bricklayers Bricknaker Builders' Lt Butchers, w Cabinet Ma Carpenters Carriage Bt Cigar Make Coopers Day Labout French Pol Galvanized Harness Me Iron Mould Machinists Masons Millers Millers Painters an Plasterers Saddlers	s wages): 1-East 1 Board and hout 1 S S S S S S S S S S S S S S S S S S	and Lodgin	average e	arnings	per 1,	per Hour per Day ooo bricks per Day "" "" "" "" "" "" "" "" "" "" "" "" "		5 \$ 0 1 9 2 0 6 0 3 0 0 6 6 0 0 0 0 0 6 6 0 0 0 0 0		18 6 5 4 4 10 0 11 3 3 9: 0 0 0 10 6 6 0 0 0 0 0 0 7 7 0 9 8 6 6 0 0 0 0 0 0 0 0 0 0 0 0 0 0 0 0 0		0 18 0 5 8 0 0 10 0 0 10 0 0 10 0 0 10 0 0 10 0 0 10 0 0 10 0 0 0 10 0 0 0 10 0 0 0 0 9 0 0 0 8 8 8 8 8 8 8 8 8 8 8 8 8 8 8 8 8	6 6 4 0 3 2 0 6 0 3 0 0 6 0 0 0 0 0 0 0 0 0 0 0 0 0
and cook' North North South Trades, &c.: Bakers, wit Blacksmith Boiler-make Bookbinder Bricklayers Brickmaker Builders' La Butchers, w Cabinet Ma Carpenters Carriage Br Cigar Make Coopers Curriers Day Labour French Pol Galvanized Harness M Iron Mould Machinists Masons Millers Miners Painters an Plasterers Sawyers Shoemakers Tallors Tanners	s wages): 1-East 1-B	and Lodgin	average e	arnings	pcr 1,	per Hour per Day 000 bricks per Day """"""""""""""""""""""""""""""""""""		5 \$ 0 1 9 0 0 0 0 0 0 0 0 0 0 0 0 0 0 0 0 0		18 6 6 5 8 4 4 10 0 0 11 3 3 9 10 0 0 10 6 8 0 0 0 8 8 6 0 0 0 0 8 8 6 0 0 0 0		0 18 5 5 8 8 0 0 0 1 1 0 0 0 0 0 0 0 0 0 0 0 0 0	6 6 4 0 3 2 0 6 0 3 0 0 6 0 0 0 0 0 0 0 0 0 0 0 0 0
and cook' North South Trades, &c.: Bakers, with Bakers, with Baleksmith Boiler-mak Bookbinder Bricklayers Bricklayers Bricklayers Bricklayers Buiders' La Butchers, w Cabinet Ma Carpenters Carriage Bt Cigar Make Coopers Curriers Day Labout French Pol Galvanized Harness M Iron Mould Machinists Masons Millers Millers Painters an Plasterers Saddlers Sawyers Shoemakers Tailors	s wages): 1-East h Board and hout s	and Lodgin "" "" "" "" "" "" "" "" ""	average e	arnings	per I,	per Hour per Day ooo bricks per Day "" "" "" "" "" "" "" "" "" "" "" "" "		5 \$ 0 1 9 2 0 6 0 3 0 0 6 6 0 0 0 0 0 6 6 0 0 0 0 0		18 6 5 4 4 10 0 11 3 3 9: 0 0 0 10 6 6 0 0 0 0 0 0 7 7 0 9 8 6 6 0 0 0 0 0 0 0 0 0 0 0 0 0 0 0 0 0		0 18 0 5 8 0 0 10 0 0 10 0 0 10 0 0 10 0 0 10 0 0 10 0 0 10 0 0 0 10 0 0 0 10 0 0 0 0 9 0 0 0 8 8 8 8 8 8 8 8 8 8 8 8 8 8 8 8 8	6 6 4 0 3 2 0 6 0 3 0 0 6 0 0 0 0 0 0 0 0 0 0 0 0 0

21405-1

No. 45.—METEOROLOGICAL OBSERVATIONS taken at the Adelaide Observatory (140 feet above sea-level) in each of the Years 1902 and 1903.

						Tempera	TURE OF TH	E AIR IN THI	SHADE.	DE. RAINFALL.				
	M	ONTHS	,			19	02.	19	03.	KAIN	FALL,			
					-	Absolute Maximum.	Absolute Minimum.	Absolute Maximum.	Absolute Minimum.	1902.	1903.			
January				•••	•••	Deg. Fah. 109	Deg. Fah.	Deg. Fah. 102	Deg. Fah. 51	Inches. 0.28	Inches. 0.87			
February	•••	•••	•••	•••	•••	111	51	105	49	0.35	1.00			
March		···	•••	•••	•••	97	46	97	46	0.99	2.20			
April	•••	•••	•••	•••	•••	92	45	92	45	0.37	2.78			
Мау	·i•	•••	•••	•••	•••	83	43	76	38	1.07	1.70			
June	•••	•••	•••	•••	•••	69	36	64	3 8	3.88	3.87			
July	•••		•••	•••	•••	70	36	65	32	1.41	3.47			
August	•••	•••	•••	•••		70	39	70	37	1.13	2:34			
September	•••	•••		•••		86	38	81	40	1.64	2.85			
October	•••	•••	•••	•••	•••	95	42	94	41	1.77	0.66			
November	•••	•••		•••	•••	101	47	96	46	0.26	2.57			
December		•••	•••	•••		99	48	99	46	2.57	1.16			
For	THE	YEAR		•••	··•	111	36	105	32	16.02	25.47			

Note-For Rainfall Observations taken at Port Darwin (Northern Territory), see Table No. 11, p. 212.



AUSTRALIA: -- SOUTH AUSTRALIA: -- NORTHERN TERRITORY.

No. 1.—Area, and Population of each Sex according to the Census taken in each of the Years 1891 and 1901, and as estimated on 31st December, 1903.

Area.	Years.)	Population. (a	·)
Abba.	I LAKS.	Males.	Females.	TOTAL.
Square Miles. 523,620	1891 (Census) 1901 (,,) 1903 (Estimated)	17,409 16,027 3,569	8,144 11,304 563	25,553 27,331 (b) 4,132

 ⁽a) Including aborigines numbering 23,235, according to the Census of 1901. The population on board vessels in harbours is included with the particulars given for South Australia.
 (b) Excluding aborigines.

No. 2.—Number of Immigrants and Emigrants of each Sex at Port Darwin, Northern Territory, from and to various Countries in each of the Years 1901, 1902, and 1903.

7		·	I	MMIGRANT	S.		EMIGRANTS	•			
Countries.			Males.	Females.	TOTAL.	Males.	Females.	TOTAL.			
					19	001.					
Australian States (a)	•••		120	38	158	129	44	173			
Hong Kong	•••	•••	146	33	179	139	24	163			
Foreign Countries	•••		1	-	1	15	4	19			
TOTAL (a)	•••		267	71	338	283	72	355			
			1902.								
Australian States (a)	••••		142	45	187	288	68	356			
Hong Kong	•••		151	8	159	150	21	171			
Foreign Countries	•••		4	. 3	7	4	2	6			
TOTAL (a)	•••		297	• 56	353	442	91	533			
					19	03.					
United Kingdom	•••		2	_	2	1	_	1			
Australian States (a)	•••		185	86	271	435	75	510			
Other British Possessions	•••		131	3	134	154	11	165			
Foreign Countries	•••		10	1	11	15		15			
TOTAL (a)			328	90	418	605	86	691			

⁽a) Immigrants from, and Emigrants to, South Australia proper are included.

21405—1 . U.S

No. 3.—TOTAL GROSS AMOUNT of PUBLIC REVENUE and EXPENDITURE in each of the Years ended 30th June 1901, 1902, and 1903.

			_			1901. (a)	1902. (a)	1903. (a)	
٠,		٠		•		Yes	ine.		
						£	£	£	
	REVENUE	•••	•••	•••	••	62,642	48,872	47,473	
	EXPENDITU	RE (b)	•••		•••	156,303	167,320	152,590	

⁽a) The bilance only of the Commonwealth Revenue returned to the Northern Territory is brought to account in the Northern Territory Treasury Statement. See note (a) to the next Table.

(b) Exclusive of the payments of the Northern Territory towards the redemption of the Public Debt of the State of South Australia. For details, see the next Table.

No. 4.—Gross Amount of the various Branches of the Public Revenue and Expenditure during the Year ended 30th June 1903.

BRANCHES OF REVENUE.	GROSS AMOUNT.	Branches of Expenditure.	Gross Amount.
STATE REVENUE.	£	STATE EXPENDITURE.	£
Light Dues	897	Government Resident and Offico	2,849
Land and Income Tax	1,203	Marine	822
Stamp Duties	306	Law Officers	308
Licenses (except from Crown Lands)	405	Police	7,770
Crown Lands :	•	Gaol	1,515
Gold Leases, Miners' Rights, &c	3,095 7,087	Survey	763
Other Leases, Licenses, &c Other Leases, Licenses, &c	710	Goldfields and Mining	13,023
Goldfields and Mining: Fees for treatment of Gold Ores in	,	Education	419
Government Cyanide works	4,606	Botanic Garden	360
Fees of Court	529	Public Works	2,393
Hospital Patients', Fees, &c	285	Railway Expenditure	14,116
Railway Receipts	11,993	Charitable Institutions	2,569
Commission on Sale of Treasury Bills	1,995	Retiring Allowances and Gratuities	302
Miscellaneous	1,061	Commission to South Australia for	} 1,575
TOTAL STATE REVENUE	34,172		, ,
		Interest on Bonds and Stock (b)	96,089
COMMONWEALTH REVENUE.	•	Interest, &c., on account current with South Australia	5,828
Balance of Revenue collected by the Commonwealth within the State and	13,301	Exchange, &c., on Drafts	890
returned (a)	<u> </u>	Miscellaneous	999
TOTAL REVENUE (including the Balance of Commonwealth Revenue returned to the State) (a)	47,473	Total State Expenditure (a)	152,590
Treasury Bills (Act 758 of 1901): Balanco of Proceeds	975	Redemption of Bonds (b)	6,279

⁽a) In accordance with the provisions of the "Commonwealth of Australia Constitution Act, 1900," the Customs, Exciser Post Office, and Defence Departments were transferred to the Commonwealth Government in 1901. After deducting the Commonwealth Expenses charged to the Northern Territory from the sums received, the balance of Revenue is returned to the Northern Territory.

(b) The amounts given under interest and redemption of bonds are the payments of the Northern Territory, under special Acts, towards the interest and redemption of the Public Debt of the State of South Australia as a whole.

Public Debt.—See under South Australia, Table No. 12, page 192,

No. 5.—Number and Tonnage of British and Foreign Vessels Entered and Cleared at Port Darwin, Northern Territory (including Inter-State Shipping), in each of the Years 1901, 1902, and 1903.

					ENTE	RED.			CLEARED.						
YE	YEARS. BRITISH.		usu.	Fore	EIGN.	TOTAL.		Brit	British.		eign.	TOTAL.			
			Vessels.	Tons.	Vessels.	Tons.	Vessels.	Tons.	Vessels.	Tons.	Vessels.	Tons.	Vessels.	Tons.	
1901		•••	56	82,542	_	-	56	82,542	57	82,626	_		57	82,626	
1902	•••	•••	61	86,470	-		61	86,470	64	85,454	_	_	64	85,454	
1903	•••	•••	64	95,554	1	1,860	65	97,414	61	95,462	1	1,860	62	97,322	

No. 6.—Number and Tonnage of British and Foreign Vessels Entered and Cleared at Port Darwin, Northern Territory, from and to each Country, with Cargoes and in Ballast, during the Year 1903.

0		WITH C	argoes.			In Ba	LLAST.		WITH C	argors .	and in Ba	LLAST.
COUNTRIES FROM AND TO WHICH ENTERED AND CLEARED.	Brit	risu:	Fort	eign.	Brit	isii.	Fori	EIGN.	Brit	risu.	Fore	ign.
	Vessels.	Tons.	Vessels.	Tons.	Vessels.	Tons.	Vessels.	Tons.	Vessels.	Tons.	Vessels.	Tons.
		ENTERED.										
United Kingdom	ı	1,660	1	1,860	_	_	_	-	1	1,660	1	1,860
British Possessions: Hong Kong	27	50,373	_		2	10	_	_	29	50,383		
Western Australia	6	318	_	_	-	_ ;	-	_	6	318	_	-
New South Wales	24	42,950			_	_	_		24	42,950	-	 -
Queensland	1	84	_			_	_	_	1	84	-	
Foreign Countries : Aru Islands	2	106	_	_	1	53	_	_	3	159	_	·
Totals of British and of Foreign	61	95,491	1	1,860	3	63	_	_	64	95,554	1	1,860
TOTAL (Vessels Tons		97	62 351				3 63			97	65 ,414	
(102			· · · · · · · · · · · · · · · · · · ·						<u></u>		,	
						Uli E.	ARED.	-				,
British Possessions : Hong Kong	24	42,950	_	_	_		_	_	24	42,950	_	÷
Singapore	ı	1,560	_	-] _	_	-	-	1	1,660	-	÷
Western Australia	6	318	-	-	-	-	-	_	6	318	_	÷
New South-Wales	27	50,375		-	-	_	-	-	27	50,375	-	-
Foreign Countries : Java	_	_	_	_	_	. <u>-</u>	ı	1,860	_	-	1	1,860
Aru Islands	2_	. 106	1 —	-	1	53	_	<u> </u>	3	159		
TOTALS OF BRITISH }	60	95,409	-	_	1	, 53	1	1,860	61	95,462	1	1,860
TOTAL { Vessels Tons		95	60 , 4 09			1,	2			9	6 2 7,322	

No. 7.—Total Value of the Imports and Exports (including Inter-State Trade): (a) of Mer-Chandise, and of Bullion and Specie, into and from the Northern Territory in each of the Years, 1901, 1902, and 1903.

ĺ,	Cears	J.	(Includi	Imports. ng Inter-State Tr	ade.) (a)	(Includin	Exports. og Inter-State Tra	ade.) (a)
			Merchandise.	Bullion and Specie.	Total.	Merchandise,	Bullion and Specie.	TOTAL.
1901			£ 98,700	£ 8,000	£ 106,700	£ 226,353	£ 76,579	£ (b) 302,932
1902 1903		•••	98,218 106,627	9,000 19,200	107,218 125,827	121,307 125,061	70,251 - 64,862	191,558 189,923

Note.—The above figures are inclusive of the imports from and exports to South Australia proper, as well as from and to other Australian States.

No. 8.—TOTAL VALUE of IMPORTS and EXPORTS (including BULLION and SPECIE) into and from the NORTHERN TERRITORY from and to EACH COUNTRY during the Year 1903.

			Expo	ORTS.	
Countries.	Imports.	Produce of the Northern Territory.	Produce of other Australian States.	Produce of other Countries.	Total.
United Kingdom	£ 28,287	£ 30,225	£	£	£ 30,225
British Possessions: Coylon	20 449 20,363 405 22,423 1,291 46,086 6,007	S,311 44,925 28,444 51,390 12,284 1,705	3,484 ———————————————————————————————————	50 1,296 401 3,319 13 58 704 5,841 1,346	50 13,091 45,326 31,768 51,403 12,352 3,461 157,446 13,141
Total British Empire: Including Inter-State Trade Excluding , ,	125,334 49,119	177,284 38,536	4,546 3,484	5,841 1,346	187,671 43,366
Foreign Countries: Celebes France Japan United States Not known (sent by Post)	290 3 155 11 34	2,250 — — — —		_ _ _ _	2,250 2
Total Foreign Countries	493	2,250		2	2,252
TOTAL: Including Inter-State Trade Excluding ,, ,,	125,827 49,612	179,534 40,786	4,546 3,484	5,843 1,848	189,923 45,618

The Trade Returns for 1903 were compiled by the Federal Government and detailed information for that Year respecting importation and exportation of various Articles into and from each of the States of the Commonwealth cannot be given.

For comparative purposes, the trade of each State with various Countries is given. For detailed returns relating to the Trade and Import and Excise duties for the Commonwealth as a whole, see Tables 1-6, pages 275-304.

⁽a) For details of the Inter-State Trade, see the next Table.
(b) There was a large expertation of horned cattle to the Australian States (principally to S. Australia) in 1901.

No. 9.—Statistics of the State Railway in the Northern Territory (Palmerston Line) in each of the Years ended 30th June 1901, 1902, and 1903.

STATE RAII						1901.	1902.	1903.
STATE KAII	WAY.	_				Ye	ears ended 30th Ju	ne.
LENGTH of LINE OPEN ON 30th JUR	E				Miles	1451	1451	1454
PASSENGERS CABRIED	•••		•••		No.	4,097	3,755	3,631
GOODS AND LIVE STOCK CARRIED	•••	•••	•••		Tons.	2,981	2,436	2,455
Ton Mileage of Goods and Live Stock	•••	,	•••		Miles	325,916	260,914	227,381
Average Receipts (Goods and Live St	ock) per	Ton	por M	ile	d.	6.22	7:36	7:39
TRAIN MILES RUN			•		Miles	30,277	30,275	30,422
	•••	•••	•••	•••	2.21110		00,210	-,
RECEIPTS:								,
Passenger Tratific Mails Parcels, and other Coachin	r Recei	nta	•••	-•	£	2,336 1,079	2,209 823	2,114 799
Goods	g mecen	ines Tres	•••	•••	Ē	8,820	7,880	6,941
Live Stock	•••	•••	•••	•••	£	72	116	59
Other Receipts	•••	•••	•••	•••	£	1,538	1,494	1,385
TOTAL RECEIPTS	•••		•••	•••	£	13,845	12,522	11,298
ı:								·
Working Expenses:								
Maintenance of Way, Works, and Locomotive Power	Buildin	igs	•••	•=•	£	18,206	29,001(a)	6,981
Carriage and Waggon Repairs and	Renov	nle	•••	•••	£	3,292 1,162	2,418	2,479 97 2
Traffic Expenses	•••	•••	•••		£	2,309	2,103	1,935
General Charges	•••	•••	•••	•••	£	303	328	441
Compensation	•••	•••	•••	***	£	8	2	4
TOTAL EXPENDITU	яя			•••	£	25,280	31,649	12,812
Receipts per train mile				•••	•••	9s. 1.75d.	8s. 3·27d.	7s. 5.13d.
" average mile open …		•••	•••		£	95	86	78
Working Expenses per train mile	•••		•••			16x, 8·39d.	22s. 10.67d.	8s. 5.07d.
" " average mile o	pen			•••	£	174	238	88
ROLLING STOCK:								
Engines and Motors	•••	•••	•••	•••	No.	6	6	6
Coaching Vehicles	•••	•••	•••	•••	No. No.	7 131	131	7 134
		•••		•••			!	
TOTAL COST OF CONSTRUCTION AND	•			•••	Æ	1,170,484	1,160,757	1,175,056
Cost of Construction and Equipment	per mile	open	•••	•••	Æ	8,019	7,982	5,080

Note.—There are no private railways in the Northern Territory.

No. 10.—NUMBER of EACH KIND of LIVE STOCK in each of the Years ended 31st March, 1902, 1903, and 1904.

										1902.	1903.	1904.	
		DE	SCRIP	rion o	F STO	CK.			ľ	Years ended 31st March.			
Horses	,									No. 12,896	No. 14,788	No. 15,763	
Horned Ca	attle	•••	•••	•••	•••	•••		•••		255,521	305,820	291,970	
Sheep			•••	•••	•••		•••	•••		48,324	42,122	51,538	
Pigs	•••		•••	•••						989	1,014	1,085	
Goats	•••		•••	•••	•••	•••	•••	•••		9,774	11,430	12,972	

Note .- No statistics relating to production of crops can be given.

⁽a) Inclusive of £21,931, final instalment for re-building Port Darwin jetty.

No. 11.—ABSTRACT of RAINFALL OBSERVATIONS taken at PORT DARWIN in each of the Years 1901, 1902, and 1903.

											RAINFALL.	
				Mont	H8.				ľ	1901.	1902.	1903.
January		٠٠.	•••			•••		•••		Inches. 5·39	Inches. 23:84	Inches.
February		•••	•••	•••	•••	•••	•••	•••		23.67	8.26	11.99
March		•••	•••	•••		•••	•••	•••		12.53	3.63	10.24
April	•••	•••	•••	•••	•••	•••	•••	•••		1.96	0.35	3.58
May	•••	•••	•••	•••	•••	•••	•••	•••		0.02	0.00	0.91
June	•••	•••	•••	•••	•••	•••	•••	•••		0.00 ∫	1.53	0.00
July	•••	•••	•••	•••	•••	•••	•••	•••		0.00	0.01	0.00
August	•••	•••	•••		•••	•••		•••		0.00	0.00	0.00
Septembe	er	•••	•••	•••		•••		•••		0.00	0.00	0.65
October	•••	•••	•••	•••	•••		•••	•••	}	0.91	0.23	2.98
Novembe	r	•••	•••	•••	•••	•••	•••	•••		2·29	1.18	6.17
Decembe	r	•••				•••	•••	•••		11:38	9.79	11.06
•	T	OTAL 1	YOR TI	ir Ye	AR			•••		58-15	48.82	53:68

AUSTRALIA: -- WESTERN AUSTRALIA.

No. 1.—Area, and Population of each Sex, according to the Census taken in each of the Years 1891 and 1901, and as estimated on 31st December, 1903.

,	•			POPULATION	(exclusive of A	boriginea). (a)
1	AREA.		Years.	Males.	Females.	Тотаь.
ı	Sq. Miles. 975,920	{	1901 (,,) .	 29,807 112,875 135,961	19,975 71,249 90,993	49,782 184,124 226,954
			!	1	i	t

Note.—The population of Perth and suburbs at the Census of 1901 was 36,274, and of Fremantic and suburbs 20,144.

(a) The enumeration of the Aborigines was, it is stated, incomplete in 1901.

No. 2.—Number of Births and Deaths of each Sex, and Number of Marriages, in each of the Years 1901, 1902, and 1903.

		Вития (exclusive of Still	l-births).		DEATHS.		
YEARS		Males,	Females,	Тотаь,	Males,	Females.	TOTAL	MARITAGES.
1901		2,946	2,772	5,718	1,653	866	2,519	1,821
1902		3,211	2,991	6,232	1,832	991	2,823	2,021
1903	i	3,433	3,266	6,699	1,829	959	2,788	2,061

No. 3.—NUMBER of IMMIGRANTS and EMIGRANTS of EACH SEX, by SEA, from and to VARIOUS COUNTRIES in each of the Years 1901, 1902, and 1903.

		Immigrants. (a)		Emigrants.	
Countries.	Males.	Females,	TOTAL,	Males.	Females.	TOTAL.
			19:	01.		
United Kingdom Australian States	899 18,070	694 10,512	1,593 28,582	701 11,308	417 6,498	1,121 17,806
New Zealand Other British Possessions Foreign Countries	1,698 1,182	1 77 229	1 1,175 1,111	1,294 396	115 47	1,109 413
TOTAL	21,219	11,513	32,762	13,703	7,077	20,780
			190	02.		
United Kingdom Australian States	931 21,016	538 12,094	1,169 33,110	950 11,507	510 5,737	1,160 17,211
New Zealand Other British Possessions Foreign Countries	6 1,623 1,320	61 268	6 1,687 1,588	1,322 660	222 93	1,541 753
TOTAL	24,896	12,961	37,860	14,439	6,562	21,001
	en en en en en en en en en en en en en e	was grottening - wastage	190	33.		-
United Kingdom Australian States New Zealand Other British Possessions	679 16,301 7 1,393	495 10,775 1 107	1,174 27,076 S 1,500	848 10,784 3 1,339	452 5,714 ————————————————————————————————————	1,300 16,498 3 1,669
Foreign Countries	19,294	271 11,649	30,943	13,641	6,575	20,216

(a) There were 125 immigrants assisted by the Government in 1901, 160 in 1902, and 196 in 1903.

No. 4.—NUMBER of GOVERNMENT and PRIVATE SCHOOLS and of TEACHERS EMPLOYED therein, with the NUMBER of SCHOLARS of each SEX on the ROLLS and NUMBER in AVERAGE ATTENDANCE, in each of the Years 1901, 1902, and 1903.

Description of	Number of	Number or		ON THE ROLL ST SCHOOL WE		AVERAGE ATTENDANC
Sснооь.	Schools.	TEACHERS.	Males.	Females.	Total.	SCHOLARS.
			19	01.		
Government:						
Provisional Schools	142 71	331 4	9,756 782	8,872 673	18,628 1,455	14,892
Half-Time "	17	7	96	102	198	167
Special State ", House-to-house Schools	7 2	! ?	131 4	127 5	258 9	211
Тотав (4)	212	(b) 111	10,769	9,779	20,518	16,423
Private:		1			} -	
Undenominational Church of England	31	' 77 !	380	661	1,011	861
Roman Catholic	6 38	19	32 1,989	171 2,484	203 4,473	160 3,539
Presbyterian	i	6	93		93	85
Тотан (с)	76	281	2,101	9,316	5.8to	1,615
			19	02.		
Government :					,	
Provisional Schools	155 68	378 61	10,948 709	9,976 641	20,924 1,350	16,985 1,947
Malf-Time	19	' '5	138	119	257	215
Special State House-to-house Schools	:	6 2	112 10	103	215 19	183 18
Total (11)	250	(b)159	11,917	10,818	22,763	18,118
Private:					-	,
Undenominational	33	sı	410	706	1,116	866
Church of England Itoman Catholic	3	10	19	94	113	79
Presbyterian	13 1	1 199	2,152 110	2,769 —	4,921 110	3,877 100
Total	80	291	2,691	3,569	6,260	4,922
	** * *********************************		19	03.		alemania de Tierra de Sido de Sido de Sido de Sido de Sido de Sido de Sido de Sido de Sido de Sido de Sido de S
Government :				1	1	ı
State Schools Provisional Schools	159	109	11,642	10,478	22,120	18,579
Half-Time	80 19	71	849 121	785 116	1,631 237	1,272
Special State	5		113	102	215	172
Trouse-to-monag Schools ***		5	25	36	61	39
Total (a)	270	(b) 499	12,750	11,517	21,267	20,283
Private:					1 404	ļ ans
Church of England	29 6	76 19	392 49	612 198	1,001 247	837 185
Roman Catholio	5G [*]	217	2,276	3,137	5,413	1,521
Presbyterian	l	-1	93		93	-1
Total	92	316	2,810	3,917	6,757	5,618

⁽a) Exclusive of the Perth Technical School and of various Evening Classes,
(b) Exclusive of monitors, and sewing mistresses, numbering 211 in 1901, 218 in 1902, and 240 in 1903.
(c) Exclusive of 1 small school, for which there were no returns.

No. 5.—NUMBER of CASES BROUGHT BEFORE the MAGISTRATES' COURTS, and NUMBER of CONVICTIONS and ACQUITTALS in the SUPERIOR and INFERIOR COURTS, in each of the Years 1901, 1902, and 1903.

Cases brought befor	е тие М	agistrates' Co	OURTS			{ 1901 1902 1903	15,333 16,443 17,205
			1				
	YEARS.	For Prædial Larceny.	For other Offences against Property.	For Offences against the Person.	For other Offences.	TOTAL.	Acquittais.
ſ	1901	9	968	630	9,222	10,829	4,263
In Inferior Courts	1902	21	1,032	406	10,077	11,536	4,572
l	1903	2	1,319	358	10,882	12,561	4,327
1	1901	-	87	19	26	162	(a)82
In Superior Courts	1902		101	51	10	165	(a)118
l	1903		PR	† 75 ·	34	197	(a)123

Note.—The number of persons charged was 11,912 in 1901, 12,676 in 1902, and 12,689 in 1903, but details as to the number of persons convicted or acquitted cannot be stated.

(a) Including cases not proceeded with.

No. 6.—TOTAL GROSS AMOUNT of PUBLIC REVENUE and EXPENDITURE in each of the Years ended 30th June 1901, 1902, and 1903.

	1901.	1992.	1903.
	Ye	ars ended 30th Ju	inę.
Revenue (a) (c)	 £ 3,078,034	£ 3,690,585	3,996,168
Expenditure (b) (c)	 3,094,128	3,354,196	3,706,362

(a) Exclusive of loans raised. (b) Exclusive of payments to sinking fund and expenditure from loans. (c) Inclusive of Commonwealth Revenue and Expenditure in respect of Western Australia. For details for 1902-3, see the next Table.

No. 7.—Gross Amount of the various Branches of the Public Revenue and Expenditure in the Year ended 30th June 1903.

BRANCHES OF REVENUE,	GROSS AMOUNT.	BRANCHES OF EXPENDITURE	GROSS AMOUNT.
STATE REVENUE.	£	STATE EXPENDITURE.	£
Customs Excise Post Office	(u)	The Governor, Executive Council, and Salaries, &c., under Constitution Act. } The Legislative Council and Assembly Payment of Members Commissioner of Railways Colonial Treasurer's Department;	17,661 11,832 13,931 1,496
Wharfage and Harbour Dues	42,158	Treasury	10,771
Stamp Duties	603,83	London Agency Customs	(4) 4,181
Probate Duty	8,952	Harbour and Light	19,855
Companies Duty	127,507	Government Storekeeper Printing Photo-lithography	9,284 32,607
Licences	31,188	Literary, Scientific and Agricultural Grants	6,492 14,706 13,493 1,861 5,044 179,726
Carried forward	263,105	Carried forward	342,443

(a) Sec under "Commonwealth" Revenue and Expenditure on the next page.

No. 7.—Gross Amount of the various Branches of Public Revenue and Expenditure in the Year ended 30th June 1903—continued.

BRANCHES OF REVENUE.	GROSS AMOUNT.	BRANCHES OF EXPENDITURE,	GROSS AMOUNT,
STATE REVENUE—cont.	£	STATE EXPENDITURE—cont.	£
Brought forward	263,105	Brought forward	312,413
Frown Lands :		Colonial Secretary's Department :	
Sales	28,398	Colonial Secretary's Office	5,706
Guano Rents	$431 \\ 98,782$	Medical Public Health	88,791 8,122
Timber Dues	21,411	Gaols and Penal Establishment	28,025
Mining Leases, &c	124,194	Police	130,308
Sees of Public Offices	29,211	Educational Charitable Institutions	120,305 30,033
Railway Receipts	1,595,812	Observatory	9,935 3,883
T	2,211	Government Gardens	2,127 4,052
•		Electoral	2,080
Educational Receipts	2,262	Attorney-General's Department:	
nterest	8,652	Crown Law Officers	5.080
ale of Produce from Rottnest Native		Supreme Court Stipendlary Magistracy Official Receiver in Bankruptcy and t	13,111 27,120
Prison	1,102		2,625
ines, Forfeitures, and Fees of Court	19,334	Curator of Intestate Estates 1 Friendly Societies	2,895
	·	Audit	7,321
Vater Receipts	30,048	Land Titles Patents and Trade Marks	9,443 1,574
eimbursements-in-nid	36,996	Grown Land and Mining Departments:	,, .,
liscellaneous	92,121	Lands and Surveys	69,441
ı		Mines	119,963
		Geological Surveys	4,790 4,199
		I Woods and Porcets	4,153
1		Agricultural Bank	2,207 15,677
		Agriculture	25,566
		Explosives and Analytical	2,074
		Railways and Public Works Department : Railways and Tramways—Working !	
		Expenses	1,275,565
'		Public Buildings	186,472
1		Public Works, including Roads, Bringes and Water Supply	211,579
		Mint	20,000
		Aborigines Public Debt,—Interest	11,400 512,252
		Public Delit,Interest	***************************************
Total State Revenue	2,374,506	Total State Expenditume	3,311,323
COMMONWEALTH REVENUE, (a)		Соммонивалти Ехрепонтине, (а)	
Sustoms	1,317,770	Customs	31,740
Xclse	78,232	Posts, Telegraphs, and Telephones	280,304
'ost Office : Postage, Commission on Money Orders, 1		I varat and bilitary Detence	32,471
other Postal Receipts, also Telegraphs	185,705	Proportion of other Expenditure of the Commonwealth	17 524
and Telephones	39,539		
Taval and Military Defence	324 352		
-			
TOTAL COMMONWEALTH REVENUE COLLECTED IN THE STATE,	1,621,962	TOTAL COMMONWEALTH EXPENDITURE CHARGED TO THE STATE,	265,029
TOTAL REVENUE (inclusive of Commonwealth Revenue col- lected in the State).	8,996,168 -	TOTAL (inclusive of Common- wealth Expenditure charged to the State).	3,706,862
.		Payments to Sinking Fund	180,440
1		Expenditure from Loans (for details,)	•
1		1 Majenditure from from the trot details, 1;	1 662 001
cans raised :		see the next Table) }	1,665,901

⁽a) In accordance with the provisions of the "Commonwealth of Australia Constitution Act, 1900," the Customs, Excise, Postal, and Defence Departments were transferred to the Commonwealth Government in 1901. After deducting the proportion of the Commonwealth expenses charged to the State from the sums received, the balance of revenue is returned to the State. In the above Table, the Commonwealth and State Revenue and Expenditure in Western Australia are, however, separately distinguished.

(b) Exclusive of Mortgage Bonds and Agricultural Land Purchase Debentures redeemable from Trust Funds.



No. 8.—Amount of Expenditure from Loans for various Purposes in each of the Years ended 30th June, 1901, 1902, and 1903.

										гиому	EXPENDED FROM	LOANS.
	Bi	ANCHE	s or l	Expi	IUTIGRE	Œ.				1901.	1902.	1903.
										Ye	ears ended 30th Jun	c.
	1.11	•								£	£	£
Harbour Works, Railways and Ti	.1011168	, «c.		•••	•••	•••	•••	•••	•	214,830 332,729	182,962 578,985	138,422 1,050,418
Roads and Bridg	res			•••	•••	•••	•••	•••	••••	510	740	1,050,710
Vater Supply a	nd Sewe			•••	***	•••	•••	***	•••	872,800	731,989	413,435
evelopment of	Agricu	ture					•••	•••	•••	3,611	10,365	14,980
Development of Development of	Goldfie	lds and	Miner	al R	csource		•••	•••	•••	69,820	37,267	38,718 928
Immigration	•••		•••	•••	•••	•••	•••	•••	••• 1	892	3,133	928
Miscellancous	•••	•••	•••	•••	•••	•••	•••	•••		97	82	_
				то	TAI.		•••	•••		1,495,292	1,545,823	1,665,901

Note.—The figures in the above Table represent the total loan expenditure for the year, less the amount credited for the sale of materials, &c.

No. 9.—TOTAL AMOUNT of the Public Debt outstanding on the 30th June in each of the years 1901, 1902, and 1903, with the RATES of INTEREST payable thereon.

			ÎLATES OI						!	Amoust or Peach	IC DEST QUISTANDI	ng on Both June
		,	ICATES OF	, 1941	CREST	•				1901,	1902.	1903.
Funded 6 per 5 4; 4 31 31	Debt :- r cent. n n n		***							£ 10,000 83,100 75,800 3,007,830 2,682,700 5,850,000	£ 49,100 73,600 3,005,230 4,464,380 7,350,000	£ 17,600 71,400 3,485,068 4,703,230 7,350,000
		TOTAL	FUNDED	ркви	•	•••	•••	•••	•••	11,709,430	14,912,310	15,627,298
	ed Dabi	i:-								1,000,000		N. C. and Body. Sciences. J. Bertal
- 14.	V-1164		 Unrann	en Di	ent	•••	•••	•••	•••	1,000,000		

Note.-The Balance at credit of Sinking Fund was £655,069 on 31st March, 1993.

No. 10.—NUMBER and TONNAGE of BRITISH and FOREIGN VESSELS ENTERED and CLEARED (including Inter-State Shipping) in each of the Years 1901, 1902, and 1903.

			ENTE	RED.					ÇLE	ARED.		
Years.	Bui	TISH.	Fori	eign.	Total,		Bar	risii.	Fon	EIGN,	т	TAL.
	Vessel:	Tons.	Vessels.	Tons,	Vessels.	Tons.	Vessels.	Tons.	Vessels.	Tons.	Vess ;ls.	Tons.
1901	667	1,457,695	217	384,541	881	1,842,236	688	1,485,589	213	386,438	901	1,872,027
1902	564 517	1,262,043 1,280,305	199 191	409,126 392,849		1,671,169 1,673,154	552 512	1,267,988 1,279,637	213 191	418,917 383,104	765 703	1,686,905 1,662,741
		, ,	,	· ·						•		

No. 11.—Number and Tonnage of Sailing and Steam Vessels of each Nation Entered and Cleared (including Inter-State Shipping) during the Year 1903.

					!		ENT	ERED.					CLE	ARED.		,
N/	VESS		OF		SAI	LING.	ST	EAM.	То	TAL.	Sai	LING.	ST	EAM.	То	TAI.
					Vessels.	Tons.	Vessels.	Tons.	Vessels.	Tons.	Vessels.	Tons.	Vessels.	Tons.	Vessels.	Tons.
British					57	50,490	460	1,229,815	517	1,280,305	45	47,268	467	1,232,369	512	1,279,637
Russian	•••		•••		7	8,675	_	_	7	8,675	8	9,718	_	_	8	9,718
Swedish	•••	•••	•••		6	4,631	_	_	6	4,631	7	5,214	_	<u> </u>	7	5,214
Norwegia	n		•••	•••	75	72,185	<u> </u>	÷	75	72,185	76	70,270	_	_	76	70,270
Danish	•••		•••	•••	1	842	, –	_	1	842	1	1,050	_	_	1	1,050
German	•••		•••	•••	12	12,208	46	199,185	58	211,393	11	11,289	45	191,543	56	202,832
Dutch		•••		•••	3	4,425	_	_	3	4,425	2	2,863	_	_	2	2,863
French	•••				3	4,514	27	74,441	30	78,955	3	4,148	28	77,262	31	81,410
Italian	•••	•••	:		5	6,227	-	-	5	6,227	3	3,393	_	-	3	3,393
American		•••	•••	•••	6	5,516	<u> </u>	_	6	5,516	. 7	6,354	_	-	7	6,354
	TOTAL	•••		•••	175	169,713	533	1,503,441	708	1,673,154	163	161,567	540	1,501,174	703	1,662,74

No. 12.—Number and Tonnage of British and Foreign Vessels Entered and Cleared from and to each Country, with Cargoes and in Ballast, during the Year 1903.

_	V	Vітн С	ARGOES.			In Ba	LLAST.		With C	ARGOES A	nd in B	A LLAST,
COUNTRIES FROM AND TO WHICH ENTERED AND CLEARED.	BRITIS	зн.	For	EIGN.	Brit	rish.	Fori	eign,	Bri	rish.	For	EIGN.
AND OBERRED.	Vessels. I	Fons.	Vessels.	Tons.	Vessels.	Tons.	Vessels.	Tons.	Vessels.	Tons.	Vessels.	Tons.
						ENT	ered.					
United Kingdom	84 35	29,196	7	9,150	4	940	- 1		88	330,136	7	9,150
British Possessions: Cape Colony Natal Zanzibar Mauritius India Ceylon Singapore Hong Kong South Australia Victoria New South Wales Queensland Tasmania New Zealand	28 1 124 2 46 11 129 3	2,386 2,360 1,756 32,620 40,759 17,288 20,009 69,788 10,488 14,623	1 1 1 16	728	12 9 -2 1 2 - 3 3 2 6	22,944 21,564 — 1,559 2,591 1,310 — 276 649 4,492 — —		34,698 22,463 573 585 — 990 1,659 — 760	13 10 	25,330 23,924 3,315 35,211 1,310 40,759 793 217,564 120,658 374,280 10,548 14,623	35 22 1 1 1 1 - - 2 2 16 - 1	34,698 22,463 573 728 585 — — 1,956 3,213 77,867 —
Foreign Countries: Russia	1 2	9,875 59,261 2,471 6,244 219,917	1 1 32 	625 699 2,140 123,558 39,871 33,274 13,247 — 303,709	- - - - - 3 - - - - 47	4,008	2 25 25 	2,412 25,000 = - 89,140		9,875 	=	625 699 2,140 123,558
TOTAL {Vessels Tons		1,55	572 23,626			1	136 49,528			1,6	708 73,154	

(a) Including Madagascar.



No. 12.—Number and Tonnage of British and Foreign Vessels Entered and Cleared from and to Each Country, with Cargoes and in Ballast, during the Year 1903—continued.

		With C	ARGOES.			In Ba	LLAST.		Wітн	CARGOES	and in E	ALLAST.
COUNTRIES FROM AND TO WHICH ENTERED AND CLEARED.	BRI	TISH.	For	EIGN.	Bri	TISH.	For	EIGN.	Bri	TISH.	For	EIGN.
AND GLEARED.	Vessels.	Tons.	Vessels.	Tons.	Vessels.	Tons.	Vessels.	Tons.	Vessels.	Tons.	Vessels.	Tons.
						CLEA	RED.					
United Kingdom	75	283,613	27	28,930	-	_	_		75	283,613	27	28,930
British Possessions: Cape Colony Natal Mauritius India Ceylon Singapore Hong Kong South Australia Victoria New South Wales Queensland New Zealand	12 37 1 8 2 27 1 75 19 172 11 6	24,976 110,712 519 20,574 4,029 38,538 793 174,994 31,928 433,577 31,590 13,406	23 11 1 2 - - - 12 - 19 - 1	22,319 10,315 728 3,905 — 2,679 38,457 85,353 — 528	- - 1 - 1 - 1 - 36 - 36	1,352 1,718 5,319 2,574 73,564 3,217		806 500 6,183	12 37 1 9 2 28 1 81 21 208 11	24,976 110,712 519 21,926 4,029 40,256 793 180,813 34,502 507,141 31,590 16,623	23 11 1 2 — 2 13 1 25 —	22,319 10,315 728 3,905 — 2,679 39,263 500 91,536 — 528
Foreign Countries: Germany Dutch Possessions France French Possessions Portuguese Possessions China United States Philippine Islands Uruguay Total, of British and	7 2 - 2 - 459	1,517 2,295 11,924 1,541 3,171 —	14 13 14 39 1 2 181	67,345 36,095 38,285 36,045 1,012 1,750	-2 53	2,196 — — — — — — — — — — — — — — — — — — —		1,157 ————————————————————————————————————	-3 1 -7 2 -2 -2 -512	3,713 2,295 11,924 1,541 3,171 —	14 -13 15 39 1 1 - 2 - 191	67.345
of Foreign.	459	11,109,697	·				~ 	9,408	-512	11,279,637	·	383,104
TOTAL { Vessels Tons		1,5	640 63,393			9	63 9,348			1,6	703 62,741	

No. 13.—NUMBER and TONNAGE of VESSELS ENTERED and CLEARED at EACH PORT, with CARGOES and in Ballast (including Inter-State Shipping), during the Year 1903.

						ENT	ERED.					CLE	ARED.			
	Ропт	s.		WITH (CARGOES.	In B	ALLAST.	To	OTAL.	WITH	CARGOES.	In B	ALLAST.	LAST. TOTAL.		
				Vessels.	Tons.	Vessels.	Tons.	Vessels.	Tons.	Vessels.	Tons.	(Vessels.	Tons.	Vessels.	Tons.	
Albany				153	424,115	23	41,060	176	465,175	109	358,221	24	53,828	133	412,049	
Broome			•••	18	22,8 14	7	75	25	22,909	13	18,114	1	19	14	18,133	
Bunbury	•••	•••	•••	17	26,231	80	89,573	97	115,804	104	120,154	-	_	104	120,154	
Derby				9	13,302	_	_	9	13,302	13	19,284	-	_	13	19,284	
Fremantle	•••			355	1,034,174	15	9,826	370	1,044,000	368	1,030,727	34	42,727	402	1,073,454	
Geraldton	***			1	602	-	_	1	602	3	3,178	2	2,368	5	5,546	
Eucla	•••		•••	6	1,134	1	111	7	1,245	2	221	2	406	4	627	
Other Por	ts	•••		13	1,234	10	8,883	23	10,117	28	13,494	-	_	28	13,494	
Total	•••	•••	•••	572	1,523,626	136	149,528	708	1,678,154	640	1,563,393	63	99,348	703	1,662,741	

No. 14.—Number and Tonnage of Sailing and Steam Vessels Registered in the State in each of the Years 1901, 1902, and 1903, and Number and Tonnage of Vessels remaining on the Register at the end of each of those Years.

	n	ESCRIP	TION	or Ve	SSELS.		VESSELS REGISTION	TERED DURING YEAR.	VESSELS ON THE	E REGISTER AT
							No.	Tons.	No.	Tons.
								19	01.	
Sailing							 14	325	161	6,405
Steam	•••	•••	•••	•••	••		 2	1,730	30	5,708
		Тот	чr				 16	2,055	191	12,113
								19	002.	
Sailing							 42	545	197	6,811
Steam	•••		•••	•••		•••	 -	_	30	5,708
		Тот	·ΓΑ'		••		 42	545	227	12,519
								19	03.	
Sailing							 97	1,354	288	8,064
Steam						•••	 6	7,840	36	13,548
		Tor	ΥL				 103	9,194	324	21,612

Notes.—All the above vessels are registered at the Port of Fremantle, that being the only Port of Registry in the State.

The number and tonnage of vessels built cannot be stated.

No. 15.—TOTAL VALUE of the IMPORTS and EXPURTS (including Inter-State Trade) (a) of MERCHANDISE, and of BULLION and SPECIE, in each of the Years 1901, 1902, and 1903.

Years.	(Includin	Imports. g Inter-State T	rade.) (a)	(Includir	Exports, ng Inter-State T	rade.) (a)
I EARS.	Merchandise.	Bullion and Specie.	Тотаћ.	Merchandise.	Bullion and Specie.	Тотац.
	£	£	£	£	£	£
1901	6,429,508	21,663	6,454,171	1,721,268	6,794,355	8,515,623
1902	7,202,152	16,200	7,218,352	1,563,291	7,488,067	9,051,358
1903	6,769,910	12	6,769,922	1,682,139	8,642,593	10,321,732

(a) For details of the Inter-State trade, see the next Table.

No. 16.—Total Value of Imports and Exports (including Bullion and Specie) from and to Each Country, distinguishing the Exports of Domestic and other Produce, during the Year 1903.

Year 1903.					
			Exp	ORTS.	
Countries.	Imports.	Produce of Western Australia.	Produce of other Australian States.	Produce of other Countries.	Тотаь.
United Kingdom	£ 2,599,142	£ 4,061,346	£ 4,577	£ 6,045	£ 4,071,968
British Possessions: Malta	168 43 85 33 69 61,346 225,374 19,510 859 741,911 1,260,378 454,214 25,968 58,897 163,381	681,185 139,565 — 2,608 2,316,047 1,909,418 13,058 9,783 44,425 189,873 577,835 335 357 29,897 — — —	3,558 6 10	741 108 — 119 72 1,130 — 12,322 18,728 18,210 673 275 4,059 — — —	681,926 139,673 2,608 2,316,166 1,909,490 14,188 9,783 60,305 208,607 596,055 1,008 632 33,956 5 — —
TOTAL BRITISH POSSESSIONS: Including Inter-State Trade Excluding , ,	2,856,752 315,384	5,914,396 5,101,571	3,574	56,437 6,229	5,974,407 5,107,800
TOTAL BRITISH EMPIRE: Including Inter-State Trade Excluding , , ,	5,455,894 2,914,526	9,975,742 9,162,917	8,151 4,577	62,482 12,274	10,046,375 9,179,768
Foreign Countries: Russia Sweden Norway Denmark Greenland Germany Holland Java Belgium France Madagascar Portugal Portugal Portuguese East Africa Spain Italy Switzerland Austria-Hungary Greece Turkey Asia Minor Egypt Liberia Arabia Siam China Japan Philippine Islands Guam United States Cuba Brazil Uruguay Argentine Republic.	1,109 10,774 26,468 111 4 326,044 12,680 2,389 38,420 71,097 4 2,615 6,901 16,595 84,750 3,001 5,605 1,930 1,332 297 124 385 5,656 20,966 18,509 2,937 651,527 979 409 - 340 - 1,314,028	10	58,077		10
TOTAL FOREIGN COUNTRIES TOTAL: Including Inter-State Trade Excluding ,, ,,	1,314,028 6,769,922 4,228,554	217,707 10,193,449 9,380,624	58,077 66,228 62,654	2,573 65,055 14,847	278,357

The Trade Returns for 1903 were compiled by the Federal Government and detailed information for that Year respecting importation and exportation of various articles into and from each of the States of the Commonwealth cannot be given.

For comparative purposes, the trade of each State with various Countries is given. For detailed returns relating to the Trade and Import and Excise duties for the Commonwealth as a whole, see Tables 1—6, pages 275-304.

No. 17.—QUANTITY and VALUE of GOLD RECEIVED at the PERTII BRANCH of the ROYAL MINT from the GOLDFIELDS of the STATE, and VALUE of GOLD COIN ISSUED, in each of the Years 1901, 1902, and 1903.

V	Gold R	ECEIVED.	Value	Gold Coin
YEARS.	Quantity.	Value.	PER OUNCE.	Issued.
	Crude Ozs.	£	£ s. d.	£
1901	860,281	3,033,311	3 10 6	2,889,333
1902	1,354,616	4,791,304	3 10 9	4,259,122
1903	1,452,919	5,140,556	3 10 9	4,674,783
			!	

Note.—For statistics of gold production, &c., see Table No. 33.

(a.) Only gold coins are struck at the Perth Mint.

No. 18.—AVERAGE AMOUNT of the LIABILITIES and ASSETS of BANKS, in respect of their Transactions within the State, in each of the Years 1901, 1902, and 1903, and Total Amount of Capital paid up on 31st December of each of those Years.

	_				1901.	1902.	1903.
						Liabilities.	
Notes in Circulation Bilis in Circulation Balances due to other Banks Deposits not bearing Interest ,, bearing Interest			*. *** ***	 	£ 378,372 40,735 73,172 2,980,390 1,456,373	£ 394,011 38,120 72,731 3,202,695 1,593,019	£ 387,920 52,930 67,309 3,311,939 1,480,151
						Assets,	
Coined Gold, Silver, and other Gold and Silver in Bullion or I Government Securities Landed Property and Bank Pr Notes and Bills of other Banks Balances due from other Bank Notes and Bills discounted and	Ingots	 Vasets			2,056,540 321,515 \$1,689 202,238 63,506 157,951 3,061,330	2,265,767 506,771 100,450 211,590 57,545 78,332 3,324,106	1,621,037 622,591 91,222 202,191 64,004 120,257 3,650,685
						Capital.	,
Capital paid up on 31st Decemb	per (a)			 	9,981,822	8,910,302	8,910,393

(a) The figures given represent the total Capital of all banks transacting business within the State of Western Australia. Some of the Australian Banks transact business in several States, but there is no special allocation of the Capital to each State.

No. 19.—NUMBER of DEPOSITORS' ACCOUNTS OPENED and CLOSED and AMOUNT DEPOSITED and WITHDRAWN at the POST OFFICE SAVINGS BANK in each of the Years ended 30th June, 1901, 1902, and 1903, with the NUMBER of ACCOUNTS remaining OPEN and the AMOUNT standing to the CREDIT of DEPOSITORS at the end of each of those Years.

		DEP	озітока' Ассор	NTS.		Amount,	
YEARS ENDED Soth June.			Closed during the Year.	Remaining open at the end of the Year.	Deposited during the Year.	Withdrawn during the Year.	Standing to Credit of Depositors at end of Year, including Interest credited.
		No.	No.	No.	£	£	£
1901	69	20,244	14,572	39,318	1,333,376	1,053,938	1,618,359
1902	76	22,355	16,565	45,108	1,534,010	1,311,347	1,889,082
1903	81	22,255	Ì9,355	48,008	1,605,148	1,559,649	1,988,625
·							

No. 20.—Number of Post Offices and Total Amount of Revenue and Expenditure of the Post and Telegraph Department in each of the Years 1901, 1902, and 1903.

			٠		Post an	D TELEGRAPH DEPA	RTMENT.
	YE	Ars.		Number of Post Ofrices,	Rev		
1					Post Office.	Telegraphs and Telephones.	Expenditure,
1901			,	187	£ 109,335	£ 109,483	£ 251,289
1902				197	122.928	109,663	259,499
1903				218	122.862	98,461	277,021

No. 21.—Number of Letters, Newspapers, Parcels, &c., Posted and Received in each of the Years 1901, 1902, and 1903.

		LETTERS.		POST CARDS.	PACKETS.	NEWSPAPERS.	Parcels.
	Ordinary.	Registered.	TOTAL.	POST CARDS.	FACKETS.	REWSPAPERS.	I AROBIS.
,				1901.			
Inland (posted)	9,726,031	169,530	9,895,561	408,013	3,007,408	2,891,166	Nil.
Posted for Places beyond	2,023,864	98,709	2,122,573	19,129	547,814	998,940	7,781
the State. Received from Places beyond the State.	2,941,130	37,458	2,978,588	3,120	831,803	4,085,102	26,866
Тотаь	14,691,025	305,697	14,996,722	130,292	4,387,025	7,975,208	34,617
) ,				1902.	4		
Inland (posted)	10,231,503	176,508	10,408,016	584,464	3,681,376	4,621,341	Nil.
Posted for Places beyond the State.	2,012,724	135,233	2,147,957	(a)	571,081	1,045,463	8,595
Received from Places beyond the State.	2,952,099	41.781	2,993,880	3,971	872,209	4,249,740	27,773
TOTAL	15,196,331	353,522	15,549,853	588,435	5,127,666	9,916,544	36,368
·				1903,			
Inland (posted)	9,832,929	117,808	9,950,737	391,415	2,968,548	3,854,469	25,448
Posted for Places beyond	2,276,543	68,757	2,345,300	(a)	572,257	1,045,917	11,372
the State, Received from Places beyond the State,	3,050,723	45,602	3,096,325	(a)	878,239	4,270,817	32,749
TOTAL	15,160,195	232,167	15,392,362	394,415	4,414,014	9,171,203	69,569

(a) Included under other heads, principally "letters."

No. 22.—Number and Amount of Money Orders (inclusive of Telegraphic Money Orders) Issued and Paid in each of the Years 1901, 1902, and 1903.

	•	MONEY ORDERS (inclusive of Telegraphic Money Orders).												
	YEARS.		Iest	ied.										
	_	Inland.	Inter- State.	Inter- national.	Total.	Inland.	Inter- State.	Inter- national.	TOTAL.					
1901	Number Amount £	69,810 275,952	102,441 367,477	20,226 + 82,155	192,477 725,584	66,512 273,977	11,672 51,467	3,896 13,179	82.080 338,623					
1902	{ Number Amount £	71,965 301,957	95,312 380,571	22,237 86,223	189,514 768,751	69,903 299,593	11,756 58,369	4,041 14,727	85,700 372,689					
1903	{ Number Amount £	84,438 362,914	90,943 397,278	22,026 78,881	197,407 839,073	83,497 362,078	11,605 71.299	5,053 18,397	100,155 451,774					

No. 23.—Number and Amount of Postal Notes Issued in each of the Years 1901, 1902, and 1903.

		37				POSTAL NO	res Issued.
		YEA	RS,			Number.	Amount.
1901	 		•••			 72,616	£ 21,002
1902	 •••	•••	•••	•••	•••	 122,877	55,841
1903	 	•••	•••		•••	 186,263	90,939

No. 24.—TELEGRAPH STATISTICS for each of the Years 1901, 1902, and 1903.

									1901.	1902.	1903.
Number of Static	ons					•••		•••	167	167	172
Length of Line				•••				Miles	6,173	6,112	6,079
Wire		•••	•••	•••	•••			**	9,105	9,105	9,369
Telegrams and Ca	blegra	ıms:							<u> </u>		
Inland Teleg	rams I	Despate	ched:								
Private	•••		•••	•••	•••	•••	•••	No.	766,138	772,884	974,026
Official	•••	•••	•••			•••		37	146,197	105,585	98,748
Inter Colonia Despatch	l Tele ed	grams :	:				•••	"	153,379	165,254	272,327
Received		•••			•••		•••	,,	129,617	141,025	208,417
Cablegrams : Despatch	ed	•••						,,	17,024	17,224	19,424
Received	•••	•••			•••		•••	,,	13,244	13,089	14,792
	LOTAL	TELE	GRAMS	AND	CABLEG	RAMS		11	1,225,599	1,215,061	1,587,734

No. 25.—Number of Telephone Subscribers and Mileage of Wire in operation in each of the Years 1901, 1902, and 1903.

_	Vuena					
	ľears.		Private.	Government Departments.	Total.	MILEAGE OF WIRE.
1901			No. 2,335	No. 429	No. 2,764	Miles. 4,914
1902			2,536	405	2,941	4,947
1903	•••		_	-	-	5,431



No. 26.—Statistics relating to Government Railways and Tramways in each of the Years ended 30th June, 1901, 1902, and 1903.

	1901.	1902.	1903.
	Ye	ars ended 30th Ju	ine.
RAILWAYS.			
LENGTH OF LINE OPEN FOR TRAFFIC ON 30TH JUNE Miles	1,355	1,360	1,516
Passengers carried No.	6,823,453	8,158,299	9,106,396
Train Miles run	4,126,202	4,507,919	4,611,315
GOODS AND LIVE STOCK CARRIED Tons	1,719,720	2,040,092	1,968,331
RECEIPTS:	24.450	201 202	200 501
Passenger Traffic £	341,478	381,295	380,721
Parcels, Horses, Carriages, and Dogs £ Goods and Live Stock £	41,487 870,579	48,797 970,684	56,511 983,878
Wharfage and Jetty Dues £	59,253	66,416	62,663
Other Receipts £	40,907	54,237	69,712
Total Receipts £	1,353,704	1,521,429	1,553,485
WORKING EXPENSES: Permanent Way and Works (including Electrical and £ Interlocking Expenses). Locomotive and Waggon Charges £ Traffic Charges £ Other Charges (including Compensation) £	221,451 497,188 296,045 30,236	246,931 670,485 306,408 32,546	265,548 642,808 312,364 27,153
TOTAL WORKING EXPENSES £	1,044,920	1,256,370	1,247,873
NET EARNINGS £	308,784	265,059	305,612
Receipts per train mile run	6s. 6.74d.	6s, 9d,	6s. 8·85d.
. average mile worked £	999	1,122	1.083
Working Expenses per train mile run	5s. 0.78d.	5s. 6.89d.	5s. 4.95d.
" " average mile worked £	771	927	870
ROLLING STOCK:			
Locomotives No.	229	274	316 264
Passenger carriages ,,	258	260 5 995	5,694
Waggons and brake vans "	4,819	5,285	,
TOTAL COST OF CONSTRUCTION AND EQUIPMENT £	7,098,239	7,410,426	8,141,782
Cost of Construction and Equipment per average mile worked £	5,239	5,465	5,678
Tramways.			
Y A Y	٥,	.,	81
Length of Line open for Traine at end of Year £ Working Expenses	1,981 2,285	1,798 2,638	2,211 2,161

Note.—There were also 627 miles of private railway lines open at the end of each of the above mentioned years. In 1903, the receipts amounted to £72,840 and the expenses to £55,121. Further particulars in regard to these private lines are not available.

No. 27.—EXTENT of CROWN LANDS in Town and Suburban and in Rural Districts Finally Alienated in each of the Years 1901, 1902, and 1903, and Total Extent of Land Finally Alienated and Unalienated at the end of those Years.

	Extent	OF LAND	FINALLY A	LIENATEI	DURING T	HE YEAR.	TOTAL EXTENT AT END OF YEAR.						
YEARS,	Tow	LANDS.		Ru	RAL LAND	s. (a)	Dinalla	In process		Other Un-			
	No. of Lots.	Total Extent.	Amount realized.	No. of Lots,	Total Extent.	Amount realized.	Finally Alienated.	Alienation.	or Licensed. (b)	alienated.			
1901	1,383	Acres. 938	£ 41,584	53	Acres. 5,454	£ 191	Acres. 3,468,878	Acres. 6,116,266	Acres. 97,455,927	Acres. 517,547,729			
1902	1,305	1,105	33,504	118	47,742	30	3,517,724	6,338,868	112,129,599	502,602,609			
1903	1,099	1,055	24,468	100	127,359	(0)	3,646,139	6,901,918	135,678,028	478,362,715			

(a) Including free grants.(b) For further details, see the next Table.(c) The purchase money was paid as rent in previous years.

H

No. 28.—Number of Holdings and Extent of Land Conditionally Alienated, and of Land held under Lease of License, at the end of each of the Years 1901, 1902, and 1903.

	Numbi	er of Hold	DINGS.	T	OTAL EXTENT	•
	1901.	1902.	1903.	1901.	1902.	1903.
Conditionally Alienated—in process of Alienation: Conditional Purchases Homestead or Grazing Leases and Free Farms. Poisoned Land Leases and Licenses (a) Other (b) TOTAL (b)	7,798 2,046 141 500	9,110 2,711 145 554 12,520	11,795 4,395 108 602	Aores. 1,349,551 569,880 1,306,270 2,890,562 6,116,266	Acres. 1,550,530 827,839 1,061,173 2,899,326 6,338,868	Aéres: 2,003,288 1,287,630 700,345 2,910,655 6,901,918
. Held under Lease or License:			<u></u>			
Pastoral Leases	2,953	3,249	3,715	96,508,549	111,165,639	134,687,972
Timber Leases and Licenses	56	60	64	865,180	889,540	904,260
Mineral Leases (d)	,	Not stated.		71,949	67,309	80,759
Other (c)	2,475	2,783	3,010	10,249	7,111	5,037
Тотац				97,455,927	112,129,599	135,678,028

No. 29.—EXTENT of LAND under VARIOUS KINDS of CROPS, and TOTAL YIELD thereof and AVERAGE YIELD PER ACRE, in each of the Years ended February, 1902, 1903, and 1904.

		LAND	UNDER C	rops.	Тот	TAL PROD	оск.	AVERA	GE YIELD ACRE.	PER
KIND OF CROPS.	ļ	1902.	1903.	1904.	1902.	1903.	1904.	1902.	1903.	1904.
					Years	ended Feb	ruary.			
Wheat		Acres. 94,710	Acres. 92,398	Acres. 137,946	Bshls. 956,886	Bshls, 985,559	Bshls. 1,876,252	Bshls. 10·1	Bshls. 10·7	Bshls. 13.6
Barley]	2,669	3,783	3,609	34,723	46,255	53,227	13.0	12.2	14.7
Oats		9,751	10,334	14,568	163,654	167,882	258,503	16.7	16.2	17:7
Maize	••• (513	109	163	5,203	2,110	2,487	10-1	19•4	15:3
Rye		369	463	445	2,933	4,419	8,970	7:9	9.5	8.9
Peas and Beans (dry)		349	409	593	3,905	5,557	7,342	11:2	13.7	12.4
Potatoes	•••	1,829	2,084	1,823	Tons. 5,739	Tons. 6,488	Tons. 4,542	Tons. 3·1	Tons. 3·1	Tons. 2.5
Root Crops:	•••	164	88	93	877	237	342	2.3	2.7	3.7
Mangold Wurzels	•••	66	60	65	313	479	494	4.7	8.0	3.7
Other root crops		68	70	79	77	195	249	1:2	2.8	3.1
Hay		92,654	105,791	109,002	89,729	94,007	121,934	0.9	0.9	1.1
Green Forage		1,563	636	672	_	-	-	-	-	-
Vines: For wine-making		1,710	1,660	1,530	Galls, 185,785	Galls. 158,853	Galls. 138,371	Galls. 108·6	Galls. 95.7	Galls 90·4
"table use …	•••	1,057	1,181	1,177	_	_	-	-	-	-
Not bearing		862	684	617	-	_	_	-	-	-

⁽a) Leases and Licenses granted for lands infested with poisonous plants.
(b) The areas shown are inclusive of the Midland Railway Concessions of 2,768,810 acres.
(c) Mostly selections of land in gold field areas.
(d) Inclusive of Gold Mining and Miners' Homestcad Leases, but exclusive of 242 acres held under "Mining on Private Property Act of 1898." For further details respecting gold-mining leases, &c., see Table No. 33.

No. 30.—NUMBER of EACH KIND of LIVE STOCK at the end of each of the Years 1901, 1902, and 1903.

	Y·EA	rs.		Horses.	Mules and Donkeys.	HORNED CATTLE.	Ѕнеер.	GOATS.	Camels.	Pigs.
			:	No.	No.	No.	No.	No.	No	Yo.
1991	•••	•••		73,710	361	398,547	2,625,855	8,424	2,747	61,052
1902		•••		80,158	505	437,136	2,704,880	11,522	1,519	52,883
1903		•••		82,747	600	497,617	2,600,633	14,120	2,031	50,209
										,

No. 31.—NUMBER of the undermentioned MANUFACTORIES, &c., and AVERAGE NUMBER of WORKPEOPLE EMPLOYED therein, together with the QUANTITY of GOODS PRODUCED, in each of the Years 1901, 1902, and 1903.

Description of Manufactories, &c.	FAC	MBER TORIE Vorks	s or	OF V E (i	AGE N VORKPI MPLOYI including Innager erseers, Clerks)	ED ng rs, and	MATERIALS USED AND CLASSES OF GOODS PRODUCED.		Quantities	
	1901.	1902.	1903.	1901.	1902.	1903.		1901.	1902.	1903.
Boot and Shoe Factories	19	15	16	352	284	290	Boots and Shoes made Pairs Boot and Shoe Uppers made (other than for Factory use).	264,768 12,851	212,768 6,016	221,775 6,752
Brickworks and Pot- tories.	28	31	37	358	485	540	Bricks made No. Pipes, tiles and pottery £ made.	30,160,162	37,721,897	45,576,179 1,050
Breweries	32	34	35	392	440	129	Sugar used Cols. Malt , Bushels Hops , Lbs. Beer and Stout made Gallons	24,921 152,355 257,225 4,225,037	26,815 162,006 265,758 4,780,058	26,108 159,278 254,905 4,943,450
Flour Mills	16	16	14	132	94	101	Wheat ground Bashels Flour made Tons Bran , Bushels Pollard , ,	493,263 10,278 282,900 157,520	576,781 11,840 334,862 207,794	685,652 13,711 437,846 240,009
Gas Works	2	3	2	54	61	85	Gas made1,000 Cubic Feet Coke produced Tons	56,555 2,805	57,757 3,766	59,894 2,391
Saw Mills (Forest)	23	27	29	3,051	-,978	2,773	Timber sawn 1,000 Sup. Feet	122,414	124,005	126,730
Soap and Candle Works	5	4	5	67	! 75	67	$ \begin{cases} \text{Tallow used } \dots & \dots & \textit{Cwts.} \\ \text{Soap midle} & \dots & \dots & \dots \\ \text{Candles made} & \dots & \textit{Lhs.} \end{cases} $	7,960 20,315 1,737,292	10,300 22,782 1,866,725	9,071 27,232 1,789,106
Tanneries	4	3	2	42	43	58	(Hides tanned No. Skins , ,	12,852 11,450	10,730 6,100	16,260 38,800
Tobacco and Cigar Works.	3	4	4	93	105	106	Cigarettes, Cigarettes, Cigarettes, Cigarettes, Cigarettes Cigarette	124,785 115,855 1,140,611 4,206,000	137,776 94,393 1,054,976 2,804,000	75,851 61,404 902,700 215,000

Note,—For various other manufactories, &c., showing number of works and average number of workpeople employed, see the next Table.

H 2

No. 32.—Number of various kinds of Manufactories, &c., and Average Number of Workpeople Employed therein in each of the Years 1901, 1902, and 1903.

DESCRIPTION OF MANUFACTORIES, &c.		Number of ctories or		or Wor	ERAGE NUM KPEOPLE E: g Managers, and Clerks	MPLOYED Overseers,
	1901.	1902.	1903.	1901.	1902.	1903.
Connected with Food and Drink, or the Preparation thereof:						
Aërated Water and Cordial Factories	54	62	61	314	331	352
Bakeries	53	54	51	337	350	346
Butter and Biscuit Factories	(a) 3	2	2	(a) 46	66	78
Confectionery Works	5	5	4	77	86	88
To and Defineration World	l š	5	6	64	66	70
Ton District Conserved Windows Wester	l <u>"</u>	3	4		54	58
Clothing and Textile Fabrics:		"	•	1	1	""
T	28	42	38	332	458	467
	20	122	2	002	10	49
Shirt and Whiteworking Establishments				770	891	
Tailoring Establishments	59	63	55	170	001	850
Metal Works, Machinery, &c.:	l _		_		100	l
Agricultural Implement Works	5	4	3	47	40	41
Electrical Engineering and Electric Light and Power Works	14	12	12	211	216	217
Engineering Works, Iron Works, Foundries, Plumbing and Tin-	44	44	44	1,304	1,041	942
smithing Establishments.		l				i
Railway and Tramway Workshops	4	4	4	950	1,095	1,068
Miscellaneous:	_	i i	1		1 '	1 '
Carriages and Saddlery :		İ		l .		
Coach and Waggon Building and Blacksmithing Establishments	34	41	42	316	373	344
Saddlery and Harness Making Establishments	10	l î	8	123	124	118
	17	18	l 19	229	273	293
Printing, Bookbinding, Engraving and Rubber Stamp Establish-	42	39	41	863	854	904
	12	1 35	1 **	000	1 001	1 301
ments.	33	(b) 30	27	629	(b) 649	769
Sawmills (Town) and Joinery Works. (See previous Table for	00	(0) 30		020	(0) 033	100
Forest Saw Mills.)	1	1			1	l
Ships and Boats:	l _	1 -	۱ ,	ł	76	١
Dock, Slip and Boatbuilding Works	5	7	8	44	76	91
Stone, &c.:	1.	l .	١ .		1	1
Lime Works	13 1	4	8	254	100	117
Quarries	1 6 447 3	1 8	7)	78	69

Note.—For various other manufactories, &c., showing quantities of goods produced therein, see the previous Table.

(a) Including Bacon and Fish-preserving Factories.

(b) Including one Cooperage Manufactory, not separately distinguished.

No. 33.—STATISTICS of the GOLD FIELDS for each of the Years 1901, 1902, and 1903.

		LEASES I	MINING N FORCE,	AVER		MBER OF OYED.	Men			Go	LD OBTAIN	ED.	
			1	Lo	de.			QUANTITY		QUAN	ITITY.		
YEARS	s.	No.	Area.	Above	Below	Alluvial.	TOTAL.	OF ORE TREATED.	From Quartz.	Alluvial and Dollied.	Тот	AL.	VALUE.
				Ground.	Ground.				Gross.	Gross.	Gross.	Fine.	
1901		2,503	Acres. 34,498	8,130	8,625	3,016	19,771	Tons. 1,572,808	Ozs. 1,810,277	Ozs. 31,221	Ozs. 1,841,498	Ozs. 1,669,072	£ 7,089,768
1902		2,424	32,570	8,435	9,390	2,651	20,476	1,888,950	2,087,044	30,197	2,117,241	1,819,308	7,727,93
1903		2,328	30,415	7,980	9,349	3,387	20,716	2,160,657	2,310,117	25,308	2,335,425	1,979,000	8,407,53
			l			<u> </u>							

Note.—The production figures given in the above Table show the weight of gold obtained as reported to the Mines Department. The quantity and value of gold bullion entered for export and received at the Perth Branch of the Royal Mint were as follows:—

		·			Quar	ntity.	Value.
		Years.			Gross.	Fine.	varue.
1901					Ozs. 1,879,391	Ozs. 1,703,417	£ 7,235,653
1902		•••			2,177,441	1,871,037	7,947,662
1903	•••	•••	•••		2,436,311	2,064,801	8,770,719

⁽a) Inclusive of Leases taken up under the "Mining on Private Property Act of 1898."

No. 34.—QUANTITY and VALUE of VARIOUS MINERALS, other than GOLD, PRODUCED, and AVERAGE NUMBER of PERSONS EMPLOYED in MINING ABOVE AND BELOW GROUND in the STATE, in each of the Years 1901, 1902, and 1903.

	(TITANUÇ	Y AND VA	LUE PR	ODUCED,	•		Λ				ersons i w Grou		ED	
MINERAL.	-	Quantity	•		Value.		Above.	Below.	Тотаь.	Above.	Below.	Тотаь.	Above.	Below.	Тотль.
	1901.	1902.	1903.	1901.	1902.	1903.		1901.] [1902.			1903.	
Black Tin	Tons. 734	Tons. 620	Tons.	£ 40,000	29,783	£ 55,890	347	66	413	190	59	249	231	6.J	294
Coal	117,836	140,884	133,427	68,561	86,188	69,128	104	279	383	84	281	368	94	308	402
Copper Ore	9,960	2,262	20,526	69,900	8,090	56,541	172	149	321	53	60	113	95	98	193
Iron Stone	20,569	4,800	220	13,216	2,040	88		ı		N	ot state	ed.			,
	!	1			•		1		!		1	:			

No. 35.—AVERAGE WHOLESALE PRICES of VARIOUS ARTICLES at PERTH in each of the Years 1901, 1902, and 1903.

					Average Wholesale Prices. (a)
		ART	icles.		1901. 1902. 1903.
Butter Cheese Ducks Eggs Flour Fowls Geese Hams Potatoes Turkeys—Go	bblers			 per Lb. " per Pair per Posen per Ton per Pair per Lb. per Ton per Pair per Ton per Pair	$\begin{array}{c ccccccccccccccccccccccccccccccccccc$

⁽a) The above prices have been compiled from reports of produce sales published in the Perth daily papers.

No. 36.—Rates of Wages paid for various Descriptions of Agricultural and Pastoral Labour in the South Western Portion of the State in each of the Years 1901, 1902, and 1903.

[From Part V. of the Statistical Register of Western Australia.]

	,											Rat	ES O	r v	WAG	ES.											
DESCRIPTION OF LABOUR.				1	901								19	002.									190:				
	MA	XIM	UM.	Mrs	NIM	UM.	Av	er.	GE.	MA:	CIM	ľM.	Mis	171	UM.	Αv	ERA	GE.	Ma:	KIN	UM.	M	NIN	OM.	Av	ERA	GE
AGRICULTURAL AND PAS-	£	s.	d,	£	s.	d.	æ	s.	d.	£	х.	d.	£	·.	d.	£	s.	d.	£	s.	d.	£	s.	d.	£	s.	d.
Dairy Maids, Found per Week General Farm Found	-	5 10	-	_	10 15		1	15 0	-		0 10	0	1 -		6		15 0	-			0	1		0	l	15 0	-
General Farm Not Labourers found "		10			10	0	2	0	0	3	0	0			0	2	2	0	2	2	0	1	0	0	2	0	0
Hand Mowers, Found " " Not found per Acre	0	10	0	1 0		0	0		0	}		,	,		,		No	ot st	ated.		o)	ı D	* * * */*	ech	l Pe	» • <i>n</i>	ool.
Married Found per	108	0	0	52	0	0	75	0	0	80	0	0	70	0	0	70	0	0			Ġ			0			6
Farms and Not Stations found "	150	0	0	90	0	0	110	0	e	117	0	0	78	0	0	91				10		1	10		1	15	0
Ploughmen, Found per Week "Not found" "Shearers, Not found per 100 Sheep	3	10 0 5	0		0 10 18		1 2 1		0 0 6	3	10	0 0 6	1	15	0	1 2 1			1 2 1	10 2 5	0 0 0	1 1	0 15 0	0	1 2 1		0 6
Sheep Washers, Found per week	1	10	0	1	0	0	1 2	$\frac{0}{2}$	0	1	10		l Yot s			1	10	0	1 2 Per		Ó			0 0 eck.	1 2 Pe		0 0 cek
Shepherds, Found per Annum Stockmen, Found ,, Boundary Riders, !	65	-	0	30		Ü	45 52	0	0		0	0	36	0	0	52	0	0	1	7 10	0	0	14		0	15 0	0
Found "	60	0	0	40 	0	0	52	0	0	78	0	0	30	0	0	62	0	0	1	5		'	- 11	U	i 0	18	0

Note .- The term " found " includes both board and lodging,

No. 37.—Rates of Wages paid for various Descriptions of Labour in the South Western Portion of the State in each of the Years 1901, 1902, and 1903.

[From Part VI. ("Industrial Establishments," &c.) of the Statistical Register of Western Australia.]

			RATES OF WAGES.	
DESCRIPTION OF LABOUR.	1	1901.	1902.	1903.
	MAXIMUM	MINIMUM. AVERAGE.	MANIMUM, MINIMUM, AVERAGE.	MAXIMUM. MINIMUM. AVERA
REATING RAW MATERIALS THE PRODUCT OF PASTORAL PURSUITS: Tanneries: Beamsmen Curriers per Week Tanners ,	£ s. d.	£ s. d. £ s. d. 2 10 0 2 10 0 1 16 9 2 10 0	$\begin{array}{c ccccccccccccccccccccccccccccccccccc$	$\begin{array}{c ccccccccccccccccccccccccccccccccccc$
ONNECTED WITH FOOD OR DRINK, OR THE PREPARA- TION THEREOF: AGrated and Cordial Factories: Cordial makers per Week Bottlers " Jam, Pickles, &c., Works:	Ξ		3 10 0 2 11 0 3 0 0 2 0 0 1 16 0 2 0 0	
General Hands per Week		2 10 0	4 0 0 2 10 0 2 10 0	2 8
CLOTHING AND TEXTILE FAR- RICS: Tailors and Clothiers: Cutlers per Week	7 0 0			
General Tailors , Tailoresses	7 0 0			
Dressmakers (General)	2 0 (0 10 0 1 5 0	2 10 0 0 10 0 1 5 0	2 10 0 0 15 0 1 7
Machinists (Dress: makers) " Milliners (General) ,	1 7 6			
ENGINEERING WORKS, IRON- WORKS, FOUNDRIES, &c.: Blacksmiths per Week		2 5 0 3 6 0	410 0 214 0 3 6 0	1 16 0 2 14 0 3 6
Strikers Boilermakers Carpenters Fitters Furnacemen Labourers Machinists	2 14 0 4 0 0 3 12 0 4 10 0 2 14 0 2 17 0	$ \begin{array}{c ccccccccccccccccccccccccccccccccccc$	1 1 0 3 6 0 3 12 0 3 12 0 2 14 0 3 6 0 4 10 0 3 0 0 3 6 0 - 3 0 0 3 6 0 2 14 0 2 0 0 2 5 0	4 1 0 2 14 0 3 12 4 1 0 2 14 0 3 6 4 4 0 2 14 0 3 6 3 0 0 2 8 0 2 13 3 0 0 2 2 0 2 5
Moulders , Turners ,,	4 0 6			
I ISCELLANEOUS TRADES: Boot and Shoe Factories: Clickers per Weck Makers "	3 10 6 ; 4 4 6	$\begin{array}{c ccccccccccccccccccccccccccccccccccc$	3 5 0 1 15 0 2 15 0 3 5 0 1 15 0 2 15 0	$\begin{array}{c ccccccccccccccccccccccccccccccccccc$
Brick Works: Brickmakers " Burners "	3 0 0 3 12 0			
Cabinet makers "	4 0	0 1 10 0 3 0 0	4 10 0 1 10 0 3 0 0	4 4 0 1 10 0 3
Carriage and Saddlery Factories: Bodymakers per Week Trinnmers , Painters , Wheelwrights , Saddlemakers , Harnessmakers ,		$egin{array}{c cccc} 0 & 2 & 0 & 0 & 3 & 0 & 0 \\ 0 & 2 & 0 & 0 & 3 & 0 & 0 \\ 0 & 2 & 8 & 0 & 3 & 0 & 0 \\ 0 & 2 & 10 & 0 & 2 & 15 & 0 \\ \end{array}$	3 15 0 2 14 0 3 0 0 3 15 0 2 8 0 3 0 0 3 15 0 2 8 0 3 0 0 3 2 5 0 2 5 0 2 15 0	$ \begin{array}{c ccccccccccccccccccccccccccccccccccc$
Printing, &c., Establishments : Compositors per Wrek Linotype Operators ,, Lithographers ,,			$\begin{array}{c ccccccccccccccccccccccccccccccccccc$	
Quarrymen "	2 14	0 2 8 0 2 14 0	3 6 0 2 2 0 2 14 0) 3 :
Saw Mills (Forest): Sawyers , Saw Sharpeners ,	1 0			4 0 0 2 11 0 3 6

No. 37.—RATES of WAGES PAID for VARIOUS DESCRIPTIONS of LABOUR in the SOUTH WESTERN PORTION of the STATE in each of the Years 1901, 1902, and 1903—continued.

[From Part VI. ("Industrial Establishments," &c.) of the Statistical Register of Western Australia.]

	1 1		RATES OF WAGES.	
DESCRIPTION OF LABOUR.		1901.	1902.	1903.
	Maximum.	Minimum. Average.	Maximum, Minimum, Average,	Maximum. Minimum. Average.
Miscellaneous Trades—cont. Saw Mills (Town), Joinery, &c., Works:	£ s. d.	£ s. d. £ s. d.	£ s. d. £ s. d. £ s. d.	\mathfrak{L} s, d, \mathfrak{L} s, d, \mathfrak{L} s, d,
Carpenters per Week Joiners n Sawyers n	3 18 0 4 0 0 3 6 0	$\left \begin{array}{ccccc} 3 & 0 & 0 & 3 & 6 & 0 \\ 2 & 10 & 0 & 3 & 6 & 0 \\ 2 & 8 & 0 & 3 & 0 & 0 \end{array}\right $		$ \begin{array}{c ccccccccccccccccccccccccccccccccccc$
Ship and Boat Building, &c.: Boat Builders per Week Shipwrights ,	3 12 0 3 12 0	1 16 0 3 0 U 2 8 0 3 0 0		
RAILWAY AND TRAMWAY EM- PLOYEES: Guards per Week	3 6 0	2 8 0 2 18 6	3 12 0 2 11 0 3 0 0	3 12 0 2 11 0 3 0 0
Loco. Engine Drivers "	1 10 0	1	1 10 0 3 6 0 3 17 6 3 0 0 2 8 0 2 15 6	1 10 0 3 6 0 3 19 0 3 0 0 2 8 0 2 15 6
Loco. Firemen ,, Porters ,,	3 0 0	$\begin{array}{c ccccccccccccccccccccccccccccccccccc$	3 0 0 2 8 0 2 15 6	
Shunters ,,	3 12 0	2 2 0 2 8 0	0	3 0 0 2 5 0 2 12 6
Signalmen ,, DOMESTIC SERVANTS (with	3 6 0	2 2 0 2 16 0	3 12 0 2 2 3 3 0 0	3 12 0 2 2 0 2 17 0
Board and Lodging): Coachmen per Week	2 0 0	0 15 0 1 5 0	1 10 0 0 15 0 1 5 0	2 0 0 0 15 0 1 5 0
Females: Cooks , General Servants , House and Par- } lourmaids / "	3 10 0 2 0 0	1 0 0 1 10 0 0 10 0 1 0 0 0 12 6 0 15 0		1100 0 80 100

No. 38.—RATES of WAGES for VARIOUS CLASSES of MINING LABOUR on CERTAIN GOLDFIELDS of the STATE during the Year 1902, and AVERAGE RATE of WAGES paid to all classes in each of the Years 1900, 1901, and 1902.

[From the Report of the Department of Mines.]

	Direct	ertio	N OF	Lanou	ıt.							1	-		-
						ļ	Çoc	olgar	die.	Moun	t Ma	rgaret.	Mu	rchi	ion.
·							£	<i>z</i> ,	d,	E	3.	d.	£	<i>s</i> .	d.
Miners :— Above Ground Below Ground		•••		•••	•••	per Week	3 3	10 0	0	3	10 0	U 0	:: ::	10 15	0
Engine Drivers		•••				,,	1	0	0	1	10	Q	1	0	0
Mechanics		•••	•••		•••	.,	4	10	0	1	10	O	ı	O	O
Carpenters	•••		•••	•••		**	ı	10	U		10	0	4	U	0
Labourers	•••	•••	•••	•••	•••	"	3	0	Q	3	10	0	3	5	0
						/ 1900	•,	11	3		.,	10	3	14	3
AVERAGE W			es of	WAG	es for	1	3		3	4	2	1	1	2	2
02225	•••••		•••			1902	3	15	9	4	2	10	3	15	9

Note.-Later particulars are not available.

H 4

No. 39.—Abstract of Meteorological Observations taken at the Perth Observatory (197 feet above sea-level) in each of the Years 1902 and 1903.

				Temperatu	JRE OF TH	E AIR IN T	HE SHADE	•	ME Humi	DITY	RAIN	D177
Mon	rns.			1902.			1903.		(Complet tion =	e Satura- = 100).	IMIN	FALL
			Absolute Maximum.	Absolute Minimum.	Mean.	Absolute Maximum.	Absolute Minimum.	Mean.	1902.	1903.	1902.	1903,
January			Deg. Fah.	Deg. Fah. 51	Deg. Fah. 70°3	Deg. Fah. 106	Deg. Fah. 53	Deg. Fah. 74'6	Per Cent. 56	Per Cent. 53	Inches. 0.0	Inches.
February			94	48	70.6	104	ចិតិ	75°5	59	50	0·1	0.0
March		•••	104	53	74.6	98	46	66.8	56	59	0.1	0.2
April			88	51	67:1	86	44	62.8	62	68	0.2	2.2
May		•••	81	40	61.0	80	44	61.2	72	68	4.9	1.0
June	•••	•••	. 70	40	55.6	70	42	57.6	73	75	g·7	6.2
July	•••	•••	68	38	54.2	67	41	54.8	73	74	10.9	5.0
August		•••	80	41	580	77	40	55.4	63	75	0.2	9.3
September		•••	78	43	57·8	76	41	56.8	73	73	5.2	7.7
October		•••	85	44	59.4	90	41	60.6	69	69	1.2	2.2
November	•••		91	48	65.3	97	51	66.6	62	59	0·1	1.3
December	•••	•••	90	50	66.8	95	50	71.1	64	57	0.2	0.6
For T	не Үе	AR	101	38	63-1	106	-10	63.7	64	64	27.1	35.7

AUSTRALIA:—TASMANIA.

No. 1.—Area, and Population of each Sex according to the Census taken in each of the Years 1891 and 1901, and as estimated on 51st December, 1903.

1	Value	POPULATION.
AREA.	YEARS.	Males. Females. TOTAL.
Sq. Miles.	1891 (Consus)	77,560 69,107 146,667
26,215	1901 (Census) 1903 (Estimated)	89,624 82,851 172,475 93,078 86,409 179,487

Note-The population of Hobart and Suburbs at the Census of 1901 was 34,626.

No. 2.—Number of Births and Deaths of each Sex, and of Marriages, in each of the Years 1901, 1902, and 1903.

		Births.			DEATHS.		
YEARS.	Males.	Females.	TOTAL.	Males.	Females.	Total.	MARRIAGES,
1901 1902 1903	2,570 2,604 2,570	2,360 2,481 2,510	4,930 5,085 5,030	1,001 1,014 1,136	813 870 980	1,814 1,914 2,116	1,338 1,313 1,344

No. 3.—Number of Immigrants and Emigrants of each Sex from and to various Countries in each of the Years 1901, 1902, and 1903.

			Immigrants			EMIGRANTS. (a))
Countries.		1901.	1902.	1903.	1901.	1902.	1903.
United Kingdom Australian States New Zealand South Africa		285 23,991 808 —	693 25,683 911 263	399 23,810 950 4	89 22,311 1,086 265	100 23,331 834 307	58 22,214 875 58
Males Females		15,598 9,486	17,525 10,025	15,505 9,658	14,790 8,961	15,265 9,307	11,309 8,896
TOTAL	•••	25,084	27,550	25,168	23,751	24,572	23,205

Nates.—The number of males and females who migrated from and to each country cannot be separately stated.

There was no State-assisted Immigration during any of the above-mentioned years.

(a) Stated in the original returns to be under-estimated by about 12 or 13 per cent.

No. 4.—NUMBER of PUBLIC SCHOOLS AND TEACHERS, AVERAGE NUMBER of SCHOLARS of EACH SEX on the ROLLS, and AVERAGE DAILY ATTENDANCE, in each of the Years 1901, 1902, and 1903.

		Number	Number of		NUMBER OF ON THE ROLLS			E DAILY ATT OF SCHOLARS	
YEAT	RS,	Schools.	TEACHERS (a).	Males.	Females.	TOTAL.	Males.	Females.	TOTAL.
1901	•••	338	570	10,276	8,960	19,236	7,690	6,569	14,259
1902		349	588	10,458	9,095	19,553	7,818	6,723	14,541
1903	•••	346	592	9,883	8,713	18,596	7,445	6,418	13,863

(a) Exclusive of 90 pupil teachers and paid monitors in 1901 and 1902 and 99 in 1903.

21405-1

No. 5.—Number of Persons brought before the Magistrates' Courts, and Number of Persons Convicted and Acquitted in the Superior and Inferior Courts, in each of the Years 1901, 1902, and 1903.

Number of Pers	ons Ai	PPREHE	NDED	or Summon	ED	•			$$ $ \begin{cases} 1901 \\ 1902 \\ 1903 \end{cases}$	5,499 6,171 5,975
					Number	ог Рег	sons (Convicted.		NUMBER OF
		Ye.	ARS.	For Offences against the Person.	For Offences against Property.	Offe	or ences inst Order.	For other Offences.	Total,	PERSONS ACQUITTED OR DISCHARGED
	ſ	1901		180	430	3,2	34	625	4,469	963
Inferior Courts	{	1902	•••	110	426	2,5	83	(b) 1,830	4,949	1,149
	Ų	1903	•••	137	371	2,1	37	1,932	4,877	1,013
	ſ	1901		11	16	1.	1	2	39	20
Superior Courts	{	1902	•••	7	11		1	0	28	14
	Ų	1903	•••	18	29			4	51	16

⁽a) Inclusive of persons convicted for offences against both person and property.(b) The increase was principally due to charges relating to revenue and public welfare.

No. 6.—Number of Civil Cases Tried in the Supreme Court, and of Actions in Courts of Requests and Courts of General Sessions, and Total Amount awarded by Juries in each of the Years 1901, 1902, and 1903.

		St	јрвеме Соп	RT.		_		
Years.		DINARY DICTION.	"Smalt.	Debts" Juri	sdiction.		F REQUESTS A FENERAL SESS	
	Cases.	Amount Awarded.	Cases.	Amount sued for.	Amount Awarded.	Cases.	Amount sund for.	Amount Awarded,
	No.	£	No.	£	.£	No.	£	£
1901	7	850	147	9.777	4,080	4,023	46,310	21,990
1902	7	1,857	314	16,773	7,208	3,395	43,388	19,087
1903	7	1,675	153	12,863	5,407	2,841	39,630	17,230
		<u> </u>						

No. 7.—NUMBER of PETITIONS and DECREES GRANTED for DIVORCE, &C., in each of the Years 1901, 1902, and 1903.

	N	umber of Pi	etitions.	·	Numb	ER OF DECRE	ES GRANTI	ED.	
Years.	For Dissolution of Marriage.	For Judicial Separation.	For Alimony.	TOTAL.	For Dis- solution of Marriage.	For Judicial Separation.	For Alimony.	TOTAL.	PROTECTION ORDERS.
		İ							i i
1901	 11	_	_	11	11	-	-	11	-
1902	 7	2	1	10	3		_	3	-
1903	 3	_		3	3	! _	_	3	_

	,		Fi	NDINGS O	F THE JURI	ES AT C	oroners' I	NQUESTS.		•
Sex.	YEARS.	Murder.	Man- slaughter and Justifiable Homicide.	Suivide.	Accidental Death.	Found Dead.	Injuries causes Unknown	Excessive Drinking.	Other Causes,	TOTAL.
Males { Females {	1901 1902 1903 1901 1902 1903	$\begin{array}{c} \frac{2}{1} \\ \frac{2}{3} \end{array}$	2 - 2 1	13 8 13 1 3	34 30 47 6 7 8	2 6 15 1 2 2	1 7 -	2 1 2 -	24 24 24 17 13 16	80 69 109 27 27 27 31
TOTAL	1901 1902 1903	4 4	2 2 1	14 11 13	40 37 55	3 8 17	1 7	2 1 3	41 37 40	107 96 140

No. 9.-Number of Persons adjudicated Bankrupt, and Number of Liquidations by ARRANGEMENT, with the TOTAL AMOUNT of ASSETS and LIABILITIES in each case, in each of the Years 1901, 1902, and 1903.

1	Persons	Adjudicated 1	BANKRUPT.	Liquidat	IONS BY ARRAI	EGEMENT.
YEARS.	Number.	Assets.	Liabilities.	Number of Petitions, (a)	Assets.	Liabilities.
1901	7	£ (b) 508	£ (b) 2,439	62	£ 14,757	£ 41,319
1902	5	3,792	6,018	55	25,770	38,195
1903	5	(c) 33	(c) 1,212	72	5,279	15,016

(a) Of these petitions, 15 were not proceeded with in 1901, 16 in 1902, and 30 in 1903.
(b) Exclusive of the particulars of 1 person adjudicated bankrupt, no statement being filed.
(c) Exclusive of the particulars of 2 persons adjudicated bankrupt, no statements being filed.

No. 10.-NUMBER and AMOUNT of MORTGAGES and of BILLS of SALE REGISTERED in each of the Years 1901, 1902, and 1903.

	Mortgages	REGISTERED.	BILLS of SALE	REGISTERED. (a)
YEARS.	Number.	Amount.	Number.	Amount Secured.
		£		£
1901	1,478	596,971	221	62,113
1902	1,478	777,688	206	158,147
1903	1,817	1,005,055	255	66,544

(a) Including Renewals.

No. 11.—Total Gross Amount of the Public Revenue and Expenditure in each of the Years 1901, 1902, and 1903.

E £ Revenue (a) (b) (c) 954,312 896,593 1,024,436 Expenditure (b) (c) 977,976 987,246 1,020,083	 1901.	1902.	1903.
	954,312	896,593	1,024,436

(a) Exclusive of amounts raised by loans,
(b) Exclusive of expenditure from loans and payments to Sinking Fund.
(c) Inclusive of Commonwealth Revenue and Expenditure in respect of Tasmania. For details for 1903, see the next Table.

21405-1

H 6

No. 12.—Gross Amount of the various Branches of the Public Revenue and Expenditure during the Year 1903.

BRANCHES OF REVENUE.	Gross Amount.	BRANCHES OF EXPENDITURE.	GROSS AMOUNT.
STATE REVENUE,	£	STATE EXPENDITURE.	£
Customs and Excise Stamp Duties Bank Note Duty Probate Duty Land Tax Income Tax Totalizator Tax Gools Licenses Sale of Crown Lands J. Government Property Post and Telegraphs Profit on State Savings Bank Interest on Savings Bank Investments Railways Education Rentals, &c. (a): Government Property Storage of Gunpowder Crown Lands Auriferous and Mineral Lands Auriferous and Mineral Lands Serveys of Land, &c. Statistical and Registration Departments Land Titles Department Land Titles Department Inspector of Machinery Printing Department Charitable and Medical Institutions Interest on Public Account, &c. Miscellaneous	(a) 33,831 3,262 4,750 50,881 37,529 565 219 14,270 41,143 88 (a) 1,892 12,490 218,024 13,344 13,350 12,084 2,955 5,177 1,103 9,761 5,600 12,925 4,330	Governor's Establishment Premier's Office and Executive Council Chief Secretary's Department Ministerial Audit Department Legislative (including Elections) Gustoms Defences Military Contingents to South Africa Police Gaols and Penal Establishments Hospitals and Charitable Institutions Small-pox Outbreak Judicial and Legal : Magistracy Judges Solicitor-General's and Attorney-General's Depurtments Solicitor-General's and Registration Departments Lands' Titles Department Supreme Court and Registrar of Deeds Agent-General Printing Department Printing Department Surreys of Land for Sale and Surveyors' Examination Jests and Telegraphs State Savings Bank Interest on Savings Bank Deposits Public Works: Department Roads Bridges and Jetties—Repairs, &c. Public Buildings—Repairs, &c. Miscollaneous Repairs, &c. Min Road Boards Other expenses (Museum, Libraries, &c.) Railways—Maintenance Interest Pensions and Compensation Coumission and Exchange Miscollaneous	4,283 336 7,85 3,448 3,386 2,532 3,142 12,505 (4) 141 36,134 5,582 48,429 18,547 2,132 6,145 2,963 2,952 1,620 1,456 12,046 3,485 1,268 16,051 17,413 (4) 991 10,925 1,511 2,523 973 1,675 7,540 593 67,086 2,988 166,351 340,095 14,722 3,240 14,737
Total State Revenue	552,810	TOTAL STATE EXPENDITURE	853,314
COMMONWEAL: II REVENUE. (a) Customs and Excise Posts and Telegraphs Miscellaneous	366,898 102,520 2,208	COMMONWEALTH EXPENDITURE. (a) Customs' Department Posts and Telegraphs Defences Proportion Expenses, Commonwealth 1 Government	10,250 106,699 28,161 21,659
Total Commonwealth Revenue { collected in the State }	471,626	TOTAL COMMONWEALTH EXPENDITURE CHARGED TO THE STATE	166,769
TOTAL REVENUE (inclusive of Commonwealth Revenue collected in the State)	1,024,136	TOTAL EXPENDITURE (inclusive of Commonwealth Expenditure charged to the State)	1,020,083
Receipts from Loans Raised: Treasury Bills Inscribed Stock	107,330 150,100	Payments to Sinking Fund: Reserves from Crown Lands Other contributions from revenue Loans redeemed Expenditure from Loans (for details, **e*) next Table)	19,826 6,216 167,991 167,123

Note.—Wharfage, pilotage, and harbour dues are credited to marine boards, and not to general revenue scc Table No. 19.

Ao. 19.

(a) In accordance with the provisions of the "Commonwealth of Australia Constitution Act, 1900," the Customs, Excise. Post Office, and Defence Departments were transferred to the Commonwealth Government in 1901. After deducting the proportion of Commonwealth expenses charged to the State from the sums received, the balance of revenue is returned to the State. In the above table, the Commonwealth and State Revenue and Expenditure in Tasmanic are, however, separately distinguished.

AUSTRALIA:-TASMANIA.

25

No. 13.—AMOUNT of expenditure for various Purposes from Loans in each of the Years 1901, 1902, and 1903, with the Balance of Loan-Moneys raised and unexpended at the end of those Years.

		AMOUNT EXPENDED FROM LOANS.						
Branches o	F EXPENDIT	URE.				1901.	1902.	1903.
Railways and Tramways Telegraphs Roads, Bridges, Jetties, Harbor Public Buildings Defences Other Public Works Loans to Local Bodies for Pub Other Purposes	lic Works					£ 80,948 11,520 85,989 29,788 1,738 4,067 73,717 54,227	£ 56,731 693 72,284 44,176 315 2,094 54,365 7,943	£ 37,451 70,650 25,698 1,710 28,550 3,064
Balance of Loan-moneys raise	TOTAL	nded a	 t end o	 f Year	.	341,994	238,631	360,682

No. 14.—TOTAL AMOUNT of the PUBLIC DEBT outstanding on 31st December, 1901, 1902, and 1903, with the RATES of INTEREST PAYABLE THEREON.

	NAT	URE.				Rates	Amount of Public Debt outstanding on 31st December.				
						of Interest.	1901.	1902.	1903.		
	Funder	ОЕВТ				Per cent.	£	£	£		
Debentures :	and Inscribed	Stock	•••	•••	•••	6	3,100	_	_		
"	1)	17	•••	•••		5	100	100	100		
11	**	39	•••	•••		4	4,129,600	4,101,500	4,045,820		
11	11	"	•••	•••	•••	37	4,207,107	4,054,076	4,201,617		
29	1)	,,	•••	•••		31	24,918	29,418	29,418		
**	21	"	•••	•••		3	730,910	1,043,869	934,115		
	TOTAL	•••		•••		_	9,095,735	9,228,963	9,211,070		
Treasury Bi	ills (in aid of l	Revenu	e)		•••	Not stated		_	107,330		

Note.—The balance at credit of Sinking Fund was £180,257 on 31st December, 1903.

No. 15.—Total Amount of Receipts and Payments of Municipalities in the State in each of the Years 1901, 1902, and 1903.

_			1901.	1902.	1903.
REVENUE (a) EXPENDITURE	 	 	£ 88,848 109,811	£ 103,357 107,932	£ 96,557 110,162

Note.—The figures in the above Table include receipts and payments in connection with Special Funds, &c.

(a) Exclusive of receipts from Loans.

21405—1

No. 16.—RECEIPTS and PAYMENTS of MUNICIPALITIES in the STATE during the Year 1903.

RECEIP	rs.		AMOUNT.	PAYMEN	Amount			
Local Rates (a) Miscellaneous		 	£ 56,367 39,690	Repayment of Loans Other (not specified)				£ 110,162
Total From Government		 	96,057 500					
Тотац		 	96,557					
From Loans		 	11,200	Total	•••	•••	•••	110,162

Note.—The figures in the above Table include receipts and payments in connection with Special Funds, &c.

(a) The Police Rates are brought to State Revenue Account. See Table No. 12.

No. 17.—Annual Value of Rateable Property, as shown by the Municipal and Police Valuation Rolls, in each of the Years 1901, 1902, and 1903.

							ANNUAL VALUE OF RATEABLE PROPERTY.						
	-		-			-	1901.	1902.	1903.				
Municipalities : Hobart							£ 173,813	£ 175,194	£ 179,000				
Launcesto	n		•••	•••	•••	•••	128,434	130,207	133,000				
Other			•••	•••	•••		380,792	383,344	390,067				
Town Boards				•••	•••	•••	154,101	165,937	150,828				
Police Districts		•••	•••	•••	•••	•••	175,827	186,523	204,276				
	Тота	r	•••	•••		:	1,012,967	1,041,205	1,057,171				

No. 18.—Number of Road Trusts, Receipts and Payments of the Trusts, and Length of Roads under their Control, in each of the Years ended February, 1902, 1903, and 1904.

YEA	YEARS		•	Approximate Length of					
END FEBRU	Trusts. Roads under		Roads under	From Rates.	From Government.	From other Sources.	TOTAL.	PAYMENTS.	
1902		102		Miles. 6,539	£ 21,096	£ 7,324	£ 467 ;	£ 28,887	£ 26,264
1903		102	1	6,762	21,882	7,150	912	29,944	27,579
1904		105		6,855	21,577	235	547	25,359	30,368

(a) It is stated in the original returns that the officers have been remiss, in many cases, in giving the length of the roads in their districts.

No. 19.—RECEIPTS and PAYMENTS of MARINE BOARDS in each of the Years 1901, 1902, and 1903.

						I	RECEIPTS.		* * * * * * * * *	
	YE	ARS.		Wharfage.	Pilotage.	Harbour Dues.	Government Loan and Subsidy	Other Sources.	Total.	PAYMENTS.
1901				£ 18,208	£ 1,707	£ 5,228	£ 61,800	£ 9,600	£ 96,543	£ 95,579
1902			·••	19,908	2,375	6,150	44,531	5,291	78,261	76,598
1903	•••			24,363	2,126	6,462	4,538	6,745	44,231	43,414
										1

No. 20.—RECEIPTS and PAYMENTS on account of LIGHTHOUSES in each of the Years 1901, 1902, and 1903.

	-		-,-			RECEIPTS.			
	YEAI	ts.		Light Dues, &c.	Contributions from other Governments.	Treasury Advances.	Miscellaneous.	TOTAL.	PAYMENTS.
1901				£ 6,595	£ 2,570	£	£ 206	£ 9,371	£ 9,378
1902	•••			7,396	2,808	-	164	10,368	10,461
1903	•••	•••	•••	7,315	3,928	_	204	11,447	11,270

No. 21.—Number and Tonnage of British and Foreign Vessels Entered and Cleared (including Inter-State Shipping), in each of the Years 1901, 1902, and 1903.

						ERED.					CLE	ARED.		
YEARS.			BRIT	risu.	For	EIGN.	То	Γ λ L .	Bur	risii.	For	eign.	Total	
			Vessels.	Tons.	Vessels.	Tous.	Vessels.	Tons.	Vessels.	Tons.	Vessels.	Tons.	Vessels.	Tons.
1901			805	698,710	11	7,334	816	706,014	810	720,113	10	6,268	820	726,681
1902	•••		935	841,423	29	46,062	961	887,485	916	834,156	28	45,574	944	879,730
1903	•••	•••	888	878,622	40	59,749	928	938,371	889	877,728	38	58,074	927	935,802

No. 22.—Number and Tonnage of Sailing and Steam Vessels of each Nation Entered and Cleared (including Inter-State Shipping) during the Year 1903.

			ENTE	ERED.					OLEA	RED.		
NATIONALITY OF VESSELS.	SAIL	ing.	STE	AM.	Тот	TAL.	SAIL	ING.	Ste	AM.	То	ral.
	Vessels.	Tons.	Vessels.	Tons.	Vessels.	Tons.	Vessels.	Tons.	Vessels.	Tons.	Vessels.	Tons.
British: United Kingdom Common wealth of Australia.	5 83	5,200 9,946	51 591	240,017 384,005	56 674	245,217 393,951	5 79	4,960 10,869	51 602	240,017 386,481		214,977 397,350
New Zealand Swedish Norwegian Danish	4 2 6 1	2,106 3,023 5,080 1,125	154 — —	237,348	158 2 6 1	239,454 3,023 5,080 1,125	3 2 3 1	934 3,023 2,867 1,125	149	234,467	152 2 3	235,401 3,023 2,867 1,125
German French Italian American	$\begin{bmatrix} 2 \\ 24 \\ 3 \\ 2 \end{bmatrix}$	2,026 43,321 3,256 1,918		=======================================	2 24 3 2	2,026 43,321 3,256 1,918	3 24 3 2	2,564 43,321 3,256 1,918		=	3 24 3 2	2,564 43,321 3,256 1,918
TOTAL	132	77,001	796	861,370	928	938,371	125	74,837	802	860,965	927	935,802

21405-1

No. 23.—Number and Tonnage of British and Foreign Vessels Entered and Cleared from and to each Country, with Cargoes and in Ballast, during the Year 1903.

<u> </u>					1	in BAL			,	TH CAR	10F8 137	
Countries		With (CARGOES.			In BA	LLAST.			BAL	LAST.	18
FROM AND TO WHICH ENTERED AND CLEARED.	BRIT	rish.	For	EIGN.	Bri	TISH.	For	EIGN.	BRI	TISH.	For	EIGN.
OHERRED.	Vessels.	Tons.	Vessels.	Tons.	Vessels.	Tons.	Vessels.	Tons.	Vessels	Tons.	Vessels.	Tons.
						ENT	ered.					
United Kingdom	31	158,089	4	3,412	-	_	5	8,995	34	158,089	9	12,407
British Possessions: South Africa	_	_	_		_	1	11	16,077		_	11	16,077
Mauritius	_	_	_	_	_	-	1	1,707	_	_	1	1,707
South Australia	30	3,664	_	-	6	1,051	-	_	36	4,715	-	-
Victoria	556	341,114	_	-	15	30,668	_	-	571	371,782	-	_
New South Wales	175	190,981	_	_	20	60,022	_	_	195	251,003	_	_
New Zealand	49	90,487	_		1	216	_	_	50	90,703	_	_
North America	_	_	3	3,965	_	-	9	15,671	_	-	12	19,636
Foreign Countries : Norway	_	_	2	1,804	_	_	_	_	-	_	2	1,804
France	-	-	-	-	-	-	3	6,106	-	-	3	6,106
South America	1	1,761	2	2,012			-	-	1	1,761	2	2,012
Surprise Islands	1	569	_		_		_	_	1	569		_
TOTALS OF BRITISH AND OF FOREIGN,	846	786,665	11	11,193	42	91,957	29	18,556	888	878,622	40	59,749
TOTAL (Vessels		,	857				71		928			
Tons		797,	858	ĺ		110,	513			938,	371	
	* #* 		·			CLEA	RED.			#1.T	T AND STREET, AND	TOTAL - NO
United Kingdom	22	85,356	2	2,651				1	22	05 250		0.021
British Possessions : South Africa	122	00,000		Ì	_		_	-	22	85,356	2	2,651
1			4	5,127	_	_					1 1	5,127
Hong Kong Western Australia	1	1,459	_	-	-	-	3	5,245	1	1,459	3	5,245
South Australia	-	-	-	_	_	-	1	760		-	1	760
1	33	4,622		-		-	2	3,149	33	4,622	2	3,449
New South Wales	Į.	256,764	_	_	s 3	592		7,000	472	257,356		
New Zealand		284,170 240,508		_	3	3,512	5	7,002 755	275 83	287,682	5	7,002 755
D	1	745	-,	538	_ {	_	•	199	33	745	1	538
Malden Island	'	740	1	704	_	_	_	_	. 1	140 1	1 !	701
North America	_ ;	_	_ `		_ :	_	4	7,476		_	4	7,476
Foreign Countries: New Caledonia		_	_	_			3	5,709		_	3	5,709
China	_ :				_	_	1	1,734			1	1,734
Japan	_ !		_	_	_		6	10,420	_		6	10,420
Korea	_	_	_	_	_		1	1,776	_		1	1,776
Philippines	_	_	_			_	1	1,739		_	1	1,739
South America	-			_	_		2	2,989	_	_ i	2	2,989
TOTALS OF BRITISH	878	873,624	8	9,020	11	1,104	30	49,054	889	877,728	38	58,074
(Vessels			886	∤			41		927			
TOTAL Tons		882,6				53,1				935,8		



No. 24.—NUMBER and TONNAGE of VESSELS ENTERED and CLEARED at EACH PORT (including Inter-State Shipping), with CARGOES and in BALLAST during the Year 1903.

			ENTE	ERED.	· 				CLEA	RED.		
Ports.	WITH	Cargoes.	In Ballast.		Ton	AL,	With C	ARGOES.	In Ba	LLAST.	TOTAL.	
	Vessels.	Tons.	Vessels.	Tons.	Vessels.	Tons.	Vessels.	Tons.	Vessels.	Tons.	Vessels.	Tons.
Hobart	251	437,181	62	135,811	313	572,992	284	520,480	30	49,284	314	569,764
Launceston	257	140,986	4	884	261	141,870	202	92,657	11	3,874	213	96,531
, Sub-Ports : Stanley	1 111	55,116	5	3,818	119	58,934	83	21,688	-	-	83	21,688
Ulverstone	. 4	233	-	-	4	233	5	287	-	_	5	287
Strahan	. 66	31,031	-	<u> </u>	il 66	31,031	55	17,053	-	-	55	17,053
Devonport	58	52,010	_	_	58	52,010	172	167,549	_	_	172	167,549
Burnie	107	81,301	-	_	107	81,301	85	62,930	-	_	85	62,930
Total	857	797,858	71	140,513	928	938,371	886	882,644	41	53,158	927	935,802

No. 25.—Number and Tonnage of Vessels Built and of Sailing and Steam Vessels Registered in each of the Years 1901, 1902, and 1903, and of Vessels remaining on the Register at the end of each of those Years.

TOTAL.	SAILING.	STEAM.	
	1		TOTAL.
ons. No. Tons.	No. Tons.	No. Tons.	No. Tons
,317 11 3,334	154 8,952	53 8,098	207 17,03
,610 15 2,540	151 8,979	55 9,216	206 18,22
178 9 387	150 8,741	57 9,038	207 17,78
,	317 14 3,334 640 15 2,540	317	317 14 3,334 154 8,952 53 8,098 610 15 2,540 151 8,979 55 9,216

No. 26.—Total Value of the Imports and Exports (including Inter-State Trade) (a) of Merchandise and of Bullion and Specie in each of the Years 1901, 1902, and 1903.

				(Includir	IMPORTS. ng Inter-State Tr	ade.) (a)	EXPORTS. (Including Inter-State Trade.) (a)					
		YEARS.		Merchandise.	Bullion and Specie.	Тотлі.	Merchandise.	Bullion and Specie.	Total.			
1901				 £ 1,947,248	£ 17,951	£ 1,965,199	£ 2,741,593	£ 204,164	£ 2,945,757			
1902		•••	•••	 2,218,550	224,195	2,442,745	3,071,580	172,928	3,244,508			
1903	•••			 2,556,305	37,305	2,593,610	2,717,283	125,825	2,843,108			

(a) For details of the Inter-State Trade, see the next Table.

No. 27.—TOTAL VALUE of IMPORTS and EXPORTS (including BULLION and SPECIE) from and to EACH COUNTRY, distinguishing the EXPORTS of DOMESTIC and OTHER PRODUCE, during the Year 1903.

									Exro	orts.	
	COUNTRIES.							Produce of Tasmania.	Produce of other Australian States.	Produce of other Countries.	Total.
United Kingdo	m					•••	£ 597,365	£ 606,259	£ 51	£ 578	£ 606,888
British Possess	ions:								,		
Cape Color	ıy		•••	•••		• • • •	33	16,122	3	_	16,125
South Afr	ica (a)	••	•••	•••	• .	•••	6	9,598	_		9,598
Mauritius	***	•••	•••	•••	•••	•••	561	- 310	-		219
India Ceylon	•••	•••	•••	•••	•••	•••	4,303 1,191	219 385	_		385
Straits Set		•••	•••	•••	•••	•••	31	77		_	77
British Ne	w Guine	a	•••	•••	••	•••	_	30	-		30
Western A		•••	•••	•••	•••	•••	684	49,509	115	152	49,806
South Aus Victoria	tralia	***	•••	•••	•••	•••	29,130 $1,301.418$	17,933 531,558	5,241	1,295 $22,897$	19,237 559,696
New South	Wales	•••	•••	•••	•••	•••	455,033	818,776	1,721	6,017	836,517
Queensland	1					•••	15,657	60,967	98	117	61,182
New Zeala	nd	•••	•••	•••		•••	21,527	21,263	81	315	21,659
Fiji Dominion	of Canad	in	•••	•••	•••	•••	1,361	110 67	_	-	110 67
Тота	a Briti					•				no non	
			iter-5	iato Tr	ane	•••	1,831,244	1,559,614	7,301	30,793	1,597,738
	Exclud	_	••	"	,	•••	29,022	50,901	81	315	51,300
Тота	L Briti	ing l	mpini iter-S	i: tate Tr	ade	•••	2,428,609	2,165,993	7,352	31,371	2,204,626
	Exclud	ing	••	,,		•••	626,387	657,160	135	893	658,188
Foreign Count	ries :										
Sweden	***	•••	***	***	•••	•••	1,251			-	
Norway	•••	•••	•••	•••	•••	,	13,818	1 ==			
Germany	***	•••	•••	•••	•••	•••	20,092	273,618			273,618
Holland Java	•••	•••	•••	•••	•••	•••	333 395	1 = .		_	_
Belgium	•••	•••	•••	•••	•••	•••	135	-		-	
France	***	•••	•••	•••	•••	***	912	2,748	_	****	2,748
Spain	***	•••	•••	•••	• •	•••	189	-	-	_	***
Italy Switzerlan	a	•••	•••	•••	•••	•••	$\frac{697}{2,587}$				
Austria-H		•••	•••	•••	•••	•••	132	2,748 ————————————————————————————————————			
Greece			•••	•••	•••	•••	1,367		_ '	-	
Turkey	•••	•••	•••	•••	***	•••	65] - ,			-
Asia Minor		•••	***	***	***	•••	256	1	1		~~
Egypt China	•••	•••	•••	•••	•••	*** {	$\frac{23}{1,743}$	1 = 1			-
Japan	***	•••	•••	•••	•••	*** ;	2,410	= '	'	_	2,748
Philippine	Islands	•••	•••	•••			240	1 - :			-
United Sta		•••	•••	***	•••	!	103,220	362,111	_ 1	5	362,116
Cuba Argentine	Republic	···	•••	•••	•••	***	14,199	=	= !	_	
_	TAL FOI			STRUS			165,001	638,477	;	7	638,482
To	TAL: Includi	ing I.	, tur. C:	tato T-	ada	•	2,593,610	2,804,380	7,312	31,376	2,813,108
			rec. t. sp	uiid Ili	u(IÇ	•••	791,388	1 .	135	898	
	Exclud	ing						1,295,637			1,296,670

(a) So described in the original returns.

The Trade Returns for 1903 were compiled by the Federal Government and detailed information for that Year respecting importation and exportation of various Articles into and from each of the States of the Commonwealth cannot be given.

For comparative purposes, the trade of each State with various Countries is given. For detailed returns relating to the Trade and Import and Excise duties for the Commonwealth as a whole, see Tables 1-8, pages 275-304.

No. 28.—AVERAGE AMOUNT of the LIABILITIES and ASSETS of BANKS, in respect of their Transactions within the STATE, for the QUARTER ended 31st December of each of the Years 1901, 1902, and 1903.

			1901.	1902.	1903.
				LIABILITIES.	
Bills in Circulation , Balances due to other Bank	 Gs	 	 £ 152,831 12,418 3,209,151	£ 161,415 58,495 3,531,813	£ 154,595 18,787 3,582,956
				Assets.	
Landed Property	anks	 	 569,621 121,656 168,586 2,401,529	718,971 117,209 326,343 2,365,172	757,659 108,805 105,550 2,580,267

No. 29.—Number of Depositors' Accounts opened and Clused, and Amount Deposited and Withdrawn at the Post Office and Joint Stock Companies' Savings Banks in each of the Years 1901, 1902, and 1903, with the Number of Accounts remaining open and the Amount standing to the Credit of Depositors at the end of each of those Years.

			Den	ositons' Accou	INTS.		AMOUNT.	
Yua	us.	Number OF Branches.	Opened during the Year.	Glosed during the Year,	Remaining open at the end of the Year.	Deposited during the Year (including Interest).	Withdrawn during the Year.	Standing to Credit of Depositors at end of Year (including Interest) credited.
				Post C	Frio: Savings	BANK.		
1901	•••) (No. 5,180	No. 1,307	No. 14,881	£ 219,265	£ 179,992	£ 333,576
1902	•••	Not stated.	4,689	3,831	15,736	232,757	188,096	378,237
1903		J (4,464	4,011	16,159	211,310	218,294	401,253
			and the second s	JOINT STOOK (COMPANIES' SAV	INGS BANK. (a)		-
1901	•••	h		(29,616	415,757	372,091	758,461
1902	•••	}	Cannot be stated	. {	30,715	158,925	101,723	815,662
1903	•••				31,715	467,875	435,389	818,147

⁽a) For the 12 months ended February of the years following those stated.

No. 30.—Number of Post Offices, of Persons Employed, Length of Mail Routes, Distance Travelled by Mail Conveyances, and Amount of Revenue and Expenditure of the Post and Telegraph Department in each of the Years 1901, 1902, and 1903.

	(Oppices, (a))				POST AND T	ELEGRAPH D	PEPARTMENT.
YEARS.	Post.	Receiving.	TOTAL.	Persons Employed,	LENGTH OF MAIL ROUTES.	DISTANCE TRAVELLED BY MAIL CONVEY- ANGES.	From Post and Money Order Office.	From Tele- graphs and Telephones.	Total Expenditure. (b)
1901 1902 1903	No. Not s 369 370	No. stated 6	No. 376 375 378	No. 865 Not stated, {	Miles, 2,915 2,915 2,915	Miles, 1,597,591 1,597,591 1,597,591	£ 72,009 64,834 75,412	£ 23,401 23,596 26,199	97,470 101,432 100,232

⁽a) Exclusive of two Travelling Offices in 1902 and 1903.
(b) The returns do not distinguish the Post Office from the Telegraph expenditure.

No. 31.—Number of Letters, Newspapers, Parcels, &c., Posted and Received in each of the Years 1901, 1902, and 1903.

			LETT	ERS AND POST	r Cards.	PACKETS.	Name and a	D
/			Ordinary.	Registered.	TOTAL.	(a)	NEWSPAPERS.	PARCELS
					19	991.		
POSTED: Inland	•••		No.	No.	No. 5,801,941	No. 1,401,836	No. 4.797,476	No. 18,535
Inter-State International		•••	Cannot	be stated {	3,166,606	188,382	487,122	2,559 897
Total Pos	TED				(8) 8,968,547	1,590,218	5,284,598	21,991
RECEIVED: Inter-State International			Cannot	be stated	1,771,544	618,414	2,155,548	(13,971 (4,438
Тотаь Вв	EIVED	•••			(b) 1,771,544	648,411	2,155,548	18,409
				<u>'</u>	• 19	02.	· <u>·</u>	
POSTED: Inland Inter-State	•••	•••	5,933,342 1,734,324	166,175	6,5 <i>3</i> 9,517	1,559,606 99,681	4,427,758 321,704	22,488 2,891
International			289,644	5,223	291,867	49,458	182,022	891
TOTAL POS	TED		7,957,310	181,826	8,139,136	1,708,915	4,931,484	26,276
RECRIVED: Inter-State	•••		963,020	25,000	988,020	821,057	1,600,606	16,033
International	•••	•••	241,974	10,308	252,282	369,444	337,812	1,778
TOTAL REC	eri+rd	•••	1,204,994	35,308	1,240,302	890,501	1,938,418	20,811
_				ı			1 1	
POSTED: Inland	•••	•••	6,264,053	120,115	6,384,168	1,789,891	4,659,597	29,029
Inter-State	•••	•••	1,705,098	22,825	1,727,921	143,739	342,624	4,054
International	•••	•••	456,542	2,927	459,469	34,993	96,786	1,410
Total Poi	STED		8,425,693	145,865	8,571,558	1,968,623	5,099,007	34,493
RECEIVED : Inter-State		•••	1,023,682	29,367	1,117,019	813,010	1,797,486	18,818
International	•••	•••	214,164	8,921	223,085	179,987	305,240	4,636
TOTAL RE	CRIVED		1,307,816	32,288	1,340,134	992,997	2,102,726	23,454

⁽a) Including printed matter, commercial papers, and samples of merchandise.
(b) Letters only. The total number of Post Cards Posted and Received was 433,402.

No. 32.—Number and Amount of Money Orders Issued and Paid, and Amount of Commission collected on those Issued, in each of the Years 1901, 1902, and 1903.

	1	Money Or	DERS ISSU	ED.		Money O	RDERS PAI	D.	Соммія-
Years.	Inland.	Inter- State.	Inter- national.	TOTAL.	Inland,	Inter- State.	Inter- national.	Тотац.	SION COLLECTED.
1901 { Number Amount £	109,613	11,856	4,938	156,407	109,613	176,741	8,210	(b) 294,564	£
	179,101	131,180	11,895	325,176	179,101	189,428	17,153	(b) 385,682	} 4,058
1902 Number	80,015	33,864	7,518	121,397	79,755	26,903	18,659	125,317	} 3,464
Amount £	156,544	96,771	19,248	(a) 290,113	155,572	46,790	26,597	228,959	
1903 Number	58,050	31,536	7,601	97,187	57,795	8,110	7,474	73,379	3,454
Amount £	141,212	99,526	19,967	260,705	140,976	31,489	19,484	191,949	

(a) Sio in original.
 (b) The revised figures for the total number and amount of Money Orders paid in 1901 are 295,278 and £386,686 respectively, but no revised particulars of the details are available.

No. 33.—NUMBER and AMOUNT of POSTAL NOTES ISSUED, &c., and AMOUNT of POUNDAGE COLLECTED in each of the Years 1901, 1902, and 1903.

						Postal	Nores.			
	••				Issued in	Tasmania.	,		her States of nonwealth.	Poundage
	YEA	us.		Paid in T	'asmania.		other States monwealth.	Paid in T	l'asmania.	COLLECTED.
				Number.	Amount.	Number,	Amount.	Number,	Amount.	
1901				i i	£		£ Nót stated.		£	E
1902	•••		•••	58,657	17,819	19,008	7,003	18,788	10,330	327
1903				88,795	28,996	32,858	12,931	54,894	22,989	485

No. 34.—STATE TELEGRAPH and TELEPHONE STATISTICS for each of the Years 1901, 1902, and 1903.

TELEGRAP	HS AND	TELI	ernos:	s.		i	1991.	1902.	1903.
NUMBER OF TELL	EGRAPH	Orr.	içes				323	310	31
TELEGRAPHS: Longth of Line Wire					Niles.		1,960 3,162	1,960 3,462	1,966 3,46
TELEPHONES; Length of Line ,, Wire			•••		- # #	-	Not stated, 1,239	209 1,219	22: 1,300
TELEGRAMS: Inland: Official Private Inter-State:	•••		•••		.Na.	;	237,631 {	32,739 191,456	12,541 210,287
Received Despatched International : Received	***	 	***		"		125,780	70,492 63,127 3,709 4,208	81,083 76,131 3,954 4,347
Despatched	 Total	 Tele	 GRAMS		**	1	363,414	368,751	448,347
Receipts: Telegraphs Telephones Cost of Constructi	on and	 ::: Equip	 ment:		£		17,062 6,339	16,892 6,701	17,289 8,910
Telegraphs Telephones	***	•••	•••	•••	£		145,947 32,541	145,948 34,454	145,989 35,800

Note.—The working expenses cannot be stated. The expenditure on account of the Government telegraphs and telephones is included with that given for the Post and Telegraph Department, for which see Table No. 30.

No. 35.—STATISTICS of GOVERNMENT and PRIVATE RAILWAYS for each of the Years 1901, 1902, and 1903.

a		1901.			1902.	, ,		1903.	
RAILWAYS.	Government.	Private.	Тотаг.	Government.	Private.	TOTAL.	Government.	Private.	Тотац. (а)
LENGTH OF LINE OPEN FOR TRAFFIC ON 31st December	462	158	620	462	,158	620	462	158	620
Passengers carried No.	777,445	86,440	(v)\$60,885	761,345	72,002	833,347	814,483	44,366	858,849
Goods carried Tons	314,628	209,473	524,101	407,505	260,045	667,550	418,701	98,237	516,938
TRAIN MILES RUN Miles	895,682	225,509	1,121,191	902,918	206,131	1,109,049	931,716	129,064	1,960,780
RECEIPTS: Passenger Traffic Goods, Minerals, Live Stock, and Parcels Other Receipts£	78,328 108,698 18,765	22,428 68,587 2,794	100.756 177,285 £1,559	88,541 126,636 18,034	17,714 68,404 2,406	106,255 195,040 20,440	93,969 132,549 21,165	13,726 43,783 2,277	107,695 176,332 23,442
Total Receipts£	(b) 205,791	93,809	299,600	(b) 233,211	88,524	321,735	(1)247,683	59,786	307,469
WORKING EXPENSES: Maintenance£ Locomotive, Carriage, and Waggon Charges Traffic Charges£ General Charges, &c£	59,897 63,580 41,138 8,785	19,717 22,118 13,982 5,748	79,614 85,698 55,120 14,533	58,612 63,792 41,734 9,154	17,760 23,396 10,801 6,957	76,372 87,188 52,535 16,111	51,957 32,376 42,820 9,202	10,228 11,683 5,506 6,265	62,185 74,059 48,326 15,467
TOTAL WORKING EX-	(b) 173,400	61,565	234,965	(b) 173,292	58,914	232,206	(b)166,355	33,682	200,037
NET EARNINGS£ Receipts per Train mile Working Expenses per Train	32,391 s. d. 4 7:14	32,244 s. d. 8 3:84	64,635 *. d. 5 4:11	59,919 s. d. 5 1.98	29,610 s. d. 8 7.07	\$9,529 \$. d. 5 9.64	81,828 s, d. 5 3.80	26,104 s. d. 9 3·17	107,432 *. d. 5 9.56
mile	3 10.45	5 5.52	4 2.29	3 10.06	5 8:59	4 2.26	3 6.85	5 2.63	3 9.26
ROLLING STOCK: Locomotives No. Carriages and Waggons, &c.,	71 1,408	20 346	91 1,754	75 1,446	22 339	97 1,785	75 1,508	15 221	90 1,729
TOTAL COST OF CON- STRUCTION AND EQUIP- MENT	3,799,098	1,162,192	4,961,290	3,840,747	1,123,934	4,964,681	3,883,729	1,120,684	5,004,413
" per mile …£	8,304	7,264	8,028	8,317	7,114	8,004	8,411	7,093	8,068

⁽a) Owing to the annalgamation of two private lines the figures for Traffic Receipts and Working Expenses for one of the lines are for ten months only. No particulars for the other line are available.
(b) Inclusive of the revenue and expenditure of a private line, 7½ miles in length, worked by the Government.
(c) Sie in original.

No. 36.—AREA of LAND held under PASTORAL and TIMBER LEASES and OCCUPATION LICENSES from the CROWN, and RENTAL RECEIVED therefrom, in each of the Years 1901, 1902, and 1903.

				Tasmania	A PROPER.	Island De	PENDENCIES.	To	TAL.
	Y	EARS.		Area Leased.	Annual Rental.	Area Leased.	Annual Rental.	Area Leased.	Annual Rental.
1901			•••	 Acres. 1,321,456	£ 7,133	Acres. 149,165	£ 952	Acres. 1,470,621	£ 8,085
1902		•••		 1,361,068	7,859	110,135	829	1,471,203	8,688
1903	•••			 1.448,398	8,496	88,590	872	1,536,988	9,368
							1	es an armony manager and a	

1

No. 37.—Number and Area of Allotments Sold, Amount for which Sold, and Average Price per Acre in each of the Years 1901, 1902, and 1903.

	Nu	iber of L	ots.	Area	of Land	Sold.	AMOUNT	FOR WHIC	CH SOLD.	A	VERAC PER			E
YEARS.	Country.	Town and Suburban.	Total.	Country Lots.	Town and Suburban Lots.	Total.	Country Lots.	Town and Suburban Lots.			intry ots.	Su		and ban
1901 1902 1903	743 774 1,169	276 180 219	1,019 954 1,388	Acres. 62,073 64,474 87,073	Acres. 636 663 1,577	Acres. 62,709 65,137 88,650	£ 72,058 73,614 102,071	£ 8,070 3,793 6,219	£ 80,128 77,407 108,290	1	s. d. 3 2½ 2 10 3 5¼	ĺ	13 14	

Note.—The total extent of Land alienated, or in process of alienation, up to 31st December, 1903, was 5,040,413 acres, and the area remaining unalienated was 11.737,587 acres.

No. 38.—EXTENT of LAND under the PRINCIPAL KINDS of CROPS, and the PRODUCE thereof in each of the Years ended 1st March, 1902, 1903, and 1904.

						19	002.	19	903.	19	004.
	PRINC	IPAL	Crops.		!			Years ended	1st March.		
						LAND UNDER CROPS,	PRODUCE.	LAND UNDER CROPS.	PRODUCE.	LAND UNDER CROPS,	Produce.
Wheat Barley Oats Rye Peas Beans Tares Artificiall Fruit: Apples Pears	 y Sown	 	 ses (Se			Acres. 44,084 6,104 54,089 598 11,156 149 140 3,961	Bushels, 963,662 167,485 1,702,659 12,593 260,576 3,167 88,125	Acres. 40,898 8,281 55,958 484 11,146 181 105 3,879 8,887	Bushels. 876,971 201,133 1,752,745 8,619 220,476 3,744 1,846 61,123	Acres, 49,414 8,064 60,663 585 11,694 212 122 5,364 9,819 1,413	Bushels, 767,398 212,459 1,621,950 10,379 249,609 5,341 2,363 89,131 977,362 76,681
Potatoes Turnips Carrots Mangold V Onions Hay	Wurzel					25,444 4,341 212 1,483 136 61,495	Tons. 114,704 35,692 2,112 24,627 1,066 109,383 Lbs. 650,940	34,625 4,596 181 1,447 145 66,038	Tons. 163,518 47,916 2,621 24,681 797 89,210 Lbs. 808,903	29,160 4,564 261 1,421 107 66,947	Tons. 168,419 62,720 4,743 24,743 621 115,513 Lbs. 864,604
Land in p grass Land unde	• ,	`	•••	ially s	own) ; ;	314,422 26,712		319,090 29,316	=	343,284 38,267	_

No. 39.—Number of each Kind of Live Stock on 1st March of each of the Years 1902, 1903, and 1904.

Y	ears.	Horses,	Horned Cattle.	Ѕнеер.	GOATS.	Pigs.
1902		 32,399	168,661	1,792,481	1,516	58,716
1903	•••	 33,466	177,566	1,672,685	1,337	52,096
1904	•••	 33,541	185,938	1,597,058	1,959	56,538

No. 40.—Number of Mills, Manufactories, Works, &c., and Number of Workpeople Employed therein, together with the Value of Products, and Amount of Capital Invested in Buildings, Equipment, &c., in each of the Years 1901, 1902, and 1903.

			Numb	ER OF						CART	AL INVESTE	'D T
DESCRIPTION OF ESTABLISHMENT,		blishm Vorking			orkpeoj mploye		Value	of Produ	UCTS.		gs, Equipm	
	1901.	1902.	1903.	1901.	1902.	1903.	1901.	1902.	1903.	1901.	1902.	1903.
Bacon Factories Bark Mills Boot Factories Breweries Brickyards and Potteries Butter Factories Engineering Establishments (including Foundries) Flour Mills Fruit-drying Jam Manufactories Oil Distilleries Printing Establishments Saw Mills Saw Mills Sap and Candle Factories Tanneries and Fellmongeries Woollen Mills	12 6 13 6 25 23 20 26 4 5 2 23 84 6 16	4 3 11 7 20 12 18 23 4 6 3 16 67 5 9	5 3 13 9 18 15 17 22 3 6 	28 39 370 97 185 95 373 128 86 529 11 581 951 66 125	22 29 298 170 279 82 320 138 76 605 23 483 929 67 101 210	24 37 344 197 174 119 344 135 44 694 510 957 68 102 201	£ 15,837 34,368 66,018 117,705 15,468 40,654 72,568 414,727 6,383 85,139 1,282 117,734 37,618 57,083 32,800	£ 10,858 22,870 59,610 163,462 16,187 32,057 — 204,820 6,784 169,798 819 — 61,573 32,272 — —	£ 10,035 25,000 64,270 189,067 21,998 41,825 — 185,905 3,277 238,730 — 89,227 28,951 —	£ (a) 1,807 (a) 5,100 (a) 7,062 (c) 28,450 21,900 (a) 16,812 57,167 81,655 (a) 2,050 38,730 (a) 35,730 (a) 35,00 (a) 34,516 88,202 16,500 (a) 10,045 39,800	£ (a) 1,468 5,774 (a) 5,602 443,410 18,088 25,858 51,059 78,610 2,620 36,500 1,600 63,622 80,225 18,900 (a) 8,570 45,750	\$,430 5,100 14,728 471,615 27,211 32,289 58,135 82,320 2,440 37,200

⁽a) Value of machinery and plant only can be stated.

No. 41.—Number of Persons Employed in Gold Mining and Total Quantity and Value of Gold Produced in each of the Years 1901, 1902, and 1903.

							GOLD ALLUVIAL AN	ND QUARTZ MINING.	
	Years.					Average Number of	Total Quantity	of Gold produced.	Total Value of
						Average Number of Persons Employed.	Crude.	Fine.	Gold produced,
1901 1902 1903				•••		1,112 1,038 973	Ozs. 75,654 75,683 62,949	Ozs. 69,491 70,996 59,891	£ 295,176 301,573 254,403

No. 42.—APPROXIMATE NUMBER of TIN MINES or CLAIMS and of PERSONS EMPLOYED therein, together with the QUANTITY and VALUE of TIN ORE PRODUCED, in each of the Years 1901, 1902, and 1903.

							TIN M	ining.		;
	Yı	EARS.			Number of	Number of	OUTPUT	OF TIN ORE.	TIN ORE SMELT	ed in the Stat
					Mines or Claims.	Persons Employed.	Quantity.	Value.	Ore Smelted.	Yield of Metal
1901 1902		•••	•••		30 54	1,065 1,344	Tons. 2,476 2,959	£ 145,529 206,663	Tons. 2,600 2,844	Tons. 1,799 2,006
1903	•••				37	1,331	3,476	238,883	2,453	2,411

J. 6.

No. 43.—APPROXIMATE NUMBER of SILVER (ARGENTIFEROUS LEAD), COPPER, and IRON MINES, and of Persons Employed therein, together with the Quantity and Value of Silver, Copper, and Iron Ore Produced in each of the Years 1901, 1902, and 1903.

			i	Number of Mines.	Number of Persons Employed.	QUANTITY OF ORE RAISED.	VALUE OF ORE RAISED.
	YEA	RS.			Silver a	nd Copper. (a)	
1901 1902 1903				41 34 18	2,414 2,893 1,681	Tons. 791,794 435,594 388,042	£ 1,612,637 1,075,007 887,933
						Iron.	
1901 1902 1903	 	•••	 	1 1 2	8 15 42	1,400 2,450 9,320	450 2,450 3,300

(a) Particulars as to the production of silver and copper cannot be separately distinguished in the original returns.

No. 44.—Number of Coal Mines and of Men Employed therein, together with the Total Quantity and Value of Coal Produced, in each of the Years 1901, 1902, and 1903.

				COAL MIN	ING.		
Y	YEARS.		NUMBER OF	NUMBER OF MEN	OUTPUT OF COAL.		
			Mines.	EMPLOYED.	Quantity.	Value at the Mine.	
1901	•••		9	174	Tons. 49,176	£ 19,843	
1902	•••		9	183	49,898	28,600	
1903	•••		ti	161	51,805	20,916	

No. 45.—RETAIL PRICES of VARIOUS ARTICLES of USE or CONSUMPTION at HOBART in each of the Years 1901, 1902, and 1903.

		RETAIL PRICES.	
Articles.	1901.	1902.	1903.
Ale: English Produce per Gallon Colonial per Lb. Bacon per Lb. Beer, Colonial per Lb. Beer, Colonial per Lb. Beer, Colonial per Lb. Control per Lb. Control per Lb. Control per Lb. Control per Lb. Control per Lb. Control per Lb. Control per Lb. Coffee, roasted and ground per Lb. Coffee, roasted and ground per Lb. Coffee, roasted and ground per Lb. Coffee, roasted and ground per Lb. Coffee, roasted and ground per Lb. Coffee, roasted and ground per Lb. Coffee, roasted and ground per Lb. Coffee, roasted and ground per Lb. Coffee, roasted and ground per Lb. Coffee, roasted and ground per Lb. Ham, Colonial per Lb. Ham, Colonial per Lb. Ham, Colonial per Lb. Mutton pork per Lb. Mutton per Lb. Oil, Kerosene per Gallon Potatoes per Cut. Soap per Cut. Spirits: Brandy per Gallon Rum Whiskey per Gallon	6s. 3s. 6d. 9d. 1s. 6d. 2d. 1d. to 1s. 6d. 7d. to 1s. 4d. 6d. 6d. to 9d. 20s. 26s. 1s. 4d. 1s. 6d. 8d. to 2s. 6l. 10s. 3s. 9d. 3s. to 3s. 9d. 2s. 6d. to 9d. 2d. 6d. to 9d. 2s. 6d. to 2s. 6d. to 2s. 6d. 1s. 4d. 1s. 6d. 8d. to 2s. 6d. to 2s. 6d. to 2s. 6d. to 2s. 6d. to 6s. 2d. 6d. to 1s. 4d. 1s. 3d. 2d. 1s. 3d. 2s. 9d. to 6s. 20s. 28s. 22s. 6d. 26s.	6s. 3s. 6d. 10d. 1s. 6d. 3d. 1s. 10d. 4d. 6d. 10d. 20s. 26s. 1s. 4d. 1s. 6d. 1s. 1t. to 12t. 5s. 3s. 6d. 3s. 3d. 1s. 4d. 5\frac{1}{2}d. 4d. 5\frac{1}{2}d. 5\frac{1}{2}d. 5s. 28s. 28s. 22s. 6d. 26s.	7s. 3s. 6d. 9d. 1s. 6d. 3d. 1s. 10d. 4d. 5d. to 6d. 8d. 20s. 25s. 1s. 4d. 1s. 5s. 6d. 4s. 6d. 2s. 6d. 3d. 1s. 5d. 4jd. 6jd. 4d. 2d. 1s. 2d. 4s. 22s. 30s. 24s. 22s.
Sugar: Ration and Counter per Lb. Loaf , Tea , Tobacco, Negrohead and	21d. 4d. 1s. to 2s. 6d.	2 \ d. 4 d. 9 d. to 2 s.	2½d. 4d. 9d. to 2s.
Cavendish per Dozen Sherry yer Dozen	4s. 6d. to 5s. 3d. 36s. 36s.	4s. to 5s. 3d. 20s. 25s.	5s. to 6s. 25s. 25s.

No. 46.—RATES of WAGES for VARIOUS DESCRIPTIONS of LABOUR in each of the Years 1901, 1902, and 1903.

[From the "Interchange" Part of the "Statistics of Tasmania."]

			RATES O	F WAGES.		
Description of Labour.	19	01.	19	02.	19	03.
	Maximum.	Minimum.	Maximum.	Minimum.	Maximum.	Minimum.
Agricultural Labour (a): Ploughmen per Week	20s.	10s.];	~ 58.	lős.	10s.
Farm Labourers, ordinary "	18s.	78.	158. 13s.		158.	10s.
Reapers per Acre	(c) 15s.	5×.	5×.	38.	58, pe	er day
Mowers ,,	6s.	38.	ŏs.	38.	5s. pc	er day
Pastoral Labour (a): Shepherds per Annum	70l.	20 <i>l</i> .	33	5l.	50 <i>l</i> .	30 <i>l</i> .
Shearers per 100 Sheep	20%.	128.	1.	ls.	158.	118.
Trades (b): Blacksmiths per Day	128.	58.	10s. 6d.	98.	108.	5×.
Bootmakers "	10s.	3s. 6d.	78.	2s. 6d.	12s, 6d,	3×.
Bricklayers ,,	11 <i>s</i> .	6s. 6d.	118.	98.	12s.	78.
Carpenters ,,	10 <i>s</i> .	Gr. Gd.	8#.	78,	10s.	6s.
Engineers ,,	15s.	58.	98.	Ss.	12s.	ŏ«.
Joiners ,,	10s.	6s.	88.	78.	9s.	Ss.
Masons, Cutters ,,	118.	78.	9)s.	12s.	78,
"Builders "	128.	78.	s	s.	128.	78.
Painters	10s.	6s.	8	is.	10%.	б».
Plasterers ,.	10s.	6s.	s	ix.	10*.	Gs.
Plumbers ,,	10s.	6×.	88.	78.	88.	Gr.
Quarrymen ,,	98.	5×.	78.	68.	9×.	5*.
Wheelwrights "	11s.	6*.	S#.	6x, 6d,	11×.	6s.
Day Labourers ,,	83.	1 48.	6×.	ŏs.	88.	48.
Railways (b): Guards , per Day	12s.	€«.	10x.	7x, 6;l.	10 s. 6d	7s. Gd.
Porters ,,	88.	2s. 6d.	68,	2s, 6d,	6s.	5s. 6d.
Enginemen "	78.	6s. 6d.	6s. 6d.	58.	12 <i>s</i> .	9s. 6d.
Platelayers "	7s.	5s. 6d.	7s.	5s. 6d.	78.	5s. 6d.
Gangers ,,	98.	8#.	9s. 6d.	Ss.	9s. 6d.	8s.
Drivers ,,	128.	9s, 6d,	12*.	9s. 6d.	128.	9s. 6d.
Firemen "	88.	78.	8s. 6d.	78.	82.	78.
Bakers (b) ,,	7s. 6d.	58.	8s.	6s.	98,	58.
Butchers (b) ,,	10s.	4s. 6d.	84.	58.	128.	58.
Servants (a): Gardeners per Annum	(b)75l.	18 <i>l</i> .	(b)75l.	31/.	60%.	201.
Cooks "	521.	13 <i>l</i> .	. 40 <i>l</i> .	181.	307.	15 <i>l</i> .
General Servants "	40 <i>l</i> .	12 <i>l</i> .	307.	15 <i>l</i> .	201.	15 <i>l</i> .
Housemaids "	307.	121.	307.	15 <i>l</i> .	25 <i>l</i> .	15 <i>l</i> .
Nursemaids "	26/.	81.	201.	15 <i>l</i> .	201.	10%.

⁽a) With rations.

Note.—The average rates of wages cannot be stated in all cases. (b) Without rations.

⁽c) Sic in original.

No. 47.—ABSTRACT of METEOROLOGICAL OBSERVATIONS taken at HOBART (160 feet above sea-level) in each of the Years 1901 and 1902.

		Temperati	JRE OF TH	E AIR IN T	HE SHADE		Ном	IDITY		
Months.		1901.			1902.			Saturation	Rainfall.	
	Absolute Maximum.	Absolute Minimum.	Mean.	Absolute Maximum.	Absolute Minimum.	Mean,	1901. 1902.		1901.	1902.
January	Deg.Fahr. 91·8	Deg.Fahr. 42·4	Deg.Fahr. 60.6	Deg.Fahr. 92.0	Deg.Fahr. 38·0	Deg.Fahr.	Per cent.	Per cent.	Inches, 4:37	Inches. 2.66
February	97.2	46.2	62.5	97:0	41.0	58.9	67	64	0.76	3.01
March	95.0	41.6	59•4	82.0	38.0	56.2	74	63	3·13	1.02
April	74.7	38.1	54.8	71.2	37.7	53•7	78	80	4.33	1.54
May	69.2	36.3	52.9	72-2	29.2	51.6	80	79	0.98	0.70
June	62.0	35.0	45.8	64•4	29.0	44.8	85	97	1.98	2.23
July	58.6	32.6	41.7	64.0	28.8	45.7	84	73	0.63	0.51
August	62.9	34.8	48.6	71:5	32.8	45.2	81	81	1.42	0.85
September	68-4	33.5	52:3	64.8	34.0	48.9	82	79	3.86	3.73
October	71.2	40.6	54.1	76.0	34.4	54.4	71	68	2·11	1.04
November	84.7	31.5	59.5	90.8	43:3	58.9	72	64	0.49	1.48
December	79.2	42.5	59.8	77-7	42.5	59·1	61	64	0.52	3.02
FOR THE YEAR }	97.2	31.5	51.6	97.0	28.8	53.2	75	72	24.58	21.85

Note.—Similar information for 1903 cannot be given. It is stated in the original returns that the "limitation of the staff of the Meteorological Department has rendered the compilation of climatological detailed tables impossible."

AUSTRALIA:—QUEENSLAND.

No. 1.—Area, and Population of each Sex according to the Census taken in each of the Years 1891 and 1901, and as estimated on 31st December, 1903.

	7	POPULATION (exclusive of Aborigines).					
AREA.	YEARS.	Males,	Females.	TOTAL.			
Square Miles.	1891 (Census)	No. 223,779	No. 169,939	No. 393,718			
668,497	1901 "	276,230	220,366	496,596			
	1903 (estimated)	285,297	230,233	515,530			

Notes.—The population of Brisbane and Suburbs at the Census of 1901 was 119,428.

It is estimated that there were in 1901, 25,000 Aborigines in the State of Queensland, but of these only 6,670 (3,862 males and 2,808 females) were enumerated, the remainder being of migratory habits or living in camps. Aborigines were not enumerated at the Census of 1891.

No. 2.—Number of Births, Deaths, and Marriages in each of the Years 1901, 1902, and 1903.

V			Births.			DEATHS.		35
YEAR	is.	Males.	Females.	TOTAL.	Males.	Females.	TOTAL.	Marriages.
1901 1902		7,281 7,279	7,022 6,937	14,303 14,216	3,838 3,924	2,169 2,280	6,007 6,201	3,341 3,243
1903		6,427	6,194	12,621	3,951	2,395	6,346	2,933

No. 3.—Number of Immigrants and Emigrants of each Sex, by Sea and by Train across the Border, from and to various Countries in each of the Years 1901, 1902, and 1903.

			Immigrants			EMIGRANTS.	
Countries.		Males.	Females.	Тотаі.,	Males.	Females.	TOTAL.
				19	01.		, , , , , , , , , , , , , , , , , , , ,
United Kingdom Australian States (a) New Zealand Other British Possessions Foreign Countries TOTAL (a)	 	589 23,931 2,676 2,445 29,641	613 11,573 2 83 86 12,357	1,202 35,504 2 2,759 2,581 41,998	133 21,067 2 2,091 1,673 24,966	142 11,198 3 102 113	275 32,265 5 2,193 1,786
				19	02.		
United Kingdom Australian States (a) New Zealand Other British Possessions Foreign Countries TOTAL (a)	 	388 20,234 1,622 1,573 23,817	381 9,695 1 115 73	769 29,929 1 1,737 1,646	164 20,141 17 1,591 2,421 24,334	171 10,504 8 153 138	335 30,645 25 1,724 2,559 35,288
				19	03.		
United Kingdom Australian States (a) New Zealand Other British Possessions Foreign Countries TOTAL (a)	 	92 22,192 788 1,217 24,289	91 78 10,040	172 31,983 — 879 1,295 — 34,329	36 21,236 5 864 1,459 23,600	10,399 2 148 113	60 31,635 7 1,012 1,572

⁽a) Immigrants and Emigrants by Sea and by Land are not separately distinguished in the original returns.

No. 4.—NUMBER of PUBLIC and PRIVATE SCHOOLS and of TEACHERS employed therein, and NUMBER of SCHOLARS on the ROLLS, in each of the Years 1901, 1902, and 1903, with the AVERAGE NUMBER of SCHOLARS in DAILY ATTENDANCE throughout each of those Years.

Descr	IPTION OF		Number of	Number of	Number of	SCHOLARS ON	THE ROLLS.	AVERAGE NUMBER IN
So	CHOOL.		SCHOOLS.	TEACHERS. (b)	Males.	Females.	Total.	DAILY ATTENDANCE.
						1901.		
Public (a) Private		•••	968 159	2,306 603	56,907 5,772	52,151 8,408	109,058 14,180	70,292 11,985
	TOTAL	•••	1,127	2,909 -	62,679	60,559	123,238	82,277
•						1902.		
Public (a) Private			1,005 158	2,387 627	56,379 5,768	51,863 8,085	108,242 13,853	72,683 11,902
	Total	•••	1,163	3,014	62,147	59,918	122,095	84,585
						1903.		
Public (a) Private		•••	1,020 171	2,374 . 666	56,763 5,982	51,920 8,712	108,683 14,694	69,635 12,494
	TOTAL	•••	1,191	3,040	62,745	60,632	123,377	82,129

Note.—Grammar Schools (State-aided) are not included in the above table; of such schools there were 10, with an average daily attendance of 788 students in 1901, 861 in 1902, and 865 in 1903.

(a) Excluding Schools at Benevolent and Reformatory Establishments, at which the average number of scholars in daily attendance was 140 in 1901, 126 in 1902, and 121 in 1903.

(b) Including, in the public schools, 699 pupil teachers in 1901, 684 in 1902, and 596 in 1903.

No. 5.—Number of Persons Tried for various Offences before Magistrates, and Number Convicted, Discharged, and Committed to Higher Courts for Trial, in each of the Years 1901, 1902, and 1903.

					į	Number of	of Persons.	
Offe	NCES -	Снаво	ed.		Brought before Magistrates' Courts,	Summarily Convicted.	Committed to Higher Courts for Trial.	Remanded, Discharged, or Acquitted.
***************************************				 		19	001.	
Against the Person ,, Property Drunkenness Other Offences	 			 	1,846 2,547 9,791 9,736 23,920	966 1,348 9,773 7,757	155 322 	725 877 18 1,953
					<u>'</u>	. 1	902.	
Against the Person , Property Drunkenness Other Offences	 			 	1,908 2,375 8,123 8,709 21,115	1,086 1,360 8,102 7,077	167 300 ——————————————————————————————————	655 715 21 1,610
						19	003.	
Against the Person ,, Property Drunkenness Other Offences	•••			 	1,504 2,206 7,190 8,112	821 1,224 7,130 6,620	138 326 — 44	545 656 60 1,448
	•••				8,112 19,012	6,620 15,795	44 508	

No. 6.—Number of Criminal Cases brought before Superior Courts in each of the Years 1901, 1902, and 1903.

		Supreme	: AND CIRCUI	T Courts.			District	COURTS.	<u>-</u>
Years	Judgment tor Crown.	Judgment for Prisoner,	Cases not Prosecuted; True Bills not found, &c. (a)	Cases Postponed or Remanded.	Total Number of Cases.	Judgment for Crown. (b)	Judgment for Prisoner.	Cases not Prosecuted; True Bills not found, &c. (a)	Total Number of Cases,
1901 1902 1903	106 93 125	39 40 36	64 34 57	7 7 4	216 174 222	178 162 150	56 87 53	52 52 58	286 301 261

⁽a) Including cases where the Prisoner was found Insane or the jury did not agree.
(b) Including cases where the Prisoner was "Bound over."

No. 7.—NUMBER of CIVIL CASES TRIED before SUPERIOR COURTS in each of the Years 1901, 1902, and 1903.

					sı	JPREME AND	CIRCUIT C	OURTS	5.					
			Causes En	TERED.	CASI	es Tried,	RESULT	of Trie	ır.	Amount				
Yı	Cars.		For				Ver	dicts.		of Damages laid in	Amount Awarded			
			Assessment of Damuges.	For Trial.	With a Jury.	Without a Jury.	For Plaintiff.			Declar- ations.				
			No.	No.	No.	No.	No.	Z	D.	£	£			
1901	•••	•••		67	22	36	38	1.	1	47,680	3,187			
1902	•••	•••	_	64	. 28	16	31	1:	2 .	80,132	10,679			
1903		•••	-	70	26	41	43	10)	41,262	2,809			
			<u>'</u>	DISTRICT COURTS.										
			CAS (including	ES TRIED	ulers).	Result	of Trials.		An	reregato				
Yı	KARS.			!	_	Verd	dicts. (a)		Aggregate Amount of Claims brought up		Aggregate Amount Recovered.			
			With a Jury	. Withou	at a Jury.	For Plaintiff.	For Defe	ndant.	for	Hearing.				
			No.		No.	No.	No			£	£			
1901	•••	•••	25		62	52	22		:	22,883	11,717			
1902		•••	29		56	52	29			16,640	9,346			
1903			28		41	43	22		;	32,001	14,520			

⁽a) In addition there were 13 non-suits entered in 1901, and 4 in 1902 and in 1903.



No. 8.—Number of Insolvents, Amount of Liabilities and Assets, and Amount distributed in Dividends in each of the Years 1901, 1902, and 1903.

Vnin	YEARS.		nber of Insolven	ts.	Liabilities	Assets according to	Assets .	Dividends,
1 EAR			Compulsory.	TOTAL.	according to Schedules.	Schedules,	realised.	Dividends.
1901		No. 338	No. 24	No. 362	£ 99,207	£ 24,261	£ 15,316	£ 7,020
1902		406	28	431	88,311	30,321	8,931	2,976
1903		352	22	374	70,916	14,817	9,475	1,701

No. 9.—Total Gross Amount of the Public Revenue and Expenditure (Consolidated Fund) in each of the Years ended 30th June, 1901, 1902, and 1903.

	1901.	, 1902.	1903.
1	Y	ears ended 30th Jun	о.
REVENUE (a) (c)	 £ 4,327,345	£ 1,212,295	£ 4,185,125
Expenditure (b) (c)	 4,855,531	4,674,234	4,876,466

(a) Exclusive of Receipts from Loans and advances repaid.
(b) Exclusive of Payments from Loans.
(c) Inclusive of Commonwealth Revenue and Expenditure in respect of Queensland. For details for 1902-3, see the next Table.

No. 10.—Gross Amount of the various Branches of the Public Revenue and Expenditure (Consolidated Fund) during the Year ended 30th June, 1903.

BRANCHES OF REVENUE.	GROSS AMOUNT.	BRANCHES OF EXPENDITURE.	Gross Amount
STATE REVENUE.	£	STATE EXPENDITURE.	£
Customs and Excise	(a)	Governor and Establishment	6,324
Harbour Rates and Fees	23,950	Thursday Island-Government Resi-	1,448
Income Tax (c)	141,895	dent and Government Steamer, &c.	•
Stamp Duty	131,346	Executive and Legislative: Payments to Members	17,615
Dividend Duty	80,255	Legislative Council and Assembly Salaries of Ministers, &c	12,119 7,013
Licences (including Totalisator Tax)	62,193	Auditor General	9,490
Territorial Revenue:		Colonial Treasurer's Department :	
Land Sales Other Rents under Acts	74,176 151,318	Departmental Expenses	4,417 (b)
Pastoral Occupation:	101,010 *	Customs Excise and Distilleries	(2)
Rent of Runs	259,569	Marine Department, Ports, Light-	46,228
Occupation Licences	44,134	houses, Wharves, &c.	
Timber Licences	6,336	Marine Board	4,680
Mining.Occupation:	•	Income Tax Department	4,938
Miners' Rights and Business	2,682	Government Stores	6,814
Licences.		Endowments to Local Bodies	29,991
Mining Leases and other Receipts	43,896	Commission and Exchange	15,591
Survey and Transfer Fees	23,391	Government Printing and Litho-	38,559
Agriculture	7,007	graphing, &c.	10,516
	5,278 35,044	Otner	10,010
Fees of Office	a0,011	Chief Secretary's Department :	
Post and Telegraph Receipts	(a)	Public Service Board	461
and roughth recorbed	(4)	Agent General	2,466
1		Defence Force	(b)
Į.		Immigration	1,969
 	***************************************	Other	9,292
Carried forward	1,091,970	Carried forward	229,851

(a) See under "Commonwealth Revenue," on p. 257. (b) See under "Commonwealth Expenditure," on p. 257. (c) The Income Tax was imposed under Act No. 10 of 1902.

No. 10.—Gross Amount of the various Branches of the Public Revenue and Expenditure (Consolidated Fund) during the Year ended 30th June, 1903—continued.

BRANCHES OF REVENUE.	GROSS AMOUNT.	BRANCHES OF EXPENDITURE.	GROSS AMOUNT
STATE REVENUE-cont.	£	STATE EXPENDITURE—cont.	A
Brought forward	1,091,970	Brought forward	229,831
		Home Secretary :	
Railway Recoipts	1,245,914	Departmental Expenses Registrar General	3,248 6,618
nterest:	-,,	Petty Sessions Police (including Water Police)	19,502
On Loans to Local Bodies	76,525	Grant in aid of Police Superannua-	158,413 14,500
On Public Balances	89,476	tion Fund. Gaols, Penal Establishment, and	31,669
Sale of Government Property	5,169	Reformatory. Lunatic Asylums and Reception	51,455
Fovernment Printer	37,615	Houses.	·
fines and Forfeitures	3,922	Board of Health, Medical Officers, and Hospitals.	85,308
Contributions to Charitable Institu-	5,522	Benevolent Asylum and Charitable Allowances (including relief to	64,671
tions, Asylums, &c.	,	aboriginals). Railway Fares, &c	17,934
Commission, Interest, and Balances	3,773	Advertising Board	5,082
in Insolvency and Intestacy.		Other	18,350 (a) 23,198
Fovernment Storekeeper	2,902	Administration of Justice:	18,500
ublic Works (Electric Telegraphs	34,760	Law Officers of the Crown	8,529
and Defence) charged to state Re- venue by Commonwealth Govern-		Supreme Court Sheriffs	9,844 5,379
ment (now charged to State Loan		District Courts	9,180
Fund votes).		Registrar of Titles Commissioner of Stamps Depart-	6,315 2,880
owder Magazines	3,231	ment. Insolvency, Intestacy, and Insanity	1,813
Anyment for services of Audit Department to the Commonwealth Government.	2,500	Departments. Other	2,867
Balance to credit of Treasury Bills	6,567	Departmental Expenses Land Court, Commissioners, and	6,721 9,109
Account paid to Revenue.	1,501	Land Agent.	
fiscollaneous	11,384	Crown Lands Rangers Survey of Land	5,60 3 46,750
]	Other Charges	22,140
		Department of Agriculture: Departmental Expenses	6,826
		Agricultural College State Farms	6,334
		Other Charges	5,444 14,514
		Mines: Departmental Expenses (including	12,329
		Analyst, School of Mines, &c.).	·
,		Goldfields Post Office and Telegraphs	15,165 (b)
		Public Instruction: Departmental Expenses and Inspec-	16,811
ļ		tion.	·
ŀ		State Schools Grants to Granmar Schools	260,803 10,000
1		Scholarships and Exhibitions	3,737
l		Schools of Arts Orphanages	11,189 23,780
		Museum	1,044
		Department of Public Works; Departmental Expenses	8,761
1		Buildings	16,415
		Department of Railways:	1,855
l		Railway Commissioner	1,633
1		Railway Working Expenditure	35,626 82 6,12 3
l		Interest on Public Debt	1,509,183
		Endowment to Central Rabbit Board Endowment to Local Boards under "Marsupial Boards Acts, 1897, amendment Act, 1901."	10,000 11,776
		Balance of Contribution to Australian	17,945 202
		Auxiliary Squadron, Endowment under "Sugar Act of 1900."	4,900
Total State Revenue	2,621,230	TOTAL STATE EXPENDITURE	3,717,806

⁽a) Inclusive of grants, amounting to £3,403, in aid of Roads and Bridges.
(b) See under "Commonwealth Expenditure

No. 10.—Gross Amount of the various Branches of the Public Revenue and Expenditure (Consolidated Fund) during the Year ended 30th June, 1903—continued.

Branches of Revenue.	GROSS AMOUNT.	Branches of Expenditure.	GROSS AMOUNT.
Brought forward COMMONWEALTH REVENUE. (a) Customs and Excise Post and Telegraph Defence	£ 2,621,230 1,261,066 300,724 427	Brought forward COMMONWEALTH EXPENDITURE. (a) Salaries and Expenses: Customs and Excise Post and Telegraph	£ 3,717,806 66,192 437,266
Proportion of New Revenue	607 1,071	Defence Suspense Account Proportion of Expenses, Commonwealth Government. Other	107,758 132 41,604 5,708
TOTAL COMMONWEALTH REVENUE COLLECTED IN THE STATE	1,563,895	TOTAL COMMONWEALTH Ex- PENDITURE CHARGED TO THE STATE	658,660
TOTAL REVENUE (inclusive) of Commonwealth Revenue collected in the State)	4,185,125	TOTAL EXPENDITURE (inclusive of Commonwealth Expenditure charged to the State)	4,376,466
Receipts from: Treasury Bills Sale of Debentures and Inscribed Stock. Government Savings Bank Stock issued.	603,826 11,758 2,270	Payments from Loans (For details, see Table No. 11.)	1,022,405

⁽a) In accordance with the provisions of the "Commonwealth of Australia Constitution Act, 1900," the Customs, Excise, Post Office and Defence Departments were transferred to the Commonwealth Government. After deducting the Commonwealth Expenditure charged to the State from the sums received, the bulance of revenue is returned to the State. In the above Table, the Commonwealth and State Revenue and Expenditure in Queensland are, however, separately distinguished.

No. 11.—Amount of Expenditure incurred for various Purposes chargeable to the Loan Account in each of the Years ended 30th June, 1901, 1902, and 1903.

]	AMOUNT EXPENDED.					
PURPOSES FOR W	инон I	Nourre) .			1901.	1902.	1903.			
					ľ	Yes	ars ended 30th Ju	ine.			
Immigration			•••			£ 53,415	£ 17,284	£ 10,901			
Railways			***.	•••		494,753	751,451	695,632			
Telegraphs and Telephones			•••			26,869	17,551	33,288			
Defence of the Colony			•••			47,712	30,079	12,931			
Harbours and Rivers			•••	•••	[156,507	16,252	1,532			
Waterworks and Water Supply			•••			12,967	7,462	11,822			
Loans to Local Bodies: Advances to Sugar Mill Comp	anies					1,928	15,800	2,445			
Endowments to Harbour Boar	rds		•••			107,200	5,110	89,025			
Other			•••	•••		241,987	172,136	101,355			
Public Works, Buildings, and Br	idges		•••	•••		60,682	127,946	63,374			
Treasury (Miscellaneous)				•••		8,000	618	100			
TOTAL .				•••		1,212,020	1,161,689	1,022,405			

21405-1

No. 12.—TOTAL AMOUNT of the PUBLIC DEBT outstanding in each of the Years 1901, 1902, and 1903, with the RATES of INTEREST payable thereon.

	RATES OF	Amount of Public Debt Outstanding					
Purpose for which Incurred.	INTEREST.	1901.	1902.	1903.			
Funded Debt outstanding on 31st December: Immigration, Railways, and Public Works To retire Government Debentures and Treasury Bills TOTAL FUNDED DEBT	34 % 34 % 31 %	£ 21,384,300 9,489,634 6,398,693 2,000,000 38,272,627	£ 21,884,800 9,533,634 5,398,693 2,000,000 38,318,627	£ 21,884,300 10,286,234 5,898,693 2,000,000 39,069,227			
Unfunded Debt outstanding on 30th June: Treasury Bills: Rovenue and other purposes Treasury Notes: Advances to Banks and other purposes Total Unfunded Debt	4°/ ₆ 2°/ ₆	1,000 1,210,201 1,211,201	531,000 1,246,108 1,777,108	1,130,000 1,145,063 2,275,063			

Note.—In addition to the above debt there were outstanding the following amounts:—

	1901.	1902,	1903.		
	Years ended 39th June.				
Stock issued under the "Government Savings Bank Stock Act of 1894" Debentures issued under the "Government Savings Bank (Securities) Act of 1895." Debentures and Inscribed Stock issued under the Agricultural Lands Purchase Acts of 1894 to 1891.	1,006,200 500,000 119,100	1,070,750 500,000 381,200	£ 1,082,020 500,000 391,200		

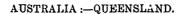
No. 13.—GROSS'AMOUNT of the REVENUE and EXPENDITURE of the several CITIES, Towns, and SHIRES of the STATE during the Year 1903.

1	teverue,			Expenditure.						
Branches of Revenue,	Cities.	Towns.	Shires.	Branches of Expenditure.	Cities.	Towns.	Shires.			
Rates	£ 107,648	£ 84,327	£ 148,127	Office Expenses and Salaries.	£ 10,950	£ 13,130	£ 82,861			
Other Receipts	42,181	18,401	16,559	Public Works	114,288	70,109	152,135			
TOTAL	149,829	102,728	164,686	Other Expenses	89,783	25,332	24,304			
Government Endow- ment and Grant.	5,998	5,252	(a)2₹,681	TOTAL	165,011	108,571	189,300			
Тотал	155,827	107,980	185,367	10120	*********		.,,,,,,,,,,,,,,,,,,,,,,,,,,,,,,,,,,,,,,			
Government Loan	1,537	17,183	9,362	Repayment of Govern- ment Loan.	11,535	19,328	(b) 18,470			

Note.—A revised classification of the Municipal Returns was adopted in consequence of the passing of a new "Local Authorities Act" in 1902.

⁽a) Including Gold Fields Homestead Rents.

⁽b) Including Interest.



No. 14.—ESTIMATED CAPITAL VALUE of RATEABLE PROPERTY in the several CITIES, TOWNS, and SHIRES of the STATE during the Year 1:103.

		NAM	E.					CAPITAL VALUE OF RATEABLE PROPERT
Citics:	and the same of th							£
Brisbane								6,538,755
Rockhampton	•••	•••	•••	•••	•••	•••	•••	920,626
South Brisbane		•••	•••	•••	•••	•••	•••	1,439,040
Townsville	•••	•••	•••	•••	•••	•••	•	963,583
10 (118 1110	•••	•••	•••	•••	•••	•••	•••	500,000
	Тот	A.L.		•••	•••	•••	•••	9,862,004
Towns:								
Allora	•••	•••	•••			•••	•••	69,670
Bowen	•••	•••	•••	•••	•••			63,000
Bundaberg	•••				•••			214,836
Cairns	•••	•••	•••	•••	•••	•••	,	275,515
Charters Towers	•••	•••	•••			•••	•••	260,420
Cooktown	•••	•••	•••	•••	•••	•••	•••	111,220
Croydon		•••	•••			•••	•••	61,870
Gladstone	•••	•••	•••		•••	•••	•••	103,554
Gympic	•••	•••	•••			***	•••	239,517
Ipswich	•••	•••	•••	•••	•••	•••	•••	288,339
Ithaca	•••		•••			•••		328,730
Mackay	•••	•••	***					193,239
Maryborough	•••	•••	•••	•••	•••	•••	•••	366,502
Mount Morgan		•••	•••	•••	•••	•••		121,725
North Rockham	nton	•••	•••		•••	•	•••	130,792
11	•		•••	•••	•••	***	•	66,120
	•••	•••	•••	•••	•••	•••	•••	147,062
Sandgate Toowoomba	•••	•••	•••	•••	•••	•••	•••	616,919
	•••	•••	•••	•••	•••	•••	•••	251,955
111 3 8	•••	•••	•••	•••	•••	***	***	
Other	•••	•••	•••	•••	•••	•••	•••	229,100
Other	•••	•••	•••	•••	•••	•••	•••	311,079
	Tor.	.14	•••	•••	•••	•••	•••	4,681,201
Shires	•••	•••	•••	•••	***	•••	••	29,603,766
	Тот	AJ, (Ci	ties, To	wns.	and Sh	ires)		44,149,974

Note.—A revised classification of the Municipal Returns was adopted in consequence of the pasting of a new "Local Authorities Act" in 1902.

No. 15.—Number and Tonnage of British and Foreign Vessels Entered and Cleared (including Inter-State Shipping) in each of the Years 1901, 1902, and 1903.

						ENT	ERED.		CLEARED.						
Years.		BRITISH.		Foreign.		TOTAL.		Burrisu,		Fountar.		TOTAL.			
				Vessels.	Tons.	Vessels.	Tons.	Vessels.	Tons.	Vessela.	Tons.	Vessels.	Tons.	Vessols.	Tons.
1901				627	739,536	67	113,929	684	853,515	618	719,969	57	112,336	675	832,303
1902	•••	•••	•••	701	882,803	76	152,689	780	1,035,192	696	886,632	73	145,487	769	1,032,119
1903	,	,,,	•••	652	736,132	73	146,538	727	902,670	650	750,418	76	145,337	726	895,788

No. 16.—Number and Tonnage of Sailing and Steam Vessels of each Nation Engered and Cleared (including Inter-State Shipping) during the Year 1903.

			*	ENT	BRED.		CLEARED.						
Nationality of Vessels,		SAILING		STEAM,		Torat.		Sailing,		STEAM.		Тотаі	
¥ Bartriosasq		Yessels.	Tons.	Vessels.	Tons.	Vessels.	Tons.	Vessols.	Tons.	Vessels.	Tons.	Vessels.	Tons,
British: United Kingdom Commonwealth Australia, New Zealand Norwegian German Dutch French Italian Japanese United States	of ,	18 83 - 2 2 - 1	24,433 5,725 2,134 2,428 1,573	146 394 11 130 12 1 26	362,847 842,028 21,099 983 57,532 10,389 2,932 68,567	164 477 11 8 82 12 2 	\$87,280 \$47,753 21,099 3,117 59,960 10,389 4,505 68,567	17 85 1 2 1 1	22,582 4,070 159 2,134 1,049 1,573 1,718	148 387 12 30 12 1 26	366,647 335,411 21,579 983 55,982 10,389 2,932 62,567	165 472 13 3 31 12 2 1 26	389,220 339,481 £1,738 3,117 57,031 10,389 4,505 1,718 68,567
TOTAL		106	36,293	621	866,377	727	902,670	108	33,285	618	862,500	726	895,78

21405---1 I 2

No. 17.—Number and Tonnage of British and Foreign Vessels Entered and Cleared from and to each Country, with Cargoes and in Ballast, during the Year 1903.

Countries	,	Жітн С	ARGOES.			In Ba	LLAST.		Wı		OES AND	IN
FROM AND TO WHICH ENTERED AND CLEARED.	Brit	г., н.	Fore	EIGN.	Brit	rish.	FORE	ign.	Brit	rish.		EIGN.
V	Vessels.	Tons.	Vessels.	Tons.	Vessels.	Tons.	Vessels.	Tons.	Vessels.	Tons.	Vessels.	Tons.
,				-		ENTE	RED.					
United Kingdom	45	110,578	3	3,935	1	449		-	46	111.027	3	3,935
British Possessions: "South Africa"(a) Straits Settlements Hong Kong British Borneo British New Guinea Western Australia South Australia Victoria New South Wales New Zealand Fiji Dominion of Canada	2 5 4 2 52 	4,530 7,205 5,875 1,383 10,271 — 3,976 200,873 269,890 3,705 1,276 29,230	7 - - - - - 1 21 - - - -	10,134 — — — — 3,147 44,003 —	30 1 - - 14 - 1	396 2,173 — 29,736 — 628	1111111111		2 5 4 2 82 1 162 286 2 2 2 1 1	4,530 7,205 5,875 1,383 10,667 2,173 3,976 200,873 29%,626 3,705 1,904 29,230	- 7 	10,134 — — — 3,147 44,003 —
Foreign Countries: Germany Dutch New Guinea Belgium Japan Philippine Islands United States Pacific Islands Argentine Republic	-2 -1 -2 -2 -1 -2 11 4	148 	14 11 13 - 1 - 2	33,345 9,703 1,844 34,675 — 2,932 — 2,134	- 1 - 3 - -	20 	- 1 	686 — — — — —	$-\frac{3}{-1}$ $-\frac{1}{3}$ 20 11 4	168 3,327 7,365 53,106 1,875 8,117	$\begin{array}{c c} & 14 \\ & 12 \\ & 1 \\ & 13 \\ & -1 \\ & -\frac{1}{2} \end{array}$	33,345 10,389 1,844 34,675 2,932 2,134
TOTALS OF BRITISH }	601	715,365	74	145,852	51	40,767	1	686	652	756,132	75	146,538
TOTAL { Vessels Tons	<u> </u>	861	675 ,217		ļ	41,	52 453			902	727 2,670	
						CLE	ARED.					
United Kingdom	30	91,094	_	_	_	_	_	_	30	.91,094	-	
British Possessions: "South Africa"(a) Mauritius	8 1 14 4 7 75 3 2 164 248 — 1 12	25,662 2,213 40,774 4,366 12,776 9,323 4,579 1,097 195,649 232,714 — 1,492 29,230	- 9 9 	13,258 ————————————————————————————————————	- 1 1 - 10 1 - 3 31 2 1	3,451 628 — 122 12 6,971 52,370 3,563 303 —	- 1 - 1 - 1 - 1 1 1 1 1 1 1 1 1 1 1 1 1 1 1 1 1 1	1,168 3,898 1,573	8 1 15 5 7 85 4 2 167 279 2 2 1 1	28,062 2,213 44,225 4,994 12,776 9,445 4,591 1,097 202,620 285,084 3,563 303 1,492 29,230	- 9 - 1 - 23 - 23 	13,258 1,168 3,598 48,232
Foreign Countries: Gormany Dutch New Guinea Arru Islands New Caledonia Japan Philippine Islands Pacific Islands Chile	- 1 1 - 6 11 8	74 27 ——————————————————————————————————	12 12 — 13 — 2	29,367 10,389 — 33,896 — 2,428		10 1,572 		2,701	- 1 2 1 - 8 11 8	74 37 1,572 — 17,822 1,699 8,455	12 12 -2 13 - 2	29,367 10,389 — 2,701 33,896 — 2,428
Totals of British }	596	677,395	70	135,997	54	73,053	6	9,340	650	750,448	76	145,337
$ extbf{Total} \left\{ egin{array}{l} ext{Vessels} \ ext{Tons} \end{array} ight.$		813,	666 392			8:	60 2,393		C	895	726 ,785	

(a) So described in the original returns.

No. 18.—Number and Tonnage of Vessels Entered and Cleared at each Port (including Inter-State Shipping), with Cargoes and in Ballast, during the Year 1903.

				ENTI	ERED.					CLEA	RED.		
Ports.		With (ARGOES.	In Ba	LLAST.	То	TAL.	With (Cargoes.	In Ballast.		TOTAL.	
		Vessels.	Tons.	Vessels.	Tons.	Vessels.	Tons.	Vessels.	Tons.	Vessels.	Tons.	Vessels.	Tons.
Bowen Brisbane Bundaberg Cairns Cooktown Dungeness Geraldton Gladstone Mackay Maryborough Port Douglas Rockhampton Thursday Island Townsville	 	74 585 6 175 128 1 1 16 16 22 52 171 139 308	132,798 844,664 1,274 266,198 161,933 214 47,103 193,962 14,614 73,182 226,276 234,330 488,133	1 8	3,636 9,045 — — — 6,875 — — 2,179 16,660	75 593 6 175 128 1 1 18 166 22 52 171 173 314	136,484 853,709 1,274 266,138 161,234 214 53,978 193,962 14,614 73,182 226,276 236,509 504,793	71 550 7 173 134 1 — 19 188 17 52 168 147 300	130,813 784,462 2,230 258,524 164,955 176 — 56,688 216,559 10,132 73,182 228,498 197,948 471,724	40	73,241 	71 590 7 173 134 1 19 188 18 52 171 161 305	130,818 857,703 2,230 258,524 164,955 176 56,688 216,559 10,194 73,182 231,755 199,169 476,874

Note.—This table includes all vessels entered and cleared at each port—vessels previously entered or cleared at another port within the State being also included.

No. 19.—NUMBER AND TONNAGE of SAILING and STEAM VESSELS REGISTERED in the STATE in each of the Years 1901, 1902, and 1903, and of those REMAINING on the REGISTER at the end of each of those Years.

	•		VE	ssels Re	GISTERE	D DURING	тне Үн	EAR.	VESSEL	SON THE	Register	ATTHE	END OF TI	ie Year.
	YEARS.		Sail	Sailing.		Steam.		TOTAL.		Sailing.		am,	TOTAL.	
	No. Tons.		No. Tons.		No.	No. Tons.		Tons.	No. Tons.		No.	Tons.		
1901			5	199	11	2,355	16	2,554	155	10,007	102	13,127	. 257	23,134
1902	•••		14	234	5	2,155	19	2,389	168	10,243	101	15,001	269	25,244
1903	•••	•••	9	131	3	132	12	263 .	174	9,079	99	14,823	273	23,902

Note.—The number of Vessels built in each year cannot be stated.

No. 20.—Total Value of the Imports and Exports (including Inter-State Trade) (a) of Merchandise, and of Bullion and Specie, in each of the Years 1901, 1902, and 1903.

	YEAI	,	(Includin	IMPORTS. g Inter State Tra	de.) (a)	(Includir	EXPORTS.	de.) (a)
	LEAT		Merchandise.	Bullion and Specie.	Total.	Merchandise.	Bullion and Specie.	TOTAL.
1901			 £ 6,139,413	£ 236,826	£ 6,376,239	£ 6,622,125	£ 2,627,241	£ 9,249,366
1902	•••	•••	 7,014,891	337,647	7,352,538	6,167,047	3,003,976	9,171,023
1903	•••		 6,607,753	123,454	6,731,207	6,501,342	3,010,632	9,514,974

Note.—For the value of the overland traffic in Live Stock, included above, see Table No. 23. (a) For details of the Inter-State Trade, see the next Table.

21405-1

No. 21.—Total Value of Imports and Exports (including Bullion and Specie) from and to Each Country, distinguishing the Exports of Domestic and other Produce, during the Year 1903.

						Expor	TS. (a)	
Countrie	8.			Imports. (a)	Produce of Queensland.	Produce of other Australian States.	Produce of other Countries.	TOTAL.
United Kingdom	•••	•••		£ 2,070,894	£ 2,615,821	£ 3	£ 11,559	£ 2,627,383
British Possessions:							•	
Malta	•••	•••	•••	64	18,852		- 70	18,852
Cape Colony Natal	•••	•••	•••	. =	391,218 204,861	= :	162	391,288 205,023
"South Africa" (sic)	•••	•••	•••	45	2.612			2,612
Mauritius Aden	•••	•••	•••	17	12 005 661	_ :	_	12,005 661
Aden India	•••	•••	•••	35,951	42,403	85	296	42,784
Ceylon	•••	•••	•••	26,523	1,427	_ [224	1,651
Straits Settlements Hong Kong	•••	•••	***	13,565 79,406	630 11,882	24,868	142 5,211	772 41,961
British New Guinea	•••	•••	•••	39,849	7,921	3,898	7,223	19,042
Western Australia	•••	•••	•••	352	15,254	551	1,606	17,411
South Australia Victoria	•••	•••	•••	434,963 765,021	247,373 415,624	459 8,601	4,596 11,155	252,428 435,380
New South Wales	•••	•••	•••	2,193,337	4,748,106	127,627	192,592	5,068,325
Tasmania New Zealand	•••	•••	••	87,907 53,106	13,232 1,334	455 16	768 2,896	14,455 4,246
Fiji	•••	•••	•••	33,106	26	10	93	119
Norfolk Island	•••	•••	•••		7	_	-,	7
Dominion of Canada	•••	•••	•••	64,117	542		108	650
TOTAL BRITISH Pos Including Inter-	sessio State	ONS : (a Trade)	3,794,260	6,135,970	166,560	227,142	6,529,672
Excluding	,,	,,		312,680	696,381	28,867	16,425	741,673
TOTAL BRITISH EM Including Inter	PIRE State	: (a) Trade		5,865,154	8,751,791	166,563	238,701	9,157,055
Excluding	,,	,,	•••	2,383,574	3,312,202	28,870	27,984	3,369,056
Denmark				381 178,630 4,070 2,756 69 	123,481 187	- 52 113 - 635 	1,005 96 33 10 641 65 439 22 88 88 1,969 465 1,969	124,588 396 337 734 1,562 121 28,078 61,244 1,199 — 88 — 1,154 — 15,924 14,993 90,3477 62 3,404 6,309
Chili Argentine Republic		•••		92,989	7, 706	=	27	7,733
TOTAL FOREIGN C	ודמשס	RIES	•••	866,053	336,063	16,345	5,511	357,919
TOTAL: (a)	State	. Trado		6,731,207	0.007.024	182,908	944 919	9,514,974
Including Inter	-Duane	Trade	•••	0,731,207	9,087,854	102,500	244,212	0,011,011

⁽a) For particulars respecting Live Stock imported and exported overland, see Table No. 23.

	COUNTRY OF	PRODUCT	rion or A	IANUF	ACTUR	Е.		VALUE.
Úr	ited Kingdom							£ 2,469,492
R.	itish Possessions :						1	
"	British South	Africa						3,093
1	India		• •••	•••	•••	•••		80,389
1	Ceylon	•••	• •••	•••	•••	•••		100,981
1	Straits Settlem	ents	•	•••	•••	•••		18,183
	Hong Kong	***	• •••	•••	•••	•••		1,121
	British Borneo		•	•••	•••	•••	::	5,071
1	British New G			•••	•••	•••	- 1	38,866
1	Australian Con		lth	•••	•••	•••		2,393,695
l	New Zealand			•••	•••	•••		72,671
1	Dominion of C	anada .	• •••	•••			:::	96,881
	British West I			•••	•••	•••		3,732
	Other British			•••	•••	•••	::: 1	814
	O UNION DELICION I	. 000000101	•••	•••	•••	•••		
	Total	L BRITIS	H Possess	SIONS		•••		2,815,497
-	Тота	L BRITIS	H EMPIRE			•••		5,284,989
77.0	eign Countries :						- 1	
For	Sweden and N						- 1	35,222
	Germany	•		•••	•••	•••		240,537
1	Holland		•• •••	•••	•••	•••		23,627
1	T			•••	•••	•••	••••	4,896
	Belgium	•••	•• •••	•••	•••	•••		20,630
j				•••	•••	•••		95,764
1	a			•••	•••	***		17,581
1	Spain Switzerland		•• •••	•••	•••	•••	***	13,745
	7. 1		•• •••	•••	•••	•••		16,482
}	O		•• •••	•••	•••	•••	{	10,438
1	(T) 1			•••	•••	••		3,409
	O1 :	•••	•• •••	•••	•••	•••		89,964
!	÷			•••	•••	•••		53,258
1	Japan Philippine Isla		•• •••	•••	•••	•••		9,669
1	United States		•• •••	•••	•••	•••		
- (Argentine Rep			•••	•••	•••		686,499
1			•• •••	•••	•••	•••		105,361
1	Other Foreign	Countries	s	•••	•••	•••		19,136
		TOTAL	Foreign	Cour	NTRIES			1,446,218
1			TOTAL		•••	•••	l	6,731,207

Note.—In the above Table the value of goods is shown according to the Country of Origin, and not according to the countries from which the goods were directly exported.

No. 23.—Number and Value of Live Stock Imported and Exported Overland during the Year 1903.

STATES			Ім	PORTS.			Exports.							
FROM AND TO WHICH IMPORTED AND	Horses.		ORSES. CATTLE.		Sn	Ѕнеер.		RSES.	CATTLE.		Ѕнеер.			
Exported.	No.	Value.	No.	Value.	No.	Value.	No.	Value.	No.	Value.	No.	Value.		
South Australia New South Wales TOTAL	2,519 928 3,447	£ 20,255 13,029 33,284	44,606 11,380 55,986	£ 189,028 64,942 253,970	3,277 261,397 264,674	2,469 206,226 208,695	2,553 5,691 8,244	£ 24,202 56,562 	21,997 56,273 	£ 185,680 451,117 636,797	30,348 247,202 	£ 8,794 142,976 		

The Trade Returns for 1903 were compiled by the Federal Government and detailed information for that Year respecting importation and exportation of various Articles into and from each of the States of the Commonwealth cannot be given.

For comparative purposes, the trade of each State with various Countries is given. For detailed returns relating to the Trade and Import and Excise duties for the Commonwealth as a whole, see Tables 1-6, pages 275-304.

2:405-1

No. 24.—AVERAGE AMOUNT of the LIABILITIES and ASSETS of BANKS, in respect of their Transactions within the State, for the Quarter ended 31st December of each of the Years 1901, 1902, and 1903, and Total Amount of Capital and Profits in each of those Years.

								1901.	1902.	1903.
•									LIABILITIES.	
Notes; in Circulation								£	£	£
Bille "	•••	•••	•••			•••		121,717	100,366	116,574
Balances due to other Bar	ıks and	to Bra	nches					53,176	62,292	61,403
Due to Treasury on accou	nt of No	otes	•••	•••		•••		388,833	388,833	388,833
D-posits not bearing Inter	rest	•••	•••	•••	•••			5,062,264	4,989,524	4,794,511
" bearing Interest		•••	•••		•••			8,357,909	8,061,160	7,465,017
									Assets.	•
Coin		•••						1,755,758	1,940,152	1,794,131
Bullion		•••	•••					309,101	298,125	241,982
Government Securities an	d Stamj	Acco	unt			•••		118,826	144,391	154,473
Landed Property		•••	•••					738,830	739,191	736,249
Notes and Bills of other B	lanks	•••				•••		57,600	44,005	40,428
Treasury Notes		•••	•••			•••		658,463	646,257	620,060
Balances due from other I	Banks a	nd fro	n Bra	nches		•••		201,867	120,622	112,016
Notes and Bills discounted	d and al	l other	debte	due t	o the l	Banks		12,900,935	12,879,707	13.222,994
								Ca	PITAL AND PROFI	TS.
Capital Authorised (a)			•••					25,017,985	23,301,965	23,339,942
" Subscribed (a)		•••				•••		19,964,911	18,385,361	18,017,063
" Paid up (a)	•••		•••	•••		•••	•••	12,942,181	11,905,523	11,537,929
Amount of last Dividend	•••				•••			365,079	370,968	379,470
Reserved Profits at the tir	me of de	clarin	g last	Divide	end	•••		4,506,078	4,755,435	4,977,077

⁽a) The figures given represent the total Capital of all banks transacting business within the State of Queensland. Some of the Australian Banks transact business in several States, but there is no special allocation of the Capital to each State

No. 25.—Amount deposited in, and withdrawn from, the Government Savings Banks in each of the Years ending 30th June, 1901, 1902, and 1903, and Number of Depositors, and Amount remaining to their Credit at the end of each of those Years.

				Amount	
	ts eni H Jun	NUMBER OF DEPOSITORS AT END OF THE YEAR.	Deposited.	Withdrawn.	Standing to Credit of Depositors at end of Year, including Interest credited.
1901		 81,025	£ 2,010,081	£ 1,844,199	£ 3,876,904
1902	•••	 84,683	2,124,633	2,013,635	4,095,684
1903		 80,041	1,707,328	2,162,442	3,747,048

Notes.—The figures in the above table are exclusive of transactions on account of the Real Property Act Assurance and Life Insurance and Annuities Funds.

The number of branches of the bank and the number of Depositors' accounts opened and closed during each of the above mentioned years cannot be stated.

No. 26.—NUMBER of POST OFFICES, of PERSONS EMPLOYED, LENGTH of MAIL ROUTES, DISTANCE TRAVELLED by MAIL CONVEYANCES, and AMOUNT of REVENUE and EXPENDITURE of the Post and Telegraph Department in each of the Years 1901, 1902, and 1903.

						Poșt and	TELEGRAPH DE	EPARTMENT.
YEA	.rs	Number of Post and Receiving Offices. Persons Employed.		Length of Mail Routes	Distance Travelled by Mail	Reve	enue.	Total
			2mployeu.	(by Land).	Conveyances (by Land),	From Post Office.	From Tele- graphs and Telephones.	Expenditure. (a)
1901	••	1,294	No. 2,616	Miles. 34,441	Miles. 6,562,669	£ 203,128	£ 104,877	£ 389,332
1902	•••	1,300	2,627	35,320	6,354,855	204,520	110,133	420,901
1903	•••	1,325	2,686	35,631	6,594,891	191,931	110,587	(b) 425,568

⁽a) The returns do not distinguish Post Office and Telegraph, &c., expenditure separately. (b) Inclusive of £12,088 expended on construction.

No. 27.—Number of Letters, Newspapers, Parcels, &c., Posted and Received in each of the Years 1901, 1902, and 1903.

		-				LETTERS.	Newspapers.	PACKETS.	PARCELS.
							190	01.	
Posted: Inland						No. 17,390,188	No. 8,764,496	No. 5,222,546	No. 237,121
Inter-State	•••	•••				3,000,975	1,221,629	902,895	10.000
International	•••	•••	•••		•••	} 3,000,375	1,221,025	902,000	17,777
RECEIVED : Inter-State				•••		2,063,386	1,348,710	593,193	32,320
International	•••					, 814,577	1,470,067	614,450	9,046
	TOTAL					23,269,126	12,804,902	7,333,084	296,264
							190)2,	
Posted: Inland						17,614,393	8,717,366	5,431,727	242,328
Inter-State	•••		•••	•••		0.000.000	1140 200	220.040	10.500
International	•••				•••	3,007,006	1,149,283	899,348	16,539
RECEIVED : Inter-State	•••			•••		1,991,939	1,832,350	520,257	35,059
International	•••	•••	•••	•••	•••	831,199	1,428,607	601,838	9,501
	TOTAL	•••	•••	•••		23,444.537	13,127,606	7,453,165	303,427
							190	3.	
Posted: Inland	•••		•••		•••	17,791,989	8,683,904	5,620,802	255,160
Inter-State		•••	•••	•••		1 2200 005	1,000,550	3.000.000	10.000
International	•••	•••	•••			3,299,295	1,333,778	1,077,672	18,396
RECEIVED : Inter-State	•••					2,259,417	2,071,033	875,088	31,334
International	•••	•••	•••			893,388	1,421,911	553,225	9,761
	TOTAL					24,244,089	13,510,626	8,126,787	314 651

21405—1

No. 28.—Number and Amount of Money Orders Issued and Paid, and Number of Money Order Offices open, in each of the Years 1901, 1902, and 1903.

	7	Ioney Ord	ers Issue	o .		Money Or	ders Paid		Number of
YEARS.	Inland.	Inter- State.	Inter- national.	Тотаь	Inland.	Inter- State.	Inter- national.	Total.	Money Order Offices.
1901 { Number Amount £ 1902 { Number Amount £ 1903 { Number	80,502 308,309 82,356 307,654 89,766 324,823	51,922 137,997 30,967 110,298 25,591 103,370	25,128 93,144 23,845 89,038 21,691 73,182	157,552 539,450 137,168 506,990 137,048 501,375	80,293 307,053 82,823 309,686 89,672 324,238	15,830 68,341 15,386 65,676 16,027 69,212	6,505 23,035 7,347 26,680 10,228 37,641	102,628 398,429 105,556 400,042 115,927 431,091	} 154 } 154 } 157

No. 29.—Number and Amount of Postal Notes Issued and Paid, and Amount of Poundage charged on Postal Notes Issued, in each of the Years 1901, 1902, and 1903.

YEARS.	Postal No	res Issued.	Postal N	OTES PAID.	AMOUNT OF POUNDAGE CHARGED ON
	Number.	Amount.	Number.	Amount.	POSTAL NOTES ISSUED.
1901	307,170	£ 117,087	288,318	£ 108,746	£ Not stated.
1902	290,063	110,509	259,455	97,015	}
1903	346,375	130,651	298,688	113,434	2,594

No. 30.—State Telegraph and Telephone Statistics for each of the Years 1901, 1902, and 1903.

							1901.	1902.	1903.
NUMBER OF TELEGRAPH	I AND TEL	EPHONE	OFF	ICES			481	476	481
TELEGRAPHS: Length of Line , , Wire		•••			2	Viles,	10,246 20,537	10,247 20,695	10,180 20,759
TELEPHONES: Longth of Line: Aerial Underground Length of Wire: Aerial Underground						" "	258 27 2,487 1,873	385 31 2,611 2,301	403 31 3,254 2,359
TELEGRAMS: Ordinary Messages Tra Official , Inter-State Messages' R International: Transmitted Received						No. " " "	1,163,435 164,951 201,569 5,558 4,165	1,121,185 (a) 130,732 219,841 4,848 3,412	1,248,740 Not stated. 239,062 7,132 5,617
PROPORTION OF VALUE FAVOUR OF QUEENSLA		NATION 	AL T	elegr <i>i</i>	AMS II	*} £	834	2,847	8,010
REVENUE: Telegraphs Telephones		•••				£	83,934 20,943	85,515 24,618	83,265 27,321

(a) For 10 months only.

No. 31.—STATISTICS of STATE RAILWAYS for each of the Years 1901, 1902, and 1903.

	Stati	E RAIL	WAYS	•				1901.	1902.	1903.
LENGTH OF LINE OPEN	for '	TRAFF	ic ox	31st D	ECEN	BER	Miles.	2,801	2,828	2,997
PASSENGERS CARRIED HOLDERS)	(OTH	ER TI	IAN	Season	TI	CKET 	No.	4,761,482	4,328,242	4,087,913
Season Tickbts issuei)						"	99,333	112,730	116,078
Goods (exclusive or	Live	Sтоск) CAR	RIED			Tons	1,644,061	1,679,801	1,504,381
TRAIN MILES RUN	•••	•••		•••			Miles.	5,661,890	5,511,188	4,605,735
RECEIPTS: Passenger Traffic Goods Live Stock Other Receipts (a)							E E	346,932 680,030 123,570 129,420	338,070 683,695 138,745 127,826	344,333 696,672 90,181 124,841
	Тота	L REC	EIPTS	•••			£	1,279,952	1,288,336	1,256,027
Working Expenses					•••		£	1,056,099	914,742	832,410
	NET	EARNI	NGS	•••	•••		£	223,853	373,591	423,587
Receipts per train mile Working Expenses per t		 ile					:::	4s. 6·26d. 3s. 8·77d.	4s. 8·10d. 3s. 3·83d.	5s. 5·45d. 3s. 7·38d.
Rolling Stock: Locomotives Passenger Carriages Goods Waggons, &c.							No	359 414 6,981	336 434 7,226	345 450 7,369
FOTAL COST OF CONSTR			o end	OF EAC	н Y	EAR (i	nclud- £	20,139,023	20,802,110	21,360,627
Cost of Construction per	-	•	end o	of Year			£	7,190	7,356	7,127

Note.—There were 146 miles of private railways and tramways (other than urban) open for traffic at the end of 1901 and 1902, and 266 miles at the end of 1903. No further particulars are available.

No. 32.—EXTENT of CROWN LANDS ALIENATED in each of the Years 1901, 1902, and 1903, and EXTENT of CROWN LANDS held under LEASE at the end of those Years.

Extent of Crown Lands: Granted and Sold in Fee Simple: In previous years				1901.	1902.	1903.
Granted and Sold in Fee Simple: 13,252,785 13,462,304 13,588,572 13,695,40 During the year 13,462,301 13,588,572 13,695,40 Granted without payment: 70,739 71,164 71,87 During the year 425 3,710 44 TOTAL ALIENATED (a) 13,533,468 13,663,416 13,770,72 Leased: Runs in Unsettled Districts 222,553,760 221,719,680 215,844,40 "Settled" 176,000 106,080 106,08 Total (a) 222,729,760 221,825,760 215,950,48 Area held as Scrub Selections 272,946 228,254 264,03 Gold Mining and Mineral Leases 86,847 86,841 93,47 Agricultural farms (occupation licenses) 35,103,600 44,801,760 40,854,80 Grazing farms and homesteads 21,793,242 22,554,073 20,403,75	Total Area of the Colony					A cres. 427,838,080
Granted without payment: 70,739 71,164 71,87 During the year 13,533,468 13,663,416 13,770,72 Leased: 222,553,760 221,719,680 215,844,40 Runs in Unsettled Districts 176,000 106,080 106,08 Total (a) 222,729,760 221,825,760 215,950,48 Area held as Sorub Selections 272,946 228,254 264,03 Gold Mining and Mineral Leases 86,847 86,481 93,47 Agricultural farms (occupation licenses) 35,103,600 44,801,760 40,854,80 Grazing farms and homesteads 21,793,242 22,554,073 20,403,75	Granted and Sold in Fee Simple : In previous years	• •••				13,588,572 106,832
Leased: Runs in Unsettled Districts 222,553,760 221,719,680 215,844,40 n, Settled 176,000 106,080 106,080 106,08 Total (a) 222,729,760 221,825,760 215,950,48 Area held as Sorub Selections 272,946 228,254 264,03 Gold Mining and Mineral Leases 86,847 86,481 93,47 Agricultural farms (occupation licenses) 35,103,600 44,801,760 40,854,80 Grazing farms and homesteads 21,793,242 22,554,073 20,403,75	In previous years	• •••	,	70,739	71,164	13,695,404 71,874 447
Runs in Unsettled Districts 222,553,760 221,719,680 215,844,40 176,000 176,000 106,080 106,080 Total (a) 222,729,760 221,825,760 215,950,480 Area held as Sorub Selections 272,946 228,254 264,03 Gold Mining and Mineral Leases 86,847 86,481 93,47 Agricultural farms (occupation licenses) 35,103,600 44,801,760 40,854,80 Grazing farms and homesteads 21,793,242 22,554,073 20,403,75	Total Alienated (a)	•••		13,533,468	13,663,116	13,770,725
Area held as Scrub Selections 272,946 228,254 264,03 Gold Mining and Mineral Leases 86,847 86,481 93,47 Agricultural farms (occupation licenses) 35,103,600 44,801,760 40,854,80 Grazing farms and homesteads 21,793,242 22,554,073 20,403,75	Runs in Unsettled Districts	·	1			215,844,400 106,080
Gold Mining and Mineral Leases 86,847 86,481 93,47 Agricultural farms (occupation licenses) 35,103,600 44,801,760 40,854,80 Grazing farms and homesteads 21,793,242 22,554,073 20,403,75	Total (a)			222,729,760	221,825,760	215,950,480
Agricultural farms (occupation licenses) 35,103,600 44,801,760 40,854,80 Grazing farms and homesteads 21,793,242 22,554,073 20,403,75	Area held as Sorub Selections			272,946	228,254	264,030
	Agricultural farms (occupation licenses) Grazing farms and homesteads		:::	35,103,600 21,793,242	44,801,760 22,550,073	93,473 40,854,800 20,403,753 2,860

⁽a) The extent in process of alienation was 2,791,661 acres, 3,160,909 acres, and 3,220,402 acres at the end of each of the years 1901, 1902, and 1903 respectively.

⁽a) Including Receipts for convoyance of Parcels.

No. 33.—Acreage of Land under various Kinds of Crop, and Produce raised, in each of the Years 1901, 1902, and 1903.

_					1901.		1902.		1903.
DESCRIPT	40 KOI	CROP.		Area.	Production.	Area.	Production.	Area.	Production.
Wheat				Acres. 87,232	Bushels. 1,692,222	Acres. 1,880	Bushels. 6,165	Acres. 138,096	Bushels. 2,436,799
Maize				116,983	2,569,118	89,923	1,033,329	133,099	1,923,623
Barley	•••		•••	11,775	277,037	430	3,595	22,881	510,557
Oats	•••		•••	1,535	42,208	73	520	2,808	70,713
Rice		•••		205	5,222	38	1,093	49	1,322
Rye		•••	•••	246	5,000	22	238	315	6,482
Hay (all kinds) (a)	•••		63,055	Thus. 122,039	20,068	Tons. 23,181	78,393	Tons. 136,117
Green Fodder	(a)			39,793	_	51,279	_	26,576	-
Potatoes : Sweet	•••	•••		3,390	17,128	1,847	7,165	3,054	13,412
Other	•••		•••	9,918	22,402	2,899	3,257	6,732	17,649
Pumpkins and	Melons			14,448	56,297	2,573	6,087	18,833	62,102
Sugar-cane, ur	der cro	•	 	112,031 } 78,160	Tons of Sugar, 120,858 Tons.	85,338 59,102	Tons of Sugar, 76,626 Tons.	111,516 } 60,375	Tons of Sugar 91,828 Tons.
Arrowroot	•••	•••	•••	399	4,069	296	1,461	363	4,735
Coffee: Bearing	•••	•••		370	Lbs. 130,293	314	Lhs. 113,301	318	Lha. 83,632
Not Bearing	• •••	•••		177		82	_	76	_
Cotton	•••	•••	•••	_	Cuts,	8	1,600 Cuts.	2	1,500 Cwts.
Tobacco	•••	•••	•••	768	Gallons.	722	Cured leaf, 1,818 Gallons. Wine made,	772	Cured leaf, 617 Gallons. Wine made,
Vines: Bearing	•••	•••	•••	1,691	Wine made, 148,835 Lbs. Grapes,	1,302	100,852 Lbs. Grapes,	1,486	38,558 <i>Lbs.</i> Grapes,
Not bearing	•••	•••		299	Bunches,	j 257	Bunches.	583	Bunches.
Bananas		•••	•••	5,772	2,313,719 Dozens.	5,266	1,160,015 Dozens.	6,577	1,112,578 Dozens.
Pine-apples	•••		•••	1,020	359,717	1,101	260,444	1,493	340,832
Oranges	•••	•••	•••	3,083	1,880,264	3,141	1,191,242	2,936	1,150,514
Gardens and C	rchards	· · · ·	•••	4,896	_	3,515	_	4,430	-
Land in Fallo	w	•••	•••	23,857		202,738	_	55,104	_
	Are.		ER }	507,317	-	478,121	_	621,693	

⁽a) The extent of land originally sown for grain, but mown for hay or green fodder, is included with the acreage for Hay (all kinds) or green fodder, as the case may be, and not with the acreage of land under the respective kinds of grain.

(b) These figures represent the number of lbs. of grapes gathered, whether for making wine or not.

No. 34.—Total Number of each Kind of Live Stock on the 31st December of each of the Years 1901, 1902, and 1903.

Y	EARS.		Horses.	HORNED CATTLE.	Sheep.	Pigs.
1901			.Vo. 462,119	No. 3,772,707	<i>No.</i> 10,030,971	No. 121,641
902			399,122	2,543,471	7,213,985	77,202
1903	***		401,984	2,481,717	8,392,044	117,553

No. 35.—Number and Amount of Liens on Wool and Crops, and of Mortgages Raised on Live Stock, Registered in each of the Years 1901, 1902, and 1903.

			LIENS										
YEARS.		On Wool		ON GR	owing ops.			Mort	GAGES O	n Live St	ock.		
	Number	Amount	Number	Number		Number	Amount.	1	NUMBER (OF LIVE S	тоск Мо	RTGAGED	•
	of Liens.	(a)	of Fleeces.	of Liens.	Amount.	of Mort- gages.	(a)	Sheep.	Unttle.	Horses.	Pigs.	Goats.	Fowls.
		£			a		£						
1901	123	188,848	909,800	1,092	120,761	517	611,140	533,107	367,403	15,912	193	_	-
1902	119	125,808	671,159	886	79,397	473	1,206,617	1,991,305	236,307	20,075	217	-	110
1903	99	76,144	412,965	1,021	85,071	485	703,386	629,356	167,087	9,683	688	-	_

⁽a) The Amount of Liens on Wool and Mortgages on Live Stock is stated to be incomplete.

No. 36.—Number of Bills of Sale Registered, with Amount of Liabilities thereon, in each of the Years 1901, 1902, and 1903.

	¥	EARS.			BILLS OF SALE REGISTERED.	Amount of Liabilities thereon.
					No.	£
1901	•••	•••	•••	•••	2,008	787,615
1902	•••	•••	•••	•••	2,093	867,463
1903	•••	•••	•••	•••	1,992	414,748

No. 37.—Number of the undermentioned Manufactories, &c., and of Persons employed therein, together with the Quantity of Goods produced, in each of the Years 1901, 1902, and 1903.

	100	01.	100)2.	10	03		QUAN	tity Pron	UCED.
Description of Manupactories, &c.	Number of Manu- factories, &c.	Number of Persons em- ployed.	Number of Manu- factories, &c.	Number of Persons om- ployed.	Number of Manu- factories, &c.	Number of Persons em- ployed.	Goods.	1901.	1902.	1903.
Boot and Shoe Fac-	49	1,401	44	1,045	53	1,145 {	Boots and Shoes made Boot Uppers, sold as such "	1,021,310 55,492	687,607 17,721	682,762 27,472
Browerles	21	465	18	419	15	391	Beer made Galls.	5,325,314	5,073,161	4,324,336
Distilleries	5	26	4	(b)	4	(b)	Spirits distilled $\begin{cases} Prf. \\ galls. \end{cases}$	171,626	162,582	174,933
Gas Works	15	258	16	218	16	249 {	Gas made Feet Coke manufac- Tons	305,012,860 19,024	339,023,600 21,114	328,698,400 19,572
Ice Manufactories	22	75	18	73	18	53	Ice made Cuts.	97,014	106,137	90,473
Sugar Mills and Re-	60	3,087	47	1,663	42	1,410 }	Sugar manu- factured Tons Molasses con- served	120,858 3,679,952	76,626 2,217,738	91.828 2,107,653
Tanneries	40	288	40	218	33	202	Leather made Cats. Skins tanned No.	26,895 151,178	23,782 132,221	21,066 150,896
Tobacco Manufac-}	8	240	7	129	Б	114	factured Lbs. Cigars manu- factured " Cigar et t es manufactured " Snuff manu-	669,217 1,151 30,450	311,649 1,300	312,477 708 —
Wine Factories	_	(a) 538	_	(a) 391	_	(a) 251 {	factured } " Wine made Galls. Brandy distilled "	245 148,835 1,112	10 100,652 2,199	38,658 692

⁽a) Number of Wine makers.

21405-1

⁽b) Not distinguished.

No. 38.—Number of the undermentioned Manufactories, Works, &c., in operation in each of the Years 1901, 1902, and 1903, and Number of Persons employed therein.

Description of Manufactories,	Numi	ser of Wor	KS, &c.	Number of Persons Employed.			
Works, &c.	1901.	1902.	1903.	1901.	1902.	1903.	
Aërated Water Manufactories Bedding, Furniture, &c., Works Biscuit, Bread, and Confectionery Manufactories.	164 86 34	176 96 27	181 85 29	633 597 603	6 5 5	516 465 502	
Boiling-down Establishments. (See next Table.)	-	-	-	-	-	-	
Brickfields and Potteries Butter, Cheese, and Creameries Clothing, Underclothing, &c., Manufactories.	57 186 30	45 101 31	46 98 42	369 703 1,782	329 333 1,527	278 391 1,837	
Fellmongeries and Wool-scouring Establishments.	23 30	18 22	17 21	82 400	53 200	47 278	
Flour and Grain Mills Jam and Fruit Canning and Pickle Establishments.	19 13	22 10	19 21	201 217	194 213	154 153	
Lime and Cement Works Meat Preserving Establishments.	<u>8</u>	7 -	9	45 —	37	45	
(See next Table.) Metal Works of all kinds (except Smelting).	346	323	357	3,934	3,254	2,406	
Printing, Bookbinding, &c., Works Saddlery and Harness Manufactories Saw Mills, Joinery, Moulding, &c.,	155 182 229	145 155 203	145 151 209	2,114 636 2,946	1,906 401 2,301	1,836 404 2,176	
Works. Ship Building and Repairing Yards (including Boat Building, Sails, &c., Works, Docks and Slips).	29	25	23	386	163	139	
Smelting Works Soap and Candle Works Wagon, Coach and Carriage Works	8 24 92	7 22 88	13 22 (a) 97	803 154 636	335 140 476	809 159 425	

⁽a) Including Cycle Works.

No. 39.—Total Number of Meat-preserving, Bacon-curing, and Bolling-down Establishments, Average Number of Workpeople Employed, and of Live Stock Slaughtered for Preservation as Food, for Tallow, &c., Quantity of Preserved Meat, Tallow, Lard, &c., Produced, and Total Value of Products, in each of the Years 1901, 1902, and 1903.

	1901.	1902.	1903.
Number of Meat-preserving, Bacon-curing, and Boiling- down Establishments. Average Number of Workpeople employed	26 1,879	22 1,548	16 999
Number of Live Stock Slaughtered : Cattle : For Preserving	57,447	51,205	16,149
" Freezing	140,011 2,285	152,166 2,471	108,343 922
Sheep: For Preserving	67,692 64,121	189,025 117,729	13,309 102,007
" Boiling-down	301 104,017	2,251 68,416	51,712
Quantity of Produce: Beef—Preserved and Salted Lbs. Frozen	29,905,920 90,053,829	23,023,137 85,743,229	9,847,036 66,483,364
Mutton—Preserved, Frozen, Pork, Salt and Fresh	2,827,247 3,337,332 841,673	(a)5,874,696 5,225,727 662,500	498,416 4,906,991 940,489
Bacon Cured	7,064,714 333,013 8,231	6,512,952 192,781 5,237	4,145,900 100,720 3,661
Lard Lbs. Total Value of above Products ₤	1,729,082	1,835,665	278,257 1,437,701
Manure, Hides, Hairs, &c.) (approxi- mate only).	6,613	8,668	15,019

(a) Includes 3,970 lbs. saited.

No. 40.—Statistics of Gold Mining for each of the Years 1901, 1902, and 1903.

the Gold Fields 126 98 16 Machinery in use on the Gold Fields (principal kinds): Steam Engines (Winding, Pumping, Crushing, &c.). Ac. 761 700 77 Crushing Mills, Active 1/29 regate Horse-power 13,361 14,621 16,44 16,6			1901.	1902.	1903.
Number of Business Licences issued for the Gold Fields 126 98 16		nces issued for	10,272	9,351	10,879
Steam Engines (Winding, Pumping, Grushing, &c.). No. 761 700 771 700 707 707 708 708 708 709 708 708 709		iold Fields	126	98	105
Steam Engines (Winding, Pumping, Grushing, &c.). No. 761 700 771 700 707 707 708 708 708 709 708 708 709	Vachinam in an Ab - G-11 Fir13 - Code do	.1.1.21.5			
Crushing Mills, Active	Steam Engines (Winding, Pumping, Crust	u Kinas): hing.&c.). No.	761	700	750
Crushing Mills, Active					16,417
Grinding Appliances	Crushing Mills, Active	^			121
Boring Appliances	Hung-up	,,			60
Cyanido Piant	Grinding Appliances	,,			891
Stamp Heads	Complete Miles A	.,			419
Concentrators and Settlers	Stamp Hoods	.,			161
Reverberating and Cupelling Furnaces					473
Other Furnaces	Reverberating and Cupelling Furnaces	,,			45
Auriforous Quartz treated: Quartz Crushed at Mills	Other Furnaces	**	135	139	116
Auritorious Quartz treated: Quartz Crushed at Mills	Total Value of Machinery	£	1,706,674		2,150,331
Mill Gold	Quartz Crushed at Mills	Tons	611,119		774,493
Cyanide Concentrates and Tailings 208,700 195,868 197,9 15,323 17,234 15,8 15,8 15,323 17,234 15,8		Crude Ozz.	588.585	631.122	690,537
From Metallurgical Works , 15,323 17,234 15,8 Alluvial Mining: Yield , 22,945 16,229 17,0 TOTAL YIELD OF GOLD: Crudo , 0zz. 835,553 860,453 921,3 Fine , 598,382 640,463 668,5 Value of Gold won from Quartz and Alluvial Mining £ 2,541,892 2,720,639 2,839,8 Prices for Quartz Crushing: Charters Towers Gold Field , per Ton Gympio Gold Field , 7z. to 7z. t	Cyanide Concentrates and Tailin				197,966
Yield 16,229 17,0 TOTAL YIELD OF GOLD:	From Metallurgical Works		15,323		15,846
Total Yield of Gold: Crudo					
Crude	11citi	,,	22,945	16,229	17,014
Fine , 598,382 640,463 668,5 Value of Gold won from Quartz and Alluvial Mining £ 2,541,892 2,720,639 2,839,8 Prices for Quartz Crushing: Charters Towers Gold Field					
Value of Gold won from Quartz and Alluvial Mining £ 2,541,892 2,720,639 2,839,8 Prices for Quartz Crushing: Charters Towers Gold Field		0:1.			921,363
Prices for Quartz Crushing:	Fine	"	598,382	640,463	668,516
Charters Towers Gold Field	Value of Gold won from Quartz and Alluvia	l Mining £	2,541,892	2,720,639	2,839,813
Gympic Gold Field					
Mount Morgan Gold Field	Charters Towers Gold Field	per Ton			10s. to 12s.
Ravenswood Gold Field		,,			7s. to Ss.
Rockhampton Gold Field		,,			
Alluvial		17			12x, to 15x,
Average Prices of Gold: Charters Towers Gold Field Charters Towers Gold Field Alluvial per Oz. 3 16 81 3 10 61 3 9 0 3 8 5 3 7 0 0 3 8 5 3 7 0 0 0 0 0 0 0 0 0 0 0 0 0 0 0 0 0 0	manufaction controls in the	,,			
Charters Towers Gold Field Cyanide 1 14 9\frac{1}{2} 1 19 2 1 15 Concentrates 2 10 8 3 5 10 4 0 Alluvial 4 0 0 4 0 0 4 2		per Oz.	3 16 81	3 10 61	3 9 31
Concentrates , 14 92 1 19 2 1 15 (Concentrates , 2 10 8 3 5 10 4 0 (Alluvial , , , , 4 0 0 4 0 0 4 2		,,			
Alluvial , 4 0 0 4 0 0 4 2	Uyanide				
100000000000000000000000000000000000000					
	10	**	3 18 113	4 0 11	3 19 4
Mount Morgan Gold Field & Cyanida " 4 0 0 1 11 25					1 3 13 3
Concentrates " 4 0 0 4 0 0 =		****			

No. 41.—QUANTITIES and VALUE of MINERALS PRODUCED in each of the Years 1901, 1902, and 1903.

[From the "Production" Part of the Statistics of Queensland.]

	190)1.	190	2.	1903.		
Minerals.	Quantities.	Value.	Quantities.	Value.	Quantities.	Value.	
Bismuth, Molybdenite, and Tons Wolfram Tons Coal	118 539,472 3,061 430 561 6,514 218 571,561 1,661	£ 6,438 189,877 194,227 6,000 215 6,993 4,901 795 7,400 62,211 93,723	97 501,531 3,784 ————————————————————————————————————	£ 6,792 172,286 189,200 5,000 	232 507,801 4,916 — 9,808 3,795 13,512 1,320 642,125 3,709	£ 12,193 164,798 285,129 7,200 3,852 43,639 8,060 5,332 7,300 65,538 243,149	

Note.—For details of Gold Mining and Stone Quarries, see Tables Nos. 40 and 42 respectively.

21405—1

No. 42.—STATISTICS of STONE QUARRIES in OPERATION in each of the Years 1901, 1902, and 1903.

		1901.			1902.		1903.			
STONE QUARRIES.	Number	Stone r	aised.	Number of	Stone r	aised.	Number	Stone raised.		
	of Quarries.	Quantity.	Value.	Quarries.	Quantity.	Value.	of Quarries.	Quantity.	Value.	
Blue Stone	11	Tins. 94,807	£ 12,386	12	Tons. 79,144	£ 9,601	7	Tons. 50,662	£ 7,133	
Felstone Porphyry	7	18,728	2,803	9	26,713	3,262	7	29,204	1,383	
Freestone or Sandstone	17	26,730	7,890	21	20,208	6,302	5	6,280	2,931	
Granite	1	4,000	1,100	2	2,770	1,095	2	4,271	905	
Limestone	6	5,136	4,242	8	8,303	2,172	7	15,650	1,985	
Volcanie Ash	1	87,920	6,960	1	47,605	3,768	1	39,609	3,136	

No. 43.—RETAIL PRICES of VARIOUS ARTICLES of USE or CONSUMPTION in BRISBANE in each of the Years 1901, 1902, and 1903.

	ARTICLES.						RETAIL PRICES.									
		ARTIC	les.		-		19	01.			1902.	1903.				
Ale and Porter	r :						d,	-	2.							
Imported	•••	•••	•••	per Do:	en Quarts	11		to		6	Per Pint, 6d. to 9d.	Per Pint, 6d.				
Colonial	•••	•••	***	,,	per Lb.	6		17	7	6	,, 4d. to 6d.	, 4d, to 6d				
Arrowroot	•••	•••	•••	•••	per 1.0.	0	2	"	U	4	5d.	54.				
Bacon :					1	^		4	^		,,,,,,	11.2 4. 1.				
Colonial Bran	•••	•••	•••	•••	er Bushel	U	8	to 1d.		10	11d, to 1s.	11d. to 1s.				
Bran Bread	•••	•••	•••		per Lb.			d.	•		13. 3a. 13d.	13d.				
Butter	•••	•••	•••	•••	. ,		94.				9d. to 1s.	9d. to 1s. 3d.				
Candles	•••	•••	•••	•••	"		5d.				41d. " 61d.	6d. to 9d.				
0 1					"			n -			, , , , , , , , , , , , , , , , , , ,					
Cheese : English				•••	, !	1	0		1	4		_				
New Zealan		•••	•••	•••	", 1	-		"2d,		-	10d. to 101d.	11d.				
Queensland		•••		•••		0	7			9	6d. , 9d.	7d, to 10d,				
Coal	•••	•••	•••	•••	per Cwt.			\$.			13.	ls.				
Cocoa	•••	•••	•••	•••	per Lb.	3	4	to	4	0	32. (0 42.	3s. to 4s.				
Coffee :					[
Pure	•••	•••		•••	., 1			21.			Raw, 10d. to 1s. 4d.	Raw, 10d. to 1s 4d.				
Mixed	•••	•••	•••	•••	,,		ls.	£d.	•		Roasted, 11d. to 1s. 6d.	Rousted, 1s. 4d. to				
Currants		•••			.	0	5 (to	0	10	5₫.	1s. 10d. 6d.				
Eggs	•••	•••	•••	•••	per Dozen	Ó	10 52.		1	0	1s. to 1s. 8d.	1s. to 1s 10d.				
Firewood	•••	•••	•••	•••	per Load		52.	Gd,			5s. 6d.	5s. 6d.				
Flour	•••	•••	•••	•••	per Lb.	Q	11	to	0	11	2d.	2d.				
Golden Syrup	***	•••	•••	•••	"	0	14	**	0	2	21d.	2 i d.				
Hams:					l											
English	•••	•••	•••	•••	,,			24.			1s. 1d. to 1s. 3d.	1s. 2d. to 1s. 4d.				
Queensland	•••	•••	•••	•••	"	0	10	to	1	0	1s. 1d. ,, 1s. 3d.	1s. 1d. ,, 1s. 3d.				
Hay:																
Oaten	•••	•••	•••	•••	per Cut.		0	**		6	6s. to 6s. 6d.	6s. to 6s. 6d.				
Lucerne	•••	•••	•••	•••	"	3		"	4	6	4s. 6d. to 5s. 6d.	4s. 6d. to 5s. 6d.				
Honey	•••	•••	•••	•••	per Lb.	0	-	27	Ó	3	4d. ,, 41d.	4//.				
Hops	•••	•••	•••	•••	"	1	6	11	1	8	12.	15.				
Jam :						_	_		_			1				
English	•••	•••	•••	•••	per Tin	Q	6	11	0		1 11 /01 01 1 4 53	1 , ,, ,, , , , , , , , , , , , , , , ,				
Queensland Kerosene Oil		***	***		S Gallons	.0	21	11	0		1 lb. Tin, 31d. to 6d.	1 lb. Tin, 31d. to 6d.				
Kerosene On	•••	•••	per	case of	S GALLORS	11	0	"	12	ti	Per Gallon, 11d.	Per Gallon, 1s. 3d. 2d				
Maize		•••	•••	7	er Bushel	3	G		4	6	4 s. 8d.	4s, 6d,				
Maize Meal	•••	•••	•••		per Lb.		1	d.			11d.	1½d.				
Meat :					İ											
Beef	•••	•••		•••	,, 1	0	4	to	0	51	3d, to 8d,	21a, to 5d.				
Mutton	•••	•••	•••	•••	"	ŏ		••	ŏ		4d. ,, 8d.	21d 5d.				
Pork	•••	***	•••	•••	,, I	_	6	ä.	-	- •	l 6d 9d.	2½d. "5d. 6d.				
Milk, Fresh	•••	•••	•••		per Quart			d.			4d. "5d.	4d, to 5d.				
Mustard	•••	•••	•••	•••	per Lb.		10	to	0		1 s. 5d. ,, 1s. 7d.	1s. 6d. " 1s. 8d.				
Oatmeal	•••	•••	•••		per 7 Lbs.		3	11	1		1s. 4d. ,, 1s. 8d.	1s. 2d. ,, 1s. 7d.				
Pepper	***	•••	•••	•••	per Lb.	0	10	,,	1	6	[11d. ,, 1s. 4d.	11d. ,, 1s. 4d.				

No. 43.—RETAIL PRICES of VARIOUS ARTICLES of USE or CONSUMPTION in BRISBANE in each of the Years 1901, 1902, and 1903—continued.

Articles.								RETAIL PRICES.								
			ART	ICLES.				1901.	1902,	1903.						
Potatoes: English Sweet Rice Sago Salt Soap:	•••		•••		•••		per Cut. per Lb. "	s. d. s. d. 6 0 to 9 0 2 6 " 4 0 0 2½ " 0 3 4d. 1d.	Per Quarter, { 1s, to 1s, 6d, { 23d, to 3d, 23d, 1d.	Per Quarter, 1s. to 1s. 6d. 21d. to 3d. 21d. 1d.						
Fancy Yellow	•••	•••	•••	•••	•••	•••	per Bar	0 9 to 1 0 0 4½ ,, 0 6	Per Cake, 4d. to 1s. 4d. 4d. to 6d.	Per Cake, 4d, to 1s, 4d. 4d, to 6d.						
Whisky Starch Sugar Tapioca Tea	mporte				***		per Case """ per Gallon per Lb. "" "	68 0 ,, 80 0 45 0 ,, 51 0 56s. 42s. 24 0 to 30 0 0 41 ,, 0 6 0 21 d', 0 4 4d', 1s. and upwards.	Per Bot., 4s., 6d. to 7s., 6d. 4s. to 5s. 4s. to 5s. 2s., 6d. to 3s., 6d. 3s., 6d. to 6s. 5d. 2\d. to 3d. 2\d. to 3d. 7d. to 2s., 6d.	Per Bot., 4s. 6d. to 7s. 6d. , 4s. 3d., 5s. , 4s. to 7s. 6d. , 3a., 4s. , 3s. 6d. to 7s. 5d. 2\fu. to 3d. 2\fu. to 3d. 1s. to 2s. 6d.						
Tobacco: Importe Colonia Cut, Im Cigars Cigarettes Treaclo	l ported					•••	per 100 per packet per 7 Lbs.	5 3 to 7 0 2 0 , 4 0 6 0 , 8 0 22 0 , 45 0 0 3 , 0 6	6s. ,, 10s. 3s. ,, 5s. 7s. ,, 11s. 15s. ,, 60s. 3d. ,, 1s. Per Lb., 14d.	6s., 10s. 3s., 5s. 7s., 11s. 15s., 60s. 3d., 1s. Per Lb., 14d.						
Wine: Champs Claret Port an	·	 	•••	•••	•••		per Dozen "	110 0 to 120 0 48 0 n 90 0 36 0 n 70 0	Per Hot., 8s. 6d. to 15s. 5s. to 10s. 1 1s., 2s. 6d.	Per Hot., 8s. 6d. to 15s., 5s. to 10s., 1s., 2s. 6d.						

No. 44.—Average, Maximum, and Minimum Rates of Wages for various Descriptions of Labour in each of the Years 1901, 1902, and 1903.

[From the "Interchange" part of the Statistics of Queensland.]

				RATI	s or W	iges.			
DESCRIPTION OF LABOUR.		1901.	i		1902,		1903.		
DESCRIPTION OF ENGLISH.	Naximum.	Minimum.	Average.	Maximum.	Minimum.	Атегаде.	Maximum,	Minimum.	Average.
Artiban Labour :	s. d.	z. d.	s. d.	s. d.	s. d.	z, d,	s, d,	s. d.	s. d.
Blacksmiths per Day Bookbinders	12 0 10 0 12 0 10 0 10 0 10 0 10 0 10 0	9 7 7 8 6 0 6 6 0 6 6 6 0 0 6 6 6 0 0 6 6 6 0 0 6 6 6 0 0 6 6 6 0 0 6 6 6 0 0 6 6 6 0	10 6 8 6 10 0 10 0 7 0 9 9 8 3 9 0 10 0 11 0 17 0 11 0 9 3 6 0 9 0 10 0 8 3 9 0 10 0 10 0 10 0 10 0 10 0 10 0 10 0	12 0 0 (a)10 0 11 0 0	9 0 0 0 0 0 0 0 0 0 0 0 0 0 0 0 0 0 0 0	10 6 8 0 (a)9 6 10 0 7 0 0 9 2 9 0 10 0 10 0 10 0 10 0 7 0 7 0 7 0 8 8 70 0 9 8 8 9	10 0 0 10 0 10 0 10 0 10 0 10 0 10 0 1	0 0 0 0 0 8 0 0 0 8 0 0 0 8 0 0 0 0 0 0	8 0 (4)10 0 6 9 6 8 70 0 0 8 6

(a) Brassfinishers and coppersmiths.

No 44.—Average, Maximum, and Minimum Rates of Wages for various Descriptions of Labour in each of the Years 1901, 1902, and 1903—continued.

				Rates	of Wa	œs.				
DESCRIPTION OF LABOUR.		1901.			1902.		1903.			
DISCRITION OF BREGON.	Maximum.	Minimum.	Average.	Maximum.	Minimum.	Average.	Maximum.	Minimum.	Average.	
AGRICULTURAL AND PASTORAL LABOUR (a):	s. d.	s. d.	s. d.	s. d.	s. d.	s. d.	s. d.	s. d.	s. d.	
Ploughmen per Week Farm Labourers Reapers and Threshers Shearers Hand Per 100 Sheep Machine	20 0 18 0 — — 20 0	12 6 12 6 — — 17 6	15 0 13 6 16 6 20 0	$ \begin{array}{cccc} & - & & \\ & 20 & 0 \\ & 20 & 0 \\ & & 20 & 0 \end{array} $	15 0 15 0 17 6	20 0 17 6 17 6	18 0 27 0 20 0 20 0	15 6 10 0 15 0 17 6	17 6 17 6 18 9	
DOMESTIC LABOUR (a): Married Couples without family per Annum " with " " " of " working boys.	£ 80 60 90	£ 52 40 60	£ 60 50 70	£ }100 0	£ 50 0	£	£ 100 0	£ 50 0	£ —	
Plain Cooks, Males per Week " Females " Grooms " Gardeners per Day	$egin{array}{cccc} s. & d. & & & \\ 25 & 0 & & & \\ 25 & 0 & & & \\ 20 & 0 & & & \\ \end{array}$	s. d. 20 0 12 0 12 6 4 0	s. d. 22 6 18 6 16 3 5 0	s. d. 50 0 20 0 20 0 Per ann	s. d. 25 0 12 0 12 6 num, £40	s. d. 37 6 16 0 16 0 to £50	s. d. 50 0 20 0 20 0 Per ann	s. d. 25 0 12 0 12 6 num, £40	s. d. 37 6 16 0 16 0 to £50	
General Servants per Week Housemaids ,, Nursemaids ,,	15 0 15 0 10 0	10 0 10 0 7 0	12 6 10 6 8 6	s. d. 15 0 15 0 15 0	s. d. 8 0 8 0 10 0	s. d. 11 6 11 6 12 6	s. d. 15 0 20 0 15 0	s. d. 8 0 12 0 10 0	s. d. 11 6 16 0 12 6	

Note.—The above rates of wages are obtained from returns issued by the Queensland Department of Labour, and are applicable to the whole State.

(a) With Board and Lodging in addition to the rates of wages given for agricultural, &c., and domestic labour.

No. 45.—Abstract of Meteorological Observations taken at Brisbane (130 feet above sea-level) in each of the Years 1902 and 1903.

							TEMPERA	TURE OF TH	Disconnes				
		Mont	нs.				19	02.	19	03.	Rainfall.		
							Absolute Maximum.	Absolute Minimum.	Absolute Maximum.	Absolute Minimum.	1902.	1903.	
·····							Deg. Fah.	Deg. Fah.	Deg. Fah.	Deg. Fah.	Inches.	Inches.	
January	•••	•••	•••	•••			109	66	101	63	1.4	1.3	
February	•••	•••	•••		•••	•••	96	64	98	64	2.7	5.3	
March	•••	•••	•••	•••	•••	•••	91	56	91	64	0.6	4.8	
April	•••	•••	•••	•••	•••	•••	89	49	95	53	0.2	1.3	
May	•••	•••	•••	•••	•••		81	48	78	46	0.4	11.8	
June	•••	•••	•••	•••	•••	•••	80	42	76	39	0.1	0.7	
July	•••	•••	•••	•••	•••	•••	78	43	76	40	0.2	5.6	
August	•••	•••	•••	•••	•••	•••	76	40	79	43	1.0	3.8	
September	···	•••	•••	•••	•••	•••	87	48	84	46	1.3	4.7	
October	•••	•••	•••	•••	•••	•••	97	55	86	51	3.4	3·7 4·0	
November	•••	•••	•••	•••	•••	•••	90	57	84	56	2.6		
December	•••	•••	•••	•••	•••	•••	97	63	99	64	1.8	2.2	
FOR THE Y	ZEAR		•••	•••			109	• 40	101	39	16·0 (a)	49.2	

(a) The year 1902 was exceptionally dry.

189

AUSTRALIAN COMMONWEALTH.

TRADE RETURNS.

[The Australian Trade Returns for 1903 were compiled by the Federal Government, instead of by the Government of each State as in prior years, and details of the Trade with places beyond the Commowealth are given, for the first time, for Australia as a whole for that year.

For comparative purposes summary statements of the Trade of each State have also been given in the present volume under the respective States.]

No. 1.—Total Value of the Imports and Exports of Merchandise and of Bullion and Specie with places beyond the Commonwealth in each of the Years 1901, 1902, and 1903.

Years.		(Exclud	IMPORTS.	Trade.)	EXPORTS. (Excluding Inter-State Trade.)			
		Merchandise.	Bullion and Specie.	Total.	Merchandise.	Bullion and Specie.	Total.	
1901		 	£ 41,509,013	£ 924,835	£ 42,433,818	£ 34,541,528	£ 15,143,981	£ 49,685,509
1902		 	39,225,337 36,557,322	1,452,902 1,254,149	40,678,239 37,811,471	28,605,474 29,046,860	15,309,748 19,123,804	43,915,222 48,170,164

Note.—It is stated in the Commonwealth returns that prior to September 1st, 1903, the imports are exclusive "of the value of goods which arrived from Countries beyond the Commonwealth, and which were transhipped from one Australian port to another without a record having been taken of such arrival." The approximate value of such transhipments amounted to £2,121,500 for 1901, £1,546,924 for 1902, and £1,024,211 for the first eight months of 1903, The figures for the remaining four months of 1903 are included in the above Table.

No. 2.—Total Value of Imports and Exports (including Bullion and Specie) from and to Each Country beyond the Commonwealth, distinguishing the Exports of Domestic and other Produce, during the Year 1903.

				EXPORTS.	
Countries.		IMPORTS.	Produce of Australia.	Produce of other Countries.	TOTAL.
United Kingdom	•••	£ 19,855,340	£ 19,569,803	£ 392,700	£ 19,962,503
British Possessions: Gibraltar Malta St. Helena Cape of Good Hope Natal Orange River Colony Transvaal Zanzibar South Africa (so described) Mauritius Aden India Ceylon Straits Settlements Christmas Islands Hong Kong British New Guinea New Zealand Fiji Cook Islands Malden Island Norfolk Island Ocean Island Ocean Island Dominion of Canada Newfoundland Trinidad Jamaica British Guiana TOTAL BRITISH POSSESSIONS			3,520 33,369 1,868 2,375,217 805,498 37 448 92 12,210 25,008 8,5289,283 3,702,000 97,154 540 377,074 22,387 913,466 111,596 — 1,303 2,975 2,455 19,526 — — — — — — — — — ——————————————————	8 24 24 31,549 42,979 42,979 260 16 973 26 318,558 271,799 10,563 2,013 13,490 22,245 834,967 128,325 8 1,045 6,405 2,102 2,311 18 — 1,692,629	3,528 33,393 1,868 2,406,766 848,477 42 708 108 12,210 25,981 861 5,607,841 3,973,799 107,657 2,553 390,564 44,632 1,748,433 239,921 8 2,348 9,380 4,557 24,637 18 — — — — — — — — — — — — — — — — — —
TOTAL BRITISH EMPIRE		24,836,220	33,367,664	2,085,329	35,452,993

No. 2.—Total Value of Imports and Exports (including Bullion and Specie) from and to Each Country beyond the Commonwealth, distinguishing the Exports of Domestic and other Produce, during the Year 1903—continued.

									Exports.	
	Co	UNTRI	ES.				Imports.	Produce of Australia.	Produce of other Countries.	TOTAL.
Foreign Count	ries :						£	£	£	£
Russia		•••	•••	•••	•••		10,029	98	830	928
Sweden		•••	•••	•••	•••		99,967		800	800
Norway Denmark			•••	•••	•••	•••	216,541 7,813	10	10	10 10
Germany		••	•••	•••			2,358,553	3,091,677	42,961	3,134,638
Kaiser W	ilhelm's	 Land			•••		694	3,845	5,420	9,265
New Pom	merani	a.	•••	•••	•••	•••	6,754	11,058	17,688	28,746
Marshall	Islands		•••	•••	•••	•••	18	6,024	4,870	10,894
Holland	•••		•••	•••	•••	•••	81,189	124,677	1,551	126,228
Java Sumatra			•••	•••	•••	•••	766,198 3,611	103,220 1,828	1,314	104,534 1,860
~ 1 1			•••	•••	•••	•••	293	3,047	40	3,087
Other Du				•••		•••	69	1,567	786	2,353
Belgium		•••	•••	•**	•••	•••	341,275	1,802,138	7,622	1,809,760
France	··· ·	•••	•••	•••	•••		490,341	3,207,563	8,963	3,216,526
New Cale			•••		<i>.</i> ,		16,326	66,527	67,056	133,583
	French	Pos	sessi	ions	(inclu	ding	710	482	110	592
Madaga Portugal	iscar).						12,847	_		_
Portuges	East A	frica	•••	•••	•••	•••		154,690	48	154,738
Macão		•••	•••	•••	•••	•••	2,572			
Spain		•••	•••	•••	•••	•••	45,690	192	4	196
Caroline l	Islands .	•••	•••	•••	•••	•••	19	2,025	1,430	3,455
Italy		•••	•••	•••	•••	•••	153,787	125,436	7,187	132,623
Switzerland Austria-Hu	l .	•••	•••	•••	•••	•••	119,116 22,922	303 602	255 30	558 632
Greece		•••	•••	•••		•••	54,544		350	350
Turkey		•••	•••	•••	•••		20,709	_	-	<u> </u>
Asia Minor		•••	•••	•••	•••	•••	13,388	– .	23	23
Egypt	•••	•••	•••	•••	•••	•••	7,605	14,545	2,110	16,655
Liberia Arabia		•••	•••	•••	•••	•••	124	_	-	_
Persia		•••	•••	•••	•••	•••	6,053 458	_	_	_
Kerguelen		•••	•••	•••	•••	•••	15			
Siam				•••	•••	•••	7,783	197	1	198
China		•••	•••	•••	•••	•••	244,172	93,417	5,489	98,906
Japan	•••	•••	•••	•••	•••	•••	330,121	112,944	3,048	115,992
Koren		•••	•••	•••	•••	•••	7 704	350	28	978 95 619
Hawaii Borneo	•••	•••	•••	•••	•••	•••	1,124 37,639	93,255 875	2,364	95,619 889
South Sea 1	islands :	 Cinclu	dino	New	Hebrid	es)	94,049	39,413	79,961	119,374
United Stat	tes	•••		•••	•••	••••	6,368,532	2,407,532	l. 218,750	2,626,282
Philippine	Islands	•••	•••	•••	•••	•••	75,604	274,900	6,724	281,624
Guam (Lad				•••	•••	•••		76,017	11,759	87,776
Cuba		•••	•••	•••	•••	•••	30,675 309	17.070	292	17,362
Mexico Costa Rica		•••	•••	•••	•••	•••	206	17,070		11,502 —
Panama		•••	•••	•••	•••	•••		12,968	559	18,527
Venezuela		•••		•••	•••	•••	66			
Ecuador		•••	•••	•••	•••	•••	_	6,067	74	6,141
Peru	•••	•••	•••	•••	•••	••		37,972	279	38,251
Chili		•••	•••	•••	•••	•••	6,059	288,582	4,930	293,512
Brazil Uruguay		•••	•••	•••	•••	•••	23,717	6,388		6,388
Argentine	 Republi	e	•••	•••	•••	•••	894,929	21,770	138	21,908
Not known			i)	•••	•••		34		-	
	TOTAL	Fore	IGN	Coun	TRIES	•••	12,975,251	12,211,271	505,900	12,717,171
	GRANI	тот.	ΑL		•••	•••	(a) 37,811,471	45,578,935	2,591,229	48,170,164

⁽a) Exclusive of the value of goods which arrived from countries beyond the Commonwealth during the first eight months of the year 1903 (estimated to be £1,024,211), and which were transhipped from one Australian port to another without a record having been taken of such arrival. After September 1st 1903 the value of such transhipments (which, however, only affect the trade returns of New South Wales and Victoria) is included in the details given above.

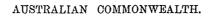
No. 3.—QUANTITIES and VALUE of PRINCIPAL ARTICLES (including Bullion and Specie) IMPORTED from VARIOUS COUNTRIES beyond the COMMONWEALTH during the Year 1903.

i	1	1	1		ar 1903.
ARTICLES, AND COUNTRIES WHENCE IMPORTED:	Quantities.	Value.	Articles, and Countries whence Imported.	Quantities.	Value.
Acids and Alkalies: United Kingdom British Possessions Germany Holland Belgium France Italy United States Total		£ 86,827 33 6,139 27 1,723 21,644 1,831 11,712	Bags and Sacks, &c.: (a) Bags, Sacks, Packs, and Bales (Textile): United Kingdom India New Zealand Other British Possessions Total	-	£ 2,438 553,974 1,112 245 557,769
Aerated and Mineral Waters: United Kingdom British Possessions Germany Bolgium Other Foreign Countries Total		5,162 392 4,981 1,698 1,832	Other Bags, Baskets, Trunks, &c., including Fittings and minor articles for same: United Kingdom British Possessions Germany Japan United State Other Foreign Countries Not known (sent by post)	1111111	28,959 502 12,391 5,353 1,232 1,094 1
Agricultural Implements and Machinery: Reapers and Binders: United Kingdom New Zealand Dominion of Canada Germany United States Total	111111111111111111111111111111111111111	10,896 1,225 16,281 5,182 99,004	Beer, Ale, Cider, and Perry: United Kingdom British Possessions Germany Belgium	Gallons. 2,308,501 1,146 247,293 8,119	360,906 200 39,225 1,191
Other kinds: United Kingdom Now Zealand Fiji Dominion of Canada United States Other Foreign Countries	=	51,403 6,228 1 42,131 221,220 1,556	United States Other Foreign Countries Total	11,283 2,006 2,578,348	1,759 314 403,595
Total Total of Agricultural Implements and Machinery	-	322,539 ————————————————————————————————————	Belting, Composition and Leather: United Kingdom New Zealand Germany Other Foreign Countries	= = =	27,746 3 2,104 846
Apparel and Attire: Socks and Stockings of Cotton or Wool: United Kingdom British Possessions Germany United States Other Foreign Countries Not known (sent by post)		231,744 161 47,053 1,838 396 2	Bioyoles (see under "Vehicles").	-	30,699
Total Other Articles of Apparel and Attire: United Kingdom Hong Kong New Zealand Dominion of Canada Other British Possessions Germany	 	281,194 1,161,189 5,122 2,075 1,117 2,556 97,015	Blacking (including Dressings, &c.): United Kingdom British Possessions Germany United States Other Foreign Countries	= = = = = = = = = = = = = = = = = = = =	24,772 80 2,222 13,813 293
Belgium	111111111111111111111111111111111111111	12,022 8,058 2,192 2,698 20,981 51,400 1,349 8	Blankets and Blanket- ing: United Kingdom British Possessions Germany Other Foreign Countries Not known (sent by post)	, <u>-</u>	67,986 952 1,061 946 1
Total Apparel and Attire		1,648,876	Total	<u>-</u>	70,946

(a) See also "Paper Bags," under "Paper."

No. 3.—QUANTITIES and VALUE of PRINCIPAL ARTICLES (including BULLION and SPECIE) IMPORTED from VARIOUS COUNTRIES beyond the COMMONWEALTH during the Year 1903—continued.

ARTICLES, AND COUNTRIES WHENCE IMPORTED.	Quantities.	Value.	ARTICLES, AND COUNTRIES WHENCE IMPORTED.	Quantities.	Value.
Books, Printed; also Music and Periodicals: United Kingdom New Zealand Other British Possessions Germany United States Other Foreign Countries Total		£ 368,900 2,966 532 5,812 26,948 1,536 405,694	Candles, Tapers, Night Lights, and Solid Spirit Heaters: United Kingdom India Other British Possessions Germany Holland Belgium United States Other Foreign Countries	Lbs. 207,228 326,605 16,381 255,588 462,598 208,676 1,775,368 10,605	£ 4,455 6,295 355 5,619 9,341 6,429 33,686 325
Boots and Shoes (in- cluding minor articles for same): United Kingdom Dominion of Canada Other British Possessions Germany Austria-Hungary United States Other Foreign Countries Other Koren Other Store		224,148 1,268 3,865 684 16,127 2,915 3,486 86,656 3,008	Total Canvas and Duck, Hessians, Bunting, and Brattice Cloth: United Kingdom Other British Possessions United States Other Foreign Countries Total		75,240 61,743 203 3,322 257 140,765
Bran, Pollard, and Sharps: India Other British Possessions Foreign Countries Total	Jiushels of 20 lbs. 150,530 333,865 3,470 24,850	9,272 19,218 87 1,363	Carpets and Carpeting: United Kingdom India Other British Possessions Germany Japan United States Other Foreign Countries Total Cartridges and Cart-	111111	90,538 1,329 150 2,503 1,076 1,626 673
Bricks and Tiles: United Kingdom New Zealand Belgium France United States Other Foreign Countries	 	12,561 21 1,065 7,736 3,266 1,526	ridge Cases: United Kingdom Dominion of Canada Other British Possessions United States Other Foreign Countries Total Cement (Portland),	<u>-</u>	100,869 1,125 188 40,797 1,086
Brushware and Combs (Toilet): United Kingdom British Possessions Germany France Italy Japan United States Other Foreign Countries	- - - - - -	76,964 456 15,529 1,674 1,207 3,053 3,940 1,179	Gypsum, &c.: United Kingdom British Possessions Denmark Other Foreign Countries Total Cheese: United Kingdom New Zealand Other British Possessions Germany	Cucts. 315,115 450 29,150 568,378 11,513 951,606 Lbs. 61,538 928,338 4,871 46,209	37,086 91 2,672 58,361 1,271 99,481 2,468 24,566 24,566 329 1,883
Butter: United Kingdom New Zealand Other British Possessions Foreign Countries Total	Lbs. 16,212 1,853,765 8,707 8,464 1,887,148	624 87,445 360 324 88,754	Holland Other Foreign Countries Total China, Parian, and Porcelain Ware, and Mosaic Flooring (see also under "Earthen.	89,423 20,861 1,141,300	2,965 860 33,071
Calcium, Carbide of: United Kingdom Sweden Germany United States Other Foreign Countries	Cwts. 1,145 7,785 17,069 5,404 663	1,083 7,273 16,301 4,925 637	ware"): United Kingdom Hong Kong Other British Possessions Germany Italy Japan Other Foreign Countries	- - - - - -	32,786 1,068 392 27,802 1,032 4,008 1,081
10tal	52,000	30,222	Total	-	68,169





No. 3.—QUANTITIES and VALUE of PRINCIPAL ARTICLES (including BULLION and SPECIE) IMPORTED from VARIOUS COUNTRIES beyond the COMMONWEALTH during the Year 1903—continued.

ARTICLES, AND COUNTRIES WHENCE IMPORTED.	Quantities.	Value.	ARTIOLES, AND COUNTRIES WHENCE IMPORTED.	Quantities.	Value.
Clocks and Watches (in- cluding parts): United Kingdom British Possessions Germany France Switzerland United States Other Foreign Countries	11111	£ 87,364 795 6,734 1,375 7,925 28,775 477	Confectionery: United Kingdom British Possessions United States Other Foreign Countries Total	2,079,618 47,816 329,477 94,316 2,551,227	£ 76,855 897 7,831 3,441 89,024
Total Coal: United Kingdom British Possessions Japan	Tons. 41 242 100	133,947 58 170 78	Copper: Burs, Strips, Scrap, and Skeets: United Kingdom British New Guinea Germany Belgium New Caledonia United States	Cwts. \$,649 21 2,134 562 32 557	34,722 32 8,128 2,124 54 2,124
Total	383	306	Total	11,855	47,484
Coke: United Kingdom Germany Total	Tons. 3,778 448 4,226	5,476 613 6,089	Pipes and Tubes: United Kingdom Germany Belgium United States	Cwts. 3,571 563 332 5 4,471	16,244 2,480 1,555 20 20,299
Cocoa Beans and Cocoa, Unmanufactured: United Kingdom Coylon British West Indies Foreign Countries Total	Lbs. 529,053 49,728 50,393 30,724 659,898	15,928 1,330 1,714 986 20,008	Copra: Fiji Other British Possessions Now Pommerania New Caledonia New Hebrides South Sea Islands Other Foreign Countries	Cints. 115,152 1,795 9,704 3,290 15,934 120,887 2,265	68,262 998 5,364 1,794 9,252 70,439 1,401
Cocoa and Chocolate, Ground and Manu-			Total	269,047	157,510
factured: United Kingdom British Possessions Germany Holland Belgium Other Foreign Countries Total	7.bs. 1,782,143 2,659 128,808 86,991 61,789 41,400 2,103,790	113,186 169 9,402 8,167 4,815 2,364 138,103	Cordage and Twine: Of Metal: United Kingdom New Zealand United States Other Foreign Countries	Cwts. 35,488 115 1,930 527 38,060	64,403 263 3,867 635
Coffee and Chicory : Raw and Kilu Dried : United Kingdom Ceylon Other British Possessions Germany Java Arabin United States Other Foreign Conutries.,	Lbs. 80,623 487,046 139,118 22,910 54,661 41,429 68,420 454,750 76,458	2,293 14,244 4,808 613 1,297 1,296 1,993 11,745	Saving Silks, Twists, Threads, and Cottons: United Kingdom Dominion of Canada Other British Possessions United States Other Foreign Countries Total		245,851 3,626 246 10,367 1,070 261,160
Total	1,425,415	40,069	Twine and Yarn, for Heapers and Binders: United Kingdom	Cwts 1,501	3,990
Reasted or Ground, and in liquid form: United Kingdom British Possessions Foreign Countries	Lbs.	16,016 144 182	Hong Kong New Zealand Germany Italy United States	11,084 11,880 70 3,330	7 22,037 5,241 236 7,637
Toroign countries					

No. 3.—QUANTITIES and VALUE of PRINCIPAL ARTICLES (including BULLION and SPECIE) IMPORTED from VARIOUS COUNTRIES beyond the COMMONWEALTH during the Year 1903—continued.

Articles, and Countries whence Imported.	Quantities.		Articles, and		
1		Value.	COUNTRIES WHENCE IMPORTED.	Quantities.	Value.
Cordage and Twine—cont. Other (including articles manufactured from cord or twine): United kingdom India	_	£ 74,444 1,401	Drugs and Chemicals: Cream of Tartar: United Kingdom Germany France Other Foreign Countries	Cwts. 5,446 471 28,785 218	£ 10,101 1,925 81,142 914
Hong Kong New Zealand Other British Possessions	=	1,081 1,456 415 4,369	Total	34,920	94,082
Germany Italy United States Philippine Islands Other Foreign Countries	- - - - - - - -	1,560 4,270 1,249 1,058	Cyanide of Potassium: United Kingdom Germany Belgium	Lbs. 5,434,154 552,532 1,120	206,292 22,871 45
Total		91,303	Total	5,987,806	229,208
Corks, Bungs, and Net Floats: United Kingdom Now Zealand Germany Spain Other Foreign Countries	- - - -	30,656 68 2,313 24,881 1,314	Other: United Kingdom New Zealand Dominion of Canada Other British Possessions		101,310 2,450 1,431 882
Total		59,232	Germany Belgium France	=	22,619 1,239 5,380
Cosics, Cushions, Furniture Drapery, &c.: United Kingdom	_	103,583	Italy United States Other Foreign Countries		1,965 4,827 3,076
British Possessions Germany Japan United States	=	1,784 7,872 1,095 1,242	Total 🗘		145,179
Other Foreign Countries Total		1,549	Total Drugs, &c		468,469
Cotton: Naw: United Kingdom India Fiji Java	Lhs. 22,131 438,180 366 4,287	636 8,478 13 77 9,204	Dyes: United Kingdom India Other British Possessions Germany Belgium Greece Turkey United States	111111	18,175 2,587 325 7,106 3,968 2,678 6,385 5,261
Wick and Waste: United Kingdom		29,493 728	Other Foreign Countries Total		47,342
British Possessions Foreign Countries Total	=	30,896	Dynamite, Gelignite, and other Explo-		
Other Manufactures (see under "Piece Goods," &c.).			sives: (a) United Kingdom Germany Belgium United States	=	346,676 84,707 4,858 169
Curtains: United Kingdom British Possessions	_	68,620 163	Total		436,410
Germany Other Foreign Countries		3,184 2,083	Sporting Powder : United Kingdom	<i>Lbs.</i> 262,994	15,129
Total		74,050	Earthenware Brown-		
Cutlery (including Plated Ware and Plated Cutlery): United Kingdom New Zealand Other British Possessions Germany United States Other Foreign Countries Not known (sent by post)	1111111	174,262 1,732 428 11,848 17,220 1,080	Earthenware, Brownware, and Stoneware (see also "Bricks and Tiles" and "Chinaware"): United Kingdom	- - - - -	94,155 490 14,039 2,047 1,240 984
Total	_	206,571	Total	-	112,955

(a) Including Blasting Powder, Detonators, and Fuse.

No. 3.—QUANTITIES and VALUE of PRINCIPAL ARTICLES (including Bullion and Specie) IMPORTED from VARIOUS COUNTRIES beyond the COMMONWEALTH during the Year 1903—continued.

ARTICLES, AND COUNTRIES WHENCE IMPORTED.	Quantities.	Value.	ARTICLES, AND COUNTRIES WHENCE IMPORTED.	Quantities.	Value.
Electrical Materials: United Kingdom British Possessions Germany Belgium United States Other Foreign Countries Not known (sent by post)	- - - -	£ 178,336 191 32,118 2,260 35,670 439	Fish—cont. Freserved in Tins: United Kingdom Hong Kong New Zealand Dominion of Canada Other British Possessions	Lbs. 8,694,095 91,989 139,680 548,513 14,154	£ 162,214 2,305 4,018 11,490 398
Total		249,015	Norway Germany France Portugal China	110,391 269,528 548,878 216,443 76,018	3,349 5,822 19,707 6,167 1,487
Fanoy Goods:United Kingdom India Hong Kong Dominion of Canada	- = - = - =	140,137 1,305 1,339 1,904	China Japan United States Other Foreign Countries Total	70,013 50,709 2,469,261 53,812	1,457 1,011 52,718 1,886 272,572
Other British Possessions Germany France Italy Japan United States Other Foreign Countries		1,110 66,990 2,267 1,202 7,899 13,231 1,618	Smoked or Preserved by Cold Process: United Kingdom New Zealand Other British Possessions Foreign Countries	Lbs. 87,727 774,776 60,185 \$,399	2,594 10,977 867 185
Total		239,002	Total	931,087	11,623
Feathers, Dressed and Undressed: United Kingdom Cape Colony Other British Possessions Foreign Countries	-	18,974 1,565 71 936 21,546	Other kinds: United Kingdom Hong Kong British New Guinea Other British Possessions China United States Other Foreign Countries	Cuts. 8,548 922 2,273 982 845 6,804 539	11,622 3,123 3,988 1,348 1,508 8,101 1,215
Fibre of Flax and Hemp: United Kingdom	Cwt*. 3,206	6,930	Total Total Fish	20,913	30,905
Hong Kong	3,853 40,395 499 1,754 1,342 24,680 164 75,893	7,667 57,858 426 3,710 3,092 49,691 365	Floor Cloths and Coverings: United Kingdom India Other British Possessions Germany Belgium Japan	- - - - -	191,981 1,092 155 5,459 1,157 1,856
Firearms and other Weapons: United Kingdom		55.403	_Other Foreign Countries Total		922 202,622
British Possessions Germany Belgium United States Other Foreign Countries Total	- - -	233 11,539 4,696 23,176 239	Flour: United Kingdom Dominion of Canada Other British Possessions United States Argentine Republic Other Foreign Countries	Tons of 2,000 lbs. 37:3 11,271 84 55,858 2,277 6	3,280 108,558 705 516,881 17,998 63
Fish: Fresh (including Oysters): United Kingdom Now Zealand	_	3,660	Total	69,869	617,485
Total	·	3,662	Fruits: Fresh: United Kingdom	_	2
Potted or Concentrated: United Kingdom Hong Kong Foreign Countries	· -	12,195 49 654	Fiji Other British Possessions Italy United States Other Foreign Countries		13,268 963 25,982 6,856 232
Total		12,898	Total		47,303

No. 3.—QUANTITIES and VALUE of PRINCIPAL ARTICLES (including Bullion and Specie) IMPORTED from VARIOUS COUNTRIES beyond the COMMONWEALTH during the Year 1903—

Articles, and Countries whence Imported.	Quantities.	Value.	Articles, and Countries whence Imported	Quantities.	Value,
Fruits—cont. Dried: Currants: United Kingdom British Possessions Germany France Italy Greece Asia Minor Other Foreign Countries	Lbs. 122,528 2,996 153,400 666,207 288,127 7,017,934 271,763 117,738	£ 1,076 62 1,238 5,468 1,963 48,435 2,092 979	Glass and Glassware: Bottles: United Kingdom British Possessions Germany Other Foreign Countries Total		£ 3,175 164 4,039 1,261 (a) 8,639
Total	8,640,693	61,313	Polished Plate and Sheet: United Kingdom Germany Belgium	Sup. Ft. 1,014,470 2,357,312 4,194,404	9,939 27,544 38,843
Dates: United Kingdom India Other British Possessions Arabia Other Foreign Countries	<i>Lb*</i> . 889,270 388,162 50,793 725,924 533,179	4,871 2,015 351 3,327 2,980	Other Foreign Countries Total 4 All other Glass and	7,639,126	76,895
Total	2,587,328	13,544	Glassware: United Kingdom British Possessions Germany	=	75,314 1,100 55,006
Raisins: United Kingdom British Possessions Spain Greece	Lbs. 57,274 2,334 81,554 211,975	1,335 38 2,598 2,637	Belgium France United States Other Foreign Countries	=	5,736 1,975 29,083 1,367
Turkey Asia Minor United States Other Foreign Countries	406,013 347,761 73,700 56,859	3,703 3,722 1,508 1,003	Total Glass and }		169,581 255,115
Total	1,237,470	16,549	Glassware } Gloves and Mittens:		,
Other Dried Fruits: United Kingdom British Possessions Turkey Asia Minor United States Other Foreign Countries	<i>Lhs</i> , 87,309 38,018 150,078 185,783 392,614 159,933	1,918 620 1,914 2,569 5,388 2,624	United Kingdom Briti-h Possessions Germany France Austria-Hungary Other Foreign Countries	- - - - -	148,708 173 21,833 6,332 1,420 601
Total	1,013,765	15,033	Gold (see also "Bullion and		
Other Fruit (preserved in liquid or pulped): United Kingdom Straits Settlements Other British Possessions Germany France United States Other Foreign Countries	=	6,870 2,873 504 1,569 4,188 4,795 1,703	Specie"): Ore and Concentrates: British New Guinea New Zealand Total Grain and Pulse:	Cwts. 795 20,882 21,677 Bushels of	711 13,039 13,750
Total		22,502	Barley: (b) United Kingdom New Zealand	50 lbs. 8,382 108,894	1,399 20,607
Total Fruits	_	176,244	Dominion of Carada United States Chili Other Foreign Countries	2,520 577,582 31,886 2,230	493 109,034 5,090 384
Furniture (except Metal Furniture): United Kingdom Hong Kong	=	47,962 3,338	Total	731,494	136,997
Dominion of Canada Other British Possessions Germany Belgium Austria-Hungary China Japan Uni'ed States Other Foreign Countries	- - - - - - - - -	1,735 1,571 29,522 1,869 3,683 8,401 7,666 41,696 688	Beans and Peas: (c) United Kingdom India New Zealand Other British Possessions Siam United States Other Foreign Countries	Bushels of 60 lbs. 5,200 10,090 20,745 3,777 3,207 5,207 3,582	2,168 3,557 6,904 1,174 1,495 1,959 1,158
Total		143,129	Total	51,808	18,215

⁽a) This amount does not represent the total value of bottles imported, as in several States the value of the bottles was included in that of their contents.
(b) Exclusive of pearl or Scotch barley.
(c) Exclusive of split peas.

No. 3.—QUANTITIES and VALUE of PRINCIPAL ARTICLES (including Bullion and Specie) IMPORTED from VARIOUS COUNTRIES beyond the COMMONWEALTH during the Year 1903—continued.

ARTICLES, AND COUNTRIES WHENCE IMPORTED.	Quantities.	Value.	Articles, and Countries whence Imported.	Quantities.	Value.
Grain and Pulse—cont. Maize: United Kingdom New Zealand Fiji Other British Possessions New Hebrides United States Argentine Republic Other Foreign Countries	Bushels of 56 lbs. 16,070 6,298 2,726 49,839 9,730 1,235,229 3,810 1,346,702	£ 1 3,423 1,127 628 8,434 1,377 188,431 563 201,484	Hats and Caps—cont. All other Hats and Caps: (a) United Kingdom Hong Kong Other British Possessions Germany France Italy Japan United States Other Foreign Countries	- - - - - - - -	£ 215,601 1,180 478 4,603 1,166 3,492 13,837 2,742 2,637 245,736
Oats: United Kingdom New Zealand	Bushels of 40 lbs. 73 1,958,440	28 216,193	Total Hats and Caps Hides (see also "Skins"):	No.	372,133
Dominion of Canada Other British Possessions United States Argentine Republic Total	83,551 3,680 20,573 48 2,066,365	10,006 486 2,678 4 229,395	United Kingdom New Zeeland Fiji Other British Posses-ions New Caledonia United States	3,352 56,527 2,468 301 7,773 610	7,828 60,675 1,755 231 6,068 1,394
Rice (except for Manufac- turing Starch): United Kingdom India	Civis. 90 90,415	96 36,902	Other Foreign Countries Total Hops:	1,860 72,891 	3,614 81,565
Straits Settlements Houg Kong Other British Possessions Siam China Japan Other Foreign Countries	15,979 85,132 604 12,115 50,242 161,315 898	7,281 55,636 305 6,108 32,138 101,607 447	United Kingdom New Zealand Dominion of Canada Germany Belgium Austria-Hungary United States	161,894 416,887 7,666 122,666 4,207 56,817 202,521	10,662 22,193 318 9,414 308 2,977 11,147
Total	416,820	240,520	Total	975,658	57,019
Rice for Manufacturing Starch: India	Cwts. 6,781	2,899	Indiarubber and Manu- factures of: United Kingdom British Possessions Germany New Caledonia United States	= = = = = = = = = = = = = = = = = = = =	159,709 1,972 20,644 1,593 21,451
Wheat;	Bushels of 60 lbs.		Other Foreign Countries Total		206,961
United Kingdom India New Zealand Dominion of Canada United States Brazil Argentine Republic Other Foreign Countries	134,218 84,490 57,110 5,289,930 122,342 3,420,293 6,105	28,428 18,275 11,541 1,139,930 22,687 687,397 1,224	Instruments, Surgical and Dontal (including Appliances): United Kingdom British Possessions Germany United States		31,767 159 7,482 16,603
Total	9,114,490	1,909,483	Other Foreign Countries Total		56,116
Hats and Caps: (a) Felt Hats: United Kingdom British Possessions Germany Belgium Italy United States Other Foreign Countries		· 93,087 189 9,508 2,265 17,668 2,620 1,160	Iron and Steel: Jiar, Rod, Angle, and Tee: United Kingdom British Possessions Germany Belgium France United States Other Foreign Countries	Cutx. 580,168 297 68,030 40,170 3,402 6,378 667	240,181 175 22,892 13,359 4,754 4,219 670
Total	-	126,397	Total	699,112	286,250

⁽a) Including Firemen's helmets and Miners' hats, felt pullover hoods, hat and bonnet shapes, and minor articles for hats and caps.

No. 3.—QUANTITIES and VALUE of PRINCIPAL ARTICLES (including BULLION and SPECIE) IMPORTED from VARIOUS COUNTRIES beyond the COMMONWEALTH during the Year 1903—continued.

	 ;				
ARTICLES, AND COUNTRIES WHENCE IMPORTED.	Quantities.	Value.	Articles, and Countries whence Imported.	Quantities.	Value.
Iron and Steel—cont. Galeanized Plate and Sheet: United Kingdom British New Guinea Foreign Countries Total	Civts. 886,306 8 256 886,570	£ 786,194 7 212 786,413	Jewellery and Imitation Jowellery: United Kingdom New Zealand Other British Possessions Germany France Austria-Hungary United States Other Foreign Countries	111111	261,362 1,190 1,631 20,241 4,501 2,414 7,833 2,870
Girders, Beams, Joists, &c.: United Kingdom British Possessions Germany Bolgium United States Total	**Cwt*. \$0,816 197 41,615 11,365 2,978	26,645 77 11,301 3,105 1,181 42,309	Cameos and Precious Stones, unset: United Kingdom India British Now Guinea Now Zenland Other British Possessions	 	78,784 1,480 1,705 6,763 987
Hoop, Ingets, Blooms, &c.: United Kingdom German Belgium United States Total	Cwts. 54,460 21,988 22,799 1,414	23,305 9,728 9,233 648 42,914	Germany Belgium Other Foreign Countries Total Kapok: (b) United Kingdom Straits Settlements	Lbs. 14,015 58,981	6,610 6,990 534 103,763
<i>Pig :</i> United Kingdom Sweden	Cwts. 747,910 32,910	120,643 5,339 1,485	Other British Possessions Java Other Foreign Countries Total Lamps and Lampware:	21,447 1,691,113 7,098 1,792,654	468 30,072 157 32,472
Germany Othor Foreign Countries	9,000 36,980 12,415 839,215	1,453 6,231 1,810 135,508	United Kingdom British Possessions Germany United States Other Poreign Countries Total		34,628 454 20,702 23,090 2,052 80,926
Pipes and Tubes: United Kingdom British Possessions Germany Belgium United States Total	<u> </u>	205,314 392 11,157 2,162 19,683 238,708	Leather and Leather Manufactures (see also "Boots and Shoes"): (a) United Kingdom New Zealand Other British Possessions Germany Belgium Belgium		133,144 3,373 547 12,441 9,031
Plate and Sheet (not galvanized): United Kingdom New Zealand Germany Helgium United States	Cwts, 181,140 20 50,011 37,973 5,336	76,834 14 17,081 15,533 2,431	France United States Other Foreign Countries Total Linen Manufactures (see under "Pieco Goods," &c.).	-	2,871 116,686 1,177 278,270
Other Foreign Countries Total	213	111,975	Live Stock : Cattle: United Kingdom India New Zealand	No. 32 2 127	6,729 7 2,833
Scrap: United Kingdom Fiji Foreign Countries Total	Cwts. 148,042 80.0 1,941 150,783	24,126 150 351 24,627	Ilorecs: United Kingdom India New Zealand Other British Possessions United States	No. 39 14 122 2	7,067 1,228 5,353 210 420
Wire. (See under "Metals.")	3 5		Total	181	14,278

⁽a) Including minor articles for harness, whips, &c.(b) Cotton down enveloping the seeds of the cotton-tree.

No. 3.—QUANTITIES and VALUE of PRINCIPAL ARTICLES (including BULLION and SPECIE) IMPORTED from VARIOUS COUNTRIES beyond the COMMONWEALTH during the Year 1903—

Articles, and Countries whence Imported.	Quantities.	Value.	ARTICLES, AND COUNTRIES WHENCE IMPORTED.	Quantities.	Value.
Live Stock-cont.			Machines and		_
Sheep: United Kingdom	.Ve. 160	£ 2,234	Machinery—cont. Typewriters:		£
India	2	2	United Kingdom	_	8,789
New Zealand Germany	4,553 (12	6,654 950	British Possessions United States		32,150
i			Other Foreign Countries	- 1	825
Total i	4,727	9,840	Total		41,920
Machines and Machinery:					
Cream Separators : United Kingdom		25,498	All other Machines and Machinery:		
New Zealand	,	176	United Kingdom	-	482,470
Sweden Deumark	-	35,072	New Zealand Dominion of Canada	-	4,968 5,055
Germany		3,715 11,799	Other British Possessions		770
Belgium	-	985	Germany	- 1	38,381
United States		2,154	Belgium United States	=	2,452 201,576
Total	_	79,398	Other Foreign Countries		1,010
Ì	ا مصافقاتهای دید د ا		Total		736,682
Electrical (including Appliances):	•				
United Kingdom British Possessions	!	87,779 695	Total Machines and Machinery	_	1,855,185
Sweden	_ ;	625 8,373	intonnery)		
Germany	_ :	20,342	1		
Belgium United States	_	1,601	 		
Other Foreign Countries	= !	50,409 454	Machine Tools: (a) United Kingdom		23.62
			British Possessions	_	41,553 713
Total	- '	169,586	Germany		4,815
		~ ********	France	_	28,133
Engines of all kinds:	İ		i		
United Kingdom	-	466,299	Total		75,308
Hong Kong New Zealand	= i	18 1,810	1	254 ~ a a-mar a	
Germany	_	3,858			
United States Other Foreign Countries	-	23,043 895	Maizena and Corn Flour:	Lbs.	
Other Foreign Countries		75.5	United Kingdom British Possessions	1,410,740	14,844
Total	+	495,953	Germany	759,103 112,994	512 1,973
			United States Other Foreign Countries	700,968 547	6,242
Mining Machinery:					
United Kingdom New Zealand	= 1	67,472 2,981	Total	2,284,352	23,576
Other British Possessions	= :	2,981	1		alle e e
Germany	_ ;	22,181		Bushels of	
France United States	_	3,169 32,883	Malt: (b) United Kingdom	40 lbs.	
			New Zealand	164,227 1,003	51,228 284
Total	-	129,005	Germany	7,470	2,318
			Austria-Hungary	2,512	702
Printing Machines and Presses: Voited Vinadom	i	1240	Total	175,212	54,532
United Kingdom New Zealand	= i	36,237 121	1		
Dominion of Canada	_	15,261	Manures:	Cwts.	
Germany	- :	3,276	United Kingdom	515,897	88,379
United States Other Foreign Countries	_	9,175 427	India Straits Settlements	40,300	8,534
,			Hong Kong	10,000 19,141	5,596 3,095
Total	- :	64,497	New Zealand	1,372	413
Sewing, Stitching, and		- 	Mulden Island Ocean Island	63,000 433,078	7,531 . 67,925
Knitting Machines:			Germany	310,537	45,107
United Kingdom	- 1	8,600	Holland	58,025	9,556
British Possessions		692 43,697	New Caledonia	14,000 41,087	1,550 6,262
Germany United States		84,923	United States	52,140	2,766
Other Foreign Countries		232	Other Foreign Countries	226	32
Total		138,144	Total	1,588,803	246,746

⁽a) See also "Tools of Trade, not being Machines."(b) Including granulated maize and rice malts.

No. 3.—QUANTITIES and VALUE of PRINCIPAL ARTICLES (including BULLION and SPECIE) IMPORTED from VARIOUS COUNTRIES beyond the COMMONWEALTH during the Year 1903—continued.

ARTICLES, AND COUNTRIES WHENCE IMPORTED.	Quantities.	Value.	ARTICLES, AND COUNTRIES WHENCE IMPORTED.	Quantities.	Value.
Matches and Vestas: United Kingdom Hong Kong Sweden Germany Belgium Italy Other Foreign Countries	Gross boxes. 320,259 5,616 22,775 603,872 161,401 121,727 11,000	£ 39,971 131 1,322 42,683 16,928 11,445 521	Metals, and Manufactures of (see also "Agricultural Implements," "Copper," "Cordage," "Cutlery," "Firearms," "Iron and Steel," "Machinery," "Machine Tools," "Tin Plates," "Tools," and		£
Total	1,244,650	113,001	terials"): Axles and Springs: United Kingdom		54,844
Meat: Hacon and Hams: United Kingdom New Zealand Other British Possessions United States Other Foreign Countries	<i>Lhs.</i> 324.650 252,885 5,050 41,099 3,116	£ 13,359 8,847 185 1,639	British Possessions Germany Belgium France United States	- - - - -	80 5,696 3,898 6 10,637
Total	626,791	21,152	Holts and Nuts: United Kingdom British Possessions Germany	=	30,591 25 3,090
Preserved by cold process (including Poultry and Game):	Lhs.		United States Other Foreign Countries Total		3,488 1,641 38,835
United Kingdom New Zealand Dominion of Canada Other British Possessions United States Other Foreign Countries	7,915 2.423,119 628,679 1,346 1,772,589 5,609	217 41,150 16,206 16 48,081 364	Nails, Tacks, Sr. : United Kingdom British Pessessions Sweden Germany Belgium	Cwts, 24,285 334 1,121 31,133 7,963	25,517 250 2,095 17,605
Total	4,849,156	106,034	United States , Other Foreign Countries	21,088 189 86,113	4,169 12,163 167 -61,966
Preserved in time; United Kingdom Hong Kong New Zealand Other British Possessions Germany United States Other Foreign Countries.	Lhz. 52,639 60,089 302,940 3,240 34,337 122,632 41,279	2,552 2,642 15,064 79 1,288 3,002 1,168	Wire: Iron and Steel: United Kingdom Germany United States United States	Cwts. 31,565 333,099 8,122 209,587	19,238 128,723 3,662 113,331 264,984
Total	617,156	25,795	Barbed Wire: United Kingdom	Civis, 14,143	8,561
Potted and Concentrated (including Extracts and Caviare);			Germany Belgium United States	12,018 943 65,445	6,994 549 39,010
United Kingdom British Possessions United States Other Foreign Countries	=	27,367 89 21,590 457	Total Wire Netting:	92,549	55,114
Total	_	49,503	United Kingdom Germany Belgium United States	= =	61,918 27,879 3,910 2,224
Medicines:			Total		95,931
United Kingdom		183,618 4,113 1,769 2,682 51,968 1,532	All other Wire: United Kingdom New Zealand Germany United States Other Foreign Countries	= = = = = = = = = = = = = = = = = = = =	20,441 82 21,295 18,453 818
Total		195,577	Total		61,119

No. 3.—QUANTITIES and VALUE of PRINCIPAL ARTICLES (including BULLION and SPECIE) IMPORTED from VARIOUS COUNTRIES beyond the COMMONWEALTH during the Year 1903—continued.

Articles, and Countries whence Imported.	Quantities.	Value.	ARTICLES, AND COUNTRIES WHENCE IMPORTED.	Quantities,	Value.
Metals, and Manufac-		£	Oatmeal, Wheatmeal, and Rolled Oats:	Civts.	£
tures of—cont. Metals and Manufactures of Metal not elsewhere	1		United Kingdom	4,849	6,172
of Metal not elsewhere			New Zealand	2 4,503	2,852
United Kingdom	_ ;	756,513	United States	6,882	8,240
New Zealand Dominion of Canada	=	2,061 1,866	Other Foreign Countries	3	3
Other British Possessions	- 1	753	Total	16,239	17,268
Germany Bolgium	_	108,391 17,320		*-=====================================	
France	- - - -	2,750 103,187	Oils (in bulk):		
United States Other Foreign Countries	=	4,254	Castor : United Kingdom	Gallons. 12,211	1,310
Total		997,095	India	367,532	34,269
Tour	_	557,055	Other British Possessions Foreign Countries	822 10,266	73 873
					36,525
Milk and Cream, Pre-	Lhs.		Total	390,831	•
United Kingdom	4,869,131	88,051			-
India New Zealand	420 584,539	9,975	China: United Kingdom	Gallons. 128	33
Norway	2,859,366	50,219	India	200	21
Germany Holland	401,432 63,388	6,087 1,006	Hong Kong China	36,651 170,952	4,248 17,567
Bolgium Italy	123,686 \$8,533	1,549 1,690		207,931	21,869
Switzerland	4,635,384	79,316	Total	207,931	21,000
Other Foreign Countries	39,597	703	Essential (non-spirituous):		
Total	13,661,776	238,632	United Kingdom Ceylon	=	11,027 1,136
			Other British Possessions	-	'261 2,000
			Germany Italy	=	3,852
Military Stores: United Kingdom	_	100,702	Other Foreign Countries		1,153
New Zealand		12,126	Total		19,429
Other British Possessions Foreign Countries	=	\$83 225	111 1 011 6 1 1 1 1 1 1 1 1 1		
(n)		113,936	Fish Oils (including Seal, Whale, and unrefined God		
Total		110,500	Oils): United Kingdom	Gallons. 80,914	7,602
			British Possessions	26,005	2,218
Musical Instruments:			Japan United States	312,008 71,431	20,756 6,173
Pianos:	No.	10.000	Other Foreign Countries	10,180	928
United Kingdom British Possessions	574 21	12,733 491	Total	500,568	37,677
Germany United States	6,326 234	136,736			
Other Foreign Countries	33	6,075 925	Kerosene:	Gallons,	
Total	7,188	156,980	Straits Settlements	573,239	13,504
2000 111			Java	930,660 172,000	12,590 3,325
	1		Borneo	1,182,416	23,276
			Hawaii United States	64 12,151,230	355,310
Mustard: United Kingdom	<i>Lhs.</i> 635,948	33,785	Total	15,009,609	408,007
New Zealand	360	32	Total		.00,001
Foreign Countries	8,801	215	Liuseed :	Gallons.	
Total	645,109	34,032	United Kingdom	791,036	93,487
		-3 *####### C-	India Other British Possessions	42,920 1,164	5,022 163
Nuts, Edible, whole or			United States	40,877	5,424
prepared: United Kingdom	_	4,892	Total	875,997	104,096
***************************************	_	10,317			
Ceylon	=	1,526 2,184	Mineral (except Kerosene):	Gallons.	
Fiji		2,186	United Kingdom	381,008	20,220
Fiji Other British Possessions Germany	-		British Possessions	7,301	445
Fiji Other British Possessions Germany France	=	2,318	Russia	23.049	3.882
Fiji Other British Possessions Germany France Spain Italy		2,318 2,012 6,939	Germany	27,049 55,827	3,882 5,015
Fiji Other British Possessions Germany France Spain		2,318 2,012 6,939 1,915 2,866	Germany Borneo United States	55,827 145,353 1,720,467	3,015 6,343 101,743
Fiji Other British Possessions Germany France Spain Italy China		2,318 2,012 6,939 1,915	Germany	55,827 145,353	3,015 6,343

No. 3.—QUANTITIES and VALUE of PRINCIPAL ARTICLES (including BULLION and SPECIE) IMPORTED from VARIOUS COUNTRIES beyond the COMMONWEALTH during the Year 1903—continued.

ARTICLES, AND COUNTRIES WHENCE IMPORTED.	Quantities.	Value.	ARTICLES, AND COUNTRIES WHENCE IMPORTED.	Quantities.	Value.
Oilmen's Stores: United Kingdom British Possessions Germany United States Other Foreign Countries		£ 94,796 746 5,389 13,136 3,550	Paper—cont. Printing (Uncoated): United Kingdom Fiji Dominion of Canada Norway		£ 110,471 33 2,155 1,540
Total	_	117,617	Germany Belgium United States Other Foreign Countries	_ _ _	38,207 2,060 245,483 192
Opium: (a) United Kingdom India Straits Settlements Hong Kong Macão China Other Foreign Countries	7.bs. 319 514 8,120 21,147 1,801 10,516 12 42,429	229 583 10,870 30,660 2,572 14,206 18	All other Paper: United Kingdom British Possessions Germany Belgium France United States Other Foreign Countries		188,404 1,353 45,717 3,190 1,226 48,436 2,479
Paints and Colours: United Kingdom	:	170 900			814,589
British Possessions Germany Belgium France United States Other Foreign Countries		179,299 627 7,515 1,429 1,510 23,338 982	Paperhangings: United Kingdom Dominion of Canada Germany United States Other Foreign Countries		27,905 109 3,060 2,582 194
Paper: Advertising Matter: United Kingdom British Possessions Germany United States Other Foreign Countries	<u>-</u> 	20,267 858 2,082 6,338 783	Perfumery: United Kingdom British Possessions Germany France	 	\$2,263 303 3,749 2,881
Total		30,328	Japan United States Other Foreign Countries	111111111111111111111111111111111111111	3,582 10,365 430
Bags (of Paper): United Kingdom British Possessions United States Other Foreign Countries	Cwts. 6,406 612 6,787 95	8,059 521 9,826 105	Phonographs, Cameras, Magic Lanterns, &c.: United Kingdom British Possessions Germany United States Other Foreign Countries	- - - - - - - -	25,826 91 2.008 16,267 284
Brown and Sugar Paper: United Kingdom British Possessions	Cwts. 19,179	13,014	Other Foreign Countries Total		44,476
Germany Belgium United States Other Foreign Countries	902 43,596 1,836 1,842 396	694 34,113 1,166 1,373 355	Photographic Dry Plates, Films, and Paper: United Kingdom British Possessions Foreign Countries	144	31,630 . 31 1,625
Total	67,751	50,715	, Total		33,286
Millboard, Strawboard, and Leatherboard: United Kingdom British Possessions Germany Holland Other Foreign Countries	- - - -	10,777 27 11,224 1,153 1,899	Pickles and Sauces: United Kingdom Hong Kong Other British Possessions China United States Other Foreign Countries		65,482 1,538 1,351 1,476 2,205 1,180
Total	_	24,580	Total	l —	73,232

⁽a) Exclusive of medicinal preparations containing opium to the value of £1,909.



No. 3.—QUANTITIES and VALUE of PRINCIPAL ARTICLES (including BULLION and SPECIE) IMPORTED from VARIOUS COUNTRIES beyond the COMMONWEALTH during the Year 1903—continued.

ARTICLES, AND COUNTRIES WHENCE IMPORTED.	Quantities.	Value.	ARTICLES, AND COUNTRIES WHENCE IMPORTED.	Quantities.	Value.
Piece Goods: Cotton and Linen: United Kingdom Hong Kong Dominion of Canada Other British Possessions Germany Belgium France Japan United States Other Foreign Countries Not known (sent by post) Total		£ 1,943,345 1,817 8,083 648 26,247 6,323 2,156 1,899 62,339 2,325 6 2,055,188	Piece Goods—cont. Piece Goods, not elsewhere specified, of Wool, or containing Wool: United Kingdom British Possessions Germany Belgium France United States Other Foreign Countries		£ 1,304,574 2,152 48,559 3,184 34,966 2,129 404 1,395,968
Silk, or containing Silk: (a) United Kingdom India Hong Kong Other British Possessions Germany France Italy Switzerland China		407,902 2,978 7,975 1,516 10,709 28,638 1,669 4,096 16,313	Pipes (Smoking), Cigar, &c., Holders and Cases: United Kingdom British Possessions Germany France Japan Other Foreign Countries		55,040 \$16 4,526 4,287 1,639 979 66,787
Japan Other Foreign Countries Total	=	65,641 573 543,010	Quicksilver: United Kingdom Hong Kong Spain Other Foreign Countries	<i>Lbs.</i> 156,685 390 32,640 3,314	17,761 38 3,712 417
Velvets, Velveteens, Plushes, &v.: United Kingdom British Possessions Germany Belgium France Switzerland Other Foreign Countries Total		420,179 435 38,625 2,721 27,285 5,841 907 495,993	Total Railway and Tramway Materials: Rails, Fish Plates, &c.: United Kingdom Fiji Germany Belgium Other Foreign Countries	193,029	21,928 412,755 98 22,739 28,209 787
Flannels: United Kingdom British Possessions Germany France Other Foreign Countries Total		48,692 761 1,416 1,422 780 53,071	Total Resin: United Kingdom France United States Total	Cwts. 432 1,140 78,695 80,267	152 403 23,739 24,294
Flannelettes: United Kingdom British Possessions Germany Holland Belgium Other Foreign Countries		181,849 1,649 13,209 2,218 2,312 2,352	Rugs, Rugging, and Lap Dusters: United Kingdom New Zealand Other British Possessions Foreign Countries Total		24,933 1,608 250 2,307 29,098
Coatings, Vestings, and Trouserings: United Kingdom British Possessions Germany United States Other Foreign Countries		60,950 68 4,472 1,269 655	Seeds: Canary, Hemp, and Rape: United Kingdom British Possessions Germany Belgium Asia Minor Turkey Japan Other Foreign Countries	Centals, 27,119 425 2,185 2,731 5,675 8,068 2,021 979	17,282 369 1,463 1,783 3,087 6,040 1 287 720
Total	- 	67,414	Total	49,198	32,031

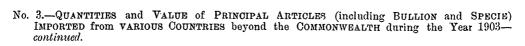
21405-1

(a) Exclusive of Milling Silk to the value of 1,1861.

K

No. 3.—QUANTITIES and VALUE of PRINCIPAL ARTICLES (including BULLION and SPECIE) IMPORTED from VARIOUS COUNTRIES beyond the COMMONWEALTH during the Year 1903—continued.

			·		
ARTICLES, AND COUNTRIES WHENCE IMPORTED.	Quantities.	Value.	ARTICLES, AND COUNTRIES WHENCE IMPORTED.	Quantities.	Value.
Seeds—cont. Other: United Kingdom New Zealand Other British Possessions Germany France United States Other Foreign Countries	- - - - - - - - - - - - - - - - - - -	£ 7,164 31,913 274 11,448 2,714 4,770 289 58,572	Spirits:—cont. Perfumed (including Bay Rum): United Kingdom British Possessions Germany France United States Other Foreign Countries	Gallons. 3,810 50 2,863 1,774 423 252 9,172	£ 14,401 .146- 8,646 7,137 1,601 819
		-,			
Silk Manufactures (see under "Piece Goods," &c.). Skins (see also " Hides "): United Kingdom	<u> </u>	2,703 21,319 115 332	Tinctures, Essences, and Extracts: United Kingdom British Possessions United States Other Foreign Countries Total		20,670 552 11,343 717 33,282
Total	_	24,469			
Soap: United Kingdom British Possessions Germany United States Other Foreign Countries	Lbs. 536,183 11,061 44,630 333,827 19,403	25,601 184 1,961 30,692 1,194	Stationery: United Kingdom New Zealand Other British Possessions Germany Japan United States Other Foreign Countries	111111	174,657 1,761 1,314 18,159 1,232 18,240 1,749
Total	945,104	33,032	10031		211,112
Spices: United Kingdom India Straits Settlements Other British Possessions Japan Other Foreign Countries Total	, = -	7,847 12,859 28,507 985 2,229 1,524 53,421	Sugar: The Produce of Sugar Cane: United Kingdom Mauritius Hong Kong Fiji Other British Possessions Java China United States Other Foreign Countries	Cwts. \$58 95,855 151,038 119,049 32 1,350,900 96,437 16,315 111	752 70,444 123,410 62,197 26 719,867 67,434 10,174
Spirits: Brandy: United Kingdom New Zealand Germany	Gallons. 96,489 111 11,699	49,703 64 4,718	Total	1,830,595	1,054,338
France Other Foreign Countries Total	143,299 1,434 253,032	77,861 917 133,263	Other Sugar: United Kingdom British Possessions Foreign Countries	Cwts. 251 76 1,392	143 55 787
Gin: United Kingdom British Possessions Germany Holland	Gallons. 87,695 6,264 68,629 167,573	18,695 848 18,021 38,080	Total	1,719 	985
Belgium Other Foreign Countries	37,170 807	5,330 113	Total Sugar	1,832,314	
Total Rum: United Kingdom Jamaica British Guiana Other British Possessions Foreign Countries	Gallons. 70,043 41,688 40,668 1,387 2,327	10,557 5,841 4,113 161 821	Golden Syrup and Syrups: United Kingdom Java United States Total	Civits. 1,236 1,387 47 2,670	1,4v8 927 38 2,373
Total	156,113	21,493	,		
Whiskey: United Kingdom British Possessions United States	Gallons. 1,412,324 4,569 624	441,791 1,996 336 444,123	Glucose: United Kingdom Germany Turkey United states Total	Civits. 2,680 6,363 5 37,573 46,621	1,612 3,674 2 21,683 26,971
1					



ARTICLES, AND COUNTRIES WHENCE IMPORTED.	Quantities.	Value.	ARTICLES, AND COUNTRIES WHENCE IMPORTED.	Quantities.	Value.
Sugar—cont. Molasses: British Possessions China	Cwts. 13,160 9	£ 1,714 1	Tobacco: Unmanufactured: United Kingdom Straits Settlements Germany	Lhs. 8,428 11,470 67,505	£ 798 286 3,375
Total	13,169	1,715	United States Philippine Islands Other Foreign Countries	4,998,469 30,932 39,989	224,961 1,011 2,453
Sulphur, Brimstone: United Kingdom Hong Kong Germany Italy Japan Other Foreign Countries	Cwts. 4,756 9,360 3,410 64,371 98,464 358	2,113 2,158 1,496 18,190 24,324 97	Total Cigars: United Kingdom Hong Kong Other British Possessions	<i>Lbs.</i> 11,135 5,030 4,600	232,884 7,607 1,003 1,119
Total	180,719	48,378	Germany Holland	53,791 7,091 14,097	22,398 1,859 4,239
Tea: United Kingdom India Ceylon Straits Settlements Hong Kong New Zealand China Other Foreign Countries	Lbs. 88,505 5,316,263 16,745,084 9,075 349,654 29,108 2,176,990 1,747	2,850 139,510 490,750 312 10,546 1,272 51,585 56	Seigium	42,092 4,617 33,991 125,921 4,040 305,705	13,407 3,027 29,199 21,684 1,081
Total ·	24,716,426	696,881	Cigarettes: United Kingdom British Possessions	Lbs. 20,845 1,097	7,708 346
Textiles (see under Piece Goods, Apparel, Bags, Blan- kets, Canvas, Carpets, Cord- age, Curtains, Gloves and Mittens, Rugs, Towels, and			Egypt United States Other Foreign Countries 	6,212 98,670 4,992 131,816	3,302 29,046 1,426 41,828
Yarns). Timber: Dressed: United Kingdom British Possessions Sweden Norway United States	Sup. Ft. 131,751 150,732 3,840,459 17,642,379 2,998,450	1,429 1,171 20,905 122,416 26,919	Other Manufactures (in- cluding Snuff): United Kingdom British Possessions United States Other Foreign Countries	Lbs. 341,332 26,764 2,128,982 18,165	27,703 1,719 159,008 1,011
Total	24,763,771	172,840	Total	2,515,243 ————	189,441
Undressed (excluding Pickets and Staves): United Kingdom India Straits Settlements New Zealand Dominion of Canada Other British Possessions Russia Sweden Norway United States	Sup. Ft. 48,246 52,392 261,279 51,182,185 7,864,000 100,827 310,400 1,753,237 4,167,679	535 1,656 1,197 239,944 36,601 362 5,589 15,024 32,860	Tools of Trade, not being Machines: United Kingdom British Possessions Germany United States Other Foreign Countries Total,	- - -	124,490 787 9,051 118,554 1,330 254,212
United States Other Foreign Countries Total	85,761,549 85,279 152,087,073	398,139 615 732,522	Towels and Handker- chiefs of Cotton or Linen: United Kingdom		124,704
Tin Plates, Plain: United Kihgdom	Boxes. 216,683 187	161,011 151	United Kingdom British Possessions Germany Japan Other Foreign Countries Not known (sent by post)		200 J.273 1,669 1,624
United States	10.		li e		

House of Commons Parliamentary Papers Online. Copyright (c) 2006 ProQuest Information and Learning Company. All rights reserved.

No. 3.—QUANTITIES and VALUE of PRINCIPAL ARTICLES (including BULLION and SPECIE) IMPORTED from VARIOUS COUNTRIES beyond the COMMONWEALTH during the Year 1903 continued.

ARTICLES, AND COUNTRIES WHENCE IMPORTED.	Quantities.	Value.	ARTICLES, AND COUNTRIES WHENCE IMPORTED.	Quantities.	Value.
Trimmings, Mantle, Dress, Bonnet, and Hat: United Kingdom British Poscessions		£ 191,362 236	Wax, Paraffin: United Kingdom British Possessions Germany Belgium	<i>Lbs.</i> 117,337 64,215 1,856 381,294	£ 1,283 926 50 4,852
Germany France Italy Switzerland	=	15,786 4,890 1,871 1,116	United States	4,205,218	48,701 55,812
Other Foreign Countries Total		215,984	Wicker, Bamboo, Cane,		
Turpentine: United Kingdom New Zealand United States Other Foreign Countries	Gallons. 5,531 800 181,232 950	940 140 28,379 152	or Woodenwares: United Kingdom India Straits Settlements Hong Kong Other British Possessions Norway Germany China Japan	=	29,091 2,954 6,432 2,497 494 1,018 9,145 1,997 3,900
Total	188,513	29,611	United States Other Foreign Countries	=	45,437 1,443
Umbrellas, Parasols, and Sunshades, in- cluding parts thereof: United Kingdom British Possessions		42,106 101	Total	_	104,408
Foreign Countries Total		42,482	Wine: Sparkling: United Kingdom	Gallons. 6,197	10,734
Varnishes : United Kingdom British Possessions	Gallons. 104,137 449	42,051 162	British Possessions Germany Belgium France Other Foreign Countries	138 2,834 6,063 25,954 25	129 4,301 12,201 51,455
British Possessions United States Other Foreign Countries	13,793 1,867	4,899 602	Total	41,211	78,869
Total	120,246	47,714	Other (including Medicinal		
Vehicles: Bicycles and Tricycles (including parts): United Kingdom Dominion of Canada Other British Possessions Germany United States Other Foreign Countries	- - - - -	119,857 24,896 889 7,369 42,764 1,380	and Vermouth): United Kingdom British Possessions Germany France Portugal Spain Other Foreign Countries	Gallons. 26,049 182 3,661 9,558 16,681 21,577 3,609	11,113 67 1,425 4,171 4,606 6,220 1,447
Total	_	197,155	Total	81,317	29,049
Motors: United Kingdom Dominion of Canada Germany Belgium France United States	No. 107 1 20 -23 53 71	14,022 36 2,275 2,118 6,695 7,246	Wool: In the Grease: New Zealand Other British Possessions New Caledonia	273,724 3,054 27,916	8,544 86 741
Total	275	32,392	Total		
Other Vehicles and parts: United Kingdom British Possessions Germany United States Other Foreign Countries	=	82,569 397 2,503 89,453 311	Scoured and Washed: United Kingdom France	7,300 366 7,666	393 27 420
Total		175,233	Woollen Manufactures (sec under "Piece Gools,"		

No. 3.—QUANTITIES and VALUE of PRINCIPAL ARTICLES (including Bullion and Specie Imported from various Countries beyond the Commonwealth during the Year 1903 continued.

ARTICLES, AND COUNTRIES WHENCE IMPORTED.	Quantities,	Value.	ARTICLES, AND COUNTRIES WHENGE IMPORTED.	Quantities.	Value.
Yarn, partly or wholly of Wool: United Kingdom British Possessions Germany Other Foreign Countries Total	= = = = = = = = = = = = = = = = = = = =	£ 53,413 40 6,664 118	Bullion and Specio—cont. Bullion—cont. Silver: United Kingdom Germany Total	Ozs. 396 60 456	£ 43 8 51
Zinc: Bar, Scrap, Sheet, Sc.: United Kingdom New Zealand Germany Belgium France Other Foreign Countries		3,852 266 21,468 5,088 1,020 94	Specie: Gold: New Zealand Foreign Countries Total		780 762 1,342
Total	_	31,788	United Kingdom New Pommerania	=	32,404 500
Bullion and Specie: Bullion: Gold: United Kingdom British New Guinea New Zealand Total	Ozs. 2 16,928 290,273 307,203	10 60,200 1,159,642 1,219,852	Total Total Value of All Articles Imported (including Bullion and Specile)		

⁽a) Exclusive of the value of goods which arrived from countries beyond the Commonwealth during the first eight months of the year 1903 (estimated to be £1,024,211), and which were transhipped from one Australian port to another without a record having been taken of such arrival. After September 1st 1903 the value of such transhipments is included in the details given above.

No. 4.—QUANTITIES and VALUE of PRINCIPAL ARTICLES of DOMESTIC PRODUCE (including Bullion and Specie) Exported to various Countries beyond the Commonwealth during the Year 1903.

Agricultural Implements and Machinery: United Kingdom	ARTICLES, AND COUNTRIES TO WHICH EXPORTED.	Quantities.	Value.	ARTICLES, AND COUNTRIES TO WHICH EXPORTED.	Quantities.	Value.
United Kingdom 54,970 21,331 United Kingdom 11,591 10,099 New Zealand 73,702 33,117 Hong Kong 1,080 180 Other British Possessions Germany 660 332 Relgium 1,060 1,099 Germany 8,562 3,955 France 8,787 9,358 France 3,874 1,927 Japan 8,444 2,523 Other Foreign Countries 776 330 Other Foreign Countries 1,366 618	United Kingdom Cape Colony Natal Other British Possessions United States Chili Argentine Republic Other Foreign Countries		27 5,002 8,907 1,576 2,441 11,563 21,479 258	United Kingdom	50 88,073 103,596 129,623 925,691 206,084 203,834 111,139 373,069 261,546	1 3,624 1,354 1,599 10,661 3,681 1,943 1,379 3,852 3,232
7 1 1 1	United Kingdom New Zealand Other British Possessions Germany France Other Foreign Countries	54,970 78,702 660 8,562 3,874 776	33,117 332 3,955 1,927 330	United Kingdom Hong Kong Belgium France Japan Other Foreign Countries	11,591 1,080 1,060 8,787 8,444 1,366	180 1,099 9,358 2,523 618

House of Commons Parliamentary Papers Online. Copyright (c) 2006 ProQuest Information and Learning Company. All rights reserved.

No. 4.—QUANTITIES and VALUE of PRINCIPAL ARTICLES of DOMESTIC PRODUCE (including Bullion and Specie) Exported to various Countries beyond the Commonwealth during the Year 1903—continued.

ARTICLES, AND COUNTRIES TO WHICH EXPORTED.	Quantities.	Value.	ARTICLES, AND COUNTRIES TO WHICH EXPORTED.	Quantities.	Value.
Butter:	Lb*.	£ 944,489	Copper—cont.	Cwts.	£
United Kingdom Cape Colony	24,988,704 1,270,596	54,826	United Kingdom	199,605	568,759
Natal	3,100,333	139,585	India	22,460 362	72,067 1,174
India Ceylon	33,218 79,094	1,737 $3,423$	Hong Kong New Zealand	2,702	8,538
Straits Settlements	170,508	8,259 11,736	Germany	34,811 1,010	102,362 2,744
Hong Kong Fiji	242,330 30,023	1 111	New Zealand Germany Holland Belgium	46,776	136,189
Other British Possessions	49,806	2,521	i France i	5,529 2,019	15,579 6,138
Java New Caledonia	412,967 55,496			4,860	16,171
China i	72,373 35,897	3,508 1,620	United States	93,090	349,226
Japan Philippire Islands Guam	250,271	12,346	Total	413,224	1,278,947
Guam Other Foreign Countries	26,236 84,058	1,246 3,962	l. I		
Total	30,901,910	1,213,177	For Copper Ore see under		
2000		-,,-		Tons of	
Coal:	Tons.		Flour: United Kingdom	2,000 lhs. 26	210
United Kingdom	1,428	589 8,490	St. Helena	120	1,360
Cape Colony Natal	17,076 7,730	3,782		1,302	11,060 1,286
Mauritius	9,394	4,601 24,115	British New Guinea	111	1,452
Ceylon	49,979 7,758	4,225	Fiji Other British Possessions	183 292	1,894 2,592
Straits Settlements Hong Kong	66,756 39,680	31,969 15,095	Java	2,321	24,991
New Zealand	270,470	114,819	Now Caledonia Japan	932 267	9,484 2,433
Fiji Other British Possessions	50,939 4,056	22,577 1,799	South Sea Islands	298 93	3,285
Java	53,709	27,214	Other Poreign Countries		1,152
Sumatra New Caledonia	3,941 18,807	1,805 10,023	Total	6,097	61,199
China	11,715	7,078 91,614	1	ne en en en en en en en en en en en en e	
Hawaii South Sea Islands	172,130 13,091	5,985		i	
United States	303,790 228,562	162,220 113,508	Fodder (see also "Hay and Chaff"):	Cwts.	
Guam	52,207	61,482	United Kingdom	10,124	3,404
Mexico Panama	32,048 24,331	16,976 12,766	Cape Colony Natal	216,633 28,137	73,050 11,752
Ecuador	11,485	6,036	i Other British Lossesbions	4,723	1,289 188
Peru Chili	49,492 512,314	26,858 273,868	Portuguese East Africa Philippine Islands		3,860
Other Foreign Countries	7,798	4,409	Total		93,543
Total	2,020,686	1,053,903			
		-	Fruits:		
Coke:	Tons.	1 701	ii Janles	Centals, 192,736	137,650
India Ceylon	3,913 6,413	1,761 2,886	Cape Colony	5,009	3,533
New Zealand Other British Possessions	1,411 2,013	2,128 1,028	Natal New Zealand		4,422 3,719
Japan	3,133	8,738	Other British Possessions	3,616	2,645 5,165
United States Other Foreign Countries	9,727 304	6,524 378	Java	6,653 2,651	2,147
Total	26,914	18,443	Other Foreign Countries	2,765	1,409
		·	Total	227,028	160,690
Coffee and Chicory:	Lbs.		Other Fresh Fruit:		5,683
British Possessions Foreign Countries	2,996 1,958	161 88	United Kingdom New Zealand		43,997
			Other British Possessions Foreign Countries	<u> </u>	1,936 1,658
Total	4,954	249	Total		53,274
Copper:	(7,4			! !	
Contained in Matte: United Kingdom	Cwts. 132,025	225,345	Pulped:	Lbs.	95.750
Germany	43,408	55,426 15,820	United Kingdom Cape Colony	3,681,944 118,191	35,756 1,295
France United States	6,360 21,260	26,241	Other British Possessions	16,056	189
Total	203,053	322,832	Total	3,816,191	37,240



No. 4.—QUANTITIES and VALUE of PRINCIPAL ARTICLES of DOMESTIC PRODUCE (including Bullion) and Specie Exported to various Countries beyond the Commonwealth during the Year 1903—continued.

ARTICLES, AND COUNTRIES TO WHICH EXPORTED.	Quantities.	Value.	ARTICLES, AND COUNTRIES TO WHICH EXPORTED.	Quantities,	Value.
Gold Ore and Concentrates (see also "Bullion and Specie"): United Kingdom Foreign Countries	Cwts. 16,281 632 16,913	£ 16,120 442 16,562	Jewellery: Cameos and Previous Glones, unset: United Kingdom Caylon Straits Settlements Other British Possessions Germany	-	£ 61,617 1,011 2,000 1,251 5,876
Grain: Outs: Cape Colony Natal Other British Possessions Philippine Islands Other Foreign Countries	12,916 5,502	12,491 5,846 1,201 1,610 771	Holland Other Foreign Countries Total Lead : Ore (we under " Ore"). Pig:	Civis,	1,050 706 73,511
Wheat: United Kingdom Cape Colony Other British Possessions Japan Peru Other Foreign Countries Total	Bushels of 60 lbs. 934,407 111,346 43,486 10,503 71,743 627 1,172,838	21,419 142,903 17,632 7,973 56 1,573 11,100 118 181,355	United Kingdom Ceylon Hong Kong New Zenland Other British Possessions Germany Holland Belgium China Japan United States Other Foreign Countries	349,913 41,000 50,991 9,237 466 93,400 12,000 34,610 20,524 13,828 4,000 2,693	169,494 21,301 25,837 5,580 289 50,166 5,813 17,265 11,188 7,777 2,100 1,399
Hay and Chaff (see also "Fodder"): United Kingdom Cape Colony Straits Settlements Other British Possessions Portuguese East Africa Philippine Islands Guam Other Foreign Countries	Cucts. 84 45,243 69,195 6,749 13,437 5,240 9,701 16,691 3,417	30 13,864 17,618 1,795 3,037 1,230 2,547 2,809 661	Sheet and Piping: New Zealand Other British Possessions China Japan Other Foreign Countries Total Leather, Unmanufac-	2,151 3,275 275 28,783	16,903 1,336 1,596 2,241 228 22,304
Total	169,757	43,091	tured: United Kingdom Cape Colony	_	430,931 44,925
Hides (see also "Skins"): United Kingdom Cape Colony Other British Possessions Germany Belgium France Italy United States Other Foreign Countries	77. 97,688 2,500 517 12,163 18,137 7,452 7,679 6,649 316	73,021 1,862 551 7,984 13,913 5,759 4,866 2,879 249	Natal	- - - -	4,836 1,691 13,210 1,791 19,395 1,953 1,479 520 211
Total Jams and Jellies: United Kingdom	153,101	111,084	Horses: United Kingdom Cape Colony Natal Mauritius India Straits Settlements New Zealand	No. 45 42 684 708 6,053 416 544	1,228 2,610 14,555 5,195 84,511 8,618 18,971
Cape Colony Natal Coylon Fiji Other British Possessions Foreign Countries	1,096,486 2:14,581 107,200 77,914 133,586 115,694	16,210 3,168 1,699 1,206 1,892 2,024	Fiji Other British Possessions Java Portuguese East Africa New Caledonia Philippine Islands Other Foreign Countries	213 16 308 103 32 290 62	4,750 637 6,330 2,651 1,595 8,087 1,406
Total	2,015,304	39,110	Total	9,515	161,144
21405—1	ı	ŀ	ı	ı	K 4

No. 4.—QUANTITIES and VALUE of PRINCIPAL ARTICLES of DOMESTIC PRODUCE (including Bullion and Specie) Exported to various Countries beyond the Commonwealth during the Year 1903—continued.

ARTICLES, AND COUNTRIES TO WHICH EXPORTED.	Quantities.	Value.	ARTICLES, AND COUNTRIES TO WHICH EXPORTED.	Quantities.	Value.
Live Stock :—cont. Sheep: Cape Colony Natal Other British Possessions New Caledonia Other Foreign Countries Total	No. 4,054 12,375 465 1,100 112	£ 6,941 13,095 1,102 2,945 109	Meat—cont. Potted and Concentrated (including Extracts and Curiare): United Kingdom British Possessions Foreign Countries Total		£ 13,211 213 306 13,730
Manures: New Zealand Fiji Other British Possessions Java Japan Other Foreign Countries Total Meat: Preserved by cold process: Beef: United Kingdom Malta	Cacts. 116,746 4,923 3,588 21,841 10,194 174 158,266 Lbs. 7,779,859 1,375,152	23,755 1,615 1,326 17,050 3,209 42 46,997	Preserved in tins: United Kingdom Cape Colony Natal India Ceylon Hong Kong British New Guinea Fiji Other British Possessions Germany Marshall Islands New Pommerania New Caledonia South Sea Islands Other Foreign Countries	1.bs. 8,194,474 123,159 808,951 372,924 70,016 70,288 301,923 162,851 135,160 115,618 73,914 112,698 183,294 173,596 165,211	137,421 2,438 13,822 9,752 1,909 1,194 6,816 3,800 3,019 1,992 1,672 2,821 3,617 4,564 3,965
Cape Colony Natal	29,492,257 14,459,823 400,058 49,216 758,136 6,848,594 1,435 61,173,530	370,669 204,007 5,511 679 10,724 93,751 40 827,456	Oils (in bulk): Coccanut: United Kingdom British Possessions United States Total	Cects. 150,979 1,214 518 152,711	192,672 1,617 751 195,040
United Kingdom Gibraltar Malta Cape Colony Natal Hong Kong Other British Possessions Egypt Philippine Islands Other Foreign Countries	18,071,427 292,138 1,229,867 4,577,341 10,350,121 273,810 5,499 223,483 720,284 9,154	266,517 3,273 14,492 58,109 181,152 3,991 74 2,945 9,199 182	Eucalyptus: United Kingdom Natal Other British Possessions Germany Other Foreign Countries Total	 	\$,138 1,356 791 3,473 378
Rabbits and Hares: United Kingdom British Possessions Foreign Countries Total	Pairs. 4,559,948 54,674 4,623 4,619,245	216,794 2,807 222 219,823	Tallow: United Kingdom India Japan Total	Gallons. 119,765 272 33,626 153,663	11,114 20 2,784 13,918
Other Meats preserved by cold process (including Poultry and Game): United Kingdom		1,542 2,123 13,647 2,612 895 2,909	Ore (see also "Gold Ore"): Copper: United Kingdom Germany United States Total	Civits. 59,189 2,379 1 61,569	75,483 1,404 1 76,888
Total Meats preserved		23,848	Lead: United Kingdom Germany Total	Cwts. 48,272 1,496 49,768	29,201 1,131 30,332
by cold process f			10tai	10,100	



No. 4.—QUANTITIES and VALUE of PRINCIPAL ARTICLES of DOMESTIC PRODUCE (including Bullion and Specie) Exported to various Countries beyond the Commonwealth during the Year 1903—continued.

Anmraria					
ARTICLES, AND COUNTRIES TO WHICH EXPORTED.	Quantities.	Value.	ARTICLES, AND COUNTRIES TO WHICH EXPORTED.	Quantities.	Value.
Ore—cont. Silver: United Kingdom Germany Holland Belgium France Other Foreign Countries	Civts. 165,912 101,074 363,249 887,749 86,811 81	£ 56,566 41,584 82,933 239,251 23,344 16	Skins—cont. Sheep (with Wowl): United Kingdom British Possessions Germany Belgium France Italy United States	No. 1,904,368 948 290,014 1,095,161 3,276,853 39,676 26,235	\$35,415 175 54,810 205,900 451,099 5,830 5,832
Total	1,603,926	448,694	Other Foreign Countries Total	1,440 6,634,595	1,057,357
United Kingdom Straits Settlements New Zealand Germany Total	Cwts. 12,590 10,179 240 3,891 26,900	44,519 27,352 800 12,162	Sheep (without Wool): United Kingdom Foreign Countries Total	No. 91,790 19,101	4,937 1,012 5,949
All other Ores: (a) United Kingdom British Possessions Germany Belgium Other Foreign Countries Total	 	28,122 338 12,910 5,962 112 47,444	All other Skins: United Kingdom Dominion of Canada Other British Possessions Germany Belgium United States Other Foreign Countries		£ 246,362 6,679 776 29,098 2,839 101,423 2,064
Pearlshell: United Kingdom Hong Kong United States Other Foreign Countries Total	Cuts. 39,817 28 701 617 41,163	361,489 56 5,802 1,222 368,569	Soap: United Kingdom Natal Ceylon Straits Settlements Hong Kong New Zealand Other British Possessions Foreign Countries	Lbs. 36,971 156,189 861,099 324,033 435,403 962,861 180,020 257,113	327 1,557 8,030 2,307 2,949 14,006 1,658 1,986
Sausage Casings: United Kingdom British Possessions Germany United States Other Foreign Countries Total	1	449 1,320 19,759 3,654 1,404 26,586	Total Sugar: The Produce of Sugar Cane: New Zealand Other British Possessions New Caledonia Other Foreign Countries	3,213,709 Cwts. 26,809 1,205 2,264 1,441	32,850 18,479 932 1,440 1,228
Shale, Kerosene : British Possessions Holland	Ions. 94 9,898	206 24,430	Total Golden and other Syrups:	31,719	22,079
Italy Total	14,255	9,377	British Possessions Foreign Countries	160 43	178 44
Silver-Lead Bullion: United Kingdom Germany Belgium Total	Cwts. 378,649 134,060 40,599 553,808	\$28,769 225,839 67,456 622,064	Molasses: United Kingdom British Possessions Foreign Countries	203 Cwts. 37 80 28	8 46 11 65
Skins (see also "Hides"): Rabbit and Hare: United Kingdom Dominion of Canada Germany United States Other Foreign Countries	No. 24,512,559 7,120 539,854 1,601,306 528,882	123,959 40 3,029 8,156 2,963	Tallow: United Kingdom British Possessions Germany Holland Japan Chili Other Foreign Countries	Cwts. 232,228 1,786 2,000 4,156 1,873 2,374 717	287,775 2,534 2,700 5,065 5,477 3,100 816
Total	27,189,721	138,147	Total	248,134	307,467

(a) Including Earths, Fireclay, Mica, Black and Moulding Sands.

21405-1

No. 4.—QUANTITIES and VALUE of PRINCIPAL ARTICLES of DOMESTIC PRODUCE (including Bullion and Specie) Exported to various Countries beyond the Commonwealth during the Year 1903—continued.

·			, i		
ARTICLES, AND COUNTRIES TO WHICH EXPORTED.	Quantities.	Value.	ARTICLES, AND COUNTRIES TO WHICH EXPORTED.	Quantities.	Value.
Timbor: Undressed: (a) United Kingdom Cape Colony South Africa (so described) India Coylon Mauritius Straits Settlements Now Zealand Fiji Other British Possessions Germany Holland Belgium	Sup. Ft. 25,497,271 21,233,137 6,867,034 1,577,367 9,677,354 1,408,050 391,200 240,000 16,075,076 681,036 71,653 1,415,822 166,270 177,903	£ 173,041 141,019 45,107 6,370 64,513 9,387 2,608 1,600 105,268 4,284 4,95 10,914 1,365 1,263	Wool: In the Grease: United Kingdom India New Zealand Dominion of Canada Germany Belgium France Italy Austria-Hungary Japan Vnited States	Lbs. 131,895,801 276,637 101,880 24,000 45,932,303 21,563,660 52,688,167 2,203,104 2,352 266,398 8,461,508	£ 4,652,705 6,174 3,608 800 1,771,218 786,250 1,894,206 87,423 68 9,900 3889,247
Belgium	483,437 22,209,000 156,538 1,719,100 958,200 318,024 111,315,472	3,174 148,060 1,526 11,553 6,388 2,182 740,117	Scoured and Washed: United Kingdom India Other British Possessions Germany Belgium France	Lbs. 38,789,131 108,804 17,310 7,531,339 3,481,979 10,354,637	2,710,762 7,497 1,298 570,933 257,525 781,956
Sandalwood: Straits Settlements Hong Kong	Cwts. 18,842 21,606	6,727 9,782	Italy Japan United States Total	82,359 827,041 720 61,143,320	4,954 61,682 27 4,396,634
Fiji China Total	10 47,671 88,129	21,399 37,913	Bullion and Specie: Bullion: Gold (see also "Gold Ore		
Tin: Ingots: United Kingdom Dominion of Canada New Zealand Piji	Cwtx. 71,799 700 3,310	445,474 4,728 21,348 16	and Concentrates"): United Kingdom India Hong Kong Germany Belgium	Ozz. 1,415,190 321,673 2,149 4 7,367	4,743,305 1,325,458 6,610 16 26,520
Germany Belgium New Caledonia United States	856 500 3 5,303	5,612 3,020 17 33,109	Total Silver (see also "Silver-lead Bullion"):	0:s.	6,101;909
Total For Tin Ore see under	82,473	513,324	United Kingdom India Ceylon Other British Possessions Germany	1,346,714 1,902,505 8,097,568 3,871 15,202	141,580 213,804 338,590 480 1,647
Tobacco: Unmanufactured: Cape Colony Foreign Countries	<i>Lbs.</i> 172 349	5 9	China Total	6,517,484	710,981
Total	521	14	Specie: Gold: United Kingdom	_	749,698
Manufactured (including Cigars and Cigarettes): United Kingdom New Zealand Other British Possessions Foreign Countries	7.65. 30 130,184 7,595 3,303	3 10,078 790 256	Cape Colony		1,500,600 100,000 3,461,000 3,297,203 279,923 213,510 27,000 448 75,000
Wine of all kinds: United Kingdom India Ceylon , New Zealand	Gallons. 596,708 6,914 5,618 62,501	68,689 1,567 1,171 19,918	New Caledonia China United States Other Foreign Countries	= = = = = = = = = = = = = = = = = = = =	3,000 15,289 1,300,000 253 11,022,324
New Zealand Office British Possessions Beigium Other Foreign Countries Total ,	8,946 13,801 14,485 708,976	2,583 1,506 2,547 97,981	TOTAL VALUE OF ALL ARTICLES OF DOMESTIC PRODUCE EXPORTED (INCLUDING BULLION AND SPECIE)	£45,8	78,935

(a) Exclusive of Pickets and Staves.

K G

No. 5.—RATES and AMOUNT of CUSTOMS DUTIES LEVIED on PRINCIPAL DUTIABLE ARTICLES IMPORTED during the Year 1903.

Principal Dutiable Articles,		RATES OF DUTY LEVIED DURING THE YEAR 1903.	AMOUNT RECEIVED (GROSS).
Import Duties.			£
Agricultural Implements	_	Part, 121% ad val.; Part, Free.	32,165
Apparel and Attire	•••	Part, 25% ad val. ; Part, Free.	302,305
Axles and Springs	ad ral.	15%	11,341
Beer and Ale: In the wood	per gallon	1 s . (b)	21,766
In bottle (a)	31	1s. 6d. (b)	155,208
Bicycles and Tricycles	- }	Bicycles, &c. (including motor cycles), and plated parts (including accessories), 20%, ad val.; Other parts: Part, Free; Part, 10% ad val.	36 862
Blacking, including Dressings, &c., for Leather	ed val.	20%	8,340
Blankets and Blanketing	"	15%	• 10,350
Boots and Shoes	- {	Infants' boots, shoes, and slippers, sizes 0 to 6, 15% ad val.; Rubber sand shoes, 20% ad val.; Gum boots, Free; Uppers, slipper forms, wading boots, boots and shoes made partly or wholly of lasting and stuff or of indiarubber, 25% ad val.; Other, 30% ad val.	82,337
Brushware (including Toilet Combs)		Part, 15% ad val.; Part, 25% ad val.; Part, Free.	20,324
Butter	per lb.	3d.	18,579
Candles, Tapers, &c	u	1 <i>d</i> ,	14,835
Carpets and Carpeting	ad ral.	15%	16,189
Cement, Gypsum, &c	per cut.	9d.	33,635
Cheese	per lb.	3d.	13,795
China, Parian and Porcelain Ware, and Mosaic Flooring (see also "Earthenware")	ad ral.	20%.	14,256
Cocoa and Chocolate, Ground or Manufactured	per lb.	1d,	9,526
Coffee and Chicory	, {	Raw and kiln dried, 3d.: Roasted or ground, and in liquid form, 5d.	24,292
Confectionery	"	2d,	21,998
Cordage and Twines	- {	Sowing cottons, silks, twists, &c., and unserviceable and metal cordage, Free; Reaper and binder twine, 5s. per cwt.; Other, 20% ad val.	23,405
Cosies, Cushions, Furniture Drapery, } &c	ad val.	20%	21,891
Curtains	"	15%	11,557
Cutlery and Plated Ware		Plated ware and plated cutlery, 20%; Other, 15%	39,013
Earthenware, Brownware, and Stone ware (see also "China")	.) - {	Spurs, stilts and thimbles, Free; Filters, 15% ad ral.; Other, 20% ad ral.) } 21,211
Fancy Goods	. ad val.	50°C	47,996
Fish, Smoked or Preserved	per 1h.	1 <i>d</i> .	65,966
Floor Cloths and Coverings	. ad val.	15%	31,990
Flour	. per cental	2s. 6d.	155,061
Fruits, Dried :	, per lb,	2d.	75,031
Currants			
Currants	• ;•	1 <i>d</i> .	11,950
j ,		1d. 3d.	11,952

(a) Six reputed quarts or twelve reputed pints to the gallon,(b) See note (a) on page 301.

21405-1

No. 5.—Rates and Amount of Customs Duties Levied on Principal Dutiable Articles Imported during the Year 1903—continued.

P	RINCI	PAL D	UTIAN	LE A	ARTICI	es.	RATES OF DUTY LEVIED DURING THE YEAR 1903.	1	Amount Received (Gross).
	Impo	RT D	UTIES:	-con	tinucd.				£
Furniture	(exce	pt Mei	ial)	•••	•••	ad val.	Glass: Bent, bevelled, &c., 20%, ad ral.; Sheet, 2s. per 100 super feet; l'olished plate, 5s. to 10s.	- 1	30,858
Glass and	Glass	waro	•••	•••		- +	per 100 super feet; Other glass, 15% ad val.; Glassware, 20% ad val. (a); Empty wine and beer bottles, 10% ad val.; Seltzogenes and accessories and syphon bottles, 15% ad val.; Bottles, empty, of not more than five fluid drams capacity,		45,630
Gloves an	d Mitt	ens		•••	•••	ai ral.	Free. (b) 20%	ا ا	36,600
Grain : Barley	•••	•••	•••	•••	•••	per cental		1	30,588
Maize	•••	•••		•••	•••	,,			49,571
Oats	•••	•••		•••		,,	1s. 6d.	ľ	61,033
Wheat	•••	•••	•••	•••	•••	,,			387,095
Rico	•••	•••	•••	•••	•••		Rice, for manufacturing starch, Free; Uncleaned, 3s. 4d. per cental; Other, 6s. per cental.	}	94,223
Hats, Cap	s, and	Bonne	ts:		•••	_ <	Firemen's helmets, Miners' hats, and minor articles for hats and caps, Free; Felt hats, dress hats, and sown hats and caps, 30% ad val.; Other, 20%	1	79,512
Hops	•••	•••	•••	•••		per lb.	ad val.	'	28,441
India-rub	ber Go	ods			•••		Crude, powdered, waste, hard in sheets and thread, Free; For pneumatic tyres, 10% ad val.; Other: Part, Free, but mostly 15% ad val.	}	17,588
Iron and		- 1) CL				1	ľ	25 210
Galvani						per ton	15s. 12¼ %		35,310 6,086
		-			•	ad ral,	Cameos and precious stones, unset, Free; Other:	1	6,086
Jewellery -				veller	y		Part, 15%; Part, 25%.	}	76,063
Lamps an		-		•••	•••	_	Miners' safety lamps, Free; Other, 15% ad ral.	,	12,02
Leather a (except					eof }	-	Unmanufactured, mostly 15% ad val., some, Free; Manufactures, 20% ad val.	}	43,151
Machines		achine	ery:				Portable, fire and traction, Free; Other, 121% ad	l,	• 0 000
Engines Other		•••	•••	•••	•••	_	Part, Free; Other, 121 and 200, ad ral.	}	58,083 115,932
	•••	•••	***	•••	•••		6s.		
Malt	•••	•••	•••	•••		per cental			24,797
Matches	•••	•••	•••	•••	per gr	oss of boxes	. 6 <i>d</i> .		37,374
Meats: Bacon s	nd Hr	ins	•••	•••	•••	per lb.	3d.		7,929
Potted a	and Co	ncenti	rated	•••	•••	ad ral.	20%		9,806
Medicines		•1•	•••	•••		ud val.	15°/ ₁₀		31,590
Milk, Pre		•••	•••	•••	•••	per lb.	1 <i>d</i> .		58,709
Musical I Pisnos	nstrun		•••	•••	•••	ad val.	20%		34,761
Nails	•••	•••		•••		_	For boots and shoes, Free; Horseshoe, bs. per cwt.; Other, 3s. per cwt.	}	14,687
Oils (in h						alam anllo-	64.		22,240
Linseed Mineral		•••		•••	•••	per gallon	Crude petroleum, coal tar, and kerosene, Free; Naphtha, benzine, benzoline, and gazoline, id. per gall.; Other, 3d. per gall.	1	25,991
Opium	•••	•••	•••	•••	•••	per lb.	30s. (c)		65,243
~ 1							Artists' and ceramic, Free; Dry, 1s.; Ground in	1	

⁽a) Scientific apparatus (glass), process engravers' screens, and instruments for measuring the density of liquids, Free.
(b) Empty wine and beer bottles, 10%, ad val.; bottles from five fluid drams to nine fluid ounces capacity, when containing goods not subject to ad val. duty, 2d. per dozen, except flasks containing spirits and bottles containing wine.
(c) Including, as regards opium to be used for smoking, the weight of the immediate containing package.

K 7

No. 5.—RATES and AMOUNT of CUSTOMS DUTIES LEVIED on PRINCIPAL DUTIABLE ARTICLES IMPORTED during the Year 1903—continued.

PRINCIPAL I	UTIAI	BLE A	RTICL	es.	RATES OF DUTY LEVIED DURING THE YEAR 1903.		Amount Received. (Gross).
Імрокт D	UTIES	-con	tinued.				£
Paper: Advertising Matter	•••	•••	•••	per lb.	3 <i>d</i> .		12,775
Browns and Sugar	Paper	•••		per cwt.	3s.		10,805
Bags	•••	•••	•••	"	5a,		3,649
Strawboard, Millbe			er- l		Strawboard, 1s. per cut.; Other, 10% ad val.	Ì	3,288
,	•••	•••	,	(Surface coated paper, printing, parchment, tinfoil, tiesue cap not exceeding 10 in. by 10 in., writing	1	
All other Paper	•••	•••	•••	- 1	and typing in sheets not less than 16 in, by 13 in.,	1	17,311
Paperhangings	•••	•••	•••	ad val.	Free; Other, mostly 15% ad val., but part Free.	ľ	5,417
Perfumery	•••	•••	•••	**	20%		10,426
Piece Goods: Cotton and Linen				1	Tent and sail canvas, duck, hersians, and brattice	1	100 555
Silk (or containing	Silk)	•••	•••	,, {	cloth, Free; Other, 5%. 15% (Milling silk, Free).	Ì	106,555 83,342
Velvets, Velvetes Ribbons, &c.		Plush	ice, į	••	15*/2		76,489
Woollen (or contain	 nine V	··· Vool)		_ ,	Felt sheathing, bunting, and saddlers' materials,	ļ	224,483
Flannels and Flann	-	-	•••	ad val.	Free; Other, 15% ad val.	 	40,732
Pipes, Smoking	•••	•••	•••	,•	20%		13,888
Rails, Fish Plates, &c.	, for R	ailwa	ys į	,,	123%		62,287
and Tramwaya Soap	•••	•••	,	" per lb.	Perfumed and toilet, 3d.; Other, 4d.		10,730
Socks and Stockings		•••		ud ral.	Cotton, 10%; Woollen, 15%		40,990
Spices				per lb.	Unground, 2d.; Ground, 4d.		17,814
Spirita :				•			
Brandy	•••	1	per pro	of gallon			201,830
Gin	•••	•••		"	14s. (a)	ĮĮ.	301,549
Rum	•••	•••		"		$\ \cdot \ $	182,190
Whiskey	•••	•••		, J	2- 43	١,	1,083,770
Perfumed	•••	•••	pe	r gallon	25s. (a)		12,118
Starch Stationery	•••	•••	•••	per lb.	2d. (a) Part Kraa : Part 259, ad and		13,455
Sugar:	•••	•••	•••	_	Part, Free; Part, 25% ad val.		45,232
The Produce of Sug	ar-cat	e	•••	per çwt.	6s. (a)		526,763
Glucose	•••	•••	•••	,,	80.		16,561
Golden and other S	yrupe	•••	•••	.,	3.		9,114
Molasses	•••	•••	•••		Free.		
Other	***	•••	•••	11	10s. (a)		783
Tapioca	•••	•••	‡	ver cental	41.		9,541
Tobacco : (b) Unmanufactured				per lb. {	3s. 3d.; if to be locally manufactured into tobacco,	į	373,391
Manufactured		•••	•••	per co. {	cigars, or cigarettes, 1s. 6d. (a) Including the weight of tags, labels, &c, 3s. 3d. (a)	ſ	353,863
Cigars		•••		_ {	Including the weight of bands and other attachments,	}	113,915
Cigarettes	•••	***	•••	per lb. {	8s. 3d. per lb., with 15°, ad ral, in addition. (a) Including the weight of the outer portion of each	{	54,633
Snuff			•••	,,,,,,	cigarette, 6s. 6d. (a) Us. 6d. (a)	,	2,404

⁽a) Spirits, beer, starch, sugar, and tobacco are subject to the Excise rates of duty when produced in one State of the Commonwealth and imported therefrom into any other State. For the Excise rates of duty payable in the Commonwealth, see the next Table.

(b) Tobacco rendered unfit for consumption, and to be used for the manufacture of sheep wash, Free.

21405-1

No. 5.—RATES and AMOUNT of CUSTOMS DUTIES LEVIED ON PRINCIPAL DUTIABLE ARTICLES IMPORTED during the Year 1903-continued.

PRINCIPAL DUTIABLE ARTICLES. RATES OF DUTY LEVIED DURING THE YEAR 1903.								
IMPORT Deties—continued.		£						
Towels and Handkerchiefs of Cotton ad ral.	15%	20,309						
Trimmings, Mantle, Dress, Bonnet,	15%	32,156						
Umbrellas, Parasols, &c ,,	20%	4,889						
Varnishes per gal.	1s. 9d.	11,006						
Vehicles (see also Bicycles) ad val. {	Motor vehicles, 20%; Other, mostly 20%, but part 25%.	.} 42,134						
Watches and Clocks "	20°/ (Springs, Free).	28,035						
	Sparkling, 12s.; Unfermented, 3s.; Other, in bottle,	· ·						
Wine per gal. {	8s.; Other, 6s. (a)	55;365						
Wood and Timber: Dressed per 100 sup. ft. 3s.								
Undressed: Of sizes 12 by 6 inches (or its equivalent) and over: Oregon per 100 sup. fi	6d.	8,429						
Ottori	15.	1,488						
00 1 1 11 101 05 1	1s. 6d.	55,187						
Woodenware ad val.	Tool handles, 15%, Other, chiefly 20% (Part, Free).	18,278						
Street and the second street	Angora, Free; Other, 5%.	3,247						
iarn, partly or wholly of wool "	Ingola, 2100, 00001, 0 16.	,,,,,,						
	Gross. (b)	Net.						
TOTAL AMOUNT OF DUTY RECEIVED	on all Articles Imported:	£						
New South Wales	2,825,380	2,761,757						
Victoria	2,131,640	2,090,840						
South Australia, except Northern	Territory 552,780	548,664						
Northern Territory	25,240	25,196						
Western Australia (c)	1,227,035	1,223,784						
Tasmania	312,222	307,889						
Queensland	972,200	967,638						
Mamus Connec	ONWEALTH 8,046,497	7,925,768						

Note.—By the Western Australia Act 3 of 1901 the duties of Customs in force in Western Australia at the date immediately preceding the imposition of the uniform duties (October 8th, 1901), under the Commonwealth of Australia Constitution Act, were re-imposed on all goods passing into Western Australia, and not originally imported from beyond the limits of the Commonwealth, and are to continue in force, subject to the provisions of Section 95 of the said Act. By Section 95 of the Constitution Act it is enacted that "Any duty imposed on any goods shall not exceed during "the first year the duty chargeable on the goods under the law of Western Australia in force at the imposition of the "uniform duties, and shall not exceed during the second, third, fourth, and fifth years of such years respectively \$ths, "\$ths, \$ths, and \$th\$ of such latter duty, and all duties imposed under this section shall cease at the expiration of "the fifth year after the imposition of uniform duties."

EXPORT DUTIES.—In Western Australia and Queensland Royalties of 10s. per ton and 5s. per ton respectively were payable on Guano exported. There were no Export Duties in any other State of the Commonwealth.

⁽a) If containing more than 35% of proof spirit, for each 1% of proof spirit over 35% up to and including 40% of proof spirit, 14s. per gallon additional; if containing more than 40% of proof spirit, 14s. per gallon.
(b) Allowance has been made for Inter-State transfers under Section 93 of the Constitution Act of 1900.
(c) Including Special duties collected (see note above), amounting to £206,040 gross and £205,625 net.

No. 6.—RATES and AMOUNTS of EXCISE DUTIES LEVIED on the under mentioned ARTICLES during the Year 1903.

Articles.		RATES	of Excis		Y LEV 1903.	IED D	URING THE	R	AMOUNT ECEIVED GROSS).
Excise Duties. Beer: Ale, Porter, and other Beer containing not less than 2% of proof									£
ing not less than 2% of proof spirit: Brewed from Barley, Malt, and Hops exclusively	per gall.			•	2d.)	400.004
Other kinds	**			;	₿ď.			Ì	493,084
Spirits: Distilled wholly from Grape Wine	per proof gall.			3	ls.			<u> </u>	
For fortifying Australian Wine or making Vinegar	37				1 <i>s</i> .			ļ	234,621
Methylated	per gall.			(5d.				
Other kinds	**			1	3s.			ز	
Starch	per lb.			:	ld.		İ		18,886
Sugar per cwt. of Manufact. Tobacco:	ured Sugar {	1902, a beet. 4s. per facture cane w 28th F cane gi or redu tion fr allowed giving allowed on the sugar-f scribed the can taken t	38. until the 1st January, 1907, less, from the 1st July, 1902, a rebate* to the grower of sugar-cane and beet. The rebate in the case of sugar-cane to be 4s. per ton on all sugar-cane delivered for manufacture, and in the production of which sugar-cane white labour only has been employed after 28th February, 1902. The rebate is calculated on cane giving 10% of sugar, and is to be increased or reduced proportionately according to any variation from this standard. A similar rebate to be allowed at the rate of £2 per ton on the sugargiving contents of the beet. All sebates to be allowed at the time of delivery of the cane or beet on the ascertainment in manner prescribed of the sugar-giving contents of the cane or beet in any particular district shall be taken to be the sugar-giving contents of each lot of cane or beet in such district.						
Manufactured	per lb.				18.			1	
Cigarettes, including the weight of the outer portion of each Cigarette	"				3s.		-		474,938
Snuff	"				2s.			J	
*							Gross. (a)	 	Net.
TOTAL AMOUNT OF EXCE New South Wales	SE DUTIES F	LECEIVED:				1	£ £	ĺ	£
• Victoria			· ···	•••			620,301 405,527		619,296 401,679
South Australia, excep	t Northern	Cerritory		•••		•••	105,781		105,776
Northern Territor				•••	•••	•••	1,014		1,014
Western Australia				•••	•••		89,321		89,321
Tasmania			· •••	•••	•••		48,889		48,721
Queensland					•••		208,918		208,866
Torat Con	MONWEALTI	ı (b)		•••		••• [1,479,751	-	474,673

^{*} By Act 3 of 1903, which came into force on July 30th, 1903, rebates of excise duty on Sugar were abolished, and by Act 4 of 1903, which came into force on the same date, bounties were given in lieu thereof. For rates of such bounties, see the next Table.

к 8

 ⁽a) Allowance has been made for Inter-State transfers under Section 93 of the Constitution Act of 1900.
 (b) Exclusive of £11,200 collected for tobacco and other licenses.

No. 7.—RATES of BOUNTIES payable on VARIOUS ARTICLES in the COMMONWEALTH of AUSTRALIA.

	Dim or Dim
ARTICLES ON WHICH BOUNTY IS PAID.	RATES OF BOUNTY. DATE OF EXPIRATION OF BOUNTY.
UNDER ACT OF 1904. (a)	
Pig Iron made from Australian ore	·· []
Puddled Bar Iron made from Australian Pig Iron	12s. per ton. July 1st, 1909.
Steel made from Australian Pig Iron	}
[All bounties in respect of pig iron, puddled bar iron, steel are granted on condition that the manufacturer sha if required, assign to the State the lands, buildings, plamachinery, appliances, and material used in the manufature of the goods. The State will, in such event, copensate such manufacturer at such valuation as is agreupon.]	1, t,
Spelter made from Australian ore, for the first 10,000 tons	£2 per ton. July 1st, 1907.
Galvanized Iron	h
Wire Netting	10% on value. July 1st, 1907.
Iron and Steel Tubes or Pipes (except riveted or cast), not mothan six inches internal diameter	
Reapers and Binders, the first 500	£8 each. January 1st, 1906.
UNDER ACT 4 OF 1903. Sugar:	
Cane	4s. perton calculated on cane giving 10% of sugar, and increased or reduced proportionately according to any variation from this standard. 40s. per ton on the sugar-
Beet	giving contents of the
[The bounties on Sugar are payable to every grower sugar-cane or beet within the Commonwealth in the production of which sugar-cane or beet white labour only heen employed after February 28th, 1903, or for a periof twelve months immediately preceding the deliver thereof for manufacture.]	d d

⁽a) As provided for by a Bill introduced into the Commonwealth House of Representatives by the Minister of Trade and Customs in March, 1904, and which passed the Committee on December 9th, 1904. No information has been received that the Bill has finally passed, but section 2 of the original Bill provided that it was to come into force on January 1st, 1905.

NEW ZEALAND.

No. 1.—AREA, and POPULATION of each Sex (exclusive of MAORIS) (a), according to the CENSUS taken in each of the Years 1896 and 1901, and as estimated on 31st December, 1903.

		AREA IN	Census of 1896.			Cer	isus of 19	01.	Estimated on 31st December, 1903.			
		SQUARE MILES.	Males.	Females.	TOTAL.	Males.	Females.	TOTAL.	Males.	Females.	Total.	
North Island		44,467	No. 181,089	No. 159,542	No. 340,631	No. 206,606	No. 183,965	No. 390,571	No.	No.	No.	
Kermadec Islands		13	4	3	7	5	3	8	} 439,674	392,831	832,505	
South Island		59,190	190,190	172,298	362,488	199,269	182,664	381,933	100,014	352,031	6.52,500	
Chatham Islands		375	132	102	234	112	95	207	J			
Cook and other Paci Islands (c)	fic }	280	_	_	_	_	_	_	6,369	5,923	12,292	
TOTAL		(b) 104,751	371,415	331,945	703,360	405,992	366,727	772,719	446,043	398,754	844,797	

Note.—The Chinese population, 2,857 according to the Census of 1901 and 2,762 at the end of 1903, is included in the above figures.

(a) The Maori population, according to the Census of 1901, was 43,143, viz.:—23,112 males and 20,031 females.

(b) Including the areas of certain adjacent but uninhabited islets.

(c) The Cook and other Islands of the Pacific were annexed to the Colony on June 10th, 1901.

No. 2.—Number of Births and Deaths of each Sex, and of Marriages, in each of the Years 1901, 1902, and 1903.

			Births. (a)					
YEAR	8.	Males.	Females.	Females. TOTAL.		Females.	TOTAL.	MARRIAGES.
		No.	No.	No.	No.	No.	No.	No.
1901		10,471	10,020	20,491	4,418	3,216	7,634	6,095
1902		10,653	10,002	20,655	4,890	3,485	8,375	6,394
1903		11,217	10,612	21,829	4,947	3,581	8,528	6,748

Note.—Returns for the Maori population are not included in this table.

(a) Exclusive of still-births.

No. 3.—Number of Immigrants and Emigrants of Each Sex, distinguishing the Countries from and to which they Arrived and Departed, in each of the Years 1901, 1902, and 1903.

			Immigrants		Emigrants.			
Countries.	YEARS.	Males.	Females.	TOTAL.	Males.	Females.	TOTAL	
United Kingdom British Possessions Foreign Countries	{ {	1901 1902 1903 1901 1902 1903 1901 1901 1902 1903	1,595 2,245 2,108 14,702 18,677 17,801 671 600 570	968 1,229 1,439 6,867 7,291 8,679 283 251 286	2,563 . 3,474 3,547 21,569 25,968 26,480 954 851 856	668 901 1,124 11,276 14,074 11,019 482 625 840	484 596 667 5,417 5,808 5,618 297 297 345	1,152 1,497 1,791 16,693 19,882 16,632 719 922 1,185
TOTAL	}	1901 1902 1903	16,968 21,522 20,479	8,118 8,771 10,404	25,086 30,293 30,883	12,426 15,600 12,983	6,138 6,701 6,625	18,564 22,301 19,608

No. 4.—Number of Schools and of Teachers employed therein, and of Scholars of each Sex on the Books at the end of each of the Years 1901, 1902, and 1903, and Average Daily Attendance during the Fourth Quarter of each of those Years.

Description of Schools.	Number of Schools.	NUMBER OF TEACHERS (a)	SCHOLA	NUMBER OF RESON THE END OF YE Females.	Rolls	NUMBER OF SCHOLARS IN AVERAGE DAILY ATTENDANCE.	
			19	01.		(0)	
Government Primary Schools Colleges, Grammar or High Schools, aided or endowed.	1,677 25	3,623 157	68,263 1,826	63,088 1,073	131,351 2,899	111,797 2,744	
Private Schools: European	309 .7 91	843 17 157	6,267 160 1,808	9,130 84 1,465	15,397 244 3,273	13,405 240 Cannot be	
Industrial Schools and Orphanages Deaf Dumb, and Blind Schools	Not 2	stated —	436 - 35	338 30	774 (c) 65	stated.	
Тотац	_	_	78,795	75,208	154,003		
			19	02.			
Government Primary Schools Colleges, Grammar or High Schools, aided or endowed.	1,708 25	3,704 155	68,901 1,903	63,361 1,169	132,262 3,072	113,711 2,836	
Private Schools: European Native Native Village Schools, supported by Govern-	297 7 99	854 19 180	6,473 197 2,083	9,194 139 1,659	15,667 336 3,742	13,585	
ment. Industrial Schools and Orphanages Deaf, Dumb, and Blind Schools	Not 2	stated.	422 45	324 35	746 (c) 80	stated.	
Total			80,024	75,881	155,905	_	
			19	03,			
Government Primary Schools Colleges, Grammar or High Schools, aided or endowed. Private Schools :	1,741 25	3,695 173	69,531 2,265	64,037 1,457	133,568 3,722	113,047 3,455	
European	288 8 101	840 22 175	6,449 189 2,052	9,238 171 1,641	15,687 360 3,693	13,489 Cannot be	
Industrial Schools and Orphanages Deaf, Dumb, and Blind Schools	Not 2	stated.	393 44	358 41	746 (c) 85	stated.	
Тотац	_	_	80,923	76,938	157,861		

 ⁽a) Excluding Sewing Mistresses.
 (b) During the fourth quarter of the year.
 (c) Excluding persons receiving technical and industrial training, and also children in the school for the blind.

No. 5.—NUMBER of OFFENCES for which PERSONS (other than MAORIS) were proceeded against before the RESIDENT MAGISTRATES and MAGISTRATES' COURTS, and NUMBER of OFFENCES for which they were CONVICTED, ACQUITTED, or sent for TRIAL before SUPERIOR COURTS, in each of the Years 1901, 1902, and 1903.

	1901.	1902.	1903.
Offences for which Persons were Summoned or Apprehended	No. 25,825	No. 28,076	No. 30,753
Offences of which Persons were Convicted: Offences against the Person , , , Property Drunkenness Other Offences	778 1,736 8,032 9,780	540 1,757 9,582 10,246	644 1,767 10,408 11,946
TOTAL	20,326	22,125	24,765
Offences for which Persons were sent for Trial before Superior Courts.	709	765	871
Offences of which Persons were Acquitted, Discharged, &c	4,790	5,186	5,117

Note—The number of Offences of which Maoris were convicted was 298 in 1901, 3.40 in 1902, and 421 in 1903.

No. 6.—Number of Persons (other than Maoris) Indicted in the Supreme and District Courts, and Number of Persons Convicted, Acquitted, or otherwise dealt with, in each of the Years 1901, 1902, and 1903.

Ť						1901.	1902.	1903.
Persons Indicted				•••		No. 448	No. 431	No. 469
Persons Convicted : For Offences against	the person				···	91	82	75
" " "	Property	•••	•••	•••	•••	213	202	205
" Other Offences				•••	•••	24	28	28
	Тотаь		•••		 .	328	312	308
Persons Acquitted or other	wise dealt	with	•••			120	(a) 119	(b) 146

⁽a) Including 1 person "found insane."(b) Including 3 persons "found insane."

No 7.—Number of Civil Cases dealt with by the Superior Courts of the Colony, and Amounts for which Judgments were recorded, in each of the Years 1901, 1902, and 1903.

						1901.	1902.	1903.
SUPREME CO	URT;							
Number	of Cases tried by Juries			•••		33	44	44
,,	" " before a Judge only	•••		•••		83	123	165
,,	Judgments entered by Default	•••		•••		93	109	67
Total Nu	mber of Judgments entered			•••		144	152	111
Total An	ount for which Judgments were re	corded		•••	£	45,865	23,259	30,936
Number	of Writs of Execution issued			•••		54	43	62
DISTRICT CO	URTS:							
Number	of Cases brought before the Courts	•••		•••		55	47	40
	" Lapsed or Discontinued	•••		•••		26	14	12
,,	" pending	•••		•••		3	1	1
, -	" tried by Juries	•••		•••		7	16	5
,,	" " before a Judge only	•••		•••		19	16	22
, ,	Judgments for Plaintiffs	•••		•••		16	17	16
,,	" " Defendants	•••		•••		6	11	5
.,	" of Nonsuit	•••				4	4	6
Total Am	ounts sued for	•••	•••		£	9,686	7,776	5,114
,,	" for which Judgments were re	ecorded			£	1,035	1,587	1,210

No. 8.—Number of Civil Cases heard in Magistrates' Courts, Amounts sued for, and Amounts awarded, in each of the Years 1901, 1902, and 1903.

									1901.	.1902.	1903.
Number of Cases heard	•••		•••	•••	•••	•••			19,136	17,027	16,571
Amounts sued for			•••		•••	•••	•••	£	315,528	320,719	285,793
Amounts for which Jud	lgmei	nts wer	e give	١	•••	•••	•••	£	175,604	159,133	157,766

Note.—Inclusive of cases in which Maoris were concerned.

No. 9.—Table showing the Transactions in Bankruptcy, under "The Bankruptcy Act, 1892," in each of the Years 1901, 1902, and 1903.

	1901.	1902.	1903.
Number of: Petitions by debtors Adjudications on petitions by creditors Cases in which composition was accepted Orders of immediate discharge granted Cases in which orders of discharge were suspended Cases in which orders of decluding amounts secured to creditors) Amount of debts proved Assets as per statements filed (excluding amounts secured to creditors) Amount of debts proved Assets as per statements filed (excluding amounts secured to creditors) Amounts secured to creditors	199	181	164
	23	24	40
	2	—	5
	73	128	73
	23	37	16
	105,193	120,401	96,866
	84,452	110,995	88,019
	58,658	61,604	46,767
	50,727	51,018	22,958

No. 10.—Total Gross Amount of the Public Revenue and Expenditure in each of the Years ended 31st March, 1902, 1903, and 1904.

						1902.	1903.	1904.
						•	Years ended 31st March	
REVENUE				•••		 £ 6,143,675	£ 6,464,198	7,113,031
EXPENDITURE	•••	•••	•••	•••	•••	 5,925,909	6,281,142	6,552,961

Note.—These figures are exclusive of receipts and payments on account of loans.

No. 11.—GROSS AMOUNT of the VARIOUS BRANCHES of the PUBLIC REVENUE and EXPENDITURE during the Year ended 31st March, 1904.

BRANCHES OF REVENUE.	GROSS AMOUNT.	Branches of Expenditure.	GROSS AMOUNT.
	£		£
Customs—Import duties	2,601,325	The Governor	7,000
Beer Duty (Excise)	96,721	Ministers' Salaries and Allowances	12,416
Stamps (including postal and telegraph)	1,079,284	Colonial Treasurer's Department	12,150 14,406
cash receipts)	334,991	" Secretary's " Audit Department	7,487
Income Tax	221,369	Agent General's Department	5,581
11	221,000	Electoral	5,503
Railways	2,167,992	Legislative	57,915
Receipts for use of Water-power	3,931	Customs	37,713
Pilotage Rates, Harbour Dues, &c	35,836	Marine (including Harbours and)	42,703
Rents for Reserves, Powder Maga-	3,424	Lights)	8,104
zines, &c	,	Stamp Department Land and Income Tax Department	19,923
Interest:		Labour Department	9,603
On Public Moneys	35,605	Printing and Stationery	41,339
On Government Loans to Local)	67,498	Valuation Department	27,971
Bodies ∫	07,395		
Fees and Fines:		TERRITORIAL EXPENDITURE:	
Registration Fees	10,708	Crown Lands and Survey Depart- !	
Land Valuation	16,333	ment	160,932
Inspection of Sheep and Cattle	28,411	Rates on Crown Lands	702
Other (see also Revenue payable to)	6,823	Mines	9,785
Local Bodies)	30,372	State Coal Mines (Act of 1901)	65,246
20.00.200.00) ,		State Forests	15,584
		Registration Department: Departmental Expenses	4,130
TERRITORYAL REVENUE:		Land and Deeds	20,290
Land Sales :	,	Births, Marriages, and Deaths	2,073
For Cash	50,567	Defence (Militia, &c.)	165,142
On Deferred Payments (a)	5,505	Australasian Naval Defence	13,366
Pastoral Rents	75,370	Public Instruction (c)	588,860
Perpetual Leases and Small Grazing	91,655	Judicial and Legal (except Native Land	91,513
Runs (//)	16,726	Court)	126,149
Other	24,746	Gaols	34,976
Carried forward	7,005,192	Carried forward	1,608,562

⁽a) One-third of the receipts from Land Sales on deferred payments was paid over to local authorities for road-making, &c.

(b) One-third of the receipts from Perpetual Leases, and one-fourth of those from Small Grazing Runs, were paid over to local authorities for road-making, &c.

(c) Including expenditure on school buildings, amounting to £29,526.

No. 11.—Gross Amount of the various Branches of the Public Revenue and Expenditure during the Year ended 31st March, 1904—continued.

BRANCHES OF REVENUE.	GROSS AMOUNT.	Branches of Expenditure.	GROSS AMOUNT.
Brought forward REVENUE COLLECTED ON BEHALF OF LOCAL BODIES: Fees and Fines Receipts from Land reserved for Endowment Goldfields Revenue Counties (special) (a) Unclaimed Deposits, &c Refunds from the proceeds of the sale or other disposal of lands opened up for settlement under "Loans to Local Bodies Amendment Act, 1891" Miscellaneous	£ 7,696 20,080 23,464 23,400 278 2,642 27,319 2,960	Brought forward Lunatic Asylums Hospitals and Charitable Institutions Agricultural Department Industries and Commerce Machinery Inspection Native Department (including Native Land Court) Public Health and Tourists' Departments Postal and Telegraph Services Postal and Telegraph Services Public Domains and Buildings Railways Water Races Vater Races Cost of administration Cost of administration Cost of administration Cost of administration Telegrams to places beyond the Colony Contribution towards cost of Queen Victoria Memorial in London Further Expenses in connection with Coronation celebrations Parliamentary Visit to Cook Islands Public Debt—Interest on, exclusive of Sinking Fund Charges Exchange and Commission (b) PAYMENTS TO LOCAL BODIES: From Territorial Revenue From Revenue collected for Local Bodies	£ 1,608,562 68,601 103,262 112,447 36,494 8,507 21,650 54,037 524,500 22,840 1,451,954 5,427 65,629 200,845 3,655 3,448 15,000 3,092 4,565 1,904,555 27,126
Total (0)	7,113,031	Subsidies	70,548 46,719 6,552,961
Loans raised	2,311,096	Payments to Sinking Fund Debentures redeemed Expenditure from Loan Accounts. For details, see next Table	53,408 687,900 3,180,626

(a) Sums collected for and paid over to Counties which have no local authorities raising revenue.
(b) Including stamp duty and discount on drafts sent to London.
(c) Excluding recoveries in respect of expenditure of South Africa Contingents, &c., in previous years, amounting to £48,130.

No. 12.—SUMMARISED STATEMENT of EXPENDITURE chargeable to LOAN ACCOUNT in each of the Years ended 31st March, 1902, 1903 and 1904.

		AMOUNT	EXPENDED FROM 1	Loans.
BRANCHES OF EXPENDITURE.		1902.	1903.	1904.
		Yea	rs ended 31st March	1.
		£,,,	£ 142	£ Cr. 7
Immigration	,	140	759,752	828,704
Railways	1 .	333,941	68,578	47,227
Telegraph Extension		31,729 145,600	197,455	216,192
Public Buildings	•••	140,000	101,300	210,102
Nation Family	1	18,261	15,783	5,352
	•••	498,124	466,844	623,268
Estates (for Settlements) Cheviot Estate	ji .		9,037	8,866
Oast Mines Potate	•••	8,881	39,424	65,246
	•••	16,405	13,949	16,089
Departmental Public Works	***	403,690	282,039	361,842
Roads (a)			13,581	10,863
Lighthouses, Harbour Works, and Harbour Defences	···	12,159	24,213	16,278
Development of Goldfields	•••	15,325	37,003	38,724
Contingent Defence		146,876 570	471	666
Rates on Crown (native) Lands	•••		10,949	15,643
Tourist and Health Resorts	***	11,260		2,019
Land Improvement		1,677	2,348	221,405
Payments to Local Bodies		240,509	253,449	
Charges and Expenses of raising Loans	[5,620	88,180	87,249
Debentures redeemed and Advances repaid		600,000	425,100	615,000
TOTAL	3,	490,767	2,708,297	3,180,626

(a) Exclusive of the sums paid over to local bodies, and expended on roads to open up Crown Lands.

No. 13.—TOTAL AMOUNT of PUBLIC DEBT outstanding on the 31st March in each of the Years 1902, 1903, and 1904, with the RATES of INTEREST payable thereon.

	NATU	n e			RATE OF	AMOUNT OF	PUBLIC DEBT OUT 31ST MARCH.	estanding on
					Interest.	1902.	1903.	1904.
Funded Debt: Debentures and	l Stock ou	tetanding			Per cent. Nil	± -	£ 500,000	<u> </u>
,,	"	9	•••		21	ľ –	_	
ñ	"	,•	•••		3	8,032,957	9,512,997	10,191,473
"	"	٠,	•••		3 1	10,438,338	10,167,170	10,772,490
11	**	19	•••	•••	33	349,000	349,000	349,000
**	,,	"			4	33,427,852	34,504,352	35,599,652
"	399	"			4 1/2	52,900	52,900	52,900
22-	,,	"	•••		5	609,400	557,400	501,500
•,	**	**			6	56,000	55,200	55,200
"	,,	"	•••		Not stated	_	200,000	
	Total Fur	ded Debt	•••			52,966,447	55,899,019	57,522,215
Unfunded Debt: Treasury Bills	•••	•••	÷		Not stated	700,000	700,000	700,000
Amount of Sinkin	ng Fund f	or Reduction	of De	bt	_	1,128,816	2,313,239 (a)	2,457,887 (a)

⁽a) Inclusive of sinking fund of the Government Advances to Settlers Act, previously excluded.

No. 14.—RECEIPTS and EXPENDITURE of COUNTIES, BOROUGHS, and ROAD and TOWN DISTRICTS in each of the Years ended 31st March, 1902, 1903, and 1904.

		AMOUNT				Amount.	
REVENUE AND RECEIPTS.	1902.	1903.	1904.	Expenditure.	1902.	1903.	1904.
	Years e	nded 31st	March.		Years e	nded 31st	March.
COUNTIES (OUTSIDE ROAD DISTRICTS):	£	£	£	COUNTIES (OUTSIDE ROAD DISTRICTS):	£	£	£
Rates	248,845	269,966	313,358	Public Works	444,515	449,023	483,396
Rents, Tolls, Licences, &c	48,636	49,824	55,387	Charitable Aid, Hospitals, &c.	37,646	44,5.9	45,494
	297,481	319,790	368,745	Management	50,868	56,251	61,842
Receipts, not Revenue	209,895	190,130	209,920	Grants to Road, Town, or River Boards.	6,317	8,225	6,913
TOTAL	507,376	509,920	578,665	Other Expenditure	61,749	70,576	77,554
From Government (a)	110,346	99,995	106,775	Other Dapanticure	01,710	10,510	11,007
TOTAL	617,722	609,915	685,440	TOTAL	601,095	628,584	675,199
					~		
Boroughs:	370,676	381,898	434,914	Boroughs: Public Works	502,614	669,682	915,775
Rents, Tolls, Licences, &c	309,467	360,763	415,990	Charitable Aid, Hospitals, &c.	28,199	30,870	38,695
}	680,143	742,661	850,904	Management	64,084	67,247	74,685
Receipts, not Revenue	350,598	476,197	728,613	Other Expenditure	423,578	491,166	549,018
TOTAL	1,030,741	1,213,858	1,579,517				
From Government (a)	15,887	25,928	40,617				1
TOTAL	1,046,628	1.244,786	1,620,134	Тотаг	1,018,475	1,258,965	1,578,173
							~===
2 > 1 - 2 - 2 - 2 - 2 - 2 - 2 - 2 - 2 - 2 -					· '		

⁽a) Including Gold Fields Revenue and Duty collected by the Government and paid over to the Local Authorities. See Table No. 11.

No. 14.—RECEIPTS and EXPENDITURE of COUNTIES, BOROUGHS, and ROAD and TOWN DISTRICTS in each of the Years ended 31st March, 1902, 1903, and 1904—continued.

		Amount.				AMOUNT.	
REVENUE AND RECEIPTS.	1902.	1903.	1901.	Expenditure.	1902.	1903.	1904.
	Years e	nded 31st	March.		Years e	nded 31st	March.
·	£	Æ	£		£	£	£
ROAD AND TOWN DISTRICTS:				ROAD AND TOWN DISTRICTS:			
County Council Grant	8,579	8,835	6,679	Public Works	146,042	161,489	152,835
Rates	106,488	107,634	108,510	Charitable Aid, Hospitals &c.	10,164	10,366	14,239
Rents, Tolls, Licences, &c	20,105	19,460	19,527	Management	18,845	19,729	18,266
	135,172	135,929	134,716	Other Expenditure	31,757	32,777	34,491
Receipts, not Revenue	32,123	56,528	56,725				
TOTAL	167,295	192,457	191,441				,
From Government (a)	34,777	29,604	27,591		į		
Тотац	202,072	222,061	219,032	TOTAL	206,808	224,361	219,831

⁽a) Including Gold Fields Revenue and Duty collected by the Government and paid over to the Local Authorities. See Table No. 11.

No. 15.—RECEIPTS and EXPENDITURE of HARBOUR BOARDS in each of the Years ended 31st December, 1901, 1902, and 1903, and of RIVER, WATER SUPPLY, and DRAINAGE BOARDS in each of the Years ended 31st March, 1902, 1903, and 1904.

:								
-		1901.	1902.	1903.	•	1901.	1902.	1903.
	REVENUE AND RECEIPTS.		ears ende t Decemb		Expenditure,		ears ende t Decemb	
-	HARBOUR BOARDS:	£	£	£	HARBOUR BOARDS:	£	£	£
4	Wharfage Dues, &c	407,056	400,214	458,377	Expenditure out of Loan (a)	169,866	162,150	96,887
	Rates	41,371	46,203	48,513	Public Works and Maintenance	146,961	176,287	223,911
١	From Government	8,512	} -0.100	69,642	Pilot and Harbour Master's Departments.	33,830	41,130	38,728
1	Other Sources	50,097	52,106	09,042	Office Expenses	14,115	13,983	15,975
1		507,036	498,523	576,532	Other Expenditure	285,284	281,152	287,602
١	Receipts, not Revenue	133,356	221,424	94,472				
Ì	TOTAL	640,392	719,947	671,004 (b)	TOTAL	650,056	675,002	_663,103 (b)
		1902.	1903,	1904.		1902.	1903.	1904.
		Years e	nded 31st	March,		Years &	nded 31st	March.
	RIVER, WATER SUPPLY, AND DRAINAGE BOARDS: (c)	£	£	£	RIVER, WATER SUPPLY, AND DRAINAGE BOARDS: (c)	£	£	Æ
	From Government	520	265		Public Works	25,767	49,825	52,430
	Rates	33,091	41,014	44,855	Management	3,666	5,641	7,728
1	Other Sources	5,142	6,588	5,484	Other Expenditure	22,225	25,127	34,247
•		38,753	47,867	50,339			Ì	
-	Receipts, not Revenue	16,518	21,808	52,864				
	Тотаі,	55,271	69,675	103,203	Total	61,658	80,593	94,405

⁽a) For the most part upon Public Works.
(b) In a few cases the particulars are for the year ended 30th September, 1903, and 31st March, 1904.
(c) The figures for the Christohurch Drainage Board are for the calendar years 1901, 1902, and 1903. Particulars for the Hobson's Bay Watershed Sewerage Board are included for the first time with the figures for 1903-4 and are also for the calendar year 1903.

No. 16.—Amount of Debts incurred by various Local Bodies outstanding on 31st March, 1902, 1903, and 1904.

		_	_						LOANS OUT	rstanding on 31st	MAROH. (a)
		Lo	CAL B	ODIES.					1902.	1903.	1904.
Counties	•••								£ 6,714	£ 6,614	£ 6,214,
Boroughs	•••	•••	•••	•••	•••	•••	•••	•••	3,435,884	3,655,436	4,226,800
Town Boards	•••	•••		•••	•••	•••	•••	•••	805	500	1,300
Road Boards	•••	•••	•••	•••	•••	•••		•••	6,728	17,915	27,750
Drainage Boards: Christchurch (b) Other		•••	•••	•••	•••	•••	•••		200,900 50	218,000 2,580	218,600 49,925
Water Supply Board	•••		•••	•••	•••				22,213	21,200	21,200
River Boards		•••	•••	•••	•••	•••	•••		43,670	38,470	38,270
Harbour Boards	•••	•••	•••	•••	•••	•••	•••		(b) 4,123,631	(b) 4,256,481	(b) 4,308,851

NOTE—The total value of rateable property given in previous issues of this volume was approximate only, and complete details for counties, boroughs, &c., cannot be given.

(a) Exclusive of loans repayable to the General Government, amounting to £1,046,645 in 1901-2, £1,266,002 in 1902-3, and £1,401,752 in 1903-4.

(b) Loans outstanding on 31st December, 1901, 1902, and 1903 respectively.

No. 17.—NUMBER and TONNAGE of BRITISH and FOREIGN VESSELS, engaged in the FOREIGN TRADE, ENTERED and CLEARED in each of the Years 1901, 1902, and 1903.

						ENT	ERED.					CLE	ARED.		
	YEARS, BRITISH		ısıı.	Foreign.		Total.		Bur	rish.	Fon	eign.	To	TAL		
				Vessels.	Tons.	Vessels.	Tons.	Vessels.	Tons.	Vessels.	Tons.	Vessels.	Tons.	Vessels.	Tons.
1	901			616	910,417	72	152,857	688	1,063,274	618	921,173	73	154,733	691	1,075,906
1	902	•••		567	925,670	71	163,509	638	1,089,179	538	885,530	73	163,240	611	1,048,770
L¹	903	•••	•••	548	934,160	69	167,904	617	1,102,064	542	947,459	66	165,706	608	1,113,165

No. 18.—Number and Tonnage of Sailing and Steam Vessels, engaged in the Foreign Trade, of Each Nation Entered and Cleared during the Year 1903.

,			ENTI	ERED.				CLEARED.							
Nationality of Vessels.	SAIL	SAILING. Vessels. Tons.	STEAM.		То	TAL.	SAIL	ING.	STE	AM.	To	TAL.			
,	Vessels.	Tons.	Vessels.	Tons	Yessels.	Tons.	Vessels.	Tons.	Vessels.	Tons,	Vessels.	Tons.			
British: United Kingdom Colonial Swedish Norwegian Danith German Dutch French Italian Samoan American Toyal	28 157 1 14 2 6 1 1 1 1 3	30,875 56,151 800 8,971 1,282 5,284 1,911 1,248 755 42 4,406 111,725	246 - 2 - 1 - 1 36	390 3,278	403 1 16 2 7 1 1 1 1 1 39	455,741 478,419 800 9,361 1,282 8,662 1,911 1,248 765 42 143,943	156 2 11 2 5 1 - 1 1	34,046 56,533 1,821 7,288 1,282 4,263 1,911 755 42 5,140	245 - 2 - 1 - 1 - 36	128,076 128,804 390 3,278 	141 401 13 2 6 6 1 1 1 1 40	462,122 485,337 1,821 7,679 1,282 7,641 1,911 755 42 144,676			

No. 19.—Number and Tonnage of British and Foreign Vessels, engaged in the Foreign Trade, Entered and Cleared from and to each Country, with Cargoes and in Ballast, during the Year 1903.

		WITH C	Cargoes.			In Ba	LLAST.		With (Cargoes .	AND IN B	ALLAST,
COUNTRIES FROM AND TO WHICH ENTERED AND CLEARED.	Brit	risH.	For	eign.	Brit	usu.	Fori	EIGN.	Brr	risi.	For	EIGN.
t t	Vessels.	Tons.	Vessels.	Tons.	Vessels.	Tons.	Vessels.	Tons.	Vessels.	Tons.	Vessels.	Tons.
						ENTI	ered.					
United Kingdom	76	286,366	8	8,719	5	1,514			SI	287,880	8	8,719
British Possessions: Cape Colony Natal India Hong Kong Western Australia South Australia Victoria New South Wales Queensland Tasmania Fiji Norfolk Island Malden Island	 4 1 1 13 61 261 - 16 31 2	12,180 3,683 2,036 7,351 120,322 302,203 — 3,934 39,020 608 —		778 74,821 —	2 - 4 1 - 5 28 1 1 -	1,831 11,700 3,628 3,535 69,108 3,114 299	3 2 - 1 - 1 - 1	1,825 1,293 — 519 — 755 493	2 4 5 2 13 66 289 1 17 31	1,834 12,180 15,383 5,664 7,351 123,857 371,311 3,114 4,233 39,020 608	3 2 - 1 26 - 1 - 1	1,825 1,293 ————————————————————————————————————
Foreign Countries: Dutch East Indies Madagascar Japan Pacific Islands (Native) United States Brazil	$-rac{1}{2}$ 15 15	1,853 4,496 16,058 36,690	1 22	 42 76,650 528	1 - 1	2,591 = 37 =	- 1 - 1 - 1	- 673 - - -	$-rac{2}{2}$ 16 15	4,144 4,496 16,095 36,690	1 - 1 22 1	673
TOTALS OF BRITISH } AND OF FOREIGN }	499	836,800	60	162,316	49 97,360 9 5,58				518	934,160	69	167,904
TOTAL Vessels Tons		999	559 ,116		58 102,918				617 1,102,064			
						CLEA	RED.					
United Kingdom	90	331,525	, б	4,239	_	_	-	_	90	334,525	6	4,239
British Possessions: Cape Colony Natal Natal India Hong Kong Western Australia South Australia Victoria New South Wales Queensland Tasmania Fiji Norfolk Island Malden Island	7 8 1 12 1 9 87 231 2 23 23 23	20,993 26,264 3,684 31,979 569 3,078 140,112 263,370 3,278 2,286 29,898	22 2 2 2 2 2 2 2 2 2 2 2 2 2 2 2 2 2 2 2	1,619 1,821 — — — 72,970 — —	35 - 6 1	50,929 2,778 1,572		1,040 5,023 ————————————————————————————————————	7 8 1 12 1 9 87 266 2 10 24 2	20,993 26,264 3,654 31,979 569 3,078 140,112 320,299 3,273 5,064 31,470 608		1,619 1,821
Foreign Countries: Dutch East Indies New Britain Caledonia Hebrides Pacific I slands (Native) United States Chili Argentine Re- public	- - 1 14 1 1	376 52 15,679 678 1,725	2 2 22 -		1 - 1 - 1 2	2,057 — 545 — 1,591 2,838	- - - 1		1 1 1 15 1 2 2	2,057 376 52 16,224 678 3,316 2,838	23 1	609 — 820 74,079 1,911
TOTALS OF BRITISH AND OF FOREIGN	493	885,149	58	155,629	47 62,310 8 10,07				77 542 947,459 66 165,706			
$ ext{Total} egin{cases} ext{Vessels} \ ext{Tons} \end{cases}$		1,040,	553 ,778		55 72,387				608 1,113,165			

No. 20.—Number and Tonnage of Vessels engaged in the Foreign Trade Entered and Cleared at each Port, with Cargoes and in Ballast, during the Year 1903.

				ENTI	ERED.		·-· <u>.</u> · · · · ·			CLEA	RED.		
Ports,		WITH C	ARGOES.	In Ba	LLAST.	То	TAL.	WITH C	ARGOE:	In Ba	LLAST.	To	TAI.
		Vessels.	Tons.	Vessels.	Tons.	Vessels.	Tons.	Vessels.	Tons.	Vessels.	Tons.	Vessels.	Tons.
Auckland		227	453,938	14	17,465	241	471,403	196	321,800	5	9,137	201	333,937
Bluff Harbour	•••	63	123,419	2	8,264	65	131,683	62	140,412	2	2,429	64	142,841
Dunedin	•••	33	64,058	3	5,217	36	69,275	8	16,403	19	26,863	27	43,266
Greymouth	•••	12	2,707	_	_	12	2,707	4	1,008	3	843	7	1,851
Kaipara	•••	14	5,265	13	8,528	27	13,793	99	41,365	_	_	99	41,365
Lyttelton		51 ₁	45,748	_	'	51	45,748	22	67,018	6	3,606	28	70,654
Napier		10	3,775	3	10,762	13	14,537	9	9,336	_	_	9	9,336
Nelson		4	2,517	1	185	5	2,702	_	_	1	94	1	94
Oamaru		1	287	_	-	1	287	1	1,130	1	1,700	2	2,830
Picton	1	2	2,672	_		2	2,672	1	3,684	-		1	3,684
Poverty Bay	[9	2,576		_ ,	9	2,576	1	4,025	_		1	4,025
Timaru		4	1,230	6	22,244	10	23,474	12	19,197	4	7,074	16	26,271
Wellington		119	287,768	6	5,957	125	293,725	128	400,751	14	20,641	142	421,392
Westport		3	1,426	10	24,326	13	25,752	10	11,619	-		10	11,619
Other Ports		7	1,730	_	- ,	7	1,720	-	-	_		<u> </u>	_
Тотац	•••	559	999,116	58	102,948	617	1,102,064	553	1,010,778	55	72,387	608	1,113,162

No. 21.—Number and Tonnage of Sailing and Steam Vessels engaged in the Coasting Trade Entered and Cleared in each of the Years 1901, 1902, and 1903.

			ENTI	ERED.			CLEARED.						
Years.	SAIL	ING.	Srı	:AM.	То	TAL.	Sau	.ING.	ST	EAM.	То	TAL.	
	Vessels,	Tons.	Vessels.	Tons.	Vessels.	Tons.	Vessels.	Tons.	Vessels.	Tons.	Vessels.	Tons.	
1901	4,441	274,455	17,039	7,569,358	21,480	7,843,813	4,406	276,131	17,016	7,523,716	21,422	7,799,897	
1902	4,797	306,965	17,007	7,942,658	21,804	8,249,623	4,758	304,523	17,011	8,005,112	21,769	8,309,633	
1903	4,984	330,894	18,453	8,885,827	23,437	9,216,221	4,786	318,145	18,362	8,948,835	23,14\$	9,266,980	
	<u> </u>									!			

No. 22.—Number and Tonnage of Sailing and Steam Vessels engaged in the Coasting Trade Entered and Cleared at each Port in the Year 1903.

			ENT	ERED.					CLE	ARED.		
Ports.	SAIL	ING.	ST	EAM.	То	TAL.	Sati	ING.	ST	CAM.	То	TAI.
	Vessels.	Tons.	Vessels.	Tons.	Vessels.	Tons.	Vessels,	Tons.	Vessels.	Tons.	Vessels.	Tons.
Auckland Coromandel Dunedin Greymouth Invertagill Kaipara Lyttelton Mongonui Nelson Nelson New Plymouth Onchunga Picton Picton Poverty Bay Russell Tauranga Thames Timaru Waitara Waitara Waitara Waitara Waltington Weltington Whangarea Whangarea Other Ports	2,358 736 42 89 149 220 11 311 80 82 7 10 89 89 81 88 21 89 22 85 37 22 87 41	99,033 2,141 15,442 5,780 5,451 29,175 38,461 1,385 6,299 561 1,269 985 311 6,390 1,872 2,208 25,168 3,667 788 186 1,914 19,14	58 626 1,396 169 193 615 615 369 121 432 250 250 207 502 2,723 452 452 1141 452	622,523 35,191 590,137 209,735 291,755 8,989 1,583,752 17,693 1,583,752 201,613 201,613 201,613 201,613 201,613 201,613 201,613 201,613 201,613 201,613	74 637 1,707 195 444 625 458 159 456 1,185 298 210 522 2,820 1,163 1,307 163 336	721,556 37,332 606,079 215,515 297,206 4,622,213 19,078 616,112 301,148 202,176 159,721 141,956 336,700 525,424 33,292 46,188 138,096 18,143 47,941 160,662 1,862,122	2,205 72 43 42 92 95 217 16 13 308 8 8 8 7 95 37 24 422 17 9 9 4 23 10 8 8 4 21 4 4 21 4 4 4 4 4 4 4 4 4 4 4 4 4	90,928 1,993 22,730 6,151 6,153 38,336 1,385 22,218 7,712 561 426 935 374 9,187 1,824 2,208 23,936 2,104 738 265 2,208 2,208 2,698 47,370 8,298	58 628 1,394 469 192 436 615 367 121 432 207 503 2,667 1,117 419 156 295	751,748 35,365 209,150 276,561 575,769 17,693 17,693 201,612 201,612 201,612 31,992 31,992 31,992 31,992 31,703 31,703 17,701 159,119 1,701,551 1,	6,161 372 529 573 407 112 1,538 74 641 1,702 477 194 413 621 462 1,181 251 215 2,772 1,168 1,361 1,363	812,676 37,358 701,290 215,601 283,102 12,301 1,613,615 19,078 655,217 302,338 202,338 202,736 157,178 111,860 375,366 522,235 38,214 46,188 16,897 355,827 18,413 17,266 161,323 1,729,639 19,4801 122,598 39,855 30,817
TOTAL	4,981	330,894	18,453	2,958 8,885,327	23,437	2,958 9,216,221	4,786	318,145	18,362	2,958 8,918,835		2,958 9,266,980

No 23.—Number and Net Tonnage of Salling and Steam Vessels added to and deducted from the Register in each of the Years 1902 and 1903, and of those remaining on the Register on the 31st December of each of those Years.

			'Ab	DED TO TI	ie Registe	R.		ED PROM		UNG ON		
	•		New V	'essels.	Tol	al.	THE RE	GISTER.	os 31st D			
			Vessels.	Tons.	Vessels.	Tons.	Vessels.	Tons.	Vessels.	Tons.		
	remand (France ph.) And					19	002.		· -			
Sailing Vessels	•••		10	608	31	2,617	12	2,919	325	12,806		
Steamers	•••	•,•	4	2,832	9	3,107	2	298	221	62,027		
TOTAL	•••		14	3,440	43	5,721	14	3,217	5.19	104,833		
			1903.									
Sailing Vessels	•••	•••	12	551	22	3,487	! 12	2,396	335	43,897		
Steamers			14	2,161	21	4,625	10	3,930	235	62,722		
TOTAL	•••		26	2,712	43	8,112	22	6 326	570	104,619		

Note.—The number and tonnage of Vessels Ruilt in each year cannot be stated.

No. 24.—TOTAL VALUE of the IMPORTS and EXPORTS of MERCHANDISE and of BULLION and SPECIE in each of the Years 1901, 1902, and 1903.

							Imports.	· · · · · · · · · · · · · · · · · · ·	,	Exports.	
		ĮΥE	ARS.			Merchandise.	Bullion and Specie.	TOTAL.	Merchandise.	Bullion and Specie.	Тотаь.
						£	£	£	£	£	£
1901	•••	•••	•••	•••	•••	11,356,557	461,358	11,817,915	11,050,802	1.830,622	12,881,424
1902	•••		•••	•••		10,958,969	367,754	11,326,723	11,612,058	2,032,919	13,644,977
1903	•••	•••	•••		•••	12,080,223	708,452	12,788,675	12,842,359	2,168,019	15,010,378

No. 25.—VALUE of the IMPORTS and EXPORTS (including BULLION and SPECIE) at the several Ports in each of the Years 1902 and 1903.

		Por				Імро	ORTS.	Ехр	ORTS.
		f.OF	rrs.			1902.	1903.	1902.	1903.
Auckland			•••	•••		 £ 3,087,460	£ 3,167,185	£ 2,091,016	£ 2,501,605
New Plymout	h	•••		•••	•••	 81,488	99,762	413,911	398,737
Waitara		•••	•••	•••	•••	 	_	88,247	88,173
Wellington		•••	•••	•••	•••	 3,124,771	3,966,891	2,567,268	2,737,762
Napier	•••	•••	•••	•••	•••	 211,297	234,994	838,910	892,238
Nelson		•	•••		•••	 122,555	146,279	70,080	105,014
Lyttelton and	Chris	stchurc	h	•••		 1,745,273	2,025,427	2,382,429	2,670,513
Dunedin		•••	•••	•••	•••	 1,956,235	2,049,194	1,618,294	1,441,085
Invercargill a	nd Bl	uff Ha	rbour	•••		 341,798	292,083	938,599	814,654
Hokitika	•••	•••	•••	•••		 13,105	14,337	42,561	54,275
Greymouth	•••	•••	•••	•••	•••	 69,514	88,912	411,115	417,802
Oamaru	•••			•••	•••	 .51,428	51,801	151,252	292,648
Kaipara	•••	•••	•••	•••	•••	 4,568	4,520	131,789	153,593
Poverty Bay	•••		•••	•••		 39,902	67,304	397,039	541,077
Wanganui	•••	•••	•••	•••	•••	 - 134,158	166,869	307,345	416,983
Wairau and P	icton		•••	,	•••	 16,340	23,715	143,094	219,129
Westport	•••	•••	•••	•••		 .35,218	43,178	97.206	93,202
Timaru	•••	•••	•••			 148,033	169,117	685,759	886,985
Patea	•••	•••	•••			 17,227	20,495	249,750	264,059
Tauranga			•••	•••		 2,441	4,776		
Parcels Post			•••		•••	123,912	151,236	16,313	20,844
	T	OTAL	•••			 11,326,723	12,788,675	13,644,977	15,010,378

No. 26.—Total Value of Imports and Exports (including Bullion and Specie) from and to Each Country, distinguishing the Exports of Domestic and other Produce, during the Year 1903.

	,					Exports.	
COUNTRIES.	,			IMPORTS. (a)	Produce of New Zealand.	Produce of other Countries.	Total.
United Kingdom				£ 7,512,668	£ 11,321,262	£ 23,813	£ 11,315,075
British Possessions:				22			
Gibraltar Malta	•••	•••		65 15	_		· <u> </u>
Cape Colony Natal	•••	•••		195 44	118,446 336,064	170 257	118,616 336,321
Other South African Colon	ies	• • • • • • • • • • • • • • • • • • • •		60	165	85	250
India Ceylon	•••	•••		256,111 138,959	3,608 819	_606	4,214 819
Straits Settlements	•••			26,954	542	121	663
Hong Kong Borneo	•••	•••	•••	19,568 110	53,183	4,394	57,577 —
Western Australia	•••	•••	•••	33,176	99,927	832	100,759
South Australia Victoria	•••	•••	•••	39,627 816,003	28,854 1,043,133	385 25,618	29,239 $1,068,751$
New South Wales	•••	•••	•••	1,229,127	938,555	35,905	974,460
Tasmania	•••	•••		2,222 34,811	36,720 19,632	569 3,866	37,289 23,498
Fiji Malden Island	•••	•••		461,988 3,965	48,900 30	12,817	61,717 58
Norfolk "		•••		78	724	723	1,447
Ocean "				3,625	78 134	1,385	78 1,519
Lord Howe				19		-	
Dominion of Canada Newfoundland		•••		68,329 423	2,416	_ 5	2,421 —
Falkland Islands		•••			1,909	3	1,912
TOTAL BRITISH I	ossessi	ons		3,135,474	2,733,839	87,769	2,821,608
TOTAL BRITISH I	EMPIRE	•••	•••	10,648,142	14,055,101	111,582	14,166,683
Foreign Countries:							
Russia Sweden	•••	•••	•••	17,156	11 402		11 402
Norway				603	12		12
Denmark Germany	•••	•••	•••	2,133 274,297	6,098 17,252	332	6,098 17,584
New Britain	•••	•••	•••	_	649	-	649
Dutch East Indies	•••	•••	•••	16,760 13,867	1,565	51	1,565 51
Belgium France	•••	•••	•••	133,140 42,765	970 13,435	_ 15	985 13,435
Society Islands	•••	•••		5,803	16,399	6,578	22,977
New Caledonia , Hebrides	•••	•••	• •	4 25	1,812 680	480 809	2,292 1,489
Portugal	•••	•••	•••	1,069	1 –	-	
Portuguese East Africa Spain	•••	•••		1,822	1,578	=	1,578
Canary Islands	•••	• •	•••	3	-	-	- ,.
Italy Switzerland	•••			20,501 2,432	11 313		11 313
Austria-Hungary	•••	•••	•••	1,798	66 3	_	66 3
Turkey	•••	•••	•••	21,839 263	"	=	- 3
Asia Minor Egypt	•••	•••	•••	22,787 715	=	=	
Tripoli	•••			7	=	-	
Borneo China	•••	•••	•••	5,667 5,003		- ₁	330
Japan	•••	•••	•••	86,192	1,732	338	2,070
Philippine Islands Pacific Islands :	•••,	•••	•••	10,828	288	-	288
Friendly Islands	•••	•••	•••	6,978	25,293	9,979	35,272
Navigator ,, Solomon ,,	•••	•••	•••	837 9	22,233 358	7,519 974	29,752 1,332
Other Pacific Islands (Native)	•••	•••	2,131	919	632	1,551
United States Foreign West Indies	•••	•••		1,441,358 1,734	666,851	2,798	669,619
South America:				-,	1		1.000
Uruguay Argentine Republic	•••	•••	•••	₅	1,879 921	30,020	1,890 30,941
Other parts of South A		•••	•••	_	1,032	7	1,039
Antarctic Regions		•••	•••		<u> </u>	60	60
TOTAL FOREIGN	Countr	IES	•••	2,140,533	783,091	60,604	843,695
TOTAL	•••	•••	•••	12,788,675	14,838,192	172,186	15,010,378

⁽a) Under the provisions of the Preferential and Reciprocal Trade Act of 1903, which came into force on November 16th, 1903, preferential treatment is accorded certain goods imported into the Colony when the produce or manufacture of some part of the British Dominions. For details, see Table No. 29, pp. 331-2. The total value of the imports subject to preferential treatment from the above date to the end of 1903 amounted to £1,752.

No. 27.—QUANTITIES and VALUE of PRINCIPAL ARTICLES (including BULLION and SPECIE) IMPORTED from VARIOUS COUNTRIES during the Year 1903.

ARTICLES, AND COUNTRIES WHENCE IMPORTED.	Quantities.	Value.	ARTICLES, AND COUNTRIES WHENCE	Quantities.	Value.
			IMPORTED.	Quantition.	varue.
Acids and Alkalies: United Kingdom Victoria New South Wales Germany Belgium France Other Foreign Countries.	-	£ 26,209 3,201 2,436 3,927 988 758 902	Bark for Tanning: United Kingdom South Australia Victoria Tasmania Other British Possessions Foreign Countries	Tons. 125 646 2,365 1,053 132 9	£ 1,539 6,926 24,091 10,005 1,327 67
Total		38,421	Total	4,330	43,955
Apparel and Slops: United Kingdom Victoria New South Wales Other British Possessions Germany Belgium		517,282 16,837 14,731 924 5,362 11,357	Beer: United Kingdom British Possessions Foreign Countries Total	Gallons, 195,643 4,254 3,869.	36,998 894 728 38,620
Japan United States Other Foreign Countries Total	=	1,817 14,306 881 582,997	Belting of all kinds: United Kingdom New South Wales Other British Possessions Foreign Countries	=	24,122 1,452 862 883
Arms and Ammunition			Total	_	27,319
(see also "Dynamite and Blasting Powder"): Cartridges: United Kingdom Australian Commonwealth Germany United States Total	No. 5,378,960 18,500 25,000 11,914,640 17,337,100	19,353 52 50 12,256 31,711	Bioycles and Tricycles, including Materials (see under "Carriages, &c.," for Motor Cycles): United Kingdom Victoria New South Wales Dominion of Canada		93,954 24,308 6,256 4,200 32
Cartridge Cases: United Kingdom United States Total	No. 190,700 10,140 200,840	290 23 313	Other British Possessions Germany United States Other Foreign Countries Total		3,947 28,284 588 161,569
Firearms: United Kingdom British Possessions Germany Belgium United States Total	No. 4,221 170 884 1,529 4,725	11,226 386 1,034 1,656 4,925	Books, &c., Printed: United Kingdom Victoria New South Wales Other British Possessions United States Other Foreign Countries Total		122,028 22,049 18,194 486 8,513 402
Bags and Sacks: Corn Sacks: United Kingdom India Victoria New South Wales Other British Possessions Total	Dozens. 441 422,619 13,448 18,539 904	108 94,755 3,243 3,664 152	Boots and Shoes: United Kingdom Hong Kong Victoria New South Wales Dominion of Canada Germany United States Other Foreign Countries	Doz. Prs. 79,181 93 1,403 1,877 3,231 1,699 28,534 268	118,209 57 4,269 5,771 6,381 2,704 107,713 532 245,639
All other kinds (see also "Woolpacks, &c."): United Kingdom India Other British Possessions Germany	Dozens. 10,045 26,453	1,332 4,825 943 18	Candles: United Kingdom India Other British Possessions Germany United States	Lbs. 2,014,713 162,780 110,066 813 753,681	37,016 2,982 1,976 32 14,482
1	·				56,488

No. 27.—QUANTITIES and VALUE of PRINCIPAL ARTICLES (including Bullion and Specie) Imported from various Countries during the Year 1903—continued.

ARTICLES, AND COUNTRIES WHENCE IMPORTED.	Quantities.	Value.	ARTICLES, AND COUNTRIES WHENCE IMPORTED.	Quantities.	Value.
Canvas : United Kingdom British Possessions Germany United States	=	£ 33,697 1,598 5 9,639	Coal: United Kingdom New South Wales Total	Tons. 20 163,903 163,923	£ 15 158,128 158,143
Total		44,939	25	delicano - No	
Carpeting and Drugget- ing: United Kingdom British Possessions		42,911 939	Coke: United Kingdom New South Wales Total	Tons. 187 1,481 1,668	816 3,421 4,237
Foreign Countries Total		951	Total	1,000	
Carriages and Carts: Automobiles, Motor Cars, and Motor Cycles: United Kingdom New South Wales	No. 38	5.627	Cocoa Beans: United Kingdom British Possessions Foreign Countries Total	Lhs. 103,434 69,115 18,496	3,259 2,525 597 6,381
New South Wales United States Other Foreign Countries	14 81 20	2,199 7,443 1,329			T
Total Materials for Automobiles, So.:	153	16,598	Cocoa and Chocolate: United Kingdom British Possessions Holland Other Foreign Countries	<i>Lhs.</i> 375,996 19,211 67,950 20,099	36,455 1,759 9,791 - 1,375
United Kingdom British Possessions Foreign Countries	-	467 48 644	Total	483,256	49,380
Total		1,159	Coffee, Raw and		
Steam Motor Lorries: United Kingdom	No. 4	2,113	Roasted: United Kingdom Australian Commonwealth Other British Possessions Foreign Countries	Lbs. 36,009 145,516 36,727 24,012	1,535 4,945 1,478 681
All other Carriages and Carts (including			Total	242,264	8,639
Materials): United Kingdom New South Wales Other British Possessions United States Other Foreign Countries	=======================================	28,731 9,325 1,944 26,467 291	Confectionery (including Fancy Chocolate): United Kingdom British Possessions United States Other Foreign Countries		34,601 537 3,216 338
Total		66,758	Total		38,692
Cement: United Kingdom New South Wales United States Total	Barrels. 167,099 1,659 7	74,064 1,076 8 75,148	Copper, Pig, Bar, Sheet, and Tube: United Kingdom Australian Commonwealth Foreign Countries	Cects. 4,804 2,018 54	19,407 6,832 275
China, Porcelain, and			Total	6,876	26,514
Parianware (see also "Earthenware"): United Kingdom British Possessions Germany Other Foreign Countries		22,498 485 4,685 777	Cordage and Twine: (a) United Kingdom New South Wales Other British Possessions Germany United States	=	25,867 2,133 1,122 3,220 1,818
Total	_	28,445	Total	-	34,160
Clocks: United Kingdom British Possessions Germany United States	No. 6,243 669 6,677 34,399	3,862 396 1,354 9,276	Cotton, Raw: India South Sea Islands	Lbs. 3,454 685	43 9
Total	47,988	14,888	Total	4,139	52

⁽a) Exclusive of Iron and Steel Cordage, but inclusive of Hawsers.

No. 27.—QUANTITIES and VALUE of PRINCIPAL ARTICLES (including Bullion and Specie; Imported from various Countries during the Year 1903—continued.

ARTICLES, AND COUNTRIES WHENCE IMPORTED.	Quantities.	Value.	ARTICLES, AND COUNTRIES WHENCE IMPORTED.	Quantities.	Value.
Cotton Piece Goods: Calica, White and Grey: United Kingdom Australian Commonwealth Dominion of Canada Germany United States	= =	£ 183,296 4,153 63 123 1,743	Drugs, &c.—cont. Medicines, Patent and Proprietary: United Kingdom Victoria New South Wales Other British Possessions United States	·	£ 16,794 4,154 10,802 111 17,225
Total	_	189,378	Other Foreign Countries Total		49,182
Shirtings: United Kingdom Brivish Possessions Foreign Countries Total		43,608 717 168 44,493	Other: United Kingdom Victoria New South Wales Other British Possessions Germany United States Other Foreign Countries		91,419 12,066 26,904 949 4,785 12,782 2,536
Other Cotton Piece Goods : United Kingdom		283,561	Total		151,441
Victoria New South Wales Dominion of Canada Other British Possessions Germany	111111	4,618 7,908 12,175 18 3,020	Sheep Dip: United Kingdom Australian Commonwealth United States		28,096 548 20
United States Other Foreign Countries Total		8,313 3,080 322,693	Total Dynamite and Blasting		28,664
Total Cotton Piece Goods		·	Powder (including Lithofracteur and Cor- dite): United Kingdom	_	46,649
Total Cotton Fiece Goods		556,564	United Kingdom British Possessions Total		47,114
Cutlery: United Kingdom Australian Commonwealth Foreign Countries Total	_ _ 	24,671 1,370 1,119 27,160	Earthenware: United Kingdom British Possessions Germany Other Foreign Countries		55,097 1,984 2,864 1,363
Drapery (including Tailors' Trimmings, Lace, and			Total		61,308
Ribbons): United Kingdom Victoria New South Wales Other British Possessions Germany United States Other Foreign Countries	= = = = = = = = = = = = = = = = = = = =	484,182 7,077 9,642 228 5,449 2,754 2,385	Fancy Goods: United Kingdom Victoria New South Wales Other British Possessions Germany Japan United States Other Foreign Countries		114,939 3,050 8,056 862 25,833 5,555 18,252 1,180
Total		511,717	Total		177,227
Drugs, Chemicals, and Druggists' Wares: Cream of Tartar: United Kingdom Victoria New South Wales France Other Foreign Countries	Lbs. 155,408 82,664 65,745 535,836	5,963 3,362 2,581 20,403 1,499	Fish, Potted and Preserved: United Kingdom Dominion of Canada Other British Possessions United States Other Foreign Countries Total	61,155 748,270	23,210 5,013 1,858 17,635 942 48,658
Total	878,517	33,808			-
Cyanide of Potassium: United Kingdom		47,901 40 10	Flour: United Kingdom New South Wales Dominion of Canada Other British Possessions United States	8,635 9,421 1,661	17 4,258 4,785 967 6,677
Total	9,961	47,951	Total	34,201	16,704

No. 27.—QUANTITIES and VALUE of PRINCIPAL ARTICLES (including Bullion and Specie) Imported from various Countries during the Year 1903—continued.

ARTICLES, AND COUNTRIES WHENCE IMPORTED.	Quantities.	Value.	Articles, and Countries whence Imported.	Quantities,	Value.
Fruit: Dried: Currants and Raisins: United Kingdom Victoria New South Wales	Lbs. 311,087 558,684 368,984	£ 3,406 7,413 3,743	Grain, Rice: United Kingdom India Ceylon Singapore Hong Kong	Civits. 16 6,087 120 6,950 -6,673	£ 17 3,234 100 3,365 5,658
Other British Possessions Greece Asia Minor United States Other Foreign Countries	66,545 2,573,034 1,495,726 732,305 271,784	793 20,753 17,827 13,822 3,080	Victoria New South Wales Japan Other Foreign Countries	10,616 7,996 31,544 130	6,973 5,780 23,025 107
Total	6,378,149	70,837	Total	70,132	48,259
Other: United Kingdom British Possessions Asia Minor United States Other Foreign Countries Total	Lbs. 497,322 146,660 310,109 732,585 90,229 1,776,905	5,032 1,825 4,459 10,870 1,489 23,175	Haberdashery: (b) United Kingdom South Australia Victoria New South Wales United States Other Foreign Countries	·	105,581 6 2,652 4,055 3,931 1,824
Fresh: (a) United Kingdom Victoria New South Wales Tasmania Fiji Other British Possessions Italy South Sea Islands United States		58 11,942 36,062 3,497 48,147 58 1,404 10,821 4,098	Hardware, Hollow-ware, and Ironmongery: (c) United Kingdom Victoria New South Wales Other British Possessions Germany United States Other Foreign Countries		228,739 5,153 7,325 79 10,882 56,569 2,157
Total	_	116,087	Total		305,904
Furniture, Cabinetware, and Upholstery: United Kingdom		21,382 2,584 2,272 641 6,429 14,225 2,094	Hats and Caps: United Kingdom British Possessions Foreign Countries Total		73,605 2,461 1,787 77,853
Total	_	49,627	Hatters' Materials: United Kingdom British Possessions Foreign Countries	=	28,109 1,414 938
Bottles, Empty: United Kingdom New South Wales Other British Possessions	; =	14,950 13,138	Total	_	25,461
Germany United States Other Foreign Countries		2,768 6,551 4,206 1,769	Hosiery: United Kingdom British Possessions Germany	-	120,486 1,965 2,450
	 	43,382	Other Foreign Countries Total		125,618
Window Glass: United Kingdom Australian Commonwealth Belgium Other Foreign Countries	Sup. Ft. 2,194,387 6,335 1,233,700 43,700	19,324 134 8,084 340	Iron and Steel : Pig : United Kingdom Australian Commonwealth	Tons. 7,645 381	32,881 1,854
Total	3,478,122	27,882	Total	8,026	34,735
Other Glass and Glassware: United Kingdom Victoria New South Wales Other British Possessions Germany Belgium		40,477 3,709 2,021 8,515 7,216 11,461	Bar, Bolt, and Rod: United Kingdom South Australia Victoria Now South Wales Germany Belgium	Tons. 12,104 5 132 137 102 964	107,485 53 1,458 1,985 727 6,475
United States Other Foreign Countries		393	United States	96	1,489

(a) Exclusive of Lemon and Orange Peel in brine, Fruits preserved in sulphurous acid, and pulp.
(b) Inclusive of buttons, sewing cottons, &c.
(c) See also "Nails, &c.," "Tinware," and "Tools and Implements."

1405—1

No. 27.—QUANTITIES and VALUE of PRINCIPAL ARTICLES (including BULLION and SPECIE) IMPORTED from VARIOUS COUNTRIES during the Year 1903—continued.

~~····································				 	
ÅRTIGLES, AND COUNTRIES WHENDE IMPORTED.	Quantities.	Value.	ARTICLES, AND COUNTRIES WHENCE IMPORTED.	Quantities.	Value.
Iron and Steel—cont. Bolts and Nuts: United Kingdom British Possessions United States Other Foreign Countries	Cwts. 16,557 344 1,392 101	18,417 449 1,933 195	Iron and Steel—cont. Railway Plant: Locomotives: United Kingdom New South Wales United States	No. 1 1 1	£ 611 375 850
Total	(a) 19,394	20,994	Total	3	1,836
Hoop (not Galvanized): United Kingdom Australian Commonwealth Foreign Countries Total	Tons. 1,745 22 147	17,697 233 1,358	Rails: United Kingdom Australian Commonwealth Belgium United States	Tons. 11,537 91 3,992 190	73,184 581 23,387 4,200
			Total	15,810	101,352
Pipes and Filtings: United Kingdom Victoria	= = = = =	101,883 2,094 5,208 148 16 3,683 4,402	Other Railway Plant: United Kingdom Now South Wales Other British Possessions Belgium United States		137,790 2,477 535 223 9,543
Total		117,434	Total	_	150,568
Plate and Sheet (not Galvanized): United Kingdom Australian Commonwealth Belgium Other Foreign Countries Total	Tons. 5,661 264 631 118	51,547 2,750 4,399 1,276 59,972	Jewellery: United Kingdom British Possessions Foreign Countries Total		24,277 789 687 25,753
Fencing Wire (including Barbed Wire): United Kingdom Australian Commonwealth Germany Belgium United States Total	Tons. 4,773 8 207 249 3,989	52,967 100 1,848 2,448 39,781	Kapok (Cotton Down): India Victoria Now South Wales Other British Possessions Java Other Foreign Countries Total	Cuets. 2,310 1,929 2,422 163 990 105 7,919	5,854 6,061 7,414 357 2,841 303
Wire Netting: United Kingdom Victoria New South Wales Foreign Countries		25,855 36 5,306 325 31,522	Lamp, Lanterns, and Lampwick: United Kingdom British Possessions Germany United States Other Foreign Countries		11,681 1,676 3,454 9,612 40
Cordage: United Kingdom Victori^ New South Wales Foreign Countries	Cwts. 9,372 368 1,695 246	£ 19,967 731 5,004 337	Total Lead, in pigs, bars,		26,463
Total	11,681	25,939	pipes, and sheet: United Kingdom New South Wales Other Australian States	=	2,204 23,504
Galranized: Corrugated Sheet: United Kingdom Victoria	Cwts. 253,964 20 20	200,657 . 16 . 15	Other Australian States Foreign Countries Total		1,553 595 27,856
Total	254,004	200,688	Leather, Unmanufac- tured (except Chamois):	Lbs.	00.024
Plain Sheet: United Kingdom New South Wales Belgium	Cwts. 61,174 47 84	51,154 46 52	United Kingdom Victoria New South Wales Dominion of Canada United States Other Foreign Countries	334,248 85,402 38,175 397 124,153 11,323	36,354 14,188 6,841 153 24,572 1,788
Total	61,305	51,252	Total	(a) 563,698	83,896

(a) Sic in original.

No. 27.—QUANTITIES and VALUE of PRINCIPAL ARTICLES (including Bullion and Specie) IMPORTED from VARIOUS COUNTRIES during the Year 1903—continued.

	ARTICLES, AND COUNTRIES WHENCE IMPORTED.	Quantities.	Value.	ARTICLES, AND COUNTRIES WHENCE IMPORTED.	Quantities.	Value.
	Leather, Unmanufac- tured—cont. Chamvis Leather: United Kingdom Australian States United States		£ 377 2 127	Machinery and Machines—cont. Mining (including Engines and Boilers for Mining): United Kingdom Western Australia Victoria Other Australian States United States	 	£ 38,173 2,283 2,820 2,618 3,271
	Linen Piece Goods: United Kingdom India Australian Commenwealth Foreign Countries	-	78,349 14,403 1,736 306	Other Foreign Countries Total		49,665
l	Total		94,794	Printing: United Kingdom		15,419
:	Live Stock: Horse: United Kingdom Victoria New South Wales Other British Possessions United States	No. 19 258 497 2 6	4,192 13,964 15,094 225 300	Australian Commonwealth Dominion of Canada Germany United States Total	= = = = = = = = = = = = = = = = = = = =	3,133 490 1,602 2,667 23,311
	Total Machinery and Ma-	782	33,775	Refrigerating: United Kingdom Australian Commonwealth	_	5,436 1,490
	chines: Agricultural (including Agricultural Imple- ments): (a)			United States Total	_	4,196 11,122
	United Kingdom Victoria Now South Wales Other Australian States Dominion of Canada United States Other Foreign Countries Total		25,850 3,991 4,113 304 21,214 61,805 34	Sewing and Knitting: United Kingdom Victoria New South Wales Other British Possessions Germany Belgium	No. 897 1,231 711 6 1,058 534	12,028 5,473 2,472 18 2,427 1,558
				United States	9,338	27,119
	Dairying (including Engines and Boilers): United Kingdom Victoria New South Wales Other British Possessions Sweden Germany United States Other Foreign Countries		5,409 6,807 2,935 1,155 16,358 3,991 5,874 1,579	Total Typewriters: United Kingdom Australian Commonwealth Dominion of Canada United States Other Foreign Countries	No. 572 216 1 332 2	9,145 2,887 1 3,807
	Total		43,108	Total	1,123	15,857
	Dredging: United Kingdom Australian Commonwealth Total	_	4,192 195 4,387	Woodworking: United Kingdom British Possessions Germany United States		10,971 3,945 623 9,747
	Electric: United Kingdom Victoria New South Wales Other British Possessions United States Other Foreign Countries Total	-	80,127 8,243 10,590 106 9,819 2,155	Other Machines and Machinery, including parts (for Locomotives, and parts thereof, see under "Iron, &c.—Railway Plant"):	_	25,286
	Gas-making: United Kingdom Australian Commonwealth Foreign Countries		24,459 1,494 17	United Kingdom Victoria New South Wales Other British Possessions. United States Other Foreign Countries		168,290 7,317 10,280 1,761 54,122 3,997
	Total	_	25,970	Total	-	245,767

21405-1

(a) See also under "Tools &c."

No. 27.—QUANTITIES and VALUE of PRINCIPAL ARTICLES (including BULLION and SPECIE)

IMPORTED from VARIOUS COUNTRIES during the Year 1903—continued.

ARTICLES, AND COUNTRIES WHENCE IMPORTED.	Quantities.	· Value.	ARTICLES, AND COUNTRIES WHENCE IMPORTED.	Quantities.	Value.
Manures of all kinds: United Kingdom India New South Wales Other Australian States Malden Island Other British Possessions. Germany Japan	Tons. 4,058 5,794 5,053 1,996 1,220 1,000 1,744 6,880	£ 15,196 29,162 24,402 4,486 3,965 3,627 7,501 23,698	Oil Cloth and other Floor Cloth: United Kingdom Australian Commonwealth Foreign Countries Total	_	£ 84,293 510 1,439 86,212
United States OtherForeign Countries Total	1,202 1,578 30,525	120,711	Paints and Colours: United Kingdom Australian Commonwealth United States	Cwts. 55,616 799 2,478	65,600 1,771 5,517
Mats, Matting, and Rugs: United Kingdom India Other British Possessions		21,213 3,297 842	Other Foreign Countries Total	59,313	73,522
Foreign Countries		2,134	Paper: Hangings: United Kingdom British Possessions United States		28,353 926 4,962
Millinery: United Kingdom British Possessions Foreign Countries Total	=	58,163 2,189 151	Other Foreign Countries Total		35,853
Motor Cars (see under "Carriages" &c.). Musical Instruments (including Parts): United Kingdom Now South Wales		60,503 46,311 2,902	Printing: United Kingdom Victoria New South Wales Canada United States Other Foreign Countries Total	Cicts. 56,700 1,570 4,664 2,231 12,687 58,453 1,842	59,782 1,839 4,072 2,216 10,287 40,909 1,804
Other British Possessions. Germany United States Other Foreign Countries	=	2,902 1,586 55,467 9,597 322 116,185	Writing: United Kingdom	Cwts. 13,176 1,028	24,512
Nails and Tacks:	Cwts.		Fereign Countries Total	14,646	1,726 810 27,048
United Kingdom Australian Commonwealth Gormany Belgium United States Other Foreign Countries Total	19,133 358 3,847 8,825 40,369 213	12,750 690 2,360 4,497 21,600 353 (a) 42,250	Plate and Plated-wares: United Kingdom New South Wales Other British Possessions United States Other Foreign Countries	=	48,997 2,185 796 3,245 1,172
Oil: Kervsene: United Kingdom Australian Commonwealth Sumatra Borneo United States	Gallons. 6,284 160,180 309,600 160,000 2,804,262	432 5,987 11,026 5,667 99,821	Total Railway Plant (see under "Iron, &c."). Rice (see under "Grain").		56,895
Linseed: United Kingdom India Other British Possessions. United States	3,440,326 Gallons. 269,698 52,364 2,662 9,771	33,639 7,235 368 1,435	Saddlery and Harness (in cluding Whips, Saddlers' Ironmongery and Materials): United Kingdom British Possessions United States Other Foreign Countries		56,797 1,588 3,984 139
Total	334,495	42,677	Total	_	(b) 62,508

 ⁽a) Excluding Copper Nails valued at £1,166.
 (b) Excluding Harness Oil, Composition, and Leather Dressing valued at £2,118.

No. 27—QUANTITIES and VALUE of PRINCIPAL ARTICLES (including BULLION and SPECIE) lmported from various Countries during the Year 1903—continued.

ABTECLES, AND COUNTRIES, WINDOW INFORMATION OF CONTRIES AND COUNTRIES		,			,	
United Kingdom	COUNTRIES WHENCE	Quantities.	Value.	COUNTRIES WHENCE	Quantities.	Value.
Secds Grass and Clover United Kingdom 10,471 35,020 British Possessions 364 1,666	United Kingdom South Australia Other Australian States Foreign Countries	6,349 7,839 335 276	15,160 13,933 937 796	Whiskey: United Kingdom Victoria New South Wales Other British Possessions	440,485 9,618 9,156 1,280	158,580 3,296 3,301 690
Great and Clover: United Kingdom 10,471 35,020 British Possessions 364 1,666 Germany 35,021 Methylated 9, 1,221 United Kingdom 21,790 66,002 Germany 35,032 Germany 35,032 Germany 3,033 Germany 3,033 Germany 3,033 Germany 3,033 Germany 3,033 Germany 3,033 Germany 3,033 Germany 3,033 Germany 3,033 Germany 3,033 Germany 3,033 Germany 3,033 Germany 3,033 Germany 3,034 Germany 3,034 Germany 3,0				Total	461,560	166,438
Other kinds:	Grass and Clover: United Kingdom British Possessions Germany United States Other Foreign Countries	10,471 864 1,045 9,027 383	1,566 4,124 24,078 1,214	Methylated): United Kingdom British Possessions Germany		3,052 1,322
Silk Manufactures :	United Kingdom Australian Commonwealth Other British Possessions United States Other Foreign Countries		3,280 44 1,271 1,173	(including Bitters and Liqueurs): United Kingdom British Possessions Foreign Countries		2,307
Soap (including Soap Powder) Soap (including Soap Powder)	Silk Manufactures: United Kingdom Victoria New South Wales Other British Possessions China Japan Other Foreign Countries,	= = = = = = = = = = = = = = = = = = = =	89,308 5,387 8,861 1,305 3,446 18,761 1,265	Victoria		8,056 5,142 348 6,565 13,938 2,697
United Kingdom	Soap (including Soap Pow-	_	120,333	Raw:		411,662
Brandy :	United Kingdom Hong Kong Victoria New South Wales United States Other Foreign Countries		3,119 14,707 8,124 246	United Kingdom Victoria New South Wales Other British Possessions Foreign Countries	1,245 26,650 2,165 1,601 924	20,688 1,517 925 661
Univerteneed : Gallons. United Kingdom 48,151 8,895 United Kingdom 48,151 8,895 India 954,417 29,967	Brandy: United Kingdom Victorin Other Australian States France Other Foreign Countries	51,224 11,955 6,454 11,336 1,402	4,454 -2,725 4,282 -325	struments: United Kingdom New South Wales Other British Possessions United States Other Foreign Countries	- - - - -	2,930 275 15,153 721
Total 86,871 20,515 Total 5,181,995 204,236	Unsweetened: United Kingdom New South Wales Other British Possessions Germany Holland	43,151 14,858 492 6,410 20,724	5,628 139 2,312 3,324	United Kingdom India Coylon Victoria New South Wales Other British Possessions	8,783 954,417 3,148,214 477,843 558,555 30,523	29,967 130,329 19,327 22,882 1,100
	Ťotal	86,871	20,515	Tolal	5,181,995	204,236

(a) Inclusive of Playing Cards and Writing Ink.

No. 27.—QUANTITIES and VALUE of PRINCIPAL ARTICLES (including BULLION and SPECIE) IMPORTED from VARIOUS COUNTRIES during the Year 1903—continued.

ARTICLES, AND COUNTRIES WHENCE IMPORTED.	Quantities.	Value.	ARTICLES, AND COUNTRIES WHENCE IMPORTED.	Quantities.	Value,
Textile Piece Goods, other than Silk, Cotton, Linen, or Woollen: United Kingdom British Possessions Foreign Countries	=	£ 27,799 4,945 1,124 33,868	Tools and Implements— cont. All Other Twols and Implements: United Kingdom Victoria Now South Wales Other British Possessions United States Other Foreign Countries	- - - - - -	£ 70,483 3,273 5,028 263 52,826 2,515
Tin, Block and Sheet: United Kingdom New South Wales Other Australian States Foreign Countries Total	. =	39,353 19,378 1,002 354 60,087	Tramway Plant: United Kingdom Victoria United States Other Foreign Countries		6,472 74 12,161 1,035
Tinware: United Kingdom British Possessions Foreign Countries	=	10,466 1,223 1,817	Total		19,745
Total Tobacco: Unmanufactured: United Kingdom British Possessions Foreign Countries	Lbs. 444 21,709 43,119	13,506 32 1,097 2,091	Umbrellas and Parasols (including materials for): United Kingdom Australian Commonwealth Foreign Countries Total		21,658 1,572 801 24,031
Total **Janufactured : **United Kingdom **Victoria **Other British Possessions **United States	55,272 7.bs. 223,570 223,010 10,743 1,589,521	3,220 27,636 19,069 1,040 120,461	Watches: United Kingdom British Possessions Germany United States	- - -	14,145 2,490 463 2,090
Other Foreign Countries Total Cigars, Cigarettes, and Snuff: United Kingdom Victoria New South Wales Other British Possessions Germany Philippine Islands United States	2,017,687	18,609 2,279 11,361 4,53 4,656 1,677 46,783	Wax, Paraffin: United Kingdom Australian Commonwealth Other British Possessions United States Total	24,880 228,013 8,960 970,671	596 3,069 129 11,702 15,496
West Indies (Foreign) Other Foreign Countries Total Tobacco Pipes and Cases, &c.: United Kingdom Australian Commonwealth Foreign Countries	=	1,734 2,413 89,965 30,984 743 1,629	Wine: United Kingdom South Australia Victoria New South Wales Other British Possessions Belgium France Spain Other Foreign Countries	Gallons, 64,472 30,766 13,618 11,602 155 1,068 5,389 6,163 4,763	27,405 10,217 5,723 5,877 166 1,692 3,606 1,431 1,443
Total Tools and Implements: Scythes, Spades, Shovels, and Forks: (a) United Kingdom Australian Commonwealth Germany	=	33,847 10,908 90 7	Total Wood and Timber: Logs: United Kingdom New South Wales Other British Possessions United States	126,996 ——————————————————————————————————	57,560 - - 138 62,944 923 36
United States Total		15,864	Total	_	64,041

⁽a) For Ploughs and Harrows and certain other Agricultural Implements, see under "Machinery, Agricultural,"

No. 27.—QUANTITIES and VALUE of PRINCIPAL ARTICLES (including Bullion and Specie) IMPORTED from VARIOUS COUNTRIES during the Year 1903—continued.

Total	9,983	561	ARTICLES IMPORTED ((INCLUDING BULLION) AND SPECIE)	£12,78	8,675
Scoured and Washed: New South Wales South Sea Islands	9,633 350	553 8	New South Wales South Sea Islands Total Total VALUE OF ALL		17,900 93 95,096
Total	119,552	2,274	Silver: United Kingdom Victoria	=	70,303 6,800
Wool: In the Grease: United Kingdom British Possessions South Sea Islands	Lbs. 60 118,282 1,210	3 2,251 17	United Kingdom Victoria Now South Wales Pacific Islands (Native) Total		325,000 238,000 250 613,270
Total	_	4,399	Specie : Gold :		
British Possessions Foreign Countries	=	357 2,139	United Kingdom New South Wales Total	476 230 706	57 29 86
Basketyare and Wicker- ware: United Kingdom		1,903	Bullion and Specie: Bullion: Silver:	Ozs.	
Total	,,,,,	48,301	Total	46,574	44,724
New South Wales Other British Possessions Germany United States Other Foreign Countries	- - - - -	5,406 296 6,691 22,767 380	Woolpacks and Wool- pockets: United Kingdom India Australian Commonwealth	Dozens. 279 45,916 379	141 44,173 407
Woodenwares (**ce al**e "Furniture, &c."): United Kingdom Victoria		9,695 3,063	Other British Possessions Germany Other Foreign Countries Total		6,026 3,472 400,206
Sweden United States Total	35,233 150,660 10,658,771	90,586	Picce Goods: United Kingdom Victoria New South Wales		356,806 6,121 27,658
Wood and Timber—cont. Sawn, Undressed: United Kingdom Western Australia Victoria New South Wales Tasmania Other British Possessions	Sup. Et. 148,637 3,261,813 678,064 3,580,331 2,793,333 10,200	£ 1,693 26,019 7,005 39,416 13,675 66	Woollen Manufactures: Blankets: United Kingdom Victoria United States Total	Pairs. 19,867 8 24	£ 8,488 11 5
ARTICLES, AND COUNTRIES WHENCE IMPORTED.	Quantities.	Value.	ARTIOLES, AND COUNTRIES WHENCE IMPORTED.	Quantities.	Value.

No. 28.—QUANTITIES and VALUE of PRINCIPAL ARTICLES of DOMESTIC PRODUCE (including Bullion) Exported to various Countries during the Year 1903.

			,		
ARTICLES, AND COUNTRIES TO WHICH EXPORTED.	Quantities.	Value.	Articles, and Countries to which Exported.	Quantities.	Value,
Bacon and Hams: United Kingdom Western Australia Now South Wales Other Australian States Fiji Other British Possessions South Sea Islands Total	Cwts. 39 1,122 1,189 32 485 611 293	# 146 4,573 4,520 119 2,055 2,065 1,200	Fish: Dried, Frozen, or Potted and Preserved: United Kingdom Victoria Now South Wales Other British Possessions Foreign Countries Total	- - -	£ 10 7,391 4,973 3,255 818 16,447
Beans and Peas: United Kingdom Now South Wales Other Australian States Other British Possessions Foreign Countries Total	Bushcls. 133,414 15,720 9,472 1,270 527 160,403	27,531 4,485 2,488 236 236 35,066	Flax (Phormium) and Tow: United Kingdom South Australia Victoria New South Wales Dominion of Canada Japan United States Total	Tons. 16,222 201 1,448 2,013 75 67 4,668	399,673 5,322 29,706 39,618 1,950 1,717 125,425
Bran, Pollard, and Sharps: Natal Western Australia Victoria New South Wales Fiji Other British Possessions South Sea Islands	Thns. 1,015 1,431 1,290 1,038 754 572 126	3,133 6,510 5,535 5,384 3,789 1,932 665	Flour: British Possessions South Sea Islands Total	Tons. 80 169 249	891 1,845 2,736
Total	6,226	26,948	Barley: United Kingdom New South Wales Queensland Other British Possessions South Sea Islands	Bushels. 33,490 63,034 39,425 17,942 246	5,403 11,427 7,092 2,947 48
Butter: United Kingdom Cape Colony Natal Western Australia Viotoria New South Wales Other Australian States Fiji Other British Possessions Philippine Islands South Sea Islands Total	Cirta. 249,016 2,543 13,750 3,729 10,229 3,121 1,026 793 3 56 810 285,106	1,145,226 11,938 65,977 18,237 48,318 14,769 4,974 3,919 14 277 4,418	Total Total United Kingdom Cape Colony Natal Western Australia Victoria New South Wales Queensland Other Australian States Other British Possessions Foreign Countries	154,137 Jiushels. 1,511,437 411,524 894,448 311,986 929,373 758,386 65,881 25,708 7,604 10,013 4,956,330	26,917 128,984 38,135 78,774 30,106 88,254 77,466 7,526 2,543 769 1,145 453,702
Cheese: United Kingdom Western Australia Victoria New South Wales Other Australiau States Other British Possessions Foreign Countries Total	Cvets. 64,661 4,921 2,253 1,109 884 918 34 74,780	167,667 13,196 5,980 3,990 2,410 2,545 110	Wheat: United Kingdom Victoria Now South Wales Other Australian States Other British Possessions South Sea Islands 'Total	Bushels, 296 20,058 43,957 6,258 402 729	50 3,807 8,770 1,227 82 132
Coal: United Kingdom Hong Kong New South Wales Fiji Other British Possessions South Sea Islands Other Foreign Countries Total	70ns. 56,740 65,285 11,823 9,299 1,461 4,614 3,129 ————————————————————————————————————	55,111 45,035 13,347 6,752 1,198 3,879 3,605	Gum (Kauri): United Kingdom Victoria Nev South Wales Germany United States Other Foreign Countries	Tons. 3,476 12 223 349 5,263 34 9,357	238,083 485 13,158 14,670 362,890 1,816

No. 28.—QUANTITIES and VALUE of PRINCIPAL ARTICLES of DOMESTIC PRODUCE (including Bullion) Exported to various Countries during the Year 1903—continued.

	1	1	NTRIES during the lear	<u> </u>	T
ARTICLES, AND COUNTRIES TO WHICH EXPORTED.	Quantities.	Value.	ARTICLES, AND COUNTRIES TO WHICH EXPORTED.	Quantities,	Value.
Hides, Raw: United Kingdom Victoria	No. 815 25,828	£ 632 26,668	Mont-cont. Rabbits and Hares (Frozen in the Shins):	Cwts.	£
New South Wales Other Australian States United States	21,282 4,384 1,038	22,371 4,750 795	United Kingdom British Possessions	113,479	100,017
Total	53,347	55,216	Total	113,560	100,088
Hops: United Kingdom Victoria New South Wales Queensland Other Australian States Fiji Total	Cuts. 6 1,476 1,374 403 612 2 3,873	39 7,842 7,770 2,527 3,633 15	Other Frezen or Chilled Meat: (a) United Kingdom	=======================================	18,554 2,519 13,396 5,049 761 40,279
Leather, Unmanu- factured: United Kingdom British South Africa Australian Commonwealth South Sea Islands Total	Cicta. 15,032 80 343 10	90,576 551 2,828 69 94,024	Herf, Saited: United Kingdom New South Wales Other British Possessions South Sea Islands China Total	Cwts. 164 2,712 527 3,868 134 7,405	191 3,888 817 5,620 225 10,741
Live Stook: Horned Cattle: British Possessions Foreign Countries Total	No. 195 171 366	2,366 1,971 4,337	Potted and Preserved Meat: United Kingdom	Cicts. 24,558 994 1,233 1,182 3,187 355 2,024 320 5,666	46,864 2,840 6,710 6,177 9,083 1,618 5,756 1,272
United Kingdom Australian Commonwealth Other British Possessions	No. 8 105 207	1,335 5,173 3,849	Other Foreign Countries Total	89,525	96,217
Sheep: Natal	320 Av. 14,635 2,988 2,842 505 793	12,663 3,755 2,899 1,915 1,809	Milk, Preserved: Western Australia New South Wales Tasmania Other British Possessions South Sea Islands Total	Lbs. 113,968 328,504 129,345 63,397 1,728	2,133 6,170 2,889 1,360 36
Total	21,763	22,941	Oatmeal: New South Wales Queensland	Centals, 16,041 6,959	7,513 3,372
Keat: Frozen or Chilled Beef: United Kingdom Cape Colony Natal New South Wales Queensland Foreign Countries Total	Cwts. 153,511 9,105 32,808 13 3,808 4,913 1,047	199,183 13,089 47,572 21 5,053 5,898 1,289 ————————————————————————————————————	Other Australian States Other British Possessions South Sea Islands Total Oleomargarine: United Kingdom Australian Commonwealth Total	1,669 155 4 27,828 Tons. 1,414 26	2,287 99 2 13,273 51,253 798
Frozen or Chilled Matton and Lamb: United Kingdom Cape Colony Natal Western Australia Other Australian States Foreign Countries	Cwts. 1,997,846 40,952 84,392 4,585 1,438 287 2,039,500	2,637,235 44,902 99,327 5,338 1,610 416 2,788,828	Potatoes: United Kingdom British South Africa New South Wales Other Australian States Fiji Foreign Countries Total	70us. 153 2,253 117 488 179 3,170	1 721 8,804 550 2,646 906

(a) Including frozen pork, poultry, veal, and kidneys.

21405-1

No. 28.—QUANTITIES and VALUE of PRINCIPAL ARTICLES of DOMESTIC PRODUCE (including Bullion) Exported to various Countries during the Year 1903—continued.

Quantities.	Value.	ARTICLES, AND COUNTRIES TO WHICH ENPORTED.	Quantities.	Value.
Cuts. 5,441 900 8,180	£ 25,213 2,673 37,499	Twine, Reaper and Binder: United Kingdom Victoria New South Wales	=	£ 980 9,975 7,357
14,521	65,385	Other British Possessions United States	_	2,199 11,911
7		Total	_	32,422
Cwts. 28,737 16,149 4,379 1,881 156 134 3,182 6,703 344	58,469 22,703 5,500 2,776 268 262 6,091 12,434 546	Fiji Other British Possessions	213,970	5,570 2,048 1,856 3,480 113
61,665	109,049		~	
Lbs. 751,976 32,003 17,756	37,500 1,810 1,417	Sawn, Undressed: United Kingdom South Australia Victoria New South Wales Other Australian States Other British Possessions South Sea Islands	Sup. Ft. 3,443,979 2,769,247 13,844,735 32,373,171 1,263,709 982,080 \$86,826	19,439 10,079 55,838 127,507 6,916 4,757 1,638
801,735	40,727	Total	55,063,747	226,169
		Wool: In the Grease: United Kingdom India Australian Commonwealth France United States	Lbs. 117,449,343 14,575 260,990 493,844 413,379	2,887,731 380 5,647 13,189 22,330
2		Total	118,032,131	2,879,277
15,524 1,120	360 24	Seoured; Sliped, and Washed: United Kingdom Australian Commonwealth Total	36,455,269 40,981 36,496,250	1,160,838 1,159 1,161,997
15,074,406	361,941	Bullion:		
Lbs. 2 856	22	Gold: United Kingdom Western Australia Victoria New South Wales	Ozs. 256,051 5 172,074 105,184	933,750 19 689,718 414,345.
198,261 521,562	1,586 4,446	Total	533,314	2,037,832
725,679	6,054	Silver: United Kingdom New South Walcs Fiii	Ozs. 749,128 162,700 86	75,275 16,210 12
Tons. 17,747 533 127	448,851 13,484 3,478	Total	911,914	91,497
18,407	465,817	TOTAL VALUE OF ALL ARTICLES OF DOMESTIC PRODUCE EXPORTED (IN-CLUDING BULLION)	£14,8	338,192
	Cwts. 5,441 900 8,180 14,521 Cwts. 28,737 16,149 4,379 1,881 131 3,182 6,703 344 61,665 Lbs. 751,976 32,003 17,756 801,735 Lbs. 4,454,069 389,326 29,027 125,646 4,998,068 Lbs. 11,387,857 451,967 15,524 1,524 1,524 1,524 1,524 1,524 1,524 1,527 15,524 1,524 1,527 15,524 1,527 15,524 1,527 15,527 15,524 1,527 15,	Curts. £ 5,4411 25,213 900 2,673 8,180 37,499 14,521 65,385 Curts. 28,737 28,737 58,469 16,149 22,703 4,379 5,500 1,881 2,776 156 268 131 262 3,182 6,091 6,703 12,431 344 546 61,665 109,049 Lbs. 1,417 801,735 40,727 Lbs. 1,417 801,735 40,727 Lbs. 10,420 389,326 10,420 389,326 10,420 389,326 10,420 389,326 10,420 4,998,068 107,028 Lbs. 11,163 15,524 360 4,120 24 3,218,838 86,044 15,074,406 361,941	Courts	Curts

L 6

No. 29.—RATES and AMOUNT of CUSTOMS DUTIES levied on PRINCIPAL DUTIABLE ARTICLES IMPORTED, and on ALL DUTIABLE ARTICLES EXPORTED, during the Year 1903.

	RATES OF DUTY LEVIED DU	RING THE YEAR 1903.	1
ARTICLES.	Under the General Tariff.	Additional Duties under the Preferential Tariff. (a)	AMOUNT RECEIVED
IMPORT DUTIES.			
Ale and Beer, in bottle per Gall.	2×.	<u> </u>	£ 20,413
Apparel and Slops ad val.	If made to the order of residents, 40% , Otherwise, 25% .	1	145,202
Bicycles and Tricycles, and parts thereof "	Bicycles or Tricycles, finished or partly finished, and machine parts. 20%; Fittings, Free.	Bicycles or Tricycles. I finished or partly finished, and machine parts, 10%; Fittings, 20%.	22,077
Boots and Shoes "	22½°/, (b)	1 Gum boots, 20%; Other,	52,751
Candles per Lh.	1.7	11†%. }d.	12,775
Carpeting and Druggeting ad val.	20°/ _o 10 to 24-bore, 1×. 6d. per .100;	_	8,788
Cartridges	Other, 20° _{lo} ad ral.	1	5,300
Cement per Barrel China, Porcelain, and Parianware ad val.	28. 20°/ ₆	2s. 10°/	16,021 5,685
Clocks and Watches "	20°/, 20°/, 3d. (Chocolate in retail fancy	Clocks, 10%	6,573
Cocoa and Chocolate per Lb.	packets, 20% ad val.)	} -	10,770
Confectionery ,, Cotton Piece Goods ad val.	2d. 10% and 20% (c)	_	4,442 42,684
Cutlery ,,	10% and 20% (c) 20% (except Tools and Imple-	} _	5,373
Drapery ad ral.	ments, Free). Laces, ribbons, and crape, 25%; Other,20% (Tailors' trimmings, Free).	}	86,754
Drugs and Druggists' Wares —	Cream of Tartar, 1d. per lb.; Sheep-dip, Potassium Cyanide, Medicinal Barks, &c., Free;	Cream of Tartar, &d. per	19,716
Medicines ad val.	Other, 15% and 20% ad val. (d)	,	7,065
Earthenware, Glass, and Glassware —	Plate glass, bevelled or silvered, 25% ad val.; Crown, sheet, and window glass, 2s. per 100 sup.	Crown, sheet, and window glass 1s. per 100 sup. ft.; Other glass and	29,349
Fancy Goods ad val.	window glass, 2s. per 100 sup. ft.; Other, 20% ad val. (e)	ft.; Other glass and glassware 10% ad val.	35,115
Fish, Potted and Preserved per Lb.	2d.	1 <i>d</i> .	17,427
Fruit: Dried,	Currants and raisins, $1d$.; Other, $2d$.	} –	39,002
Fresh ,,	Apples, pears, plums cherries, peaches, nectarines, medlars, apricots, quinces, and tomatoes, 1d. (apples and pears, \(\frac{1}{2}d.\) from July to 31st December); Currants, raspberries, gooseberries, blackberries, strawberries, and lemons, \(\frac{1}{2}d.\); Other, Free.	_	5,937
Furniture and Upholstery ad ral.	25°/ ₆ (f) Haberdashery, 20°/ ₆ (g); Millinery, 25°/ ₆ :	12½%	11,057
Haberdashery and Millinery ,	nery, 25%. Iron nails, 2s. per cwt.; Other	} 	19,699
Hardware, Hollow-ware, Tin- \ ware, and Ironmongery	Iron nails, 2s. per cwt.; Other nails, 3s. per cwt.; Wire, Free; Tinware, 25% ad val.; Other, 20% ad val. (h)	Iron nails, 1s. per cwt.; Hardware, hollow-ware, and ironmongery, 10%.	70,642
Hats and Caps ad ral.	25%		19,345
Hosiery	20°/ ₆	_	25,096
Iron and Steel:			07.107
Galvanized Sheet, Corrugated per Cut	1	• 	25,127
n Plain n	1×. 6d.	217	4,559 5,874
Pipes and Fitting ad val Jewellery	(Precious stones, cut or uncut	, l = 22 /-	4,092
Jewenery ,,	or unmounted, Free).	-	1,00

21405-1

⁽a) See note (a) to this Table, page 332.
(b) Children's 0 to 3 sizes and Gum boots, Free.
(c) White and grey calico, cotton sheetings, cordurey, moleskin, and plain beaver skin of cotton, in the piece. coloured cotton shirtings, and butter and cheese cloth, Free.
(d) Tinctures containing more than 50% of spirit, 1s. per lb.; other, 15% ad val.
(e) Bottles empty, glass, being cut or ground; jars up to 3 inches in diameter at the mouth; glass plates (engraved) for photo-lithographic work, Free.
(f) Webbing, kapoc, hair seating, gimp and cord of wool, cotton, or silk, and tufts and studs, Free.
(g) Tapes, buttons, sewing cottons, silks, and threads, Free.
(h) Metal fittings for portmanteaux, leggings, bags, and satchels, Free.

No. 29.—RATES and AMOUNT of CUSTOMS DUTIES levied on PRINCIPAL DUTIABLE ARTICLES IMPORTED, and on ALL DUTIABLE ARTICLES EXPORTED, during the Year 1903—continued.

ىد		RATES OF DUTY LEVIED DU.	Awousm	
ARTICLES.		Under the General Tariff.	Additional Duties under the Preferential Tariff. (a)	AMOUNT RECEIVED
IMPORT DUTIES—contin	nued.			£
Machines and Machinery	ad val {	Reapers, binders, ploughs, harrows, and combined threshers, Free; Other agricultural, 5%; Locomotives, gas and oil engines, sewing and knitting machines, and typewriters, Free; Dredging, refrigerating, and printing, 5%; Electric and gas-making, 10%; Other, 5% and 20% (b); Some parts, Free.	Gas and oil engines, 20%	30,072
Musical Instruments	"	20% (c)	Pianos, 10%	23,023
Oil: Mineral Linveed Oil and other Floor Cloth Opium	per Gall, ad val per Lb.	Kerosene, Free; Other, 6d. 6d. 20% 40x.	-	4,476 8,312 17,195 192
Paints and Colours	per Cwt.	Ground in oil or turpentine, 2s. 6d.; Mixed ready for use, 5s.; Other, Free.		6,048
Paper Hangings Plate and Plated Ware Saddlery and Harness Silk Manufactures	ad ral	15°/, 20°/, 20°/, (Materials, Free) 25°/, (for flour dressing, Free) Common yellow and blue mottled,	10%	5,376 11,679 6,358 31,502
Soap	··· - {	5s. per cwt.; Powder extracts, dry soap and soft soap, 20% ad val.; Other, 25% ad val.	} -	9,543
Gin and Geneva Rum Whiskey Other (except Methylated), including Bitters, Cordials, and	r proof Gall.	16*.	_	56,685 57,700 13,264 354,092 10,619
Liqueurs) Starch	per Lb.	2d.	_	7,669
Stationery *	ad ral.	25% (Writing paper (d), &c., 20%; Playing cards, 6d. per pack; School requisites, printers' and bookbinders'	_	23,505
Sugar, Molasses, and Treacle	per Lb.	materials, Free). $\frac{1}{2}d$.) -	189,740
Glucose	,,	1 <i>d</i> .	<u> </u>	2,935
Теа	,,	2d.	_	43,606
Tobacco	per Lb. {	Unmanufactured, for manufacture in the Colony, 2s.; Other, 3s. 6d. (e) Cigars and Snuff, 7s. per lb.; Cigar-	} -	322,227
Cigars, Ciga ettes, and Snuff	}	ettes, 17s. 6d. per 1,000 (not exceeding 2½ lbs. in weight); Other, 6d. per oz.	-	107,838
Wine	per Gall.	Sparkling, 9s.; Apetralian (under 35%, proof), 5s.; Other (under 40%), 6s.	}	35,71
Woollens (including Blankets)	ad val.	20°/,	<u> </u>	81,034
	TOTAL NET	AMOUNT OF DUTY RECEIVED ON	ALL ARTICLES IMPORTED:	
	Uı	nder the General Tariff		2,501,67
	Uı	nder the Preferential Tariff (a) .		223
				2,501,89

⁽a) Under the provisions of the "Preferential and Reciprocal Trade Act, 1903," which came into force on November 16th, 1903, additional duties were levied on certain articles not being the produce or manufacture of some part of the British Dominions.

(b) All agricultural machinery; chamfering, crozing, and howelling machines for cask-making; machinery for the manufacture of beetroot sugar; dairying, and mining machinery (except engines and boilers for same, 5°/₀); gold saving machinery; portable engines on four or more wheels, with boiler of locomotive type, also traction engines, Free.

(c) Action work and keys for manufacture of organs, harmoniums, and pianos, and organ-pipes and stop-knobs, Free.

(d) Book or writing paper of sizes not less than "demy," when in original wrappers, Free.

(e) Tobacco for sheepwash, cr for insecticide, rendered unfit for human consumption, Free.





No. 29.—RATES and AMOUNT of CUSTOMS DUTIES levied on PRINCIPAL DUTIABLE ARTICLES IMPORTED, and on ALL DUTIABLE ARTICLES EXPORTED, during the Year 1903—continued.

Articles.	RATES OF DUTY LEVIED DURING THE YEAR 1903.	AMOUNT RECEIVED.
Export Duties,		£
Gold (North Island) { per Oz. Troy (20 carats fineness)	24.	23,268
Oysters (North Island) per Cwt.	6d.	69
Timber: Logs, round Logs, out in balf Logs, squared with axe (per 100 sup. ft. or saw.		
Flitches ,,	32.	1,156
Total Am	OUNT OF DUTY RECEIVED ON ALL ARTICLES EXPORTED	24,493

No. 30.—NATURE and AMOUNT of the AVERAGE LIABILITIES and ASSETS of the BANKS in NEW ZEALAND, in respect of their transactions within the Colony, together with the AMOUNT of CAPITAL and PROFITS, in each of the Years 1901, 1902, and 1903.

	1901.	1902.	1903.
Liabilities to the Public.	£	£	£
Notes in Circulation	51,296 42,536 812,730 6,994,323	1,375,788 57,107 36,400 1,090,175 7,609,979 8,531,614	1,450,267 56,162 40,337 1,572,800 8,598,351 8,839,963
Assets. Coined Gold and Silver and other Coined Metals Gold and Silver in Bullion or Bars Notes and Bills of other Banks Balances due from other Banks Landed Property Notes and Bills Discounted Colonial Government Securities Debts due to the Banks (a) Other Securities	139,695 56,807 29,370 429,499 1,896,869 894,586 10,251,466	3,040,146 161,678 63,370 27,967 419,081 1,814,639 851,696 10,933,135 1,684,468	3,446,976 161,966 66,513 26,787 413,300 1,893,808 940,422 11,542,185 1,421,589
Capital and Profits. Capital paid up		7,850,000 284,366 3,542,614	7,850,000 289,680 3,749,878

⁽a) Exclusive of Debts abandoned as bad.

L 7

No. 31.—Number of Joint Stock Companies Registered under the "Companies Act, 1882," in each of the Years 1901, 1902, and 1903, and Amount of Nominal Capital thereof.

		Joint Stoo	CK COMPANIES.
YEARS.		Number Registered.	Amount of Nominal Capital.
1901	1	160	£ 2,019,253
1902		183	1,924,865
1903		197	2,555,509

No. 32.—Amount Deposited in, and Withdrawn from, the Post Office and other Savings Banks in each of the Years 1901, 1902, and 1903, with the Number of Depositors and AMOUNT standing to their CREDIT at the end of each of those Years.

								AMOUNT	
DESCRIPTION OF SAVINGS BANK.			Years.		NUMBER OF DEPOSITORS AT END OF YEAR.	Deposited.	Withdrawn.	Standing to Credit of Depositors atend of Year (including accrued Interest).	
			ſ	1901	<i>.</i>	212,436	£ 4,611,456	£ 4,230,193	€ 6,350,013
Post Office	•••		{	1902	•••	227,465	5,069,619	1,708,772	6,883,787
			l	1903		243,675	5,661,593	5,343,828	7,388,682
			ſ	1901		32,588	670,603	630,673	918,090
Other	•••	•••	{	1902		34,483	747,761	701,263	993,090
			l	1903		36,336	853,787	832,740	1,044,277
			٢	1901		245,024	5,282,059	4,860,866	7,268,103
Тота	ı	•••	$\left\{ \right $	1902		261,948	5,817,383	5,410,035	7,876,877
			U	1903		280,011	6,515,380	6,176,568	8,432,959

No. 33.—Number of Letters, Letter Cards, Post Cards, Books, Newspapers, and Parcels Dealt With, and Estimated Postal Revenue in each of the Years 1901, 1902, and 1903.

1	CORRESPONDENCE DEALT WITH. (a)							
YEARS	Letters.	Letter Cards.	Post Cards. No. 1,522,377	Books and Packets.	Newspapers.	Parcels.	Postal Revenue. (b)	
1901	No. 51,544,265	No. 1,023,295		No. 17,801,066	No. 18,978,632	No. 278,442	£ 269,907	
1902	56,689,256	1,025,375	1,302,167	18,626,324	18,517,276	291,670	289,571	
1903	60,512,647	1,174,810	1,453,463	19,567,731	19,696,434	327,629	825,468	
1)		1	

Note.—There were 1.814 post-offices in the Colony at the end of 1903.

(a) The number of letters, &c., posted plus the number received from abroad is given in the above table, and not the number of letters, &c., delivered.

(b) The Revenue given is for the 12 months ended 31st March in each of the years 1902, 1903, and 1904, and is exclusive of official postage (valued at £62,142 during the year ended 31st December, 1901, £71,946 in 1902, and £88,743 in 1903) and of Money Order and Postal Note commission.

NEW ZEALAND.

No. 34.—Number and Amount of Money Orders Issued and Paid, and Amount of Commission Received, in each of the Years 1901, 1902, and 1903.

YEARS.	Money Ori	ers Issued.	Money Ori	DERS PAID.	Commission
I FARS.	Number.	Amount.	Number.	Amount.	RECEIVED.
1901	405,967	£ 1,286,508	283,114	£ 1,105,879	£ 17,519
1902	367,207	1,277,059	286,369	1,118,254	14,916
1903	396,312	1,416,225	304,347	1,225,589	15,882

No. 35.—GOVERNMENT TELEGRAPHS: NUMBER of TELEGRAPH OFFICES, LENGTH of LINES, NUMBER of PRIVATE and GOVERNMENT MESSAGES TRANSMITTED, and AMOUNT of RECEIPTS, in each of the Years ended 31st March, 1902, 1903, and 1904.

YEARS N		Number of				Mess	December		
END		EARS IST MARCH.		TELEGRAPH OFFICES,	LENGTH OF LINES. (u)	Private Telegrams.	Government Telegrams.	Total.	Receipts.
1902				No. 1,038	Miles. 7,469	No. 3,850,391	No. 317,590	No. 4,167,981	£ 151,934
1903	•••		•••	1,103	7,749	4,271,218	288,086	4,559,301	160,343
1904			•••	1,153	7,779	4,671,904	293,293	4,965,197	166,536

No. 36.—RAILWAYS: LENGTH of GOVERNMENT RAILWAYS OPEN and UNDER CONSTRUCTION, and AMOUNT of REVENUE and EXPENDITURE, in each of the Years ended 31st March, 1902, 1903, and 1904, with the Cost of Construction of Open Lines to the end of each of those Years.

	1902.	1903.	1904.
STATE RAILWAYS.		Years ended 31st Ma	rch.
Length of line: Open for traffic on 31st March of each year	2,235 222	2,291 195	2,328 175
Revenue	1,874,586	1,974,038	2,180,641
Expenditure: Maintenance of way ,, Locomotive power and repairs of carriages and waggons ,, Other expenses ,,	436,847 450,694 364,696	460,398 484,551 398,466	490,819 526,156 421,749
Total ,,	1,252,237	1,343,415	1,438,724
Estimated capital expenditure on open lines to end of year ,	18,170,722	19,081,735	20,692,911

Note.—There were also 88 miles of private lines open on the 31st March, 1902, and 113 miles on 31st March, 1903 and 1904. The revenue for 84 miles of line amounted to £104,207, £111,398, and £112,183, and the expenditure to £55,202, £60,129, and £63,682 respectively in each of the years ended 28th February, 1902, 1903, and 1904. The revenue and expenditure for the remaining length of private line cannot be given.

 ⁽a) Excluding Roilway Telegraph and Cable Lines.
 (b) "£27,508 in 1901-2, £26,440 in 1902-3, and £24,377 in 1903-4, value of Government Telegrams sent.

No. 37.—EXTENT of CROWN LANDS DISPOSED of by SALE or otherwise, and AMOUNT RECEIVED from SALES thereof, with the EXTENT held under PERPETUAL, PASTORAL, AGRICULTURAL, MINERAL, and other LEASES, and RENT derived therefrom, in each of the Years ending 31st March, 1902, 1903, and 1904.

CROWN LANDS ALIENATED. (a) UNCONDITIONALLY: Sold for Cash or Scrip—Extent Acres Amount received £ Granted, &c without Sale: For Public Purposes Acres Under Native Land Acts,	27,290 22,335 198,125	Years ended 31st March. 66,861,440 17,194 12,550	66,861,440
CROWN LANDS ALIENATED. (a) INCONDITIONALLY: Sold for Cash or Scrip—Extent Acres Amount received £ Granted, &c without Sale: For Public Purposes Acres	27,290 22,335 198,125	17,194	66,861,440
INCONDITIONALLY: Sold for Cash or Scrip—Extent Acres Amount received £ Granted, &c without Sale: For Public Purposes Acres	22,335 198,125		
Sold for Cash or Scrip—Extent Arount received £ Granted, & without Sale: For Public Purposes Ares	22,335 198,125		
Sold for Cash or Scrip—Extent Arount received £ Granted, & without Sale: For Public Purposes Ares	22,335 198,125		
For Public Purposesderes			22,480 25,881
	156,362	30,312 27,494	43,135 42
Other ,,	–	1	214
JNDER DEFERRED PAYMENT SYSTEM: Taken up during the Year	52 14,287	16,953	8,957
Total Area so alienated to 31st of March of each Year.	897,525	914,478	923,436
OCCUPATION WITH RIGHT OF PURCHASE: Number of Holdings taken up during Mu. the Year.	447	403	402
Area of Holdings taken up during the Aores	128,893	118,557	146,953
Year. Average upset Rent obtained Per Act Total Area held on 31st March of each Acres	re 51d. to 111d. 935,216	41d. to 1s. 2d. (c) 1,016,626	1\frac{1}{d}\tau to 1\epsilon 0d. 1,107,128
Year. COTAL AREA ALIENATED, by Sale or otherwise, to 31st of March of each Year.	24,374,115	24,509,120	24,486,922
CROWN LANDS HELD UNDER LEASES. (b) PERPETUAL: Number of Holdings taken up during No. the Year.	1		_
Area of Holdings taken up during the Acres Year.		_	
Rent obtained Per Ac Total Area held on 31st March of each Acres Year.		161,578	130,029
LEASES-IN-PERPETUITY: Number of Holdings taken up during No.	501	575	894
the Year.(a) Area of Holdings taken up during the Acres	. 6,126	161,807	194,515
Year.(a) Rent obtained Per Ac Total Area held on 31st March of each Acres		3½d, to 20s. 10d, 1,436,921	34d. to 63s. 3d 1,610,839
Year. PASTORAL (excluding small grazing runs): Number of Runs held on 31st March of No.	741	924	875
each Year. Extent of Runs held on 31st March of Acres	11,464,152	11,513,207	11,585,920
each Year (approximately). Rents paid during the Year £	71,825	79,016	70,706
AGRICULTURAL: Extent held on 31st March of each Year Rents paid during the Year £	s 529 26	555 31	563 88
SPECIAL SETTLEMENT ASSOCIATIONS: Extent held on 31st March of each Year Rents paid during the Year £	* 126,219 6,112	123,131 6,363	119,959 6,229
IMPROVED-FARM SETTLEMENTS: Extent held on 31st March of each Year Acre.	s 53,906	48,316 3,997	69,329 4,402
Rents and Interest paid during the Year HOMESTEAD LANDS: Extent held on 31st March of each Year Acres	3,186 3 1,636	188	158
SMALL GRAZING RUNS: Extent held on 31st March of each Year Acre	23 1,335,649	1,410,537 43,727	1,513,115 49,309
Rents paid during the Year & MINERAL, &c. (except for Gold-mining): Extent held on 31st March of each Year Acre Rents paid during the Year &	47,387 486,953 38,212	518,629 44,472	585,920 41,017

Note.—Particulars of lands disposed of for "village settlements" are not included in the above table. The area of land so disposed of up to the 31st March, 1904, was 72,947 acres, of which 21,248 acres were held on freehold tenure and 51,699 acres on leasthold tenure.

House of Commons Parliamentary Papers Online. Copyright (c) 2006 ProQuest Information and Learning Company. All rights reserved.

⁽a) Exclusive of exchanges from other tenures.

(b) The tenure by which land is held often changes, e.g., under the "Land Act of 1892" 732,170 acres taken up on perpetual lease had been converted into freehold up to 31st March, 1904.

(c) There was one holding in the district of Canterbury that was taken up at the rent of 7s. per acre.

No. 38.—Acreage under various kinds of Crops, according to Returns collected in January, 1902, and in October, 1902 and 1903.

		ACREAGE.	
DESCRIPTION OF CROP, &c.	January, 1902.	October, 1902.	October, 1903.
Grain and Pulse Crops :			I
Wheat	167,474	195,255	230,959
Barley	33,055	30,112	37,262
Oats (sown for Grain)	405,924	483,659	109,390
Maize	14,392	13,410	12,919
Rye	2,840	2,305	1,553
Peas and Beans	11,194	11,942	13,360
TOTAL GRAIN AND PULSE CROPS	634,879	736,683	705,443
Green Crops:			!
Oats (sown for Green Food or Hay)	199,508	205,357	211,408
Potatoes	31,259	31,408	31,778
Turnips or Rape	521,842	512,686	527,321
Mangold, Beet, and Carrots	10,148	10,350	10,540
Hops	844	790	810
Sown Grasses:	0.1	!	1
For Hay	62,984	69,342	77,167
Not for Hay	11,557,194	11,738,873	11,872,004
Garden or Orchard	44,520	14.823	45.052
Other Crops	9,066	7,717	6,464
TOTAL UNDER GREEN CROPS, GRASSES, &c.	12,437,665	12,621,346	12,782,544
No. 1 of the C. Property (ffeet)	40 mag	FD 7/10	
Plantations of Forest Trees	48,770	53,788	50,103
Land broken up, but not under Crop	55,947	44,494	61,069

Note.—The acreage of the corn crops given in the table shows the area of those crops sown for grain, but cut for threshing, chaffing, ensilage, and feeding stock.

No. 39.—ESTIMATED PRODUCE of WHEAT, BARLEY, OATS, MAIZE, RYE, and POTATOES, and AVERAGE YIELD per AGRE, in each of the Years 1901-2, 1902-3, and 1903-4.

	YEARS ENDED	WHEAT.	BARLEY.	OATS.	Maize.	Rye.	POTATOES.
Estimated Produce	$\begin{cases} 1962 & \dots \\ 1903 & \dots \\ 1904 & \dots \end{cases}$	Bushels, 4,046,589 7,157,915 7,891,654	Bushels, 855,993 1,136,232 1,160,504	Bushels, 15,045,283 21,766,708 15,107,237	Bushels, 571,831 607,609 530,291	Bushels. 27,250 38,370 19,992	Tons. 206,815 193,267 208,787
Average yield per Acre	1902 1903 1904	24·16 38·20 34·17	25·90 37·73 31·14	37.06 45.00 36.90	39·73 45·31 41·05	9·60 16·64 12·87	6·62 6·15 6·57

No. 40.—Number of each kind of Live Stock (a) (inclusive of Stock owned by Maoris) in each of the Years 1901, 1902, and 1903.

DESCRIPTION OF LIVE S	госк.		į	1901.	1902.	1903,
Horses: Brood Mares (b) Other Horses			;	No. 27,249 252,423	No. 29,781 257,174	No. 31,605 267,109
Total				279,672	286,955	298,714
Mules and Asses	•••			406	461	468
Horned Cattle: Breeding Cows Other Cattle				166,126 1,195,658	170,641 1,290,022	176,595 1,416,952
Total	•••			1,361,784	1,460,663	1,593,547
Sheep: Breeding Ewes Other Sheep and Lambs				9,906,616 10,326,483	9,610,119 10,732,578	9,071,751 9,882,802
Total (0)				20,233,099	20,342,727	18,954,553
Pigs	:	•••	•• ;	224,024	193,740	226,591

⁽a) Exclusive of Live Stock on the Chatham and adjacent islands, numbering according to the census of 1891—Horses, 717; Mules and Asses, 34; Horned Cattle, 1,919; Sheep, 92,906; and Pigs, 430. Later information is not available.

(b) Mares, with foal at foot, or to foal during the season.

(c) The figures given for sheep are for April of the year stated.

No. 41.—Number of the Principal Manufactories and Works in Operation in New Zealand as enumerated at the Census of March 1901, with the Number of Persons, Employed and Approximate Value of Machinery, &c., during the Year 1900.

		Han	DS EMPL	OYED.	Appro	XIMATE VAL	UE OF
Manufactories, &c.	NUMBER OF WORKS.	Males.	Females.	Тотаь.	Lands (ex- cept Crown) and Buildings.	Machinery and Plant.	Output (including Repairs) in 1900,
Printing, Bookbinding, and Paper-ruling Establishments. (a)	188	No. 2,627	No. 507	No. 3,131	£ 269,917	£ 289,621	£ 704,285
Agricultural Implement Mannfactories Coachbuilding and Painting Works Ship and Boat Building Works Furniture Manufactories Woollen Mills Boot and Shoe Factories Tailoring Establishments Clothing Factories Flax Mills Rope and Twine Works IIam and Bacon-curing Establishments Cheese and Butter Factories Fish-curing and Preserving Establishments. Grain Mills Jam-making and Fruit Preserving Works Aerated Water Manufactories Breweries Breweries Malt Houses	33 160 32 144 10 126 175 21 101 17 39 247 28 78 13 125 74	1,185 211 1,243 769 1,906 722 431 1,698 192 185 1,165 1,165 1,35	2 — 67 924 790 899 2,081 — 11 23 2 2 82 15 5 —	586 1,185 1,310 1,693 2,696 1,621 2,512 1,698 192 196 1,188 137 515 167 452 682 145	41,095 126,594 12,492 147,084 104,718 127,604 203,949 77,815 35,856 15,859 45,337 186,087 13,795 177,505 14,995 67,912 217,708 65,030	20,244 24,217 2,706 23,254 172,704 49,388 7,067 11,432 28,590 39,450 16,855 202,663 3,440 181,151 5,940 37,266 76,884 10,008	138,094 216,077 45,811 241,024 359,382 529,254 301,356 329,026 203,492 87,863 159,564 1,535,150 25,173 682,884 58,092 151,811 553,627 105,667
Boiling-down, Meat-freezing, and Preserving Works. Soap and Candle Works Fellmongering, Tanning, and Woolscouring Works.	48 21 119	2,233 224 1,957	49 8 6	2,282 232 1,963	515,851 37,616 155,174	404,707 29,193 80,778	3,834,891 158,649 1,888,107
scouring Works Chaff-cutting Works Saw-mills and Sash and Door Factories Gasworks Brick, Tile, and Pottery Manufactories Iron and Brass Foundries, Machinists, &c. Engineering Works (a)	55 334 30 108 65 37	265 6,805 568 838 1,950 1,437	1 7 4 - 5 5	266 6,812 572 838 1,955 1,442	22,786 295,413 154,429 78,841 104,203 90,594	24,000 408,207 817,130 35,726 107,079 61,487	169,313 1,268,689 290,567 122,230 508,906 361,958

Note.—No particulars later than those obtained at the Census of 1901 are available.

(a) Exclusive of the Government establishments.

No. 42.—QUANTITY and VALUE of the MINERALS PRODUCED in each of the Years 1901, 1902, and 1903.

[Extracted from the "Production" Part of the Statistics of New Zealand.]

						QUANTITY.			VALUE.	
MI	NERA	LL OR	META	L.	1901.	1902.	1903.	1901.	1902.	1903.
Gold	- ,	•••			 Ozs. 455,561	Ozs. 508,045	Ozs. 533,314	£ 1,753,783	£ 1,951,433	£ 2,037,831
Silver					 571,134	674,196	911,914	65,258	71,975	91,497
Coal					 Tons. 1,227,638	Tons. 1,362,702	Tons. 1,420,193	676,174	741,759	762,858
Manganesc					 208	-	70	614	_	210
Shale			•••		 12.048	2,338	36	6,024	1,169	18
Sulphur Other Miner					 143 586	100 } 507 {	631	8,016	5,068	7,137

Note .-- For the number of persons employed in gold and coal mines, see the next table.



No. 43.—NUMBER of PERSONS EMPLOYED in the GOLD and COAL MINES in each of the Years 1901, 1902, and 1903.

							Number of Pe	RSONS EMPLOYI	ED	
	YE	ARS.			I	N GOLD MINE	s.		In Coal Mine	s.
					Europeans.	Chinese.	Тотац.	Above Ground.	Below Ground.	Тотаі.
1901			•••	•••	11,182	1,351	(a) 12,732	688	2,066	2,754
1902			•••		10,188	1,210	11,398	803	2,082	2,885
1903		•••			9,189	1,021	10,210	717	2,135	2,852
							1			

(a) Sic in original.

No. 44.—AVERAGE PRICES of VARIOUS ARTICLES of USE or CONSUMPTION in the PROVINCIAL DISTRICT of AUCKLAND in each of the Years 1901, 1902, and 1903.

													Α	LVE	RAG	е Р	RICE	:8.						
			ARTI	CLES.			-		19	01.			!		15	002.					19	03.		
	-						£	ж.	- d.		e x	. d.	£	<i>*</i> -	đ.	 £	. s.	d.	£	 	d.		 . x	
Bacon Beef	•••	•••	•••	•••	•••	per Lb.	0	0		to	0 (9	0	0	8 5	to (10	0	0	73	to (0	0 i
Beer:			•••			"										.,						"		
English,			•••	•••		per Dozen Quarts		10		**	0 1			12	0		0 15		0				0 1	
Colonial	•••	•••	•••	•••	•••	per IIhd.	4	0		17	5 (4	0	0	•	4 12		1 4	0	0_	,	4 1	6
Bread Butter :	• •	•••	•••	•••	•••	per 4lb. Loaf	0	0	5	"	0 () 6	0	0	7	"	0 0	S			7	d.		
Fresh		•••				per Lb.	0	0	11	12	0	1 2	0	1	0		0 1	3	0	٥	10	10.1	n i	1
Salt	-						lŏ	ŏ	_			10	lő	ò	7	"		10	lő	ŋ	-			ô.
Candles	•••	•••	•••	•••	•••	,,	lŏ	ŏ	$6\frac{1}{2}$	"		Š (lŏ	ő	6		ŏŏ		Ĭŏ	ó	_	"		ŏ
Cheese:	•••	•••	•••	•••	•••	,,	`			٠,			-			.,			1	•		**		
Imported		•••	•••	•••	•••	,,	0	0	7	,,		9	0	0	7		0 1		0	1	0	,,		2
Colonial	•••		•••		•••		0	0		,,		7	0	0	61	.,	0 0		0	0	ĞĮ	,, (0	0
Coal				•••		per Ton	1	7		,,	2 10	0 0	1	6	0	**	2 15	0	1	6	0	,,	2 1	0
Coffee					•••	per Lb.	1 0	1		,,	0	1 9	1 0	1	3		0 1	11	0	1		,,	0 .	2
Eggs	•••	•••	•••	•••	•••	per Dozen	0	Ó		"	0	1 3	0	0	10	**	0 1	2	0	0		,,		1
Flour:	•••	•	•••	•••			1		-	"						**		_	į.			"		-
Wholesal	o				*127	Ton of 2000 Lbs.	6	15	0	••	8	0 (111	10	0	1	5 0	0	10	5	0	1:		0
Retail	-	•		•••		Bag of 50 Lbs.	ő	ï		"		5 0	1 6		9		0 8		0	6				6
Grain :	•••	•••	•••	•••	Per	my (9 100 1200.	1 "	•	(,	••		• .,	1 "	"	•	**			1 "	"	"	**	''	"
Barley					nam	Bush, of 47 Lhs.	i o	2	5		0 -	1 6	0	1	n		0 4	6	0	3	0		0 -	4
	•••	•••	•••	•••	per	5.0	Lő	2		**		3 6	l ö	4	ő	٠,	0 3		ŏ	2		"		3
Maize	•••	•••	•••	•••		10 11	1 6	2		**	ö		0	3	3	**	Õ 3		lő			**		3
Oats	•••	•••	•••	•••		60	1 0	3		tt			1 0	.,	6	"	0 5		ő	4		14		.) .)
Wheat	···	•••	•••	•••				10		٠,		1 0	1 4	0	0	* 3	5 O		3	5		.,		
Hay Live Stock		•••	•••	•••	•••	per Ton	2	10	Ð	"	1 10) ()	1 4	Ü	0	,,	a 0		3	9	0	"	5	U
Horned				•••	•••	Each	6	n		••	9 (7	0	0	., l			7	0	0	,, 1		0
			ch Cov	vs	•••	••• 11	5	0	O.	,	7 10		6	0	0		7 10		5	0	0			0
Horses:-			•••	***	•••	,,	20	0	0		10 (20	0	0	,, 4			25	0	0	,, 4	0 (0
		le and	l Harn	ess	•••	,,	10	0	0	,, 1	lő (7	0	0	,, 1			7	G	0	<u>,, 2</u>		0
Sheep, F	at	•••	***	•••	***	11		12	0	11	0.13			13	n		0 17			18	0			6
Milk	•••	•••	•••	***	•••	per Quart	0	0	8	**	0 (4	0	0	8		0 0		0	0	8			0
Mutton	•••	•••	***	•••	***	per Lb.	0	0	81	11	0 1		0	0	8		0 0		0	0	31			0
Pork	•••	•••	•••	•••		··· - 11	0	0		"	0 (0	0	5		0 0		0	0	5			U
Potntoes, R	etail	•••	•••	•••		per Cwt.	0	ō		11	0 8	3 6	0	6	3	<u>;; (</u>	0 14	0	0	3	•	;, (0 '	7
Rice	•••	•••	***	•••		per Lb.	0	0		"	0 (3	0	0		(0 0	3	0	0	2	(0 (0
Salt		•••			***	*** 11	١ŏ	Õ	^=	"	Õ (î	1			ã.			Ì			d.		
Soap	•••	•••	•••			per Cwt.	ŏ		~ •	;;	ŏ 1		0	13			1 3	0	0	12			1 1	7
Spirits :	•••	•••	•••	•••	•••	•			-	17			1				_	-]		-			
Brandy		•••	•••	•••		per Gallon	1	5	0	,,	1 10]]	5	0		1 10		1	4	0	,,		8
Gin			•••	•••		,,	ı	4		"	2 (1	0	0		1 4			19	0			4
Rum	•••		•••			,,	1	4		"	1 10) ()	1	2	6		1 7		1	2			1 1	7
3317				•••	•••	*** "	ì	2	0	"	1 10) 0	1	4	0	,,	1 10	Q	1	4		,, 1	1 1	7
Sugar		•••	•••	•••		per Lb.	0	ō		"	0 (0	0	2		0 0	3	0	0	24	" (Ō
Tea	•••	•••					ŏ	ĭ		"		ò	١ŏ	1	4		0 2	Ö	lŏ		۰.			2
Tobacco			•••	•••		•••	ŏ	5)? !!	ŏ	ŏ	١ŏ	5	3		0 2	9	lŏ	1 5				6
Wine:	•••	•••	•••	•••	•••	••• ,,	١ř	•	•	"	٠,		١	-	-	"	,	-	•	_	~	" ,	٠,	-
						per Gallon	0	17	0		1 /	5 0	0	17	0		1 5	0	0	16	0	. 1	1 8	2
European Australia		•••	•••	•••	•••	•		15	- 1	••	1 1			15		••	1 2		lő		-	••	0 17	
Australia	11			•••	•••	••• ,,		40	v	,,		, 0	ľ	w	•	,,	ن د	U		* ~	v	,, (

No. 45.—Average Rates of Wages for various Descriptions of Labour in the Provincial District of Auckland in each of the Years 1901, 1902, and 1903.

[From "Trade and Interchange," (Part III. of the Statistics of New Zealand.]

.					_									RATI	\$8 C	of 1	VA	G ES	.							
.	escr.	IPTION	OFL	ABOU	R.				1	901	•				1	902	•	-				1	903	i.		******
Farm Labourers, Ploughmen Harvesters Shepherds Stockkeepers		Board	۱ ::: :::			· .,	1 39	5 0	0	"	1 1 65 65	0	0	0 15 1 0 1 5 50 0 50 0	0 0 0	to	1 2 70 70	2 5 8 0 0	d: 0 0 0 0 0	0 1 1 50 50	0	0 0 0 0		1 1 70 70	0	0 0 0 0 0
Station Labourers Shearers Men Cooks on Stati		" "	•••		 po	per Week r 100 Sheep per Week	0 1	17	0	20*. to		0 5	0	$\begin{array}{ccc} 1 & 0 \\ 0 & 17 \\ 1 & 0 \end{array}$	0 6 0	?? ??	1 1 1		9		15 16 0	0 8 0	27 27 17	1 1 1	5 0 10	0
Artisans:— Bricklayers Carpenters Masons Plasterers Painters Smiths Wheelwrights						per Day " " " " " "		8	0 0 0 0 0 0	**, **1 **1 **1 **1 **1 **1 **1 **1 **1	0 0 0 0 0 0	12 12 12 12 10 10	0 0 0	0 10 0 7	0 0 0 0 6 0	;; ;; ;; ;; ;;	0 0 0 0	14 14 12	60000	0	10 9 10 10 7 8	0 0 0 0 0 0	27 27 27 27 27 27		12 14 11 10 10	0 0 0
Servants:— Married Coupl Board.	les (withou	t Fan	nily),	with	per Annum	60	0	0	,,	78	0	0	60 0	0	11	80	0	0	60	0	0	"	85	0	0
Married Couple Grooms, with 1 Gardeners	Board , , Serv	·			Board 	per Week " " " " per Day	0 0 0 0	15 15	0 0 0 0	17 22 27 27 27 27 27	1 1 0 0 0		00000	0.15	0 0 0 0 0 6	2* 2* 2* 10 17 17	1 1 1 0 0	5 5	000000	1 0 0	15 15 15 10 5	0 0 0 0 0 0 0 6	;; ;; ;; ;; ;;	80 1 1 1 1 0 0	5 5 0 17	0000
Miscellaneous:— General Labou Stonebreakers Seamen, with I Miners Dressmakers Milliners Storekeepers' A	Board				per 	per Day Cubic Yard per Month per Day per Week n		2 0 8 3*,	0 3 0 0 to 5 to 5	 p	6 0 1 er d	3 0 10	6 0 0	0 5 0 2 4 0 0 7 0 17 1 7 1 5	0 3 0 6 6 0 0	7* 17 27 27 27 27 27	0 6 C 1 1	$\frac{4}{16}$	600000		7 10 10 10 4	6 0	£6 to		10 5 10	600

⁽a) Without board and lodging, but lunch always provided.

No. 46.—Abstract of Meteorological Observations taken at Wellington (140 feet above sea-level) in each of the Years 1902 and 1903.

Montus.		TEMPERATO 1902.	URE OP TH	E AIR IN T	THE SHADE	•	Hum (Con Satu	EAN IDITY uplete ration 00).	Rain	PALL.
	Absolute Maximum	Absolute Minimum.	Mean.	Absolute Maximum.	Absolute Minimum.	Mean.	1902.	1903.	1902.	1903,
January	81·0 76·5 77·0 73·0 64·0 60·0 62·0 61·0 60·0	Deg. Fahr. 48:0 47:0 43:0 39:0 33:0 33:0 32:0 35:0 34:0 35:0 38:0 41:0	Deg. Fahr. 62:5 62:6 61:3 55:9 51:6 49:S 46:5 48:6 48:4 51:4 54:2 56:9	Deg. Fahr. 78-5 78-0 74-0 70-0 65-5 62-0 60-0 62-7 63-5 72-4 79-5 78-7	Deg. Fahr. 42:0 43:0 43:0 40:0 36:5 32:0 31:0 31:0 33:0 42:0 38:2 48:5	Deg. Fahr. 59:6 61:3 59:1 55:3 51:4 46:4 47:4 46:7 49:4 57:3 59:3 63:3	Per cent. 67 67 72 70 64 74 73 73 73 74 74 65	Per cent. 66 77 71 75 80 79 79 79 64 70 76	Inchec. 2:27 1:38 3:10 4:70 5:19 4:84 2:34 2:06 3:11 3:06 2:96 3:74	Inches. 3'86 1'88 1'95 4'51 8'95 3'04 7'48 9'88 4'36 0'67 5'41
FOR THE YEAR	81.0	32.0	54.1	79.5	31.0	54.6	70	74	38•75	53.80

BRITISH NEW GUINEA.

No. 1.—ESTIMATED AREA, and POPULATION (a) of each SEX, distinguishing the PRINCIPAL NATIONALITIES, in April, 1891.

ESTIMATED	Popul.	ATION IN 189	l. (a)	
AREA.	Nationality.	Males.	Females.	Тотаь.
Sq. Miles, 30,540	British Other European Polynesian Malays and Javaneso Other	No. 112 31 56 18	No. 3 8 33 —	No. 115 39 89 18
	TOTAL	228	44	272

⁽a) Exclusive of the native population, estimated to number 350,000 in 1903. No complete census has been taken since 1891.

No. 2.—Total Amount of the Public Revenue and Expenditure in each of the Years ended 30th June, 1901, 1902, and 1903.

	1901.	1902.	1903,
	Y	cars ended 30th Jun	ne.
REVENUE	£ 15,114	£ 16,868	£ 19,107
Expenditure (a)	22,849	31,346	30,102

Note.—The cost of the administration in excess of the Revenue was met from the "Accumulated Revenue Fund."
From July 1st, 1901, the expenditure has been guaranteed by the Australian Commonwealth Government.

(a) Exclusive of sums spent on the maintenance of a Government steamer ("Merric England"). The net expenditure, allowing for refunds and earnings, amounted to £6,525 in 1900-1, £7,121 in 1901-2, and £7,476 in 1902-3.

No. 3.—Gross Amount of the various Branches of the Public Revenue and Expenditure during the Year ended 30th June, 1903.

BRANCHES OF REVENUE.	GROSS AMOUNT.	Branches of Expenditure,	GROSS AMOUNT.
Customs: Import Duties Warehouse Charges Warehouse Charges Judicial Fees and Fines Native Insbour Fees Licenses (Liquor, Fishing, and Timber) Sale of Stamps Land sales and leases Registration and survey of lands Sanitary Fees Miscellaneous	£ 13,420 29 571 330 401 170 1,094 1,500 244 56 992	Salaries: Civil List Government Secretary's Department. Treasury and Postal Department Magistracy Vessels and Boats Allowances Public Works Armed Native Constabulary Gaols Land, Surveys, and Works Department. Medical Transport Printing and Stitlonery Government Stores Miscellaneous	£ 2,679 } 663 { 2,255 3,968 2,371 782 2,572 3,608 1,959 } 3,808 1,573 931 743 1,087 1,103
TOTAL	19,107	Toral	30,102

Note.—The above figures are exclusive of the receipts and expenses of the Government steamer "Merric England. See note (a) to previous table.

No. 4.—Public Debt outstanding at the end of each of the Years 1901, 1902, and 1903:—£2,378.

No. 5.—TOTAL NUMBER and TONNAGE of BRITISH and FOREIGN VESSELS (other than Coasting Craft) Entered and Cleared in each of the Years ended 30th June, 1901, 1902, and 1903.

			ENTE	RED.					CLEA	RED.				
YEARS ENDED 30TH JUNE.		risii.	Fort	EIGN.	То	Total.		Total.		British.		eign.	Ton	AL.
	Vessels.	Tons.	Vessels.	Tons.	Vessels.	Tons.	Vessels.	Tons.	Vessels.	Tons.	Vessels.	Tons.		
1901 1902	134 88	23,801 24,205	_	_	134 88	23,801 24,205	113 97	23,178 27,911	_	_	113 97	23,178 27,911		
1903	114	23,744	_	_	114	23,744	111	27,146	_	_	111	27,146		

Notes.—The Ports of Entry and Clearance are Port Moresby, Samaria, and Daru.

The total number and tonnage of vessels (all British) that entered and cleared coastwise were:—

In 1900-1, 581 vessels of 13,440 tons

1901-2, 993 " " 32,026 " " " 34,249 ", " " 34,249 ",

No. 6.—Total Value of Imports and Exports of Merchandise and of Bullion and Specie in each of the Years ended 30th June, 1901, 1902, and 1903.

	Y				IMPORTS.		Exports.						
ENDI	YEAI ED 30TI		Е.	Merchandise.	Bullion and Specie.	Total.	Merchandise.	Bullion and Specie.	Total,				
1901	•••	•••		£ 71,618	£	£ 71,618	£ 16,733	£ 32,926	£ 49,659				
1902	•••	•••	•••	70,817	_	70,817	26,086	42,214	68,300				
1903	•••	•••		62,367	_	62,367	22,568	40,323	62,891				

No. 7.—VALUE of PRINCIPAL ARTICLES IMPORTED (including SPECIE) in each of the Years ended 30th June, 1901, 1902, and 1903.

					İ		IMPORTS.	
PRINCIP	al Ar	TICLES	3.			1901.	1902.	1903.
							Years ended 30th June.	*
Alccholic Liquora						£ 3,245	£ 3,691	£ 2,080
Boats and Launches	•••	•••	•••			2,256	1,324	670
Drapery	•••	•••	•••	•••	•••	6,409	6,148	5,338
Flour	•••		•••	•••		983	1,410	1,467
Hardware	•••		•••			1,989	1,743	1,204
Machinery, Lining	•••	•••			•••	5,063	709	1,582
Meat, Preserved		•••			•••	5,751	7,908	6,688
Rice	•••		•••	•••		1,768	5,211	7,414
Timber	•••		•••	•••	!	2,122	1,441	1,621
Tobacco (Trade)		•••		•••	•••	4,631	5,501	3,005
Specie		•••				_	_ [_

No. 8.—Value of Principal Articles Exported (including Bullion) in each of the Years ended 30th June 1901, 1902, and 1903.

									Exports.	
	Pr	INCIPA	L Ant	icles.				1901.	1902.	1903.
								Ye	ears ended 30th June.	
								£	£	£
Beche-de-Mer	•••							1,693	3,726	6,892
Copra					•••			2,527	4,630	3,782
India-rubber								855	927	1,029
Sandalwood						•••		2,957	8,353	1,491
Shells (Mother	of Pe	arl, Bla	ick Lij	, Naut	ilus, &	:c.)		- 6,699	4,368	2,443
Gold	•••	•••		•••	•••	•••		32,926	42,214	40,323
	To	TAL V POR	ALUE TED (i				Ex- }	19,659	68,300	62,891

No. 9.—RATES of CUSTOMS DUTIES LEVIED on the PRINCIPAL DUTIABLE ARTICLES IMPORTED and TOTAL AMOUNT of CUSTOMS REVENUE paid into the Treasury, during the Year ended 30th June, 1903.

PRINCIPAL DUTIABLE ARTICLES. RATES OF DUTY LEVIED DURING THE YEAR ENDED 30TH JUNE, 1903.
IMPORT DUTIES.
£ s. d.
Ale, Beer, Porter, Cider, and Perry :
In Wood per Gallon 0 0 6 Bottles per six reputed Qts. 0 0 9
Bacon and Hams per six reputed Ots. 0 0 9
Butter
Cheese per Lb. 0 0 1
Cocon and Chocolate 0 0 2
Coffee, Raw and Roasted 0 0 2
[Drapery, including Apparel and all Materials]
composed wholly or in part of Cotton, Silk, and rat, 10%
Linen, Wool, or other Woven Fabric
Glass and Glassware 10°/ ₃ Hardware, Ironmongery, and Hollow-ware , 10°/ ₃
Hardware, Ironmongery, and Hollow-ware , 10%, (Perfumed, 10% ad val.;
Benzine and Naphtha,
1 6d per gall to 30th
On August, 1903, then 1d.
per gall.; Other oils
δd , per gall.
Powder, Sporting per Lb. 0 0 3
Rico per Ton 0 10 0
Soap per Cwt. 0 4 8
Spirits per Proof Gallon 0 11 0 (a)
Sugar per Cwt, 0 2 4 Ten per Lb, 0 0 2
Tea per Lb. ' 0 0 2
Tobacco:
17 manufactured 0 1 ft
onmanufactured
October, 1903, then
"Trade" 1s. 6d. per 26 sticks
or figs not exceeding
L 1 lb. in weight.
Manufactured 0 3 0
Cigars and Cigarettes (including wrappers) , 0 4 0
Wine per Gallon Australian, 2s.;
Wine per Gallon Australian, 2s.; Other, 4s.
(Other, 12.
Wanter Average on Cremone Proporty Date
TOTAL AMOUNT OF CUSTOMS REVENUE PAID
INTO THE TREASURY

Note.—There are no Export Duties levied in British New Guinea.

(a) No allowance for under proof.

No. 10.—Number of Letters, Packets, and Newspapers Received and Despatched in each of the Years ended 30th June, 1901, 1902, and 1903.

YEAI	Let	TERS.	PAG	KETS.	NEWSPAPERS.			
ENDED 3	Received.	Despatched.	Received.	Despatched.	Received.	Despa tched .		
1901	 21,372	19,558	1,020	1,503	18,191	4,723		
1902	 25,471	25,930	1,507	2,002	19,558	5,089		
1903	 28,251	26,863	1,735	1,366	30,711	7,878		

No. 11.—ABSTRACT of METEOROLOGICAL OBSERVATIONS taken at PORT MORESBY (126 feet above sea-level) in each of the Years 1902 and 1903 (so far as can be stated).

	Темре	RATURE OF TH	E AIR IN THE	Shade.	RAIN	FALL,
Months.	190	02.	190	03.		
	Absolute Maximum.	Absolute Minimum.	Absolute Maximum.	Absolute Minimum.	1902.	1903.
January	Deg. Fah.	Deg. Fah.	Deg. Fah. 94	Deg. Fah.	Inches.	Inches.
February			90	73	Systematic	10.6
March	obs	ematic erva-	91	73	observa- tions were	15.9
April	take	s were n from	89 ,	74	taken from July 1st,	1.6
May	Ju 1	ly 1st, 902.	87	71	1902.	5.3
June]		86	73	l	0.2
July	80	70	85	72	0.1	0·1
August	81	71	88	72	0.1	0.0
September	86	70	89	71	0.0	1.4
October	89	70	90	70 .	0.0	0.3
November	88	. 70	91	78	0.0	0.0
December	90	75	90	73	2·1	9-9
For the Year		_	94	70	_	50.0



FIJI.

No. 1.—Area, and Population of each Sex according to the Census taken in each of the Years 1891 and 1901, and as estimated on 31st December, 1903.

4		Valva			POPULATION.	
AREA.		YEARS.		Males.	Females.	TOTAL.
Sq. Miles, 7,740	{ 1	891 (Census) 901 ,,	 	66,367 66,874 68,036	54,813 53,250 53,038	121,180 120,124 121,074

No. 2.—Number of Births, Deaths, and Marriages in each of the Years 1901, 1902 and 1903.

•			1901.			1902.		1903.			
		BIRTHS.	DEATHS.	Marriages.	BIRTHS.	DEATHS.	Marriages.	BIRTHS.	DEATHS.	MARRIAGES.	
Europeans		62	30	20	89	32	30	93	50	23	
Fijians	•••	3,362	4,258	1,165	3,479	3,933	1,109	3,244	5,725	1,027	
Indians	•••	629	369	404	607	294	373	730	570	349	
Rotumans		110	160	41	C	innot be st	ated.	108	110	31	
Others	•••	53	38	36	57	47	40	51	96	29	
TOTAL	•••	4,216	4,855	1,666	_		_	4,226	6,551	1,459	

No. 3.—Number of Indian and Polynesian Labourers introduced into and sent away from Fiji in each of the Years 1901, 1902, and 1903.

		Varan		İ	Indian and Polynesian Labourers.			
		YEARS	5.		Arrived.	Departed.		
190	1	•••	•••		No. 2,521	No. 561		
190	2		•••		(a) 1,585	545		
190	3	•••	•••		1,972	(a) 579		

(a) Indians only.

No. 4.—Number of Primary Schools and of Scholars in Average Attendance in each of the Years 1901, 1902, and 1903.

						Schools.		
		Years	•	-	State-aided.	Private.	Total.	- Scholars in Average Attendance, (a)
				<u> </u>	No.	No.	No.	No.
1901	•••	•••	•••		2	1,574	1,576	25,472
1902	•••	•••	•••		2	1,547	1,549	26,517
1903	•••	•••	•••		2	1,492	1,494	21,093

Note.—Most of the above schools are Wesleyan Mission Native Schools.

(a) The sex of the scholars cannot be stated.

346 Fiji.

No. 5.—Number of Persons Apprehended or Summoned, Convicted, and Acquitted in each of the Years 1901, 1902, and 1903.

Number of Persons Apprehended or Summoned (1901 1902 1903 1903									
	YEARS.	Number of Persons Convicted.							
J		For Larceny,	For other Offences against Property.	For Offences against the Person.	For Offences against Masters and Servants Acts, including Acts relating to Indentured Coolies.	For other Offences.	TOTAL.	NUMBER OF PERSONS ACQUITTED OR DISCHARGED.	
	1901	280	93	426	2,680	2,250	5,729	2,410	
In Inferior Courts (a)	1902	268	127	466	2,370	1,876	5,107	2,215	
Į	1903	232	70	525	2,520	1,808	5,155	2,270	
1	1901	_	6	27		7	40	37	
In Superior Courts {	1902	2	1	29	_	7	39	38	
l	1903	_	1	20	_	10	31	(b) 74	

⁽a) Including Provincial Courts held under "Native Regulations."(b) Including 1 person found to be insane.

No. 6.—Total Net Amount of the Public Revenue and Expenditure in each of the Years 1901, 1902, and 1903.

	1901.	1902.	1903.
REVENUE	£ 113,853 104,973	£ 132,513 113,341	£ 138,167 124,948

⁽a) Inclusive of Payments made towards the Redemption of Debt.

No. 7.—NET AMOUNT of the various BRANCHES of the PUBLIC REVENUE and EXPENDITURE during the Year 1903.

BRANCHES OF REVENUE.	NET AMOUNT.	Branches of Expenditure.	NET AMOUNT.
Customs: Import duties	£ 84,135 1 5,832 1,301 5,847 19,140 785 1,943 2,214 429 213 1,179 4,809 696 485 1,548 2,055 380 1,428 590 200 535 1,473	Governor and Legislature Colonial Secretary Audit Office Treasury Customs Cust	\$\\ \frac{\x}{2},715\\ \frac{2}{2},195\\ \tag{701}\\ \frac{3}{4}40\\ \frac{3}{6}48\\ \frac{2}{2}311\\ \frac{1}{8}69\\ \frac{6}{6}373\\ \frac{6}{3}258\\ \frac{8}{8},063\\ \frac{8}{2}43\\ \frac{9}{929}\\ \frac{3}{897}\\ \frac{1}{1},915\\ \frac{9}{2}18\\ \frac{1}{1}11\\ \frac{3}{4},903\\ \frac{2}{3},286\\ \frac{3}{3},23
TOTAL	138,167	TOTAL	124,948

်ပ

No. 8.—Total Amount of Public Debt outstanding at the end of each of the Years 1901, 1902, and 1903, with the RATE of INTEREST payable thereon.

RATE OF INTEREST.	AMOUNT OF P	UBLIC DEBT OUT	PSTANDING AT
	1901.	1902.	1903.
Imperial Loan not paying interest	 £ 93,396	£ 92,355	£ 91,315
41 per cent	 102,700	98,900	95,200
TOTAL	 196,096	191,255	186,515

No. 9.—Number and Tonnage of British and Foreign Vessels Entered and Cleared in each of the Years 1901, 1902, and 1903.

					ENTI	ERED.					CLEA	RED.		
Y	Cears.		Bri	TISII.	For	EIGN.	То	TAL.	Bri	TISH.	For	EIGN.	То	TAL.
			Vessels.	Tons.	Vessels.	Tons.	Vessels.	Tons.	Vessels.	Tons.	Vessels.	Tons.	Vessels.	Tons.
1901	•••		96	93,251	21	12,460	117	105,711	94	88,752	18	10,838	112	99,590
1902	•••	•••	127	167,184	13	6,919	140	174,133	120	167,132	15	8,390	135	175,522
1903	•••	•••	121	161,378	15	6,761	136	168,139	122	162,397	14	5,672	136	168,069

No. 10.—Total Number and Tonnage of Sailing and of Steam Vessels of each Nation Entered and Cleared during the Year 1903.

				ENTI	ERED.					CLEA	ARED.		
NATIONALI OF VESSELS		SAII	JING.	ST	EAM.	То	TAL.	SAII	LING.	ST	EAM.	То	TAI.
•		Vessels.	Tons.	Vessels.	Tons.	Vessels.	Tons.	Vessels.	Tons.	Vessels.	Tons.	Vessels.	Tons.
British		15	8,623	106	152,755	121	161,378	15	8,713	107	153,684	122	 162,397
Norwegian	•••	8	4,994	3	585	11	5,579	6	3,891	3	583	9	4,476
American	•••	4	1,182	-	_	4	1,182	5	1,196	_		5	1,196
TOTAL		27	14,799	109	153,340	136	168,139	26	13,800	110	154,269	136	168,069
				,	'					i			

No. 11.—Total Number and Tonnage of Sailing and Steam Vessels Entered and Cleared at each Port, with Cargoes and in Ballast, during the Year 1903.

				ENT	ERED.					CLE	ARED.		
Ports.		SAII	LING.	ST	EAM.	То	TAL.	SAI	LING.	ST	EAM.	То	TAL.
		Vessels.	Tons.	Vessels.	Tons.	Vessels.	Tons.	Vessels.	Tons.	Vessels.	Tons.	Vessols.	Tons.
Levuka		15	5,916	14	16,863	29	22,779	15	6,183	15	17,054	30	23,237
Suva		12	8,883	69	109,948	81	118,831	11	7,617	77	116,610	88	124,227
Lautoka	•••	-	-	26	26,529	26	26,529	_	-	18	20,605	18	20,605
TOTAL	•••	27	14,799	109	153,340	136	168,139	26	13,800	110	154,269	136	168,069

Note.—The number and tonnage of vessels entered and cleared from and to various countries, with cargoes and in ballast, cannot be given.

348 FIJI.

No. 12.—TOTAL VALUE of the IMPORTS and EXPORTS of MERCHANDISE and of BULLION and Specie in each of the Years 1901, 1902, and 1903.

					Imports.			Exports.	
	YEAI	rs.	;	Merchandise.	Bullion and Specie.	Total.	Merchandise.	Bullion and Specie.	Total.
				£	£	£	£	£	£
1901		•••	•••	351,183	30,401	381,584	548,805	-	548,805
1902		•••	•••	526,847	25,528	552,375	535,171	_	535,171
1903	•••	•••	•••	489,095	40,196	529,291	554,707	93	554,800
				[

No. 13.—TOTAL VALUE of IMPORTS and EXPORTS (including Bullion and Specie) from and to EACH COUNTRY, distinguishing the EXPORTS of DOMESTIC and OTHER PRODUCE, during the Year 1903.

		Exports.	
Countries.	IMPORTS.	Produce of Produce of other Countries.	TOTAL
United Kingdom	£ 30,567	12,132	£ 12,132
British Possessions: India	14,469 372,456 2,628 ————————————————————————————————————	105,610 19,595 5 407,952 81 14 93	105,610 19,595 5 407,952 81 14 93
TOTAL BRITISH POSSESSIONS TOTAL BRITISH EMPIRE	481,156 511,723	533,350	533,350 545,482
Foreign Countries: Azores	7,504 78 3,094 6,595 297	3,234 1,499 4 4,554 27 9,318	3,234 1,499 4 4,554 27 9,318
TOTAL	529,291	541,704 13,096	554,800

No. 14.—TOTAL VALUE of IMPORTS and EXPORTS (including Bullion and Specie) and Amount of Import and Export Duties Collected at each Port during the Year 1903.

	Ports.			Imports.	EXPORTS.	IMPORT DUTIES COLLECTED.	EXPORT DUTIES COLLECTED.
Levuka .				£ 114,224	£ 95,309	£ 22,912	£ —
Suva		••		278,742	333,388	53,359	-
Lautoka .				96,129	126,010	7,864	_
Port not state	d	•••		(a) 40,196	(b) 93		1
	TOTAL	•••	•••	529,291	554,800	84,135	1

⁽a) Value of specie imported, on which no duty was levied.
(b) Value of specie exported.

No. 15.—Total Value of Principal Articles (including Bullion and Specie) Imported during the Year 1903.

PRINCIPAL ARTICLES.	VALUE.	PRINCIPAL ARTICLES.	VALUE.
Bacon and Hams Bags and Sacks Beer in Wood and Bottle Bolts and Nuts Books Boots and Shoes Bran and Pollard Breadstuffs and Biscuits Butter and Ghee Casksand Tanks for Exporting Molasses, &c. Coment Cool Copra Copra Cordage Cutlery Dholl and Gram Drapery Drugs Fish Fish Furniture Glassware and Crockery Grain: Rice Grease Hardware (see also "Bolts and Nuts" and "Nails") Hollow-ware Iron: Bar, Rod, Sheet, Rails, and Pipes	£ 2,110 11,530 4,123 1,698 2,203 4,767 2,707 35,934 1,315 2,860 21,512 12,998 3,131 3,016 1,972 78,478 6,539 6,358 2,737 2,957 12,312 2,6532 44,449 602	Machinery: Agricultural Sewing Machines Other kinds Manure Matches Meats (see also "Bacon and Hams") Nails Oil: Kerosene Other Paints Ship-chandlery Spirits, other than Methylated Stationery Timber, Rough, Dressed, and "Case" Tobacco of all kinds, including Cigars and Cigarettes Umbrellas and Parasols Vegetables and Green Fruit, including Beans, Pease, and Peasemeal Wines Woodenware (See also "Furniture") Bullion and Specie: Specie	£ 4,733 1,155 37,941 7,323 1,431 11,868 1,763 7,458 6,329 2,568 2,490 6,742 4,229 1,409 21,212 5,763 757 4,507 1,835 1,141 40,196
Galvanised Manufactures Jewellery Leatherware Live Stock	10,155 2,950 2,887 9,128	TOTAL VALUE OF ALL ARTICLES IMPORTED (INCLUDING BULLION AND SPECIE)	529,291

Note.—The Countries from which the articles were imported cannot be stated.

No. 16.—QUANTITIES and VALUE of PRINCIPAL ARTICLES (including BULLION and SPECIE) EXPORTED to VARIOUS COUNTRIES during the Year 1903.

ARTICLES, AND COUNTRIES TO WHICH EXPORTED.	Quantities.	Value.	ARTICLES, AND COUNTRIES TO WHICH EXPORTED.	Quantities.	Value,
Bêche-de-mer: New South Wales	Cwts. 688	£ 2,572	Peanuts: New South Wales New Zealand Samoa	- :	£ 5 351 4
Cocoanuts: New South Wales New Zealand Dominion of Canada	=	958 82 10	Total	• • •	360
Total		1,050	Pearl Shells: New South Wales New Zealand	Cwts. 285 —	1,083 2
Copra:	Tons.	10.100	Total	285	1,035
Ünited Kingdom New South Wales New Zealand Azores Wallis Island Tonga	1,234 7,688 48 294 451	12,132 82,197 480 3,234 4,514 1,492	Spirits (Colonial Distilled): New Zealand	Gallons. 4,946	374
Total	9,851	104,049	Sugar: Victoria New South Wales New Zealand Other Foreign Countries	Tons. 2,150 418 43,869	19,350 3,706 383,230 33
Fruit, Green: New South Wales South Sea Islands		8,945	Total	46,438	406,319
New Zealand Other British Possessions Total		22,934 281 32,162	Tea: British Possessions Foreign Countries	Lbs, 85 164	7 8
			Total	249	15
Grain: Naize: New South Wales Wallis Island	Bushels. 6,792 8	1,054	Bullion and Specie:		93
Total	6,800	1,055	TOTAL VALUE OF ALL ARTICLES EXPORTED (INCLUDING BULLION (AND SPECIE).	£55	4,800

350. FIJI.

No. 17.—RATES and AMOUNTS of CUSTOMS DUTIES levied upon PRINCIPAL DUTIABLE ARTICLES IMPORTED, and on all DUTIABLE ARTICLES EXPORTED, during the Year 1903.

	ARTICLES.	_	RATES OF DUTY LEVIED DURING THE YEAR 1903.	Amount Received.
Ime	PORT DUTIES.		·	£
Bacon and Hams	•••	per Lb.	2 <i>d</i> .	462
Beer and Ale		{ per Doz. Qts. } per Gallon	2s. 1s.	1,572
Biscuits		per Lb.	Sweetened and Fancy, $1d$.; Other, $\frac{1}{2}d$.	1,926
Boots and Shoes		per Pair	India-rubber, 6d.; Other, 3d. to 2s. (ac-	1,254
Butter and Ghee (a)		per Lb.	1d.	1,010
Breadstuffs			Flour, 1l. per ton (2,000 lbs.); Other, 121 per cent. ad val.	3,084
Dholl and Gram		per Ton	Cotton in the piece (b):	609
Drapery			Not exceeding 36 ins. in width, 1d. per yd. For every additional 36 ins. or portion thereof, in width, 1d. per yd.	15,677
Drugs (other than Op	oium)	ad val.	Other, 12\(\frac{1}{2}\) per cent. ad val. 12\(\frac{1}{2}\) per cent.	640
Fish	•••		Dried, Salt, Preserved, and Chilled, 1d. per } lb.; Other, 121 per cent. ad val.	1,637
Grain, Rice		per Ton	21.	2,572
Hardware, Cutlery, Nails, Bolts, and N		-ware (Including	Agricultural Tools. Free from 1st September, 1903; Nails, exceeding 1 in. in length, 3s. per cwt.; Bolts and Nuts, ½d. per lb. (c); Other 12½ per cent. ad val.	5,953
Iron, Galvanised: Rars, Rods and Sh	ieets	per Ton	Wire:	299
Manufactures	•••		Fencing, 2s. per cwt. Barbed, 3s. Tanks, 10s. each; Other Manufactures, 121 per cent. ad val. (i)	1,322
Meats (see also "Baco	on and Hams'	')	Dried, Salt, Preserved, and Chilled, 1d. per lb.; Other, 121 per cent. ad val.	1,932
Oil (d):		6-11	Not loss than 1000 tout 9d . Other 1. 8d	6,527
Kerosene Other		per Gallon	Not less than 100° test, 9d.; Other, 1s. 3d. [Medicinal, 12½ per cent. ad ral.; Other, in bottle, 12½ per cent. ad val.; in bulk, 9d.]	1,931
			(per gallon. (g)	11.000
Spirits (other than M	lethylated)	per Proof Gallon	14s. (Under proof, 14s. per liquid gallon)	11,026
Sugar		per Lb.	$\frac{1}{2}d$. to 1st September, 1903, then $\frac{1}{4}d$.	362
Timber			Dressed, 2s. per 100 sup. ft.; (e) Undressed, 1s. 6d. per 100 sup. ft.; (e) (f) Sandalwood, Free.	3,070
Tobacco: Unmanufactured Manufactured		per Lb.	1s. Cigars and Cigarettes, 5s.; Other, 3s.	6,446
Wine: Sparkling Other	p	er six reputed Qts per Gallon	Bordeaux (Claret) and Australian, 2s.; } Other, 4s.	535
	TOTAL .	AMOUNT OF DUTY	RECEIVED ON ALL ARTICLES IMPORTED	84,135
Da	PORT DUTIES	1		
		71		i i
Silver Coin over 101.			British, 2½ per cent. ad val. (h)	1

⁽a) The importation of oleomargarine, butterine, or similar substitutes for butter is prohibited.
(b) Including articles made principally of cotton.
(c) Bolts and nuts imported with, and belonging to, steel railway sleepers, and iron and steel rails and fish plates, may be imported Free of duty.
(d) The importation of all refined mineral oils (except gasoline or painters' spirit) which give off an inflammable vapour at a temperature of less than 78° Fah. is prohibited.
(e) The duty on timber to be computed on a thickness of 1 inch, and to be in proportion for any greater thickness. Any thickness under 1 inch to be reckoned as 1 inch.
(f) Timber, undressed, cut for cases not exceeding 3 feet in length, for exporting fruit, Free.
(g) Mineral cils, used as fuel for oil engines, free of duty.
(i) Only British coins are current at their storling value.
(i) Machinery used in the manufacture of tobacco, electric apparatus, iron drums and cylinders for exporting molasses and spirits, and cylinders for importing gas or ammonia, Free from 1st September, 1903.

351

No. 18.—Number of Post Offices and Estimated Number of Letters, Newspapers, Parcels, &c., Dealt with in each of the Years 1901, 1902, and 1903.

FIJI.

Deliyery,	YEARS.	LETTERS AND POST CARDS.	Book Packets, Samples, and Circulars.	Parcels.	Newspapers.
	1901	No. 293,292	No. 34,089	No.	No. 180,899
Internal	1902 1903	342,289 371,270	34,223 34,533	_	221,755 222,321
External (from and to places out-	1901 1902	152,192 195,447	24,534 36,071	2,788 2,911	157,298 180,413
side the Colony).	1903	243,876	36,554	3,804	188,766
TOTAL	1901 1902	445,484 537,736	58,623 70,294	2,788 2,911	338,197 402,168
, (1903	615,146	71,087	3,804	411,087

Note.—A telephon- line is open between Suva and Lautoka—a distance of 125 miles, and a telegraph line from Suva to Levuka—a distance of 54 miles.

There were 40 Post offices open at the end of each of the above years.

No. 19.—Number of Money Order Offices, and Amount of Money Order Transactions between the Colony and Places Abroad in each of the Years 1901, 1902, and 1903.

77		ļ	Number of	Money	ORDERS.
115	ARS.		MONEY ORDER OFFICES,	Issued.	Paid.
1901			2	£ 5,881	£ 886
1902	•••		2	6,396	1,039
1903	•••		7	7,656	908

No. 20.—EXTENT of CROWN LANDS GRANTED and SOLD in each of the Years 1901, 1902, and 1903, and TOTAL EXTENT ALIENATED up to the end of each of those Years.

	1901.	1902.	1903.	
Extent granted Acres		Nil.	1,038	
,, sold ,, TOTAL AREA ALIENATED AT END OF YEAR ,,	Nil. 	424,157	425,245	
 Total alla allimatile at into or that "	121,110	121,101	120,210	

No. 21.—Approximate Acreage under Principal Crops owned by Europeans in each of the Years 1901, 1902, and 1903.

YEARS.	Bananas.	Cocoa- nuts.	Сотток.	MAIZE.	PINE- APPLES.	Rice.	SUGAR CANE.	TEA.	Товассо.	Yамs.
1901	Acres. 3,115	Acres. 25,244	Acres.	Acres. 1,158	Acres. 122	Acres. 1,992	Acres. 26,393	Acres. 236	Aores, 321	Acres. 245
1902	. 3,210	25,728	_	575	56	3,610	27,279	210	143	249
1903	3,242	22,426	4	1,047	89	3,118	33,304	210	38	240
						_				

Note.—The above figures refer to the extent of land under cultivation by Europeans only. It is stated in the original returns that "some planters refuse to furnish particulars of their cultivation."

352 FIJI.

No. 22.—Number of Various Kinds of Live Stock (owned by Europeans and Indians) in each of the Years 1901, 1902, and 1903.

.		1		
No.	No.	No.	No.	No.
2,455	24,320	1,210	1,638	14,860
3,017	20,212	1,014	1,790	13,659
3,140	19,330	720	1,902	15,357
	2,455 3,017	2,455 21,320 3,017 20,212	2,455 24,320 1,210 3,017 20,212 1,014	2,455 24,320 1,210 1,638 3,017 20,212 1,014 1,790

No. 23.—Average Prices of Various Articles of Use or Consumption in each of the Years 1901, 1902, and 1903.

						Average Prices.			
		ARTI	oles.			1901,	1902.	1903,	
Wheat Wheaten Flour Wheaten Bread Horned Cattle Horses Sheep Goats Eggs Milk Butter, Fresh , Salt Potatoos Bacon and Ham Beef, Salt , Fresh Mutton Pork Rice , Coolie Coffee Tea Sugar (White) Salt Sugar (White) Salt Sugar (White) Salt Sugar (White) Salt Sugar Sugar Sugar Sugar Sugar Beer Tobacco					mp. Bushel. ver 100 Lbs. per Lb Each " " per Doz. per Quart per Lb per Cut. per Lb per Gall per Gall.	7s. 12s. 6d. 2d. 1l. 10s. to 5l. 15l. ,, 30l. 20s. ,, 30s. 5s. ,, 10s. 20s. ,, 30s. 1s. 6d. 3\forall d. to 4d. 1s. 3d. 1s. 3d. 1d. to 1s. 8s. ,, 14s. 4d. 4d. to 8d. 6d. ,, 8d. 2d. 1s. 6d. 1s. 6d. 1s. 6d. 1s. 6d. 1s. 6d. 1s. 6d. 1s. 6d. 1s. 6d. 1s. 5s. 1l. 10s. 6s. 3d. 5s. 6d.	7s. 6d. 15s. 2d. 11. 10s. to 6l. 15l. ,, 30l. 20s. ,, 30s. 5s. ,, 10s. 20s. ,, 30s. 1s. 6d. 3\frac{1}{2}d. to 4d. 1s. 3d. 1s. 10s. 1s. 1d. 5d. 4d. to 8d. 6d. ,, 8d. 8d. 2\frac{1}{2}d. 1s. 6d. 3d. 1s. 6d. 1s. 6d. 1s. 6d. 3d. 2\frac{1}{2}d. 1s. 6d. 1s. 6d. 1s. to 2s. 9d. 2\frac{1}{2}d. to 3d. 1d. 1l. 5s. 1l. 10s. 6s. 3d. 6s.	7s. 6d. 15s. 2d. 3l. to 6l. 15l., 40l. 30s., 35s. 6s., 10s. 1s. 6d. 3½d. to 4d. 1s. 6d. to 1s. 9d. 1s. 3d. 1s. 1d. 5½d. 6d. 8d. 8d. 8d. 3d. 2½d. 1s. 3d. to 2s. 9d. 1s. to 2s. 9d. 1s. to 2s. 9d. 1s. to 3d. 1d. 1d. 1d. 1d. 1d. 1d. 1d. 1d. 1d. 1	
,, Fijian L Cigars, Fijian ,, Imported	eaf 		•••	 	per"100	1s. 6d. 10s. 17s. 6d.	1s. 3d. 10s. 16s. 6d.	1s. 10s. 17s. 6d.	

No. 24.—Average Rates of Wages for various Descriptions of Labour in each of the Years 1901, 1902, and 1903.

•	ì		;		RATES OF WAGES.			
DE	SORIPTION	OF LAI	BOUR.		1901.	1902.	1903.	
Indians	work):			per Annum per Day per Annum	71, to 141. 1s. 61. to 81.	10l. tv 20l. 1s. 7l. to 10l.	101. to 241. 1s. 71. to 101.	
~		 		per Annum	18 <i>l. to</i> 30 <i>l.</i> 10 <i>l.</i> " 14 <i>l.</i>	18l. to 30l. 14l. " 18l.	18l. to 30l. 14l. " 24l.	
Blacksmiths Painters Native		···		per Day ,, ,, ,, ,, per Month	10s. to 14s. 12s. 10s. 4s. 10s. 2l. to 5l.	10s, to 14s, 13s, 10s, 4s, 12s, 2l, to 5l,	12s, to 14s, 4l, per week. 8s, 4s, 11s, 2l,	

FIJI. 353

No. 25.—Abstract of Meteorological Observations taken at Suva (a) in each of the Years 1902 and 1903.

		•		Темр	ERATURE (OF THE AI	R IN THE S	HADE AT) а.м.		
Months.				1902.			1903.		Rainfall.		
				Absolute Maximum.	Absolute Minimum.	Mean.	Absolute Maximum.	Absolute Minimum.	Mean.	1902.	1903.
January				 Deg. Fahr. 92.0	Deg. Fahr. 68.2	Deg. Fahr.	Deg. Fahr. 90·0	Deg. Fahr 69:8	Deg. Fahr.	Inches.	Inches. 3.53
February	•••	•••		 90-1	70.8	83	87.6	67:0	81	17:39	4.10
March	•••	•••		 91.1	67:0	78	89:5	68:3	79	20.33	23.01
April	•••			 94.0	65.0	79	89.8	65.0	78	11.26	13.49
May	•••	•••		 89.0	66.0	76	86.2	64:5	76	12.53	2.64
June	•••			 \$20	60.2	73	88.8	64.5	75	3 36	1.45
July	•••	•••		 84.0	20.0	72	89.3	59.3	72	3.80	2.40
August	•••			 85.0	63-1	71	8ñ·5	61:5	74	8.51	2.21
September	r		•••	 86.0	58.0	72	87:3	62.3	74	7.40	6.46
October				 86.0	62.0	74	88 0	67:0	79	4.72	6.70
November				 86.0	65.5	77	88.3	61:5	79	3-13	10.02
December				 87.0	68.0	80	96.5	68.3	\$2	5:47	4.78
	For th	e Yea	R	 94.0	58.0	76	96.5	59.3	77	102:35	81.09

⁽a) The height of the barometer above mean sea-level was 10 feet, and that of the rim of the rain-gauge, 34 feet.

FALKLAND ISLANDS.

No. 1.—ESTIMATED AREA, and POPULATION of EACH SEX according to the CENSUS taken in each of the years 1891 and 1901, and as estimated on 31st December, 1903.

ESTIMATED	YEARS.	Population.			
AREA.	1 EARS.	Males.	Females.	Total	
Square Miles.	1891 (Census)	No. 1,086	No. 703	No. 1,789	
6,500	1901 (,,) 1903 (Estimated)	1,203 1,167	840 877	2,043 2,044	

No. 2.—Number of Births, Deaths, and Marriages in each of the Years 1901, 1902, and 1903.

1901 68 15 13 1902 57 19 1903 68 31	Years.	Віктнѕ.	DEATHS.	is. Marriages.		
Not stated.	1901	68	15	13		
1903 68 31	1902	57	19) ×		
	1903	63	31	Not stated.		

No. 3.—Number of Government and Private Schools, Number of Scholars of each Sex on the Rolls, and Number in Average Daily Attendance, in each of the Years 1901, 1902, and 1903.

DESCRIPTION OF SCHOOLS.	Number of	Seno	DLARS ON THE	Roll.	AVERAGE ATTENDANCE OF
DESCRIPTION OF SCHOOLS.	Schools.	Males.	Females.	TOTAL.	SCHOLARS.
			1901.		
Government Private:	2	75	67	112	99
Roman Catholic Falkland Islands Company (Darwin)	1	16 14	33 1	79 18	51 16
Тотац	4	135	101	239	166
			1902.		
Government Private:	2	77	75	152	108
Roman Catholic Falkland Islands Company (Darwin)]]	16	Not str	ited, 25	, 21
Тотац	1	_	_	_	_
	- chappens		1903.		
Government ·	2	77	57	134	113
Roman Catholic Falkland Islands Company (Darwin)	1 1	43	31	77 t stated.	66
Total	4	_	_		_
J			<u> </u>	•	<u> </u>

Note.—In 1903, there was a travelling schoolmaster approved by the Falkland Islands Company, not aided by the Government, and 3 travelling schoolmasters on East and West Falklands supported by the Government The number of scholars on the rolls of these travelling schoolmasters was 103.

No. 4.—Number of Persons Apprehended or Summoned, Convicted, and Acquitted in each of the Years 1901, 1902, and 1903.

Number of Person	s Ap	PREHENDED OR S	SUMMONED	*** ***	·· ·· ··	{ 1901 1902 1903	34 50 94
			N	Number of Persons			
		YEARS.	For Offences against Property.	For Offences against the Person.	For other Offences.	Total.	ACQUITTED OR DISCHARGED.
		1901	2	8	25	30	3
In Inferior Courts	•••	1902	6	s	24	38	12
		1903	5	1	82	88	2
		1901	-	ı	-	1	_
In Superior Courts	•••	1902		_			_
		1903	2	2		. 4	

No. 5.—Total Amount of Revenue and Expenditure in each of the Years 1901, 1902, and 1903.

£ £ £ Revenue (a) 15,476 16,070 17,393 Expenditure 17,639 14,790 14,346		į	1901.	1902.	1903.
		•	£	£	£
EXPENDITURE 17,639 14,790 14,346	Revenue (a)		15,476	16,070	17,393
	EXPENDITURE		17,639	14,790	14,346

Note.—The figures in the above table are exclusive of advances made and repaid.

(a) Exclusive of revenue from land sales; see note (a) to the next table.

No. 6.—Gross Amount of the various Branches of the Public Revenue and Expenditure during the Year 1903.

BRANCHES OF REVENUE.	Gnoss Amount.	BRANCHES OF EXPENDITURE.	GROSS AMOUNT.
Customs: Import Duties Export Port, Harbour, and Tonnage Dues Licences and Internal Revenue Pees of Court and Offices, &c. Rents, inclusive of Lands Post Office Interest on Investments: Land Sales Fund Savings Bank Fire Brigade Currency Note Fund Receipts from Land Sales Fund on account of reconstruction of the Dockyard Jetty Miscellaneous	4,424 1,004 220 659 1,394 4,954 1,134 956 1,632 11 25 832 248	Governor Colonial Secretary's Department Customs Port and Marine Audit Post Office and Conveyance of Mails Judicial Police and Prisons Medical Education Ecclesiastical Pensions Transport Savings Bank Public Works and Buildings (including cost of reconstruction of the Dockyard Jetty) Colonial Engineer Drawbacks Miscellaneous	£ 1,103 1,319 57 140 20 (b) 3,025 269 861 561 683 466 241 212 1,151 2,137 727 80 991
Land Sales (u)	238	TOTAL	14,346

(a) The proceeds from the sales of Crown lands are invested, and only the interest from the investments is, as a rule, credited to revenue. In 1903, however, a special payment of £832 was made to General Revenue from the Land Sales Fund towards the cost of the reconstruction of the Jetty.

(b) Including £2,500 cost of conveyance of mails.

Public Debt, 1901-2-3.—Nil.

21105--1

No. 7.—Number and Tonnage of British and Foreign Vessels Entered and Cleared in each of the Years 1901, 1902, and 1903.

					ENTE	RED.					CLEA	RED.		
Yı	EARS.		Br	ITISH.	Fore	ign.	To	TAL.	Bri	TISH.	For	eign.	Тот	λľ,.
			Vessels	. Tons.	Vessels.	Tons.	Vessels.	Tons.	Vessels.	Tons.	Vessels.	Tons.	Vessels.	Tons.
1901		•••	33	92,095	11	5,783	44	97,878	33	92,095	8	3,916	41	96,011
1902	•••	•••	39	96,365	7	3,763	46	100,128	41	96,496	10	6,022	51	102,518
1903	•••	•••	51	110,950		6,197	58	117,147	49	109,984	. 4	2,510	53	112,494

No. S.—Number and Tonnage of Satling and Steam Vessels of each Nation Entered and Cleared during the Year 1903.

NATIONALITY			ENTE	RED.		•			CLEA	RED.		
OF Vessels.	SAIL	ING.	STE	AM.	To	TAI.	SAIL	ING.	STE	AM.	То	TAL.
	Vessels.	Teas.	Vessels.	Tons.	Vessels.	Tons.	Vessels.	Tons.	Vessels.	Tons.	Vessels.	Tona,
British Danish German Us ited States Chilian Argentine Republic	20 1 2 1 2 -	7,189 376 3 647 1,856 248	31	103,761 — — — — 70 103,831	51 1 2 1 2 1 1 58	110.950 376 3,647 1,856 248 70 117,147	18 1 1 1 1 1	6,223 376 1,940 124 8,663	31	103,761 = - - 70 103,331	49 1 1 1 1 1 53	109,984 376 1,940 124 70

No. 9.—NUMBER and TONNAGE of BRITISH and FOREIGN VESSELS ENTERED and CLEARED from and to EACH COUNTRY, with CARGOES and in BALLAST, during the Year 1903.

Countries from	1	WITH C	Cargols.			In Ba	LLAST.		Wı		OES AND	IN
AND TO WHICH ENTERED AND CLEARED.	Вигт	1811.	Fort	eign.	BRIT	ısıı.	Fore	IGN.	BRIT	1811.	For	EIGN.
	Vessels.	Tons.	Vessels.	Tons.	Vessels.	Tons.	Vessels.	Tons.	Vessels.	Tons.	Vessels.	Tons.
						ENT	ERED.					
United Kingdom British Possessions :	16	48,072	1	376	_	_	_		16	48,072	. 1	376
New Zealand	2	6,667	_	_	_ '	_	-		2	6,667		-
Dominion of Canada. Foreign Countries:	4	390	_		-	-	_		1	390	_	_
Belgium	2	4,211	2	3,4.47	_			-	2	4,211	2	3,617
United States	15	50,181	l	1,856	-		-	_	15	50,181	1 -	1,836
Chili Uruguay	'i	164		_	=	_	=	_	l "i	164	=	_
Argentine Repub- /			3	318	_		_	_	_	-	3	318
Sealing Grounds, South Atlantic.	10	908			_	_	_	_	10	908	_	-
Antarctic Regions	1	357	-		-		<u> </u>	-	1	357	<u> </u>	_
TOTALS OF BRITISH AND OF FOREIGN	51	110,950	7	6,197					51	110,950	7	6,197
TOTAL Vessels		117,	58 117				_			117,	58 147	
				-		CLEA	RED.		<u>'</u>			
United Kingdom	16	53,580	1	376	_ ,				16	53,580	1	376
Dominion of Canada Foreign Countries:	2	195	-	_	_	_			2	195		-
United States	2	1,211	1	1,940	- .				.2 '	4,211	1	1,940 194
Chili Argentine Repub- /	15	50,181	. 2	194	- '			_	15	50,181	2	
lic.	- '		-	_	1 ;	357	at t	_	1	357	-	_
Sealing Grounds, South Atlantic. Antarctic Regions		_	_	_	12	1,103 357			12 1	1,103 357	_	_
TOTALS OF BRITISH }	35 ,	108,167	4	2,510	14	1,817			49	109,984	4	2,510
TOTAL (Vessels Tons		110,	39 677			1	14 817			112,49	53)4	

No. 10.—Number and Tonnage of Vessels Entered and Cleared at each Port, with Cargoes and in Ballast, during the Year 1903.

				ENTI	ERED.					CLEA	RED.		
Ports.		WITH C	ARGOES.	In Bai	LLAST.	Тот	AL.	WITH C	argoes.	In Bai	LAST.	Тот	AL.
		Vessels.	Tons.	Vessels.	Tons.	Vessels.	Tons.	Vessels.	Tons.	Vessels.	Tons.	Vessels.	Tons.
Fox Bay	'	2	248	_	_	2	248	l	124	_	_	1	124
Port Howard		-	_	-	-	-	_	1	376	-	-	1	376
Stanley		56	116,899	-	-	56	116,899	97	110,177	14	1,817	51	111,994
TOTAL		58	117,147	_	_	58	117,147	39	110,677	14	1,817	53	112,494

No. 11.—Total Value of the Imports and Exports of Merchandise and of Bullion and Specie in each of the Years 1901, 1902, and 1903.

							Imports.			Exports.	
	•	Years	•			Merchandise.	Bullion and Specie.	TOTAL.	Merchandise.	Bullion and Specie.	TOTAL.
						£	£	£	£	£.	£
1:01		•••		•••		74,772	_	74,772	108,294	2,090	110,294
1902	•••	•••		•••	•••	63,851	-	63,851	90,838	<u> </u>	90,838
1903 (a)	•••		•••		111,384		111,384	160,883	_	160,883
							1				

⁽a) The figures for 1903 include 44,968L, the value of pelagic scalskins brought from the South Atlantic scaling grounds and exported to the United Kingdom.

No. 12.—TOTAL VALUE of IMPORTS and EXPORTS (including Bullion and Specie) from and to EACH COUNTRY, distinguishing the EXPORTS of DOMESTIC and other PRODUCE, during the Year 1903.

				EXPORTS.	
COUNTRIES,		Imports.	Produce of the Falkland Islands.	Produce of other Countries.	TOTAL.
		£	<u> </u>	£	£
United Kingdom		58,977	115,915	(a) 44,968	160,883
New Zealand		2,037		_	_
Chili		2,115	_		-
Uruguay		2,380	_	_	
Argentine Republic		907	~	_	
Sealing grounds, South Atlantic		(a) 44,968	_	_	_
Тотль	•••	111,384	115,915	44,968	160,883

⁽a) These figures represent the value of the sealskins which were brought from the South Atlantic sealing grounds for export to the United Kingdom.

21405-1

No. 13.—QUANTITIES AND VALUE of PRINCIPAL ARTICLES (including Bullion and Specie) IMPORTED from VARIOUS COUNTRIES during the Year 1903.

		1		
Quantities.	Value.	Articles, and Countities whence Imported.	Quantities.	Value.
=	£ 5,212 9 ·	Haberdashery and Drapery: United Kingdom		£ 5,151 16
_	5,221	Total		5,167
	3,111	Hardware and Ma-		
		United Kingdom South America	Ξ	4,791 43
-	2,000	Total		4,834
	2,036	Tivo Stools	-	
=	2,081 248	United Kingdom New Zealand South America	=	2,037 850
_	2,329	Total	-	2,892
_	8,879 92	Seal Skins: Sealing Grounds, South Atlantic	No. 22,484	44,968
	8,971			
=	1,122 1,072 1,511 247	Tobaccojand Cigars: United Kingdom Chili Total		2,019 193 2,212
-	3,952	Wine:		,
	2,086	Chili	<u>-</u>	466 58
_	2,095	10011		
_	11,346 436 420	Bullion and Specie	Ni	1.
_	12,202	ARTICLES IMPORTED (INCLUDING BULLION) AND SPECIE)	£	111,384
	Quantities.	- 5,212 - 5,212 - 5,221 - 3,111 - 2,000 - 36 - 2,036 - 2,036 - 2,036 - 2,329 - 3,879 - 92 - 8,879 - 92 - 1,122 - 1,072 - 1,511 - 247 - 3,952 - 2,086 - 9 - 2,095 - 11,346 - 436 - 420	Quantities. Value. Countries whence Imported. - 5,212	Quantities. Value. COUNTRIES WHENCE IMPORTED. Quantities.

No. 14.—QUANTITIES and VALUE of all ARTICLES of DOMESTIC PRODUCE EXPORTED to VARIOUS COUNTRIES during the Year 1903.

ARTICLES, AND COUNTRIES TO WHICH EXPORTED.	Quantities.	Value.	ARTICLES, AND COUNTRIES TO WHICH EXPORTED.	Quantities.	Value.
Hides: United Kingdom	No. 656	£ 558	Tallow: United Kingdom	Lbs. 428,076	£ 4,000
Skins: Sal: United Kingdom	No. 155	310	Wool: United Kingdom	<i>Lbs.</i> 4,023,807	103,597
Sheep-skinx: United Kingdom	No. 74,502	7,450	TOTAL VALUE OF ALL ARTICLES OF DOMESTIC PRODUCE EXPORTED	£115	,915

No. 15.—RATES of CUSTOMS DUTIES levied on ALL DUTIABLE ARTICLES IMPORTED and EXPORTED and TOTAL AMOUNT of IMPORT and EXPORT DUTIES paid into the Treasury during the Year 1903.

					A	RTICLES	5.									YEAR 1903
					Тмро	rt Dùi	TÉS.							£	s.	d.
Spirits and s Wines:	trong	waters,	lique	urs, co	rdials	, and sw	reeten	ed spiri	its (a)	•••	•••	per (Fallon	õ	12	0
In bóttle " casks		•••	•••	•••	•••	•••		•••		per	Dozen			0	4 2	6
nuttinh Wine		-11 -44.	•••	•••			•••	- 1 1	•••	•••		per	Gallon	٧	ú	U
British Wine to spirit of Malt liquor.	duty	•••	•••	•••	•••	•••	xempt 	ea bev	erages		liable Dozen r	ep. Q	uarts {	0	3	0
In bóttl	es		•••	, and p		•		•••	•••	per	Dozen	rep.	Quarts	0	1	0
,, casks	s	•••	•••	•••	•••	•••	•••	•••	•••	•••	•••	per	Gallon	0	0	6
Tobacco : Cigars									•••	•••		ŀ	er Lb.	0	5	Q.
Cigarett						co, and	snutt	•••	•••	•••	•••		"	0	3	0
All othe Seal skins (s				cco (//)	•••	•••	•••	•••	•••	•••	•••		**	0		0
		Тот	al A	MOUNT	or l	MPORT	Duti	ES PAI	D INT	о ти	TREA	SURY	£		4,4	24
					Expo	rt Du	TIES.	_						£	۶.	d.
Wool		•••	•••	•••	•••			•••				p	er Lb.	0	Ö	0,1
Sheep Skins		•••	•••	•••	•••	•••	•••	•••	•••		•••	•	Each	0	0	0 <u>1</u>
Live Sheep	•••	•••	•••	•••	•••	•••		•••		•••	•••		11	0	0	
Hides	•••	•••	:	•••	•••	•••	•••	•••	•••	•••	•••		**	0	0	3
		To	ral A	rnony,	r or	Export	r Dut	IES PA	MID IN	TO TI	ie Tre	ASUR	y £		1,0	04

Note.—The Governor-in-Council was empowered, under Ordinance No. 4 of 1903, to impose a duty not exceeding 10s. on every seal skin imported into the Colony for transhipment or exportation. An Order-in-Council, dated June 13th, 1904, provided for the imposition of "a duty of 10s. on every seal skin imported for the purpose of transhipment or exportation, as to which the Governor-in-Council shall not grant a certificate that he is satisfied that such skin was not taken in the months of November, December, January, and February, and a duty of 1s. in respect of every other imported seal skin."

(a) Perfumed spirits and Cologne water, and naphtha, or methylic alcohol in a crude state and not fit for use as a potable spirit or for admixture with a potable spirit, Free.

(b) Tobacco forming an ingredient in sheep wash, or hop powder manufactured in bond in the United Kingdom; Free.

No. 16.—AMOUNT DEPOSITED in, and WITHDRAWN from, the GOVERNMENT SAVINGS BANK in each of the Years ending 30th September, 1901, 1902, and 1903, with the NUMBER of DEPOSITORS and AMOUNT standing to their CREDIT at the end of each of those Years.

-			V		Amount.	
	EARS E	R.	NUMBER OF DEPOSITORS ON 30TH SEPT.	Deposited. (a)	Withdrawn.	Standing to Credit of Depositors on 30th Sept. (a)
1901 1902 1903		 	379 391 375	£ 14,456 12,202 10,260	9,763 10,955 13,192	£ 49,096 50,343 47,411

Note.—The above figures include deposits in the Private Penny Savings Bank.
(a) Including accrued Interest.

No. 17.—NUMBER of POST OFFICES and ESTIMATED NUMBER of LETTERS, NEWSPAPERS, PARCELS, &c., deart with between the Colony and places abroad in each of the Years 1901, 1902, and 1903.

Delivery.	YEARS.	Number of Post Offices.	LETTERS AND POST CARDS.	NEWSPAPERS, BOOK PACKETS, SAMPLES, AND CIRCULARS.	Parcels.
	1901	No. 2	No. 33,808	No. 33,311	No. 2,417
External (from and to Places) outside the Colony)	1902	2	44,299	32,455	3,304
,	1903	2	49,061	36,113	13,385
•					1

21405 - 1

No. 18.—NUMBER of MONEY ORDER OFFICES and AMOUNT of MONEY ORDER TRANSACTIONS between the COLONY and PLACES ABROAD in each of the Years 1901, 1902, and 1903.

				!	NUMBER OF MONEY	MONEY ORDERS.				
		YEARS	•	!	ORDER OFFICES.	Issued.	PAID.			
1901					2	£ 10,567	£ 309			
1902	•••				2	11,131	426			
1903			•••		2	9,193	376			

TELEGRAPHS.—Telegrams are sent and received by post viâ Montevideo.

No. 19.—Total Number of each Description of Live Stock in each of the Years 1901, 1902, and 1903.

	D			T	G		٠	ŧ		NUMBER.	
	DESC	CRIPTI	ON OF	LIVE	STOCK	•		-	1901.	1902.	1903.
Horses									3,101	3,000	3,000
Horned Cattle				•••	•••		•••		4,771	4,500	4,500
Sheep			•••			•••			762,357	713,934	681,209
Pigs		•••	•••	•••	•••				400	400	400

Note.—The figures given for horses, horned cattle, and pigs are only approximate.

No. 20.—Average Prices of various Articles of Use or Consumption in each of the Years 1901, 1902, and 1903.

		•						PRICES.	
		ARTIC	LES.				1901.	1902.	1903.
Wheaten Flour , Bread Horses Horned Cattle Sheep Swine Milk (the supply Butter, Fresh Salted Cheese Beef Mutton Pork Coffee Sugar Sugar Salt, Common Wine Brandy Beer, Bottled Tobasos	is limit	 		pe	Bag	per Quart. per Lb. "" per Quart. per Lb. "" "" "" "" "" "" "" "" "" "" "" "" ""	18s. 2\flactdd. 5l. to 20l. 1l. ,, 5l. 4s. ,, 7s. 1l. ,, 5l. 8d. ,, 1s. 2s. 6d. 2s. 3d. 1s. 4d. 5d. 2d. 1s. 2d. 1s. 2d. 1s. 2d. 1s. 2d. 1s. 7s. 1s. 7s.	18s. 24d. 52, to 201. 11. ,, 5l. 4s. ,, 7s. 11. ,, 5l. 8d. ,, 1s. 2s. 6d. 2s. 3d. 1s. 4d. 5d. 2d. 1s. 2d. 2s. 1s. 10d. 4d. 2d. 1s. 2d. 1s. 2d. 1s. 2s. 1s. 10d. 4d. 2s. 1s. 2s. 1s. 2s. 1s. 2s. 1s. 2s. 1s. 2s. 1s. 2s. 1s. 2s. 1s. 2s. 2s. 1s. 2s. 2s. 1s. 2s. 2s. 2s. 2s. 2s. 2s. 2s. 2s. 2s. 2	18s. 22d. 51. to 201. 11. ,, 51. 4s. ,, 7s. 11. ,, 51. 8d. ,, 1s. 2s. 6d. 2s. 3d. 1s. 4d. 5d. 2d. 1s. 10d. 2s. 33d. 1s. to 30s. 1s. 1s. 7s.

No. 21.—Average Rates of Wages for various Descriptions of Labour in each of the Years 1901, 1902, and 1903.

D		RATES OF WAGES.	
DESCRIPTION OF LABOUR.	1901.	1902.	1903.
Praedial:			
Shepherds (with lodging, horse, and mutton) per Annum	60 <i>l</i> . to 72 <i>l</i> .	60 <i>l</i> . to 72 <i>l</i> .	60 <i>l</i> . to 72 <i>l</i> .
Boys (in training) per Month	3 <i>l</i> , to 5 <i>l</i> ,	3l. to 5l.	3l. to 5l.
Labourers ,.	6l. to 7l.	61. to 71.	61. to 71.
Shearers per 100 Sheep	15 <i>t</i> .	152.	15 <i>s</i> .
Sailors (Coasting Trade) per Month	51.	51.	51.
Domestic Servants ,,	12. 10s. to 21.	12, 10s, to 21.	11. 10s. to 21.
Trades (in Stanley): per Day Blacksmiths per Day Joiners , Shipwrights , Stone Masons , Sailmakers , General Labourers ,	Town work. Ship work. 8s. 4d. to 16s. 8d. 8s. 4d. to 16s. 8d. 8s. 4d. to 16s. 8d. 8s. 4d. to 12s. 6d. 8s. 4d. to 10s. 6s. (a)	Town work. Ship work. 8s. 4d. to 16s. 8d. 8s. 4d. to 16s. 8d. 8s. 4d. to 16s. 8d. 12s. 6d. 8s. 4d. to 10s. 6s. (a)	Town work. Ship work. 8s. 4d. to 16s. 8d. 8s. 4d. to 16s. 8d. 8s. 4d. to 16s. 8d. 8s. 4d. to 12s. 6d. 8s. 4d. to 10s. 6s. (a)

⁽a) Or 8d. per hour. Overtime is paid for at the rate of 1s. per hour.

NATAL (including ZULULAND).

No. 1.—AREA, and POPULATION of each Sex as ENUMERATED at the CENSUS of April 6th, 1891, as ESTIMATED on the 31st December, 1901, and as ENUMERATED at the CENSUS of 17th April, 1904.

								I	POPULAT	ION.			
	AREA.			YEARS.	Wн	ITES.	Coo	LIES.	NAT	IVES.	To	PAI.	Тотац.
					Males.	Females.	Males.	Females.	Males.	Females.	Males.	Females.	
			Sq. miles.										,
Natal	,		18,750 {	1891) (Census) (25,787	21,001	25,686	15,456	216,589	239,394	268,062	275,851	543,913
Natal Zulu	(including	5}	28,401 {	1901 (estimated) (c)	34,520	29,301	45,014	29,371	370,903	416,009	450,437	474,681	925,118
,,	" (b)	35,371 {	1904 ((Census)	56,758	40,351	67,107	40,497	426,766	477,275	550,631	558,123	1,108,754

Note.—The above figures are exclusive of the Military, Aliens, and Refugees.

(a) Zululand was annexed to Natal on December 30th, 1897.

(b) Inclusive of the area (6,970 sq. miles) and population (99,966 persons at the Census of 1904) of the territories of Vryheid, Utrecht, and Paulpietersburg joined to Natal on January 27th, 1908.

(c) No Census of the population was taken in 1901, owing to the War.

No. 2.—Total Number of Births, Deaths, and Marriages (among the Population subject to European Law) in each of the Years 1901, 1902, and 1903.

			BIRTHS. (a)			DEATHS. (a)	_	
YEAR	is.	Males.	Females.	Total.	Males.	Females.	Total.	Marriages. (b)
	一	No.	No.	No.	No.	No.	No.	No.
1901		1,635	1,529	3,164	1,310	724	2,034	1,368
1902		1,670	1,645	3,315	1,328	877	2,205	2,085
1903		2,364	2,155	4,519	1,152	743	1,895	2,329
					·			<u> </u>

(a) Excluding births and deaths among Natives subject to Native Law.

(b) By Christian rites.

No. 3.—NUMBER of IMMIGRANTS and EMIGRANTS BY SEA at PORT NATAL in each of the Years 1901, 1902, and 1903.

						IMMIGRANTS.			EMIGRANTS.	
NAT	IONA	LITIES		ľ	1901.	1902.	1903.	1901.	1902.	1903.
Europeans					No. 17,311	No. 26,707	No. 28,038	No. 12,357	No. 20,669	No. 15,139
Natives	•••				909	865	549	1,263	1,033	615
Coolies: Free					1,279	1,277	2,528	848	1,168	1,641
Indentured	•••	•••	•••		7,345	6,528	4,965	629	1,425	636
Chinese					16	2	13	20	13	11
Malays			•••		7	3	-	3	_	_
То	TAL		•••		26,867	35,382	36,093	15,120	24,308	18,012

No. 4.—NUMBER of SCHOOLS under INSPECTION, NUMBER of SCHOLARS on the REGISTERS and in AVERAGE ATTENDANCE, in each of the Years ended 31st December, 1901, 1902, and during the Year ended 30th June, 1903.

DESCRIPTION OF SCHOOLS.		Number of	Number	OF SCHOLAR REGISTERS.	S ON THE	Number of Scholars
TABLEM TION OF BUILDING		Schools.	Males.	Females.	Total.	IN AVERAGE ATTENDANCE.
				1901.		
European:			310	362		6 592
Farmhouse	•••	276	5,864	5,973	(a)11,600	9,566
Other	•••	, (0,004	0,975	'	3,000
Native (State sided)		194	4,503	6,568	11,071	8,491
Indian (Government and State aided)		33	3,079	454	(a)3,531	1,894
			! 	1902.	!	<u> </u>
European:						
Farmhouse		174	293	307	600	525
Other	•••	88	5,134	4,760	9,894	8,026
Native (State aided)		207	4,419	6,613	11,032	8,262
Indian (Government and State aided)		23	1,589	192	1,781	1,386
Coloured (., " " ,)		7	157	165	322	250
				1902-3.		1
European:						
Farmhouse '		154	232	281	513	450
Other		95	5,120	4,834	9,954	7,974
Native (State aided)		161	4,062	6,092	10,154	7,616
Indian (Government and State aided)	•••	23	1,792	240	2,032	1,400
Coloured (., " ")		7	154	122	276	217

⁽a) Revised figures; the revised details cannot be stated.

No. 5.—Magistrates' Courts.—Number of Persons Charged, Convicted, and Acquitted in each of the Years 1901, 1902, and 1903.

Number	or Persons (Charged in N	Äągistrate	s' Courts			$\dots \begin{cases} 1901 \\ 1902 \\ 1903 \end{cases}$	55,136 60,863 66,281
		Number o	F PERSONS	CONVICTED	for Various O	PPENCES.		:
YEARS.	Offences agains	t Good Order.	Offences	Offences	Offences against the Master			NUMBER OF PERSONS ACQUITTED
	Municipal By-Laws, Breaches of.	Other.	against Property.	against the Person.	and Servants Law and Indian Immigration Act.	Other Offences.	TOTAL	OR DIS- CHARGED.
1901	11,943	16;143	1,583	2,618	5,579	11,160	49,026	4,345
1902	17,331	10,329	2,188	3,368	7,035	13,739	53,990	5,111
1903	17,866	9,133	2,691	3,219	7,666	15,850	56,425	6,065

Note.—The number of persons tried under Native Law cannot be stated.

M 6

No. 6.—Superior Courts.—Number of Persons Charged. Convicted, and Acquitted in each of the Years 1901, 1902, and 1903.

						Number	Nux	BER OF PERS	sons Convict	ED.	Number of Persons
		YEAR	s.			OF PERSONS CHARGED.	For Offences against Property.	For Offences against the Person.	For other Offences.	Total.	ACQUITTED OR DISCHARGED.
								Suprem	e Court.		
1901		•••	•••	•••		55	14	24	2	40	15
1902	<i>'</i>	•••	•••	•••		54	18	18	1	37	16
1903	•••	•••	•••	•••	•••	81	40	18	4	62	12
						,	<u> </u>	CIRCUI	T Court.		
1901	•••	•••	•••			110	20	47	3	70	39
1902	•••	•••				106	80	28	5	63	40
1903	•••	•••	•••			163	48	43	5	96	59
						A SUMMER PROBLEM AND	Нісп	Court, Prov	VINCE OF ZUI	JULAND.	<u> </u>
1901	•••	•••		•••		8	_	6	_	6	2
1902	•••	•••	•••			5	_	3		3	2
1903	•••	•••			•••	8	_	7	_	7	1
							11	NATIVE H	IGH COURT.		<u> </u>
1901	,	•••				414	110	144	4	258	145
1902	•••	•••		•••		356	137	116	5	258	91
1903	•••	•••		•••	•••	435	142	155	8	305	129

No. 7.—Total Gross Amount of Public Revenue and Expenditure in each of the Years ended 30th June, 1901, 1902, and 1903.

		YEA	RS ENDED 30TH JU	NE.
		1901.	1902.	1903.
		£	£	È
į	Revenue (a)	2,970,742	3,439,820	4,334,175
	Expenditure (a)	2,480,932	3,097,601	5,039,003

Note.—The above statement does not include receipts from, or repayment of, loans;

(a) Exclusive of the share of Customs Duties collected in Natal, but paid over to other Governments under the South African Customs Union Convention. These duties amounted to £24,908 in 1900-1, £43,298 in 1901-2, and £73,864 in 1902-3.

No. 8.—Total Gross Amount of the various Branches of the Public Revenue and Expenditure in the Year ended 30th June, 1903.

BRANCHES OF REVENUE AND RECEIPTS.	Gnoss Amount,	Branches of Expenditure.	GROSS AMOUNT.
Customs: Customs Dues	£ 1,011,633 36,591 8,457 11,959 54,867 54,547 4,872 18,439 70,591 9,592 9,600 61,548 10,407 3,280 50,840 16,277 173,226 63,918 2,286,963 31,561 22,943 20,455 3,828 7,011 5,643 24,770 32,007	Governor Colonial Secretary Agent-General Legislative Council and Assembly Audit Customs Excise Treasury Secretary for Native Affairs Judicial Education Postal and Telegraph Public Health Department Hospital and Asylum Police and Gaols For and Harbour Department Agricultural Department (including a Minister) Veterinary Department Bacteriologist and Director Veterinary and Department Chief Magistrate and Civil Commissioner Medical Department Louland: Chief Magistrate and Civil Commissioner Medical Department Louland: Chief Magistrate and Civil Commissioner Medical Department Lublic Works Department Savings Bank Mines Department Harbour Works Department Surveys (including Railway Surveys) Railways Volunteers H.M. Navy and Imperial Troops Control and Sale of Arms and Ammunition Special Expenditure Miscellaneous	£ 7,248 6,458 8,044 11,394 6,052 27,571 3,138 680,134 24,739 98,682 82,669 165,229 34,617 38,259 21,683 29,193 5,233 2,808 3,245 490 11,693 2,174 15,219 271,863 64,481 27,766 1,610,041 67,484 22,609 7,972 1,203,462 99,339
TOTAL	4,334,175	TOTAL (a)	5,039,003
Loans raised	1,500,000	Expenditure from Loan Funds on Rail- ways, Harbours, Telegraphs, and other Public Works	1,683,217

 ⁽a) Exclusive of the share of Customs Duties collected in Natal, but paid over to other Governments under the South African Customs Union Convention, amounting in 1902-3 to £73,864.
 (b) The new territories of Vryheid, Utrecht, and Paulpietersburg were joined to Natal on January 27th, 1903.

No. 9.—Total Amount of Public Debt outstanding on the 30th June, of each of the Years 1901, 1902, and 1903, with the Rates of Interest payable thereon.

RATES OF INTEREST		BLIC DEBT OUTSTANDIN	
TRAILS OF INTEREST.	1901,	1902.	1903.
3 per cent	£ 2,555,000	£ 4,500,000	£ 6,000,000
81 ,,	3,714,917	3,714,917	3,714,917
4 "	3,397,326	3,397,326	3,397,326
41, ,,	758,700	758,700	758,700
5 ,	148,200	148,200	148,200
TOTAL DEBT	10,574,143	12,519,143	14,019,143

Note.—The accumulated Sinking Funds for the repayment of this Debt amounted to £367,810, £392,959, and £418,309 on 30th June, 1901, 1902, and 1903 respectively.

21405—1 M 7

No. 10.—Total Amount of the Revenue and Expenditure of Boroughs and Townships in each of the Years 1901, 1902, and 1903.

_	1901.	1902.	1903.
	£	£	£
REVENUE	321,080	390,941	527,633
Expenditure	317,548	446,775	634,090

No. 11.—Amount of the various Branches of Revenue and Expenditure of Boroughs and Townships during the Year 1903.

BRANCHES OF I	EVENUE.		AMOUNT.	BRANCHES OF EXPENDITURE.	AMOUNT.
Licenses Water Rate and Sale of Wat Electric Light Fines and Balls Rents (Markets, &c.) Tramways Tramways Land Sales Miscellaneous	 er 	 	£ 119,483 26,299 73,514 79,152 16,780 39,020 93,412 11,833 31,968 36,152	Administration Expenses	£ 27,175 45,598 (a) 33,677 40,480 53,908 60,326 (b) 67,254 93,412 8,382 203,878

 ⁽a) Including an amount for interest not separately stated.
 (b) Excluding " " included under "Maintenance of Water Works."

No. 12.—TOTAL AMOUNT of the DEBT of Boroughs and Townships in each of the Years 1901, 1902, and 1903.

£ £ £ 2,321,028 2,303,298 2,602,196	1901.	1902.	1903.
2,321,028 2,303,298 2,602,196	£	£	£
	2,321,028	2,303,298	2,602,196

No. 13.—Number and Tonnage of British and Foreign Vessels Entered and Cleared in each of the Years 1901, 1902, and 1903.

			ENTE	ERED.			CLEARED.							
YEARS	Bri	TISH.	For	EIGN.	То	TAI,	Bri	тізн.	For	EIGN.	То	TAL.		
	Vessels.	Tons.	Vessels.	Tons.	Vessels.	Tons.	Vessels.	Tons.	Vessels.	Tons.	Vessels.	Tons.		
1901	787	1,654,541	158	171,985	945	1,826,526	763	1,604,775	156	163,127	919	1,767,902		
1902	784	1,716,269	171	213,158	.955	1,929,427	788	1,711,895	157	192,289	945	1,901,184		
1903	757	1,707,911	195	271,277	952	1,979,218	760	1,726,576	201	278,820	961	2,005,396		

Note.—The figures given in the Table are exclusive of the number and tonnage of any transports engaged by the British Government.

No. 14.—Number and Tonnage of Sailing and Steam Vessels of each Nation Entered and Cleared during the Year 1903.

			ENT	ERED.					CLI	EARED.		
NATIONALITY OF VESSELS.	OF SAILING.		STEAM.		Тотаь.		Sailing.		STEAM.		TOTAL.	
	Vessels.	Tons.	Vessels.	Tons.	Vessels.	Tons.	Vessels.	Tons.	Vessels.	Tons.	Vessels.	Tons.
British: United Kingdom Russian Norwegian Swedish. Danish German French Italian Austro-Hungarian Amorican	43 6 72 10 9 1 14 —	53,739 4,971 63,168 8,437 10,376 514 13,159 3,609	714 1 10 157 2 1 8	1,654,202 2,045 9,667 2,209 132,572 1,690 975 17,885	757 7 82 11 66 3 15 8	1,707,941 7,016 72,835 10,646 142,918 2,204 14,134 17;885 3,609	$ \begin{array}{c} 42 \\ 9 \\ 77 \\ 8 \\ 10 \\ -13 \\ -3 \end{array} $	56,296 8,440 67,840 6,513 11,716 11,057 3,608	718 1 11 3 57 1 - 8	1,670,280 2,015 10,961 5,362 131,799 1,594 17,885	760 10 88 11 67 1 13 8	1,726,576 10,485 78,801 11,875 143,515 1,594 11,057 17,885 3,608
TOTAL	158	157,973	794	1,821,245	952	1,979,218	162	165,470	799	1,839,926	961	2,005,396

No. 15.—Number and Tonnage of British and Foreign Vessels Entered and Cleared from and to each Country, with Cargoes and in Ballast, during the Year 1903.

0.00.00		WITH CA	RGOES.			In Ba	LLAST.		With	CARGOES A	ND IN B	ALLAST.	
COUNTRIES FROM AND TO WHICH ENTERED AND CLEARED.	Br	ITISH.	For	EIGN.	Bri	TISH.	For	eign.	Br	ITISH.	For	EIGN.	
	Vessels.	Tons.	Vessels.	Tons.	Vessels.	Tons.	Vessels.	Tons.	Vessels.	Tons.	Vessels.	Tons	
		ENTERED,											
United Kingdom	175	386,015	7	6,719	2	2,016	_	_	177	388,031	7	6,719	
British Possessions : Cape Colony Zanzibar Mauritius	123 — 10	348,007	11	31,686	122	201,548	11	15,873 698	245 — 15	549,555	22 1 3	47,559 698	
India Ceylon Hong-Kong Western Australia	28 2 1 48	22,530 40,019 2,231 1,474 146,547	1 3 - 12	1,681 4,351 — — 11,027	5 9 - 3	7,754 15,174 — 23,726		636 1,367 —	37 2 1 51	30,284 55,193 2,231 1,474 170,275	$\begin{array}{c c} 3\\ -\\ \hline 12 \end{array}$	2,317 5,718 — — 11,027	
South Australia Victoria New South Wales Queensland New Zealand	1 8 5 1	2,196 19,476 16,782 2,481 690	2	1,821	11111			=	1 8 5 1	2,196 19,476 16,782 2,481 690			
Dominion of Canada West Indies Foreign Countries:	10 —	26,465	=	-		2,842	=	=	10 1	26,465 2,812	_	_	
Russia Sweden and Norway Germany Java Belgium	2 12 7 1 4	4,266 25,040 14,458 1,592 6,456	51 16 — 8	49,367 28,572 — 8,592	.7	2,637 =			2 13 7 1 4	4,266 27,677 14,458 1,592 6,456	54 16 — 8	49,367 28,572 	
French Possessions: Algeria Madagascar Portuguese Posses-	1 11	1,605 23,742	1 3	927 1,752	=	=		1,013	1 11	1,605 23,742	1 6	927 2,765	
sions: Delagoa Bay Beira United States Brazil Argentine Republic Chili	48 1 44 	90,161 2,591 104,075 136,451 3,397	31 	63,729 	24 1 -	22,247 1,250 — — —	- 1 - -	213 1,295	62 2 44 - 52 3	112,408 3,841 104,075 136,451 3,397	31 17 1 8 1	63,729 213 29,133 404 10,383 1,333	
TOTALS OF BRITISH }	599	1,428,747	175	250,182	158	279,194	20	21,095	757	1,707,941	195	271,277	
$ ext{Total} egin{cases} ext{Vessels} \ ext{Tons} \end{cases}$		1,678,9	774 929		178 300,289			952 1,979,218					
] 21405—1								<u></u> !				M 8	

21405-1

No. 15.—Number and Tonnage of British and Foreign Vessels Entered and Cleared from and to each Country, with Cargoes and in Ballast, during the Year 1903—continued.

		With CA	Argoes.			In Ba	LLAST.		WITH	Cargoes a	nd in Ba	LLAST.
COUNTRIES FROM AND TO WHICH ENTERED	BRI	тізн.	For	EIGN.	BRIT	risii.	Fori	EIGN.	Bri	TISH.	For	EIGN.
AND CLEARED,	Vessels.	Tons.	Vessels.	Tons.	Vessels.	Tons.	Vessels.	Tons	Vessels.	Tons.	Vessels.	Tons.
,						CLEA	RED.					
United Kingdom	56	96,711	_	_	33	93,834	_	_	89	190,545	_	_
British Possessions: Cape Colony Zanzibar Mombasa Somaliland Mauritius Seychelles India Ceylon Straits Settlements Western Australia Victoria Now South Wales Tasmania New Zealand Dominion of Canada West Indies	129 — 1 — 3 — 5 4 — — 3 — — 3 — — 2	4,855 	<u> </u>	30,090 1,781 — — — — — — — — — — — — — — — — — — —	105 — 2 10 2 43 45 2 10 3 1 21 1	275,190 — 7,293 23,339 382 96,827 99,618 4,563 19,291 5,817 1,498 47,228 8,514 17,160	6 — — — — — — — — — — — — — — — — — — —	9,460 	234 	584,143 1,945 7,293 30,037 882 106,259 104,473 4,563 19,291 5,847 8,714 47,228 678 14,138 17,160	19 1 1 1 9 3 	39,550 1,781 2,386 766 18,952 5,064 1,978 2,790 1,935 2,468 748 1,670 29,034
Foreign Countries: Russia Sweden and Norway Germany Java Belgium French Possessions: Madagascar Commora Islands Portuguese Posses-	- - - -		_ _ _ _ _	- 403 - 79.	- - - 1 8 1	1,715 16,553 1,722	1 2 3 1	942 2,211 4,618 557	- - 1 9	1,715 18,860 1,722	1 2 1 3 1	942 2,211 403 4,648 557
sions: Delagoa Bay Beira Other Canary Islands Egypt Feypt Siam South Sea Islands United States Cuba Brazil Brazil Uruguay Argentine Republic Chili	90 2 - 1	180,258 1,121 1,115 1,115 	22 5 - 1 - - - - - - - - - - - - - - - - -	55,651 8,338 — 567 — — — — —	75 4 1 6 — 1 2 — 2 8 — 3 4 4 55 5 2 — 463	168,117 7,682 2,518 18,002 3,457 3,796 4,013 18,455 5,885 10,190 133,567 2,547	9 3	17,114 5,038 ————————————————————————————————————	165 6 1 7 - 1 2 - 2 8 - 3 4 55 5 2 - 760	348,405 9,103 2,518 19,117 3,457 4,043 18,455 5,885 10,190 133,567 2,547	31 8 	72,765 13,376 567 5,064 14,554 3,750 5,103 1,093 11,383
AND OF FOREIGN TOTAL {Vessels Tons	201	· · · · · · · · · · · · · · · · · · ·	341 ,411				620				961	

Note.—All the above Vessels Entered and Cleared at Port Natal (Durban).

·ŃATAĹ.

No. 16.—NUMBER and TONNAGE of SAILING and STEAM VESSELS on the REGISTER on 31st December of each of the Years 1901, 1902, and 1903.

		YEARS			SAII	ING.	STE	SAM.	То	TAL.
		IEARS	•		Vessels.	Tons (net).	Vessels.	Tons (net).	Vessels.	Tons (net).
1901			•••	1	17	365	13	2,129	30	2,494
1902	•••	•••			17	365	16	1,453	33	1,818
1903		•••	•••		14	294	19	1,947	33	2,241

No. 17.—Total Value of the Imports and Exports of Merchandise, and of Bullion and Specie, by Sea, in each of the Years 1901, 1902, and 1903.

				I	MPORTS BY SEA	١.	EXPORTS BY SEA.				
	YEARS.	•		Merchandise.	Bullion and Specie.	Total.	Merchandise.	Bullion and Specie.	Total.		
	 			£	£	£	£	£	£		
1901	 ,	•••	•••	9,555,990	631,714	10,187,704	1,412,615	655,092	2,067,737		
1902	 		•••	13,317,707	2,338,315	15,656,052	1,435,278	2,218,512	3,653,790		
1903	 		•••	15,066,051	1,155,566	16,221,617	1,307,788	1,995,030	3,302,818		

Notes.—Goods in transit for the interior are included in the returns of imports, though not in those of exports. The value of gold (the produce of the South African Colonies) brought into the Colony and shipped at Natal ports is included in the returns of exports, but not in those of imports.

The value of the overland trade with other South African Colonies during the undermentioned years was, so far as recorded. as follows:—

	In	aports (by l	and).	Exports (by land).			
Cotonies, &c.	1901.	1902.	1903.	1901.	1902.	1903.	
	£	£	£	£	£	L.	
Transvaal: Merchandise	66,085	54,188	42,692	2,482,812	5,361,064	7,239,12	
Bullion and Specie	not stated	1,937,512	1,308,768	325,000	1,077,600	958,32	
Orange River Colony	28,360	27,304	36,446	128,333	321,657	619,31	
Cape Colony (Merchandise	138,909	130,315	218,723	114,195	110,677	142,19	
only). Basutoland ,,	-	_	-	2,060	2,420	4,51	
Southern Rhodesia "	-	-		-	-	2,22	
Тотац		2,149,319	1,606,629	3,052,400	6,873,418	8,965,99	

Note.—The above figures are exclusive of Military Stores.

į

No. 18.—Total Value of Imports and Exports (including Bullion and Specie) from and to Each Country by Sea, distinguishing the Exports of Colonial and other Produce, during the Year 1903.

							.]	EXPORTS BY SE.	۸.
	Co	UNTRIES	•				Imports BY SEA.	Produce of S. Africa.	Produce of other Countries.	Total.
United Kingdom	•••	··· .	•••				£ 8,808,922			£ 1,738,068
British Possessions Cape Colony							071 000			364,043
Zanzibar		•••	•••	•••	•••	:::	271,026 1,846	li		149
British East Afri Somaliland			•••	•••	•••		516]	1	226 339
Mauritius		•••	•••	•••	•••	•••	12,328	11	j	3,832
Seychelles	•••	•••	•••	•••	•••	•••	27 1,306	li	,]	— ₆₅
British India (in	cluding	Burma)	•••	•••	•••		463,207	11	ì	272,816
Ceylon	•••	•••	•••	•••	•••		14,258	li	ļ	134 61
Singapore Hong Kong Australia:		•••	•••	•••			715 3,319			601
Western Austra		•••	•••	•••	•••		316,371	li	j	_
South Australi Victoria		•••	•••	•••	•••	•••	229,849 685,057	11	İ	2,097
New South Wa		•••	•••	•••	•••	***	219,347	11	į	259
Queensland Tasmania	•••	•••	•••	•••	•••		168,149]]	Ì	752
New Zealand		•••	•••	•••	•••	:::	6,743 287,813	11	Ì	18
Dominion of Can	nda	•••	•••	•••	•••		213,227	I!	Ì	954
Jamaica Cyprus	•••	•••	•••	•••	•••		715 80	11)	=
		n Possi		·		(2,895,899			646,349
Тотац	BRITIS	н Емрі	RE	•••	•••		11,704,821			2,384,117
Foreign Countries:										
Russia		•••					7,552	}}	1	3,768
Sweden		•••	•••	•••	•••	•••	420,856	i I	ļ	
Norway Denmark		•••	•••	•••	•••		40,857 5,453	Not disti	nguished.	
Germany	•••	•••	•••	•••			746,889	li	-8	151,430
German East Afr Holland		•••	•••	•••	•••	•••	519 78,353	l i		451 1,688
Java		•••	•••	•••			1,980	[]	İ	_
Belgium France		•••	•••	•••	•••	•••	176,454	11	ļ	1,943 10,765
France French Possessio		•••	•••	•••	•••	•••	63,499		1	10,100
Algeria		•••	• * •	•••	•••	•••	28,123 67,850	i i	-	630
Madagascar Portugal		•••	•••	•••	•••	•••	9,498			
Portuguese Posse								11		
Madeira Beira	· ···	•••	•••	•••	•••	•••	4,738 29,899	11	i	29,601
Delagoa Bay	•••	•••	•••	•••	•••	•••	43,068	11		58,438 164
Quilimane Chinde		•••	•••	•••	•••	•••	5,790 988	11	{	7,262
Other Portugu	ese Pos	sessions			•••	•••	4,845	H	ĺ	4,709
Spain Canary Islands		•••	•••	•••	•••	•••	1,909 2,657	11	\	3,630
Italy	• •••	• •••	•••				26,275] }	ļ	5,538
Austria-Hungary Greece			•••	•••	•••		26,927 875		ļ	4,105
Turkey		•••	•••	•••	•••	•••	2,702	11	}	1.005
Egypt Siam			•••	•••	•••	•••	10,329 59	H	{	1,625
China			•••	•••	•••	•••	2,022		1	_
Japan Philippine Islan		•••	•••	•••	•••	•••	5,666 319		ł	_
United States			•••	•••	•••	•••	1,674,378	11	İ	1,640
Cuba		• •••	•••	•••	•••	•••	6,465	11	İ	=
Costa Rica Brazil			•••	•••	•••	• • • •	122 12,669	11	i	-
Argentine Repu	olie	• • • • • • • • • • • • • • • • • • • •	•••	•••	•••	•••	999,801	11	l	325,000
Chili	FORE	 IGN COU	··· VTDIV	•••	•••	•••	4,516,796	·	Ì	612,387
TOTAL	TORE.	IGN COD		·	•••	•••	410101100	<u> </u>	1	
Bunker Coal	• ••	•••	•••	•••	•••	•••	-	293,426	890	294,316
Ships' Stores .			•••	•••	•••	•••		Not dist	inguished.	11,698
•		TOTAL					16,221,617	947,361	2,355,457	3,302,818

Note.—See notes to the previous table.

No. 19.—QUANTITIES and VALUE of PRINCIPAL ARTICLES (including Bullion and Specie) Imported by Sea from various Countries during the Year 1903.

ARTICLES, AND COUNTRIES WHENCE IMPORTED.	Quantities.	Value.	ARTICLES, AND COUNTRIES WHENCK IMPORTED.	Quantities.	Value.
Agricultural Implements: United Kingdom Victoria Other British Possessions Germany United States	=	£ 51,988 6,336 2,229 12,200 65,738	Bags, Empty: United kingdom British India Other British Possessions Foreign Countries	= = = = = = = = = = = = = = = = = = = =	£ 3,137 27,624 11 1,484
Other Foreign Countries Total		138,903	Total	-	32,256
Kafir Picks and Hoes: United Kingdom Foreign Countries Total	No. 57,309 7,125 61,434	1,828 383 2,211	Beer, Ale, and Cider: In Hottle: United Kingdom Victoria Cape Colony Germany Other Foreign Countries	Gallons, 240,061 7,977 14,371 112,964 20,884	38,064 1,191 2,587 16,018 3,059
Apothecaries' Wares, Drugs and Chemicals: Medicinal Preparations: United Kingdom British Possessions Germany United States Other Foreign Countries	-	47,490 4,076 1,593 10,373 1,287	In Wood: United Kingdom British Possessions Gormany Total	Gallons. 88,601 1,100 13,537	5,626 166 1,416 7,208
Total	<u>-</u>	(a) 66,619	Total Beer, Ale, and } Cider }	499,795	68,127
Other (including opium): United Kingdom British India New South Wales Other British Possessions Germany France United States Other Foreign Countries		95,678 3,923 3,694 1,443 10,838 1,420 3,954 2,316	Bicycles and Tricycles: United Kingdom British Possessions Germany United States Other Foreign Countries Total Motor Bicycles and	-	101,353 818 4,951 3,295 3,103 113,520
Total	_	123,296	Vehicles: United Kingdom Germany Franco Other Foreign Countries	<u>=</u>	4,839 1,411 1,137 816
Sheep Dip: United Kingdom British Possessions Foreign Countries	=	7,040 89 757	Total Biscuits:	_	8,203
Total	_	7,886	United Kingdom British Possessions Foreign Countries	=	39,295 379 1,804
Apparel and Slops: United Kingdom British India Other British Possessions Germany France	- - - - -	617,369 12,913 867 13,921	Total Books and Music, Printed: United Kingdom British Possessions		63,959 1,802
Austria-Hungary United States Other Foreign Countries	=	5,138 4,701 9,033 5,549	United States Other Foreign Countries	=	6,161 4,007 75,929
Total		669,791	Boots and Shoes of Leather:		.0,023
Bacon and Hams: United Kingdom British Possessions United States Other Foreign Countries	Lbs. (b)1,560,744 24,823 56,618 13,982	55,217 880 2,104 610	United Kingdom British India Other British Possessions Germany Austria-Hungary United States Other Foreign Countries	- - - - -	345,995 16,897 444 12,813 9,231 29,857 3,293
Total	(b)1,656,167	58,811	Total	_	418,530

⁽a) Sic in original.(b) Including 2,200 lbs. the value for which was not stated.

372 NATÁL.

No. 19.—QUANTITIES and VALUE of PRINCIPAL ARTICLES (including Bullion and Specie) Imported by Sea from various Countries during the Year 1903—continued.

IMPORTED by	SEA from VA	RIOUS COUN	TRIES during the Year 19	05—continu	
ARTICLES, AND COUNTRIES WHENCE IMPORTED.	Quantities.	Value.	ARTICLES, AND COUNTRIES WHENCE IMPORTED.	Quantities.	Value.
Bran: United Kingdom Cape Colony New Zealand Other British Possessions United States Argentine Republic Chili Total	783,544 3,204,750 1,977,871 184,816 488,948 16,475,763 3,252,000 26,367,692	£ 1,618 9,682 3,269 378 891 28,956 6,410	Cement: United Kingdom Sweden Germany Belgium Other Foreign Countries Total	Lbs. 45,885,160 5,999,386 46,191,916 18,098,243 1,618,752	£ 35,629 3,469 34,152 (a) 11,799 1,145 (a) 86,194
Butter (including Margarine): United Kingdom Western Australia Victoria New South Wales New Zealand Other British Possessions Holland Argentine Republic Other Foreign Countries	Lbs. 415,149 117,600 2,985,903 787,802 1,312,854 63,900 413,117 749,119 120,222	14,341 7,064 145,854 36,789 62,305 2,794 18,749 32,114 3,972	Cheese: United Kingdom British Possessions Germany Holland Other Foreign Countries Total Chicory (See under "Coffee").	Lbs. 543,930 108,996 45,838 963,742 57,199 1,724,305	15,691 2,966 1,532 23,947 1,742 45,878
Ghee: United Kingdom British India Ceylon Egypt	Lbs. 434 834,576 160 140	323,982 23,383 2 8	Clocks and Watches: United Kingdom British Possessions Germany United States Other Foreign Countries		6,571 16 3,109 5,397 1,474
Total	835,310	23,401	Total		16,567
Cabinetware and Furniture: United Kingdom British Possessions Germany United States Other Foreign Countries		228,076 3,638 30,255 47,994 10,159	Coal United Kingdom Argentine Republic Total	Tons. 2 180	5 45 50
Total Furniture, Second-hand: United Kingdom British Possessions Foreign Countries	-	6,862 1,145 1,079	Coke and Patent Fuel; United Kingdom India Foreign Countries Total	Tons. 123 1 203 327	(b) 1,008 1 320 (b) 1,329
Total	_	9,086			
Cakes: United Kingdom Victoria Other British Possessions Foreign Countries Total		5,539 9,224 331 94	Cocoa and Chocolate United Kingdom British Possessions Holland Other Foreign Countries Total	Lbs. 88,697 63 43,906 12,820	9,139 2 4,854 1,096
Total			Cocoa and Milk:	Lbs.	
Candles: United Kingdom British Possessions United States Other Foreign Countries	Lhs. 2,769,656 24,282 268,448 89,761	45,985 556 4,911 1,634	United Kingdom Foreign Countries Total	9,067 2,427 11,494	109 136 245
Total	3,152,147	53,086	Coffee:	71.	
Carts and Carriages (see alse "Motor Dicycles and Vehicles"): United Kingdom Cape Colony Other British Possessions United States Other Foreign Countries		42,780 7,989 5,988 62,628 3,307	Raw: United Kingdom British Possessions Germany Java United States Costa Rica Brazil Other Foreign Countries.	Lbs. 381,270 16,278 321,922 96,801 692,368 159,429 1,442,698 225,168	8,287 379 4,899 2,191 7,144 2,388 15,007 2,571
Total	_	122,692	Total	3,335,934	42,866
(a) Inc	Indian CEE the	malue of a suian	tity for which the weight was I	ot stated	

⁽a) Including £55, the value of a quantity for which the weight was not stated.
(b) Including £771, the value of a quantity for which the weight was not stated.

THIS VOLUME IS TIGHTLY BOUND

No. 19.—QUANTITIES and VALUE of PRINCIPAL ARTICLES (including Bullion and Specie) Imported by Sea from various Countries during the Year 1903—continued.

I STATE OF THE STA	1	1	NTRIES during the Year	1000- 007007	
ARTICLES, AND COUNTRIES WHENCE IMPORTED.	Quantities.	Value.	ARTICLES, AND COUNTRIES WHENCE IMPORTED.	Quantities.	Value.
Coffee—cont. Nosted, Ground, or Mixed: United Kingdom British Possessions Germany Other Foreign Countries Total	Lbs. 57,663 8,345 154,515 62,115 282,638	£ 1,862 204 2,739 1,952 	Extracts and Essences: (for flavouring and food): United Kingdom British Possessions Foreign Countries Total		£ 19,266 463 1,324 21,053
Total Coffee	Lbs. 3,618,572	49,623	Fish, Preserved: United Kingdom Dominion of Canada Other British Possessions	Lbs. 1,826,623 94,961 56,819	44,889 2,868 1,499
Chicory: United Kingdom British Possessions Foreign Countries	<i>Lbs.</i> 351,465 3,442 217,614	2,947 85 1,719	Germany France Portugal United States Other Foreign Countries	80,842 90,316 127,416 329,303 54,938	3,318 3,756 3,161 7,735 1,517
Total	572,521	4,751	Total	2,661,218	68,743
Confectionery (See also "Gakes" and "Jams, &c."): United Kingdom British Possessions United States Other Foreign Countries	Lbs. 1,501,618 141,024 84,945 93,412	49,741 2,450 2,314 3,975	Floorcloths: United Kingdom British India Other British Possessions Foreign Countries Total	- - - -	60,528 3,687 305 3,212 67,732
Total Fancy Confectionery: United Kingdom Foreign Countries Total	1,820,999	4,901 1,313 6,214	Flour and Meal (Wheaten): United Kingdo n Dominion of Canada Other British Possessions United States Argentine Republic Other Foreign Countries	Lbs. 9,438,242 10,476,782 19,074 73,082,347 2,007,271 109,206	24,815 43,061 127 242,133 6,838 594
Cotton Manufactures: Piece Goods: Plain: United Kingdom British India	Yards. 1,804,981 12,400	21,931 116	Total Fodder: United Kingdom South Australia	25,132,922 **Lbs.** 131,308 2,046,708	317,568
Foreign Countries Total	1,898,965	28,151	Victoria Dominion of Canada Other British Possessions United States Argentine Republic	12,619,656 4,420,803 652,168 2,040,258 56,626,473	38,356 7,183 1,789 4,155 75,028
Printed and Dyed: United Kingdom British India Ceylon Germany	Yards. 4,920,633 233,836 230 788,690	70,547 3,333 3 12,191	Other Foreign Countries Total	78,754,184	328
United States Other Foreign Countries Total	65,386 98,461 6,107,236	1,040 1,687 88,801	Molassine: United Kingdom Argentine Republic	Lbs. 731,022 27,176	2,102 15
Blankets and Sheets: United Kingdom British India Germany Belgium Other Foreign Countries Total	Pairs. 1,048,316 2,244 91,926 236,181 18,538	48,820 316 5,914 16,222 1,367 72,639	Fruits: Dried and Preserved (except Dates): United Kingdom British India Other British Possessions France Spain United States Other Foreign Countries	758,198	2,117 13,927 2,050 3,018 2,407 2,421 11,915 5,793
Earthenware (including Bricks and Tiles): United Kingdom British Possessions Germany Italy United States Other Foreign Countries	= = = = =	89,380 229 13,030 2,887 2,779 3,579	Total Dates: United Kingdom British Possessions Foreign Countries		1,026 51 537
Total	-	112,434	Total	(a) 263,633	1,614

(a) Sio in original.

No. 19—QUANTITIES and VALUE of PRINCIPAL ARTICLES (including Bullion and Specie) Imported by Sea from various Countries during the Year 1903—continued.

	·				
ARTICLES, AND COUNTRIES WHENCE IMPORTED.	Quantities.	Value.	ARTICLES, AND COUNTRIES WHENCE IMPORTED.	Quantities.	Value.
Fruit—cont. Tamarinds: United Kingdom British India Portuguese East Africa	Lbs. 742 739,818 200	£ 13 1,641 1	Grain and Pulse—cont. Outs (Seed): United Kingdom British Possessions Foreign Countries	<i>Lbs.</i> 393,502 820,999 443,303	£ 2,237 2,810 1,350
Total	740,760	1,655	Total	1,657,804	6,397
Glass and Glassware Bottles, Empty: United Kingdom Cape Colony Germany Other Foreign Countries Total		21,336 10 3,943 1,144 26,433	Outs (Crushed): United Kingdom New Zealand United States	**************************************	3 183 2,542
2000			Total	1,040,866	2,723
Window Glass: United Kingdom Germany Belgium Other Foreign Countries	= = - -	19,115 2,746 7,529 286 29,676	Rice: United Kingdom British India Other British Possessions Germany Other Foreign Countries	Cwts. 34,072 491,182 87 5,522 3,657	15,366 171,479 61 8,234 1,668
Other, including Kapir			Total	534,520	191,808
Breads: United Kingdom British Possessions Gernany Belgium Italy United States Other Foreign Countries	 	30,481 275 12,107 6,818 11,811 1,545 2,345	Wheat (in Grain): United Kingdom British Possessions United States Argentine Republic Chili Other Foreign Countries	Lbs. 676,624 87,388 2,459,753 1,809,261 1,976,260 1,066	1,126 287 6,360 4,901 6,275 4
Grain and Pulse: Dholl: United Kingdom British India Foreign Countries Total	Lhs. 2,094 6,679,771 15,128 6,696,993	20,027 61 20,096	Total Haberdashery and Millinery : United Kingdom	7,010,352	18.953 903,161
Maiza (in Grain): United Kingdom British India Dominion of Canada Other British Possessions United States Argentine Republic Other Foreign Countries	Lbs. \$53,547 3,033,094 3,399,812 923,617 107,108,980 100,527,280 637,429	881 7,344 9,385 1,974 269,010 188,467 2,096	British India Other British Possessions Germany Holland Belgium France Japan United States Other Foreign Countries		21,087 155 54,281 2,111 1,532 15,777 2,498 5,008 3,753
Total	215,983,759	479,157	=	· · · · · · · · · · · · · · · · · · ·	
Maize (Crushed): United Kingdom British Possessions United States Other Foreign Countries Total	Lbs, 269,004 118 128 22,779,653 1,224,583 24,391,368	1,727 338 58,242 2,618 62,925	Hardware and Hollow- ware (a): Bedsteads: United Kingdom British Possessions Foreign Countries	<u>-</u>	. 36,450 21 757 37,228
Oats (in Grain): United Kingdom	Lbs. 157,554 1,608,996 39,302,948 6,984,026 217,926 9,138,577 12,673,849	646 4,160 97,870 23,947 876 27,146 33,495	Lampware: United Kingdom British Possessions Germany United States Other Foreign Countries		12,808 20 6,334 6,223 760
United States Argentine Republic	8,200,693 78,284,569	19,680	Total ·		26,145

⁽a) See also "Iron and Steet" and "Ironmongery."

No. 19.—QUANTITIES and VALUE of PRINCIPAL ARTICLES (including BULLION and SPECIE) IMPORTED by SEA from VARIOUS COUNTRIES during the Year 1903—continued.

ARTICLES, AND COUNTRIES WHENCE IMPORTED.	Quantities.	Value.	ARTICLES, AND COUNTRIES WHENCE IMPORTED.	Quantities.	Value.
Hardware and Hollow- ware—cont. Stores: United Kingdom British Possessions Germany United States	_ _ _ _	£ 33,536 73 4.102 13,928 155	Iron and Steel—cont. Iron—cont. Piping: United Kingdom New South Wales Foreign Countries Total	=	£ 54,455 2 1,141 55,598
Other Foreign Countries Total		51,794	Total Steel:	-	
Uncouncrated: United Kingdom Dominion of Canada Other British Possessions Germany Bolgium France United States		367,437 2,025 2,188 29,831 2,512 2,355 65,885	Bars and Plates: United Kingdom Germany Belgium Other Foreign Countries Total Fencing (iron) and Wire Netting:	- - - -	39,358 2,729 4,097 2,214 48,398
Other Foreign Countries Total		475,770	United Kingdom New Zealand Germany	=	26,913 4 6,048
Total Hardware and Hollow-ware		590,937	Belgium United States Other Foreign Countries	=	3,669 12,778 90
			Total	_	49,502
Hats of all sorts: United Kingdom British India United States Other Foreign Countries	=	61,953 102 3,596 3,227	Girders: United Kingdom Germany Holland Bolgium	= =	30,202 2,994 92 9,053
Total	-	68,878	United States Total		7,171 49,512
Hops: United Kingdom Victoria Germany United States Total	- - - -	5,714 29 4,093 457 10,293	Naits, Rivets, Bolts, and Nuts: United Kingdom British Possessions Germany Belgium United States	= = = = = = = = = = = = = = = = = = = =	26,286 177 4,189 2,758 9,042
Hosiery: United Kingdom British India Germany	_ 	97,933 124 4,305	Other Foreign Countries Total		1,220
Other Foreign Countries Total		2,381	Railway Materials (Government and Private) (see under "Railway Materials").		
Iron and Steel: Iron: Bar:		-	Wire Rope: United Kingdom Foreign Countries	=	19,700 89
United Kingdom Foreign Countries	=	38,172 1,776	Total	. –	19,789
Total		39,948	All other kinds of Iron and Steel (Pig Iron, Hoops, Tanks, Anchors and Chains):		
Sheets, Carrugated: United Kingdom Sweden	Tons. 17,909 296 116	187,417 3,250 1,241	United Kingdom Australian Commonwealth Foreign Countries Total	=	14,668 7 904 15,579
Total Sheets, not Corrugated:	18,321 Tons.	191,908	Ironmongery: United Kingdom British Possessions Germany		114,419 270 3,237
United Kingdom Foreign Countries	2,598	(a) 28,365 63	United States Other Foreign Countries		8,432 839
Total	2,605	(a) 28,428	Total	_	127,197

⁽a) Including £446, the value of a quantity for which the weight was not stated.

No. 19.—QUANTITIES and VALUE of PRINCIPAL ARTICLES (including BULLION and SPECIE) IMPORTED by SEA from VARIOUS COUNTRIES during the Year 1903—continued.

ARTICLES, AND COUNTRIES WHENCE IMPORTED.	Quantities.	Value.	ARTICLES, AND COUNTRIES WHENCE IMPORTED.	Quantities.	Value.
Jams and Jellies: United Kingdom Victoria Tasmania Other British Possessions Foreign Countries	Lbs. 979,259 318,323 254,527 140,990 12,805	£ 17,372 4,683 3,591 2,164 389	Live Stook—cont. Mules: United States Argentine Republic Total	No. 22 4,197 4,219	£ 806 46,841 47,647
Total	1,705,904	28,199			
Leather: Unmanufactured: United Kingdom British India New South Wales Other British Possessions United States Other Foreign Countries Total	= = = = =	12,381 3,277 5,641 432 1,610 1,306	Sheep: United Kingdom Cape Colony Victoria New South Wales New Zealand Argentine Republic Other Foreign Countries Total	No. 106 19 3,350 8,237 5,780 20,619 498 38,609	1,180 120 4,783 8,569 6,918 12,632 383
Manufactured (See also "Boots and Shoes"): Saddlery: United Kingdom British Possessions Germany United States Other Foreign Countries		110,461 2,995 1,173 1,585 56	Macaroni, Sago, &c.: United Kingdom British Possessions Foreign Countries Total		7,119 1,191 2,264 10,574
Ţotal		116,270	Machines, Machinery, &c.: Agricultural: United Kingdom British Possessions	=	12,466 771
Other (including Belting): United Kingdom British Possessions Germany United States Other Foreign Countries	_ _ _ _	45,020 3,165 5,095 1,635 555	Germany United States Total		232 3,949 17,418
Total	_	55,470	United Kingdom Dominion of Canada Germany	=	100,670 252 15,294
Linen Goods (including Sails and Canvas): United Kingdom British Possessions Foreign Countries	<u>-</u> -	12,393 146 1,075	United States Other Foreign Countries Total		24,244 4,553 145,013
Total		13,614	Mining: United Kingdom British Possessions Germany United States	=	80,160 315 76,228 6,460
Live Stook: Horned Cattle: United Kingdom British Possessions Madagascar Argentine Republic Other Foreign Countries	No. 52 522 16,466 4,084 7	1,392 2,159 67,457 29,987 70	Other Foreign Countries Total Printing:		163,461
Total	21,131	101,065	United Kingdom Dominion of Canada Germany United States	=	14,848 26 182 1,078
Horses and Geldings: United Kingdom Victoria New South Wales Other British Possessions Argentine Republic Other Foreign Countries	No. 80 635 191 34 1,194 2	5,626 8,525 4,493 3,104 13,720	Sewing Machines: United Kingdom British Possessions Germany United States Other Foreign Countries		22,477 201 4,622 2,485 810
Ì			Total		30,598

No. 19.—QUANTITIES and VALUE of PRINCIPAL ARTICLES (including BULLION and SPECIE) IMPORTED by SEA from VARIOUS COUNTRIES during the Year 1903—continued.

ARTICLES, AND COUNTRIES WHENCE IMPORTED.	Quantities.	Value.	ARTICLES, AND COUNTRIES WHENCE IMPORTED.	Quantities.	Value.
Machines, &c.—cont. Typewriters: United Kingdom British Possessions United States Other Foreign Countries Total	 	\$ 3,695 1,705 4,433 343 10,176	Meat, &c.—cont. Frozen and Chilled—cont. Poultry and Game: United Kingdom Victoria New South Wales Other Australian Colonies New Zealand Dominion of Canada	Lbs. 578,724 296,808 244,597 4,980 109,657 79,044	£ 21,838 10,289 9,145 273 4,429 2,964
All other (kind not stated): United Kingdom Victoria Other British Possessions Germany Holland United States Other Foreign Countries	=	459,361 4,444 971 30,461 2,245 62,904 1,537	Russia United States Other Foreign Countries Total C Total Frozen and Chilled	138,925 71,116 14,465 1,538,316	5,071 2,500 616 57,125
Malt: United Kingdom Germany Other Foreign Countries Total	1.hs. 4,095,263 2,221,187 26,493 6,319,243	24,312 14,058 149 38,519	Preserved Meats: United Kingdom		20,287 7,045 3,313 6,306 2,887 2,140 114,179 1,457
Manures: United Kingdom British India Germany Other Foreign Countries Total Meat, Poultry, and Game: Frozen and Chilled:	=	19,751 3 4,925 717 24,796	Milk, Condensed: United Kingdom Victoria Other British Possessions Germany Belgium Switzerland United States	<i>Lhs.</i> 6,229,862 109,991 12,785 217,871 263,550 137,693 471,584	157,614 105,875 2,143 179 3,575 4,407 2,255 8,752
Berf and Veal: United Kingdom Western Australia Victoria New South Wales Queensland Vow Zealand United States Argentine Republic Total	Lbs. 521 331,516 4,790,312 2,533,215 13,636,449 2,184,683 2,930,304 24,695,653 51,111,683	29 4,892 70,163 34,999 (a) 210,063 26,701 36,923 327,513 710,783	Total Musical Instruments: United Kingdom British Possessions Germany United States Other Foreign Countries		1,886 129,072 41.557 726 50,213 8,510 1,181
Mutton and Lamb: United Kingdom Western Australia South Australia Victoria New South Wales Queensland New Zealand United States Argentine Republic	Lbs. 6,695 116,566 422,757 4,348,662 4,062,282 716,136 4,016,431 494,155 9,514,632	65 1,457 6,518 61,533 43,679 9,115 44,559 6,208 128,661	Oatmeal: United Kingdom British Possessions Dolagoa Bay United States Total	Cwts. 7,303 172 2 12,344 19,826	7,053 110 2 11,947
Total Park: United Kingdom Victoria New Zealand Canada United States Total	Lhs. 726 40,414 197,614 930,365 610,478	301,795 16 1,018 5,374 22,872 12,449 41,729	Oilmen's Stores (excluding Painters' Colours): (See also "Jams, &c." "Milk, condensed," and "Pickles, &c.") United Kingdom British Possessions United States Other Foreign Countries	= -	31,982 1,706 9,376 1,133 44,197

⁽a) Sic in original. The total imports of all articles into Queensland, according to the Country Table in the original returns (see Table No. 18, p. 370) only amounted to £168,149.

No. 19.—QUANTITIES and VALUE of PRINCIPAL ARTICLES (including Bullion and Specie) Imported by Sea from various Countries during the Year 1903—continued.

ARTICLES, AND COUNTRIES WHENCE IMPORTED.	Quantities.	Valuo	ARTICLES, AND COUNTRIES WHENCE IMPORTED.	Quantities.	Value.
bil: Linseed: United Kingdom British India Foreign Countries	Gallons. 173,527 9,798 2,469	£ 18,048 1,052 509	Potatoes (including Seed Potatoes): United Kingdom Victoria Other British Possessions Germany	Tons. 2,007 579 402 588	£ 14,836 3,123 1,291 3,556
Total	185,794	19,609	France Canary Islands Other Foreign Countries	1,836 403 552	10,003 2,370 2,811
Paraffin: United Kingdom United States Other Foreign Countries	Gallons, 1,53.) 1,456,606 620	81 42,734 36	Total	6,367	38,020
Total	1,458,765	42,854	Railway Materials (GovernmentandPrivate): United Kingdom Western Australia	=	655,447 21,727
Other: United Kingdom British India Other Br tish Possessions United States Other Foreign Countries	11,11	16,959 35,822 2,057 32,076 3,352	Other British Possessions Germany Belgium Other Foreign Countries Total	_ 	308 17,761 17,876 1,318 714,166
Total,.		90,266	Wooden Steepers :		
Painters' Colours (in- cluding Turpentine and			United Kingdom Western Australia Other British Possessions Foreign-Countries	=	1.60 10,93 888 670
Varnish): United Kingdom British Possessions United States Other Foreign Countries	1 - 1	70,439 394 13,616 1,405	Total Rope and Cordage (except	 	14,09
Total		85,854	Wire Rope): United Kingdom British Possessions Foreign Countries	=	26,283 963 1,183
Ochre (Kefir): United Kingdom British India	Lbs. 2,112 450	10 4	Total	_	28,735
Total	2,562	14	Saddlery (See under "Leather").		
Paper, Printing: United Kingdom Dominion of Canada Germany United States Other Foreign Countries	- - - -	30,984 102 6,563 4,085 111 41,845	Silks: United Kingdom British India Other British Possessions Japan Other Foreign Countries Total	= = = -	1,136 7,192 68 6,502 862
Pickles and Sauces: United Kingdom British Possessions Foreign Countries	Lhs. 571,996 14,279 89,771	16,583 325 1,663	Soap: United Kingdom Victoria Other British Possessions United States Other Foreign Countries	11	74,118 3,321 270 2,043 3,078
Total	676,046	18,571	Total		82,831
Plate and Jewellery: United Kingdom British India Other British Possessions Germany United States Other Foreign Country s	- - - - -	60,848 3,537 24 5,450 4,861 1,001	Spirits: Brandy: United Kingdom Cape Colony Australia France Other Foreign Countries	Gallons. 33,295 17,693 239 44,541 4,310	20,855 7,23 77 25,113 2,713
Total	_	(a) 73,724	Total	100,078	55,996

No. 19.—QUANTITIES and VALUE of PRINCIPAL ARTICLES (including BULLION and SPECIE) IMPORTED by SEA from VARIOUS COUNTRIES during the Year 1903—continued.

ARTICLES, AND COUNTRIES WHENCE IMPORTED.	Quantities.	Value.	Articles, and Countries whence Imported.	Quantities.	Value.
Spirits—cont. Gin: United Kingdom British Possessions Holland Other Foreign Countries Total	Gallons, 59,034 89 79,698 19,915	£ 9,410 23 9,559 2,126	Telegraph, Telephone and Electrical Materials and Fittings: United Kingdom British Possessions Sweden Germany United States Other Foreign Countries	= = = = = = = = = = = = = = = = = = = =	£ 144,035 366 3,107 7,326 5,828 1,650
Whisky: United Kingdom Dominion of Canada Other British Possessions United States Other Foreign Countries Total	Gallons. 425,666 4,024 3,591 4,310 535	186,302 2,188 1,381 2,231 100	Total Tonts and Tarpaulins: United Kingdom British India Foreign Countries Total	_ _ _ _	35,672 124 270 36,066
All other Spirits: United Kingdom British Possessions Germany France Other Foreign Countries Total	- - -	13,101 1,009 4,602 5,465 1,897 26,674	Tobacco: Unmanufactured: United Kingdom British Possessions United States Other Foreign Countries	Lba. 5.982 6.609 38,834 14,672 66,097	400 223 1,481 1,267 3,374
Stationery: United Kingdom Cape Colony Other British Possessions Germany United States Other Foreign Countries	 	295 990 115,055 3 712 292 5,807 2,338 1,821	Manufactured: United Kingdom	Lhs. 61,841 21,947 324 35,988 1,154	6,505 1,745 42 2,019 169
Total Sugar: Unrefined: United Kingdom Mauritius British India Foreign Countries Total	7.hs. 52,904 2,898,645 48,340 16,562	129,025 318 14,218 156 77	Cigars: United Kingdom British India British Possessions Germany Itolland Cuba Other Foreign Countries	J.bs. 39,561 17,106 4,781 22,099 15,918 7,484 10,875	14,558 2,927 1,187 10,374 4,109 5,866 1,869
Refined: United Kingdom British Possessions Germany Other Foreign Countries Total	Lbs. 888,584 5,131 2,280,490 391,282 3,565,487	5,501 36 10,443 2,139	Cigarettes: United Kingdom Cape Colony Other British Possessions Germany Egypt United States Other Foreign Countries	Lhs. 214,613 5,769 4,815 9,356 25,081 25,620 18,653	36,667 1,149 1,143 2,601 10,049 2,605 4,434
Tea: United Kingdom British India Ceylon Other British Possessions Foreign Countries	Lhs. 525,355 188,237 214,464 38,201 35,764	25,310 6,835 10,212 817 1,004	Snuff: United Kingdom Cape Colony Foreign Countries	<i>Lbs.</i> 372 1,129 273	64 191 54
Total	1,002,021	44,178	Total	1,774	309

380 · NATAL.

No. 19.—QUANTITIES and VALUE of PRINCIPAL ARTICLES (including BULLION and SPECIE) IMPORTED by SEA from VARIOUS COUNTRIES during the Year 1903—continued.

Pobacoonists' Wares: United Kin:dom British India Germany Other Foreign Countries Total Poys, and Fancyware: United Kingdom British India Other British Possessions Germany France Japan United States Other Foreign Countries		£ 12,002 13 2,745 972 393 16,125 41,765 2,935 417 23,255 3,346 3,662 1,908 2,768	Wood and Timber: Unmanufactured (except Teak): United Kingdom Cape Colony British East Africa Australasian Colonies Dominion of Canada Russia Sweden Norway United States Other Foreign Countries Total	Cubic Feet. 18,439 45,300 10 120,466 955,718 96,402 3,893,421 362,791 989,252 25,461 6,507,260	£ 2,873 2,348 2 4,127 39,597 6,358 201,048 22,180 1,773 324,196
France Other Foreign Countries Total Poys, and Fancyware: United Kingdom British India Other British Possessions Germany France Japan United States Other Foreign Countries		972 393 16,125 41,765 2,835 471 23,255 3,346 3,662 1,908	Cape Colony British East Africa Australasian Colonies Dominion of Canada Russia Sweden Norway United States Other Foreign Countries	45,300 10 120,466 955,718 96,402 3,893,421 362,791 989,252 25,461	2,348 4,127 39,597 6,358 201,018 22,180 43,890 1,773 324,196
Total Proys, and Fancyware: United Kingdom British India Other British Possessions Germany France Japan United States Other Foreign Countries		41,765 2,835 471 23,255 3,346 3,662 1,908	Australasian Colonies Dominion of Canada Russia Sweden Norway United States Other Foreign Countries	955,718 96,402 3,893,421 362,791 989,252 25,461	39,597 6,358 201,018 22,180 43,890 1,773
United Kingdon British India Other British Possessions Germany France Japan United States Other Foreign Countries		2,835 471 23,255 3,346 3,662 1,908	Sweden Norway United States Other Foreign Countries Total	362,791 989,252 25,461	201,018 22,180 43,890 1,773 321,196
United Kingdon British India Other British Possessions Germany France Japan United States Other Foreign Countries	-	2,835 471 23,255 3,346 3,662 1,908	Other Foreign Countries Total	25,461	1,773 324,196
Germany France Japan United States Other Foreign Countries	-	23,255 3,346 3,662 1,908			•
United States Other Foreign Countries		1,908	Teak:		
m			United Kingdom	Cubic Fret. 567	223
Total		80,010	British India Total	33,832	11,069
i 	* *************************************				
Vegetables, Preserved: United Kingdom British Possessions Germany Holland Belgium France Laly United States Other Foreign Countries	Lbs. 691,591 15,751 419,586 200,263 251,843 226,535 181,539 353,554 38,676	9,991 205 4,937 2,187 3,768 3,978 2,411 3,121	Planed and Grooved: United Kingdom Dominion of Canada Other British Possessions Russia Sweden Norway United States Other Foreign Countries	Cubic Fret. 52,681 140,139 476 70,785 2,861,478 811,351 984,330 2,213	2,012 8,587 83 3,813 172,548 24,249 68,732
Total	2,382,338	30,809	Total	4,923,453	280,219
Wine: In Bottle: Sparkling: United Kingdom France Other Foreign Countries Total	Gallons, 7,417 7,513 1,594	(a) 27,623	Woodenwares (see also "Cabinetware, &c."): Houses and Frames: United Kingdom British Possessions Sweden Norway Germany United States Other Foreign Countries	- - - - -	18,352 236 34,061 1,273 3,670 44,166
All other: United Kingdom	Gallons. 33,518	(b) 17,356	Total		101,935
Cape Colony Other British Possessions Germany France Portugal Other Foreign Countries Total	16,186 2,063 5,238 32,392 6,964 5,770	6,375 627 2,801 (a) 12,415 3,963 2,547 (d) 46,114	Other (including Boats, Oars, Boses, and Staves): United Kingdom British Possessions Sweden	=	21,185 2,045 11,903 3,928
	,	= = ===================================	Germany United States Other Foreign Countries	=	7,322 16,889 1,017
In Wood: United Kingdom Cape Colony Victoria Foreign Countries	Gallons. 2,045 55,461 18 10,077	684 12,116 4 1,650	Total Woollen Goods:		64,289
Total	67,601	14,454	Cloths: United Kingdom	Yards. 493,577 1,200	23,509 87
=	Z		Germany Other Foreign Countries	43,496 8,733	2,207 560
Total Wine of all kinds		88,191	Total	547,006	26,363
		£84 the quantit	ty for which was not stated		

No. 19.—QUANTITIES and VALUE of PRINCIPAL ARTICLES (including Bullion and Specie) Imported by Sea from various Countries during the Year 1903—continued.

ARTICLES, AND COUNTRIES WHENCE IMPORTED.	Quantities.	Value.	ARTICLES, AND COUNTRIES WHENCE IMPORTED.	Quantities.	Value.
Woollen Goods—cont. Blankets and Rugs: United Kingdom British Possessions Germany Belgium Other Foreign Countries	No. 770,463 1,779 11,954 18,964 10,980	£ 173,837 388 1,946 1,475 2,012	Bullion and Specie—cont. Bullion—cont. Silver: United Kingdom British India United States	 	£ 6,073 256 117
Total	814,140	179,658	Specie : Gold :		:
Shawls: United Kingdom British India Germany Other Foreign Countries		22,039 297 2,453 358	United Kingdom Cape Colony Western Australia South Australia Victoria New Scuth Wales Portuguese East Airica		235,385 45,000 250,000 200,000 300,000 50,000 58,000 1,138,385
Total	_	25,147	Silver: United Kingdom		4,261 860
Bullion and Specie:			Cape Colony Portuguese East Africa Other Foreign Countries	_	3,000 45
Gold: United Kingdom British Possessions	=	2,429 140	Total		8,166
Total	_	2,569	TOTAL VALUE OF ALL ARTICLES IMPORTED BY SEA (INCLUDING BULLIONAND SPECIE).	£16,22	1,617

No. 20.—QUANTITIES and VALUE of PRINCIPAL ARTICLES of COLONIAL PRODUCE EXPORTED by SEA to VARIOUS COUNTRIES during the Year 1903.

ARTICLES, AND COUNTRIES TO WHICH EXPORTED.	Quantities.	Value.	ARTICLES, AND COUNTRIES TO WHICH EXPORTED.	Quantities.	Value.
Bark: United Kingdom Cape Colony Russia Germany Austria Hungary	Tons, 10,931 134 601 146 323	£ 63,011 926 3,768 1,013 1,863	Fruit, Fresh: United Kingdom Cape Colony Foreign Countries Total	33	£ 109 14,632 30
Total	12,135	70,581	Grain : . Maize :	Lbs.	
Beer and Ale: Cape Colony	Gallons, 20,115	1,930	Cape Colony British India Total	212,900 200 213,100	172 2 474
Coal: Cargo: United Kingdom Cape Colony Canary Islands Portuguese East Africa	Tons. 13 3,122 3,444 1,154	15 3,302 3,630 1,292	Hair, Angora: United Kingdom Germany Total	7.bs. 661,485 84,419 745,901	27,710 3,584 31,294
Total	7,733	8,239	Hides, Ox and Cow: United Kingdom Cape Colony	Lbs. 719,236 3,450	13,321 75
Bunker	Tons. 274,716	293,426	Italy United States Total	36,866 55,694 815,246	1,036 1,450 15,882

No. 20.—QUANTITIES and VALUE of PRINCIPAL ARTICLES of COLONIAL PRODUCE EXPORTED by SEA to VARIOUS COUNTRIES during the Year 1903—continued.

ARTICLES, AND COUNTRIES TO WHICH EXPORTED.	Quantities.	Value.	ARTICLES, AND COUNTRIES TO WHICH EXPORTED,	Quantities.	Value.
Skins: Calf, Sheep, and Goat: United Kingdom Cape Colony Germany	7,122	£ 6,816 160 150	Tobacco: Unmanufactured: United Kingdom Cape Colony Portuguese East Africa	Lbs. 350 288,427 40,186	£ 13 6,643 981
Total	. 506,312	7,126	Total	328,963	7,610
Sugar: Raw: United Kingdom Cape Colony Foreign Countries .	40.014.001	329 159,035 893	Manufactured, including Cigars and Cigarettes: United Kingdom Cape Colony Portuguese East Africa	J.bs. 120 12,414 3,201	12 517 242
Total	22,449,000	160,257	Total	15,735	771
Portuguese Possessions .	Lhs. 31,910 250 32,160	287 3 290	Wool, Sheep's: United Kingdom Dominion of Canada Germany France Other Foreign Countries	Lbs. 5,222,142 8,443 5,196,312 412,468 121,994	136,968 110 141,213 10,546 3,394
0 0 1 "	Lhs. 1,294 156,003	68 . 15,283	Total	10,991,359	292,231
Foreign Countries .	3,263 460,560	15,25	TOTAL VALUE OF ALL ARTICLES OF COLONIAL PRODUCE EXPORTED BY SEA.	(a) £9	47,361

No. 21.—RATES and AMOUNT of CUSTOMS DUTIES levied upon PRINCIPAL DUTIABLE ARTICLES IMPORTED during the Year 1903.

PRINCIPAL DUTIABLE ARTICLES.	RATES OF DUTY LEVIED DURING THE YEAR 1903,		AMOUNT RECEIVE
	From 1st January until 14th August. (a)	From 15th August until 31st December, (a)	(Including Transit Duties).
IMPORT DUTIES, &c.	1 Maliatus December	Patent or Proprietary) £
pothecaries' Wares, Drugs and Chemicals (including Opium).	Medicinal Preparations, 20 % ad ral.: Acetic Acid, 3s, per gall.: Other, 71 l ₂ ad ral. (b)	Acetic Acid, 3s. per gall.;	14,361
pparel and Slops ,_ad cal,	Of Blanketing or Baize, 20%; Other, 71%;	Of Blanketing or Baize, 25%; Other, 10%	38,553
acon and Hams per Lb.		id. 6d.	6,76 6,41
Seer, Ale, and Gider: (a) In Bottle per Imp. Gall, In Wood	12. 3d.	1 1s, 6d, and 10° al ral, in it addition,	9,53
licycles and Trioycles ad val.	1217	Motor Cycles, 5°/,; Other,	(6) 1,91
Boots and Shoes of Leather	730/2	10% 10°	22,59 2,36
Sutter (including Margarino and per Lb.	34.	2d.	31,81
Cabinetware and Furnituread ral,	School and Church Fur- niture and Second-hand Furniture, Free; Other, 742/	School and Church Fur- niture, Free; Other, 10%	} 11,61
Candles —	2d. per lb.	10% ad cal.	9,61
Carts and Carriagesad ral,	20%	Motor vehicles, 5%; other	8,47
lement	6d. per 100 lbs.	10 ³ /_ ad ral.	12,7
Cheese	3d, per lb. 2d.	10 ad ral.	6,2- 4,21

 ⁽a) See Note (a) on page 384.
 (b) Substances for destroying pests and diseases in plants and animals: sulphur, carbonate of ammonia, potash and soda, carbonate, bi-carbonate, caustic, crystals, and silicate, also disinfectants, Free. Borax also Free from 15th August.
 (c) Exclusive of the amount of duty received on motor cycles, which is not separately shown in the original returns.

No. 21.—RATES and AMOUNT of CUSTOMS DUTIES levied upon PRINCIPAL DUTIABLE ARTICLES IMPORTED during the Year 1903—continued.

	RATES OF DUTY LEVIED DURING THE YEAR 1903. (a)	AMOUNT RECEIVED
PRINCIPAL DUTIABLE ARTICLES.	From 1st January until From 15th August until 14th August. 31st December.	(Including Transit Duties).
IMPORT DUTIES, &c.—cont.		
Clocks and Watches ad val per Lb.	Raw, $\frac{71^{\circ}}{2}d$.; Roasted or Raw $\frac{7}{2}d$.; Roasted or Ground, Ground $\frac{2d}{2}d$.	1,001 6,358
Confectionery (see also " Jams, &c.") — Cotton Manufactures:	Cakes, 7½ % ad ral.; Fancy Oonfectionery, 20% ad ral.; Other, 18s. 9d. per 100 lbs.	12,025
Picco Goods: Plain	10°, 10°, 10°, 10°, 10°, 20°, 20°, 20°, 25°, 25°, 25°, 25°, 25°, 25°, 25°, 25	1,387 5,655 7,987 6,512 2,179
Floorcloths	74 \(\frac{7}{4s}, \frac{6d}{6d}\). 1s. 6d. (Molassine 74\)\(\frac{9}{6}ad val.\) 1s. (Molassine 10\)\(\frac{2s}{6}\) ad \(val.\)	3,695 16,982 21,682
Fruit: Dried	Dates, \(\frac{1}{4}\), \(\rho r \) \(\lho b.\); \\ 2d. \(\rho r \) \(\lho b.\); \\ 2d. \(\rho r \) \(\lho b.\); \\ 18s. \(\gamma d.\) \(\rho r \) \(\llo b.\); \\ 18s. \(\gamma d.\) \(\rho r \) \(\llo b.\); \\ 2d. \(\rho r \) \(\lho b.\); \\ 2d. \(\rho r \) \(\lho b.\); \\ 2d. \(\rho r \) \(\lho b.\); \\ 2d. \(\rho r \) \(\lho b.\); \\ 2d. \(\rho r \) \(\lho b.\); \\ 2d. \(\rho r \) \(\lho b.\); \\ 2d. \(\rho r \) \(\lho b.\); \\ 2d. \(\rho r \) \(\lho b.\); \\ 2d. \(\rho r \) \(\lho b.\); \\ 2d. \(\rho r \) \(\lho b.\); \\ 2d. \(\rho r \) \(\lho b.\); \\ 2d. \(\rho r \) \(\lho b.\); \\ 2d. \(\rho r \) \(\lho b.\); \\ 2d. \(\rho r \) \(\rho	8,649 7,146
Tamarinds per Lb. Glass and Glassware ad ral.	$ \left\{ \begin{array}{ll} \text{Illuminated windows for churches, also Bottles,} \\ \text{Free; other, } 74\%_{lo}, \end{array} \right. \text{Illuminated windows for churches,} \text{Free; Bottles,} \\ 24\%_{loc}, (d); \text{ other, } 10^8$	3,853
Grain and Pulse: Dholl per 100 L.bz. Maize (in the grain) , (crushed or prepared) ,, Oats (in the grain) Rice and rat.	$ \begin{cases} 2s, & 1s, \\ 2s, & 1s, \\ 2s, & 1s, \\ 2s, & 10^{9}l_{0} \end{cases} $	4,329 97,079 8,057 16,419 13,658
Guns per Harrel Haberdashery and Millineryad ral.	Single-barrelled, 1 <i>l</i> , and 71^{9} , $ad\ ral$, 10^{9} , $ad\ ral$, 10^{9} , $ad\ ral$, 10^{9} , $ad\ ral$, 10^{9} , $ad\ ral$, 10^{9} , $ad\ ral$, 10^{9} , $ad\ ral$, 10^{9} , $ad\ ral$,	
Hardware and Hollow-ware (see also al rat, "Iron, &c.," and "Ironmongery)." ad rat, Hats	73°/_ 10°/ _a 73°/ _a 10°/ _a 73°/ _a 10°/ _a	31,919 4,140 6,665
Iron and Steel: Iron Sheets, Galvanized and Cor- ; rugated (c) "	74°/ ₀ 10°/ ₀	10,473
Nails, Rivets, Bolts, and Nuts , Ironmongery , Jams and Jellies	73%, 23%; Nails, 10%, 10%, 10%, 10%, 10%, per 100 lbs. 1 Belting and Bookbinders' Bookbinders' and Enamelled	2,047 6,215 7,443
Leather Manufactures (except Boots and Shoes).	leather, also Enamelled leather, Free; Belting, leather, Free; other, 7½°, ad val.; other, 10°, ad val.	
Horses and Geldings Mules Mait per 100 Lis.	Horses, Free; Goldings, Free, 11, 10s, each, 11, 10s, each, Free, 2s, 1s,	248 1,812 2,961
Meats: Preserved per Lb. Milk, Condensed Musical Instruments	$ \begin{array}{cccccccccccccccccccccccccccccccccccc$	18,731 11,487 5,639
Oil: Essential and perfumedad ral, Paratiin	Fish Oil, 1s. per gallon; Other, if in vessels of not Mustard Oil 25% ad rad.	42
Other Oilmen's Stores (see also "Jams, &c.")ad ral.	3d. prr gallon; otherwise, 71% ad ral. 71% ad ral. 71% 10%	2,854
Onlons	1d. 4d. 10 ochre (Kalir), 5s, per 100 10°/ ₂ 10°/ ₂ 10°/ ₂ 2d. 2d. 2d.	6,152 4,281 3,800
Plate and Jewellery ad ral. Soap	Toilet and soap powders, Toilet and soap powders, 20%, ad val.; Other, 23%, ad val.; Other, 4d.	13,072

 ⁽a) See Note (a) on following page.
 (b) Not being of South African catching.
 (c) Iron sheets, galvanized but not corrugated. Free.
 (d) Free when imported full of any article liable to a rated duty.

No. 21.—RATES and AMOUNT of CUSTOMS DUTIES levied upon PRINCIPAL DUTIABLE ARTICLES IMPORTED during the Year 1903-continued.

	RATES OF DUTY LEVIED D	URING THE YEAR 1903. (a)	AMOUNT RECEIVED
Principal Dutiable Articles.	From 1st January until 14th August 1903.	From 15th August until 31st December 1903,	(Including Transit Duties).
IMPORT DUTIES, &ccont.	The second secon	F12 6 2 11 2 1001 1	£
Spirits (a): Brandy Gin Whiskey	Perfumed, 11.; Liqueurs and Cordials exceeding 2% of proof spirit and Methylated, 15z.; Other, not exceeding the strength of proof, 15z.	Perfumed, 11., and 10% adval. in addition; Liqueurs and Cordials, exceeding 3% of proof spirit, 15x. and 10% adval. in addition; Other, not exceeding the strength of proof, 15x. and 10% adval. in addition.	21,770 41,605 134,163 9,937
Stationery (b)	7½°/5 32, 6d, 53.	10% 3s. 6d. 5s.	6,837 2,734 6,164
Tea per Lb. Telegraph, Telephone, and Electrical Materials and Fittings} ad val.	Gd. Telegraph and Telephone materials and instruments, Free; Other, 7½%	4d. Telegraph and Telephone materials and instruments, 2_1^{20} ,; Other, 10^{9} / ₆	6,826 3,855
Tobacco (c): Unmanufactured per l.h. Manufactured Cigars Cigarettes Suuff	Stemmed, 2s. 6d.; Unstemmed, 2s. s., Cut, 3s. 6d.; Uncut, 3s. 6s. and 71% ad val. in addition. 4s.	Stemmed, 2s. 6d; Unstemmed, 2s. Cut, 3s. 6d.; Uncut, 3s. 6s. and 10° _{lg} ad ral, in addition 4s. ,, """	} 4,344 11,218 13,202 41,862
Toys and Fancyware ad ral.	71%	10%	4,803
Vegetables, Preserved	2d, per lb.	10% ad ral. (Sparkling, 12s. 6d. and 10%	3,219
Wineper Imp, Gall,	Claret, not exceeding 20% of proof spirit, 6s.; Other, not exceeding 50% of proof spirit, 9s. (d) (e).	ad ral. in addition;	21,033
Wood —	Ummanufactured, 1d. per cub. ft.; planed or grooved, 11d. per cub. ft.; Teak, 3d. per cub. ft.	10°/ _a ad val.	37,46:
Woodenware (including Houses and i ad rat. Frames of Wood) (1) i ad rat.	Sleepers, Free; Other, 71%	Staves, Free; Sleepers, 21%; Other, 10%	11,57:
Woollen Manufactures: Cloth	73"/ 20"/2 20"/0	10°/ ₆ 23°/ ₆ 25°/ ₆	1,056 18,300 3,16
TOTAL AMOUNT OF DUTIES RECEIVED ON ALL ARTICLES IMPORTED AND IN TRANSIT			1,191,009

Note,-There are no Export Duties levied in Natal.

Note.—There are no Export Duties levied in Natal.

(a) The Customs Union Tariff of 1898 was in force in Natal until August 14th, 1903, and the other countries constituting the South African Gustoms Union up to that date were the Cape of Good Hope, the Orange River Colony, British Bechuanaland, Basutoland, and the Bechuanaland Protectorate. A new South African Customs Union Convention was agreed to in March, 1903, when the Transvaal and Southern Rhodesia also entered the Customs Union, and the new Tariff came into force throughout the South African Customs Union on August 15th, 1903, but some of the new rates of duty were, however, provisionally enforced in Natal from June 5th, 1903. Swaziland entered the Customs Union on October 11th, 1904. Transit rates were abolished on April 24th, 1903.

According to the provisions of the South African Customs Union Convention of 1903, the following rebates of duties were allowed on articles, the growth, produce, or manufacture of the Union:—

(i) On all goods liable to an ad ral, rate of 2½% a rebate of the Whole duty.

(ii) On all goods liable to other ad ral, rates, a rebate of the whole duty.

(These benefits were also extended to articles, the growth, produce, or manufacture of the Dominion of Canada from July 1st, 1904.]

All raw produce of South Africa imported overland and all articles grown, produced, or manufactured within the Customs Union, were free of duty, with the exception of blasting compounds, spirits and beer, should a duty be imposed under Article XVII, of the Convention, which provides that an import duty may be imposed on these articles when the produce or manufacture of any other Colony or Territory within the Union, provided that such duty is not in excess of any excise duty leviable on them. Where an excise duty is levied, these articles may be removed in bond from one part of the Union to another.

excise duty leviable on them. Where an excise duty is levied, these articles may be removed in bond from one part of the Union to another.

Flour and meal manufactured from other than South African wheat and intended for consumption in the Colony, were free of duty in Natal only. Flour, not manufactured from South African wheat, imported into and removed from the colony to any other colony, state, or territory in the Union was subject to duty at the rate of 4s. 6d. per 100 lbs. until August 14th, 1903, and 2s. per 100 lbs. thereafter.

(b) Paper for newspaper and book printing, also atlases, maps, and picture books, Free.

(c) Tobacco, the produce of South Africa, imported overland, also materials for sheep dip, Free.

(d) And 71% ad val. in addition on all wines when imported otherwise than in the wood.

(e) Wine exceeding 50% of proof spirit to be classed as spirit.

(f) Boxes for packing, put together, or in pieces or shooks, Free.

No. 22.—Amount of Capital, Reserve and Pension Funds, Liabilities, and Assets of Banks in Natal on 31st December, 1901, 1902, and 1903.

								0:	N 31ST DECEMBER	t.
			-					1901.	1902.	1903.
CAPITAL: Authorised		•••	•••					£ 16,000,000	£ 16,000,000	£ 16,000,000
Subscribed		•••	•••	•••		•••		10,028,110	10,891,160	12,835,760
Paid up	•••	•••	•••	•••	•••	***		3,784,238	3,978,300	4,298,650
Reserve Fund								1,953,000	2,193,822	2,195,000
Pension Fund	•••		•••	•••				14,289	11,791	26,528
LIABILITIES: Notes in Circulatio	n					•••		282,710	357,260	271,601
Bills in Circulation	ı	•••		•••		•••		25,082	25,047	10,702
Balances due to ot	her Ban	ks and	Branche	3	•••			1,406,012	3,073,419	2,589,975
Deposits	***			•••	•••			4,920,110	1,914,161	1,106,721
Assers: Coin in Bank Cof other Banks and Landed Property, 1	Branch	ex.	•		•	n hand 	of 	1.586,011 85,952	1,851,018 82,554	1,458,789 126,722
Bills of Exchange	òn hand							555,127	958,533	659,072
Balances due from	other B	anks a	nd Bran	ches				1,509,375	1,700,321	1,193,933
Sundry Investmen	ts and S	ccuriti	ex					221,119	236,089	210,509
Notes, Bills, Loans	, Overdr	awn A	ccounts	and all	other	Assets		3,101,227	4,298,590	4,371,504
	•	TOTAL.	Assets					7,062,411	9,127,105	8,050,529

Note, ... The figures given in the Table for Capital represent the Total Capital of the Banks transacting business in the Colony. The return of Liabilities and Assets relates to the business done within the Colony.

No. 23.—Number of Branches open, amount Deposited in and Withdrawn from the Government Savings Bank in each of the Years ended 31st December, 1901, 1902, and 1903, with the Number of Depositors, distinguishing Europeans, Indians, and Natives, and the Total Amount standing to their Credit at the end of each of those Years.

						AMOUNT.					
Ygars,	Number of Savings	Number of Depositors at end of Year,				Dg.		Standing to credit of Depositors at end of Year (including interest credited),			
	BANK BRANCHES,	Europeans.	Indians.	Natives.	Total.	rositko (including interest).	WITH- DRAWN,	Europeans.	Indians.	Natives.	Total
1901	23	16,003	1,310	353	17,666	455,448 Æ	£ 358,525	£ 481,467	£ 34,109	£ 7,571	£ 523,147
1902	25	17,936	1,787	455	20,178	587,714	n18,298	534,810	46,309	11,444	592,563
1903	80	20,115	1.712	416	22,243	580,622	555,939	562,188	43,038	10,000	617,246

Note.—The amounts deposited and withdrawn in each year by Europeans, Indians, and Natives respectively, cannot be stated.

21405-1

No. 24.—Number of Post Offices, and Number of Letters, &c., Received in each of the Years ended 31st December, 1901, 1902, and 1903.

	YEARS.		Number of Post		CORRESPONDENCE RECEIVED.							
			OFFICES AND AGENCIES.	Letters.	Post Cards.	Parcels.	Book and Sample Packets.	Papers.	Total.			
1901			No. 296	No. 14,874,223	No. 321,841	No. 168,844	No. 2,514,291	No. 3,820,388	No. 21,699,587			
1902			317	18,581,472	374,764	213,512	4,783,844	4,040,556	27,994,148			
1903	•••		339	20,930,364	763,880	220,740	3,316,300	5,035,472	30,266,756			

No. 25.--Number and Amount of Money Orders Issued and Paid in each of the Years ended 31st December, 1901, 1902, and 1903.

		Money	Orders.	
YEARS.	Issi	JED.	PA	ID.
	Numbe .	Amount.	Number.	Amount.
1901	98,229	£ 395,597	48,864	£ 161,040
1902	119,157	492,494	59,310	207,506
1903	133,463	515,341	60,709	230,437

No. 26.—TELEGRAPH STATISTICS in each of the Years ended 31st December, 1901, 1902, and 1903.

****		Telegraph		TELEGRAPH.	Revenue	Expendi-	Messages.			
YEARS	•	OFFICES.	Line.	Wire.	(a).	TURE.	Forwarded.	Received.	Transmitted.	
1901 1902 1903		No. 159 186 200	Miles. 1,512 1,598 1,722	Miles. 3,794 4,342 4,678	£ 104,497 108,071 71,168	Cannot be stated.	No. 830,314 960,126 723,648	No. 860,580 972,696 784,420	No. 986,136 1,146,914 1,041,964	
1303	•••	200	1,122	1,070	12,200		120,010	101,120	1,011,001	

⁽a) Including £38,311 receipts from Government messages in 1901, £33,323 in 1902, and £12,926 in 1903.

No. 27.—MILEAGE of TELEPHONE LINE and WIRE in each of the Years 1901, 1902, and 1903.

	LENGTH OF TELEPHONE.							
DESCRIPTION OF LINE.		Line.		Wire.				
	1901.	1902.	1903.	1901.	1902.	1903.		
Tolephone: Public Wires Private ,	Miles. 30 23	Miles. 60 36	Miles. -86 38	Miles. 212 81	Miles. 402 113	Miles. 587 155		

No. 28.—Statistics of Government Railways in each of the Years ended 31st December, 1901, 1902, and 1903.

	1901.	1902.	1903.
Length of Line. Length of Line open for Traffic at the end of Year Miles	609	635	710
Trafic.			
Passengers carried (exclusive of season ticket holders) No.	2,422,409	2,805,392	2,834,807
Goods carried	1,500,336	1,744,713	2,052,082
Revenue.			
Passenger Traffic (including season tickets) £ Parcels Traffic Goods (including Live Stock) .	385,225 40,760 1,194,888 29,482	516,023 44,972 1,430,155 54,966	484,123 46,352 1,972,599 58,477
TOTAL REVENUE ,,	1,650,355	2,046,116	2,561,551
Expenditure.			And the second s
Maintenance Department	161,616 510,952 284,464 11,510 31,156	176,432 710,148 361,184 14,219 46,519	202,949 820,363 450,411 13,696 59,830
Special Expenditure: Relaying Main Line	159,328 —	 125,521	243,859
Total Expenditure "	1,159,026	1,484,023	1,791,108
Train Miles run	4,348,609	4,450,557	4,851,600
Receipts per Train Mile	7s. 7d.	9s. 2d.	10s, 7d.
Rolling Stock effective at the end of Year.			
Locomotives	174 310 2,599 195	228 468 3,205 Not stated	259 502 3,330 Not stated

Note:-There were also 8 miles of private railway lines in each of the years 1902 and 1903. No details as to traffic are available.

No. 29.—EXTENT of LAND GRANTED and SOLD, and PURCHASE PRICE, in each of the Years 1901, 1902, and 1903, with the TOTAL EXTENT of LAND GRANTED and SOLD and EXTENT remaining UNALIENATED at the end of each of those Years.

	1901.	1902.	1903.
Extent of Land: Granted	12 96,849 22,432 5,309 13,892	(b) 149 28,883 (b) 1,230 23,744	(e) 1,511 17,928 (e) 2,497 14,614
Total Area: (d)	8,565,309 1,828,955 1,605,736	8,594,340° 1,800,073 1,605,587	8,613,779 1,782,145 1,601,076

Note.—In addition to the above, there were land grants made in Zululand to those Boer settlers who held farms prior to the 22nd October, 1886. The approximate extent of these grants was about 200,996 acres.

(a) Rural lands purchased at conditional sales must be paid for in twenty annual instalments, and village lands only. There were no conditional sales of Rural lands in 1902.

(b) Village lands only. There were no conditional sales of Rural lands in 1902.

(c) Including lands (1,416 acres) with an annual instalment of £1,868, sold in the Weenen Irrigation Settlement on the principle of payment in ten annual instalments. There were no conditional sales of Rural lands in 1903.

(d) Exclusive of Zululand and of the New Territory (joined to Natal January 27th, 1903). The total area of the Colony, including Zululand and the New Territory, was 22,637,440 acres at the end of 1904.

N 2 21405 - 1. ...

No. 30.—EXTENT of LAND REAPED belonging to EUROPEANS, NATIVES, and INDIANS, under the PRINCIPAL KINDS OF CROPS, and PRODUCE therefrom, in each of the Years 1901, 1902, and 1903.

			1901.			1902.			1903.	
-		В	selonging t	0	E	Belonging to	0	В	elonging to	
		Europeans.	Natives.	Indians.	Europeans.	Natives.	Indians.	Europeans.	Natives.	Indians.
					Acreac	E REAPED). (a)			
	Wheat Mealies	Acres, 276 91,678 3,598 3,512 660 1,052 3,787 1,389 1,483 26,935 261 4,027 7 184 2,952 4,052 347 44,159 3,109 684 1,367	Acres. ————————————————————————————————————	Acres. ————————————————————————————————————	Acres. 421 89,839 4,461 4,422 864 1,377 4,731 1,407 1,457 28,542 240 3,452 14 257 4,931 4,922 383 35,589 3,314 733 1,831	Acres. ————————————————————————————————————	Acres. ————————————————————————————————————	Acres. 689 114,984 4,456 9,154 1,870 1,179 5,078 268 1,812 32,830 181 3,895 24 394 6,392 3,483 546 47,821 3,217 632 1,991	Acres. ————————————————————————————————————	Acres. 26,633 48 4814 339 55 178 4,344 - 241 696 20
						PRODUCE.				
	Wheat Muids (b) Mealies " Kafir Corn " Cats (c) " Barley " Beans " Potatoes, Common " Sweet " Turnips Tons Sugar Cane Cuets of Sugar Coffee Lbs. Tea " Pepper, Cayenno " Tobacco " Artificial Pasture { Tonsaf Hay Green Crops Tons Lucerne " Wattle Plantations { Tonse of Hay Green Crops Tonse of Hark Corchards Value, £ Bananas Tons Pumpkins Tons	1,170 465,757 17,299 1,066 893 3,262 91,013 55,178 16,695 715,251 16,933 1,710,150 1,520 153,990 } 10,903 21,220 428 } 14,132 31,282 4,657 4,274	860,506 684,277	184,782 577 — 10,708 2,097 3,727 18,000 6,000 3,746,702 — — — — 30 5,930 271	1,293 482,552 24,081 2,913 2,590 3,801 129,201 45,869 12,712 389,200 43,778 1,766,230 5,111 176,390 10,073 18,196 642 11,667 34,903 5,184 3,598	708,747 610,621 ————————————————————————————————————	147,443 630 6,865 2,984 4,920 32,701 30,000 3,106,830 5,863 197	1,347 270,455 9,873 1,929 1,284 2,583 101,292 9,608 7,511 675,349 1,761,091 12,515 171,551 5,598 24,796 4,796 4,724	273,448 153,860 13,553 5,307 116,570 1,840 141,472 13,652	101,577 52 7,173 4,802 1,202 1,202 3,640 4,104,960 3,252 953 62

Note.—It is stated in the original returns that, in the cases of crops belonging to Europeans, the particulars are not always complete as regards production for the acreage given. The crops of 1902-3 were seriously affected by the drought, and it is stated that the aphis in some districts totally destroyed the Kafir corn crop.

(a) The acreage of the various crops sown cannot be stated.

(b) One muid = 2.972 imperial bushels.

(c) The production of the oat-hay was 3,301 tons in 1901, 4,484 tons in 1902, and 7601 tons (including millet hay) in 1903.





No. 31,—TOTAL NUMBER of each KIND of LIVE STOCK in the possession of EUROPEANS, and ESTIMATED NUMBER in the possession of NATIVES and INDIANS, on 31st December of each of the Years 1901, 1902, and on 31st August, 1903.

BE	LONGING	то-	-		Horses,	Mules and Donkeys.	Horned Cattle.	Sheep.	Goats.	Pigs.	Ostriohes.
					-			1901.			
Europeans	•••	•••			30,474	3,748	212,817	510,078	71,832	16,564	1,071
Natives	•••	•••	•••		24,835		238,577	99,210	348,372	40,996	-
Indians	•••	•••	•••		899	-	3,549	264	12,732	1,487	_
	TOTAL	•••	•••	•••	56,208	3,748	454,943	609,552	432,936	59,047	1,071
								1902.			
Europeans	•••		•••		35,220	3,224	239,493	482,771	89,066	17,393	1,328
Natives	•••	•••	•••	•••	30,358	-	275,226	73,155	512,413	37,538	
Indians	•••	•••	•••	•••	1,026	-	1,883	75	5,186	708	_
	TOTAL	•••	•••	•••	66,604	3,224	516,602	556,001	606,665	55,639	1,328
								1903.			
Europeans	•••	•••			29,320	3,250	257,632	509,978	115,096	11,650	862
Natives	•••	•••	•••	•••	24,743	_	365,616	109,296	610,512	36,992	-
Indians	•••	•••	•••	•••	561	-	3,479	28	13,250	1,157	-
	TOTAL		•••	•••	(a) 54,634	3,250	626,727	619,302	738,858	49,799	862

Note.—The number of Live Stock in Natal for winter grazing is excluded from the above figures.

(a) Sic in original.

No. 32.—Number of various Kinds of Manufactories, Works, &c., and Number of Workpeople employed therein, together with the Approximate Value of Land, Buildings, Machinery, &c., and of the Articles produced in each of the Years 1901, 1902, and 1903.

		Number	Number o	F Workp	ЕОРЬЕ ЕМ	PLOYED.	Approx	пмате Vа	LUE OF
DESCRIPTION OF MANUFACTORY, &c.	YEARS.	OF ESTABLISH- MENTS.	Europeans.	Natives.	Indians.	TOTAL.	Land and Buildings.	Machinery and Plant.	Articles produced.
Connected with Food or Drink, or the Preparation thereof:							£	£	£
Aërated Waters Manufac- tories	1901 1902 1903	35 36 38	47 51 54	238 189 201	67 66 67	352 306 322	47,150 55,795 65,000	34,015 30,466 32,500	61,640 59,597 61,000
Breweries	1901 1902 1903	1 1 2	124 100 180	155 150 270	9 20 50	288 270 500	32,250 40,000 100,000	} Not	stated.
Confectionery, Jam, Biscuits, &c., Manufactories	1901 1902 1903	18 32 22	58 154 105	240 395 262	14 142 101	312 691 468	41,125 88,160 59,800	87,870 29,930 21,750	64,500 156,360 107,250
Distilleries (a) {	1901 1902 1903	10 13 9	9 17 13	16 23 16	43 51 34	68 91 63	5,400 12,360 11,500	6,010 7,900 6,500	22,690 29,800 21,200

(a) For additional particulars, see the next Table, p. 391.

21405-1

No. 32.—Number of various Kinds of Manufactories, Works, &c., and Number of Workpeople Employed therein, together with the Approximate Value of Land, Buildings, Machinery, &c., and of the Articles produced in each of the Years 1901, 1902, and 1903—continued.

		Number	Number o	F Worke	EOPLE EM	PLOYED.	Approx	(IMATE VA	LUE OF
Description of Manufactory, &c.	YEARS.	OF ESTABLISH- MENTS.	Europeans.	Natives.	Indians.	Total.	Land and Buildings.	Machinery and Plant.	Articles produced.
Connected with Food or Drink. or the Preparation thereof —cont.						ı	£	£	£
Flour and Grist Mills (u) {	1901	46	74	229	89 .	392	81,797	38,683	226,265
	1902	37	89	273	101	463	124,060	39,730	506,370
	1903	45	93	290	112	495	125,000	45,000	520,000
Ice and Refrigerating { Works {	1901	15	51	172	27	250	67,100	57,200	65,100
	1902	17	182	367	49	698	108,280	96,450	891,800
	1903	19	189	411	42	642	120,300	101,900	900,000
Sugar Mills (a) $\left\{\right\}$	1901	36	161	552	8,747	9,460	798,890	340,720	371,417
	1902	34	244	759	6,792	7,795	715,925	407,000	622,400
	1903	30	230	749	6,700	7,679	631,800	360,000	608,000
Tea and Coffee Mills {	1901	14	39	83	1,642	1,764	119,750	26,500	43,750
	1902	8	24	67	780	871	95,980	17,400	33,000
	1903	7	21	59	760	840	85,750	15,300	29,500
Clothing: Tailoring (including Dress- making and Millinery) { Establishments {	1901	27	196	13	5	214	25,010	1,618	43,250
	1902	31	340	46	38	424	76,400	2,320	82,030
	1903	29	330	41	25	396	77,000	2,200	85,000
Connected with Building: Brick and Tile Works (a)	1901	69	113	1,075	1,305	2,493	65,760	38,575	310,310
	1902	94	164	1,453	2,006	3,623	174,900	81,180	493,877
	1903	79	136	1,227	2,106	3,469	165,000	75,500	415,009
Quarries	1901	20 -	27	120	245	392	9,650	2,750	20,200
	1902	19	56	683	186	925	24,270	9,200	94,460
	1903	15	47	625	150	822	22,500	8,500	82,600
Sawmills	1901	31	328	539	61	928	80,795	27,550	140,960
	1902	25	604	887	139	1,630	216,255	29,865	530,420
	1903	26	603	902	141	1,646	225,000	30,000	580,460
Stonecutting, Polishing, and Monumental Works	1901 1902 1903	11 10 7	48 179 120	44 383 290	40 32	92 602 442	10,930 30,650 28,000	3,460 5,150 4,200	13,600 93,560 75,000
Metal Works, Machinery, &c.:	1901	27	670	484	56	1,210	100,740	52,300	286,250
Ironworks, Foundries, and S	1902	31	624	518	51	1,193	106,710	61,630	256,776
Plumbing, &c. Works	1903	25	503	412	42	957	81,620	49,700	207,500
Railway Workshops (including Electrical Branches)	1901 1902 1903	17 22 22	1,765 2,465 2,410	679 1,197 1,080	595 455 458	3,039 4,117 3,948	=	41,437 76,887 76,887	=
Miscellaneous: Harbour Works{	1901 1902 1903	1 2 2	255 255 25 5	717 620 620	29 22 22	1,001 897 897	(b)11,000 (b)11,000	211,500 211,500 211,500	=.
Printing, Bookbinding, and Lithographing Establishments	1901	22	442	88	50	580	49,800	74,970	123,736
	1902	31	530	106	119	755	98,670	98,920	175,940
	1903	33	556	125	128	809	108,840	102,850	184,800
Carriage and Waggon $\left\{egin{array}{ll} ext{Manufactories} & (a) & \dots \end{array} ight\}$	1901	42	194	160	13	367	59,850	9,350	59,311
	1902	44	283	269	30	582	88,085	21,772	242,684
	1903	50	313	291	35	639	95,000	25,000	260,000
Electric Light Works $\ldots iggl\{$	1901	11	178	78	86	342	22,210	150,300	55,355
	1902	16	269	277	87	633	93,180	230,920	90,190
	1903	15	250	265	81	596	95,000	220,500	85,000
Tobacco Manufactories (a)	1901	19	40	70	254	364	28,800	1,941	47,910
	1902	19	41	55	191	287	23,076	6,194	49,717
	1903	16	84	45	160	239	20,000	5,000	40,000

Notes.—In the original returns it is stated that the above particulars must be regarded as only approximate.

The returns are for establishments in which an Engine was used, or where four or more persons were employed at any time during the year.

With regard to the Value of Lands and Buildings, it is stated that in very many cases the Buildings were only rented or leased by the proprietor of the Establishment, and in such cases no return was made under this heading.

(a) For additional particulars, see the next Table.

(b) Value of Buildings only.

No. 33.—Approximate Production, &c., of various Manufactories, Works, &c., in operation in each of the Years 1901, 1902, and 1903.

				i	1901.	1902.	1903.
Distilleries : Spirits manufactured			•••	Gallons	108,111	101,000	130,000
Flour and Grist Mills: Pairs of Stones				No.	50	67	85
Grain operated on Flour and Meal produced			(e	u) Muids	102,400 178,850	431,175 375,270	500,000 440,000
Sugar Mills: Cane crushed Molasses produced Sugar ,,				Cwts.	3,782,095 134,315 372,060	4,894,300 326,100 659,650	8,831,101 740,013 632,558
Brickyards: Machines for preparing B	ricks an	l Clay		No.	90 40,328,000	174 57,051,000	155 55,000,000
Waggon and Cart Works:	•••		•••	"	10,020,000	01,002,000	00,000,000
Waggons made Carts ,, Other Vehicles made	:			No.	212 228	888 740 923	750 700 970
Tobacco Manufactories:	•••	••••	•••	"	1,170	525	570
Tobacco Manufactured Snuff ,,				Lbs.	741,400 680	739,800 920	720,000 700
Cigars ,, Cigarettes ,,			•••	No.	10,157,540	3,913,625 3,200,000	2,500,000 3,100,000

Note.—See also the previous Table.
(a) One muid = 2.972 imperial bushels.

No. 34.—COAL MINING STATISTICS for each of the Years 1901, 1902, and 1903.

			Averag			ersons Emp F Output.	roked d	URING			
YEARS.	NUMBER OF COLLIERIES.		Bolow G	round.		Abov	re and be	low Grou	nd.	Output.	Value at Pit's Mouth.
		Europeans.	Natives.	Indians.	Тотль,	Europeans.	Natives.	Indians.	TOTAL.		
					 I					Tons.	£
1901	17	73	1,694	757	2,524	193	2,312	1,245	3,750	569,200	549,439
1902	20	99	1,583	1,092	2,774	239	2,128	1,772	4,139	592,821	512,574
1903	25	107	2,183	896	3,186	275	3,077	1,711	5,063	713,548	418,975

No. 35.—QUANTITY and VALUE of GOLD PRODUCED in each of the Years 1901, 1902, and 1903.

		1901.	1902,	1903.
Y-1	Fine Ozs.	143 607	78 331	l nil.

Note.—In March, 1902, the mine from which the gold was roduced was sold to a London Company, which did not however, start working during that and the following year.

No. 36.—Average Prices of various Articles of Use or Consumption in each of the Years 1901, 1902, and 1903.

Salt per 100 lbs. 6 3 8 6 8 6 Potntoes 15 0 13 0 13 0 Fruit, dried per lb. 1 2 1 3 1 3			4					4	AVERAG	e Price	18.
Wheaten Flour per 160 lbs. 14 0 15 0 15 0 21 0 21 0 21 0 21 0 22 1 0 22 1 0 22 1 0 22 1 0 22 1 0 22 1 0 22 1 0 22 1 0 22 1 0 22 1 0 23 1 0 10 0 11 0 15 0 0 5 0 5 0 <th></th> <th></th> <th>AR</th> <th>TICLES</th> <th>•</th> <th></th> <th>19</th> <th>01.</th> <th>19</th> <th>02.</th> <th>1903.</th>			AR	TICLES	•		19	01.	19	02.	1903.
Brandy 9 9 9 0 9 0 Beer per quart bottle 1 0 1 0 1 0 Tobacco per lb. 2 6 2 6 2 6 Candles 0 9 0 9 0 9	mailes meales me	d				per lb. per 100 lbs. "per bottle per bottle per dozen per dozen per dozen per lo. "" per 100 lbs. "" per 100 lbs. "" per 100 lbs. "per lb. per bottle per quart bottle	14 0 8 10 0 0 0 0 2 1 1 1 2 1 0 0 0 0 0 0 0 0	0 26 0 5 4 6 0 5 4 6 0 8 8 4 8 9 9 10 8 4 6 6 6 6 6 6 6 6 6 6 6 6 6 6 6 6 6 6	0 10 11 1 1 2 1 1 1 2 1 1 1 1 1 1 1 1 1	0 21 0 0 5 5 6 0 6 4 6 2 11 11 10 3 4 3 3 6 0 0 0 0 0 0 0 0 0 0 0 0 0 0 0 0 0	15 0 2 13 0 15 0 0 6 6 2 0 6 6 1 4 4 2 6 2 0 11 0 11 0 10 0 3 3 8 6 13 0 0 1 2 6 6 9 0 0 1 2 6 6

No. 37.—AVERAGE MARKET VALUE of LIVE STOCK in each of the Years 1901, 1902, and 1903.

		· ~								A	VERAGE	MAR	KET	VAI	LUE.
		Live S	тоск	•				1	901.		1	902.			1903.
Cattle: Bulls, Impo	orted	•••				per Héad	1	£	s.	d.	£	s.	ď.		£ s. d. 58 10 0
" Colo	nial	•••	•••	•••	•••	17	}			Not	stated			ĺ	18 4 2
Oxen				•••	•••	,,		18	0	0	19	11	9		16 15 0
Cattle for s	laugh	ter	•••	•••	•••	11		21	0	0	19	6	7		16 13 6
Cows		•••	•••	•••	•••	11		21	0	0	22	14	1		17 18 11
Calves		•••	•••		•••	,,				Not	stated				6 14 2
Horses : Stallions		•••	•••			11	h				1			ſ	37i. 3s. 4d. to 811. 6s. 8d.
Brood Mare	8	•••	•••	•••	•••	**	}			Not	stated			{	19l. 5s. 4d. ,, 32l. 6s. 8d.
Foals (und	er 1 y	ear)		•••		,,								l	6 3 6
Saddle Hor	ses	•			•••	,,		21	0	0	22	10	0		18l. 8s. 2d. to 23l. 4s. 8d.
Draught ,	,	•••		•••	•••	,,		24	0	0	22	15	9		20l. 6s. 11d. " 24l. 4s. 8d.
Mules		•••	•••	•••		11		21	0	0	22	19	5		17 19 2
Sheep: For Slaugh	iter				•••	"		1	3	6	1	7	4		1 8 8
Other		•••		•••		,,		0	19	0	1	3	2		11.5s.10d. to 21.15s.10d.
Goats: Angora		•••			•••	,,		1	0	6	1	3	8		3l. 16s. 8d. ,, 5l. 10s. 6d.
Other		•••		•••	•••	,,		0	19	6	1	6	6		19s. 3d. to 1l. 2s. 2d.
Swine		•••	•••	•••	•••	n	}	2	9	0	1	7	1		1l. 14s. 2d. to 2l. 14s. 6d.

No. 38.—Average Prices of various Articles of Clothing in each of the Years 1901, 1902, and 1903.

									AVERAG	E PRICES.	
			ART	ICLES.				19	901.	1902 an	d 1903.
Boots					•••	•••	per pair	18	d. 0	s. 16	d. 6
Suits, Men's	3.						j			ļ	
Ready-ma		•••	•••	•••			cach	47	0	45	0
Made to 1	neasure	•	•••	•••	•••	•••	,,	105	0	100	0
Hats:							1				
Felt	•••	•••	•••		•••		1	7	6	1 8	6
Straw	•••	•••		•••	•••	•••	"	7 5	Ö	8 5	6 0
Shirts:							1			1	
Soft							1	5	0	6	6
Starched	•••	•••	•••	•••	•••	•••	"	6	Ğ	6 7	6 0
Socks							per pair	1	4	1 1	6
Trousers			•••	•••	•••		, ,	1:3	6	14	0
Calico	•••	•••	•••	•••	•••	•••	per yard	13	$\frac{6}{7}$	0	6
Flannel	•••	•••	•••	•••	•••	•••	, ,		73	1	9
Print	•••	•••	•••	•••	•••	•••		Ô	8	0	8
Handkerchi		•••	•••	•••	••	•••	each	1 0 0 42	7½ S 9	0	8 6
Ladies' Cost		•••	•••	•••	•••	•••	,,	42	0	40	Ō

No. 39.—Average Rates of Wages for Various Descriptions of Labour, Average Cost of Board and Lodging, and Average Rent of Cottage in each of the Years 1901, 1902, and 1903.

[From Part VII. of the Statistical Year Book of Natal.]

							Avi	RAGE R	ATI	s of W.	AGES.		
	_				1	901			190:		• !	1903	3.
Comestic Servants (with Board Males:	and Lo	dging):		£	ж.	d.	£	<i>s</i> .	d.	£	s.	đ.
European				per month	4	10	0	1 5	0	0	5	0	0
Coloured				• 1	i	.ž	Ř	l ï		ő	ï	ő	ŏ
Females:	•••	••	•••	"	•	~	••	1	.,	••		.,	•
European					2	10	0	1 2	10	0	2	10	0
Coloured				"		12	õ		17	6		17	6
Trades (without food) Europe			•	"]	•					-	1		_
Bookbinders	•••			per day	ð	11	0	} 0	11	6	0	11	6
Brickmakers						12	ŏ		13			13	ŭ
Carpenters and Joiners				"		14	Ğ		15			15	ŏ
Masons and Bricklayers				",		14	Ğ	Ì	16	Ö		16	ŏ
Miners				",	ŏ	14	ŏ	1 0	15	Ō		15	Ŏ
Painters			•••	1		12	ő	lö	12	ŏ	Ĭö	12	ŏ
Printers				"	ő	12	6	1 0	12	Ö	Ò	12	Õ
Saddlers				"	ŏ	18	Ŏ	1 6	14	Ò	ì	14	Õ
Sawyers				"		13	ŏ		13			13	ŏ
Stonecutters				1		14	ŏ	l ă	15	ő	i ŏ	15	ŭ
Tailors and Shoemakers			•••	"		13	ŏ		12			12	6
Tanners			•••	"		12	ŏ		12			12	ö
Tinsmiths	•••			",		12	ŏ	ì	12	Ŏ	Ò	12	Ö
Waggonmakers and Blacks				",	Ō	13	6	ì	15	Ò	ì	15	Ô
Europeans in Coal Mines :		•••	•••	"	•		•	1		•	1		-
Blacksmiths	•••	•••		per month	17	10	0	h			1		
Carpenters	•••			,,,,,,,,,,,,,,,,,,,,,,,,,,,,,,,,,,,,,,,		10	ŏ	11					
Firemen	•••		•••	",		10	Ŏ	1}		Not a	stated.		
Gangers					16	ō	Ŏ	11					
Underground Managers			•••	"	25	ŏ	Ŏ	11					
Waggon Drivers :	•••		•••	"	-	•	•	1			1		
European					Not	sta	ted.	10	0	0	10	0	0
Coloured	•••		•••	"		5		2	10	Ó		10	
Labourers :			•••	"	•		-	1		•	1 -		•
European (with food)				per day				' No	t s	tated.			
" (without ")	•••	•••	•••		0	7	6	1 0		6	1 0	7	6
Calanna Zmith	•••			"	ŏ	i	6	l ŏ		3	l ŏ	i	3
(without ;;)	•••		•••	"	ŏ	2	8	Ĭŏ		6	l ŏ	2	ŭ
11 (11111040 11)	•••	•••	•••	"	•	-	•	1	-	•	ľ	-	٠
AVERAGE COST OF BOARD AND	n Long	ino	•••	per month	5	10	0	6	0	0	6	0	0
AVERAGE RENT OF COTTAGE	•••	•••	•••	,,	4	ŏ	0	5	0	0	5	0	0

21405--1 % 5

No. 40.—Abstract of Meteorological Observations taken at Durban (250 feet above sea level) in each of the Years 1901, 1902, and 1903.

•		TEMPERA?	TURE OF TH	E AIR IN T	HE SHADE.				
MONTHS.	19	01.	19	02.	19	03.	1	Rainfali	•
	Absolute Maximum.	Absolute Minimum.	Absolute Maximum.	Absolute Minimum.	Absolute Maximum.	Absolute Minimum,	1901.	1902.	1903.
	Deg. Fah.	Deg. Fah.	Deg. Fah.	Deg. Fah.	Deg. Fah.	Deg. Fah.	Inches.	Inches.	Inches.
January	96·1	62·3	92·1	56.4	95.0	61•4	5.93	6.35	2.14
February	95.2	65.7	95:2	60.5	92.9	63.6	3.26	2.09	2.40
March	87:3	59.6	93.8	59-2	90.7	55.6	9.01	10:23	4.13
April	85.7	57.6	86.2	56.9	86.2	55*8	6.96	2.52	5:97
May	90.0	48-1	83:5	52.0	86.7	51.3	2.13	1.21	0.91
June	86.2	43.2	78:3	47.4	80-1	46-1	2.80	0.73	0.70
July	82.6	46.8	88.0	49.5	80.3	47-1	0.02	0.27	1.16
August	97.9	49.7	79.0	18-4	81.2	49-2	3:17	3.90	1.85
September	91.2	52.0	105.6	51.5	96-1	48-9	7.07	2:54	0.62
October	88.0	53.5	91.2	51:3	93-4	51.0	3.20	2.23	1.16
November	98.8	55.6	92·3	57:1	87.6	52.4	8.17	5.15	8.99
December	94·1	59-6	91.4	58-2	92.3	59:8	3.89	3:96	5.33
FOR THE YEAR	98.8	43-2	105-6	47.4	96-1	46-1	55.51	41-18	35-66

CAPE OF GOOD HOPE.

No. 1.—Area, and Population of each Sex, according to the Census taken in each of the Years 1891 and 1904.

				Popul	ATION.			
AREA. (According to the lutest Returns.)	Years.	Europi Wii	EAN OR ITE.	Отнев	RACES.	Тот	ral.	Тотаь.
Heturna.j		Males.	Females.	Males.	Females.	Males.	Females.	
Sq. Miles.								
276,995	1891 (Census)	195,956	181,031	571,371	578,866	767,327	759,897	1,527,221
}	1904 .,	318,544	261,197	900,396	929,667	1,218,940	1,190,864	2,409,804

Note.—The figures for 1891 are exclusive of the population of Pondoland (annexed in September, 1894) and British Bechuanaland (annexed in November, 1895). At the census of 1904 the populations of these two districts were 202,757 and 51,472 respectively.

No census of the population was taken in 1901, owing to the War.

No. 2.—Number of Births, Deaths, and Marriages of Europeans and of Natives, Registered in the Colony in each of the Years 1900, 1901, and 1902.

			BIRTHS.	,				DEATHS	3.		ē
	Euro	PEANS.	Coro	URED.	Total.	Ецко	PEANS.	Coro	URED.	Тотаі.	Marriages Races).
	Males.	Females.	Males.	Females.	IUIXII.	Males.	Females.	Males.	Females.		MARI Ra
						1900.					
The Colony proper Bechwanaland Native Territories	7,590 80 } 208	7,191 66 239	13,310 547 5,284	12,770 132 5,383	40,861 1,125 11,114	4,397 93 91	3,628 59 82	14,927 680 4,804	13,426 537 4,665	36,378 1,369 9,645]
and Walfish Bay "At Sea" "War" and "Refugee" Events	} - 5	1 —		1	7	158 1,660	12 10	41 142	1	212 1,823	8,741
Total	7,883	7,497	19,141	18,586	53,107	6,402	3,791	20,591	18,610	49,127	8,741
						1901.					
The Colony proper Bechuanaland Native Territories	7,576 100		13,453 600	13,006 672	41,188 1,452	3,788 86	3,009 60	12,986 564	11,380 566	31,163 1,276	
and Walfish Bay "At Sea" "War" and "Re- fugee" Events	226 2 137		5,269 — 49	5,094 — 37	10,806 4 369	83 94 2,170	53 6 1,340	4,368 12 351	3,988 — 116	8,492 112 4,007	9,547
TOTAL	8,041	7,598	19,371	18,809	53,819	6,221	4,468	18,281	16,080	45,050	9,547
İ				`	·	1902.		' <u> </u>	<u></u>	·	
The Colony proper Bechuanaland Native Territories and Walfish Bay "At Sea" "War" and "Re-	7,761 123 } 217	7,317 95 220 2	13,805 553 5,019	13,303 538 4,911	42,186 1,309 10,367	4,117 63 80 140	3,256 57 59	12,652 568 4,194	11,320 605 4,071	31,345 1,293 8,404	12,163
fugee " Events	} 127	106	7	3	243	740	245	250	27	1,262	10 1011
Autes The form	8,230	7,740	19,384	18,756	54,110	5,140	3,623	17,679	16,023	42,465	12,163

Notes.—The figures for the years 1900 and 1901 have been revised.

The particulars of births and deaths for 1903 are not yet available, but the number of marriages solemnized in that year was 12,192.

21405-1

No. 3 .- Number of Schools, Scholars on the Rolls, Average Daily Attendance, and AMOUNT of STATE EXPENDITURE on EDUCATION in each of the Years ended 30th June, 1901, 1902, and 1903.

YEARS ENDED 30TH JUNE.	Number of Schools. (a)	Number of Scholars on the Rolls.	Average Number in Daily Attendânce,	STATE EXPENDITURE. (b)
1901	2,549	145,581	111,539	£ 278,019
1902	2,438	149,111	118,100	287,855
1903	2,569	150,322	120,352	314,957

⁽a) Excluding Colleges, of which there were 7 in 1900-1 with 530 Students, 7 in 1901-2 with 631 students, and 7 in 1902-3 with 648 Students.

(b) Including Government expenditure on "Higher Education," which amounted to £16,390 in 1900-1, £20,539 in 1901-2, and £19,229 in 1902-3.

No. 4 .-- Number of Cases tried in Resident Magistrates' Courts, together with the Number of PERSONS ACCUSED, CONVICTED, &c., during the Year 1903.

	1	Number of Persons Accused.					Number of Persons					
NATURE OF OFFENCE.	OF Cases		OF	į.	hites.	Col	lack or oured rons.	TOTAL.	Con-	Acquitted, Dis-	Whose Cares were sent on to	Whose Cases were with drawn
	TRIED.	Males.	Females	Mules.	Females.		victed.	or Dis- charged.		otherwise disposed of.		
Offences against the Person	7,914	1,910	43	7,227	639	9,819	6,746	1,978	551	. 544		
Offences against the Person and Property.	603	226	3	601	30	860	461	94	249	56		
Offences against Property	8,060	1,579	47	8,358	805	10,819	7,554	2,299	380	586		
Offences against Good Order	41,542	12,714	637	32,722	5,169	51,242	43,833	3,354	97	3,958		
Offences relating to carrying out Laws.	1,389	663	7	825	76	1,571	1,274	194	30	73		
Forgery, and Offences against the Currency and against the Revenue.	1,888	943	25	1,064	97	2,129	1,721	152	42	214		
Offences against Public Welfare.	13,754	3,198	112	12,923	1,382	17,615	14,236	2,211	52	1,116		
[1903]	75,155	21,233	874	63,750	8,198	94,055	75,825	10,282	1,401	6,547		
TOTAL 1902	63,454	24,312	1,000	51,554	7,838	84,204	67,214	9,177	1,842	6,471		
1901	55,170	16,465	1,097	46,746	7,505	71,813	56,616	8,074	1,238	5,885		

Notes.—The accused is on the preferment of every fresh charge counted a new, and in the event of being accused simultaneously of the commission of two or more distinct species of crime is separately counted for each.

No. 5.—Number of Cases tried before Special Justices of the Peace, together with the Number of Persons Accused, Convicted, &c., during the Year 1903.

			MBER OF	PERSO	NS Accus	SED.	NUMBER OF PERSONS				
NATURE OF OFFENCE.	OF Whites.		Col	Black or Coloured Persons. TOTAL.		Con-		on to Resident	Whose Cases were with- drawn or		
	TRIED.	TRIED. Males. F		Males.	Females.		victed.	or Dis- charged.	Magis- trates' Courts.	otherwise disposed of.	
Offences against the Person	106	23	4	86	12	125	84	23	5	13	
Offences against the Person and Property.	3	_		6	_	6	_	-	3	3	
Offences against Property	75	2	-	70	14	86	58	11	15	2	
Offences against Good Order	400	61	3	388	66	518	458	57	-	3	
Offences relating to carrying out Laws.	2	_	1	1	-	2	1	1		-	
Offences against the Revenue.	1	1	-	-	_	1	i	-	-	-	
Offences against Public Welfare.	201	22	_	182	14	218	178	39	-	1	
TOTAL \begin{cases} 1903 \\ 1902 \\ 1901 \end{cases}	788 617 563	109 71 58	8 4 2	733 597 615	106 81 70	956 753 776	750 610 526	131 106 210	23 9 21	22 28 18	

Note.—The accused is on the preferment of every fresh charge counted anew, and in the event of being accused simultaneously of the commission of two or more distinct species of crime is separately counted for each.

No. 6.—Number of Persons Acoused before the Superior Courts, and Number Convicted, Acquitted, and otherwise Disposed of during the Year 1903.

	Number of Pensons.					
NATURE OF OFFENCE.	Accused.	Convicted.	Acquitted,	Dismissed or Discharged, not Tried, Postponed, &c.		
Offences against the Person	539	357	156	26		
Offences against the Person and Property	217	142	51	21		
Offences against Property	399	250	119	30		
Offences against Good Order	27	25	2	_		
Offences relating to carrying out Laws	25	12	9	4		
Forgery, and Offences against the Currency and Revenue	16	13	2	1		
Offences against Public Welfare	11	9	2	-		
TOTAL {1903 1902 1901	1,234 811 843	808 589 595	341 172 209	85 50 39		

No. 7.—Number of Insolvencies (distinguishing Compulsory Sequestrations from Voluntary Surrenders), and Amount of Assets and Liabilities in each of the Years 1901, 1902, and 1903.

	Сомр	JLSORY SEQUESTR.	ATIONS.	Voluntary Surbenders.			
Years.	Number.	Assets (estimated). (a)	Liabilities (estimated). (a)	Number.	Assets (declared),	Liabilities (declared).	
1901	 C4	£ 34,206	£ 84,906	141	£ 101,816	£ 160,524	
1902	 42	41,094	79,650	117	86,425	142,533	
1903	 107	281,953	428,251	224	239,018	344,935	

⁽a) The returns are stated to be incomplete in some instances.

No. 8.—Total Gross Amount of the Public Revenue and Expenditure for each of the Years ended 30th June 1901, 1902, and 1903.

	1901.	1902.	1903.
		Years ended 30th June	•
REVENUE (a) EXPENDITURE (a)	£ 7,957,499 7,990,161	£ 9,050,371 8,617,626	£ 11,701,150 11,197,970

Note.—The figures in this table are exclusive of loans raised and repaid, and of expenditure from loans.

(a) Exclusive of the share of Customs duties collected in the Cape of Good Hope, but paid over to other Governments under the South African Customs Union Convention and under the Rhodesian Customs Agreement (until its termination on April 15th, 1901). These duties amounted to £170,511 in 1900-1, £191,826 in 1901-2, and £321,105 in 1902-3.

No. 9.—Gross Amount of the various Branches of Public Revenue and Expenditure during the Year ended 30th June, 1903.

BRANCHES OF REVENUE.	GROSS AMOUNT.	BRANCHES OF EXPENDITURE.	GROSS AMOUNT
Customs:	£		3
	3.500.612	Legislature	34,128
•••	2,867	Civil Establishments (including)	· · · · · · · · · · · · · · · · · · ·
Warehouse Rent Land Revenue:	2,007		274,361
0 1: 0	118,117		132.881
	16.838		279,166
Permits to fell Timber			1,091,818
Miscellaneous	1 7,610		310,271
Mines:	1	Hospitals and Poor Relief	303,420
Diamond Registration Fees	26,911	Education (excluding Native Education)	
Other Receipts (Licenses, Royalties, &c.)	5,301	Public Worship	5,393
Rents (exclusive of Land)	16,011	Crown Lands, Agriculture, Forests, !	326,428
Hut tax, including Special Fees [97,921	Irrigation, and Harbours	•
(Native Locations) \	1 '	Harbour Department	5,544
Transfer Dues	302,136	Railways, Working Expenses	4,365,242
Succession Dues	37,166	Telegraphs:	
Stamps and Stamped Licenses	533,932	Submarine	3,000
Fees of Office (except Native Location)	1	Other	283,649
Fees)	1,566	Post Office	244,434
Bank Notes Duty	15,388	Conveyance of Mails	262,211
Postal Bevenue	504,580	Buildings, Roads, and Bridges	337,355
	297,662	Native Affairs (including Education	•
	83,712	of Natives)	367,453
Fines and Forfeitures Sale of Government Property (other	1 '	Defence	627,561
	82,492	1 11 11 11 11 11 11 11 11 11 11 11 11 1	64,947
	1	Refunds of Revenue Public Debt:	
Reimbursements:	1		
Interest, &c., on Guaranteed Local	138,399	Interest, Sinking Funds, Commis-	1,627,773
Loans f	1 '	sion, &c	
Surveys	6,463	Miscellaneous	217,935
Other	38,476	l	
Interest and Premiums	(b) 182,672	i	
Interest on Mortgage Bonds	49,367		
Railways (actual receipts)	5,617,867	i	
Hospital Tax	8,296		
Miscellaneous	8,758	1	
Тотац (а)	11,701,150	Тотац (а)	11,197,970
		EXPENDITURE UNDER LOAN ACTS:	
		Buildings	21,315
	1	Bridges	551
		Telegraphs	93,901
		Railways : Government	1,315,441
	1	Loans for Local Works and Irrigation	171,219
	1		82,462
	1	Irrigation Works	500,000
		Colonial Defence	
		War Losses-Compensation	815,442
		Port St. John's Harbour	1,057
	ı	Cape Hermes Lighthouse	324
	I	Monta (including stores store)	
		Total (including stores, store)	2,951,712
Loans raised	2,428,427	Loans repaid	Cannot be state
*** *** *** *** ***	-,,	Treasury Bills repaid	1,661,409
	1 1000 020	Payments to Harbour Boards:	.,,
Tracenty Hills issuad			370,339
Treasury Bills issued	1,082,936	I Table Ray	
Treasury Bills issued	1,082,550	Table Bay	
Treasury Bills issued	1,022,550	East London	240,000
Treasury Bills issued	1,062,930		

⁽a) Exclusive of the share of Customs duties collected in the Cape of Good Hope, but paid over to other Governments under the South African Customs Union Convention, amounting to £321,165 in 1902-3.

(b) Including £63,000 interest on expenditure on railways in the Orange River Colony.

No. 10.—TOTAL AMOUNT of PUBLIC FUNDED DEBT outstanding on 31st December in each of the Years 1901, 1902, and 1903, with the RATES of INTEREST payable thereon.

	Ì	AMOUNT OF PUBLIC DEBT OUTSTANDING.							
RATES OF Interest.	YEARS.	For service of General Government.	For Local Bodies, under guarantee of the Colonial Revonue.	TOTAL DEBT OUT, STANDING AT THE END OF THE YEAR					
Nil (a)	{ 1901 1902 1903	£ 6,100 8,500 4,000	£ _ _	£ 6,100 8,500 4,000					
3 per cent	$\dots \left\{ \begin{array}{c} 1901 \\ 1902 \\ 1903 \end{array} \right.$	4,136,500 7,198,100 6,957,390	1,159,400 1,159,400 1,159,100	5,295,900 8,357,500 8,116,790					
31 ,	$\dots \left\{ \begin{array}{c} 1901 \\ 1902 \\ 1903 \end{array} \right.$	6,012,061 7,415,561 7,354,561	657,517 1,832,317 1,832,317	6,669,578 9,277,878 9,186,878					
ı "	$\dots \left\{ \begin{array}{c} 1901 \\ 1902 \\ 1903 \end{array} \right.$	15,510,178 15,527,278 15,515,778	1,253,735 1,253,735 1,253,735	16,793,913 16,781,013 16,769,513					
4 ,	$\dots \left\{ \begin{array}{c} 1901 \\ 1902 \\ 1903 \end{array} \right.$	1,816,038 1,741,038 1,670,588	149,400 115,600 138,700	1,965,438 1,886,638 1,809,288					
5 ,	{ 1901 1902 1903	411,780 408,674 339,054	250,726 250,726 213,726	662,506 659,400 582,780					
TOTAL DEBT	$\dots \left\{ \begin{array}{c} 1901 \\ 1902 \\ 1903 \end{array} \right.$	27,922,637 32,329,151 31,841,371	3,470,778 4,611,778 4,627,878	31,393,135 36,970 929 36,469,249					

Note.—In addition to the debt stated above, there were on the 31st December, 1903, outstanding Treasury Bills to the amount of £2,361,774.

(a) Debentures drawn for payment but not presented.

No. 11 .- TOTAL AMOUNT of the RECEIPTS and PAYMENTS of MUNICIPALITIES in each of the Years 1901, 1902, and 1903.

E E E RECEIPTS (a) 852,904 926,414 1,147,651 PAYMENTS (b) 1,257,791 1,147,626 2,028,055		 1901.	1902,	1903.	
		£	£	£	
Payments (b) 1,257,791 1,147,526 2,028,055	RECEIPTS (a)	 852,904	926,414	1,147,651	
	Payments (b)	 1,257,791	1,147,526	2,028,055	

Note.—The figures in the above Table are approximate only, returns from some of the Municipalities not having been received.

(a) Exclusive of Loans raised, amounting to £125,963 in 1901, £484,975 in 1902, and £919,689 in 1903.

(b) Inclusive of Loans repaid.

No. 12.-RECEIPTS and PAYMENTS of MUNICIPALITIES during the Year 1903.

BRANCHES OF RECEIPTS.	AMOUNT. (a)	BRANCHES OF PAYMENTS,	AMOUNT. (a)
Water and other Rates and Taxes Market Dues Pound Fees and Sales, &c Registration and other Fees, Fines, &c. Licenses (Trades, Grazing, Timber, &c.) Land Sales, Rents, Leases, &c Loen repaid, Interest received, and bebts recovered Sundries Total	£ 616,587 40,890 3,164 19,898 21,782 301,088 74,109 70,033 1,147,551	Salaries and Allowances Waterworks, Roads, Streets, Bridges, J. Materials, &c Fire-engine Establishment Interest and Repayment of Debt Rent Contribution in aid of Police Miscellaneous (including Refunds)	£ 111,682 1,260,419 12,863 502,633 5,945 7,241 127,272 2,028,055

Note.—The total amount of loans of Municipalities outstanding on 31st December, 1903, was £3,140,965, including £116,443 bank overdraft. The amount owed by Cape Town was £1,860,468, and by Port Elizabeth £10,218.

(a) The above figures are stated to be incomplete, detailed returns not having been received for several Municipalities. 21405-1 N 8

No. 13.—TOTAL AMOUNT of the RECEIPTS and PAYMENTS of DIVISIONAL COUNCILS in each of the Years 1901, 1902, and 1903.

				1901.	1902.	1903.
1	RECEIPTS (a) PAYMENTS (a)	 	 	£ 157,375 161,866	£ 179,071 176,523	£ 207,631 233,894

(a) Exclusive of loans raised and repaid.

No. 14.—RECEIPTS and PAYMENTS of DIVISIONAL COUNCILS during the Year 1903.

Branches of Receipts.	Amount.	Branches of Payments.	AMOUNT.
Road Rates and Taxes Tolls and Ferries	£ 172,228 10,208	Salaries and Allowances Roads, Streets, Bridges, and Materials	£ 30,201 164,443
Interest received	1,326	Interest paid	1,427
Subscriptions for road purposes, and } Grants	8,050	Miscellaneous	37,823
Miscellaneous	15,819		
Тота <u>і</u>	207,631	TOTAL	233,894
Louis raised	2,724	Loans repaid	2,630

Note.—The total amount of loans raised by Divisional Councils outstanding on 31st December, 1903, was £46,137, including £21,314 bank overdraft.

No. 15.—Number and Tonnage of British and Foreign Vessels Entered and Cleared, in the Foreign Trade, in each of the Years 1901, 1902, and 1903.

	·		ENTI	ERED.					CLEA	ARED.		
YEARS.	Bri	тізн.	For	EIGN.	To	TAL.	Bri	TISH.	For	EIGN.	То	TAL.
	Vessels.	Tons.	Vessels.	Tons.	Vessels.	Tons.	Vessels.	Tons.	Vessels.	Tons.	Vessels.	Tons.
1901 1902 1903	1,184 1,371 1,158	4,501,320 5,572,437 4,878,825	485	581,485 751,208 686,659	1,856	5,082,805 6,323,645 5,565,484	l i	4,373,719 5,485,738 4,942,337	450	522,609 702,308 747,778	1,809	4,896,328 6,188,046 5,690,115

Notes.—Gross tonnage is given in the original returns for steamers, and net tonnage for sailing vessels.

The figures given in the statement are inclusive of the number and tonnage of transports carrying stores, but exclusive of those conveying troops.

No. 16.—Number and Tonnage of British and Foreign Vessels Entered and Cleared, in the Coasting Trade, in each of the Years 1901, 1902, and 1903.

					ENT	ERED.					CLEA	RED.		
Ý.	Ÿears.		Bri	TISH.	For	EIGN.	To	TAI.	Bri	TISH.	For	EIGN.	То	TAL.
			Vessels.	Tons.	Vessels.	Tons.	Vessels.	Tons.	Vessels.	Tons.	Vessels.	Tons.	Vessels.	Tons.
1901			1,103	4,305,183	92	229,347	1,195	4,534,530	1,073	4,138,459	98	237,711	1,171	4,376,170
1902			1,162	4,761,824	112	351,025	1,274	5,112,849	1,139	4,605,976	115	354,435	1,254	4,960,411
1903		•••	1,258	4,708,448	144	443,282	1,402	5,151,730	1,274	4,791,330	135	433,452	1,409	5,224,782

Note.--Gross tonnage is given in the original returns for steamers, and net tonnage for sailing vessels.

No. 17.—Number and Tonnage of Sailing and Steam Vessels of Each Nation Entered and Cleared in the Foreign Trade during the Year 1903.

			ENT	ERED.					CLE	ARED.		
NATIONALITY OF Vessels.	SAI	LING.	ST	EAM.	то	TAL.	SAI	LING.	ST	EAM.	То	TAĻ.
11355113	Vessels.	Tons (Net).	Vessels.	Tons (Gross).	Vessels.	Tons.	Vessels.	Tons (Net).	Vessels.	Tons (Gross).	Vessels.	Tons.
British: United Kingdom Colonial Russian Swedish Vorwegian Danish German Putch French Italian Austro-Hungarian Auerican (U.S.) Argentine Republic	132 	193,132 23,119 14,887 128,243 8,230 32,043 	1,021 - - - - - - - - - - - - -	4,682,485 3,208 	1,153 5 25 22 164 16 110 1 25 31 4 20 1	4,875,617 3,208 23,119 14,887 142,641 13,691 378,886 5,104 43,704 20,653 704	145 1 30 30 166 15 38 — 26 38 2 19	220,308 167 27,418 22,490 136,027 7,735 46,203 	1,023 11 — 9 2 84 1 1 — 2	4,716,154 5,708 — 14,548 5,461 359,746 5,101 2,542 — 7,313 —	12 30 30 175 17	4,936,462 5,875 27,418 22,490 150,575 13,196 405,949 5,104 46,939 43,547 10,124 21,732 704
TOTAL	455	498,130	1,122	5,067,354	1,577	5,565,484	511	573,539	1,133	5,116,576	1,644	5,690,118

No. 18.—Yumber and Tonnage of Sailing and Steam Vessels of each Nation Entered and Cleared in the Coasting Trade during the Year 1903.

			ENT	ERED.					CLE	ARED.		
NATIONALITY OF Vessels.	SAI	LING.	ST	EAM.	To	TAL.	Sai	LING.	ST	EAM.	To	TAL.
	Vessels.	Tons (Net).	Vessels.	Tons (Gross).	Vessels.	Tons.	Vessels.	Tons (Net).	Vessels.	Tons (Gross).	Vessels.	Tons.
British: United Kingdom	27	7,360	914	4,602,871	941	4,610,231	26	7,295	926	4,684,500	952	4,691,795
Colonial	39	2,190	278	96,027	317	98,217	40	2,072	282	97,463	322	99,535
Russian	5	3,901	_	-	5	3,901	4	3,192	-	-	4	3,192
Norwegian	17	14,146	3	471	20	14,617	9	5,818	2	321	11	6,139
Danish	2	559	_	_	2	559	2	559	-	-	3	559
German	1	978	113	419,566	114	420,544	1	978	114	118,923	115	419,901
French	1	1,739		_ !	1	1,739	1	1,739	_	_	ŧ	1,739
Italian	1	1,267	_ ·	- 1	1	1,267	1	1,267	_	-	1	1,267
American (U.S.)	1	655		_	1	655	1 .	655	_		1	655
TOTAL	94	32,795	1,308	5,118,935	1,402	5,151,730	85	23,575	1,324	5,201,207	1,409	5,224,782

No. 19.—Number and Tonnage of British and Foreign Vessels Entered and Cleared from and to each Country, with Cargoes and in Ballast, during the Year 1903.

Countries		With C	ARGOES.		ľ	In Ba	LLAST.		WITH	CARGOES	AND IN E	ALLAST.
FROM AND TO WHICH ENTERED AND CLEARED.	Bri	TISH.	For	EIGN.	BRI	TISH.	For	REIGN.	Br	ITISH,	For	EIGN.
OLEARED.	Vessels.	Tons.	Vessels.	Tons.	Vessels.	Tons.	Vessels.	Tons.	Vessels.	Tons.	Vessels.	Tons.
						ENTE	ERED.					
United Kingdom	555	2,660,035	48	68,073	14	11,695	1	574	569	2,671,730	49	68,647
British Possessions: Natal	257	1,041,972	14	49,108	28	97,117	3	6,218	285	1,139,089	17	55,326
Sierra Leone	1	874	-	_		-	_	-	1	874	_	_
Mauritius	8	17,380	6	4,115	1	148	<u> </u>	_	9	17,528	6	4,115
India	13	39,708	6	7,951	_	_	_	_	13	39,708	. 6	7,951
Straits Settlements	3	14,449	1	5,104	_		_	-	3	14,449	1	5,101
Western Australia	11	72,767	21	19,490	_	<u> </u>	_	_	11	72,767	21	19,490
South Australia	3	11,820	2	6,819			_	_	3	11,820	2	6,819
Victoria	19	103,554	_		_	·			19	103,554	_	-
New South Wales	12	61,977	3	6,350		_	-	_	12	61,977	3	6,350
Queensland	_		2	1,672	_	_	 		l _		2	1,672
Tasmania	1	3,808	2	2,674	_	_	_	_	1	3,808	2	2,674
New Zealand	1	690	3	2,123		_	_	_	1	690	3	2,123
Dominion of }	13	58,983	1	1,040	1	949	_	_	14	59,932	1	1,040
Guiana	2	3,245	- 1	_	2	3,200	_	_	4	6,445		_
Foreign Countries : Russia	_	- '	5	2,521	-		_	_		_	ð	2,521
Sweden	6	20,267	49	48,526	1	33	_	_	7	20,300	49	48,526
Norway	_	_	42	33,690 ·	_	_	1	164	_	<u> </u>	43	33,854
Germany	4	10,678	53	222,261	_	_ [_	_	4	10,678	53	222,261
German West Africa	2	1,386	7	13,052		_	1	1,792	2	1,386	8	14,844
Holland	1	1,934	2	5,433	1	391	-	_	2	2,325	2	5,433
Dutch Possessions	2	8,899	2	2,126	-	-	_		2	8,899	2	2,126
Belgium	6	8,870	8	14,704	-	-	_	_	6	8,870	8	14,704
France	-		3	3,937	-	-			_		3	3,937
French Posses- sions (including Madagascar)	1	2,831	1	691	-	-	-	_	1	2,831	1	691
Portugal	_	_ 1	1	5,655		_		_	_	_	1	5,655
Portuguese Pos-	4	11,232	1	4,932	5	15,964	2	3,388	9	27,196	3	8,320
Italy	-	_	2	2,620		_			_	_	2	2,620
United States	101	307,418	72	100,348	_	_	_	_	101	307,418	72	100,348
Brazil	1	199	12	3,514	_	_	_	_	1	199	12	3,511
ArgentineRepublic	78	284,352	42	35,994	-	_	-		78	284,352	42	35,994
TOTALS OF BRITISH AND OF FOREIGN	1,105	4,749,328	411	674,523	53	129,497	8	12,136	1,158	4,878,825	419	686,659
TOTAL \ Vessels		1,	516				61			1,	577	
Ţoṇs		5,423,	851			111,6	33		,	5,565,	484	

Note.—Gross tonnage is given in the original returns for steamers, and not tonnage for sailing vessels.



No. 19.—Number and Tonnage of British and Foreign Vessels Entered and Cleared from and to each Country, with Cargoes and in Ballast, during the Year 1903—continued.

Countries		With (Cargoes.			In Ba	LLAST.	***************************************	WitH	CARGOES .	AND IN BA	LLAST.
FROM AND TO WHICH ENTERED AND	Bri	TISH.	For	EIGN.	Brr	rish.	For	EIGN.	Bri	TISH.	For	EIGN.
CLEARED.	Vessels.	Tons.	Vessels.	Tons.	Vessels.	Tons.	Vessels.	Tons.	Vessels.	Tons.	Vessels.	Tons.
						CLE	ARED.					
United Kingdom	262	1,464,810	4	7,695	24	98,190	_	_	286	1,563,000	4	7,695
British Possessions: Natal St. Helena Mauritius India Ceylon Straits Settlements Western Australia South Australia Vietoria New South Wales Tasmania New Zealand Dominion of Canada	3 1 - 16 10 19 3 28 2	1,105,3°3 3,921 1,556 — 148,525 66,715 85,105 6,745 228,874 9,107	23 13 12 14 1	72,090 — — 65,896 57,552 53,701 1,941 —	96 8 86 79 1 14 16 2 43 — 1	229,438 27,203 292,068 290,310 37,828 29,020 3,781 76,834 1,160 2,412	10 1 5 3 1 35 13 32 5 32	19,124 686 5,479 7,141 3,450 1,389 35,334 15,148 2,712 42,593 7,504 1,767 8,658	337 ———————————————————————————————————	1,934,761 31,124 293,624 290,810 442 186,333 95,785 88,856 83,579 228,874 10,267 2,412	33 1 5 3 1 48 13 15 46 3	91,214 686 5,479 7,141 3,450 1,389 101,220 15,148 60,264 96,294 9,445 1,767 8,658
West Indies Guiana	1	2,854 1,544	=	=	7 1	7,576 1,689	67	52,073	8 2·	10,430	67	52,073
Foreign Countries: Norway Denmark Denmark Danish West Indies Germany German West Africa Dutch Possessions Belgium France	1 1 5 1 1		13 8 1 -	- 61,683 14,844 3,339		1,613 1,129 6,176	4 1 5 1 2 10 1	4,394 1,395 4,238 574 1,296 13,640 2,043	- - 2 - 7 3 - 1	 1,613 3,823 6,176 6,764	1 5 14 10 11 1	4,394 1,395 4,238 62,257 16,140 16,979 2,043
French Posses- sions (including Madagascar) Portugal	_ _	_	- 	 5,904 ·	1 —	376	14	18,715 5,904	1	376	14	18,715 11,808
PortuguesePosses-	11	33,663	16	24,012	1	2,745	_	-	12	36,408	16	24,012
Canary Islands Italy Arabia Persia Siam Japan Ladrone Islands	2 - - 1 1	9,323 — — — — 1,662 874	1 1 1		5 1 2 - 17	22,253 2,809 6,646 — 46,208	- 1 - 2 - 15	1,519 - 942 - 14,217	$\begin{bmatrix} -\frac{7}{1} \\ -\frac{1}{2} \\ -\frac{1}{18} \end{bmatrix}$	31,576 2,809 6,646 1,662 47,082	- - - 2 - 15	1,519 - 942 - 14,217
Other Islands in the Pacific	-		-		-	_	2	1,451	-	-	2	1,451
United States Cuba Hayti Mexico Chili Brazil Uruguay Argentine Republic	- - - - - - 19	14,276 — — — — — — — 76,151	- - - - 1 - 1	544 865	22 — — 6 8 7 92	74,671 — 14,771 30,313 22,768 341,422	64 6 7 1 7 8 4 12	64,527 4,703 4,506 552 10,442 3,435 2,647 13,514	26 — — 6 8 7 111	88,947 — 14,771 30,313 22,768 417,573	64 6 7 1 7 9 4 13	64,527 4,703 4,506 552 10,442 3,979 2,647 14 379
TOTALS OF BRITISH }	631	3,270,486	108	370,066	549	1,671,851	356	377,712	1,180	4,942,337	464	747,778
$egin{array}{c} ext{ToTAL} & ext{Vessels} \ ext{Tons} \dots \end{array}$		3,640	739 0,552			2,049	905 ,563			5,69	1,644 10,115	

Note.—Gross tonnage is given in the original returns for steamers, and net tonnage for sailing vessels.

No. 20.—Number and Tonnage of Vessels Entered and Cleared at Each Port, with Cargoes and in Ballast, in the Foreign Trade, during the Year 1903.

			ENTE	RED.					CLE	ARED.		
Ports.	With (CARGOES.	In Ba	LLAST.		Cargoes Ballast.	With	Cargoes.	In B	ALLAST.	WITH AND IN	Cargoes Ballast,
	Vessels.	Tons.	Vessels.	Tons.	Vessels.	Tons.	Vessels.	Tons.	Vessels.	Tons.	Vessels.	Tons.
Cape Town East London Knysna Mossel Bay Port Elizabeth Port Nolloth Simon's Town St. John's River	278 2 17 294 20 10 20	3,657,721 1,032,269 774 36,256 633,419 38,539 21,741 3,132	40 7 - 7 6 1 -	118,991 15,470 — 996 5,785 391 —	285 2 17 301 26 11 20	3,776,712 1,047,739 774 36,256 634,415 44,324 22,132 3,132 5,565,484	139 1 9 100 18 1 5	2,474,652 743,537 251 36,901 343,665 36,432 4,045 1,069	361 230 2 29 253 5 11 14	913,821 493,918 774 81,862 530,335 4,220 22,623 2,010 2,049,563	369 38 353 23 12 19	3,388,473 1,237,455 1,025 118,763 874,000 40,652 26,668 3,079

. Note.—Gross tonnage is given in the original returns for steamers and net tonnage for sailing vessels.

No. 21.—NUMBER and TONNAGE of VESSELS ENTERED and CLEARED at EACH PORT, with Cargoes and in Ballast, in the Coasting Trade, during the Year 1903.

			ENTE	RED.					CLE	ARED,		
Ports.	With 6	Cargoes.	In Ba	LLAST.		Cargoes Ballast.	With (Cargoes.	In Ba	LLAST.	WITH AND IN	Cargoes Ballast
	Vessels.	Tons.	Vessels.	Tons.	Vessels.	Tons.	Vessels.	Tons.	Vessels.	Tons.	Vessels.	Tons.
Cape Town East London Knysna Mossel Bay Port Elizabeth Port Nolloth Simon's Town St. John's River	234 41 180 378 43 8 26	1,115,030 956,236 19,558 926,085 1,971,328 30,882 38,312 2,994 5,060,425	34 19 1 17 42 — 5 4	35,879 12,497 693 6,410 34,992 244 590	253 42 197 420 43 13 30	1,150,909 968,733 20,251 932,495 2,006,320 30,882 38,556 3,584 5,151,730	501 160 40 168 356 38 9 24	1,631,004 794,792 19,573 844,847 1,789,188 27,415 40,014 2,882 5,149,715	38 28 6 26 5 2 8	26,550 14,359 3,283 28,781 700 488 906	539 188 40 174 382 43 11 32	1,657,554 809,151 19,573 848,130 1,817,969 28,115 40,502 3,788

Note.—Gross tonnage is given in the original returns for steamers and net tonnage for sailing vessels.

No. 22.—Number and Tonnage of Sailing and Steam Vessels on the Registers of the Ports of Cape Town, Port Elizabeth, and East London on the 31st December of each of the Years 1901, 1902, and 1903.

		19	01.			19	02.			19	03.	
Ports.	SAII	ING.	ST	EAM.	SAII	ING.	ST	EAM.	SAII	JNG.	STI	ЕАМ.
	Vessels.	Tons. (Net.)	Vessels.	Tons. (Gross.)	Vessels.	Tons. (Net.)	Vessels.	Tons. (Gross.)	Vessels.	Tons. (Net.)	Vessels.	Tons. (Gress.)
Cape Town Port Elizabeth	 5	331	21 7	3,705 530	5 	331 —	21 9	3,705 794	5	331 —	26 13	4,93] 1,162
East London Total	 <u>-</u> 5	331	$-\frac{8}{36}$	6,732		331	9 39	2,635 7,134		331	8 47	2,546 8,639

No. 23.—Total Value of the Imports and Exports of Merchandise, and of Bullion and Specie, in each of the Years 1901, 1902, and 1903.

	,				Imports.		Е	XPORTS BY SEA	•
	YEARS.			Merchandise.	Bullion and Specie.	Total.	Merchandise.	Bullion and Specie.	Total.
1901				£ 21,417,824	£ 2,574,207	£ 23,992,031	£ 9,193,783	£ 1,379,490	£ 10,873,273
1902	•••	•••		32,111,934	2,108,566	34,220,500	10,465,881	6,990,250	17,456,131
1903	•••	•••	•••	33,765,691	919,329	34,685,020	10,522,619	15,191,821	25,714,440

Notes.—The value of goods imported by the Colonial Government (amounting to £1,670,856 in 1901, £2,534,134 in 1902, and £2,336,283 in 1903), is included in the above table. No account is taken of Colonial Government exports.

Goods in transit for the interior are included in the return of imports, though not in those of exports. The value of diamonds and raw gold the produce of South African Colonies brought into the Colony and shipped at Cape ports is included in the returns of exports, but not in those of imports.

The value of goods exported overland to other South African Colonies during the undermentioned years was as follows:-

Cover	no 6a			•	Ex	PORTS BY LAND).
Coloni	ES, &O.				1901.	1902.	1903.
Transvaal					£ 1,162,162	£ 4,811,220	£ 5,233,437
Southern Rhodesia	•••		•••	::: }	842,963	674,275	807.353
Natal (a) (b)		•••	•••		68,469	68,125	70,349
Orange River Colony (a)		•••	•••		466,782	1,247,894	2,021,131
Bechuanaland Protectoral Basutoland (a)	• • •	•••	•••		60,160 180,565	30,140 211,770	78,580 180,240
Dasitolana (a)	•••	•••	•••		100,000	2.1,770	. 30,210

Note.—Transvaal and Southern Rhodesia entered the South African Customs Union on August 15th, 1903.

(a) Exports of dutiable goods only.

(b) A proportion of the overland exports to Natal is included in the return of Exports by Sea.

No. 24.—TOTAL VALUE of IMPORTS and EXPORTS (including BULLION and SPECIE) from and to EACH COUNTRY, distinguishing EXPORTS of COLONIAL and other PRODUCE, during the Year

					i		1	EXPORTS BY SEA.	
	Coun'	rries.				Imports.	Produce of South Africa.	Produce of other Countries.	Тотац.
nited Kingdom			•••		•••	£ 21,703,663	(a) 21,601,562	£ 617,665	£ 22,219,22
ritish Possessions	:				1				
Malta	•••		•••	•••	'	78	_	- 1	
Ascension	•••		•••	•••	•••	_	4	_	
St. Helena	•••	•••	•••	•••	•••	78	123	407	53
Natal	•••	•••	a *** .		•••	528,326	64,180	128,526	192,70
Other British P	ossessi	ons ii	South A	llrica	•••	7,910	2,932		2,93
Zanzibar British East Afr	• • • • • • • • • • • • • • • • • • • •	•••	•••	•••	•••	418		5	,
36	ica	•••	•••	•••		070 000	36		3
A 3	•••	•••	•••	•••		273,208 169	6,431 20	4,723	11,15
India:	•••	•••	•••	•••	•••	105	20		· <u>·</u>
Bengal					!	253,016	l	200,397	200,39
Other Parts					1	63,933	7	700	70
Ceylon		•••	•••			9,322	l – '	25	ž
Straits Settleme	nts		•••	•••		3,238	1 3		-
Hong Kong	•••	•••	•••	•••		17,428	1 9	1,425	1,43
Western Austra	lia	•••	•••	•••		119,901	17	155	17
South	•••	•••	•••	•••	[44,690	-	328	32
Victoria	•••	•••	•••	•••	[1,083,611	1,106	541	1,64
New South Wale	es	•••	••	•••	(190,055	114	2,925	3,03
Tasmania	•••	•••	•••	***		9,545	3	14	1
Queensland	***	•••	•••	•••		93,046	I	19	1
New Zealand	:	•••	•••	***		211,263	10	82	9
Dominion of Car	nada	•••	•••	••		244,706	2,305	1	2,30
Тота	r Br	TISH	Possess	ekol		3,153,941	77,300	340,284	417,58
Tota	L BR	тізн	EMPIRE			24,857,604	21,678,862	957,949	22,636,81

(a) Inclusive of 17,362,1751, the value of diamonds and raw gold, the produce of the Cape and other South African Colonies.

No. 24.—Total Value of Imports and Exports (including Bullion and Specie) from and to Each Country, distinguishing Exports of Domestic and other Produce, during the Year 1903—continued.

							EXPORTS BY SEA.	
C	OUNTRIF	s.			Imports.	Produce of South Africa.	Produce of other Countries.	Тотаі,
Foreign Countries :					£	Ŧ	£	£
Russia					242	47	-	47
Sweden					450,601	111		111
Norway					209,279	i –	-	
Denmark					167	25		25
Germany				•••	1,494,679	131,584	8,997	140,581
German West Afr		-			6,426	8,337	16,399	21,736
Holland					261,471	1,332	183	1,515
Dutch Possession					14.652	58		58
Belgium					509,882	94,810	1,338	96,148
France					173,085	8,050		8,050
French Possession	ne (inalu	ina X		•••	31,749	0,000		0,000
Portugal		ung m	auagascai)		13,501	I —		_
34 3 5				•••	36,818	-	- !	
Madeira Delagoa Bay				•••	896	1,023	3,386	
	÷::		• •••	•••				4,109
Other Portuguese				•••	7,461	3,262	2,880	6,142
Spain				•••	19	I	_	
Canary Islands				•••	16,286	64	· - ;	61
Italy			• •••	•.•	44,319	22	-	22
Austria-Hungary				•••	596	–	- '	
Turkey				•••	42		l – ,	_
Egypt				•••	5,577	80	299	379
China				•••	11,786	_	- 1	
Japan				•••	5,917	5	-	5
United States					4,537,042	26,434	3,869	30,303
Cuba					804	l – '	l – i	
Philippine Island				•••	239	l –	_ '	
Brazil					177,892	l –	_ !	***
Uruguay					1,223	l – .		
Argentine Republ					1,814,765	106	(a) 2,508,736	2,508,842
8	•••	•	,	•••		l	() -) - () · () · ()	-1.001010
Total	Forms	n Cou	NTRIES	•••	9,827,416	275,350	2,546,087	2,821,437
Shipped as Stores					_	-	256,192	256,192
Total					34,685,020	(b) 21,954,212	3,760,228	25,714,440

No. 25.—QUANTITIES and VALUE of PRINCIPAL ARTICLES (including Bullion and Specie) Imported from various Countries during the Year 1903.

ARTICLES, AND COUNTRIES WHENCE IMPORTED.	Quantities.	Value.	ARTICLES, AND COUNTRIES WHENCE IMPORTED.	Quantities.	Value.
Agricultural Implements (including Katir Hoes and Picks): United Kingdom Natal	=	£ 114,105 2,981	Animals, Living—cont. Mules: United States Argentine Republic Uruguay	.Ve. 1,005 12,975 85	£ 21,917 131,745 1,223
Other British Po sessions Germany Belgium United States Other Foreign Countries		1,648 30,903 3,021 187,983 214	Total	14,065	154,885
Total Animals, Living: Horses: United Kingdom	No. 660	341,185 43,628	Oxen and Bulls (including Cows and Calces): United Kingdom Queensland Dominion of Canada Other British Possessions	No. 592 1,094 297 65	12,975 20,715 5,664 796
Natal Australian Commonwealth Other British Possessions United States Argentine Republic Other Foreign Countries	46 131 90 5,764 11,101 55	3,767 4,622 1,105 67,277 151,596 2,703	Germany Holland United States Argentine Republic Other Foreign Countries	253 161 7,558 95	2,261 5,789 2,941 68,806 1,007
Total	17,847	274,698	Total	10,180	120,951

Note.—See the notes to the preceding table respecting Government stores and transit trade.

(a) All gold specie.

(b) Inclusive of 12,464,278L, the value of raw gold and diamonds, the produce of other South African Golonies, brought to Cape ports for shipment, and exported principally to the United Kingdom.

No. 25.—QUANTITIES and VALUE of PRINCIPAL ARTICLES (including Bullion and Specie) Imported from various Countries during the Year 1903—continued.

ARTICLES, AND COUNTRIES WHENCE IMPORTED.	Quantities.	Value.	ARTICLES, AND COUNTRIES WHENCE IMPORTED.	Quantities.	Value.
Animals, Living-cont.			Brass and Copper:		, • • • • • • • • • • • • • • • • • • •
Sheep and Lambs:	No.	£	Bar, Rod, Sheet and Old:	Civts.	£
United Kingdom Victoria	721 8,500	3,050 9,985	United Kingdom Natal	3,992 176	14,160 382
Victoria New South Wales	3,516	6,444	Foreign Countries		638
France	109	3,716			
United States ' Argentine Republic	138 44,2 <i>1</i> 3	1,638 33,446	Total	4.370	15,180
Other Foreign Countries	130	1,157			
Total	57,397	59,436	Manufactures .	•	45.000
			United Kingdom British Possessions		47,303 484
			Belgium	. –	2,404
Apparel and Slops: United Kingdom		1,515,675	Other Foreign Countries		1,111
Natal		13,516	Total		51,302
Other British Possessions	-	2,922			,
Germany	-	38,374	ļ.		
Holland Belgium	_	2,485 1,499	Brushmakers' Wares:		
United States		11.528	United Kingdom British Possessions		46,075 546
Other Foreign Countries	-	1,237	British Possessions Germany		9,407
Total		1,587,236	United States		6,526
10011	_	1,001,250	Other Foreign Countries		2,056
Bags (excluding Leather			Total	_	64,610
Bags) : United Kingdom	$No. \ 3,493,622$	26,245	i		
India	4,109,782	\$1,010	Butter (including Mar-		
Other British Possessions	31,740	461	garine, &c.):	Llis.	
United States	500,231	2,030	United Kingdom	599,383	27,545
Other Foreign Countries		415	Natal		10,880
Total	8,310,038	110,191	India Victoria	115,192	3,608 76,853
	_ '. '		New South Wales	1,571,713 254,300	12,216
			Other Australian States	8,400	385
Beer and Ale:	Gallons.	50,000	New Zealand	305,662	13,864
United Kingdom Natal	534,868 25,715	76,368 3,296	Dominion of Canada Holland	373,749 928,860	18,890 32,569
Victoria	2,262 411,988	311	Argentine Republic	2,962,935	138,466
Germany '	411,988	64,321	Other Foreign Countries	153,583	1,124
Belgium Holland	46,207 13,003	7,398 1,821	Total	7,191,490	339,100
United States	14,405	2,273	Total	1,101,400	555,100
Other Foreign Countries	1,915	263	Cabinetware and Furni-	F	
Total	1,080,363	156,051	ture (including Billiard-		
	and analysis ages to the production of the party of the p		ware): United Kingdom	_	779,234
Bicycles, and parts thereof:			Natal	[6,443
United Kingdom	_	214,750	Dominion of Canada	- !	2,657
British Possessions		2,630	Other British Possessions Germany		$\frac{2,870}{66,039}$
Germany Holland	_	15,616	Holland	_	3,366
Holland Belgium	_	2,381 7,920	Belgium		6,564
United States		15,312	Madeira United States		$\frac{2,201}{119,774}$
Other Foreign Countries		359	Other Foreign Countries		2,373
Total		258,968	Total		
			rotat		991,521
Books, Printed:	_		Candlag		
United Kingdom		232,384	Candles: United Kingdom	$Lbs. \ 4,120,159$	69,561
British Possessions		1 314	British Possessions	138,757	2,169
Germany Holland		3,187 11,812	Belgium	488,448	8,990
United States	=	6,082	Other Foreign Countries	71,583	1,411
Other Foreign Countries	_	429	Total	4,818,917	82,131
Total	_	255,208			
i			Carriages, Carts, and		
70 () 20	7) 7) .		parts thereof:		
	Dozen Pairs, 409,330	974,975	United Kingdom	_	101,338
Boots and Shoes:	102,000	10,080	Natal Other British Personalana		2,540 3,874
United Kingdom			Other British Possessions		3,874
United Kingdom Natal India	1,191 1,688	6,066	Germany		690 8
United Kingdom	1,191 1,688 200	6,066 834	Germany Belgium	_	3,062 6,760
United Kingdom Natal India Dominion of Canada Germany	4,191 1,688 200 21,047	6,066 834 52,562	Belgium France	=	6,760 2,591
United Kingdom	1,191 1,688 200	6,066 834 52,562 29,069	Belgium France United States	=	6,760 2,591 116,919
United Kingdom Natal India Dominion of Canada Germany United States Other Foreign Countries	1,191 1,688 200 21,047 7,181 491	6,066 834 52,562 29,069 1,011	Belgium	- - - -	6,760 2,591 116,919 320
United Kingdom	1,191 1,688 200 21,047 7,181	6,066 834 52,562 29,069	Belgium France United States		6,760 2,591 116,919

No. 25.—QUANTITIES and VALUE of PRINCIPAL ARTICLES (including Bullion and Specie) Imported from various Countries during the Year 1903—continued.

ARTICLES, AND COUNTRIES WHENCE IMPORTED.	Quantities.	Value.	ARTICLES, AND COUNTRIES WHENCE IMPORTED,	Quantities.	Value.
Cement: United Kingdom Natal Germany Belgium Other Foreign Countries	Lbs. 138,841,865 193,493 38,534,665 56,688,543 1,738,990	£ 107,993 230 30,462 42,316 1,455	Confectionery and Preserves (including Jams, Chocolate and Cocoa): United Kingdom Natal Victoria Other Australian States		£ 167,818 8,172 2,560 2,525
Total	235,997,556	182,456	Other British Possessions Germany Holland Belgium	=	1,741 8,582 4,044 1,472
Cheese: United Kingdom British Vossessions Holland Belgium Other Foreign Countries	J.hs. 550,863 48,388 3,360,406 304,111 58,409	16,468 1,391 88,114 3,291 1,902	United States Other Foreign Countries Total		8,397 1,150 206,461
Total	4,322,177	111,166	Cordage (except wire rope): United Kingdom India Other British Possessions	Cwts. 26,260 5,873 354	52,030 5,762 739
Clocks and Watches: United Kingdom British Possessions Germany United States	= =	22,604 225 11,921 15,339	United States Other Foreign Countries Total	1,752 648 34,887	3,683 1,216 63,430
Other Foreign Countries Total		51,036	Cotton Manufactures: Piece Goods (a): United Kingdom British Possessions	_	915,887 2,564
Coal: United Kingdom Natal New South Wales United States	Tons (of 2,000 lbs.). 700,846 3,970 12,836 6,894	559,173 3,742 3,260 5,594	Germany Holland Belgium United States Other Foreign Countries Total	= = = -	91,239 5,561 20,320 8,986 950 1,045,507
Other Foreign Countries Total	726,117	1,545 578,314	Blankets and Rugs: United Kingdom		160,603
Coke and Patent Fuel: United Kingdom Foreign Countries	Tons (of 2,000 lbs.). 11,615 867	14.928 1,234	Natal Tasmania		6,865 285 3,803 32,156 211 203,923
Total	15,482	16,162	,		
Coffee: Raw: United Kingdom Natal Gormany Holland Belgium United States Brazil Argentine Republic	230,836 634,199 -1,660,692 412,846 1,564,985 998,443 14,959,334 270,600	5,110 945 23,735 10,939 25,050 11,873 176,251 2,965	Hosiery and other kinds (including Shawls); United Kingdom Natal Other British Possessions Germany Holland United States Other Foreign Countries		468,898 2,073 1,022 23,665 1,511 4,540 910
Other Foreign Countries Total	20,178,854	257,244	Wick: United Kingdom Foreign Countries	_	960 562
			Total		1,528
Roasted, Ground or Mixed: United Kingdom Natal Germany Holland Other Foreign Countries	75,074 26,820 50,857	3,080 1,367 1,414 4,480 846	Drugs and Chemicals: Potassium, Cyanide and other Compounds of: United Kingdom Germany Belgium	.Ll.s. 222,707 923,384 67,749	9,057 33,483 824
Total	326,929	11,137	Total	1,213,810	43,364

⁽a) Includes imports of "Cotton Manufactures" by the Colonial Government, to the value of £3,343.

CAPE OF GOOD HOPE.

No. 25.—QUANTITIES and VALUE of PRINCIPAL ARTICLES (including Bullion and Specie) IMPORTED from VARIOUS COUNTRIES during the Year 1903—continued.

			s during the Year 1903-		
ARTICLES, AND COUNTRIES WHENCE IMPORTED.	Quantities.	Value.	ARTICLES, AND COUNTRIES WHENCE IMPORTED.	Quantities.	Value.
Drugs and Chemicals— cont. Sheep Dip: United Kingdom British Possessions Germany Belgium United States Other Foreign Countries Total	= = = = = = = = = = = = = = = = = = = =	£ 59,288 184 7,737 1,388 9,530 1,281 73,408	Fruit: Fresh: United Kingdom Natal South Australia Victoria Other British Possessions Italy Madeira Other Foreign Countries	- - - - - - -	£ 6,800 24,396 2,440 3,109 1,891 2,514 3,800 498
Other: United Kingdom Natal Other British Possessions Germany Italy United States Other Foreign Countries Total	- - - - - - - -	247,281 4,351 3,160 23,499 9,487 34,793 1,920	Dried—Currants, Itaisins and Figs: United Kingdom British Possessions Foreign Countries Total	2.0x. 958,343 11,169 97,284 1,066,796	12,261 222 1,310
Dynamite and Blasting Compound and Pow- der: United Kingdom Germany Other Foreign Countries Total	Lbs. 2,682,390 1,182,950 215 3,865,555	92,833 50,556 12 143,401	Dates and other kinds: United Kingdom British Poseessions United States Other Foreign Countries Total	-	14,451 1,354 12,698 2,212
Earthen and China Ware (including Bricks and Fipes): United Kingdom British Possessions Norway Germany Belgium France Other Foreign Countries	= = = = = = = = = = = = = = = = = = = =	176,053 1,743 2,953 45,826 9,843 3,417 4,552	For "Bottled or Tinned Fruit" see under "Pro- visions." Furniture (see under "Cabinet Ware").		
Eggs: United Kingdom British Possessions Portugal Madeira Other Foreign Countries	No. 16,367,795 122,700 1,195,855 6,466,292 280,712	62,366 484 4,095 26,214 929	Glass and Glassware: Bottles: United Kingdom Germany Belgium Other Foreign Countries Total	-	26,718 5,943 3,914 79 35,754
Fish (see under "Pro- visions"). Flour and Meal: Flour (of wheat):	Lbs.		Window Glass: United Kingdom Belgium Other Foreign Countries Total		16,026 8,905 606 25,637
United Kingdom Natal Other British Possessions Dominion of Canada United States Argentine Republic Other Foreign Countries Total	395,022 842,822 146,958 5,721,632 65,401,061 2,039,697 33,757 74,600,949	3,096 3,580 772 23,966 252,902 7,693 195	Plate and other Glass Ware: United Kingdom British Possessions Germany Belgium United States Other Foreign Countries	- - - - - -	72,866 225 21,134 34,472 6,825 1,210
Mealie Meal: United Kingdom Natal Pominion of Canada United States Other Foreign Countries	Lbs. 6,688 4,300 885,167 18,853,016 301,470	.45 29 2,511 54,475 522	Glycerine: United Kingdom Foreign Countries	Lbs. 2,050,700 5,336	136,732
Total	20,050,641	57,582	Total	2,056,036	48,803

No. 25.—QUANTITIES and VALUE of PRINCIPAL ARTICLES (including Bullion and Specie) IMPORTED from VARIOUS COUNTRIES during the Year 1903—continued.

ARTICLES, AND COUNTRIES WHENCE IMPORTED.	Quantities.	Value.	Articles, and Countries whence Imported.	Quantities.	Value.
Grain: Maize: United Kingdom Natal Dominion of Canada United States Argentine Republic Other Foreign Countries	Lbs. 122,258 2,920,521 748,018 24,986,081 141,154,689 102	£ 565 11,359 2,312 66,119 292,019 3	Hardware and Cutlery: Arles, Bushes, and Springs for Carriages and Carts: United Kingdom Natal United States Other Foreign Countries Total	 	\$ 49,15; 16; 2,308 26; 51,887
Total	169,931,669	372,377			
Oats: United Kingdom Natal India Victoria New Zealand Dominion of Canada United States United States Argentine Republic Other Foreign Countries	Lhs. 3.179,077 3.935,380 515,630 4,246,657 14,614,671 6,090,246 6,489,174 9,873,959 40,982,629 245,116	12,937 11,466 1,388 18,941 38,995 17,644 30,941 28,157 123,834 866	Wire and Standards for Fencing (including Wire Repr): United Kingdom British Possessions Germany Belgium United States Other Foreign Countries		119,351 275 5,152 43,454 42,637 695
Total	90,202,559	285,169	Other (except Tools): United Kingdom	_	1,329,151
Rice: United Kingdom Natal India Other British Possessions Germany Holland Other Foreign Countries	Lbs. 1,653,053 191,552 20,869,452 182,776 197,740 1,300,630 126,460	9,481 1,120 86,223 850 4,584 6,635 C13	Natal Dominion of Canada Other British Possessions Germany Holland Belgium United States Other Foreign Countries Total	- - - - -	15,900 3,717 2,558 148,571 2,169 45,938 198,837 2,899
Total	25,261,663	109,406	Hats and Caps: United Kingdom		100.101
Samp: (a) United Kingdom United States Other Foreign Countries	Lhs. 37,58 16,547,996 33,886	134 48,838 166	British Possessions Germany United States Other Foreign Countries Total		198,424 986 4,136 5,556 751 209,853
Total	16,619,462	49,138		·	
Wheat: United Kingdom Natal India South Australia New Zealand Dominion of Canada United States Argentine Republic	1,bs, 132,261 623,895 18,291 3,914,068 105,116 6,857,477 393,491,598 61,333,932	751 1,159 48 11,985 1 239 24,744 1,219,551 196,344	Hay and Fodder: United Kingdom Victoria South Australia Dominion of Canada Other British Possessions United States Argentine Republic Other Foreign Countries	Lbs. 891,344 17,205,557 8,347,270 7,173,236 1,055,588 1,079,390 24,256,788 188,711	2,750 51,031 26,591 10,169 3,459 2,149 53,311 696
Other Foreign Countries	485,910	1,791	F		
Total	467,262,448	1,457,612	Hops: United Kingdom Germany Other Foreign Countries.i.	Cwts. 2,895 1,319 517	18,122 4,759 1,064
nery: United Kingdom	_	2,963,711	Total	4,731	23,945
Natal India Other British Possessions Germany Belgium France United States Other Foreign Countries	- - - - - -	37,924 6,416 2,293 51,211 2,729 6,008 15,204 2,701	Iron: Bar, Bolt, and Rod: United Kingdom Natal Belgium Other Foreign Countries	Cuts. 182,103 115 7,946 412	68,713 181 2,149 198
Total		2,189,197	Total	190,576	71,241



No. 25.—QUANTITIES and VALUE of PRINCIPAL ARTICLES (including Bullion and Specie) IMPORTED from VARIOUS COUNTRIES during the Year 1903—continued.

,					
ARTICLES, AND COUNTRIES WHENCE IMPORTED.	Quantițies.	Value.	ARTICLES, AND COUNTRIES WHENCE IMPORTED.	Quantities.	Value.
Iron -cont. Pipes and Piping: United Kingdom British Possessions Germany	. · = ·	£ 182,827 2,238 229	Leather—cont. Manufactures of: (Sec also "Boots and Shoes" and "Saddlery and Harness"): United Kingdom		£
Belgium United States	· · =	10,209 6,085 201,588	Germany United States		76,754 -1,724 -6,684 -2,467
			Other Foreign Countries Total		729 88,358
Sheet: Corrugated: and Galgarized: United Kingdom Natal Foreign Countries Tota!	Cwt*. 808,729 5,259 5,927	449,510 2,891 3,401	Linen Manufactures (Picco Goods and other): United Kingdom British Possessions Germany United States	=	93,811 1,368 2,539 1,418
Totat	819,915	455,802	Other Foreign Countries Total	=	1,763
Not Corrugated (includ- ing plate): United Kingdom United States Other Foreign Countries	Cwtx. 8,285 4,505 305	4,817 3,787 231	Live Stock (see under	-	
Total	13,095	8,835	Machinery: Agricultural: United Kingdom Dominion of Canada	=	53,016 2,836 2,533
See also "Hardware, &c.," and "Steel."			Victoria	. =	2,189 43,380 621
Jewellery (see also "Plated-ware"): United Kingdom Natal		37,590 2,368	Total		109,575
Other British Possessions Germany United States Other Foreign Countries		322 5,077 1,967 722	Mining, Electrical, and Sawing: United Kingdom: Natal	=	394,151 694
Total: '	T	48,046	Germany Belgium United States Other Foreign Countries	-	15,849 7,043 290,597 1,180
Lamps and Lampware: United Kingdom British Possessions	=	58,462 93	Total	-	709,514
Germany United States Other Foreign Countries Total	<u> </u>	19,074 14,381 1,326 93,336	Typewriters and accessories therefor: United Kingdom British Possessions United States	= =	18,498 516 18,969
	 		Other Foreign Countries		293 38,276
Lard: United Kingdom Dominion of Canada United States Other Foreign Countries	Lbs. 62,279 2,300 1,787,928 676	1,604 46 35,980 16	Other kinds: United Kingdom Natal		704,777 8,310
Total	1,853,182	40,616	Other British Possessions Germany Belgium United States	=	796 27,624 10,004 97,148
Leather: Unmanufactured: United Kingdom	<i>Lhs.</i> 1,073,141 60,315	69,730 3,683	Other Foreign Countries Total,		1,809 850,46s
Victoria New South Wales Other British Possessions United States Other Foreign Countries	139,495 748,750 53,273 826,650 34,097	7,787 40,445 3,754 24,382 1,967	Malt: United Kingdom Dominion of Canada Germany Other Foreign Countries	Lbs. 8,592,017 6,900 2,479,652 23,160	55,269 46 15,960 73
Total	2,485,721	151,753	Total	11,101,729	71,348
1	1		li .	l	!

No. 25.—QUANTITIES and VALUE of PRINCIPAL ARTICLES (including Bullion and Specie) IMPORTED from VARIOUS COUNTRIES during the Year 1903—continued.

ARTICLES, AND COUNTRIES WHENCE IMPORTED.	Quantities.	Value.	Articles, and Countries whence Imported.	Quantities.	Value,
fanures (Artificial): United Kingdom British Possessions Germany	Zbs. 20,148,614 200,900 744,600	£ 36,188 619 1,538	Milk (see under "Provisions"). Musical Instruments:		£
Holland Belgium	4,396,000 5,651,766	5,005 7,828 8	United Kingdom British Possessions	=	85,829 809 91,730
Other Foreign Countries	31,156,811	51,186	Germany United States Other Foreign Countries	=	16,754 2,667
Meat:			Total		197,789
Fresh (Frezen). Beef: United Kingdom	Lbs. 5,199	173	Oil: Castor:	Gallons. 28,096	7,281
Natal Victoria	94,221 8,951,592	1,281 110,753 11,617	United Kingdom India Natal	194,830 297	16,780 61
Queensland	801,115 4,622,985 1,847,186	60,364 29,468	Natal Foreign Countries	2,559	280
Dominion of Canada Argentine Republic Other Foreign Countries	127,585 30,819,666 46,126	2,102 406,912 704	Total	225,782	24,402
Total	47,315,575	623,374	Linsced: United Kingdom British Possessions Foreign Countries	Gallons. 323,263 7,472 4,032	36,259 934 428
Fresh (Frozen). Mutton:	Lbs.		Total	334,767	37,621
United Kingdom Victoria New South Wales	10,329 3,209,892 2,356,168	289 52,786 29,925	Marking on Parings	Gallons.	
Queensland New Zealand	777,000 9,003,881	9,773 113,920	Machine or Engine: United Kingdom Natal	254,774 5,922	22,019 286
Other British Possessions United States	186,692 1,219	3,020 33	United States Other Foreign Countries	491,965 4,673	29,900 394
Argentine Republic Total	12,403,476 27,950,657	373,086	Total	757,834	52,599
Pork: United Kingdom Victoria New South Wales New Zealand Dominion of Canada	<i>Lbs.</i> 241,041 47,308 119,302 187,227 2,175,514	7,251 1,321 3,218 4,425 58,521	Mineral. United Kingdom British Possessions United States Other Foreign Countries Total	Gallonz. 25,627 81,651 4,607,444 755 4,715,477	1,360 1,896 135,406 42 138,704
United States Other Foreign Countries	278,189 17,135	6,405			
Total	3,065,716	81,584	Oilmen's Stores (see under "Provisions").		
Poultry and Game: United Kingdom	Lbs. 411,189	16,026	Paints and Colours (in- cluding Turpentine and		
Victoria Dominion of Canada Other British Possessions	137,779 135,521 91,412	8,634 5,011 2,971	Varnish): United Kingdom	-	130,357 1,697
Foreign Countries	36,199	1,162	British Possessions United States Other Foreign Countries	1 =	32,263 3,323
Total	812,100	28,804	Tota;		167,640
Salted or Cured: United Kingdom Natal Dominion of Canada United States	Lbs. 2,336,516 125,339 131,826 139,521	84,607 2,577 5,119 5,536	Paper: Ilanging: United Kingdom		41,463
Other Foreign Countries	16,892	609	British Possessions Germany	i —	8,853 568
Total	2,750,094	98,448	Other Foreign Countries Total		51,298
Preserved: United Kingdom Victoria Other British Possessions Germany United States Other Foreign Countries	Lbs. 3,508,043 178,806 163,651 55,830 8,417,944 34,546	79,673 4,629 4,478 3,207 242,584 1,349	Printing: United Kingdom British Possessions Germany United States Other Foreign Countries	\equiv	94,103 433 13,735 3,603 1,104
	(a) 12,348,820	335,920	Total		112,980

No. 25.—QUANTITIES and VALUE of PRINCIPAL ARTICLES (including Bullion and Specie) Imported from Various Countries during the Year 1903—continued.

ARTICLES, AND COUNTRIES WHENCE IMPORTED.	Quantities.	Value.	ARTICLES, AND COUNTRIES WHENCE IMPORTED.	Quantities.	Value.
hotographic Materials:		£	Provisions, &ccont.	Lbs.	.£
United Kingdom British Possessions	_	$\frac{45,922}{384}$	Fruit, Bottled or Tinned:	100 - 20	11 000
Germany		3,732	British Possessions	482,538 157,858	11,039 2,084
Other Foreign Countries	-	1,173	United States	445,162	6,738
Total		51,161	Other Foreign Countries	48,256	1,631
•			Total	1,133,814	21,492
Plated-wares: United Kingdom		101,610			·
British Possessions	=	1,467	Golden Syrup :	Lbs.	
Germany United States	- 1	1,890	United Kingdom	3,929,847	39,290
Other Foreign Countries	_	9,513 964	Natal Foreign Countries	107,854 6,121	849 51
Total		121,474	Total	1,013,825	40,193
					10,110
otatoes:	Lbs.		Mairena :	Lhs.	
United Kingdom	11,197,769	35,183	United Kingdom	93,684	1,249
Australian Commonwealth Other British Possessions	788,183 262,009	1,573 639	United States Other Foreign Countries	284,069 1,551	5,231 25
Germany	2,631,993	5,073			
France Canary Islands	11,201,099 5,563,236	37,098 14,714	Total	379,301	6,608
Other Foreign Countries	1,142,421	2,913	81 11 1		-
Total	35,789,710	97,193	Milk (Preserved):	Lbs.	
		~~~ <b>**</b> *	United Kingdom	14,931,998	266,955
rovisions, &c.:			British Possessions Belgium	99,895 149,220	2,039 2,929
Biscuits (Fancy):	Llu.		United States	209,028	3,761
United Kingdom British Possessions	1,525,715 59,131	92,371 976	Other Foreign Countries	99,746	1,307
Foreign Countries	58,693	1,701	Total	15,189,887	276,991
Total	4,643,539	95,031			
			Mineral Waters (Natural	and the same	
'akes :	Lha.		and Artificial): United Kingdom		22,015
United Kingdom Victoria	888,626	25,308	Natal	-	40
Other British Possessions	71,974 9,222	2,849 298	Belgium Other Foreign Countries	=	4,816
Foreign Countries	9,329	277	- State Landing Admitted II.		1,312
Total	979,151	28,732	Total	-	28,183
Condiments (Mustard, Curry		•		-	
Powder, &c.) :			Oatmeal:	Lbs	
British Possessions	= 1	11,130 191	United Kingdom Dominion of Canada	1,452,129 135,502	12,842
Foreign Countries	-	631	United States	2,729,298	823 23,141
Total		11,975	Other Foreign Countries	6,212	56
-		and appropriate plants or done or	Total	4,327,141	36,862
ish (Preserved):	Lbs.				-
United Kingdom New South Wales	5,901,472	149,171	1		
Other British Possessions	50,596 82,223	1,040 1,654	Oil, Saiad : United Kingdom	Gallon.	to too
Germany	356,610	13,360	British Possessions	31,87 <u>1</u> 855	10,130 163
Holland	205,983 164,218	3,622	United States	27,671	3,616
France	63,433	1,238 2,426	Other Foreign Countries	2,224	457
Portugal	136,078	3,345	m , ,		
Other Foreign Countries	885,382 12,389	17,587 595	Total	62,625	14,366
Total	7,858,384	196,838			-
ļ		<del></del>	Pickles and Sauces:	Lbs.	9/1041
ood Estracts and Essences:	1	•	United Kingdom British Possessions	998,787 41,904	30,941 903
United Kingdom	_	34,293	United States	54,036	1,797
Foreign Countries	=	142 2,711	Other Foreign Countries	11,561	249
Total		37,146	Total	1,106,308	33,890

No. 25.—QUANTITIES and VALUE of PRINCIPAL ARTICLES (including Bullion and Specie) Imported from various Countries during the Year 1903—continued.

	1	<del>,</del>	I,	<del></del>	
ARTICLES, AND COUNTRIES WHENCE IMPORTED.	Quantities.	Value.	ARTICLES, AND COUNTRIES WHENCE IMPORTED.	Quantities.	Value.
Provisions, &c.—cont. Salt (Table): United Kingdom Foreign Countries Total	Lbs. 839,525 4,142 843,667	£ 2,941 10 2,951	Silk Manufactures (Piece Goods and other): United Kingdom India Other British Possessions Japan	=	£ 22,375 2,456 1,385 1,657
Split Peas and Pearl			Other Foreign Countries		2,456
Barley: United Kingdom India Dominion of Canada United States	Lbs. 1,025,684 5,880 300,000 281,020	4,965 25 1,432 1,977	Total Soap: Common Brown, Se.:	Lbs.	30,329
Other Foreign Countries  Total	99,035	8,888	United Kingdom Natal Other British Possessions United States Other Foreign Countries	16,329,316 144,191 8,246 312,344 168,727	144,528 1,312 112 2,165 1,644
Vegetables (Preserved): United Kingdom British Possessions	$Lbs. \ 1,046,943 \ 77,142$	15,895 890	Total		149,761
Germany Holland Belgium France United States Other Foreign Countries	106,923 142,226 463,633 159,604 698,237 110,602	2,780 1,855 5,917 2,647 7,169 1.180	Other: United Kingdom Natal Germany United States Other Foreign Countries	Lbs. 312,448 317 43,387 84,492 28,018	16,881 76 1,369 4,433 1,165
Total	2,805,310	38,333	Total	468,662	23,924
Other Provisions (including Oilmen's Stores): United Kingdom Natal Straits Settlements Dominion of Canada Other British Possessions Germany Belgium France Italy United States !		166,939 3,713 1,307 1,510 3,753 7,297 2,215 1,784 1,653 26,554	Spirits (a): Brandy: United Kingdom Natal France Other Foreign Countries Total	Gallons. 8,476 466 69,353 3,690 81,985	8,303 660 64,097 1,989 75,049
Other Foreign Countries  Total		1,361 218,086	Gin: United Kingdom Natal Holland Other Foreign Countries	Gallons. 32,600 386 38,690	7,579 164 4,065
Railway and Tramway Materials (including Rolling Stock): United Kingdom	_	1,946,623	Total	77,601	12,429
Natal Western Australia Victoria New South Wales Tasmania Java Belgium	_	2,545 89,364 13,020 60,442 691 14,013 21,554	Rum: United Kingdom Natal Other Foreign Countries	3,999 1,522	3,977 444 677
United States Other Foreign Countries	_	19,959	Total	15,034	5,098
Total Saddlery and Harness :		2,169,991	Whiskey: United Kingdom Natal Dominion of Canada	Gallons. 470,304 2,387 300	206,859 1,625 171
United Kingdom Natal Other British Possessions Germany		174,648 4,205 1,342 2,055	United States Other Foreign Countries	1,994 1,161	1,077
United Štates Other Foreign Countries		6,679 133	Total	476,146	210,024
Total Sheep Dip (see under "Drugs").		189,062	Stationery (see also "Printing Paper"): United Kingdom Natal Other British Possessions	 	519,373 2,390 781
Ship Chandlers' Stores : United Kingdom Natal Foreign Countries	=	67,841 423 1,236	Germany Holland Belgium United States Other Foreign Countries	=	24,903 4,528 3,776 19,271 2,198
Total		69,500	Total		577,220
			lus of which amounted to 0.176	for all hinds	

⁽a) Exclusive of Colonial Government Imports, the value of which amounted to £132 for all kinds of Spirits.

ARTICLES, AND COUNTRIES WHENCE IMPORTED.	Quantities.	Value.	ARTICLES, AND COUNTRIES WHENCE 1MPORTED.	Quantities.	Value.
Steel: Bar, Block, Ingots, &c.: United Kingdom Foreign Countries	Cwts. 33,775 2,111	£ 33,795 2,203	Tobacco:  Unmanufactured: United Kingdom Natal Other British Possessions	Lbs. 83,643 291,154 5,542	£ 6,800 6,282 462
Total	35,886	35,998	Germany United States Other Foreign Countries	20,318 101,537 27,567	1,073 5,322 888
Plate and Sheet: United Kingdom Belgium Other Foreign Countries	Cwts. 25,383 10,610 194	11,315 3,068 166	Total  Manufactured:		20,827
Total	36,187	14,549	Cigars and Cigarettes: United Kingdom Natal	$Lb_{3}$ $573,035$ $21,565$ $13,757$	154,548 5,723 2,180
Sugar: Unrefined: United Kingdom Natal Mauritius Foreign Countries Total	Lbs. 185,550 22,207,702 47,926,655 293,693 70,613,600	1,119 170,771 269,284 1,715 442,889	India Hong Kong Other British Possessions Germany Holland Belgium Egypt United States Other Foreign Countries	13,737 14,371 5,081 51,549 58,580 5,776 · 8,617 164,034 7,303	1,605 716 15,003 15,224 1,959 3,717 30,280 1,995
			Total	923,668	232,950
Refined or Candy: United Kingdom British Possessions Germany Holland Belgium France United States Other Foreign Countries	Lbs. 2,110,230 49,681 19,443,669 1,577,734 540,465 750,609 753,005 736	14,093 392 88,559 8,308 2,874 3,715 4,817	Other (including Snuff): United Kingdom Natal United States Other Foreign Countries Total	Lbs. 333,463 39,441 80,672 2,813	35,985 2,646 3,608 222 42,461
Total	25,226,129	122,763			
Tea:  United Kingdom Natal India Ceylon Hong Kong Victoria China Other Foreign Countries	Zbs. 2,064,697 432,189 75,736 141,287 102,658 15,169 536,260 7,844	108,624 16,984 2,782 5,917 2,351 585 10,298 385	Tobacco Pipes: United Kingdom British Possessions Germany Other Foreign Countries Total		28,138 263 1,840 879 31,120
Total	3,375,840	147,926	United Kingdom Natal Germany United States Other Foreign Countries		71,337 523 4,006 39,661 1,291
Telegraph Materials: United Kingdom New South Wales Germany Other Foreign Countries	<u>-</u> -	99,572 26 1,636 749	Total		(a) 116,848
Total	_	101,983	Toys: United Kingdom British Possessions Germany	=	61,217 666 17,592
Fin: Plate and Sheet: United Kingdom	Cwts. 19,671	13,629	United States Other Foreign Countries  Total	<u> </u>	2,569 1,399 83,443
Manufactures: United Kingdom British Possessions Germany United States Other Foreign Countries		29,420 295 3,226 1,321 502	Wax: Paraffin: United Kingdom India Germany United States	Lbs. 579,733 11,200 23,493 1,002,615	6,402 147 294 10,136
Total		34,764	Total	1,617,011	16,979

(a) Sic in original.

No. 25.—QUANTITIES and VALUE of PRINCIPAL ARTICLES (including BULLION and SPECIE) IMPORTED from VARIOUS COUNTRIES during the Year 1903—continued.

ARTICLES, AND COUNTRIES WHENCE IMPORTED.	Quantities.	Value.	ARTICLES, AND COUNTRIES WHENCE IMPORTED.	Quantities.	Value.
Wine: United Kingdom British Possessions Germany Holland Belgium France Other Foreign Countries	Gallons, 65,884 747 4,092 6,121 11,728 31,654 2,013	£ 49,261 726 2,028 1,690 19,324 17,609 892	Woollen Manufactures: Cloth and Piece Goods: United Kingdom British Possessions Germany Belgium Other Foreign Countries Total	- - - -	£ 208,514 1,084 6,616 2,747 1,265 220,226
Wire (see under "Hardware").  Wood and Timber: Unmanufactured: United Kingdom India Western Australia New South Wales Tasmania New Zealand	Cubic Feet. 275,185 199,864 242,670 61,808 114,633 38,989	26,852 59,878 30,239 3,039 6,425 4,119	Blankets and Rugs: United Kingdom Natal New Zealand Belgium Other Foreign Countries	-	268,064 10,886 46 1,339 2,373 238
Dominion of Canada Other British Possessions Sweden Norway Germany United States Other Foreign Countries	374,183 26,836 4,029,800 660,005 58,375 4,077,115 17,594 10,176,617	22,412 4,460 300,040 48,514 5,139 199,936 1,087	Shawls: United Kingdom Natal Germany Other Foreign Countries	= =	41,097 919 2,569 47 
Planed or Grooved: United Kingdom Natal Other British Possessions Sweden Norway Germany	Cubic Feet. 43,699 11,588 16,256 1,599,346 2,063,322 55,378	3,662 1,168 1,080 117,958 141,491 4,091	Hosiery and other Woollen Goods: United Kingdom British Possessions Germany Other Foreign Countries	  	45,412 723 6,273 257
United States Other Foreign Countries  Total	698,293 2,544 4,490,426	69,965 122 389,537	Total		52,665
Stares: United Kingdom Dominion of Canada United States Other Foreign Countries	No. 38,347 6,000 468,769 14,460	3,210 563 9,801 1,787	Bullion and Specie : Bullion : Not stated Specie :	_	40
Total	527,576	15,361	Gold: United Kingdom Natal Victoria	=	152,165 30,000 700,000
Other (except Cabinetware and Furniture): United Kingdom British Possessions Sweden	<u>-</u>	73,844 2,236 28,652	Total	_	882,165
Norway	_ _ _ _	13,231 43,107 2,717 7,454 166,805	Silrer : United Kingdom	_	37,124
Other Foreign Countries  Total		338,555	TOTAL VALUE OF ALL ARTICLES IMPORTED (INCLUDING BULLION AND SPECIE)	£34,68	5,020

417

No. 26.—QUANTITIES and VALUE of PRINCIPAL ARTICLES of COLONIAL PRODUCE (including Bullion) Exported by Sea to various Countries during the Year 1903.

Articles, and Countries to which Exported.	Quantities.	Value.	Articles, and Countries to which Exported.	Quantities.	Value.
Copper: Ore: United Kingdom	Tons (of 2,240 Lbs.) 19,393	£ 274,950	Skins: Gvat: United Kingdom Dominion of Canada United States Other Foreign Countries	No. 1,700,112 1,000 19,376 2,970	£ 159,327 101 2,177 432
Regulus and Smelted: United Kingdom	Tons (of 2,240 Lbs.) 7,891	182,255	Total	1,723,458	162,037
Diamonds: (a) United Kingdom British Possessions Sweden Belgium Other Foreign Countries	Carats. 2,656,587 7 1,605 36,414 5	5,382,517 51 2,932 87,160 30	Sheep: United Kingdom Domirion of Canada France Holland Total	No. 2,768,572 2,825 39,460 5,150  2,816,007	272,052 135 5,300 440 277,927
Total	2,694,618	5,472,690	Wine: United Kingdom Natal	Gallons. 2,743 63,948	1,047 16,035
Feathers, Ostrich: United Kingdom Australian Commonwealth Germany United States Other Foreign Countries		910,070 1,002 12,610 21,299	Other British Possessions Germany Other Foreign Countries  Total	1,884 4,714 7,417 80,706	1,242 1,900 20,596
Total	490,066	945,001	Wool, Sheep's: In the Grease: United Kingdom Dominion of Canada Germany	Lbs. 56,025,279 79,420 2,769,647	1,415,732 2,023 79,352
Flowers and Grasses:  Dried: United Kingdom Victoria Germany Other Foreign Countries	Lbs. 43,317 1,160 156,252 8,771	3,086 92 9,539 655	Belgium Other Foreign Countries 'Total	251,478 49,367 59,175,191	5,626 1,479 1,504,212
Total	209,500	13,372	Scoured and Washed: United Kingdom Natal Germany Belgium	Lbs. 5,657,333 12,228 619,247 60,079	286,006 292 25,422 2,000
Hair, Angora: United Kingdom Germany	<i>Lbs.</i> 14,147,564 25,751	651,277 1,238	Total	6,348,887	313,720
Total	14,174,315	652,515	Bullion: Gold (exclusively the Produce of Transvaul and Rhodesia): United Kingdom	Ozs. 3,288,847	11,979,658
Hides:  Ox and Cow: United Kingdom Foreign Countries		26,639 1,991	TOTAL VALUE OF ALL ARTICLES OF COLONIAL PRODUCE EXPORTED	£21,954,212	
Total	61,191	28,630	BY SEA (INCLUDING BULLION)		

Note.—Imported goods, whether dutiable or free, in transit or re-exported overland to other South African Colonies are not included in the above table. For details respecting the overland exports, see Table No. 23, p. 405.

(a) Includes diamonds, valued at 484,6201., imported from States outside the Colony of the Cape of Good Hope.

-RATES and AMOUNT of CUSTOMS DUTIES levied on PRINCIPAL DUTIABLE ARTICLES IMPORTED, and on all DUTIABLE ARTICLES EXPORTED, during the Year 1903.

	(	<del>'' '' '' '' '' '' '' '' '' '</del>	
	RATES OF DUTY LEVIED D	AMOUNT RECEIVED	
PRINCIPAL DUTIABLE ARTICLES.	From 1st January, to	From 15th August, to	(including Transit
	14th August, 1903.	31st December, 1903.	Duties).
IMPORT DUTIES.			
Ale and Beer per Gall.	In bulk, 1s. 3d.; Other,	1s. 6d. and 10% ad val. in	} 79,870
Apparel and Slops ad val.	1s. 6d. Of Blanketing or Baize,	addition. Of blanketing or baize 25%;	91,907
Bicycles, and parts thereof ad val.	20%; Other, 7½%, 12½%,	Other, 10%, Motor cycles, 5%; Other,	19,195
Butter (including Margarine, &c.) per Lb.	3d.	121°/ ₀ 2d.	68,022
Cabinet Ware and Furniture ad val.	School furniture, Free; Other, 7½ %	School furniture, Free;	1)
Candles —	2d. per Lb.	Other, 10°, 10°, 10°, ad val.  Motor vehicles, 5°, Other, 120°, 120°, 120°, 120°, 120°, 120°, 120°, 120°, 120°, 120°, 120°, 120°, 120°, 120°, 120°, 120°, 120°, 120°, 120°, 120°, 120°, 120°, 120°, 120°, 120°, 120°, 120°, 120°, 120°, 120°, 120°, 120°, 120°, 120°, 120°, 120°, 120°, 120°, 120°, 120°, 120°, 120°, 120°, 120°, 120°, 120°, 120°, 120°, 120°, 120°, 120°, 120°, 120°, 120°, 120°, 120°, 120°, 120°, 120°, 120°, 120°, 120°, 120°, 120°, 120°, 120°, 120°, 120°, 120°, 120°, 120°, 120°, 120°, 120°, 120°, 120°, 120°, 120°, 120°, 120°, 120°, 120°, 120°, 120°, 120°, 120°, 120°, 120°, 120°, 120°, 120°, 120°, 120°, 120°, 120°, 120°, 120°, 120°, 120°, 120°, 120°, 120°, 120°, 120°, 120°, 120°, 120°, 120°, 120°, 120°, 120°, 120°, 120°, 120°, 120°, 120°, 120°, 120°, 120°, 120°, 120°, 120°, 120°, 120°, 120°, 120°, 120°, 120°, 120°, 120°, 120°, 120°, 120°, 120°, 120°, 120°, 120°, 120°, 120°, 120°, 120°, 120°, 120°, 120°, 120°, 120°, 120°, 120°, 120°, 120°, 120°, 120°, 120°, 120°, 120°, 120°, 120°, 120°, 120°, 120°, 120°, 120°, 120°, 120°, 120°, 120°, 120°, 120°, 120°, 120°, 120°, 120°, 120°, 120°, 120°, 120°, 120°, 120°, 120°, 120°, 120°, 120°, 120°, 120°, 120°, 120°, 120°, 120°, 120°, 120°, 120°, 120°, 120°, 120°, 120°, 120°, 120°, 120°, 120°, 120°, 120°, 120°, 120°, 120°, 120°, 120°, 120°, 120°, 120°, 120°, 120°, 120°, 120°, 120°, 120°, 120°, 120°, 120°, 120°, 120°, 120°, 120°, 120°, 120°, 120°, 120°, 120°, 120°, 120°, 120°, 120°, 120°, 120°, 120°, 120°, 120°, 120°, 120°, 120°, 120°, 120°, 120°, 120°, 120°, 120°, 120°, 120°, 120°, 120°, 120°, 120°, 120°, 120°, 120°, 120°, 120°, 120°, 120°, 120°, 120°, 120°, 120°, 120°, 120°, 120°, 120°, 120°, 120°, 120°, 120°, 120°, 120°, 120°, 120°, 120°, 120°, 120°, 120°, 120°, 120°, 120°, 120°, 120°, 120°, 120°, 120°, 120°, 120°, 120°, 120°, 120°, 120°, 120°, 120°, 120°, 120°, 120°, 120°, 120°, 120°, 120°, 120°, 120°, 120°, 120°, 120°, 120°, 120°, 120°, 120°, 120°, 120°, 120°, 120°, 120°, 120°, 120°, 120°, 120°, 120°, 120°, 120°, 120°, 120°, 120°, 120°, 120°, 120°, 120°, 120°, 120°, 12	17,669
Carriages, Carts, and parts thereof ad ral.	20 % {	121 %	23,706
Cement	6d. per 100 Lbs.	10 % the tat.	50,555
Cheese —	3d. per <b>L</b> b.	10% ad val.	28,524
Chicory per Lb.	2d.	Coal, 3s.; Coke and patent	8,593
Coal, Coke, and Patent Fuel per Ton (2,000 Lbs.)	3s. {   Raw, \frac{2}{d}.; roasted, ground,	fuel, 2s. Raw, \$d.; roasted ground	1 20,001
Coffee per Lb.	and mixed, 2d.  [Fancy Confectionery, 20%]	or mixed, $2d$ .	63,722
Confectionery (including Cocoa and	ad val.; Other, 18s. 9d.	Fancy confectionery, 25°/o ad val.; Other, 2d. per lb.	10 0000
Preserves)	per 100 Lbs. (except Un- )   sweetened Cocoa, 1d.	(except Unsweetened Cocoa, 1d. per lb.).	49,526
		Blankets, Sheets, or Rugs,	lá l
Cotton Manufactures ad val.	the single article, in pairs or in the piece,	the single article, in pairs	127,756
	and Shawls, 20%; Other, 7½%	or in the piece, and Shawls, 25%; Other, 10%	,
Cutlery (see under "Hardware").	C 50mcz, 12 75	,,,	,
	Medicinal Preparations, 20%; Other, 7½% (except	medicines 25 % ad val.:	
Drugs and Chemicals ad val.	Acetic Acid 3s. per gatt.)	Acetic Acid, 3s. per gall.; Nitric and Sulphuric Acids, 21 % ad val.;	32,551
	( (b).	Acids, 21 % ad val.; Other, 10 % ad val. (b).	
Dynamite and Blasting Compounds per Lb.	3 <i>d</i> .	1 $d$ . Firebricks. Free : Pipes.	20,126
Earthen and China Ware (including	( Pipes, Firebricks, Bottles	Bottles and Jars 21%:	
Bricks and Pipes) ad ral.	and Jars, Free; Other, {	Other, 10% (Bottles and Jars Free when imported	13,392
There are 1 Mark		full of any article liable to a rated duty.)	
Flour and Meal: Flour of Wheat per 100 Lbs.	4s. 6d. (a)	$2\iota$ , (a).	.71,673
Mealie Meal ,,	2*.	1 <i>x</i> , *	12,725
Grain: per 100 Lbs.	28,	l <i>s.</i>	101,342
Oats ,,	2*. 7½ °/0	10%	29,717 8,937
Samp per 100 Lbs.	28.	lx.	12,206
Wheat "	2s.   Single 1l.; Other, 15s.; and	Single, 1l.; Other, 15s. and	310,324
Guns and Gun Barrels per Barrel	75% ad ral. additional in	10% ad ral. additional in	21,727
Haberdashery and Millinery ad val.	71%	10%	144,646

(a) The Customs Union Tariff of 1898 was in force in Cape Colony to August 14th, 1903, and the other countries constituting the South African Customs Union up to that date being Natal, Orange River Colony, Basutoland, and the Bechuanaland Protectorate. A new South African Customs Union Convention was agreed to in March, 1903, when the Transval and Southern Rhodesin also entered the Customs Union, and the new tariff came into force throughout the South African Customs Union on August 15th, 1903. Swaziland entered the Customs Union on 11th October, 1904. Transit rates were abolished on April 24th, 1903.

According to the provisions of the South African Customs Union Convention of 1903 the following rebates of duties were allowed on articles the growth, produce or manufacture of the United Kingdom when imported therefrom into the Colony of the Cape of Good Hope for consumption therein or in any Colony or Territory of the Union:

(i.) On all goods liable to an ad valorem rate of 24 % or erbate of the whole duty

(ii.) On all goods liable to other ad ralorem rates, a rebate of 25% of such ad valorem rate, but of no other duty. These benefits were also extended to articles the growth, produce, or manufacture of the Dominion of Canada from 1st July, 1904.

All raw produce of South Africa imported overland and all articles grown produced or manufactured with the second constitution of the constitution of the constitution of the constitution of the constitution of the constitution of the constitution of the constitution of the constitution of the constitution of the constitution of the constitution of the constitution of the constitution of the constitution of the constitution of the constitution of the constitution of the constitution of the constitution of the constitution of the constitution of the constitution of the constitution of the constitution of the constitution of the constitution of the constitution of the constitution of the constitution of the constitution of the constitution of the constitution of the co

lst July, 1904.

All raw produce of South Africa imported overland, and all articles grown, produced, or manufactured within the Customs Union, are Free of duty, except:—

(i.) Flour, wheaten, or wheaten meal (including pollard), manufactured from other than South African wheat.

(ii.) Spirits, beers, and blasting compounds, should a duty be imposed under Article XVII. of the Convention, which provides that an import duty may be imposed on spirits and beer the produce or manufacture of any other Colony or Territory within the Union, provided that such duty is not in excess of any excise duty leviable on spirits and beer. Where an excise duty is levied, spirits and beer may be removed in bond from one part of the Union to another.

(h) Potash and soads (carbonate, bicarbonate, caustic, crystals, and silicate), carbonate of ammonia, sulphur, disinfectants and substances for destroying pests or diseases in plants and animals, Free. Borax also Free on and after August 15th, 1903.

No. 27.—RATES and AMOUNT of CUSTOMS DUTIES levied on PRINCIPAL DUTIABLE ARTICLES IMPORTED, and on all DUTIABLE ARTICLES EXPORTED, during the Year 1903—continued.

	RATES OF DUTY LEVIED D	URING THE YEAR 1903. (a)	Amount Received
PRINCIPAL DUTIABLE ARTICLES,	From 1st January to 14th August, 1903.	From 15th August to 31st December, 1903.	(including Transit Duties).
IMPORT DUTIES—continued.			£
Hardware, Cutlery and Tools ad val.	Wire and Standards, &c. for fencing, and Wire Rope,	Wire and Standards, &c. for fencing, and Wire Rope,	
Hats (all kinds) ,,,	( Free; Other, 7½%, 7½%,	2½ %; Other, 10 %, 10 %	12,347
Hay and Fodder per 100 Lbs.	1s. 6d.	1s.	39,204
Iron: Sheets, corrugated and galvanized ad val. Pig Iron; bar, bolt, rod; sheets,	71,9%	10 °/ ₀	22,965
other than corrugated and gal- vanized; pipes and piping; materials for railway, tram- way, and telegraph construc- tion; anohors and chain cables	Free.	Pig, bar, bolt, rod, sheets, other than corrugated and galvanized, Free; Other, 21 % ad val.	2,287
Jewellery ad val.	71%	10 %	3,485
Lard per Lb,	2d.	1 <i>d</i> .	10,251
Leather and Leather Manufactures: Boots and Shoes ad val.	a. a.	100	68,412
Saddlery and Harness "	719	10°/ _o Patent, enamelled, roan,	12,053
Other kinds "	Patent, enamelled, roan, morocco, pig skin, fire hose, bookbinders', and bands and belting for Machinery, Free; Other, 7½%.	morocco, pig-skin, valve hide and bookbinders' leather, Free; Bands and belting for machinery and fire hose, 21°/ ₆ ; Other, 10°/ ₆	14,719
Linen and Linen Manufactures ad val.	71,%	10%	5,576
Malt per 100 Lbs.	28,	18.	8,371
Meats, Fresh (Frozen), Salted or cured and Preserved per Lb.	Fresh beef, and chilled or frozen fresh beef, 1d.; Other, 2d. (b)	} 1d. (b)	62,602
Musical Instruments ad ral.	71, %	10%	13,605
Oil, Mineral Lamp —	3d, per Gall,	10% ad val.	35,191
" Linseed ' —	3d. per Gall.	10% ad ral.	2,681
" Machine or Engine —	3d, per Gall.	10% ad val.	3,138
Provisions: Fish, Preserved (not Dried or per Lb. Cured)	1 <i>d</i> .	1 <i>d</i> ,	32,571
Fruit, Bottled or Tinned — " Dried (including Dates) per Lb.	18s. 9d. per 100 Lbs. Dates, \(\frac{1}{2}d.\); Other, 2d.	2d. per Lb. Dates, id.; Other, 2d.	10,005 19,948
Milk, Preserved ,, Pickles and Sauces ,,	1d. 2d.	1d. 2d.	29,737 8,484
Vegetables, Preserved	2d. per Lb.	10% ad val.	8,724
Soap, Common Brown, &c per Lb.	$\frac{1}{2}d$ .	<u>‡</u> d.	34,747
, Other ad ral.	20 %	25 °/。	3,633
Spirits:	Chartena 1 71 Y	(Perfumed, 1l.; Liqueurs	" '`1
Brandy Gin	Perfumed, 11.; Liqueurs and Cordials exceeding	and Cordials exceeding	49,215 35,132
Rum per Imp.	2 % of proof spirit, and Methylated Spirits,	Other, exceeding 3% but not exceeding the	7,199 295,548
Perfumed Gall.	15s.; Other, exceeding 2% but not exceeding the strength of proof,	strength of proof, 15s.;	7,294 8,351
Sweetened and Mixed Other sorts	the strength of proof,	and in addition 10%, ad val. on all the above classes of spirits.	328
Stationery (0) ad ral.	Atlases, Maps. and School Requisites, Free; Playing Cards, 20%; Other, 71%	Atlases, Maps, and School Requisites, Free; Playing Cards, 25%; Other, 10%.	26,984
Sugar, Refined, or Candy per 100 Lbs.	58.	5 <b>e</b> .	62,862
			1
" Unrefined "	Cane, 3s. 6d.; Other, 5s.	3s. 6d.	93,332

⁽a) See Note (a) on the previous page respecting rebates of, and exemptions from, duty.
(b) The duties on fresh mutton and beef and chilled or frozen fresh mutton and beef were suspended during the year 1903.
(c) Paper for printing, Free.

21405-1

No. 27.—RATES and AMOUNT of CUSTOMS DUTIES leyied on PRINCIPAL DUTIABLE ARTICLES IMPORTED, and on all DUTIABLE ARTICLES EXPORTED, during the Year 1903—continued.

	RATES OF DUTY LEVIED D	OURING THE YEAR 1903. (a)	AMOUNT RECEIVED
PRINCIPAL DUTIABLE ARTICLES.	From 1st January to 14th August, 1903.	From 15th August to 31st December, 1903.	(including Transit Duties).
IMPORT DUTIES—continued.			
Tobacco (b):			
Unmanufactured per Lb.	$\begin{cases} \text{Unstemmed, 2s.; Stemmed,} \\ 2s. 6d. \end{cases}$	Unstemmed, 2s.; Stemmed, 2s, 6d.	22,730
Cigarettes "	48.	148. and 10% ad val. in addition.	128,349
Cigars ,,	6s. and 7½°/o ad val. in addition (Uncut, 3s.; Cut, 3s. 6d.;	6s. and 10° / ad val. in addition Uncut, 3s.; Cut, 3s 6d.;	61,505
Other Manufactured and Snuff "	Snuff, 4s.	Snuff. 48.	33,563
Wine per Gall.	Claret not exceeding 20 % of proof spirit, 6s.; Other, 9s. (7½ % ad val. in addition on all wines when not in wood). (c)	(Sparkling, 12s. 6d.; Still, not exceeding 20% of proof spirit. 4s.; exceeding 20%, but not exceeding 50%, of proof spirit, 8s.; and 10% ad val. in addition on all the above classes of wine). (c)	46,326
Wood and Timber per Cubic Foot	Teak, 3d.; Staves, Free; Other, planed or grooved,  11d.; Unmanufactured,	10 % ad ral.	80,314
Woollen Manufactures ad val.	Blankets, Sheets, or Rugs, the single article, in pairs, or in the piece, and Shawls, 20%; Other, 7½%.	Blankets, Sheets, or Rugs, the single article, in pairs, or in the piece, and Shawls, 25%; Other, 10%.	66,758
TOTAL AMOUNT OF D	UTY RECEIVED ON ALL ARTIC	LES IMPORTED	3,491,929
EXPORT DUTIES.			
Ostriches Each	100	D <i>I.</i>	)
Ostrich Eggs "	5	.	Nil.
Diamonds (Registration fee), $\Delta$ ct 48 of $1882$ $(d)$ $ad$ $ral$ .	<u> </u>	oj Io	(c) 26,844

No. 28.—Amount of the Assets, and Liabilities to the Public, of Banks in respect of their transactions within the Colony on 31st December in each of the Years 1901, 1902, and 1903.

ltems.					1901.	1902.	1903.
Assets.					£	£	£
Coin and Bullion	•••	•••	•••		3,002,942	3,604,242	2,832,281
Drafts on Treasury	•••	•••	•••		76,051	1,568	2,431
Colonial Government Securities Notes and cheques of other banks	•••	•••	•••	•••	2,168,289	2,504,878	2,807,406
Landed property, including bank premises	•••	•••	•••	•••	143,404	196,682	164,276
Rolances due from other banks to	•••	•••	•••		239,565	271,891	294,413
Bills and notes under discount and not yet d	•••	•••	•••	••• [	4,619,884	5,518,038	1,827,071
Bills and notes overdue and unpaid		•••	•••		3,449,083 47,895	5,315,637	5,027,838
Accounts overilrown	•••	•••	•••	••• 1	180,143	30,000 328,669	53,435
Loans and advances	•••	•••	•••		4,054,910	5,135,070	372,627
Other debts not included in foregoing	•••	•••	•••	:::	557,471	854,600	6,160,385 679,711
LIABILITIES TO THE PU		•••	•••				075,777
MADIMITES TO THE I U	PPIC.			i			
Notes outstanding	•••	•••	•••		1,466,817	1,583,816	1,155,238
Deposits fixed	•••	•••	•••		5,046,734	5,519,239	4,712,029
Deposits floating	•••	•••	•••		10,022,950	11,358,414	6,847,096
Balances due to other banks, &c	•••	** 1	•••		2,003,797	4,982,185	7,131,831
Bills payable	•••	•••	•••		50,142	69,364	45,990
Liabilities other than the foregoing	•••	•••	•••		240,787	239,907	819,791

⁽a) Seo Note (a) on page 418 respecting rebates of, and exemptions from, duty.
(b) If the produce of South Africa and imported overland, Free.
(c) If containing more than 50% of proof spirit, rated as spirit.
(d) There was also a registration fee of \$\frac{1}{2}\text{of at al. on imports of diamonds under the same Act (48 of 1882), the amount received being £67 during the year ended 30th June, 1903.
(e) Amount paid into the Treasury for the year ended 30th June, 1903.

No. 29.—Number of Depositors' Accounts opened and closed and Amount Deposited and Withdrawn at the Government and Private Savings Banks in each of the Years 1901, 1902, and 1903, with the Number of Accounts remaining open, and the Amount standing to the Credit of Depositors at the end of each of those Years.

P			Number o	F	Amount.				
SAVINGS BANKS.	YEARS.	Accounts opened during the Year.	Accounts closed during the Year.	Accounts open at end of Year.	Deposited during the Year.	Withdrawn during the Year.	Standing to Credit of Depositors (including Interest credited).		
Post Office Savings Bank (Years ended 30th June).  Cape of Good Hope (	1901 1902 1903	31,418 35,103 33,031	19,477 25,443 29,854	82,753 92,413 95,590 6,604	£ 2,238,206 2,651,556 2,499,964 114,978	£ 1,824,634 2,509,054 2,750,113 92,873	£ 2,510,764 2,726,074 2,548,410 223,370		
Savings Bank (Years ended 31st December).  King William's Town Savings Bank (Years ended 31st December).	1902 1903 1901 1902 1903	)	stated. $\left\{  ight.$	6,801 7,008 1,875 1,803 1,803	116,330 110,241 29,228 29,085 26,283	117,726 119,601 19,963 30,864 26,675	229,678 228,179 85,381 86,650 86,348		

No. 30.—Number of Letters, &c., Despatched from Cape Town to England, Postal Revenue and Expenditure, and Number and Amount of Money Orders issued, &c., in each of the Years 1901, 1902, and 1903.

		Mails Des					Money	Orders.			
			om General Cape Town.	Revenue, Postal.	Expenditure, Postal.	Issued in	n Colony.	Drawn o	wn on Colony.		
		Letters.	Papers and Books.			Number.	Amount.	Number.	Amount.		
		No.	No.	£	£		£		£		
1901		6,742,000	2,639,700	483,981	426,735	478,185	1,627,293	323,909	1,073,386		
1902		5,378,035	3,802,102	498,953	479,313	527,424	1,768,487	378,885	1,199,366		
1903	•••	6,360,000	3,952,464	513,227	513,968	561,549	1,789,084	436,519	1,336,374		

No. 31.—Number of State Telegraph Offices, Length of Lines, Number of Messages Transmitted, Cost of Construction, and Revenue and Expenditure, in each of the Years 1901, 1902, and 1903.

		Number	Leng	gth of	Number of	Actual Cost	Re	venue.	
YEAR	s.	op Oppices,	Line.	Wire.	Messages Transmitted. (a)	of Construction.	Cash.	Value of Government Traffic.	Expenditure.
			Miles.	Miles.		£	£	£	£
1901	•••	501	7,470	23,431	4,242,610	673,948	276,323	204,461	251,113
1902		530	7,634	25,028	4,439,459	758,631	327,673	175,113	281,626
1903		528	7,812	29,774	3,946,619	888,421	260,898	189,802	251,312
					T	ĺ		]	

(a) Including Government messages.

No. 32.—STATISTICS of GOVERNMENT RAILWAYS for each of the Years 1901, 1902, and 1903.

	Gov	/ERNM	ENT ]	RAILW	AY8.				1901.	1902.	1903.
Length of line ope	en on 3	lst De	cembe	r	•••			Miles	2,135	2,318	2,516
Capital expended				•				£	22,469,389	24,031,778	25,737,182
•		<b>,</b>	•••	•••	•••	•••	•••	~			
Number of passen	gers co	aveyed	<b>.</b>	•••	•••	•••	•••	No.	15,433,716	19,428,888	(a)22,294,779
Tonnage of Goods	convey	ed	•••	•••	•••	Tons	of 2,00	00 lbs.	1,702,868	2,177,805	(a) 2,464,575
Train miles run	•••	•••	•••	•••	•••	•••	•••	No.	10,388,468	12,318,639	12,701,077
Receipts ;											
Coaching traffic	·	•••	•••	•••	•••	•••	•••	£	962,842	1,469,046	1,634,107
Goods	•••	•••	•••	•••	•••	•••	•••	**	2,740,164	3,710,834	3,597,397
Miscellaneous	•••	•••	•••	•••	•••	•••	•••	"	149,865	111,747	98,364
	To	TAL	•••	•••	•••	•••	•••	n	3,852,871	5,291,627	5,329,868
77		Con also	. 1!		4.9		•		1.001	2410	
Earnings per mi			aing	ranwa	y tereg	graph r	ecerpts	) £	1,831	2,410	2,205
,, ,, tr	ain mile	···	•••	•••	•••	•••	•••	•••	7s. 5d.	8x. 7·1d.	8s. 4·7d.
WORKING EXPENS	SES:										
Maintenance	•••	•••	•••	•••	•••	•••	•••	£	584,195	815,232	678,759
Locomotive pow	er	•••	•••	•••	•••	•••	•••	,,	1,469,364	1,938,450	2,008,267
Traffic expenses	•••	•••	•••	•••	•••	•••	•••	,,	643,976	818,593	971,179
Cartage	•;•	•••	•••	•••	•••	•••	•••	"	62,836	80,972	93,149
Railway Sick Fu	ınd	•••	•••	•••	•••	•••	•••	.,	29,419	29,580	37,214
New works and	relaying	g and :	regrad	ling ol	d lines	·	•••	,,	-		304,031
Additional rollin	g stock	, work	shops	stear	nsheds	, &c.	•••			_	252,498
Other charges		•••	•••	•••	•••	•••	•••	,,	85,781	96,429	177,493
	Тот	A?,		••	•••	•••	•••	,,	2,875,571	3,779,256	4,522,590
					•••	•••	•••	£	1,367	1,721	1,871
Expenses per mil	le open	•••	•••	•••					5s. 6·4d.	6s. 1·6d.	7s. 1.5d.
•	le open in mile				•••	•••	•••	}			
	in mile	•••			•••	•••	•••				
", ", trai	in mile	•••			•••	•••	•••	No.	6 <b>3</b> 5	883	648
" " trai	in mile	•••	ember	:				No.	5 <b>3</b> 5 620	583 623	648 673

Note.—There were in addition, 330 miles of private railway open for traffic at the end of 1901 and 1902, and 403 miles at the end of 1903. No complete particulars as to traffic, &c., are available.

(a) Excluding duplicate and triplicate entries of traffic carried over two or more systems.

No. 33.—NUMBER of TITLES to LAND issued, EXTENT of LAND for which TITLES were issued, and AMOUNT of PURCHASE MONEY PAID and of ANNUAL QUIT RENT PAYABLE in each of the Years 1901, 1902, and 1903; and EXTENT of CROWN LAND remaining unalienated at the end of each of those Years.

Y	EABS.		Titles to Land issued.	Extent of Land for which Titles were issued.	Purchase Money realised.	Annual Quit Rent Payable.	Extent of Land unalienated at end of Year (including Native Reserves and Commonages, &c.). (a)
1901			No. 1,277	Acres. 100,413	<b>£</b> 48,669	£ 607	Acres. 48,210,522
1902	•••	•••	453	79,133	15,877	408	48,131,389
1903	•••	•••	1,380	853,587	11,201	1,827	47,277,802

(a) Including the extent of farms transferred to, resumed by, and surrendered to the Government.

No. 34.—ESTIMATED PRODUCE of the PRINCIPAL CROPS, &c., for the Years ended 31st May, 1899, and 31st March, 1904.

								Prop	OUCE.
	Pri	NCIPA	L CRO	)P8, &	c.			1898-9. (a)	1903-4 (Census).
Wheat							Bushels	2,220,747	1,701,800
Oats	··· ·	•••	•••	•••	•••	•••	"	1,810,611	2,427,007
Barley		•••	•••	•••	•••	•••	,,	830,730	920,464
Rye		•••	•••	•••	•••	•••	"	304,491	281,426
Maizo (Mealies	) .	•••	•••	•••	•••	•••	"	2,857,809	3,395,126
Kafir Corn				•••	•••	•••	"	2,006,601	975,589
Potatoes (other	than S	weet	Potat	oes)	•••	•••	"	1,201,038	1,882,934
Sweet Potatoes	3 ·	•••	•••	•••	•••	•••	,,	h (	420,577
Tobacco	•••	•••	•••	•••	•••	•••	Lbs.	Not stated.	5,309,389
Vines: Vinestocks		···		••		•••	No. Gallons	4,824,432	77,893,187
Wine (Red Brandy or			•••	•••	•••	•••	))	1,107,344	5,686,672 1,534,070
Raisins and Cu	rrants	•••	•••	•••	•••	•••	Lbs.	Not stated.	1,838,325
Mohair	•••	•••	•••	•••	•••	••	17	6,707,379	8,956,629
Ostrich Feathe	rs .	•••	•••	•••	•••	•••	17	278,167	389,051
Wool	•••	•••	•••	•••	•••	•••	17	85,179,900	42,244,731

(a) The above figures for 1898-9 are exclusive of the produce of the Vryburg Division of British Bechuanaland.

No. 35.—Number of each Kind of Live Stock in each of the Years ended 31st May, 1899, and 31st March, 1904.

								1	NUMBER OF	LIVE STOCK.
	Di	SCR1	PTION	of Li	VE STO		•	May, 1899. (a)	March, 1904 (Census).	
Horses									387,824	255,060
Mules and	Asses	•••	•••	•••	•••	•••	•••		90,379	164,903
Cattle	•••		•••	•••	•••	•••	•••	•••	1,077,044	1,954,390
Sheep	•••	•••	•••	•••		•••	•••		(b) 11,268,902	11,818,829
Goats	•••	•••	•••	•••		•••	•••		(b) 5,428,955	7,162,463
Pigs	•••		•••	•••		•••			245,947	385,945
Ostriches	•••		•••	•••	•••	•••	•••		260,672	357,970
Dogs -	•••	•••	•••	•••	•••	•••	•••		_	389,918

⁽a) The above figures for 1898-9 are exclusive of the number of each kind of Live Stock in the Vryburg Division of British Bechnanaland.

(b) Number on 31st December, 1902.

21405 1

No. 36.—Number of Coal, Copper, Diamond, and Gold Mines, Number of Workpeople usually Employed therein, and Annual Production in each of the Years 1901, 1902, and 1903.

Mines,	1901.	1902.	1903.
COAL MINES:  Number of Employés:  White  Native	128 ,2,460 205,810 16s. 11d. to 18s. 7d.	141 2,055 185,424 16s. 4d. to 18s. 7d.	131 2,169 207,193 16s. 9d. to 18s. 2d.
Copper Mines :   Number of Mining Centres	4 302 1,724 50,798	4 306 1,704 30,684	320 1,901 286,279
DIAMOND MINES:  Kimberley: Number of Mines in the Kimberley Division Number of Employés: White Native  Weight of Diamonds produced £	4 1,680 6,292 2,747,283 5,258,789	4 1,697 6,607 2,447,816 4,819,769	4 1,874 7,273 2,392,891 4,577,638
GOLD MINES:  Number of Mines	1 78 302	1 26 67	Nil.

No. 37.—Average Market Prices of Provisions, Labourers' Clothing, &c., at the Cape, East London, and Kimberley, in November of each of the Years 1901, 1902, and 1903.

[From returns furnished by the Civil Commissioners to the Cape Government.]

		CAPE.		EA	st Lond	ox.	ĸ	imberle	Y.
Provisions, Clothing, &c.	1901.	1902.	1903.	1901.	1902.	1903.	1901.	1902.	1903.
Bacon per Lb. Beef per Bottle Beer, English per Bottle , Colonial per Gallon Brandy per Gallon Brandy per Lb. Butter, Fresh ,	## 1 0 9 6 1 0 9 0 1 1 0 9 0 1 1 0 0 0 1 1 0 0 0 1 1 0 0 0 1 1 0 0 0 0 0 0 0 0 0 0 0 0 0 0 0 0 0 0 0 0	d. 4 1 1 6 6 0 9 0 9 0 0 1 1 1 1 1 0 6 0 9 0 9 9 1 1 0 0 1 1 0 0 0 1 1 0 0 0 0	0 10 10 10 10 10 10 10 10 10 10 10 10 10	d. 1 6 1 0 1 1 3 1 0 0 4 1 3 2 0 0 1 1 0 3 1 1 0 0 3 1 1 0 0 3 1 1 0 0 0 1 1 0 0 0 1 1 0 0 0 1 1 0 0 0 1 1 0 0 0 1 1 0 0 0 1 1 0 0 0 1 1 0 0 0 1 1 0 0 0 1 1 0 0 0 1 1 0 0 0 1 1 0 0 0 1 1 0 0 0 1 1 0 0 0 1 1 0 0 0 0 1 1 0 0 0 0 1 1 0 0 0 0 1 1 0 0 0 0 1 1 0 0 0 0 1 1 0 0 0 0 1 1 0 0 0 0 0 0 0 0 0 0 0 0 0 0 0 0 0 0 0 0	d. 1 4 1 1 0 0 9 16 6 8 0 0 9 14 6 6 1 1 6 6 5 0 9 10 6 6 4 0 0 9 10 6 6 4 0 0 9 10 6 6 4 0 0 1 6 6 6 6 6 6 6 6 6 6 6 6 6 6 6 6 6	d. 3 1 1 0 0 54 16 0 3 1 4 6 0 0 24 0 0 4 0 11 0 23 0 11 0 23 1 74 1 6 9 10 1 7 7 5 9 4 10 1 5 9 10 1 5 9 10 1 5 9 10 1 5 9 10 1 6 9 10 1 7 5 9 10 1 7 5 9 10 1 7 5 9 10 1 8 5 9 10 1 8 5 9 10 1 8 5 9 10 1 8 5 9 10 1 8 5 9 10 1 8 5 9 10 1 8 5 9 10 1 8 5 9 10 1 8 5 9 10 1 8 5 9 10 1 8 5 9 10 1 8 5 9 10 1 8 5 9 10 1 8 5 9 10 1 8 5 9 10 1 8 5 9 10 1 8 5 9 10 1 8 5 9 10 1 8 5 9 10 1 8 5 9 10 1 8 5 9 10 1 8 5 9 10 1 8 5 9 10 1 8 5 9 10 1 8 5 9 10 1 8 5 9 10 1 8 5 9 10 1 8 5 9 10 1 8 5 9 10 1 8 5 9 10 1 8 5 9 10 1 8 5 9 10 1 8 5 9 10 1 8 5 9 10 1 8 5 9 10 1 8 5 9 10 1 8 5 9 10 1 8 5 9 10 1 8 5 9 10 1 8 5 9 10 1 8 5 9 10 1 8 5 9 10 1 8 5 9 10 1 8 5 9 10 1 8 5 9 10 1 8 5 9 10 1 8 5 9 10 1 8 5 9 10 1 8 5 9 10 1 8 5 9 10 1 8 5 9 10 1 8 5 9 10 1 8 5 9 10 1 8 5 9 10 1 8 5 9 10 1 8 5 9 10 1 8 5 9 10 1 8 5 9 10 1 8 5 9 10 1 8 5 9 10 1 8 5 9 10 1 8 5 9 10 1 8 5 9 10 1 8 5 9 10 1 8 5 9 10 1 8 5 9 10 1 8 5 9 10 1 8 5 9 10 1 8 5 9 10 1 8 5 9 10 1 8 5 9 10 1 8 5 9 10 1 8 5 9 10 1 8 5 9 10 1 8 5 9 10 1 8 5 9 10 1 8 5 9 10 1 8 5 9 10 1 8 5 9 10 1 8 5 9 10 1 8 5 9 10 1 8 5 9 10 1 8 5 9 10 1 8 5 9 10 1 8 5 9 10 1 8 5 9 10 1 8 5 9 10 1 8 5 9 10 1 8 5 9 10 1 8 5 9 10 1 8 5 9 10 1 8 5 9 10 1 8 5 9 10 1 8 5 9 10 1 8 5 9 10 1 8 5 9 10 1 8 5 9 10 1 8 5 9 10 1 8 5 9 10 1 8 5 9 10 1 8 5 9 10 1 8 5 9 10 1 8 5 9 10 1 8 5 9 10 1 8 5 9 10 1 8 5 9 10 1 8 5 9 10 1 8 5 9 10 1 8 5 9 10 1 8 5 9 10 1 8 5 9 10 1 8 5 9 10 1 8 5 9 10 1 8 5 9 10 1 8 5 9 10 1 8 5 9 10 1 8 5 9 10 1 8 5 9 10 1 8 5 9 10 1 8 5 9 10 1 8 5 9 10 1 8 5 9 10 1 8 5 9 10 1 8 5 9 10 1 8 5 9 10 1 8 5 9 10 1 8 5 9 10 1 8 5 9 10 1 8 5 9 10 1 8 5 9 10 1 8 5 9 10 1 8 5 9 10 1 8 5 9 10 1 8 5 9 10 1 8 5 9 10 1 8 5 9 10 1 8 5 9 10 1 8 5 9 10 1 8 5 9 10 1 8 5 9 10 1 8 5 9 10 1 8 5 9 10 1 8 5 9 10 1 8 5 9 10 1 8 5 9 10 1 8 5 9 10 1 8 5 9 10 1 8 5 9 10 1 8 5 9 10 1 8 10 1 8 10 1 8 10 1 8 10 1 8 10 1 8 10 1 8 10 1 8 10 1 8	2. d. 6 1 0 1 0 1 0 1 0 1 0 1 0 1 0 2 0 2 0 0 0 0 0 0 0 0 0 0 0 0	2. d. 1 6 1 2 1 6 1 2 0 1 2 0 0 8 1 6 7 0 2 1 2 0 0 0 5 1 6 0 2 0 0 1 2 0 0 1 2 0 0 1 2 0 0 1 2 0 0 1 2 0 0 1 2 0 0 1 2 0 0 1 2 0 0 0 0	2. d. 1 3 1 2 1 1 0 12 0 1 2 0 1 0 6 1 0 6 1 0 7 0 10 0 5 1 0 0 1 0 0 1 0 0 1 0 0 1 0 0 1 0 0 1 0 0 1 0 0 1 0 0 1 0 0 1 0 0 1 0 0 1 0 0 1 0 0 1 0 0 1 0 0 1 0 0 1 0 0 1 0 0 1 0 0 1 0 0 1 0 0 1 0 0 1 0 0 1 0 0 1 0 0 1 0 0 1 0 0 1 0 0 1 0 0 1 0 0 1 0 0 1 0 0 1 0 0 1 0 0 1 0 0 1 0 0 1 0 0 1 0 0 1 0 0 1 0 0 1 0 0 1 0 0 1 0 0 1 0 0 1 0 0 1 0 0 1 0 0 1 0 0 1 0 0 1 0 0 1 0 0 1 0 0 1 0 0 1 0 0 1 0 0 1 0 0 1 0 0 1 0 0 1 0 0 1 0 0 1 0 0 1 0 0 1 0 0 1 0 0 1 0 0 1 0 0 1 0 0 1 0 0 1 0 0 1 0 0 1 0 0 1 0 0 1 0 0 1 0 0 1 0 0 1 0 0 1 0 0 1 0 0 1 0 0 1 0 0 1 0 0 1 0 0 1 0 0 1 0 0 1 0 0 1 0 0 1 0 0 1 0 0 1 0 0 1 0 0 1 0 0 1 0 0 1 0 0 1 0 0 1 0 0 1 0 0 1 0 0 1 0 0 1 0 0 1 0 0 1 0 0 1 0 0 1 0 0 1 0 0 1 0 0 1 0 0 1 0 0 1 0 0 1 0 0 1 0 0 1 0 0 1 0 0 1 0 0 1 0 0 1 0 0 1 0 0 1 0 0 1 0 0 1 0 0 1 0 0 1 0 0 1 0 0 1 0 0 1 0 0 1 0 0 1 0 0 1 0 0 1 0 0 1 0 0 1 0 0 1 0 0 1 0 0 1 0 0 1 0 0 1 0 0 1 0 0 1 0 0 1 0 0 1 0 0 1 0 0 1 0 0 1 0 0 1 0 0 1 0 0 1 0 0 1 0 0 1 0 0 1 0 0 1 0 0 1 0 0 1 0 0 1 0 0 1 0 0 1 0 0 1 0 0 1 0 0 1 0 0 1 0 0 1 0 0 1 0 0 1 0 0 1 0 0 1 0 0 1 0 0 1 0 0 1 0 0 1 0 0 1 0 0 1 0 0 1 0 0 1 0 0 1 0 0 1 0 0 1 0 0 1 0 0 1 0 0 1 0 0 1 0 0 1 0 0 1 0 0 1 0 0 1 0 0 1 0 0 1 0 0 1 0 0 1 0 0 1 0 0 1 0 0 1 0 0 1 0 0 1 0 0 1 0 0 1 0 0 1 0 0 1 0 0 1 0 0 1 0 0 1 0 0 1 0 0 1 0 0 1 0 0 1 0 0 1 0 0 1 0 0 1 0 0 1 0 0 1 0 0 1 0 0 1 0 0 1 0 0 1 0 0 1 0 0 1 0 0 1 0 0 1 0 0 1 0 0 1 0 0 1 0 0 1 0 0 1 0 0 1 0 0 1 0 0 1 0 0 1 0 0 1 0 0 1 0 0 1 0 0 1 0 0 1 0 0 1 0 0 1 0 0 1 0 0 1 0 0 1 0 0 1 0 0 1 0 0 1 0 0 1 0 0 1 0 0 1 0 0 1 0 0 1 0 0 1 0 0 1 0 0 1 0 0 1 0 0 1 0 0 1 0 0 1 0 0 1 0 0 1 0 0 1 0 0 1 0 0 1 0 0 1 0 0 1 0 0 1 0 0 1 0 0 1 0 0 1 0 0 1 0 0 1 0 0 1 0 0 1 0 0 1 0 0 1 0 0 1 0 0 1 0 0 1 0 0 1 0 0 1 0 0 1 0 0 1 0 0 1 0 0 1 0 0 1 0 0 1 0 0 1 0 0 1 0 0 1 0 0 1 0 0 1 0 0 1 0 0 1 0 0 1 0 0 1 0 0 1 0 0 1 0 0 1 0 0 1 0 0 1 0 0 1 0 0 1 0 0 1 0 0 1 0 0 1 0 0 1 0 0 1 0 0 1 0 0 1 0 0 1 0 0 1 0 0 1 0 0 1 0 0 1 0 0 1 0 0 1 0 0 1 0 0 1 0 0 1 0 0 1 0 0 1 0 0 1 0 0 1 0 0 1 0 0 1 0 0 1 0 0 1 0 0 1 0 0 1 0 0 1 0 0 1 0 0 1 0 0 1 0 0 1 0 0 1 0 0 1 0 0 1 0 0 1 0 0 1 0 0 1

No. 38.—Average Rates of Wages for various Descriptions of Labour in November, 1901, 1902, and 1903.

[From returns furnished by the Civil Commissioners to the Cape Government.]

		EUROPEAN,			Coloured.		
DESCRIPTION OF LABOUR.	Maximum.	Minimum.	Average.	Maximum.	Minimum.	Average.	
		gen ≃ rayeroni, nervi vi na	19	01.	·•		
Prædial: Farm Overseers, &c., with { Per } Board and Lodging { Month } Farm Servants , , , , , , , , , , , , , , , , , , ,	100s. 40s. 6s. 6d.	30s. 15s. 1s.	71s. 27s. 6d. 2s. 8d.	60s. 20s. 2s.	20s. 10s. 1s.	25s. 5d. 14s. 3d. 1s. 4d.	
Domestic (with Board and Lodging):  Males $\left\{\begin{array}{ccc} Per \\ Month \end{array}\right\}$ Females ,	140s. 60s.	20s. 15s.	49s. 3d. 28s. 6d.	60 <i>z.</i> 40 <i>z.</i>	10s. 6s.	23s. 9d. 14s. 3d.	
Trades (without Food): Carpenters and Joiners Per Day Masons and Bricklayers Tailors and Shoemakers Smiths and Wagonmakers ,,	16s, 16s, 15s, 15s, 6d,	8s. 8s. 5s. 7s. 6d.	10s. 10s. 11d. 8s. 10d. 10s. 1d.	}	Not stated.		
	1902.						
Prædial:  Farm Overseers, &c., with { Per }  Board and Lodging } Junth }  Farm Servants " " " Per Day	160s. 70s. 4s.	20s. 10s. 1s. 6d,	75s, 7d, 38s, 2d, 2s, 11d,	80s. 30s. 3s.	10s. 7s. 1s.	41s. 2d. 25s. 6d. 1s. 8d.	
Domestic (with Board and Lodging):	130s. 80s.	30s. 20s.	55x, 7d, 34x, 4d,	70s. 35s.	15s. 10s.	27s. 8d. 16s. 2d.	
Trades (without Food): Carpenters and Joiners Per Day Masons and Bricklayers Tailors and Shoemakers Smiths and Wagonmakers	17s. 6d. 17s. 6d. 15s. 17s.	5s. 8s. 6s. 6s. 6d.	11s, 7d, 11s, 6d, 9s, 11d, 11s, 6d,	}	Not stated.		
	<del></del>	<del></del>	19	03.			
Prædial: Farm Overseers, &c., with { Per } Board and Lodging } Month } Farm Servants " " Per Day Day Labourers, with Food Per Day	120s. 50s. 5s.	30s. 20s. 1s. 6d.	78s, 3d, 37s, 5d, 3s, 1d,	80s. 30s. 3s. 6d.	15s. 10s. 1s.	42s, 6d, 22s, 2d, 1s, 8d,	
Domestic (with Board and Lodging):  Males { Per Month } Females ,	160s. 70s.	30s. 20s.	55s, 9d, 32s, 1d,	80s. 43s.	10s. 8s.	25s. 9d. 16s. 11d.	
Trades (without Food): Carpenters and Joiners Per Day Masons and Bricklayers Tailors and Shoemakers Smiths and Wagonmakers	20s. 18s. 20s. 20s.	9s. 9s. 7s. Gs. 6d.	12s, 10d, 12s, 10d, 11s, 1d, 12s, 8d,	}	Not stated		

Note.—The average monthly rental of a labourer's cottage was as follows:—

	YEAR	ts.	į	IN THE C	OUNTRY.	In Tow		
1901				ži	đ. U	i	ស់	d.
02	••	••		36	0	1	59	3
03				37	9		62	8

21405—1 O 5

No. 39.—ABSTRACT of METEOROLOGICAL OBSERVATIONS taken at the ROYAL OBSERVATORY, CAPE PENINSULA, in each of the Years 1901, 1902, and 1903.

					URE OF TH		THE SHADE		RAINFALL (37 feet abore sca-level),			
Молтн	8.		19	01.	190	)2.	19	03.		allest who distincts and distincts with the same of		
			Absolute Maximum.	Absolute Minimum.	Absolute Maximum.	Absolute Minimum.	Absolute Maximum.	Absolute Minimum.	1901.	1902.	1903.	
January			Deg. Fah.	Deg. Fah. 51	Deg. Fah. 88	Deg. Fah. 50	Deg. Fah. 92	Deg. Fah.	Inches. 51	Inches.	Inches.	
February	•••	•••	99	49	94	53	92	54	0.6	0.5	0.2	
March	•••	•••	86	43	99	52	88	50	0.3	0.9	1.3	
April			92	44	90	44	87	41	0.7	2.5	2.2	
May	•••	•••	82	42	92	40	79	43	6.2	4.3	5.2	
June	•••	•••	85	37	75	40	72	39	1.4	4.6	6.8	
July		•••	78	39	77	39	74	38	5.1	4**	2.5	
August	•••		88	38	69	38	77	40	0.6	3.9	3.2	
September	•••	•••	85	42	72	44	87	41	2.0	6.0	2.3	
October	•••		89	42	84	49	78	38	0.8	4.7	3.7	
November			95	50	90	48	86	46	2.2	0.8	0.3	
December	•••		88	54	91	46	91	50	0.3	0.3	0.4	
FOR THE Y	EAR		99	37	99	38	92	38	25.6	33.7	29.9	

## BASUTOLAND.

No. 1.—Area, and Population of each Sex, according to the Census taken in each of the Years 1891 and 1904.

AREA.	YEARS.		iite.	Coloured,		TOTAL.		TOTAL.
	•	Males.	Females.	Males.	Females.	Males.	Females.	
Sq. Miles.	1891 (Census)	343 520	235 375	105,205 163,353	113,119	105,548 163,873	113,354 184,975	218,902 348,848

Note.-No Census of the population was taken in 1901, owing to the War.

No. 2.—Number of Schools and of Scholars on the Rolls and in Average Attendance, together with the Expenditure of such Schools, in each of the Years ended 30th June, 1902, 1903, and 1904.

			Number of	NUMBER OF	NUMBER OF SCHOLARS,				
30T	n Jun	£.	Schools,	On the Rolls.	In average attendance.	EXPENDITURE			
1902	•••		197	13,021	9,057	£ 5,213			
1903		•••	206	14,171	10,024	6,661			
1904	•••	•••	217	13,660	10,401	6,313			

No. 3.—TOTAL GROSS AMOUNT of the PUBLIC REVENUE and EXPENDITURE in each of the Years ended 30th June, 1902, 1903, and 1904.

	1902.	1903.	1904.
		Years ended 30th June	•
REVENUE	 £ 104,284	£ 101,399	£ 106,795
Expanditure	 64,810	76,272	72,394

No. 4.--Gross Amount of the various Branches of the Public Revenue and Expenditure during the Year ended 30th June, 1904.

Branches of Revenue.	GROSS AMOUNT.	Branches of Expenditure. Gross Amount.
Customs:	£ 35,882 60,528 2,983 3,727 133 3,542	Civil Establishment
TOTAL	106,795	TOTAL 72,394

Pubric	DEBT	•••		•••	Nil.
LUDBIU	DEDI	•••	•••	•••	1100

No. 5.—TOTAL VALUE of IMPORTS and EXPORTS in each of the Years 1902, 1903, and 1904.

YEARS.				Imports. (Years ended 31st March).	Exports. (Years ended 30th June).	
1902 1903 1904	· ···	•••		£ (a) 230,680 (a) 191,019 298,140	£ 166,894 258,927 (b) 127,057	

⁽a) Dutiable goods only. There was no record kept of free goods imported in years prior to 1903-4.
(b) It is stated in the Basutoland Report "that the exports, being entirely wool, stock and grain, are dependent on regular rains, which were wanting in the year 1903-4."

No. 6.—Value of Principal Articles Imported in each of the Years ended 31st March, 1903 and 1904.

Principal A	RTIOLES			1903. (a)	1904.		
				Years ended 31st March.			
Agricultural Implements				£ Not stated.	£ 4,390		
apparel, Slops, &c				11,635	26,690		
Corn, Grain, and Meal				Not stated.	24,630		
Cotton Manufactures				43,642	50,030		
Haberdashery &c				30,178	26,540		
Hardware				Not stated.	17,080		
Provisions, Oilmen's Stores	··· .			10,640	23,840		
Woollen Manufactures		··• ···		57,974	80,580		
TOTAL VALUE OF ALI	L DUTIAB	LE ART	icres }	(a) 191,019	298,140		

Note.—It is stated in the report for 1903-4 that there are no figures to enable the British and Foreign Imports to be exactly separated, but it is estimated that the relative proportion would be approximately 87½%. British Imports as against 12½% Foreign.

(a) Dutiable goods only.

No. 7.—QUANTITIES and VALUE of PRINCIPAL ARTICLES EXPORTED during each of the Years ended 30th June, 1903 and 1904.

							190	3.	1904.			
	PRINC	IPAL	Artic	LES.			Years ended 30th June.					
						•	Quantities.	Value.	Quantities.	Value.		
Wheat					•••	Lhs.	23,255,000	£ 81,847	3,228,200	£ 13,765		
Mealies						,,	12,158,800	55,015	2,461,600	10,106		
Kafir corn			•••			,,	5,171,200	22,888	356,400	2,444		
Meal (wheat	en)		•••			"	1,250,200	7,575	139,400	900		
Mealie meal	•••					,,	26,400	101	38,200	287		
Wool						.,	2,859,671	45,140	2,848,760	49,353		
Mohair						,.	396,710	11,455	399,577	12,386		
Live Stock:	Horses					No.	81	1,228	347	5,496		
	Cattle					,,	1,241	17,572	1.284	16,740		
Total	VALUE	OF A	LL ART	ricles	Expo	RTED	£258	,927	(a) £127,057			

⁽a) See note (b) to Table No. 5 on the previous page.

CUSTOMS TARIFF.—The South African Customs Union Tariff is in operation in Basutoland, and the Rates of Duty levied on various articles imported are the same as those in force in the Cape of Good Hope. For the rates levied on principal articles in 1903, see Cape of Good Hope, Table No. 27, pp. 418-420.

No. 8.—Number of Various Kinds of Live Stock according to the Census of 17th April, 1904.

Owned by	Horses.	Horned Cattle.	Sheep.	Goats.	Pigs.
Europeans	69 677	No. 3,478 209,883	No. 2,794	No. 1,625 Not stated.	No. 476
Тотаь	64,621	213,361	-	_	_

# ORANGE RIVER COLONY.

[A Proclamation was issued on the 24th May, 1900, annexing the Territories known as the Orange Free State, and directing that they should henceforth be known as the "Orange River Colony."]

No. 1.—Area, and Population of each Sex, according to the Census taken in each of the Years 1890 and 1904.

	İ				Populatio	OK .		,
AREA.	YEARS.	W	White.		Coloured,		TOTAL.	
		Males.	Females.	Males.	Females.	Males.	Females.	Total.
Sq. Miles. 50,000	{   1890 (Census)	01.761	37,145 61,658	67,791 127,133	61,996	108,362 208,894	99,141 176,151	207,503 385,045

Note.-No Census of the population was taken in 1901, owing to the War.

No. 2.—Total Gross Amount of Public Revenue and Expenditure in each of the Years ended 30th June, 1902, 1903, and 1904.

_	. 1902.	1903.	1904.
		Years ended 30th June	•
Revenue	£ 271,999	£ 956,535	£ 875,137
EXPENDITURE	235,170	839,922	807,300

No. 3.—Gross Amount of the Various Branches of the Public Revenue and Expenditure during the the Year ended 30th June, 1904.

BRANCHES OF REVENUE.	GROSS AMOUNT.	BRANCHES OF EXPENDITURE.	GROSS AMOUNT
Customs Duties and Excise  Land Revenue	£ 419,868 5,000 16,076 18,357 98,636 131,413 79,368 13,256 9,190 42,804 1,458 24,139 4,393 4,393 4,393 7,300	Lieutenant Governor and Councils Colonial Secretary's Department District Administration Treasury Customs Audit Master of the High Court Administration of Justice Prisons Revenue Services Medical Education Post Office and Telegraphs Survey and Mines Printing and Stationery Public Works Recurrent Extraordinary Deeds Office Agriculture Land Settlement Loans to Local Bodies Council Pensions and Grants Charges on Account of Public Debt Miscellaneous	£ 11,200 7,077 39,293 5,429 7,593 3,836 3,420 21,871 37,360 1,373 39,334 93,335 123,053 5,883 20,186 53,802 64,785 2,957 40,819 6,494 80,000 100,000 19,862 5,468 12,870
TOTAL	875,137	Тотаь	807,300



No. 4.—NATURE and AMOUNT of PUBLIC DEBT outstanding on 30th June, 1902, 1903, and 1904.

NATURE OF DEST.	AMOUNT OF PUBI	LIC DEBT OUTSTANDING	NG ON 30TH JUNE.
NATURE OF DEST.	1902.	1903.	1904.
Orange Free State Loan, 1884	 £ 15,000	£ 10,000	£ 5,000

Note.—See also Table No. 6, p. 436, respecting Imperial loans in respect of both the Transvaal and Orange River Colony.

No. 5.—Total Value of Imports and Exports (exclusive of Bullion and Specie) in each of the Years ended 30th June, 1903 and 1904.

	Y	EARS	ENDED	30тн	June.	Imports.	EXPORTS.
,	1903					 £ 2,459,582	£ 284,703
	1904	•••				 3,841,421	1,405,530

No. 6.—Total Value of Imports and Exports (exclusive of Bullion and Specie) from and to various Countries in each of the Years ended 30th June, 1903 and 1904.

	,							RTS.	Expo	RTS.
	C	COUNT	RIES.			,	1903.	1904.	1903.	1904.
						*,		***************************************		
Cape of Good Natal Transvaal Basutoland Southern Rh							£ 1,855,904 367,042 49,494 187,242	£ 3,011,655 625,625 143,685 59,986 470	£ 186,700 31,198 9,267 57,538	£ 1,169,806 35,337 99,137 100,837 413
	Total	•••		•••	•••		2,459,682	3,841,421	281,703	1,405,530

Note.—The figures given above for each Country include the value of goods in transit via that Country—the Countries of origin and ultimate destination of the goods cannot be stated.

No. 7.—QUANTITIES and VALUE of PRINCIPAL ARTICLES (exclusive of BULLION and SPECIE) IMPORTED in each of the Years ended 30th June, 1903 and 1904.

	190	1903.				
PRINCIPAL ARTICLES.	Years ended 30th June.					
i	Quantity.	Value.	Quantity.	Value.		
pparel and Slops	343,048 	£ 132,854 30,365 17,521 139,732 128,642 35,518 13,309 2,974 32,489 1,069 22,938 149,532 22,474 17,639 32,546 16,320 13,683 72,647 249,572 360,601	386,969  557,131 2,603,025 1,156,655 8,931,837	£ 129,290 29,616 26,122 64,440 109,705 25,562 42,927 13,129 35,987 14,123 16,669 117,227 23,235 18,118 29,573 35,331 32,818 108,943 325,777 357,865		

No. 7.—QUANTITIES and VALUE of PRINCIPAL ARTICLES (exclusive of Bullion and Specie) IMPORTED in each of the Years ended 30th June, 1903 and 1904—continued.

		190	03.	190	4.
PRINCIPAL ARTICLES.	!	,	Years ended	30th June.	
		Quantity.	Value.	Quantity.	Value.
Hardware &c	Value.	= -	£ 142,314 13,629 38,602 16,874	-   -   -	£ 175,195 14,798 55,585 49,881
Cattle	No. " " Value.	1,209 63 —	17,139 917 — (a) 3,608	2,965 855 27,146 —	37,787 19,515 34,286 841,730
Meats: Fresh Beef and Chilled or Frozen Beef	Lbs.  Value.  " " " " " " " " " " " " " " " " " "	2,274,827  ———————————————————————————————————	60,233 14,403 33,610 10,855 21,833 8,158 15,288 62,099 17,353 24,435 13,270 26,775 66,291 11,433 96,968	4,488,637  1,470,063	57,778 40,757 14,890 29,093 17,975 20,416 5,550 19,970 53,112 27,776 29,816 16,777 42,364 26,868 11,546 133,955
TOTAL VALUE OF ALL ART IMPORTED (EXCLUSIVE BULLION AND SPECIE)	or }	£2,48	59,682	£3,84	1,421

⁽a) Including Kafir Picks and Hoes.

No. 8.—QUANTITIES and VALUE of PRINCIPAL ARTICLES (exclusive of BULLION and SPECIE) EXPORTED in each of the Years ended 30th June, 1903 and 1904.

	19	903.	1904.			
PRINCIPAL ARTICLES.	Years ended 30th June.					
	Quantities.	Value.	Quantities.	Value.		
Blankets and Sheets or Rugs, Cotton or Woollen, &c	66,329 — — — — — — — 66 387 182,163 382,901 — — 5,467,799	### 30,479  85,869 6,976 2,498  904 828 389 1,121 14,586 57 3,622 100,066	255,034 — 44,388 1,544 583 14,207 3,991,231 1,484,322 — 13,505,219	£ 36,404 766,697 17,887 16,542 29,864 27,246 20,178 16,183 16,297 12,463 34,992 12,392 23,985 258,197		
TOTAL VALUE OF ALL ARTICLES EXPORTED (EXCLUDING BULLION AND SPECIE)	£28	4,703	£1,405,580			

#### ORANGE RIVER COLONY.

CUSTOMS TARIFF.—The South African Customs Union Tariff is in operation in the Orange River Colony, and the rates of duty levied on various articles imported are the same as those in force in the Cape of Good Hope. For the rates levied on principal articles in 1903, see Cape of Good Hope, Table No. 27, pp. 418-420.

No. 9.—NUMBER OF DEPOSITORS' ACCOUNTS OPENED and CLOSED, and AMOUNT DEPOSITED and WITHDRAWN at the POST OFFICE and SOUTH AFRICAN CONSTABULARY SAVINGS BANKS in each of the Undermentioned Periods from 1897 to 1904, with the Number of Accounts remaining open and the Amount standing to the Credit of Depositors at the end of each of those Periods.

					DEPO	sitors' Acco	ounts.		AMOUNT.	
	Period.					Closed.	Remaining open at the end of each Period.	Deposited.	Withdrawn.	Standing to Credit of Depositors at the end of each Period.
		-				P	OST OFFICE S	SAVINGS BAN	ıĸ.	
15th Oc	t., 1897, to	31st D	ec., 1898		No. 1,632	No. 401	No. 1,231	£ 34,634	£ 14,935	£ 19,699
lst Jan	., 1899, to	,,	1899		464	791	904	19,185	31,999	6,885
**	1900, to	30th Se	pt., 1900		_	20	884	115	401	6,599
1st Oct.	., 1900, to	30th Ju	ne, 1901		651	155	1,380	27,359	6,499	27,459
1st July	y, 1901,	"	1902		1,834	942	2,272	82,964	43,056	67,367
"	1902,	,,	1903	•••	3,613	2,164	3,721	15 <b>3</b> ,303	108,092	112,578
,,	1903,	"	1904		4,544	3,334	4,931	224,235	179,632	157,180
						South Af	RICAN CONST.	ABULARY SA	VINGS BANK.	
lst Jul	y, 1901, to	30th Ju	ne, 1902	•••	1,495	229	1,266	66,381	9,118	57,263
,,	1902,	"	1903	•••	183	1,167	282	18,775	60,916	15,122
,,	1903,	11	1904	•••	56	216	122	4,286	13,575	5,833

(a) Including Interest credited.

RAILWAYS.—For information respecting the South African Central Railways, see under Transvaal, Table No. 17, p. 447.

[A PROCLAMATION was issued on the 1st September, 1900, annexing the Territories known as the South African Republic, and directing that they should henceforth be known as the "Transvaal."]

No. 1.—AREA, and POPULATION of EACH SEX, according to the CENSUS of April 17th, 1904.

		:	,			Populati	on.	,	
YEAR.		AREA.	Wì	White.		Coloured.		Total.	
			Males.	Females.	Males.	Females.	Males,	Females.	
	AND ASSESSED TO SERVICE AND ASSESSED TO SERVICE AND ASSESSED TO SERVICE AND ASSESSED TO SERVICE AND ASSESSED TO SERVICE AND ASSESSED TO SERVICE AND ASSESSED TO SERVICE AND ASSESSED TO SERVICE AND ASSESSED TO SERVICE AND ASSESSED TO SERVICE AND ASSESSED TO SERVICE AND ASSESSED TO SERVICE AND ASSESSED TO SERVICE AND ASSESSED TO SERVICE AND ASSESSED TO SERVICE AND ASSESSED TO SERVICE AND ASSESSED TO SERVICE AND ASSESSED TO SERVICE AND ASSESSED TO SERVICE AND ASSESSED TO SERVICE AND ASSESSED TO SERVICE AND ASSESSED TO SERVICE AND ASSESSED TO SERVICE AND ASSESSED TO SERVICE AND ASSESSED TO SERVICE AND ASSESSED TO SERVICE AND ASSESSED TO SERVICE AND ASSESSED TO SERVICE AND ASSESSED TO SERVICE AND ASSESSED TO SERVICE AND ASSESSED TO SERVICE AND ASSESSED TO SERVICE AND ASSESSED TO SERVICE AND ASSESSED TO SERVICE AND ASSESSED TO SERVICE AND ASSESSED TO SERVICE AND ASSESSED TO SERVICE AND ASSESSED TO SERVICE AND ASSESSED TO SERVICE AND ASSESSED TO SERVICE AND ASSESSED TO SERVICE AND ASSESSED TO SERVICE AND ASSESSED TO SERVICE AND ASSESSED TO SERVICE AND ASSESSED TO SERVICE AND ASSESSED TO SERVICE AND ASSESSED TO SERVICE AND ASSESSED TO SERVICE AND ASSESSED TO SERVICE AND ASSESSED TO SERVICE AND ASSESSED TO SERVICE AND ASSESSED TO SERVICE AND ASSESSED TO SERVICE AND ASSESSED TO SERVICE AND ASSESSED TO SERVICE AND ASSESSED TO SERVICE AND ASSESSED TO SERVICE AND ASSESSED TO SERVICE AND ASSESSED TO SERVICE AND ASSESSED TO SERVICE AND ASSESSED TO SERVICE AND ASSESSED TO SERVICE AND ASSESSED TO SERVICE AND ASSESSED TO SERVICE AND ASSESSED TO SERVICE AND ASSESSED TO SERVICE AND ASSESSED TO SERVICE AND ASSESSED TO SERVICE AND ASSESSED TO SERVICE AND ASSESSED TO SERVICE AND ASSESSED TO SERVICE AND ASSESSED TO SERVICE AND ASSESSED TO SERVICE AND ASSESSED TO SERVICE AND ASSESSED TO SERVICE AND ASSESSED TO SERVICE AND ASSESSED TO SERVICE AND ASSESSED TO SERVICE AND ASSESSED TO SERVICE AND ASSESSED TO SERVICE AND ASSESSED TO SERVICE AND ASSESSED TO SERVICE AND ASSESSED TO SERVICE AND ASSESSED TO SERVICE AND ASSESSED TO SERVICE AND AS	Square Miles.							
1001 (0	Transvaal	111,196 (a)	179,723	119,604	523,012	446,377	702,735	565,981	1,268,716
1904 (Census) {	Swaziland	6,536	586	312	36,771	47,815	37,357	48,127	85,484
	Тотаь	117,732	180,309	119,916	559,783	494,192	740,092	614,108	1,354,200

Note,—No Census of the population was taken in 1901, owing to the War.

(a) Exclusive of the area (6,970 sq. miles) and population (estimated to be 80,403 persons in July 1903) of the Territories of Vryheid. Utrecht, and Paulpietersburg which became part of Natal from 27th January, 1903.

No. 2.—Number of Births, Deaths, and Marriages of Europeans or Whites Registered during the Year ended 30th June, 1903.

			Eu	ROPEAN OR W	HITE.		
YEAR ENDED 30TH JUNE,		BIRTHS.					
	Males.	Females.	Total.	Mules.	Females.	Total.	MARRIAGES.
1903	2,513	2,381	4,891	2,080	1,075	3,155	3,758

Notes.—Particulars for prior years are not available.

There are no complete figures for Births, &c., amongst the Native Population.

IMMIGRATION.—592 Immigrants (including 502 servants and female clerks) from the United Kingdom were given assisted passages during the Year 1902-3. No further particulars of immigration are, at present, available.

No. 3 .- NUMBER of SCHOOLS, AVERAGE ENROLMENT of SCHOLARS, and AVERAGE ATTENDANCE during the Year ended 30th June, 1903.

	NUMBER OF	Average 1	Average		
Description of School.	Schools.	Males.	Females.	Total.	ATTENDANCE.
Government: Free (a)	309	Cannot l	be stated.	21,014	17,934
" Fee paying	22	733	846	1,579	1,405
Coloured	6	383	418	801	654
Private (Native)	201	Cannot	be stated.	(b) 12,659	Cannot be stated.
TOTAL	538		_	36,058	_

Notes.—Particulars for prior years are not available.

In addition to the Schools shown above, there was also the Normal College, Pretoria, with an average enrolment of 74.

At 25 Burgher Camp Schools (the last of which was closed in April, 1903) the average enrolment for part of the Year
1902-3 was 5,705 and the average attendance 4,480.

(a) Including 1 Manual Training School (Boys) with an average enrolment of 216 and an average attendance of 190.

(b) Total Number of Scholars.

No. 4.—Number of Persons Apprehended or Summoned, Convicted, and Acquitted during the Year ended 30th June, 1903.

Number of Persons Apprehen	DED OR SUMM	ONED   Reside   Native	nt Magistrates' ( Commissioners'	Courts Courts		40.555 1,514
	I	Number	of Persons Co	NVICTED.		NUMBER OF
<del></del>	For Offences against the Person.	For Offences against Property.	For Offences against Master and Servants Acts.	For other Offences.	TOTAL.	PERSONS ACQUITTED OR DISCHARGED.
In Inferior Courts: Resident Magistrates' Courts	2,042	2,565	3,426	25,227	33,260	6,065
Native Commissioners' Courts	126	58	, 251	862	1,297	179
In Superior Courts	114	121	-	36	271	(a) 140

Note.—Particulars for prior years are not available.
(a) Including five persons found insanc.

No. 5.—Total Amount of the various Branches of the Public Revenue and Expenditure during the Year ended 30th June, 1903.

BRANCHES OF REVENUE.	AMOUNT.	Branches of Expenditure.	AMOUNT
	£	(II) - () - (	£
stoms Receipts	2,176,658	The Governor	25,572
ning Revenue :	110 910	Secretariat :	9,519
Profit Tax	116,316 279,868	0.1	17,375
Prospecting Licenses	110,534	1 25 111 117 1	969,811
Other Mining Receipts	175,348	733	257,621
	117,707	Public Health, Asylum, and Hospital	102,574
legraphs conces and Trade Taxes :	111,101	Government Printing Office	104,459
Trading, Professional and Liquor		Surveyor-General	21,775
Licences	187,516	Asiatic Immigration	4,178
Auction	26,068	Other Expenditure	7,256
ntal Revenue	419,329	Legal Departments:	,
ansfer Duty	504,900	Attorney-General	21,597
amp Duties	209,223	Superior Courts	32,231
Companies' Capital Duty	77,715	Resident Magistrates	120,771
nd Revenue	128,139	Police and Prisons (see also "S. A. ]	397,687
nes and Court Fees	38,121	Constabulary")	•
ent of Government Properties	13,076	Other Expenditure	25,663
terest	21,549	Treasury:	-
iscellaneous	81,139	Treasurer, Revenue and Audit Offices	38,109
		Customs	39,315
		Post Office and Telegraphs	314,232
		Mines	103,142
		Native Affairs	110,493
		Agriculture	66,976
•		Grants-in-aid Immigration (see also under "Secretariat")	89,496
			8,467 (b) 926,244
		S. A. Constabulary Grants to Volunteer Corps	105,000
		Compensation to Natives for Surrender	•
		of Arms	67,027
		Contributions to Municipal Bodies in lieu of Rates	15,000
		Land Department	60,200
		Compensation to Hatherley Distillery (Co., Ltd. (first instalment)	76,875
		Adjustment of Deficiency on Orphan ! Chamber (a)	216,417
		Charges on Account of Public Debt	139,637
		Pensions and Gratuities	2,172
	-	Miscellaneous	113,224
TOTAL	4,683,206	Тотаь	4,611,115

⁽a) The Orphan Chamber Funds (i.e., the funds representing estates administered or invested by the Master of the Supreme Court) were found, on British occupation, to be insolvent. The sum given above represents the amount required to make good the deficiency with interest due thereon.

(b) Exclusive of expenditure from Imperial and other grants.

No. 5.—TOTAL AMOUNT of the various Branches of the PUBLIC REVENUE and EXPENDITURE during the Year ended 30th June, 1903-continued.

BRANCHES OF REVENUE.	AMOUNT.	BRANCHES OF EXPENDITURE.	AMOUNT.
Extra Receipts (a) Contributions from :  Orange River Colony :	744,303	Expenditure: From Loans (b)	1,527,596
S. A. Constabulary Other purposes	250,000 1,948	From Contributions from Orange River Colony and Imperial Government (See "Revenue"):	
Imperial Government: S. A. Constabulary, for period sub-1 sequent to 30th June, 1902	1,000,000	S. A. Constabulary Administration of Permit System and for the Transvaal and Orange	1,250,000 1,947
Imperial Grants: Not Repayable: S. A. Constabulary, for Year ended !		River Colony Enquiry Office From Imperial Grants:	·
30th June, 1902 Railways, for Year ended 30th June,	1,000,000 650,000	S. A. Constabulary Railways Repatriation	348,370 142,327 3,210,218
1902	5,000,000	Repayment of Imperial Grant-in-aid	3,000,000
Repatriation	3,000,000		

⁽a) Consisting of certain funds and investments belonging to the late Government, and of the surplus raised on liquidating the Post Office Savings Bank of the late Government.
(b) Exclusive of expenditure from loans on construction of Railways, which cannot be stated.

No. 6.—AMOUNT of PUBLIC DEBT of the TRANSVAAL and ORANGE RIVER COLONY.

A Loan of £35,000,000, in respect of both the Transvaal and Orange River Colony, was authorised under the provisions of Ordinance No. 31 of 1903, of which £30,000,000 was issued in 1902-3. The loan is guaranteed by the Imperial Treasury, and the Schedule to the Ordinance specifies that it shall be applied for the following purposes:—

I.—Existing liabilities of the Transvaal and Orange River Colony:  A. Deficit of the Transvaal, 1901-02 1,500,000  B. Former Debt of the South African Republic 2,500,000	£
C. Compensation to Loyalists in Cape Colony and Natal 2,000,000  II.—Acquisition of existing Railways in the Transvaal and Orange River Colony.	6,000,000 14,000,000
III.—Repatriation and Compensation in the Transvaal and Orange River Colony:   A. Advances by way of loan             3,000,000     B. Other charges               2,000,000	5,000,000
IV. New development in the Transvaal and Orange River Colony:  A. New Railways	10,000,000
Тотац	£35,000,000

Note.—This loan is repayable within 50 years from the date of issue, and is a charge on the General Revenue and Assets of the Colony.

No. 7.—TOTAL VALUE of IMPORTS and EXPORTS of MERCHANDISE and of BULLION and SPECIE in each of the the Years 1902 and 1903.

Years.		Imports, (a)			Exports.				
		Merchandise.	Bullion and Specie.	TOTAL.	Merchandise.	Bullion.	TOTAL.		
1902 1903		***	•••	£ 13,067,671 19,451,048	£ 1,905,254 (c) 2,343,949	£ 14,972,925 21,794,997	£ 191,744 380,664	£ 7,239,888 12,589,248	£ 7,431,632 12,969,912

⁽a) Exclusive of free importations for the use of the Field Force Canteen South African Garrison Institute and Officers' Messes, Burgher Relief Committee, Repatriation Department, Local Government or Military Stores, or Railway Materials imported as "Public Stores."

(b) The exports of Specie are not available.

(c) Including bronze (2,3051.)

No. 8.—Total Value of Imports (excluding Bullion and Specie) from various Countries in each of the Years 1902 and 1903.

	IMPORTS (excluding Bullion and Specie).				
Countries,	From and Viâ Natal.	From and Viâ Cape Colony.	From and Viâ Delagoa Bay.	Total.	
		19	002.		
United Kingdom	 £ 1,842,545	£ 3,501,113	£ 497,023	£ 5,840,681	
British Possessions	 184,698	52,345	14,266	251,309	
Foreign Countries	 472,232	607,460	323,378	1,403,070	
Orange River Colony	 	_	_	35,238	
Other South African Produce	 392,814	284,337	78,232	755,383	
Local Purchase (a)	 2,520,134	1,894,989	366,867	4,781,990	
TOTAL IMPORTS	 5,412,423	6,310,214	1,279,766	13,067,671	
		19	003.		
United Kingdom	 £ 3,275,175	£ 4,166,100	£ 1,190,519	£ 8,631,794	
British Possessions	 634,014	113,714	54,103	801,866	
Foreign Countries ,	 1,494,114	1,965,578	1,074,181	3,633,873	
Orange River Colony	 _	-	-	126,101	
Other South African Produce	 574,082	503,654	167,156	1,244,892	
Local Purchase (a)	 2,256,270	1,951,290	801,962	5,012,522	
TOTAL IMPORTS	 8,233,685	7,800,336	3,290,926	19,451.048	

No. 9.—QUANTITIES and VALUE of PRINCIPAL ARTICLES (including Bullion and Specie) IMPORTED from VARIOUS COUNTRIES during the Year 1903.

ARTICLES, AND COUNTRIES WHENCE IMPORTED.	Quantities.	Value.	ARTICLES, AND COUNTRIES WHENCE IMPORTED.	Quantities,	Value.
Agricultural Implements: United Kingdom Australian Common wealth Other British Possessions Germany United States Other Foreign Countries Local Purchase	- -	£ 52,075 3,471 1,261 5,751 18,942 429 57,681	Ale, Beer, and Cider: United Kingdom South African Produce { and Manufactures { Australian Commonwealth Germany Other Foreign Countries Local Purchase Total	Gallons. 89,987 46,749 1,878 45,570 6,552 87,396	£ 17,849 5,099 367 7,586 1,102 21,213 53,216
Kaffir Picks and Hoes: United Kingdom Foreign Countries Local Purchase  Total		3,040 52 1,456 4,548	Apothecary Wares and Chemicals: Aoids: United Kingdom Foreign Countries Local Purchase Total		2,142 528 757 3,427

Note .- See notes to this Table, page 444: --

Sec. 13. 12. 15. 15.

Netes.—See note (a) to the preceding Table respecting the exclusion of certain goods imported free of duty.

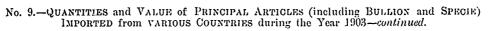
The destinations of the exports from the Colony cannot be stated. See Table No. 10.

(a) "Local Purchase" represents imported articles purchased at the Coast Ports, and it is stated in the original returns that, as regards Countries of origin, such imports are approximately in the same proportion as direct importations, it would follow that in 1902 and 1903, goods purchased locally may be taken to have been imported originally from the United Kingdom, British Possessions, and Foreign Countries in the same proportions as detailed above for the direct imports from those countries.

No. 9.—QUANTITIES and VALUE of PRINCIPAL ARTICLES (including BULLION and SPECIE) IMPORTED from VARIOUS COUNTRIES during the Year 1903—continued.

			es during the Tear 1905-		
ARTICLES, AND COUNTRIES WHENCE IMPORTED.	Quantities.	Value.	Articles, and Countries whence Imported.	Quantities.	Value.
Apothecary Wares and Chemicals—cont. Cyanida of Potassium. United Kingdom India Germany Belgium Local Purchase Total	2,825,246 3,600 1,717,380 52,120 435,640 5,033,986	£ 113,543 47 80,977 2,169 14,960 211,996	Boots and Shoes: United Kingdom South African Produce) and Manufactures Other British Possessions Germany Austria-Hungary United States Other Foreign Countries Local Purchase Total	1	£ 432,796 2,024 706 7,557 12,915 18,493 2,512 72,614 649,617
Other Chemicals and Toilet Articles: United Kingdom South African Produce   and Manufactures   Other British Possessions Germany France United States Other Foreign Countries Local Purchase Total	      	171,336 2,801 1,427 34,552 4,486 16,162 1,812 46,041 278,557	Butter: United Kingdom South African Produce } and Manufactures } Australian Commonwealth New Zealand Other British Possessions Holland Argentine Republic Other Foreign Countries Local Purchase	Lbs. 349,576 14,040 1,829,134 336,229 20,893 265,933 22,768 335,968 47,174 1,861,857	19,729 2,898 93,793 17,835 697 15,342 1,110 15,983 2,582 100,406
Apparel and Slops:  United Kingdom  South African Produce ( and Manufactures ( Other British Possessions Germany  Belgium  France  Austria-Hungary  United States  Other Foreign Countries  Local Purchase  Total		976,546 1,757 1,449 27,436 4,558 6,101 11,638 15,498 3,191 130,123	Butterine, Margarine, and Ghi: United Kingdom India Other British Possessions Holland Other Foreign Countries Local Purchase Total	5,119,642 	270,375 4,159 3,704 46 2,075 433 6,831 17,248
Bicycles, &c., and Accessories: United Kingdom British Possessions Germany Belgium United States Other Foreign Countries Local Purchase Total		180,512 518 21,958 1,979 8,769 2,014 27,060	Candles: United Kingdom India South African Produce   and Manufactures   Germany Belgium United States Other Foreign Countries Local Purchase Total	1.bs. 5,299,433 7,095 66,856 440,303 691,472 299,327 18,884 2,174,153 8,997,023	80,488 97 1,304 6,981 11,262 4,889 361 37,216
Bisouits: United Kingdom South African Produce and Manufactures Australian Commonwealth Dominion of Canada Foreign Countries Local Purchase Total	- - - - - - -	33,525 3,473 5,011 129 2,263 59,194 103,625	Carpets: United Kingdom British Possessions Germany Other Foreign Countries Local Purchase  Total  Carts, Carriages, and Waggons (including		69,703 1,027 1,319 1,438 691 10,002
Books, Printed: United Kingdom British Possessions Germany Holland United States Other Foreign Countries Local Purchase	-	37,593 883 2,069 2,454 2,990 219 19,060 65,208	Party: United Kingdom South African Produce and Manufactures Other British Possessions Germany United States Other Foreign Countries Local Purchase Total		101,677 77,710 4,142 14,425 51,533 2,315 52,199 304,001

Note.-See notes to this Table, page 444.



ARTICLES, AND COUNTIES WHENCE IMPORTED.	Quantities.	Value.	ARTICLES, AND COUNTRIES WHENCE IMPORTED.	Quantities.	Value.
Coal, Coke, and Patent Fuel: United Kingdom British Possessions Foreign Countries	Tons (of 2,240 Lbs.). 1,216 4,230 1,251	£ 2,603 3,573 1,475	Cyanide of Potassium. (Sec under Apothecaryware, &c.)	Lbs.	£
Local Purchase Total	7,194	9,018	Dynamite and other Explosives: United Kingdom South African Produce and Manufactures	315,610 359,150	11,862 17,150
Coffee:  Naw: United Kingdom British Possessions Germany Holland Java	<i>Lbπ</i> , 150,739 49,434 137,237 53,090 61,792	3,582 1,554 2,772 1,131 1,363	Germany Austria-Hungary Local Purchase  Total	626,795 44 735,517 2,037,116	28,822 4 29,101 86,939
United States Brazil Other Foreign Countries Local Purchase Total	61,792 94,790 715,944 87,376 3,933,720 5,284,122	1,721 9,457 1,831 62 368 85,779	Earthonware: United Kingdom British Possessions Germany	111	53,190 24 10,965
Ground:	Lbs.		Other Foreign Countries Local Purchase		3,132 12,205
United Kingdom South African Produce ! and Manufactures	48,816 157,074	2,215 7,407	Total		79,516
Other British Possessions Foreign Countries Local Purchase Total	3,008 72,515 864,836 1,146,249	2,640 25,977 38,357	Eggs: United Kingdom South African Produce	Dozen. 301,142 825,852	15,605 70,085
Total Coffee, Raw and I	Lbs.		Other British Possessions Denmark Madeira Other Foreign Countries	25,023 48,036 301,856 28,517	2,101 2,232 17,370 1,352
Ground 1	6,430,371	124,136	Local Purchase Total	319,462 1,849,888	16,765 125,513
Chicory: All Countries	Lbs. 379,277	4,306	Fish:		
Confectionery, Jams, and Preserves: United Kingdom South African Produce and Manufactures Australian Commonwealth Other British Possessions		58,633 14,962 6,233 382	Fresh: United Kingdom South African Produce Other British Possessions Foreign Countries Local Purchase	Lbs. 50,555 3,103,969 11,633 6,688 45,689	1,262 48,240 272 168 614
Germany United States Other Foreign Countries Local Produce	_	5,271 3,102 1,888 41,811	Total	3,218,534	50,556 
Total		132,282	Preserved and Dried: United Kingdom British Possessions	1,968,274 130,881	49,177 2,179
Cotton Manufactures: United Kingdom British Possessions Germany Holland Belgium	=	241,667 1,074 27,152 1,327 2,276	Germany	80,050	2,101 1,506 5,249 9,720 2,795 47,796
United States Other Foreign Countries Local Purchase		1,951 2,637 34,028	Total	4,807,567	120,523
Total	_	312,115	Flour, Wheaten:	Lbs.	0.140
Cutlery and Plated Ware: United Kingdom British Possessions Germany France United States Other Foreign Countries Local Purchase		70,101 231 8,829 1,853 2,877 1,330 7,140	United Kingdom South African Produce and Manufactures Australian Commonwealth Dominion of Canada Other British Possessions United States Other Foreign Countries Local Purchase	1,871,549 1,606,976 1,070,461 6,363,239 123,897 24,396,648 217,134 59,324,049	6,140 7,739 5,371 27,058 825 109,955 1,070 269,889
Total		91,391	Total	94,973,953	428,046

Note.—See notes to this Table, page 444.

No. 9.—QUANTITIES and VALUE of PRINCIPAL ARTICLES (including BULLION and SPECIE) IMPORTED from VARIOUS COUNTRIES during the Year 1903—continued.

	7	<del></del>	11		
ARTICLES, AND COUNTRIES WHENCE IMPORTED.	Quantities.	Value.	ARTICLES, AND COUNTRIES WHENCE IMPORTED.	Quantities.	Value.
Fodder, &c.:  Lucerne and Fodder:  United Kingdom South African Produce Other British Possessions Austria-Hungary United States Argentine Republic Local Purchase  Total		£ 32 20,336 1,866 2,459 7,247 3,687 98,715 131,362	Grain—cont. Oats: United Kingdom South African Produce New Zealand Dominion of Canada Other British Possessions United States Other Foreign Countries Local Purchase Total	Lbs. 685,955 6,411,096 2,672,900 579,488 534,611 1,454,205 704,878 31,961,840 45,205,033	£ 2,212 22,031 7,347 1,731 1,742 5,492 1,877 153,790
Oathay: United Kingdom Orango River Colony South African Produce Australian Commonwealth Foreign Countries Local Purchase Total	7.54, 31,162 2,818,762 57,093,365 101,370 411,337 4,453,202 64,912,718	97 13,242 215,634 310 1,175 11,930	Wheat: United Kingdom South African Produce Other British Possessions United States Other Foreign Countries Local Purchase Total	Lbs. 19,404 1,245,274 440,875 1,373,617 335,073 1,411,235	60 5,221 1,122 4,635 968 5,170
Fruit, Fresh: United Kingdom South African Produce Australian Commonwealth Other British Possessions Spain Other Foreign Countries Local Purchase Total	Lbs. 24,375 19,108,774 284,085 21,568 107,634 342,555 347,391 20,236,382	293 108,459 2,261 184 2,255 2,570 2,441 118,463	Groceries: United Kingdom South African Produce and Manufactures Other British Possessions Germany Lady United States Other Foreign Countries Local Purchase		82,097 3,368 2,346 3,654 1,297 26,632 2,437 82,543
Furniture and Cabinetware: United Kingdom		430,628 4,622 7,541 2,449 23,661 4,309 1,805 1,816 8,603 37,396 2,561 72,697 598,088	Habordashory and Millinery: United Kingdom Orange River Colony South African Produce and Manufactures India Other British Possessions Germany Holland France Austria-Hungary Japan United States Other Foreign Countries Local Purchase		975,778 3,177 7,568 10,180 204 44,989 2,087 23,845 3,007 2,555 6,873 4,366 116,546
Grain: Barley: United Kingdom South African Produce Other British Possessions Foreign Countries Local Purchase Total	Lbs. 89,736 338,855 17,752 36,973 388,199 866,515	646 1,523 124 219 1,522 4,034	Hardware: United Kingdom South African Produce and Manufactures Dominion of Canada Other British Possessions Sweden Germany Holland Belgium France	- - - - - - - - - - - - - - - - - - -	503,793 5,837 4,922 1,569 2,283 66,644 5,257 7,011 7,458 106,061
Mealies: United Kingdom Orange River Colony South African Produce British East Africa India Dominion of Canada United States Argentine Republic Local Purchase	1.bx, 302,784 2,023,564 44,473,446 98,538 2,038,776 1,648,039 21,134,269 14,183,725 37,105,503	995 6,551 173,661 424 7,092 5,353 57,936 34,014 127,480	Other States Other Foreign Countries Local Purchase  Total  Hats and Caps : United Kingdom British Possessions Upited States Other Foreign Countries Local Purchase	= - - - - - - - - - - - - -	96,110 96,110 96,110 2,867 6,708
•••	t		1-		

Note.—See notes to this Table, page 444.

1.16

No. 9.—QUANTITIES and VALUE of PRINCIPAL ARTICLES (including BUILLION and SPECIE) IMPORTED from VARIOUS COUNTRIES during the Year 1903—continued.

1	1			<del> </del>	
Articles, and Countries whence Imported.	Quantities.	Value.	ARTICLES, AND COUNTRIES WHENCE IMPORTED.	Quantities.	Value.
Iron and Steel: Galvanized and Corrugated Iron: United Kingdom Sweden Norway Germany United States Local Purchase Total		£ 245,153 1,155 1,488 13,165 6,222 111,041 378,174	Leather—cont. Other (See also "Boots and Shoes"): United Kingdom South African Produce and Manufactures Australian Commonwealth Other British Possessions Germany United States Other Foreign Countries Local Purchase	     	£ 53,735 8,310 1,988 6 411 7,770 2,943 1,649 26,125
Pipes: United Kingdom South African Produce and Manufactures of Other British Possessions Germany Austria-Hungary United States Local Purchase Total	-	48,116 5,694 93 2,198 42 7,033 12,157	Live Stock:  Cattle: Orange River Colony South African Produce Madagascar United States Argentine Republic Local Purchase Total	No. 531 4,548 2,208 3,809 4,209 5,267	9,486 69,447 11,738 26,813 28,518 48,980
Rod, Black, and Hoop Iron: United Kingdom Orange River Colony Germany France United States Other Foreign Countries Local Purchase	-	125,607 36 4,490 2,305 17,775 2,847 13,986	United Kingdom Orange River Colony South African Produce New Zealand Australian Comn, onwealth Argentine Republic Other Foreign Countries Local Purchase	No. 112 1,423 1,111 2 34 79 54 1,783	6,801 26,611 33,622 400 1,956 3,190 1,037 37,210
Jewellory and Precious Stones: United Kingdom British Possessions United States Other Foreign Countries Local Purchase  Total		116,006 811 3,916 1,992 9,189	Jules: United Kingdom Orange River Colony South African Produce Madagascar United States Brazil Argentine Republic Local Purchase	No. 30 190 351 440 20 1,143 139 2,368 4,681	200 2,850 5,319 4,224 240 16,996 2,230 32,993
Unmanufactured: United Kingdom South African Produce of and Manufactures of Australian Commonwealth United States Other Foreign Countries Local Purchase Total	-	8,376 1,563 954 1,473 907 3,740	Sheep and Gouts: Orange River Colony South African Produce Australian Commonwealth Now Zealand Foreign Countries Local Purchase Total	No. 6,387 74,347 7,073 510 1,126 8,126	10,374 84,868 10,723 420 1,677 12,051
Manufactured: Saddlery: United Kingdom South African Produce and Manufactures Other British Possessions Foreign Countries Local Purchase Total	- - - - - - -	45,232 4,514 520 1,328 15,427 65,021	Machinery: Agricultural: United Kingdom British Possessions United States Other Foreign Countries Local Purchase Total		21,320 162 7,404 1,204 10,120 40,210

Note.-See notes to this Table, page 444.

No. 9.—QUANTITIES and VALUE of PRINCIPAL ARTICLES (including BULLION and SPECIE) IMPORTED from VARIOUS COUNTRIES during the Year 1903—continued.

		<del>,</del>	s during the fear 1905		
ARTICLES, AND COUNTRIES WHENCE IMPORTED.	Quantities.	Value.	Articles, and Countries whence Imported.	Quantities.	Value.
Machinery—cont. Electrical: (a) United Kingdom British Possessions Germany United States Other Foreign Countries Local Purchases	- - - -	£ 57,596 185 36,558 22,013 2,059 1,891	Meats—cont. Preserved: United Kingdom Australian Commonwealth Other British Possessions Germany United States Other Foreign Countries Local Purchase	Lbs. 1,965,911 153,859 72,887 48,033 2,089,024 46,678 13,121,617	£ 71,139 4,424 1,319 2,749 62,433 2,353 328,015
Total	_	120,302	Total	17,498,009	472,432
Manufacturing: United Kingdom British Possessions Germany United States Other Foreign Countries Local Purchase Total	, <u>-</u> - -	100,529 1,114 17,839 11,341 936 17,281	Salt, smoked, and dried: United Kingdom British Possessions Foreign Countries Local Purchase Total	Lbs. 108,145 46,135 12,905 32,453	3,859 1,535 462 1,262 7,118
Mining: United Kingdom		926,393	Total Meats	Lbs. 78,743,455	1,358,789
British Possessions Germany Holland Belgium United States Other Foreign Countries Local Purchase Total		1,424 215,137 3,547 12,221 187,087 2,451 54,421 1,402,681	Milk, Preserved: - United Kingdom British Possessions Switzorland United States Foreign Countries Local Purchase	-	69,253 1,269 7,461 9,056 2,678 145,098
Other kinds:			Total	_	234,815
United Kingdom Orange River Colony Other British Possessions Germany United States Other Foreign Countries Local Purchase Total	- - - - - -	133,440 1,864 946 23,722 45,787 2,802 25,818	Paper of all kinds: United Kingdom British Possessions Germany United States Other Foreign Countries		69,508 152 12,768 3,323 2,049 11,146
Makel Markinson			Total		98,946
Total Machinery		1,946,612	Potatoes (see under "Vegetables").		
Malt: United Kingdom British Possessions Germany Austria-Hungary Other Foreign Countries Local Purchase Total	Lbs. 5,417,583 49,620 3,440,029 238,546 98,763 486,065 9,730,606	35,491 444 20,936 1,461 635 2,993	Seeds, Trees, and Plants: United Kingdom Orange River Colony South African Produce Dominion of Canada Other British Possessions France United States Other Foreign Countries		12,200 1,398 17,299 1,497 2,314 10,101 1,946 2,862
Meats: Fresh:	71.		Local Purchase		80,135 129,752
United Kingdom South African Produce Australian Commonwealth New Zealand Other British Possessions Russia United States Argentine Republic Other Foreign Countries Local Purchase	725,879 81,772 25,882,560 5,185,403 63,831 143,771 1,029,602 14,575,759 3,447 13,353,784	21,587 2,350 356,007 75,739 1,014 5,235 19,711 196,908 196 200,492	Soap of all kinds: United Kingdom South African Produce and Manufactures of Other British Possessions Foreign Countries Local Purchase		49,226 5,834 501 4,579 43,435
Total	61,045,808	879,239	Total	<u> </u>	103,575
	, <del></del>	F-A-2			

Note.—See notes to this Table, page 444.
(a) Exclusive of Electric Fittings to the value of £33,260.



No. 9.—QUANTITIES and VALUE of the PRINCIPAL ARTICLES (including BULLION and SPECIE) IMPORTED from VARIOUS COUNTRIES during the Year 1903—continued.

ARTICLES, AND COUNTRIES WHENCE IMPORTED:	Quantities.	Value.	ARTICLES, AND COUNTRIES WHENCE IMPORTED.	Quantities.	Value,
Spirits: Perfumed and Scented: United Kingdom Germany France Other Foreign Countries Local Purchase	Gallons. 3,658 1,697 1,268 282 988 7,893	£, 9,994 3,368 3,482 599 2,429	Tobacco—cont.  Mannfactured: Cigars: United Kingdom South African Produce and Manufactures India Other British Possessions Germany	No. 2,066,688 846,190 405,139 47,400 1,747,358	£ 21,317 3,280 1,203 137 9,967
Total  Liqueurs and Bitters: United Kingdom British Possessions France Other Foreign Countries Local Purchase	Gallons. 2,693 151 4,037 1,927 8,283	2,854 55 2,841 1,348 7,430	Germany	1,490,089 135,525 669,000 604,825 3,940,836 11,953,050	5,696 1,603 9,455 2,064 24,895
Other kinds: United Kingdom South African Produce and Manufactures Other British Possessions. Holland France Other Foreign Countries Local Purchase	17,091  Gallons. 310,833 21,438 5,972 49,582 41,512 3,134 289,519	14,528 152,350 6,765 2,968 6,724 32,176 1,144 171,498	Cigarettes: United Kingdom South African Produce and Manufactures of Other British Possessions Turkey Other Foreign Countries Local Purchase Total	No. 17,782,940 5,488,987 697,500 2,250,250 5,210,875 5,341,050 30,266,798 67,037,900	13,458 9,241 407 1,993 7,393 3,241 25,419 61,152
Total  Stationery: United Kingdom British Possessions Germany United States Other Foreign Countries Local Purchase Total	721,990	373,625 155,572 1,996 12,014 5,310 3,842 20,708 199,442	Other kinds (including Sauff): United Kingdom South African Produce and Manufactures Other British Possessions United States Other Foreign Countries Local Purchase Total	Lbs. 274,097 37,189 393 19,263 2,126 93,833 426,901	33,787 2,776 46 1,757 278 6,994 45,638
Sugar: United Kingdom South African Produce and Manufactures } Other British Possessions Germany Other Foreign Countries Local Purchase	1,955,279 17,568,592 254,906 5,122,042 145,480 10,130,669 35,206,968	14,663 143,089 1,478 26,955 988 62,888 249,561	Vegetables: Fresh: Potatoes: United Kingdom Orange River Colony South African Produce Other British Possessions Foreign Countries Local Purchase Total	205,360 493,671 809,647	404 2,166 72,249 746 2,263 4,662
Tea: United Kingdom South African Produce and Manufactures India Ceylon Other British Possessions China Other Foreign Countries Local Purchase	Lbs. 333,419 70,816 148,456 333,747 7,934 54,931 10,380 935,150	17,718 2,806 6,384 15,828 491 2,599 658 47,451	Other kinds: United Kingdom South African Produce Other British Possessions Foreign Countries Local Purchase Total	= = = = = = = = = = = = = = = = = = = =	108 40,977 744 2,149 2,846 46,824
Total  Tobacco:  Unmanufactured: United Kingdom South African Produce and Manufactures Other British Possessions United States United States Local Purchase Total	1,894,886  Lbs. 2,468 971,696 12,419 27,570 17,900 34,469	93,935 331 21,689 507 1,282 1,405 877 26,091	Preserved: United Kingdom British Possessions Germany Holland Belgium France United States Other Foreign Countries. Local Purchase Total	9,854 194,825 260,209 181,184 590,478 177,818 327,522 34,888 915,617	10,254 86 4,224 3,286 2,668 7,609 2,968 3,465 330 15,412

Note.—See notes to this Table, page 444.

No. 9.—QUANTITIES and VALUE of PRINCIPAL ARTICLES (including Bullion and Specie) IMPORTED from VARIOUS COUNTRIES during the Year 1903—continued.

ARTICLES, AND COUNTRIES WHENCE IMPORTED.	Quantities.	Value.	Articles, and Countries whence Imported,	Quantities.	Value.
Wines: Sparkling and Champagne: United Kingdom France Other Foreign Countries Local Purchase	Gallons. 5,512 12,730 952 9,254	£ 11,631 21,624 848 17,602	Wood—cont.  Unmanufactured: United Kingdom South African Produce India Dominion of Canada Other British Possessions	1111	£ 28,552 4,127 2,490 16,925 1,633
Total	28,44.8	51,705	Sweden Norway United States Other Foreign Countries Local Purchase	<del>-</del> -	232,528 55,758 106,571 1,243 331,582
Other kinds: United Kingdom South African Produce)	Gallons. 25,840	17,654	Total		781,409
and Manufactures Other British Possessions Germany France Italy Other Foreign Countries Local Purchase	83,534 1,401 6,554 41,568 15,137 13,108 5,840 60,021	21,483 352 4,307 15,459 3,213 7,055 2,616 32,169	Woollen Manufactures: United Kingdom British Possessions Germany Belgium Other Foreign Countries Local Purchase Total		193,138
Total	252,503	104,308	Bullion and Specie: Bullion:	- N	il.
Wood:  Manufactured (see also "Furniture," &c.): United Kingdom South African Produce { and Manufactures } Dominion of Canada Other British Possessions	- -	46,443 8,700 2,425 1,015	Specie: Gold: Orange River Colony Country not stated Total	=	40,000 2,266,606 2,306,606
Sweden	111111	1,015 32,998 5,942 19,953 44,762 1,348 97,102	Country not stated  Bronze: Country not stated		2,305
Total	_	260,688	TOTAL VALUE OF ALL ARTICLES IMPORTED (INCLUDING BULLION AND SPECIE)	£21,7	94,997

Notes.—The figures given in the Table are exclusive of free importations for the use of the South African Garrison Institute, Officers' Messes, Local Government, Military Stores, or Railway Material imported as Public Stores.

'Local Purchase" represents imported articles purchased at the Coast Ports, and it is stated in the original returns that, as regards Countries of Origin, such imports are approximately in the same proportion as direct importations.

No. 10.—QUANTITIES and VALUE of PRINCIPAL ARTICLES EXPORTED (including Bullion) during the Year 1903.

	PRIN	CIPAL	ARTIC	CLES.			QUANTITIES.	VALUE.
Coal Diamonds Grain :		•••				Tons _	390,647	£ 150,752 61,820
Kaffir Corn Mealies Hides Machinery		•••	•••	•••	•••	Lbs. No.	747,294 982,146 4,029	3,620 5,218 2,513
Tobacco (incl Snuff) Wool	uding	Cigars	, Cigar	ettes, a	nd j	Lbs.	1,231,078	13,574 17,500 28,042
Bullion: Gold	•••	••				Ożs.	2,963,758	12,589,248
Т	OTAL Expo	VALU	E OF (INCLU	ALL	ARTIC BULL	OLES )	<del>-</del>	12,969,912

Note.—The Countries to which the articles were ultimately exported cannot be stated.



No. 11.—RATES and AMOUNT of CUSTOMS DUTIES levied upon PRINCIPAL DUTIABLE ARTICLES IMPORTED during the Year 1903.

Princ	CIPAL D	UTIABL	e Arti	CLES.	RATES OF DUTY LEVIED DURING THE YEAR 1903. (South African Customs Union Tariff.)	Amount Received
Ale, Beer, and Apparel and S Bicycles, &c., ; Boots and Sho Butter (include Coffee Confectionery Cotton Manuf Fish Preserve Flour, Wheate Fodder, include Grain, Malt " Mealies " Oats Haberdashery Hardware Jewellery Meat, Fresh " Preserve Milk, Preserve	lops and Acce es ling Mar Jams an actures d or Drie n ling Luce Cabinet and Mill and Mill	garine, and Prese	erves	{ ad val per Lb per Lb ad val per Louble per 100 Lbs ad val ad val ad val	10°/ _o Raw, {d.; Roasted, ground or mixed, 2d.  2d.  Blankets, sheets, and rugs 25°/ _c ad val.; Other 10°/ _o ad val.  1d.  2s.  1s.  School furniture, Free; Other, 10°/ _o 1s.  1s.  1s.  1s.  1s.  1s.  1s.  1s	£ 31,006  } 94,119 21,074 42,715 33,520 15,411 33,520 15,411 41,198 54,767 23,172 45,921 16,270 35,452 94,579 69,196 17,495 33,871 45,003 21,085
Soap Spirits (include	 ling spiri	 its distil	 lled in t	{	Powders, extracts, and Toilet Soap 25%, ad val.; Other, ½d. per Lb.	24,212
Customs I Perfumed	Jnion):	•••			11. per Imperial Gallon (a) [Perfumery 10 % ad val.] Liqueurs and Cordials exceeding 3% of proof spirit, 15s.; Other, exceeding 3% but not exceeding the	8,953
Sugar				per 100 Lbs. per Lb.	strength of proof and so on in proportion for any greater strength, 15s. (a) (b).  Unrefined, 3s. 6d.; Refined, 5s.  4d.	519,295 45,674 18,864
Tobacco : Unmanufac Manufacture		•••		,	Unstemmed 2s.; Stemmed 2s. 6d. Cigarettes 4s. (a); Snuff 4s.; Cigars and Cigarillos 6s. (a); Goorak or Goorakco and Hookah Mixture,	7,903
Wines	***		per	Imp. Gall.	and all imitations and substitutes, 6s.; Other Manufactured-cut 3s. 6d., uncut, 3s.  Sparkling, 12s. 6d. (a); Other, not exceeding 20% of proof spirit, 4s. (a); exceeding 20% of proof spirit 8s. (a) [Wines containing more than 50% of proof proof spirit and spirits and spirits and spirits and spirits and spirits and spirits and spirits and spirits and spirits and spirits and spirits and spirits and spirits and spirits and spirits and spirits and spirits and spirits and spirits and spirits and spirits and spirits and spirits and spirits and spirits and spirits and spirits and spirits and spirits and spirits and spirits and spirits and spirits and spirits and spirits and spirits and spirits and spirits and spirits and spirits and spirits and spirits and spirits and spirits and spirits and spirits and spirits and spirits and spirits and spirits and spirits and spirits and spirits and spirits and spirits and spirits and spirits and spirits and spirits and spirits and spirits and spirits and spirits and spirits and spirits and spirits and spirits and spirits and spirits and spirits and spirits and spirits and spirits and spirits and spirits and spirits and spirits and spirits and spirits and spirits and spirits and spirits and spirits and spirits and spirits and spirits and spirits and spirits and spirits and spirits and spirits and spirits and spirits and spirits and spirits and spirits and spirits and spirits and spirits and spirits and spirits and spirits and spirits and spirits and spirits and spirits and spirits and spirits and spirits and spirits and spirits and spirits and spirits and spirits and spirits and spirits and spirits and spirits and spirits and spirits and spirits and spirits and spirits and spirits and spirits and spirits and spirits and spirits and spirits and spirits and spirits and spirits and spirits and spirits and spirits and spirits and spirits and spirits and spirits and spirits and spirits and spirits and spirits and spirits and spirits and spirits and spirits and spirits and spirits and s	72,942
Wood, unmanu Woollen Manu			nufactu 	red ad val {	spirit are rated as Spirits.] 10° / ₀ Blankets, Sheets, Rugs and Shawls 25° / ₀ ad val.; Other, 10° / ₀ ad val.	47,415 24,498
	Тота	AL AMO	UNT 01	DUTY RECE	ived on all Articles Imported	2,086,450

Notes.—The Countries comprising the South African Customs Union were Cape Colony, Natal, Bechuanaland Protectorate, Basutoland, Orange River Colony, Transvaal and Southern Rhodesia.

The Transvaal entered the South African Customs Union on 15th August, 1903, under Ordinance No. 41 of 1903, which was brought into operation by Proclamation No. 34 of 1903.

The South African Customs Union Tariff as a whole was, however, provisionally brought into force in the Transvaal on 20th July, 1903, by Proclamation No. 28 of 1903, under Ordinance No. 49 of 1903, but under the same Ordinance some articles (e.g., grain, fish, meat, spirits, tobacco, blankets, &c.) were made subject to Customs Union rates of duty from 6th June, 1903.

For rates of duty in force prior to the operation of the Customs Union Tariff, *ee** the previous issue of this Volume. Goods and Articles, except spirits, the growth, produce, or manufacture of Mozambique or of British Central Africa were admitted free of duty from 16th August, 1903.

Under the terms of the Customs Union Convention:

(i.) South African produce (except flour and meal manufactured from forcign wheat, beer, spirits, and blasting compounds) is admitted free of duty.

(ii.) Preferential treatment is granted to United Kingdom and Canadian products under certain conditions (for details *ee* Note (a)* to Natal Table No. 21, p. 384).

(a) With an additional duty of 10 % ad *val.

(b) The duty on fresh meat was suspended from 15th August, 1903.

(c) A rebate of the Special Duty on Methylated Spirits was granted from 15th August, 1903.

No. 12.—Amount Deposited in and Withdrawn from the Post Office Savings Bank from 1893 to 30th June, 1903, with the Number of Depositors and the Total Amount standing to their Credit at the end of each period.

[From "The Transvaal Blue Book, 1902-3."]

	Number of	Amount.			
Periods	DEPOSITORS AT END OF PERIODS.	Deposited (a).	Withdrawn.	Standing to Credit of Depositors at End of Periods (a).	
Year ended 31st December 1893	3,874 6,339 8,118 10,391 12,544 9,945 9,672 11,515 12,020	£ 73,807 165,167 265,279 294,574 372,350 405,545 219,317 25,163 59,030 62,188 1,079,449	£ 25,292 101,291 205,546 263,666 303,634 345,384 480,071 66,779 7,914 23,606 545,524	### 48,515 112,391 172,124 202,832 271,549 331,709 70,957 59,341 110,457 149,039 682,961	

Notes.—The Post Office Savings Bank was instituted in the Transvaal in 1893.
On 30th June, 1903, there were 31 branches open.
For Private Savings Banks, see the next Table.
(a) Including accrued interest.

No. 13.—Number of Branches open, Amount Deposited in, and Withdrawn from, Private Savings Banks during the Year ended 30th June, 1903, with the Number of Depositors and the TOTAL AMOUNT standing to their CREDIT at the end of that Year.

[From "The Transvaal Blue Book, 1902-3."]

				AMOUNT			
	YEAR ENDED 30TH JUNE.	Number of Branches.			Deposited. Withdrawn.		
1903		5	2,861	£ 229,196	£ 168,086	£ 141,107	

Note.-Particulars for prior years are not available.

No. 14.—ESTIMATED NUMBER of LETTERS, &c., TELEGRAMS and CABLEGRAMS DEALT WITH during the Year ended 30th June, 1903.

Delivery.	Letters.	Post Cards,	Newspapers, Book Packets, &c.	Parcels.	Telegrams.	Cablegrams.
Internal  External (from and to } Places abroad) }	8,353,421 17,960,212	203,933 1,123,458	1,486,02 <del>4</del> 6,351,562	50,538 201,732	Not stated. 3,294,241	<del></del> 93,581
Тотац	26,313,633	1,327,391	7,837,586	252,270	_	93,581

⁻There were 246 Post Offices in operation during the Year 1902-3.

No. 15.—NUMBER of MONEY ORDER OFFICES and NUMBER and AMOUNT of MONEY ORDER TRANSACTIONS between the COLONY and PLACES ABROAD during the Year ended 30th June, 1903.

			Money Orders						
YEAR ENDED 30TH JUNE.		Number of Money Order Offices.	Issued in	the Colony,	Paid in the Colony.				
			Number.	Amount.	Number,	Amount.			
1903 .		81	249,020	£ 1,022,955	69,453	£ 280,366			

No. 16.—Number of Telegraph Offices and Length of Telegraph and Telephone Wire Open on 30th June, 1903.

	٥	20	June.		Number of	LENGTH OF WIRE.				
İ	ON	эчтн	JUNE.		TELEGRAPH OFFICES,	Telegraph.	Telephone.			
						Miles.	Miles,			
1903	•••	•••	•••	•••	183	(a) 7,827	3,830			

Note.—Particulars of the length of line open are not available.

(a) Including 1,556 miles on railway poles.

No. 17.—STATISTICS of the CENTRAL SOUTH AFRICAN RAILWAYS (a) for the six months ended 31st December, 1902, and for the Year ended 31st December, 1903.

	I	RAILWA	Ys.					SIX MONTHS ended 31st December, 1902.	YEAR ended 31st December, 1903.
Length of Line open on 31 Number of Passengers carr Tonnage of Goods ,, Train miles run ,,"	st Decerried (loc	nber al and "	throu	gh) ) 	  Tons	 vf 2,00	Miles No. 0 lbs. No.	1,335 1,501,382 1,749,481 3,645,701	1,387 4,224,377 6,587,398 9,157,567
RECEIPTS: Passenger Traffic Parcels Live Stock and Vehicle Goods Traffic Miscellaneous	•••	   'otal	   Rece	   	 		£ ,, ,, ,, ,, ,, ,, ,, ,, ,, ,, ,, ,, ,,	566,657 45,408 66,550 1,775,126 32,125 2,485,866	1,268,245 119,260 187,030 3,723,880 136,744 5,435,109
Earnings per mile open a	at end o	f Year			 		£ 	1,862 13s. 7·6d.	3,919 11s. 10·4d,
WORKING EXPENSES: Maintenance Locomotive Charges Hire of Rolling Stock Traffic Other Charges Tota	   	   king I	   Exper	  	 		" " " " " "	178,648 516,986 24,777 291,214 169,548	658,842 1,487,378 25,885 904,217 520,773 3,597,090
Expenses per mile open a	at end of	f Year 		···	 	•••	£ 	884 6s. 5·6d.	2,593 7s. 10·3d.
Locomotives Coaching Vehicles Goods and Live Stock Vehi	 icles				  •••	 	No. "	420 311 7,321	422 333 7,472

Note.—Civil Administration was introduced on 1st July, 1902.

(a) The Central South African Railways include the lines running through the Orange River Colony to the Transvaa

No. 18.—STATISTICS of GOLD MINING in each of the Years ended 30th June, 1902 and 1903. [From the "Yearly Report of the Government Mining Engineer."]

Witwatersrand Area.  (a) 2,185  1,696,650	Years ended  ALL  DISTRICTS.  (a) 2,145  1,697,030	Witwatersrand Area.	ALI, DISTRICTS.
(a) 2,135	(a) 2,145	Area.	DISTRICTS.
` '	.,.	2,644	9.750
1,696,650	1 697 030		2,100
<u> </u>	1,001,000	4,714,523	4,864,219
550,240 297,764 40,201 ————————————————————————————————————	550,664 301,135 40,201 ————————————————————————————————————	1,425,886 804,840 65,648 } 2,539 {	1,468,318 833,519 66,002 4,172 65 2,372,076
2,337,270 1,264,817 Not stated.	2,339,070 1,279,136 170,762 — 3,788,968	6,056,767 3,418,746 Not stated.	6,237,007 3,540,566 280,354 17,723 276
3,057 17,251 20,308	3,081 17,536 20,617	4,610 34,990 39,600	4,787 38,164 42,951
7,993 28,588	8,162 29,516	11,187 53,558	11,825 59,491 71,316
	297,764 40,201 — 888,205  2,337,270 1,264,817 Not stated.  1,3,057 17,251 20,308 — 7,993	297,764 301,135 40,201 40,201 — — — — — — — — — — — — — — — — — — —	297,764 301,135 65,648 40,201 40,201  -

⁽a) Number of Stamps at work in June, 1902. It is stated that the average number for all districts in the year 1901-2 was 966.

(b) The figures represent the number of persons actually at work in the Gold Mines. For 1901-2 the figures show the number employed in July, 1902, the figures for June not being available.

No. 19.—QUANTITY and VALUE of COAL, DIAMONDS, and SILVER PRODUCED in each of the Years ended 30th June, 1902 and 1903.

[From the "Yearly Report of the Government Mining Engineer."]

	190	2.	190	3.	
Minerals.	Years ended 30th June.				
	Quantity.	Value.	Quantity.	Value.	
Coal (a) Tons of 2,240 lbs.	1,013,278	£ 469,769	1,758,115	£ 782,906	
Diamonds :		1,199	30,082 3,491	39,037 7,321	
Total Diamonds "	350	1,199	33,573	46,358	
Silver	Cannot be	e stated.	280,997	29,215	

⁽a) The figures represent the quantity and value of coal sold. The quantity mined in 1901-2 and 1902-3 was 1,163,479 tons and 2,156,503 tons respectively, but no particulars of the ralue of such coal are available.

No. 20.—NUMBER of PERSONS EMPLOYED (i.e., actually at work) in MINING for COAL and DIAMONDS in each of the Years 1902 and 1903.

[From the "Yearly Report of the Government Mining Engineer."]

		COAL		DIAMOND MINES.			
	N	lumber of Per	sons Employe	d.	Number of Persons		
Colour of Persons Employed.	In July,	1902. (a)	In Jun	e, 1903.	Employed in June, 1903. $(a)$		
	Below Ground.	Above and Below Ground.	Below Ground.	Above and Below Ground.	Below Ground.	Above and Below Ground,	
Whites	77	264	113	433	28	107	
Coloured	3,444	5,264	4,649	7,394	193	753	
Total Persons Employed	3,521	5,528	4,762	7,827	221	860	

⁽a) No particulars for June, 1902, are available.

No. 21.—Average Market Prices of Various Articles of Use or Consumption at Pretoria, Johannesburg, and Germiston during the Year ended 30th June, 1903.

[From " The Transvaal Blue Book, 1902-3."]

A			A	AVERAGE MARKET PRICE	ES.
A.F	TICLES.	-	At Pretoria.	At Johannesburg.	At Germiston.
Vheat Vheaten Flour Iread Itealies Jealies Jealies Condensed Condensed Jean Jean Jean Jean Jean Jean Jean Jean Jean Jean Jean Jean Jean Jean Jean Jean Jean Jean Jean Jean Jean Jean Jean Jean Jean Jean Jean Jean Jean Jean Jean Jean Jean Jean Jean Jean Jean Jean Jean Jean Jean Jean Jean Jean Jean Jean Jean Jean Jean Jean Jean Jean Jean Jean Jean Jean Jean Jean Jean Jean Jean Jean Jean Jean Jean Jean Jean Jean Jean Jean Jean Jean Jean Jean Jean Jean Jean Jean Jean Jean Jean Jean Jean Jean Jean Jean Jean Jean Jean Jean Jean Jean Jean Jean Jean Jean Jean Jean Jean Jean Jean Jean Jean Jean Jean Jean Jean Jean Jean Jean Jean Jean Jean Jean Jean Jean Jean Jean Jean Jean Jean Jean Jean Jean Jean Jean Jean Jean Jean Jean Jean Jean Jean Jean Jean Jean Jean Jean Jean Jean Jean Jean Jean Jean Jean Jean Jean Jean Jean Jean Jean Jean Jean Jean Jean Jean Jean Jean Jean Jean Jean Jean Jean Jean Jean Jean Jean Jean Jean Jean Jean Jean Jean Jean Jean Jean Jean Jean Jean Jean Jean Jean Jean Jean Jean Jean Jean Jean Jean Jean Jean Jean Jean Jean Jean Jean Jean Jean Jean Jean Jean Jean Jean Jean Jean Jean Jean Jean Jean Jean Jean Jean Jean Jean Jean Jean Jea		per Bushel per 100 Lbs per Lb per Lb per Bottle per Bushel per Bushel per Bushel per Bushel per Bushel per Bushel per Bushel per Lb " " " " " " " " " " " " " " " " " " " " " " " " " " " " " " " " " " " " " " " " " " " " " " " " " " " " " " " " " " " " " " " " " " " " " " " " " " " " " " " " " " " " " " " " " " " " " " " " " " " " " " " " " " " " " " " " " " " " " " " " " " " " " " " " " " " " " " " " " " " " " " " " " " " " " " " " " " " " " " " " " " " " " " " " " " " " " " " " " " " " " " " " " " " " " " " " " " " " " " " " " " " " " " " " " " " " " " " " " " " " " " " " " " " " " " " " " " " " " " " " " " " " " " " " " " " " " " " " " " " " " " " " " " " " " " " " " " " " " " " " " " " " " " " " " " " " " " " " " " " " " " " " " " " " "	#. d. 7 6 17 6 0 4 27 6 0 6 0 6 0 6 1 9 2 3 1 0 2 6 1 0 2 6 1 0 3 0 9 1 3 0 9 1 3 0 9 1 3 0 9 1 3 0 9 1 3 0 9 1 9 1 9 1 9 1 9 1 9 1 9 1 9 1 9 1 9 1		* d. 7 0 16 0 0 3 27 6 0 5 0 6 0 6 3 0 1 9 1 3 4 0 Not stated, 1 0 1 3 0 1 1 3 0 6 2 6 0 3 7 0 8 0 7 1 10 0 15 0 3 0 7 7

21405-1

P

No. 22.—Average Market Prices of Live Stock at Pretoria, Johannesburg, and Germiston during the Year ended 30th June, 1903.

[From "The Transvaal Blue Book, 1902-3."]

			~			Average Market Prices.				
KIND OF LIVE STOCK.				At Pr	etoria.	At Johannesburg.	At Germiston,			
Cattle: Draught Oxen Milch Cows					Each	£ 19 24	8. 0 0	£ s. 17 10 30 0	£ x. 20 0 50 0	
Horses: Saddle Draught		•••			"	21 25	0	25 0 30 0	. 30 0 37 10	
Mules	•••	•••	•••	•••	1)	20	0	20 0	37 10	
Sheep: Woolled Cape		···	•••		"	1 1	17 17	Not stated.	1 10 1 10	
Goats	••••	•••	•••	•••	"	1	5	D U	1 5	
Pigs (full grown)	•••	•••	•••	•••	12	5	10	6 10	8 0	
Fowls	•••		•••	•••	per pair	0	8	0 9	0 15	
Ducks			•••		**	0	12	0 15	1 0	
Geese	•••				,,	1	0	0 18	1 0	
Turkeys				•••	11	2	0	2 0	2 0	

No. 23.—Average Rates of Wages for various Descriptions of Labour at Pretoria and Johannesburg during the Year ended 30th June, 1903.

[From "The Transvaal Blue Book, 1902-3."]

		AVERAGE RATES OF WAGES,					
Occupations, &c.	At P	retoria.	At Johan	nnesburg.			
	Europeans.	Natives.	Europeans.	Natives.			
Domestic Servants (with board and lodging):	£ s. d.	£ s. d.	£ s. d. 8 0 0	£ s. d.			
Males per month	·   -	3 0 0	8 0 0	3 0 0			
Females "	-	2 0 0	_	-			
Trades (without food): Bookbinders per day	1 0 0	_	_	_			
Brickmakers ,,	-	0 2 6	<b>!</b> -	0 2 6			
Carpenters and Joiners "	1 2 6	-	1 0 0	0 7 6			
Masons and Bricklayers ,,	1 2 6	_	1 0 0	0 7 6			
Painters ,,	0 17 6	-	100	0 7 6			
Printers ,,	1 0 0	-	1 0 0	0 7 6			
Saddlers ,,	0 13 6	0 5 0	_	0 7 6			
Sawyers ,,	0 17 6	_	_	0 7 6			
Stone Cutters ,,	1 2 6	_	1 0 0	0 7 6			
Tailors and Shoemakers ,,	0 15 0	_	1 0 0	0 7 6			
Tanners ,,	_	_	1 0 0	0 7 6			
Tinsmiths ,,	1 2 6	_	1 0 0	0 7 6			
Waggon Makers and Blacksmiths	1 2 6	_	100	0 7 6			
Labourers (with food) ,,	_	0 2 0	<b>!</b> _	_			
" (without food) per month	.   _	4 0 0	-	_			



451

TRANSVAAL.

No. 24.—RAINFALL at PRETORIA and JOHANNESBURG during the Year ended 30th June, 1903.

					RAINFA	I.I.
	Mont	тнв,			Pretoria (4,450 feet above sea-level).	Johannesburg (5,735 feet above sea-level).
	190	2.			Inches.	Inches.
July	•••		•••		0.03	0.17
August	•••	•••	•••	•••	0.02	0.17
September	•••	•••	•••	•••	0.33	0.85
October	•••	•••		•••	2.65	2.91
November	•••	•••	•••		2.80	4.24
December	•••	•••	•••	•••	5.78	4.79
	190	03.				
January	•••	•••		•••	3.13	4.61
February	•••		•••		2.44	3:42
March	•••	•••	•••		2.45	2:31
April	•••	•••	•••	•••	4.82	4.98
May	•••	•••	•.•	•••	1.05	1.21
June	•••	•••	•••	•••	0.00	0.00
For t	he <b>Ye</b> r	ar 1902	-3	•••	25.20	29:66

### ST. HELENA.

No. 1.—Area, and Population of each Sex, according to the Census taken in each of the Years 1891 and 1901.

		P	OPULATION	,			
ARFA.		C	ensus of 189	01.	C	ensus of 19	01.
		Males.	Females.	TOTAL.	Males.	Females.	TOTAL.
Square Miles. 5	Civil Population Shipping and Garrison TOTAL	1,775 211 1,986	2,102 28 2,130	3,877 239 4,116	1,534 1,748 3,282	1,808 36 1,844	3,342 (a) 1,853 (a) 5,195

Notes.—There were also 4,655 prisoners of war on the Island in April, 1901.

The estimated civil population on 31st December, 1903, was 3,500.

(a) Inclusive of 69 children connected with the Garrison, sex not distinguished.

No. 2.—Number of Births, Marriages, and Deaths Registered in each of the Years 1901, 1902, and 1903.

 			 		·
	Year	rs.	Віктиѕ.	Marriages.	DEATHS.
1901			 129	39	125
1902	••		 165	26	(a) 235
1903	•••	•••	 146	32	76

(a) Including 91 prisoners of war and 22 soldiers.

No. 3.—Number of Government and State-Aided Schools, Number of Scholars of each Sex on the Rolls, and Average Attendance of Scholars in each of the Years 1901, 1902, and 1903.

Description or	V	NUMBER OF	Schot	ARS ON THE	Rolls.	AVERAGE
Schools.	Years.	Schools,	Males.	Females.	TOTAL.	ATTENDANCE OF SCHOLARS.
Government $(a)$ $\left\{ \right.$ State-aided $\left\{ \right.$	1901 1902 1903 1901 1902 1903	4 4 4 5 6 5	149 139 160 137 175	158 156 155 145 194 160	307 295 315 282 369 317	223 214 247 Cannot be stated.

Note.—An Ordinance (No. 11 of 1903) was passed in 1903 for the purpose of securing to children in the Island the benefits of elementary education. The Ordinance came into force on January 1st, 1904, and provides that no child between the ages of 6 and 14 years shall be exempt from school attendance if residing within two miles of a school.

(a) Exclusive of a military school, with 26 persons on the roll in 1901, 30 in 1902, and 28 in 1903.

No. 4.—Number of Persons Apprehended or Summoned, Convicted, and Acquitted in each of the Years 1901, 1902, and 1903.

NUMBER OF PERSON	Number of Persons Apprehended or Summoned								
		N	UMBER OF PER	sons Convicte	D.	Number of			
		YEARS	For Offences against Property.	For Offences against the Person.	For other Offences.	Total.	Persons Acquitted or Dis- charged.		
In Inferior Courts  In Superior Courts		{ 1901 1902 1903 1901 1902	48 25 20 1	78 33 29 1	92 190 116 —	218 248 165 2	12 49 26 —		
•		1903	1	_		ī	. 4		

ST. HELENA.

No. 5.—Total Gross Amount of the Public Revenue and Expenditure in each of the Years 1901, 1902, and 1903.

	1901.	1902.	1903.
REVENUE EXPENDITURE (a)	£ (b) 24,614 14,928	£ 23,095 16,456	£ 13,132 20,383

⁽a) Exclusive of advances repaid.

No. 6.—Gross Amount of the various Branches of the Public Revenue and Expenditure during the Year 1903.

BRANCHES OF REVENUE.	GROSS AMOUNT.	BRANCHES OF EXPENDITURE.	GROSS AMOUNT.
Customs: Import duties, &c Licences, Taxes, and Auction Dues Fines, Fees of Court or Office, and Reimbursements-in-aid } Post Office Rents of Government Property Interest on Savings Bank Deposits invested } Miscellaneous	.£ 7,191 905 861 1,489 941 1,363 382	The Governor	£ 989 657 1,787 331 863 176 1,564 556 1,423 251 1,847 7,029 1,158 525 140 795
Тотал	13,132	Miscellaneous	292
		Repayment of Advance	1,000

Note.—The amounts raised and expended by the Poor Relief Board are not included in the above table. The receipts of the Board (from rates, dog tax, police fines, &c.) amounted in the years ended 31st March, 1902, 1903, and 1904 to £933, £897, and £829, and the expenditure to £855, £899, and £821 respectively.

No. 7.—TOTAL AMOUNT of PUBLIC DEBT outstanding at the end of each of the Years 1901, 1902, and 1903, with the RATE of INTEREST payable thereon.

RATE OF INTEREST.	Amount of Public Debt outstanding at the END OF						
	1901.	1902.	1903.				
Per cent.	£	÷ . <b>£</b>	£				
Nil	4,158	2,000	1,000				

Note.—The original loan of £5,158 was advanced, free of interest, from the Imperial Treasury in 1871-72. P = 3

⁽b) The increased revenue was, for the most part, obtained from import duties,

No. 8.—Number and Tonnage of British and Foreign Vessels Entered and Cleared in each of the Years 1901, 1902, and 1903.

			ENTI	ERED.		CLEARED.							
YEARS.	British.		Foreign.		Total.		British.		Foreign.		Total.		
	Vessels.	Tons,	Vessels.	Tons.	Vessels.	Tons.	Vessels.	Tons.	Vessels.	Tons.	Vessels.	Tons.	
1901	80	252,743	2	859	82	253,602	80	252,743	2	859	82	253,602	
1902 1903	73 40	234,024 168,865	1	419 479	71 41	234,443 169,344	73 40	234,024 168,865	1 1	419 479	74 11	234,443 169,344	
					ı								

No. 9.—Number and Tonnage of Sailing and Steam Vessels of each Nation Entered and Cleared during the Year 1903.

				ENTE	ERED.		CLEARED.							
NATIONALITY OF Vessels,		SAILING.		STEAM.		То	Total.		SAILING.		STEAM.		TOTAL.	
	1	Vessels.	Tons.	Vessels.	Tons.	Vessels.	Tons.	Vessels.	Tons.	Vessels.	Tons.	Vessels.	Tons.	
British		6	3,921	31	164,911	40	168,865	G	3,921	31	161,941	40	168,865	
Norwegian	.	1	479	_	-	1	479	1	479	-	·	1	479	
Тотац	•	7	1,400	31	161,944	41	169,344	7	1,100	34	161,944	41	169,311	

No. 10.—Number and Tonnage of British and Foreign Vessels Entered and Cleared from and to each Country, with Cargoes and in Ballast, during the Year 1903.

Countries		With (	ARGOES.			In B	LLAST.		WITH CARGOES AND IN BALLAST,				
FROM AND TO WHICH ENTERED AND	Brit	risii.	Fourign.		Brr	risii.	i. Foreign		BRITISH.		Foreign.		
CLEARED.	Vessols.	Tons.	Vessels.	Tons,	Vessels.	Tons.	Vessels.	Tons.	Versels.	Tons.	Vessels.	Tons.	
	ENTERED.												
United Kingdom British Possessions Foreign Country (not stated).	26 14 —	109,029 59,836 —	_  - 	_ 479	<u>-</u>	=	=	_	26 14 —	109,029	=	= 479	
TOTALS OF BRITISH }	40	168,865	1	479			_		40	168,865	1	479	
TOTAL { Vessels Tons		169,	41 344				_		41 165,344				
					·	CLEA	RED.						
United Kingdom British Possessions	14 26	59,836 109,029		479	=	_	=	_	14 26	59,836 109,029	<del>-</del> 1	479	
TOTALS OF BRITISH   AND OF FOREIGN }	40	168,865	1	479	-	_		_	40	168,865	1	479	
TOTAL { Vessels Tons		169,	41 344				_		41 169,944				

Note.- Jamestown is the only port of entry or clearance within the Colony,

### ST. HELENA.

No. 11.—TOTAL VALUE of the IMPORTS and EXPORTS of MERCHANDISE, and of BULLION and SPECIE, in each of the Years 1901, 1902, and 1903.

					Imports.			Exports.	
	YEAR	ş.		Merchandise.	Bullion and Specie.	TOTAL.	Merchandise.	Bullion and Specie.	Total.
				£	3.	£	£	£	£
1901	•••	•••		88,995	16,650	105,645	689	4,035	4,724
1902	•••			S5,478	15,000	100,478	1,505	250	1,755
1903			•••	60,459	_	60,459	235	12,000	12,235

Notes.—The value of Stores imported by the Colonial Government and of Specie imported by the Imperial Government is included in the Imports, but not the value of the Stores imported by the Imperial Government.

The figures in the table are exclusive of transhipments, the value of which cannot be given.

No. 12.—TOTAL VALUE of IMPORTS and EXPORTS (including BULLION and SPECIE) from and to EAOH COUNTRY, distinguishing the EXPORTS of DOMESTIC and other PRODUCE, during the Year 1903.

			Exports.	
Countries.	Imports.	Produce of St. Helena.	Produce of other Countries,	Total.
United Kingdom	£ 55,120	£ 220	£ 15	£ 235
British Possessions : South Africa	518	-	(a) 12,000	(a) 12,000
Mauritius British East Indies	129	_		·
Australian Commonwealth	2,593	_	_	_
Total Buitish Possessions	3,240	_	12,000	12,000
Total British Empire	58,360	220	12,015	12,235
Foreign Countries:	2,099	_	_	
Тотаь	60,459	220	12,015	12,235

Note,—See the notes to the preceding table respecting Government Stores and transhipments, (a) Specie.

No. 13.—QUANTITIES and VALUE of PRINCIPAL ARTICLES (including BULLION and SPECIE) IMPORTED from VARIOUS COUNTRIES during the Year 1903.

ARTIGLES, AND COUNTRIES WHENCE IMPORTED,	Quantities.	Value.	Articles, and Countries whence Imported,	Quantities.	Value.
Beer: United Kingdom	_	£ 3,317	Coal : United Kingdom	Tons. 2,100	£ 3,071
Beef and Pork: United Kingdom British East Indies	=	2,050 66	Drapery and Dry Goods : United Kingdom	_	8,107
Total	_	2,116	Flour: United Kingdom Australian Commonwealth	=	729 1,665
Butter and Margarine: United Kingdom	_	2,494	Total	_	2,394

No. 13.—QUANTITIES and VALUE of PRINCIPAL ARTICLES (including Bullion and Specie) Imported from various Countries during the Year 1903—continued.

ARTICLES, AND COUNTRIES WHENCE IMPORTED.	Quantities.	Value.	ARTICLES, AND COUNTRIES WHENCE IMPORTED.	Quantities.	Value,
Grain, &c.: Rice: United Kingdom British East Indies	=	£ . 2,075	Tea: United Kingdom		£ 682
Total	-	2,078	Timber: United Kingdom	Cubic feet. 1,945	334
Other, including Seeds: United Kingdom South Africa	_	1,395 8	Australian Commonwealth America	545 13,820	100 2,099
Australian Commonwealth Total		2,213	Total	16,310	2,533
Leather, Boots, &c.: United Kingdom	_	1,467	Tobacco of all kinds: United Kingdom British East Indies	<i>Lbx.</i> 10,528 127	2,709 45
Machinery, Hardware, &c.: United Kingdom	-	1,553	Total	10,655	2,754
Oilmen's Stores: United Kingdom South Africa British East Indies Australian Commonwealth	- - -	12,356 1 5 16	Wine: United Kingdom South Africa	Gallons, 4,908 791 	1,538 203 
Total	_ <i>-                                   </i>	12,378			-
Spirits: United Kingdom	_	2,613	Bullion and Specie:	N	il,
Sugar: United Kingdom British East Indies Total	=	2,494 10 2,594	TOTAL VALUE OF ALL ARTICLES IMPORTED ( (INCLUDING BULLION)	£60	,159
			AND SPECIE) (a)		

⁽a) See the notes to Table No. 11 respecting Government Stores and transhipments.

No. 14.—QUANTITIES and VALUE of ALL ARTICLES EXPORTED (including BULLION and SPECIE) to VARIOUS COUNTRIES during the Year 1903.

ARTICLES, AND COUNTRIES TO WHICH EXPORTED.	Quantities.	Value.	ARTICLES, AND COUNTRIES TO WHICH EXPORT	Quantities.	Value.
Casks and Tanks (Empty): United Kingdom	_	£ 15	Bullion and Specie : Specie : South Africa	_	£ 12,000
Skins: United Kingdom	_	180	Marie Verre an en		
Wool: United Kingdom	_	40	TOTAL VALUE OF ALL ARTICLES EXPORTED (IN- CLUDING BULLION AND SPECIE) (a)	£12	235

⁽a) Exclusive of transhipments.

No. 15.—RATES and AMOUNT of CUSTOMS DUTIES levied on ALL DUTIABLE ARTICLES IMPORTED for HOME CONSUMPTION during the Year 1903.

ARTIOLES.	RATES OF DUTY LEVIED DURING THE YEAR 1903.	AMOUNT RECEIVED.
IMPORT DUTIES,  Beer { per Hhd } per Doz. Qt. Bottles  Limejuice (containing 10°/, of Spirit) per Gallon per Gallon per Gallon Per Gallon Per Gallon	28. 6d.	# 796 2 2,576 534 712

EXPORTS.—A royalty of 10s. per ton is levied on exports of guano.

No. 16.—Amount Deposited in and Withdrawn from the Government Savings Bank in each of the Years 1901, 1902, and 1903, with the Number of Depositors and the Total Amount standing to their Credit at the end of those Years.

				Names on		AMOUNT	
	YEAT	RS.		NUMBER OF DEPOSITORS AT THE END OF THE YEAR.	Deposited.	Withdrawn.	Standing to Credit of Depositors at end of Year (including Interest credited).
1901	 •••		 	218	£ 13,219	£ 7,717	£ 28,611
1902	 •••	•••	 	221	11,409	8,274	32,502
1903	 •••	•••	 	203	5,130	9,744	28,655

No. 17.—Number of Letters, Newspapers, Parcels, &c., dealt with in each of the Years 1901, 1902, and 1903.

Delivery.	Years.	LETTERS AND POST CARDS.	NEWSPAPERS, BOOK PACKETS, SAMPLES, AND CIRCULARS.	Parcels.
Internal		No i	nformation.	
External (from and to places outside the Colony)	1901 1902 1903	87,469 156,234 50,406	5,834 11,241 7,509	7,181 6,280 3,333

Note.-There was one Post Office open at the end of each of the above-mentioned years.

No. 18.—Number of Money Order Offices and Amount of Money Order Transactions between the Colony and Places Abroad in each of the Years 1901, 1902, and 1903.

Years,					NUMBER OF	AMOUNT OF MONEY ORDERS.		
	118	ARS,			MONEY ORDER - OFFICES.	Issued.	Paid.	
			-		No.	£	£	
1901	•••	•••			1	8,572°	5,187	
1902	•••	•••			1	9,322	5,515	
1903		•••	•••		1	4,616	1,646	

No. 19.—Number of various kinds of Live Stock according to the Census taken in each of the Years 1891 and 1901.

Years (Census).	Horses.	Asses.	HORNED CATTLE.	Ѕнеер.	GOAȚS.	Pigs.
1891	126	927	1,139	3,115	929	231
1901	120	774	1,014	2,094	1,001	280

Note.-No later information is available.

No. 20.—Average Prices of various Articles for Use or Consumption in each of the Years 1901, 1902, and 1903.

ŀ	28.	PRICE					l
}	1902 and 1903.	1901.	<u> </u>	IOLES.	ARTI		
	£ ×. d.	£ s. d.				· · · · · · · · · · · · · · · · · · ·	
	1 10 0	1 10 0	Barrel of 196 Lbs.	. per Be	·	heaten Flour	
	0 0 2	0 0 2	per Lb.		i	heaten Bread	-
	151, to 301.	15l. to 30l. ,	Each			orned Cattle	
	201, to 501.	201. to 501.	"			orses	
	30s. to 40s.	30s. to 40s.	,,			еер	.
	5s. to 10s.	5s. to 10s.	"			náts	
	0 0 10	0 0 10	per Lb.			rine, alive	
	2s. to 3s.	2s. to 3s.	per Gallon			lk	
	2s. to 3s.	2s. to 3s.	per Lb.			tter, Fresh	
;	0 1 6	0 1 6	,			" Salted	
	ls. to 1s. 6d.	1s to 1s. 6d.	"			eese	
	0 1 4½	0 1 41	"			ef	
_	0 1 1.	0 1 1				ıtton	٠. ا
	8d. to 10d.	0 0 10	,,			rk	
	25s, to 35s.	25s. to 35s.	a . I	·	d produce	tatoes (Island	
	0 0 -2	0 0 2	per Lb.			ce i	
	1s. to 1s. 4d.	.ls. to 1s. 4d.	"			ffee '	
	1s. to 3s.	1s. to 3s.	,,			n	
	2d. to 5d.	2d. to 5d.	,,			gar	
ŀ	0 0 1	0 0 1	"			lt	٠,
	7s. to 60s.	7s, to 60s.	per Gallon			ne	
-	20s. to 40s.	20s. to 40s.	"		,.	andy	١,
	0 1 6	0 1 6	per Bottle			er	
	2*, 6d, to 5s.	2s. 6d. to 5s.	per Lb.			bacco	
<u> </u>							

No. 21.—RATES of WAGES for each DESCRIPTION of LABOUR in each of the Years 1901, 1902, and 1903.

Dve	SCRIPTION	ou Tun	0 W D		RATES OF WAGES.	
17 154	SCRIFITOR	OF LIAB	oor.	. !	1901-2-3.	
Domestic, with Food		• •••		per Annum	121, to 361.	;
Prædial, without Food				per Day	28. " 48.	
Trades, ", "	·		•••		. 3s. " 6s.	] ,

P 6

613

No. 22.—ABSTRACT of METEOROLOGICAL OBSERVATIONS taken at St. MATTHEW'S VICARAGE (1,900 feet above sea-level) in each of the Years 1902 and 1903.

	····			TEMPERA	TURE OF TH	E AIR IN T	HE SHADE.			
· · Mor	THS.			1902.			1903.		RAIN	FALL.
			Absolute Maximum.	Absolute Minimum,	Mean at 9 a.m.	Absolute Maximum.	Absolute Minimum.	Mean at 9 a.m.	1902.	1903.
January			Deg. Fah. 74.6	Deg. Fah. 54.6	Deg. Fah. 65.0	Deg. Fah. 74·7	Deg. Fah. 56·3	Deg. Fah. 64.6	Inches. 1.37	Inches.
February	•••	•••	78.0	59∙0	67.5	76-1	59.0	66.0	1.39	6.07
March	•••	•••	76.6	60.0	66.3	77:0	58.6	65.6	2·15	3.00
April	•••	•••	76.0	56.0	65.7	73.0	58.0	61.6	1.98	2.21
May	•••	•••	76.6	55.0	65.2	73.0	50.0	63 U	2.74	4.28
June	•••	•••	70.0	53.0	60.9	67:5	50.0	57.7	. 4 01	:5∙97
July		•••	67:0	51.0	58.4	64.0	50.0	56.7	6.19	3.96
August	•••	•••	66.6	50.0	56.4	65.0	50.0	54.9	6.76	2.29
September	•••	•••	68.0	49.0	56-9	64-1	49.6	55:6	2.75	i•61
October	•••	•••	62.0	50.0	59.0	63.0	50.0	55.5	0.76	2 98
November	•••	•••	69.0	52.0	55•7	64.6	50∙0	56.2	1.90	2.76
December	•••	•••	70.0	55.0	61-1	69.0	52.0	59.5	2.74	4.17
FORT	ie Ye	ír	78.0	49.0	61.2	77:0	49.6	60.0	34:74	42.63

No. 1.—Area, and Population of each Sex and Colour, according to the Census taken in each of the Years 1891 and 1901.

			-		Population.				
AREA.	Area, Years.		HTE.	Coro	URED.	Total.			
		Males.	Females.	Males.	Females.	Males.	Females.	TOTAL.	
Sq. Miles. {	1891 (Census) 1901 "	134	16 Not av	41,666 ailable.	43,791	41,800 21,176	43,807 20,671	85,607 (a) 41,847	

Note.—The area (about 23,280 square miles) and population of the British "Protected Districts," adjacent to the Colony, are excluded from the above table.

(a) Population of Lagos Island and Harbour and Ebute Metta only. A census of the districts in 1901 was not taken as this, it is stated in the Lagos Report for 1902, "would have entailed a large expenditure of money." The population of the whole Colony at the Census of 1901 was estimated at 1,388,847 persons.

No. 2.—Number of Births, Deaths, and Marriages Registered in the Town and Island of Lagos and in Ebute Metta (a) in each of the Years 1901, 1902, and 1903.

	Y	ears.		Вівтнѕ.	DEATHS.	MARRIAGES.
190,1				 2,115	1,914	40
1962	•••		•••	 2,129	1,993	36
1903			•••	 2,177	2.079	Not stated.

(a) Registration of Births and Deaths commenced at Ebute Metta on 1st July, 1901.

No. 3.—Number of Schools, and of Scholars of each Sex on the Registers, in each of the Years 1901, 1902, and 1903.

	Religious No. of Schools And Departments.			Number of Scholars on the Registers.											
Religious Denomination of Schools.	DEI		ents.		1901.			1902.			1903.				
			1903.	Males.	Females.	TOTAL.	Males.	Females.	TOTAL.	Males.	Females.	TOTAL.			
Church of England	25	25	31	1,462	591	2,053	1,507	646	2,153	1,292	501	1,793			
Wesleyan Methodist	16	14	15	663	232	895	618	219	867	683	193	876			
Roman Catholic	21	21	19	462	399	861	464	431	895	534	446	980			
United Native	6	6	7	203	58	261	189	26	(b) 265	220	90	310			
Government	8	8	8	195	13	208	185	12	197	158	7	165			
Other	8	6	6	(a)	(a)	179	91	35	126	188	39	227			
TOTAL	84	80	86	(a)	(a)	4,457	3,084	1,369	(b)4,513	3,075	1,276	4,351			

(a) Complete particulars are not available.

(b) Sic in original.

LAGOS: 461

No. 4.—Number of Persons Apprehended or Summoned, Convicted, and Acquitted in each of the Years 1901, 1902, and 1903.

Number of Pers	·	.,	ENDED	or Summon	ED			$\dots \begin{cases} 1901 \\ 1902 \\ 1903 \end{cases}$	1,754 2,016 2,920	
•	•		,		Number (	of Persons C	ONVICTED.		NUMBER OF	
	•	YEARS.		For Cattle Stealing and Arson,	For other Offences against Property.	For Offences against the Person.	For other Offences.	Тотаь.	PERSONS ACQUITTED OR DIS- CHARGED.	
In Inferior Courts	{	1901 1902 1903	•••	26 16 33	176 215 249	226 221 267	\$40 1,038 1,925	1,268 1,490 2,474	420 456 397	
In Superior Courts	{	1901 1902 1903	•••	$\frac{2}{2}$	19 25 9	7 20 16	1 3 4	29 48 31	(a) 16 (a) 27	

⁽a) Including one person "found insane."

No. 5.—Total Gross Amount of Public Revenue and Expenditure in each of the Years ended 31st March, 1901, 1902, and 1903.

	_		1901.	1902.	1903.	
,			Yea	ars ended 31st Mar	rch.	
			£	. 3,	£	
REVENUE (a)	•••	•••	 211,467	275,022	359,960	
EXPENDITURE	•••		 187,125	235,195	254,831	İ

⁽a) Exclusive of advances made through the Crown Agents.

No. 6.—Gross Amount of the various Branches of Public Revenue and Expenditure during the Year ended 31st March, 1903.

Branches of Revenue,	Gross Amount.	Branches of Expenditure.	GROSS AMOUNT.
Customs—Import Duties  Harbour and Lighthouse Dues  Warehouse Rents, including Petroleum and Gunpowder Storage  Licences: Liquor Other Stamp Duties  Court Other  Court Other  Hospital Fees and Receipts Land Sales (including Royalties) Postal Receipts Telegraph Receipts Telegraph Receipts Telegraph Receipts Linterest on Investments Sale of Government Property Rent Railway and Tramway Receipts Freight and Passages, Government Vessels Labour Capitation Miscellaneous	£ 287,510 1,041 1,214 -6,386 854 859 -1,057 47 2,024 318 222 2,356 190 816 2,236 1,092 582 45,961 582 4,222 615	Governor Colonial Secretary's Office Customs, Treasury and Audit Departments Supreme Court and King's Advocate Prisons Department Constabulary and Houssa Force Educational Government Chemists' Laboratory Medical and Sanitary Woods and Forests and Botanical and Agricultural Departments Harbour Department and Government Vessels Engineer's Department Land and Survey Department Lund and Survey Department Public Works Printing and Stationery Post Office Subsidy to Telegraph Company Railway Interior Department—including Allowances to Native Chiefs Pensions, Charitable Allowances, and Gratuities Interest on Public Debt Miscellaneous	£ 5,797 3,524 11;746 9,176 3,082 36,756 8,506 643 18,349 3,850 7,129 4,702 2,937 34,821 3,122 2,105 1,000 33,795 8,788 5,717 51,368 2,418
TOTAL	359,960	TOTAL	254,331

PUBLIC DEBT.—It is stated in the Report on the Lagos Blue Book for 1903 that "the total capital expenditure on railways up to the 31st March, 1903, was £1,210,729, made up as follows:—

From surplus Funds of the Colony ... 129,700
By Imperial Treasury Loan ... ... 792,500
Advances obtained by Crown Agents ... 288,529

The full borrowing powers of the Colony, as provided by law, amounts to £1.261,000, but no money had been raised in the public market up to 31st March, 1903."

No. 7.—Number and Tonnage of British and Foreign Vessels Entered and Cleared in each of the Years 1901, 1902, and 1903.

				ENTE	ERED.		,	CLEARED.						
Yea	RS.	Brit	risu.	For	EIGN.	To	ral.	Bri	rish.	For	EIGN.	Total.		
		Vessels.	Tons.	Vessels.	Tons.	Vessels.	Tons.	Vessels.	Tons.	Vessels.	Tons.	Vessels.	Tons.	
1901		331	379,762	127	105,966	458	485,728	327	368,042	140	122,028	467	490,070	
1902	•••	324	364,400	224	216,539	548	580,939	319	356,251	216	207,267	535	563,518	
1903	•••	328	433,594	202	195,118	530	628,712	328	433,057	201	193,091	529	626,148	

No. 8.—Number and Tonnage of Sailing and Steam Vessels of each Nation Entered and Cleared during the Year 1903.

			ENTE	RED.					CLEA	ARED.		
NATION- ALITY OF VESSELS.	SAIL	ING.	STF	EAM.	To	ral.	SAII	ING.	STE	EAM.	TOTAL.	
v mortio,	Vessels.	Tons.	Versels.	Tons.	Vessels.	Tons.	Vessels.	Tons.	Vessels.	Tons.	Vessels.	Tons.
British	-	-	328	433,594	328	433,594	_	_	328	433,057	328	433,057
German	-		200	194,144	200	194,144	-	_	199	192,117	. ,199	192,117
French		-	1	675	1	675	_	-	1	675	1	678
American (U.S.)	1	299		_	1	299	1	299	_	-	1	299
TOTAL	1	299	529	628,413	530 (a)	628,712 (a)	1	299	528	625,849	529 (b)	626,148 (b)

(a) Of which 175 were British Mail Stoamers of 359,396 net tons.
(b) ", 184 ", " 373,271 "

No. 9.—NUMBER and TONNAGE of BRITISH and FOREIGN VESSELS ENTERED and CLEARED from and to EACH COUNTRY, with CARGOES and in BALLAST, during the Year 1903.

		WITH C	ARGOES.			In Bar	LLAST.		WITH C	ARGOES A	AND IN BA	LLAST.
COUNTRIES FROM AND TO WHICH ENTERED AND	Brit	ush.	Fore	ign.	BRIT	isu.	Fore	IGN.	Brit	eisii.	Fore	IGN.
CLEARED.	Vessels.	Tons.	Vessels.	Tons.	Vessels.	Tons.	Vessels.	Tons.	Vessels.	Tons.	Vessels.	Tons.
				,		ENTE	RED.					
United Kingdom	102	201,738	_	_	_	_	_		102	201,738	_	_
British Possessions: 'Sierra Leone Gold Coast Niger Protectorate	-1 80	433 35,848		3,498 11,008	  44	<u> </u>	_ 		1 	433 45,520		3,498 11,008
Foreign Countries: Germany GermanWestAfrica: Cameroons Swakopmond Holland FrenchWestAfrica: Porto Novo Other	21 = 1 2	22,773 — 1,557 653	44 24 11 — 80 2	78,821 57,176 22,405 — 11,567 3,552	1 111 11		- 1 - 3 1	 360   60 675	21 — 1 — 2 — 2	22,773 — 1,557 653	25 11 — 83	78,821 57,536 22,405 — 11,627 4 227
Portuguese West Africa. Leeward Coast of Africa. (b) United States	- 77 -	— 160,917 —	- 1	5,697 — 299	- -		_ _ _	_ _ _ _	77	160,917	- 1	5,697 — 299
Totals of British ) AND of Foreign 5	284	423,922 (a)	197	194,023	44	9,672	5	1,095	328	433,594 (a)	202	195,118
TOTAL Vessels		61	481 7,945			10	49 0,767			62	530 8,712	
						CLEA	ARED.					
United Kingdom	80	162,572	_	-	_	_	-	_	80	162,572	_	-
British Possessions: Sierra Leone Niger Protectorate	1 103	433 38,918	-14	18,300	- 20	5,512		4,035	1 123			22,335
Foreign Countries: Germany German West A frica: Cameroons Swakopmond Congo Free State France French West A frica: Porto Novo Other Delagoa Bay Portuguese West A frica, Leeward Coast of A frica. (b)	14    106	12,200   328  10  212,854	38 22 2 - 1 27 6 - 10	77,438 54,221 2,954 675 3,470 8,759 14,968		402 	    56  	8,271	14 = 1 - 1 - 1 106	656 ———————————————————————————————————	22 2 1 83 6 -10	77,438 51,221 2,954 675 11,741 8,723 14,968
TOTALS OF BRITISH }	306	426,815	120	180,785	22	6,242	81	12,306	328	433,057	201	193,091
TOTAL Vessels Tons		60	426 7,600			1	103 8,518			62	529 26,148	

Note.—All the above vessels entered and cleared at the Port of Lagos.

(a) Sio in original.

(b) The figures given represent the number and tonnage of mail steamers entered from or cleared to the Leeward Coast. Further details cannot be given as the countries whence arrived and to which departed are not stated in the original returns

No. 10.—Total Value of the Imports and Exforts of Merchandise, and of Bullion and Specie, in each of the Years 1901, 1902, and 1903.

			-	IMPORTS.		EXPORTS.					
Ye.	ins.		Merchandise.	Bullion and Specie. (a)	TOTAL.	Merchandise.	Bullion and Specie.	TOTAL.			
1901 1902 1903		•••	£ 724,869 895,314 863,815	£ 12,416 35,431 332	£ 737,285 930,745 864,147	£ 798,031 1,259,683 924,950	£ 111,201 78,182 221,374	£ 909,232 1,337,865 1,146,324			

Note.—The above figures include the value of Transhipment Trade.

(a) Including Gold Dust.

No. 11.—TOTAL VALUE of IMPORTS and EXPORTS (including BULLION and SPECIE) from and to EACH COUNTRY, distinguishing the EXPORTS of DOMESTIC and other PRODUCE, during the Year 1903.

,		. <b>.</b>	•		Exports.		
Countri	ES.		Imports.	Produce of Lagos.	Produce of other Countries.	TOTAL.	
United Kingdom			£ 641,204	£ 274,230	91,94 <u>1</u>	£ 366,171	
Sierra Leone Gold Coast			6 1,438 39,411 3,662	1,041 6,511 4,091	5,800 6,159 103,721 16,876	5,800 7,200 115,235 20,967	
Total British	Possessioń:	s	44,517	11,643	137,559	149,202	
Total British	EMPIRE		685,721	285,873	229,500	515,373	
German West Africa Holland			149,941 70 10,343 1,333 92 878 1,400 53 33 8,710 228 2 7 2,469 2,867	598,209 62 ———————————————————————————————————	63 741 — 5 24,147 — 101 — — —	595,272 803 1: 310 29,909 152 2 - - - - - - - - - - - - -	
TOTAL FOREIGN	COUNTRIES	s	1,78,426	605,894	25,057	630,951	
Тотан		•••	864,147	891,767	254,557	1,146,324	

No. 12.—QUANTITIES and VALUE of PRINCIPAL ARTICLES (including Bullion and Specie) IMPORTED (or in TRANSIT) from VARIOUS COUNTRIES during the Year 1903.

ARTICLES, AND COUNTRIES WHENCE IMPORTED.	Quantities.	Value.	ABTICLES, AND COUNTRIES WHENCE Quantities. IMPORTED.		Value,
Acrated Waters: United Kingdom Germany Other Foreign Countries	=	£ 1,951 1,194 69	Apparel: United Kingdom British Pessessions Foreign Countries	1111	£ 7,344 111 305
Total		3,214	Total	_	7,760
Ale and Porter:	<u> </u>	1,120, 1,517	Beads: United Kingdom British Possessions Germany Other Foreign Countries		6,725 375 11,207 886
Total	<u>-</u>	2,747	Total		19,193

No. 12.—QUANTITIES and VALUE of PRINCIPAL ARTICLES (including BULLION and SPECIE)
IMPORTED (or in Transit) from various Countries during the Year 1903—continued.

Articles, and Countries whence Imported.	COUNTRIES WHENCE   Quantities.   Value.   COUNTRIES WHENCE				
Beef and Pork: United Kingdom Foreign Countries	<i>Lbs.</i> 144,565 7,278	£ (a) 3,621 182	Glassware: United Kingdom British Possessions Germany	111	£ 1,006 52 1,699
Total	151,843	(a) 3,803	Other Foreign Countries  Total	<del></del>	2,813
Books: United Kingdom Slerra Leone Foreign Countries	·	1,544 12 4	Grain :  Rice : United Kingdom		4,484
Total		1,560	British Possessions Germany Other Foreign Countries	249 6,154 186	124 3,077 94
Bread and Biscuit: United Kingdom British Possessions Foreign Countries		3,546 3 39	Total	15,559	7,779
Total	·	3,588	Gunny Bags: United Kingdom Germany	_	5,618 2,926
Building Materials (except Cement):		-	Total		8,544
United Kingdom Old Calabar Germany	=	8,985 6 1,264	-		
Other Foreign Countries Total		1,160	Guns: United Kingdom British Possessions Germany Other Foreign Countries	No. 4,511 303 5,432	1,079 106 1,421
Cement: United Kingdom Germany Other Foreign Countries		635 2,137 294	Total	10,692	2,751
Total	· _	3,066	Gunpowder: United Kingdom Germany Porto Novo	Lhs. 17,280 226,060 77	(b) 279 2,941 2
Chemicals and Drugs: United Kingdom British Possessions Foreign Countries	· =	2,997 9 95	Total	243,417	(b) 3,222
Total		3,101	Haberdashery: United Kingdom British Possessions Germany	=	16,854 214
Coal: United Kingdom Germany	•Tons. 1,874 1,855	1,621 1,315	Other Foreign Countries	=	1,101
Total	3,729	2,936	Total	_	18,568
Cotton Goods: United Kingdom British Possessions Germany	, <u> </u>	372,479 111 8,338	Hardware and Cutlery: United Kingdom British Possessions Germany Other Foreign Countries	=======================================	15,601 115 3,356 270
Other Foreign Countries	_	994 185	Total		19,342
Total	-	382,107	Hats and Caps:		
Earthenware: United Kingdom British Possessions Germany	· =	6,454	United Kingdom British Possessions Germany Porto Novo	=	3,816 54 1,003 12
Other Foreign Countries		923 13 7,394	Total	_	4,885
Flour: United Kingdom Foreign Countries		7,117	Kola Nuts: Gold Coast Sierra Leone	Lbs. 2,137,335 27,636	38,168 497
Total	·· <del>-</del>	7,238	Foreign Countries Total	2,166,707	38,696

⁽a) Including £7 the value of a quantity for which the weight was not stated. (b), Including £55 the value of a quantity for which the weight was not stated.

No. 12.—QUANTITIES and VALUE of PRINCIPAL ARTICLES (including Bullion and Specie) Imported (or in Transit) from various Countries during the Year 1903—continued.

ARTICLES, AND COUNTRIES WHENCE IMPORTED.	Quantities.	Value.	Articles, and Countries whence Imported.	Quantities.	Value.
Lamps: United Kingdom Germany Other Foreign Countries	<u>-</u>	£ 1,703 1,076 116	Soap: United Kingdom Foreign Countries	_	£ 5,724 54
Total		2,895	Total	_	5,778
Machinery: United Kingdom British Possessions Germany Other Foreign Countries	 -	2,704 25 837 89	Spirits: Alcohol: (a) Germany	Gallons. 326,972	10,644
Total	_	3,655	Genera: United Kingdom Germany Holland	Gallons. 2,315 434,475 80,123 28	590 36,637 6,276 18
Matches: United Kingdom Germany Porto Novo	=	552 3,943 1	Porto Novo Total	516,941	43,521
Total		4,496	Hum: United Kingdom Sierra Leone Germany Brazil	Gallons, 584 3 207,532 10,470	134 2 10,067 610
Oil, Kerosine: United Kingdom Germany Holland Canary Islands	Gallons. 1,081 115,275 8,234 307,357	27 2,201 208 7,397	Other Foreign Countries  Total	623 219,212	10,936
United States	531,773	2,197 12,033	Whiskey: United Kingdom Other Foreign Countries	Gallons. 5,721 934	2,455 412
Provisions: United Kingdom British Possessions Germany Other Foreign Countries Total		7,469 593 1,165 488 9,715	Total  Stationery: United Kingdom Foreign Countries  Total		2,921 315 3,236
Railway Materials: United Kingdom Germany Total	<u>-</u>	34,566 1,788 36,354	Sugar of all kinds: United Kingdom Axim Germany Other Foreign Countries Total	Cicts. 3,635 20 4,823 94 8,572	1,451 14 (b) 2,032 54 (b) 3,551
Salt · United Kingdom Germany	Tons. 4,257 1,929	5,760 2,629	Tobacco Pipes: United Kingdom Germany		1,835 87
Total	6,186	8,389	Total		1,372
Shooks and Hoop Iron: United Kingdom British Possessions Germany Other Foreign Countries	- !	10,085 354 6,670 512	Tobacco: Ummanufactured: United Kingdom Germany Porto Novo Brazil	1.bs. 992,085 129,207 156 \$1,374	20,785 2,463 7 2,134
Total	_	17,621	Total	1,202,822	25,389
Silk Goods: United Kingdom British Possessions Foreign Countries		7,482 11 818	Cigars and Cigarettes: United Kingdom British Possessions Germany Other Foreign Countries	=	1,192 23 1,463 278
Total	-	8 311	Total	_	2,951

(a) A trade spirit about 60% over proof.
(b) Including £6, the value of a quantity, for which the weight was not stated.

No. 12—QUANTITIES and VALUE of PRINCIPAL ARTICLES (including BULLION and SPECIE) IMPORTED (or in TRANSIT) from VARIOUS COUNTRIES during the Year 1903—continued.

ARTIGLES, AND COUNTRIES WHENCE IMPORTED.	Quantities.	Value.	ARTICLES, AND COUNTRIES WHENCE IMPORTED.	Quantities.	Value.
Tobacco-cont. Other Manufactured: United Kingdom Cape Coast Foreign Countries Total	Lbs.  1,026 80 384  1,490	£ 129 8 18	Woollen Goods: United Kingdom British Possessions Gormany Other Foreign Countries Total	= =	£ 5,161 24 1,902 246 7,333
Twine: United Kingdom Germany Other Foreign Countries Total		1,380 1,439 224 3,043	Bullion and Specie: Bullion: Gold: United Kingdom	_	35
Umbrellas: United Kingdom Foreign Countries Total	=	1,461 212 1,673	Specie: Silver: Niger Protectorate Foreign Countries Total		267 30 297
Wines: United Kingdom Germany Other Foreign Countries Total	Gallons, 7,370 4,375 4,331 16,076	1,833 636 376 2,845	TOTAL VALUE OF ALL ARTICLES IMPORTED (INCLUDING BULLION AND SPECIE)	864, 4,	

No. 13.—QUANTITIES and VALUE of PRINCIPAL ARTICLES of DOMESTIC PRODUCE EXPORTED to VARIOUS COUNTRIES during the Year 1903.

Auticles, and Countries to which Exported.	Quantities.	Value.	ARTICLES, AND COUNTRIES TO WHICH EXPORTED.	Quantities.	Value.
Beads: Sierra Leone	=	£ 229 520	Ginger: Porto Novo	Cwts. 203	£ 120
Porto Novo Other Foreign Countries		188 13	Ivory:	Lbs.	
Total	_	950	United Kingdom Germany	2,975 326	677 74
Cocoa: United Kingdom Germany	<i>Lbs.</i> 184,629 156,832	8,726 2,979	Total	3,301	751
Total	341,461	6,705	Kola Nuts: British Possessions Bahia Other Foreign Countries	<i>Lbs.</i> 56,311 22,443 5,634	777 340 97
Copra : United Kingdom Porto Novo	Gicts. 60 7,541	2 408	Total	84,388	1,214
Total	7,601	410	Palm Kernels: United Kingdom	Tons. 6,674	58,076
Cotton, Raw: United Kingdom Germany	<i>Lbs.</i> 283,131 6,710	6,623 487	Germany	63,568	567,612
Total	289,841	7,110			
Country Cloths: Sierra Leone Other British Possessions Foreign Countries Total		476 1,506 414 2,396	Palm Oil: United Kingdom Germany Bahia	Gallons. 1,898,947 1,275,104 9	137,551 80,694 2 218,247

No. 13.—QUANTITIES and VALUE of PRINCIPAL ARTICLES of DOMESTIC PRODUCE EXPORTED to VARIOUS COUNTRIES during the Year 1903—continued.

ARTICLES, AND COUNTRIES TO WHICH EXPORTED.	Quantities.	Value.	ARTICLES, AND COUNTRIES TO WHICH ENPORTED.	Quantities.	Value.
Potash: Southern Nigeria Protectorate. Gold Const Porto Novo	Cwt*. 300 15 434	£ 797 38 1,305	Shea Butter: (a) Gold Coast Other British Possessions Foreign Countries	<i>Lbs.</i> 51;249 25,743 8,273	£ 2,426 128 148
Bahia Total	754	2,144	Total	85,265	2,702
Provisions: Gold Coast Other British Possessions Porto Novo Other Foreign Countries Total	= = = = -	1,125 535 1,619 195	Wood and Timber:  Makegany: United Kingdom Germany United States	=	51,850 3,800 517
Rubber, Raw: United Kingdom	Lhs, 118,255	14,465	Total	_	56,167
Total (b)	13,057	1,118	TOTAL VALUE OF ALL ARTICLES OF DOMESTIC PRODUCE EXPORTED.	(c) £892	2,803

No. 14.—RATES and AMOUNT of CUSTOMS DUTIES LEVIED on PRINCIPAL DUTIABLE ARTICLES IMPORTED for HOME CONSUMPTION or in TRANSIT during the Year 1903.

Daniel Daniel Daniel Daniel Daniel Daniel Daniel Daniel Daniel Daniel Daniel Daniel Daniel Daniel Daniel Daniel Daniel Daniel Daniel Daniel Daniel Daniel Daniel Daniel Daniel Daniel Daniel Daniel Daniel Daniel Daniel Daniel Daniel Daniel Daniel Daniel Daniel Daniel Daniel Daniel Daniel Daniel Daniel Daniel Daniel Daniel Daniel Daniel Daniel Daniel Daniel Daniel Daniel Daniel Daniel Daniel Daniel Daniel Daniel Daniel Daniel Daniel Daniel Daniel Daniel Daniel Daniel Daniel Daniel Daniel Daniel Daniel Daniel Daniel Daniel Daniel Daniel Daniel Daniel Daniel Daniel Daniel Daniel Daniel Daniel Daniel Daniel Daniel Daniel Daniel Daniel Daniel Daniel Daniel Daniel Daniel Daniel Daniel Daniel Daniel Daniel Daniel Daniel Daniel Daniel Daniel Daniel Daniel Daniel Daniel Daniel Daniel Daniel Daniel Daniel Daniel Daniel Daniel Daniel Daniel Daniel Daniel Daniel Daniel Daniel Daniel Daniel Daniel Daniel Daniel Daniel Daniel Daniel Daniel Daniel Daniel Daniel Daniel Daniel Daniel Daniel Daniel Daniel Daniel Daniel Daniel Daniel Daniel Daniel Daniel Daniel Daniel Daniel Daniel Daniel Daniel Daniel Daniel Daniel Daniel Daniel Daniel Daniel Daniel Daniel Daniel Daniel Daniel Daniel Daniel Daniel Daniel Daniel Daniel Daniel Daniel Daniel Daniel Daniel Daniel Daniel Daniel Daniel Daniel Daniel Daniel Daniel Daniel Daniel Daniel Daniel Daniel Daniel Daniel Daniel Daniel Daniel Daniel Daniel Daniel Daniel Daniel Daniel Daniel Daniel Daniel Daniel Daniel Daniel Daniel Daniel Daniel Daniel Daniel Daniel Daniel Daniel Daniel Daniel Daniel Daniel Daniel Daniel Daniel Daniel Daniel Daniel Daniel Daniel Daniel Daniel Daniel Daniel Daniel Daniel Daniel Daniel Daniel Daniel Daniel Daniel Daniel Daniel Daniel Daniel Daniel Daniel Daniel Daniel Daniel Daniel Daniel Daniel Daniel Daniel Daniel Daniel Daniel Daniel Daniel Daniel Daniel Daniel Daniel Daniel Daniel Daniel Daniel Daniel Daniel Daniel Daniel Daniel Daniel Daniel Daniel Daniel Daniel Daniel Daniel Daniel Daniel Daniel Daniel Daniel Daniel Daniel Daniel Daniel Daniel Daniel Daniel Da	RATES OF DUTY LEVIED IN	URING THE YEAR 1903.	Amount
PRINCIPAL DUTIABLE ARTICLES.	Home Consumption Entries.	Goods in Transit.	Received.
IMPORT DUTIES.  Beads	1 0 0 6 10% 10% 10% (c) 10% 2 0 0 2 0 2 0 2 (sparkling, 3s.; Claret, 3s.; Cheret, 2s. (a) 3 0 Manufactured, 8d.; Unmanufactured, 4d.	If in transit to Porto Novo, or to places inland beyond the Western limit of the Colony or Pro- tectorate of Lagos, or to parts beyond the seas, other than Northern and Southern Nigeria (d), one quarter the full duty.  11d. Manufactured, 1d.; Unmanufactured, id.; Unmanufactured, id.; OAND IN TRANSIT.	£ 1,915  459 580 74 6,085 1,337 38,195 766 1,830 1,705 2,167 4,416 6,902 1,281 160,377 19,544  £260,817

⁽a) A fatty substance obtained from the seed of the *Bassia Parkii*.
(b) The figures represent the exports of African rubber—the collection of rubber in Lagos being restricted under Ordinance No. 14 of 1902.
(c) There is a slight discrepancy between the figures given in the "Article" and "Country" Tables in the original returns. According to the "Article" Table the total value of Domestic Exports amounted to £892,803, whereas according to the "Country" Table the value was £891,767—a difference of £1,036.

Note.—There are no Export Duties levied in Lagos.

(a) No allowance is made for under proof.

(b) No folded cotton woven goods (except handkerchiefs) are allowed to be imported into the Colony or Protectorate unless folded in folds of not less than 36 inches in length, and each piece being marked with the number of yards and inches (if any) contained therein.

(c) Building materials and surgical, &c., instruments, Free.

(d) No dutiable goods may be exported from the Colony or Protectorate of Lagos to Northern and Southern Nigeria until the full duty has been paid, no drawback being allowed. No further duty is leviable on the goods on their importation into Northern or Southern Nigeria.

ĹAĠOŚ. 469

No. 15.—Amount Deposited in and Withdrawn from the Government Savings Bank in each of the Years 1901, 1902, and 1903, with the Number of Depositors and the Total Amount standing to their Credit at the end of each of those Years.

	Number of	Amount.					
YZARS.	DEPOSITORS AT END OF YEAR	Deposited. (a)	Withdrawn.	Standing to Credit of Depositors at end of Year. (a)			
1901	1,323	£ 10,470	£ 9,924	£ 16,663			
1902	1,465	12,491	9,970	19,184			
1903	1,665	12,495	11,115	20,564			

⁽a) Including accrued interest.

No. 16.—ESTIMATED NUMBER of LETTERS, NEWSPAPERS, PARCELS, &c., DEALT with in each of the Years 1901, 1902, and 1903.

Delivery,	Years.	Letters.	Post Cards.	NEWSPAPERS, BOOK PACKETS, SAMPLES, AND CIRCULARS.	Parcels,
		No.	No.	No.	No.
ſ	1901	22,310	255	5,050	
Internal	1902	41,280	12	3,792	- ,
	1903	55,976	156	5,892	84
i r	1901	133,378	19,549	73,494	7,206
External (from and to Places outside the Colony)	1902	167,404	10,108	115,772	8,680
	1903	168,260	14,814	93,247	10,909
ſ	1901	155,688	19,801	78,544	7,206
TOTAL	1902	208,684	10,120	119,564	8,680
	1903	224,236	15,000	99,139	10,993

Note.—There were 10 Post Offices open within the Colony at the end of 1901 and 11 at the end of 1902 and 1903.

No. 17.—NUMBER of MONEY ORDER OFFICES and AMOUNT of MONEY ORDER TRANSACTIONS between the COLONY and PLACES ABROAD in each of the Years 1901, 1902, and 1903.

	ν	ARS.			Number of	AMOUNT OF M	ONEY ORDERS.
	11.	AKB.			Money Order Oppices.	Issued.	Paid.
						£	£
1901		•••	•••		5	9,392	12,206
1902	•••	•••	•••		5	9,258	10,266
1903	•••	•••		•••	ō	11,017	10,882

TELEGRAPHS.—The African Direct Telegraph Company is subsidized by the Colonial Government at the rate of £1,000 per annum. In addition to the Company's line there were 263 miles of Government Telegraph Lines within the Colony in 1902 and 291 miles in 1903. Further information is not available.

No. 18.—RAILWAY STATISTICS of the LAGOS GOVERNMENT RAILWAY for each of the Years 1901, 1902, and 1903.

			YE	ARS.			Length of Line.	Receipts.	Working Expenses.
,	1901						Miles. 124	(a) 9,936	£ (a) 11,576
	1902	•••	•••		•••		124	43,311	38,808
	1903	•••	•••		•••	•••	124	48,986	44,073

Note.—The line was open for public traffic on March 4th, 1901.

(a) For the last 4 months of 1901 only.

No. 19.—NUMBER of VARIOUS KINDS of LIVE STOCK and POULTRY in each of the Years 1900, 1901, and 1902.

YEAR	s.	Horses.	Horned Cattle.	Sнеер.	GOATS.	Pigs.	Fowls (including Guinea Fowls).	DUCKS AND TURKEYS.
		No.	No.	No.	No.	No.	No.	No.
1900		270	939	1,764	1,819	2,259	47,745	2,589
1901		150	1,225	1,898	2,122	2,372	196,428	3,075
1902		108	1,522	1,610	2,600	2,426	169,442	1,939

Note.—Particulars for 1903 are not available.

No. 20.—Average Prices of various Articles for Use or Consumption in each of the Years 1901, 1902, and 1903.

	RTIOLES:		Average Prices.	
A1	TIOLES:	1901.	1902.	1903.
Wheaten Flour Bread Horses Horned Cattle Sheep Goats Swine Swine Milk Butter, Salted Cheese Beef Mutton Pork Rice Coffee Tea Sugar Salt Wine Brandy Beer Tobacco Farina Cassava Yams Turkeys Ducks Ducks Guinea Fowls Pigeons Pineapples Bananas Plantains Plantains Potatoes (śweet)	per Barrel of 196 Lbs per Lb Each per Tin per Tin per Ton per Basket of 20 per Banch per Bunch per Basket per Bunch per Baket per Bunch per Baket per Baket per Bunch per Baket per Bunch per Baket	£ s. d.  11. 10s. to 21. 10s. 0 0 6 11. to 251. 21. 10s. to 51. 7s. 6d. to 11. 10s. 4s. to 15s. 10s. to 11. 10s. 0 0 9 0 2 0 0 1 9 0 0 10 0 0 11 0 0 6 11d. to 3d. 0 3 0 2s. 6d. to 3d. 1d. to 3d. 1d. to 3d. 1d. to 3d. 1l. 4s. to 3f. 1l. 4s. to 3f. 1l. 4s. to 3f. 1l. 4s. to 3f. 1l. 4s. to 3f. 1l. 4s. to 3f. 1l. 4s. to 3f. 1l. 4s. to 3f. 1l. 4s. to 3f. 1l. 4s. to 3f. 1l. 4s. to 3f. 1l. 4s. to 3f. 1l. 4s. to 3f. 1l. 4s. to 3f. 1l. 4s. to 3f. 1l. 4s. to 3f. 1l. 4s. to 3f. 1l. 1ls. to 15s. 5s. to 15s. 2s. 6d. to 4s. 1s. to 2s. 1td. to 3f. 0 0 6 10 0 9	£ s. d.  11. 10s. to 21. 10s.  0 0 6  11. to 251.  21. 10s. to 57.  7s. 6d. to 11. 10s.  4s. to 15s.  10s. to 11. 10s.  6d. to 9d.  0 2 0  0 1 9  0 0 10  0 0 11  0 0 6  11d. to 3d.  0 3 0  2s. 6d. to 3s.  3d. to 6d.  4 4 5  12s. to 3l.  14. 4s. to 3l. 12.  9s. to 11. 10s.  0 1 0  5s. to 7s. 6d.  0 2 6	£ s. d.  11. 5s. to 11. 10s.  0 -0 6  51. to 151.  21. 10s. to 51.  7s. 6d. to 11. 10s.  5s. to 15s.  15s. to 15.  15s. to 15.  6d.  0 2 6  0 1 6  0 0 9  0 0 9  0 0 6  1 1 d. to 3d.  0 1 6  2s. 6d.+to 3s.  3d. to 6d.  4l. to 4l. 5s.  12s. to 3l.  1. 4s. to 3l. 10s.  0 9  10d. to 1s.  5s. to 1s.  5s. to 1s.  5s. to 1s.  5s. to 1s.  6d. 10 1s.  5s. to 1s.  2s. to 4d.  1s. 6d. 1o 1s.  1s. to 2s.  1d. to 3d.  1d. to 6d.  6d. to 6d.  1s. fol. to 1s.  1s. to 2s.  1d. to 3d.  1d. to 6d.  6d. to 9d.  0 1 0

THIS VOLUME IS TIGHTLY BOUND



No. 21.—Average Rates of Wages for various Descriptions of Labour in each of the Years 1901, 1902, and 1903.

	· î b			. T.					Average Rates of Wages.			
	· D	ESURII	TION	OF TIA	воок.				1901.	1902 and 1903.		
Prædial (a)				••			{	per Annum per Day	9l. to 18l. 9d. to 1s. 3d.	9l. to 18l. 9d. to 1s. 3d.		
Domestic Servants Stewards	•••			•••				per Annum	91. to 301.	9l. to 30l. 15l to 30l.		
Cooks	•••	•••	•••	•••	•••	•••	•••	"	-	24 <i>l</i> . to 36 <i>l</i> .		
Trades: Builders								per Day	4s. 6d. to 7s. 6d.	4s. 6d. to 7s. 6d.		
Carpenters Masons	•••	•••	•••	•••	·· <b>·</b>		•••	"	} 1s. 6d. to 4s. 6d.	1s. 6d. to 4s. 6d.		
Blacksmiths Printers Painters			•••	•••				"	} } 1s. 6d. to 3s. 6d.	1s. 6d. to 3s. 6d.		
Shoemakers	•••	•••		•••	•••			"		1 07 1 0		
Tailors Coopers		•••			•••	•••	•••	"		1s. 6d. to 3s.		
Canoemen	•••	•••	•••	•••	•••	•••	•••	,,	9d. to 1s. 6d.	9d. to 1s. 6d.		

⁽a) All field labourers and gardeners are generally hired by the month; if paid by the day they get higher wages.

No. 22.—ABSTRACT of METEOROLOGICAL OBSERVATIONS taken at LAGOS (22 feet above sea-level) in each of the Years 1902 and 1903.

		.: ,		l'emperatu	IRE OF THE	E AIR IN T	•		EAN IDITÝ	Rainfall.		
Мокти	s <b>.</b>			1902.			1903.			e Satura- = 100).	· Itala	rauu.
-	•		Absolute Maximum.	Absolute Minimum.	Mean.	Absolute Maximum.	Absolute Minimum,	Mean,	1902,	1903.	1902.	1903.
January February March April May June July August September October November December			Deg. Fah. 91 92 95 92 91 88 86 85 88 90 91	Deg. Fah. 68 70 73 72 70 70 70 70 70 70 75 66	Deg. Fah. 80·4 83·0 83·2 84·1 81·0 80·1 78·4 78·8 78·5 79·7 82·0 82·5	Deg. Fah. 92 93 93 92 92 92 89 88 84 85 88 91	Deg. Fah. 68 69 70 74 69 70 68 70 70 71	Deg. Fah. 83-9 80-9 84-3 84-1 83-4 79-4 77-5 77-3 78-4 79-3 81-2 79-9	Per Cent. 79 89 86 76 77 77 77 83 78 80 83 78	Per Cent.   Not   stated.	Inches. 0:00 1:82 2:17 5:09 4:62 14:33 5:90 0:53 8:02 3:30 0:16 0:00	Inches. 0:00 3:41 1:86 7:39 3:10 21:62 8:75 0:69 11:05 6:87 4:11 1:23
FOR THE	YEAR		95	66	81-1	93	68	80.8	80	_	45.94	70.03

# GOLD COAST.

No. 1.—APPROXIMATE AREA, and POPULATION of each SEX, according to the CENSUS taken in each of the Years 1891 and 1901.

		POPULATION.								
DISTRICTS.	Approximate Area.	(	Census of 1891		Census of 1901.					
		Males.	Females.	Тотаг.	Males.	Females.	TOTAL.			
Eastern Wassaw Axim	Square Miles.	49,977 25,506 17,214 63,502 65,776 42,995 58,636 8,013 23,753 21,192 71,839 226,968	73,706 29,364 17,649 64,371 83,052 47,169 62,976 7,895 33,116 25,038 76,769 277,406	123,683 54,870 34,863 127,873 148,828 90,164 121,612 15,908 56,869 46,230 148,608 504,374	37,379 9,303 17,876 47,704 23,915 29,274 65,805 6,592 22,647 76,992 247,534	43,224 8,827 16,449 52,578 33,905 33,663 77,336 6,812 23,840 97,232 88,755 343,549	80,603 18,130 34,325 100,282 57,820 62,937 143,141 13,404 46,487 174,224 163,997 591,083			

⁽a) The figures for the "Protected Territories" are stated to be partly estimated.

No. 2.—Number of Government and State-aided Schools, Number of Scholars of each Sex on the Rolls, and Number in Average Attendance in each of the Years 1901, 1902, and 1903.

7			Number of	NUMBER O	F SCHOLARS ON	THE ROLLS.	NUMBER IN
DENOMI	INATION.		Schools.	Males.	Females.	TOTAL.	AVERAGE ATTENDANCE,
	***************************************				1901.		
Mohammedan Wesleyan Basel Mission Bremen Mission Undenominational:			 11 (a) 39 57 3 6	1,239 40 4,110 2,863 102 1,421	82 1 631 1,133 75 217	1,821 41 4,741 3,996 177 1,638	938 38 3,135 3,137 156 1,144
					1902.		
Mohammedan Wesleyan Basel Mission Bremen Mission . Undenominational:			 10 1 40 (b) 52 6 7 (b) 116	1,203 45 4,182 2,651 235 1,591	86 -569 1,139 192 236 -2,222	1,289 45 4,751 3,790 427 1,827	959 35 3,307 2,998 330 1,309
					1903.		
Mohammedan Wesleyan Basel Mission Bremen Mission Zionist Undenominational:			 12 1 41 55 7 1	1,194 48 4,287 2,858 331 124 1,632	91 1 562 1,137 266 12	1,285 49 4,849 5,995 597 136	1,028 38 3,111 3,154 412 87 1,273
TOTAL.		•••	 124	10,474	2,319	12,793	9,403

Note.—In addition to the above there were 78 private schools open in 1901, 129 in 1902, and 143 in 1903, complete particulars for which were not returned.

(a) Exclusive of four schools the particulars for which were not returned.

(b) Exclusive of two schools the particulars for which were not returned.

#### GOLD COAST.

No. 3.—Number of Persons Apprehended or Summoned, Convicted, and Acquitted in each of the Years 1901, 1902, and 1903.

Number of Persons	s A	PPREHE	NDED	or Summor	KED			$$ ${1901 \atop 1902 \atop 1903}$	5,466 7,260 7,343
						Number of Persons Acquitted or Dis- charged.			
		YEARS.		For Slave Dealing.	For Offences against Property.			For Offences against the Person.	against Por other
		1901		13	551	540	2,838	3,942	1,397
In Inferior Courts	. }	1902		4	855	739	3,805	5,403	1,688
l	- [ '	1903	!	12	851	605	4,032	5,503	1,614
		1901		-	20	24	14	58	39
In Superior Courts	.{	1902		_	15	27	34	76	27
	IJ	1903		_	28	30	32	90	(a) 74

Note.—Exclusive of Ashanti and the Northern Territories, in which territories 1,922 persons were apprehended or summoned and 1,524 convicted during 1903.

(a) Including one prisoner found insanc.

No. 4.—Total Gross Amount of Public Revenue and Expenditure in each of the Years 1901, 1902, and 1903.

£ £ £  Revenue (a) 471,193 491,755 554,553			_		1901.	1902.	1903.	
EXPENDITURE (b) 469,459 522,608 593,956					471,193	491,755	554,553	

(a) Exclusive of Parliamentary Grants-in-aid amounting to £222,700 in 1901, £19,748 in 1902, and £23,000, in 1903.
(b) Inclusive of £124,392 expended on account of the Ashanti disturbances in 1901, £31,735 in 1902, and £14,624 in 1903.

No. 5.—Gross Amount of the various Branches of the Public Revenue and Expenditure during the Year 1903.

BRANCHES OF REVENUE.	GROSS AMOUNT.	Branches of Expenditure.	Gross Amount.
Customs Revenue :	£	Governor and Legislative Council	£ 6,252
Import Duties	369,575	Secretariat	5,109
Warehousing of Goods	1,138	Customs	35,943
Storage of Gunpowder and Firearms	78	Treasury	9,031
Miscellaneous	1,155	Audit Office	1,822
Light Dues	1,903	District Commissioners	13,547
Licences—Liquor	16,627	Judicial	11,405
" Other	688	West African Frontier Force	91,650
Postal Revenue (except Stamps)	1,551	Volunteers	803
Stamp Duties (various Revenue purposes)	26,656	Police	22,463
Ferry Tolls	638	Prisons	11,539
Fines and Forfeitures (including Cus-	} 3,425	Ecclesiastical	701
toms Seizures)	} 0,420	Educational	7,662
Fees (Court, School, and Hospital)	1,012	Botanical	3,302
Carried forward	421,479	Carried forward	221,432

No. 5.—Gross Amount of the Various Branches of the Public Revenue and Expenditure during the Year 1903—continued.

Branches of Revenue.	Gross Amount.	Branches of Expenditure.	GROSS AMOUNT.
Brought forward	£ 424,479	Brought forward	£ 221,432
Sale of Government Property (including School Books, Gazettes, &c., and Prison Manufactures)	1,913	Medical	28,558 5,852
Reimbursements	388	Cemeteries	648
Mines Police	2,163	Lighthouses and Signal Stations	1,258
Mines Surveys	20,105	Railways (a)	40,344
Land Sales	1,827	Public Works: Establishment	14,218
Rents of Government Property	1,291	Recurrent Extraordinary	18,961 37,627
Interest on Investments	153	Post Office and Telegraphs (b)	21,146
Royalties	,7,563	Transport	63,613
Revenue from Ashanti	12,140	Mines Surveys	42,225
" " Northern Territories …	11,891	Pensions and Gratuities	8,314
llailways (a)	65,153	Ashanti :	0,021
Transport Agency	1,539	Ordinary Special	9,977 14,624
Miscellaneous	3,618	Northern Territories	6,201
Total	554,553	Printing Office in the Colony	2,383
		Printing in England	384
		Stationery for all Departments	2,711
		Interest on Savings Bank Deposits	126
Imperial Grants-in-aid on account of :		Charges on account of the Public Debt	41,722
Expenditure in Northern Territories	23,000	Miscellaneous	5,599
Тотаь	577,653	TOTAL	593,956

 ⁽a) The line from Sekondi to Obuassi was taken over from the Construction Department by the Government on 1st July, 1903.
 (b) Including a subsidy of £2,200 to the Telegraph (Cable) Companies and £4,818 for maintenance of telegraphs.

No. 6.—TOTAL AMOUNT of PUBLIC DEBT outstanding at the end of each of the Years 1961, 1902, and 1903.

Purposes of Loans.		UNT OF PUBLIC I	
	1901.	1902.	1903.
Imperial Government: Ashanti Expedition, 1896 West India Regiment (Expenses, 1897-8) Brection of telegraph line to Gausbaga Erection of telegraph lines, Northern Territories Ashanti War, 1900	£ 98,075 10,052 25,000 29,412 100,000	£ 98,075 10,052 — 29,442 400,000	29,798 10,052 29,442 100,000
TOTAL LOANS DUE TO THE IMPERIAL GOVERNMENT	562,569	537,569	538,292
Colonial Governments: Ashanti Disturbances (1900)		_	4,376
From the Crown Agents (pending issue of Loans): Railway purposes	625,500	218,000	612,307
From stock-holders: Railway construction		1,035,000	1,098,000
I .om General Revenue : Various purposes	142,001	292,149	
TOTAL LOAN ACCOUNT	1,330,070	2,082,718	2,252,975

GOLD COASI. 475

No. 7.—Number and Tonnage of British and Foreign Vessels Entered and Cleared in each of the Years 1901, 1902, and 1903.

		ENTERED.							CLEARED.					
YEARS.		Bri	risii.	Foreign.		Total.		BRITISH.		Foreign.		TOTAL.		
	Ves	sels.	Tons.	Vessels.	Tons.	Vessels.	Tons.	Vessels.	Tons.	Vessels.	Tons.	Vessels.	Tons.	
1901 1902 1903	2	84 91 29	477,066 506,224 581,501	172 220 258	233,572 352,303 426,558	456 511 587	710,638 858,527 1,011,059	281 287 322	477,043 495,623 579,255	168 214 257	229,174 312,301 423,063	449 501 579	706.217 837,924 1,992,318	

No. 8.—Number and Tonnage of Sailing and Steam Vessels of each Nation Entered and Cleared during the Year 1903.

			EN'	TERED.			CLEARED.						
NATIONALITY OF VESSELS.	SATI	ING.	ST	EAM.	To	TAL.	SAII	ING.	STI	AM.	То	TAL.	
	Vessels.	Tons.	Vessels.	Tons.	Vessels.	Tons,	Vessels,	Tons.	Vessels.	Tons.	Vessels.	Tons.	
British German French Belgian Italian Portuguese American	= s	3,337 — — — 415 5,128	321 155 56 31 2	581,161 258,400 76,002 81,339 2,274	329 155 56 31 2 1	584,501 258,400 76,002 84,339 2,274 415 5,128	5 - - - - 11	2,135 — — — 5,295	317 156 55 30 2	577,120 25°,127 74,796 81,571 2,274	322 156 55 30 2 —	579,255 259,127 74,796 81,571 2,274 5,295	
TOTAL	22	8,880	565	1,002,179	587	1,011,059	19	7,430	560	994,888	579	1,002,318	

No. 9.—Number and Tonnage of British and Foreign Vessels Entered and Cleared from and to each Country, with Cargoes and in Ballast, during the Year 1903.

	1	With C	ARGOES.			In Ba	LLAST.		WITH (	Cargoes	AND IN B	allast,
COUNTRIES FROM AND TO WHICH ENTERED AND CLEARED.	Bnr	risn.	Foreign.		BRITISH.		Foreign.		British.		Foneign.	
and Chroning	Vessels.	Tons.	Vessols.	Tons.	Vessels.	Tons.	Vessels.	Tons.	Vessels.	Tons.	Vessels.	Tons.
						ENTI	ERED.					
United Kingdom British Possessions :	162	292,737	_	_	1 ;	481			163	293,171	_	_
Lagos	76	164,072	19	29,333	_ i		· i		76	164,072	19	29,883
Southern Nigeria I Protectorate	42	71,814	1	802	-				42	71,344	1	802
Foreign Countries: Germany Lomé Cameroons Belgium France Kotonoo Assinee Other French Possessions in W. Africa		30,748 	57 85 1 16 18 31 1	96,584 136,660 1,435 43,470 22,781 44,120 1,430 3,682	-		- - - -		- 25 - 1 - 8 5	30,748 2,391 9,889 7,197	57 85 1 16 18 31 1	96,584 136,660 1,435 43,470 22,781 44,120 1,430 3,682
Portuguese Pos- sessions in W.	_	_	2	926	1	434	_	_	1	131	2	926
Congo River Liberia United States	$-\frac{1}{7}$	2,391 2,864	15 1 8	40,869 1,137 3,329	=	=	Ξ	=	$-\frac{1}{7}$	2,391 	15 1 8	40,869 1,137 3,329
TOTALS OF BRITISH   AND OF FOREIGN	327	583,633	258	426,558	2	868	_		329	584,501	258	426,558
TOTAL   Vessels Tons		1,010	585 ,191			8	2 68			1,011	587 ,059	

No. 9.—Number and Tonnage of British and Foreign Vessels Entered and Cleared from and to each Country, with Cargoes and in Ballast, during the Year 1903—continued.

Countries		With C	ARGOES.			In Ba	LLAST		With C	ARGOES .	and in B.	ALLAST.
FROM AND TO WHICH ENTERED AND	BRITISH.		Foreign.		British.		Foreign.		BRITISH.		Foreigx,	
CLEARED.	Vessels.	Tons.	Vessels.	Tons.	Vessels.	Tons.	Vessels.	Tons.	Vessels.	Tons.	Vessels.	Tons.
grange, ma was also a straightful and a straightful and a straightful and a straightful and a straightful and a straightful and a straightful and a straightful and a straightful and a straightful and a straightful and a straightful and a straightful and a straightful and a straightful and a straightful and a straightful and a straightful and a straightful and a straightful and a straightful and a straightful and a straightful and a straightful and a straightful and a straightful and a straightful and a straightful and a straightful and a straightful and a straightful and a straightful and a straightful and a straightful and a straightful and a straightful and a straightful and a straightful and a straightful and a straightful and a straightful and a straightful and a straightful and a straightful and a straightful and a straightful and a straightful and a straightful and a straightful and a straightful and a straightful and a straightful and a straightful and a straightful and a straightful and a straightful and a straightful and a straightful and a straightful and a straightful and a straightful and a straightful and a straightful and a straightful and a straightful and a straightful and a straightful and a straightful and a straightful and a straightful and a straightful and a straightful and a straightful and a straightful and a straightful and a straightful and a straightful and a straightful and a straightful and a straightful and a straightful and a straightful and a straightful and a straightful and a straightful and a straightful and a straightful and a straightful and a straightful and a straightful and a straightful and a straightful and a straightful and a straightful and a straightful and a straightful and a straightful and a straightful and a straightful and a straightful and a straightful and a straightful and a straightful and a straightful and a straightful and a straightful and a straightful and a straightful and a straightful and a straightful and a straightful and a straightful and a straight		magnage, and an dis-		. •		CLEA	ARED.				_	
United Kingdom	154	283,145	-	_	2	868	_	_	156	284,013	-	_
British Possessions : Lagos	72	152,671	12	17,163	_	-	-	-	72	152,671	12	17,163
Southern Nigeria   Protectorate	22	37,675	-		_		-	_	22	37,675	-	-
British West Indies	_	_	i —	_	3	1,189	5	2,145	3	1,189	5	2,145
Foreign Countries: Germany Lomé Swakopmund	- ₂₆	32,027 1,444	70 68 2	123,013 101.942 3,511	=	=		=		32,027 1,441	70 68 2	123,013 101,942 3,511
Other German Possessions in	_	_	1	1,443	_	<b>–</b>	-		-	-	1	1,443
W. Africa J Belgium France Kotonoo Assinee	-1 -35 4	2,391 59,228 5,753	14 25 35 4	38,101 34,369 50,306 5,987	=	=		=	$-\frac{1}{35}$	2,391 	14 25 35 4	38,101 34,369 50,306 5,987
Portuguese Pos-	l _	_	1	262	_	_	_		l –	l –	1	262
Africa ) Congo River United States	, 1	2,391 473		43,470 1,351	=	=	=	=	ì 1	2,391 473	16 4	
TOTALS OF BRITISH (	317	577,198	252	420,918	5	2,057	5	2,145	322	579,255	257	423,063
TOTAL { Vessels Tons		998	569 3,116			4,	10 202			1,00	579 2,318	

No. 10.—NUMBER and TONNAGE of VESSELS ENTERED and CLEARED at each PORT, with CARGOES and in Ballast, during the Year 1903.

			ENTE	RED.		-			CLEA	RED.		
Ports.	With C	WITH CARGOES.		In Ballast.		TOTAL.		WITH CARGOES.		last.	Тотаь.	
	Vessels.	Tons.	Vessels.	Tons.	Vessels.	Tons.	Vessels.	Tons.	Vessels.	Tons.	Vessels.	Tons.
Accra	130	258,406	2	868	132	259,274	115	233,858	7	2,878	122	236,736
Ada	41	58,328	-	-	41	58,328	34	43,014	-	_ '	34	43,011
Axim	146	274,614	_	_	116	274,614	167	337,615	-		167	337,615
Beyin	6	7,943	_		6	7,943	5	6,920	_		5	6,920
Capo Coast	16	20,316	-	-	16	20,316	14 ,	22,733	_		14	22,733
Danoe	45	59,236	. –	_	15	59,236	27	35,301	_	_	27	35,301
Dixcove	3	4,337	_		3	4,337	6	9,014	! - !	_ :	6	9,014
Half Assince	33	47,028	_		33	47,028	37	54,823		_	37	54,823
Prampram	4	5,989	_		4	5,989	12	16,241		-	12	16,241
Quittah	96	169,274	_		96	169,274	111	167,337	_	_	111	167,337
Salt Pond	1	1,435	-	_	1	1,435	3	4,537		_	3	4,637
Sekundi	62	101,489	_	_	62	101,489	25	47,588	3	1,324	28	48,912
Other		1,796	_	-	2	1,796	13	19,105	l —	_	13	19,105
Total	585	1,010,191	2	868	587	1,011,059	569	998,116	10	4,202	579	1,002,318



No 11.—Total Value of the Imports and Exports of Merchandise and of Bullion and Specie in each of the Years 1901, 1902, and 1903.

					Imports.			Exports.	
		YEARS	•	Merchandise.	Bullion and Specie.	Total.	Merchandise.	Bullion and Specie.	TOTAL.
1901				 £ 1,595,364	£ 199,823	£ 1,795,187	£ 526,726	£ 33,007	£ 559,733
1902	•••	•••		 1,832,857	287,576	2,120,433	630,675	143,511	774,186
1903	•••	•••	•••	 1,829,578	252,966	2,082,544	670,020	310,922	980,942

No. 12.—Total Value of Imports and Exports (including Bullion and Specie) from and to each Country, distinguishing the Exports of Domestic and other Produce, during the Year 1903.

			Exports.	
COUNTRIES.	Imports.	Produce of Gold Coast.	Produce of Other Countries.	TOTAL.
United Kingdom	 £ 1,439,822	£ 539,673	£ 51,470	£ 594,143
Sierra Leone Lagos Northern Nigeria Protectorate	 338 11,113 128,905 17 3	236 47,008 8,277 23	12,779 1,071 471 9,024	13,015 48,079 3,748 9,017
TOTAL BRITISH POSSESSIONS .	 140,376	50,544	23,345	73,889
TOTAL BRITISH EMPIRE	 1,580,198	590,217	77,815	668,032
Holland	 270,312 49,110 227 14,666 2,858 8,374 96,496 60,273	189,312 3,567 90,260 58 23,509	697 — 1 2 - 5.488 16	190,009 8,567 90,261 2 5,546 23,525 312,910
TOTAL	 2,082,544	896,923	84,019	980,942

No. 13.—QUANTITIES and VALUE of PRINCIPAL ARTICLES (including Bullion and Specie) Imported from various Countries during the Year 1903.

ARTICLES, AND COUNTRIES WHENCE IMPORTED.	Quantities.	Value.	ARTICLES, AND COUNTRIES WHENCE IMPORTED.	Quantities.	Value.
Agricultural Implements and Tools of all kinds: United Kingdom Sierra Leone Germany Other Foreign Countries	- - -	£ 20,676 2 5,783 301 26,762	Bags and Sacks: United Kingdom Lagos Germany France Total	-	£ 3,662 2 2,852 207
Apparel, Wearing: United Kingdom Lagos Other British Possessions Germany African Ports Other Foreign Countries Total	-	51,832 -554 -175 8,088 -514 -477 	Bends: United Kingdom British Possessions Germany Other Foreign Countries	-	13,364 284 9,886 540 24,074

No. 13.—QUANTITIES and VALUE of PRINCIPAL ARTICLES (including Bullion and Specie) IMPORTED from VARIOUS COUNTRIES during the Year 1903—continued.

ARTIGLES, AND COUNTRIES WHENCE IMPORTED.	Quantities.	Value.	ARTICLES, AND COUNTRIES WHENCE IMPORTED.	Quantities.	Value.
Beef and Pork:		£	Cartridges :	No.	£
United Kingdom Lagos	=	7,243	Filled: United Kingdom	542,947	3,326
Germany	_	566 106	Lagos	600	8 40
Other Foreign Countries				6,329	
Total	_	7,923	Total	549,876	3,374
Dear the sent Destan	0.11				
Beer, Ale, and Porter: United Kingdom	Gallons. 24,808	4,446	Unfilled:	No.	
Germany	48 35,198	15 5,439	United Kingdom Foreign Countries	655 802	3 2
Other Foreign Countries	1,560	243	m.4.1	1,457	5
Total	61,614	10,143	rotal	para to an in the second	
	·				
Blue (Indigo) : United Kingdom	Lbs. 114,345	3,512	Conl: United Kingdom	Tons. 5,170	14,090
Germany Other Foreign Countries	61,835	1,249	Foreign Countries	396	836
Other Foreign Countries	944	29	Total	5,566	14,926
Total	177,124	4,820			~
Davis a			Gaanana) Gianna		
Boats, Canoes, and Steam Launches:			Coopers' Stores:	_	12,599
United Kingdom	_	19,642	Sierra Leone	=	2,783
Germany Other Foreign Countries	=	2,654 501	France	= 1	6,091
Total		22,797	Other Foreign Countries		1,123
			Total	_	22,597
Books, Printed:					
United Kingdom British Possessions	=	4,975 452			
Germany	-	605	Cordage:	Crotu. 4,208	20,171
Other Foreign Countries		66	United Kingdom	2	΄ δ
Total	-	6,098	Germany Other Foreign Countries	742 18	2,861 61
Brassware and Copper-	To Company of the Company of the Company of the Company of the Company of the Company of the Company of the Company of the Company of the Company of the Company of the Company of the Company of the Company of the Company of the Company of the Company of the Company of the Company of the Company of the Company of the Company of the Company of the Company of the Company of the Company of the Company of the Company of the Company of the Company of the Company of the Company of the Company of the Company of the Company of the Company of the Company of the Company of the Company of the Company of the Company of the Company of the Company of the Company of the Company of the Company of the Company of the Company of the Company of the Company of the Company of the Company of the Company of the Company of the Company of the Company of the Company of the Company of the Company of the Company of the Company of the Company of the Company of the Company of the Company of the Company of the Company of the Company of the Company of the Company of the Company of the Company of the Company of the Company of the Company of the Company of the Company of the Company of the Company of the Company of the Company of the Company of the Company of the Company of the Company of the Company of the Company of the Company of the Company of the Company of the Company of the Company of the Company of the Company of the Company of the Company of the Company of the Company of the Company of the Company of the Company of the Company of the Company of the Company of the Company of the Company of the Company of the Company of the Company of the Company of the Company of the Company of the Company of the Company of the Company of the Company of the Company of the Company of the Company of the Company of the Company of the Company of the Company of the Company of the Company of the Company of the Company of the Company of the Company of the Company of the Company of the Company of the Company of the Company of the Company of the Company of the Com	The state of the state of the state of the state of the state of the state of the state of the state of the state of the state of the state of the state of the state of the state of the state of the state of the state of the state of the state of the state of the state of the state of the state of the state of the state of the state of the state of the state of the state of the state of the state of the state of the state of the state of the state of the state of the state of the state of the state of the state of the state of the state of the state of the state of the state of the state of the state of the state of the state of the state of the state of the state of the state of the state of the state of the state of the state of the state of the state of the state of the state of the state of the state of the state of the state of the state of the state of the state of the state of the state of the state of the state of the state of the state of the state of the state of the state of the state of the state of the state of the state of the state of the state of the state of the state of the state of the state of the state of the state of the state of the state of the state of the state of the state of the state of the state of the state of the state of the state of the state of the state of the state of the state of the state of the state of the state of the state of the state of the state of the state of the state of the state of the state of the state of the state of the state of the state of the state of the state of the state of the state of the state of the state of the state of the state of the state of the state of the state of the state of the state of the state of the state of the state of the state of the state of the state of the state of the state of the state of the state of the state of the state of the state of the state of the state of the state of the state of the state of the state of the state of the state of the state of the state of the state of the state of the state of the state of the s	Total	4,970	23,098
ware: United Kingdom	_	5,601			
Foreign Countries		290	Cotton Goods:		
Total		5,891	Yarn, Twist, and Thread: United Kingdom		11,291
		'war eserini	British Possessions	-	10,713
Bread and Biscuits: United Kingdom	Civis. 16,713	18,227	Holland		3,999
Germany	926	846	France Spanish Colonies	=	775 3,086
Other Foreign Countries	671	547	Portuguese Colonies	-	1,148
Total	18,310	19,620	African Ports		1
			Total		31,014
Building Materials: United Kingdom		40,272			
Lagos	_	10 7,331	Piece Goods:	Yards.	
Other Foreign Countries	=	1,627	United Kingdom British Possessions	19,262,062 679	207,093
Total		49,243	Germany	2,080,137 59,027	37,166 1,447
	a company of the company		Other Foreign Countries	29,002	696
Candles:	Lbr.		Total	21,430,907	216,811
United Kingdom Foreign Countries	346,136 29,567	8,771 681			
Total	375,703	9,452	Other Manufactures:		(1.00)
			United Kingdom Lagos	= .	14,393 1,439
Carriages and Carts:			Other British Possessions Germany	=	5,937
United Kingdom	_	18,147	African Ports	_	7,168 684
Foreign Countries		205	Other Foreign Countries		
Total	_	13,352	Total	_	59,716
			İ		

No. 13.—QUANTITIES and VALUE of PRINCIPAL ARTICLES (including BULLION and SPECIE) IMPORTED from VARIOUS COUNTRIES during the Year 1903—continued.

ARTICLES, AND COUNTRIES WHENCE IMPORTED.	Quantities,	Value.	ARTICLES, AND COUNTRIES WHENCE IMPORTED.	Quantities.	Value.
Drugs and Chemicals: United Kingdom British Possessions Germany Other Foreign Countries	Ξ	£ 11,819 24 1,542 335	Musical Instruments: United Kingdom British Posessions Germany Other Foreign Countries	= =	£ 4,176 4 1,472 158
Total		13,720	Total	-	5,810
Earthenware: United Kingdom Lagos Germany Other Foreign Countries Total	=	7,800 1 2,131 340 10,272	Oil:  Kerosine: United Kingdom Germany Spanish Colonies United States Other Foreign Countries	Gallons, 57,031 75,670 42,273 434,144 1,421	2,312 3,161 1,647 14,496 61
Firearms :	No.		Total	610,539	21,710
United Kingdom Lagos Foreign Countries	1,945 2 108	4,767 -16 167	Other: United Kingdom		4,870
Total	2,055	4,980	Germany		356
Flour: United Kingdom Sierra Leone Germany	Barrels. 30,038 1 1,777	39,126 2 2,200	Total	<b>-</b>	5,226
United States Total	31,868	41,395	Perfumery: United Kingdom British Possessions Gormany		9,550 8 8,806 1,777
Furniture: United Kingdom British Possessions		15,380 17	Holland Other Foreign Countries Total		20,341
Germany Other Foreign Countries	_	4,207 431	Produco (bona fide of West	~	<del>_</del>
Total Galvanized Iron, and	_	20,035	Africa): Lagos Sierra Leone Other African Ports	-	11,412 551 1,276
Slates: United Kingdom Germany Other Foreign Countries		21,313 1,473 46	Total		13,239
Total		22,832	Provisions: United Kingdom British Possessions		162,816 61
Hardware: United Kingdom British Possessions Germany Holland	-	41,492 86 11,394 1,230	Germany Holland France United States Other Foreign Countries	<u>-</u> -	23,618 550 1,635 790 1,063
Other Foreign Countries Total		55,095	Total		190,536
Machinery for Mining: United Kingdom Sierra Leone Germany		240,259 21 13,711	Railway Plant and Rolling Stook: United Kingdom Germany		21,423 344
Other Foreign Countries Total		189 254,180	Total		21,767
Mineral Waters: United Kingdom Lagos Germany Other Foreign Countries	Doz, Bots, 19,895 227 48,584 568	3,708 39 8,658 149	Salt: United Kingdom Germany Franco Portuguese Colony	Cwts. 23,782 2,600 14,188 7,176	3,338 100 1,174 1,110
Total	69,274	12,554	Total	47,746	5,722

No. 13.—QUANTITIES and VALUE of PRINCIPAL ARTICLES (including Bullion and Specie) Imported from various Countries during the Year 1903—continued.

		ARTICLES, AND	0	Value.
Quantities.	value.	IMPORTED.	Quantities.	value.
	£	Tobacco:	Lbs.	£
_	6,977	United Kingdom	664,724	18,732
=	37	Germany	347,419	10,295
	7,016	United States Other Foreign Countries	140,545	2,984 465
		Total	1,169,661	32,480
_	30,886			
		Manufactured:	Lbs.	
	299	United Kingdom British Possessions	19,761 482	4,882 181
-	33,729	Germany Other Foreign Countries	12,764 3,347	2,751 826
Lha,		Total	36,331	8,640
3,131,393 456	20,694 10	}		
12,949	283	Umbrellas :		
3,144,798	20,987	United Kingdom	=	4,342 4
	<del></del>	Germany	=	1,026 20
Gallons.		Janet X otolgii Goullion		
1,462 232	1,820 190	Total	-	5,392
1,694	2,010			emieros en el en el elemento de la elemento de la elemento de la elemento de la elemento de la elemento de la e
		) k Wine ·	Gallons.	
Gallons.		United Kingdom	25,425 232	13,903 52
98,106	12,391	Germany	20,180	4,261 717
285,389 15	33,503 <b>4</b>			18,933
400,192	49,119	10tat	00,329	10,000
		Wood and Timber:		
Gallons.		Lumber: United Kingdom	Fret. 389,725	5,990
392,037 101,405	36,032 7,170	British Possessions	840	15 4,170
298,809	27,113	Spanish Colonies	136,974	1,236 12,186
	<u></u>	Other Foreign Countries	2,761	51
-	************	Total	(4)3,310,677	23,648
Gallons.		Woollen Guoda (including		
20,597 676	11,926 340	Twist and Yarn):	_ !	11,248
21,273	12,266	British Possessions	_	65 3,396
	-	Other Foreign Countries	=	1,497
_	13.810	Total	_	16,206
=	2			
	38	Bullion and Specie:		
	15,081	United Kingdom	=	46,551 10,000
		Lagos	=	112,400 84,015
Cuts.		]		
16,392	15,451 8,715	Total	-	232,966
1,141	1,303	Monte Virginian on the		
28,195	25,449	ARTICLES IMPORTED	620	82,544
The state of the state of the state of the state of the state of the state of the state of the state of the state of the state of the state of the state of the state of the state of the state of the state of the state of the state of the state of the state of the state of the state of the state of the state of the state of the state of the state of the state of the state of the state of the state of the state of the state of the state of the state of the state of the state of the state of the state of the state of the state of the state of the state of the state of the state of the state of the state of the state of the state of the state of the state of the state of the state of the state of the state of the state of the state of the state of the state of the state of the state of the state of the state of the state of the state of the state of the state of the state of the state of the state of the state of the state of the state of the state of the state of the state of the state of the state of the state of the state of the state of the state of the state of the state of the state of the state of the state of the state of the state of the state of the state of the state of the state of the state of the state of the state of the state of the state of the state of the state of the state of the state of the state of the state of the state of the state of the state of the state of the state of the state of the state of the state of the state of the state of the state of the state of the state of the state of the state of the state of the state of the state of the state of the state of the state of the state of the state of the state of the state of the state of the state of the state of the state of the state of the state of the state of the state of the state of the state of the state of the state of the state of the state of the state of the state of the state of the state of the state of the state of the state of the state of the state of the state of the state of the state of the state of the state of the s	3,131,393 456 12,949 3,144,798  Gallons. 1,462 232 1,694  Gallons. 16,682 98,106 285,389 15 400,192  Gallons. 392,057 101,405 298,809 24,506 816,877  Gallons. 20,597 676 21,273  ———————————————————————————————————	## Company	Countities	Quantities   Value   COUNTRIES WHENCE   Quantities

(a) Sie in original.



la is

No. 14.—QUANTITIES and VALUE of PRINCIPAL ARTICLES of DOMESTIC PRODUCE (including Bullion) Exported to various Countries during the Year 1903.

ARTICLES, AND COUNTRIES TO WHICH EXPORTED.	Quantities.	Value.	ARTICLES, AND COUNTRIES TO WHICH EXPORTED.	Quantities.	Value.
Germany	Lhs. 590,687 2,660,271 140,567	£ 9,144 15,378 2,314	India-rubber, Raw: United Kingdom Germany	7.hs. 2,035,545 223,436	£ 177,610 18,860
	140,567 1,713,233	29,114	Total	2,258,981	196,500
Total	5,104,761	86,250			-
	n, gas — marin	- <u>-</u> -	Ivory: United Kingdom Germany	Lbs. 3,570 1,143	1,080 295
Germany	Lhs. 200 25,882 453	3 313 9	Total	4,713	1,376
Total	26,535	325	Palm Nut Kernels: United Kingdom Germany Holiand France	Tons. 371 10,313 8 2,502	2,828 82,664 65 19,715
Northern Nigeria Southern Nigeria		46,880 3,276 20 385	Total	13,194	105,272
Total	Тоня,	50,561	Palm Oil: United Kingdom Germany Holland Franco United States	Gallons, 884,793 529,695 23,760 692,951 458,392	52,315 30,693 1,188 38,191 23,509
United Kingdom	14 261	91 68 2,922	Total	2,589,591	145,896
Total	282	3,081	Skins, Monkoy; United Kingdom Germany	.No. 18,414 3,220	1,258 147
Cotton, Raw : United Kingdom	10,443	171	Total	21,631	1,405
**	11,459 24,144	145 289	Wood and Timber: Lumber: United Kingdom Germany	Feet. 5,554,252 1,828,432	39,262 9,582
Total	53,603	434	Total	7,382,684	48,844
0	Lbs. 13,542 29,551	234 379	Bullion and Specie: Bullion: Gold and Gold Dust: United Kingdom	0:1. 70,775	254,791
Total	43,393	593	TOTAL VALUE OF ALL ARTICLES OF DOMESTIC PRODUCE EXPORTED (INCLUDING BULLION)	£89	5,923

(a) Aromatic pungent seeds of the Malaguetta pepper.

No. 15.-RATES and AMOUNT of CUSTOMS DUTIES LEVIED upon PRINCIPAL DUTIABLE ARTICLES IMPORTED during the Year 1903.

	_				RATES OF DUTY LEVIED	DURING THE YEAR 1903.	AMOUNT
Principa	WEST OF THE VOLTA.	RECEIVED.					
I	MPOR	r Du	TIES.				_
Apparel, Wear	ing	•••		ad ral,	4°/,	10"/,	£ 4,777
Bends	•••			••• 17	Free.	10°/, 10 ', ad val.	2,097
Beef and Porl Beer, Alc, and		r	•••		Tree.	Cartridges:	643 3,856
Cartridges and	l Pere	ussio	n Caps		42', ad ral.	Filled, 5s. per 100. Unfilled, 1s. ,, Percussion Caps, 1s. per	212
Cordage Cotton Goods				nd ral. ,	1/2	10%	2,018 28,411
Flour	•••	•••		••• ••	4"/,	10 /.	2,801
Furniture	•••	***	•••	*** **	1 Chairs and Mirrors, free. (	10 ,	1,305
Hardware	•••	•••			1" (a)	10° (Tools, free)	3,797
Oil, Kerosine		•••		*** **	r ·	, 10°/ ₂	1,356
Perfumery	•••	•••	***	,,	14	10°	1,610
Provisions		•••		*** 71	4' ^	10%	14,495
Silk Goods Sonp	•••	•••	•••	*** **	17	10°/. 10 /	3,093 1,515
Spirits : Brandy Gin Rum		***	per I	mperial gall. "	2s. 2d., of a strength of 125 degrees under proof.	4x, 6d. (c) (d)	339 79,947 168,479
Whiskey Sugar	• •	***	•••	ad ral,	t,	10",	4,609 1,659
Tobacco, Man tured	nfacti	ired 	and i	Unmanufac- per 1b.	234.	Unmanufactured, 4d. 1	20,181
Wines Wood and Tin	iber, f	hino	 er		4° ad cal.	1s, 3d, per Imperial gallon, 10%	3,063 1,610
			Тот	тачома, ла	OF DUTY RECEIVED ON AL	L ARTICLES IMPORTED	368,711

No. 16.—Amount Deposited in and Withdrawn from the Government Savings Bank in each of the Years 1901, 1902, and 1903, with the Number of Depositors and Amounts standing to their Credit at the end of each of those Years.

				i			AMOUNT.	
	YEAR	s.		NUMBER OF BRANCHES.	NUMBER OF DEPOSITORS AT END OF YEAR,	Deposited, including Interest,	Withdrawn,	Standing to credit of Depositors at end of Year, including Interest credited.
				:		£	£	£
1901	•••	•••	!	10	341	<b>8,93</b> 6	3,932	4,460
1902	•••	•••	••• ,	10	431	4,486	3,626	5,320
1903	•••	***	•••	10	615	6,346	5,877	5,789
			i					

Mores.—There are no Export Duties levied in the Gold Coast Colony.

All merchandise upon which duties of Customs have been paid in the German Possessions on the Gold and Slave Coasts may be imported into those parts of the Colony and the Protected Territories lying to the restoard of the river Volta without auditional payment of Customs Duties. The Customs Union, established in 1894, between the Gold Coast, East of the Volta, and Togoland, terminated on May 1st, 1991.

(a) Tools and iron cooking utensils, free.

(b) With an additional duty of 7, d. per Imperial gallon for every degree or part of a degree above 12.5 degrees under proof, and with a corresponding reduction for every full degree below 12.5 degrees under proof.

(c) No allowance is made for underproof, but an additional duty was levied of 2d, per Imperial gallon for every degree or part of a degree above proof.

(d) If the strength cannot be ascertained, Gin and Liqueurs 4s, 6d., other Spirits 15s., per Imperial Gallon.

No. 17.—NUMBER of POST and TELEGRAPH OFFICES, and ESTIMATED NUMBER of LETTERS, NEWSPAPERS, PARCELS, &c., DEALT WITH in the Year 1903.

Delivery,					LETTERS AND POST CARDS.	BOOK PACKETS, NEWSPAPERS, SAMPLES, AND GIRCULARS.	Parcels.	REGISTERED ARTICLES.	
Despatched	•••				1,069,117	69,836	3,236 .	125,954	
Received	•••	•••	•••	•••	2,125,611	585,418	27,220	91,364	
	TOTAL	•••	••		3,194,728	655,254	30.456	217,318	

Note.—There were 45 Post Offices and 36 Telegraph Offices open in 1903.

No. 18.—Number of Money Order Oppices and Amount of Money and Postal Orders Issued and Paid within the Colony in each of the Years 1901, 1902, and 1903.

	Years.		NUMBER OF MONEY ORDER	AMOUNT OF MONEY AND POSTAL ORDERS.				
			Orrigis.	Issued.	Paid.			
		<del></del>		£	£			
1901	•••	•••	 9	35,780	15,696			
1902	•••	•••	 11	35,595	4,675			
1203	***	•••	 14	39,279	4,593			
					•			

No. 19.—LENGTH of GOVERNMENT RAILWAY OPEN for TRAFFIC, TOTAL COST of CONSTRUCTION, and RECEIPTS and WORKING EXPENSES in each of the Years 1901, 1902, and 1903.

	YEA	ks.		LENGTH OF LINE OPEN FOR TRAFFIC AT THE END OF THE YEAR,	TOTAL COST OF CONSTRUCTION TO THE END OF THE YEAR,	RECEIPTS.	Working Expresses.
				Miles.	£	£	£
1901	***	•••	***	<b>4</b> 0	750,220	13,152	25,450
1902	***	***	•••	100	1,360,000	39,910	61,500
1963	•••	***		124	1,796,203	63,963	47,425

Note,—The line was opened for traffic in July, 1901, and was taken over from the Contractors by the Government on 1-t July, 1903.

GOLD MINING.—No details with the regard to the production of gold are available. For the quantity exported, see Table No. 14, p. 481.

No. 20.—Prices of various Articles of Use or Consumption in each of the Years 1901, 1902, and 1903.

									Prices.
			AR	TICLES	3.				1901, 1902, and 1903.
Bananas			•••			•••	•••	per Dozen	£ s. d. 0 0 1½
Beef:									
Fresh	•••	•••	•••	•••	•••	•••	•••	per Lb.	0 0 6
Salt	•••	•••	***	•••	•••	•••	•••	per Bottle	8d. to 9d.
Beer Butter, Salt	•••	•••	•••	•••	•••	•••	•••	per Lb.	9d. to 1s. 2s. 3d. to 2s. 6d.
	•••	•••	•••	•••	•••	•••	•••	jici 250.	
Cheese	•••	•••	•••	•••	•••	•••	•••	22	0 1 6
Coffee:									
Ground (i			•••	•••	•••	•••	•••	"	0 2 6
Raw (nati	ive)	•••	•••	•••	•••	•••	•••	per Bushel.	$\begin{array}{cccc} 0 & 0 & 9 \\ 0 & 2 & 0 \end{array}$
Corn (Maize	·)···	•••	•••	•••	•••	•••	•••	par Busnet.	0 2 0
Ducks	•••	•••	• •	•••	•••	•••	•••	per Dozen	7s. 6d. to 15s.
Fowls	•••		•••		•••		•••	,,	9s. to 18s.
Goats								Each	5s. to 13s. 6d.
Horned Catt	-10			·					1l. 10s. to 3l. 10s.
Horses	•••	•••	•••	•••	•••		•••	32 32	5l. to 20l.
Milk	•••	•••	•••	•••	•••	•••	•••	per Tin	714. to 9d.
Mutton	•••	•••	•••	•••	•••	•••	•••	ver Lb.	0 0 9.
Pork:								·	
Fresh	•••	••	•••	•••	•••	、···	•••	17	0 0 3
Salt	•••	•••	•••	•••	•••	•••	•••	27	0 0 6
Rice	•••	•••	•••	•••	•••	•••	•••	**	0 0 3
Salt	•••		•••	•••	•••			per Cwt.	3s, 6d, to 5s.
Sheep	•••	•••		•••	•••	•••	•••	· Lach	6s. 6d. to 18s.
G						•			
Spirits : Brandy				÷.	•••		nar	Quart Bottle	4s. 6d. to 7s. 6d.
Rum	•••	•••		•••		•••	<i>por</i>		48. 6d. to 58.
Whiskey	•••	•••	•••	•••	•••			Quart Bottle	2s. 6d. to 3s. 6d.
Sugar	•••	•••	•••	•••	•••	•••	···	per Lb.	43d. to 6d.
Tea (in tins	)		•••	•••	•••			,,	2s. to 3s. 6d.
Tobacco:									
Unmanuf		ì	•••	•••	•••	•••	•••	"	1s. 1d. to 1s. 3d.
Manufact		•••	•••	•••	•••	•••	•••	22	0 5 0
Turkeys	•••	•••	•••	•••	•••	•••	•••	Bach	5s. to 10s.
Wheaten Br	ead							per Lb.	0 0 3
	our	•••	·	•••	•••	per	Barre	l of 196 Lbs.	2l. to 2l. 5s.
Wine	•••	•••	•••	•••	•••	•••	per	Quart Bottle	1s. 6d. to 9s.
Yams			•••			•••		per Dozen	3s. to 12s.

No. 21.—Average Rates of Wages for various Descriptions of Labour in each of the Years 1901, 1902, and 1903.

	RATES OF WAGES.							
DESCRIPTION OF LABOUR.	1901.	1902.	1903.					
Carpenters, Masons, and Smiths per Day Coopers and Painters , Labourers , Cancemen , Hemmock men and carriers—in town Hammock men on long journeys ,	Males Adults, 12l. to 36l. Lads, 4l. to 12l. and food. Females, 2l. 10s. to 4l. and food and clothing.  1s. 6d. to 2s. 6d. 1s. to 1s. 6d. 9d. to 1s. 6d. 9d. to 1s. 1s. 3d. and upwards.	Males { Adults, 12l. to 36l. Lads, 4l. to 12l. and food. Females, 2l. 10s. to 4l. and food and clothing.  1s. 6d. to 3s.  1s. to 1s. 9d. 9d. to 1s. 6d. 9d. to 1s.  1s. 3d. and upwards.	Males { Adults, 12l. to 36l. Ends, 4l. to 12l. and food. Females, 2l. 10s. to 4l. and food and clothing.  1s. 6d. to 3s.  1s. to 1s. 9d.  9d. to 1s.  6d.  1s. 3d.					

485

No. 22.—Abstract of Meteorological Observations taken at Accra in each of the Years 1902 and 1903.

			Темреват	URE OF THE	e Air in ti	іе Ѕнаре.		IDITY	Rain	
Months.			190	02.	19	03.	Complete = 1	Saturation 00).	TAINPADD.	
			Mean Maximum.	Mean Minimum.	Mean Maximum.	Mean Minimum.	1902.	1903,	1902.	1903.
January			Deg. Fah. 88.8	Deg. Fah. 71·0	Deg. Fah. 81.7	Deg Fah. 63.6	Per cent. 92·0	Per cent. 75·4	Inches. 0.00	Inches. 3.50
February	•••	•••	87.5	70.8	87:9	65.3	76.7	76.6	6.21	3.80
March			89.2	73.5	88.8	67:5	86.0	76.6	0.19	0.17
April	•••		89.6	72.3	87:9	67:3	88.0	77.6	4.88	1.23
May			86.4	73.5	85.0	65.8	77:9	81.3	6.08	1.00
June		•••	82-9	72·1	82.7	65.2	85•3	81.0	11:88	3.17
July			80-1	67.5	79.7	69-2	82.7	83-1	0.20	2.01
August	•.•		79-6	65-4	79.8	70.5	79.5	\$5·1	0.33	0.81
September	•••	•••	82.5	68-8	79.5	71:3	76-7	77.7	0.34	0.04
October			\$4.4	69·1	83.8	73.2	74-4	72.6	0.25	2.23
November .			86.0	61.9	86.4	73·1	74.3	72 5	1.79	2.05
December	•••		87.4	63.9	86.4	74.5	73.0	79·3	0.00	0.00
For the Yi	EAR		85.4	69.4	84·1	68.8	80.6	78-2	32.15	20.01

## SIERRA LEONE.

No. 1.—ESTIMATED AREA, and POPULATION of each Sex and Colour, according to the CENSUS taken in each of the Years 1891 and 1901.

		Population.									
ESTIMATED YEARS.		WH	ITE.	Coro	URED.	TOTAL.					
		Males.	Females.	Males.	Females.	Males.	Females.	Тотаь.			
Square   Miles. 1,000	1891 (Census) 1901 "	191 444	33 49	39,684 41,412	34,927 34,750	39,875 41,856	34,960 34,799	74,835 76,655			

Notes.—The figures in the above table are exclusive of the area (about 30,000 sq. miles) and population of the Territory adjacent to the Colony, proclaimed a British Protectorate on 21st August, 1896.

The estimated population of the Colony in the year 1903 was 77,032. Further details cannot be given.

No. 2.—Number of Births, Deaths, and Marriages registered in each of the Years 1901, 1902, and 1903.

Years.	Births.	Marriages.	
1901	1,338	1,848	211
1902	1,440	1,823	300
1903	1,494	1,742	312

Note.—The registration of births or deaths does not extend to the Protectorate.

No. 3.—Number of Persons Apprehended or Summoned, Convicted, and Acquitted in each of the Years 1901, 1902, and 1903.

NUMBER OF PERSONS APPR	EHENDED (	R SUMMONE	D		•••	$\begin{cases} 1901 \\ 1902 \\ 1903 \end{cases}$	2,610 2,096 1,910
		Vincentia de la companya de la companya de la companya de la companya de la companya de la companya de la comp	Number				
	YEARS.	For Larceny.	For other Offences against Property.	For Offences against the Person.	For other Offences.	Тотац.	OF PERSONS ACQUITTED OR DISCHARGED
	<u> </u>						
	J 1901	321	7	207	743	1,278	1,312
In Inferior Courts	1902	319	6	236	661	1,222	818
In Intellet Courts	1903	387	!   6	188	501	1,082	771
	( 1901	18	2	25	3	48	2
T. C too Counts	1000	30	2	7	5	44	13
In Superior Courts	1903	12	16	18	8	54	12
	•	1					



No. 4.—Number of Primary Schools of Various Denominations, and Number of Scholars on the Rolls and in Average Attendance, in each of the Years 1901, 1902, and 1903.

Denomination,	Number of	NUMBER OF	Scholars on	THE ROLLS.	Number
DENOMINATION.	Schools.	Males.	Females.	Тотац.	OF SCHOLARS IN AVERAGE ATTENDANCE.
			1901	ı.	
Anglican	40	2,298	1,788	4,086	2,910
Roman Catholic	3	120	-	120	98
Wesleyan Methodist	20	1,695	1,336	3,031	2,167
United Methodist Free Churches			No infor	mation.	D
African Methodist Episcopal	5	167	142	309	207
Other	5	431	237	668	494
			1902.	(a)	
Anglican	24	1,147	966	2,113	1,387
Roman Catholic	3	176	269	445	282
Weleyan Methodist	27	1,538	1,235	2,773	2,090
United Methodist Free Churches			No infor	mation.	
African Methodist Episcopal	s	228	154	382	244
Other	23	866	460	1,326	443
		<u> </u>	[	i i	
			1903. (	(a)	
Anglican	23	1,102	895	1,997	1,360
	2	158	288	446	313
Wesleyan Methodist	27	1,488	1,193	2,681	1,884
			No infor		,
African Methodist Episcopal	3	79	76	155	101
N. h	4	447	219	.l 666	440
Other			No infor	mation.	
	l		İ		

Note.-There are no Government Schools in the Colony.

No. 5.—Gross Amount of Public Revenue and Expenditure in each of the Years 1901, 1902, and 1903.

E       £       £         Revenue           LEXPENDITURE           173,457       184,940       206,461		-		1901.	1902.	1903.	
				£	£	£	
EXPENDITURE 173,457 184,940 206,464	REVENUE		•••	192,138	205,765	237,730	
	Expenditure			173,457	184,940	206,461	

21405-1 Q 4

⁽a) There were also six Private Secondary Schools with an average attendance of 612 and 663 scholars during the years 1902 and 1903 respectively.

No. 6.—Gross Amount of the various Branches of Public Revenue and Expenditure during the Year 1903.

BRANCHES OF REVENUE.	Gross Amount.	Branches of Expenditure.	GROSS AMOUNT.
Customs: Import Duties	£ 126,811	Governor and Legislature	£ 3,509
Lighthouse Dues	2,964	Colonial Secretary's, Treasury, and } Audit Departments	7,209
Harbour Dues	559	Customs Department	9,997
Water Supply to Ships	910	Port and Marine Department	1,049
Licences:	4,436	Provincial Administration	1,743
Other	800	Legal Department	5,098
Fines and Forfeitures	363	Police:	·
Fees of Court or Office	1,557	Civil	8,522
Post Office and Savings Bank	8,698	Frontier	21,940
Interest on Surplus Funds Invested	174	Gaols	5,108
Rents:		Botanical and Agricultural Department	1,686
Warehouse and Shed	810	Education	3,473
Other	312	Medical Department, Hospitals, Dispensaries, and Nursing Home	11.481
Intestate Estates Escheated	668 482	Poor Relief	422
Unclaimed Deposits written off	462	Transport	1,340
Sale of Unclaimed Goods, Old Stores, }	316	Public Works Department	2,527
Railway Receipts	36,630	Public Works	12,622
Hospital and Nursing Home } Receipts	699	Post Office and Savings Bank (in-)	6,969
Maintenance of Lunatics from other	392	Telegraph Cable Subsidy	1,300
Colonies	351	Railway Expenditure	31,889
Overpayments recovered  Prison Manufacturing Department, 1		Printing and Stationery	1,717
Receipts of	1,030	Drawbacks and Refund of Duty	1,097
Quarantine Receipts	342	Pensions and Allowances	5,069
Sale of Steam Launch "Alexandra"	4,000	Colonial Steamer	902
Protectorate Receipts: House Tax	38,280	Interest on: Advances made by Crown Agents   pending issue of Railway Loans	22,801
Store and Spirit Licences	4,300	Grant-in-aid to City Fund (Freetown)	1,800
Fines, Forfeitures, and Fees of Court	297	Protectorate Expenses	(a) 33,301
Hawkers' and Game Licences	329	Miscellaneous	1,890
Sale of Barracks and Quarters	240		,
Miscellaneous	980		
TOTAL	237,730	Тотаь	206,464

⁽a) Including £5,000, being the third instalment in repayment of debt of £44,766 to the Imperial Government for the Military Expedition to the Protectorate. See Table No. 7.



No. 7.—Public Debt.—On the 31st December, 1903, the Colony was indebted to the Crown Agents for the Colonies in the sum of £753,602 advanced for Railway Construction and Other Works, pending issue of authorized loan of £1,250,000 under Ordinance No. 21 of 1903.

SIERRA LEONE.

The Colony was also indebted to the Imperial Government in the sum of £29,766 at the end of 1903 on account of Military Expenditure incurred in the Protectorate Insurrection in 1898-1899. This debt is repayable in annual instalments of £5,000.

No. 8.—NUMBER and TONNAGE of BRITISH and FOREIGN VESSELS ENTERED and CLEARED in each of the Years 1901, 1902, and 1903.

Years.	ENTERED.							CLEARED.							
	British.		Foreign.		TOTAL.		BRITISH.		Foreign.		TOTAL.				
	Vessels.	Tons.	Vessels.	Tons.	Vessels.	Tons.	Vessels.	Tons.	Vessels.	Tons.	Vessels.	Tons,			
1901	385	512,188	226	110,340	611	622,528	398	516,753	223	110,527	621	627,280			
1902 1903	517 410	535,748 678,581	248 237	148,853 169,811	763 677	731,601 848,392	521 436	580,081 676,009	237 227	153,303 163,956	761 663	783,887 839,963			
1903	410	678,581	237	169,811	677	848,392	436	676,009	227	. 1	663	839,9			

No. 9.—Number and Tonnage of Sailing and Steam Vessels of each Nation Entered and Cleared during the Year 1903.

NATIONALITY OF VESSELS,				ENTE	ERED.		CLEARED.						
		Sail	ING.	STE	STEAM.		TOTAL.		SAILING.		STEAM.		Total.
	1	Vessels.	Tons.	Vessels.		Vessels.	Tons.	Vessels.	Tons.	Vessels.	Tons.	Vessels.	Tons.
British : United Kingdom Colonial		1 36	499 395	} 403	677,637	440	678,581	} 1 34	499 370	} 401	675,140	436	676,009
Norwegian	.	- '	_	1 ,	61	1	61	_		1	61	1	61
German	.	-	_	42	49,012	42	49,012	-	_	35	43,152	85	43,152
Belgian	. İ		_	33	92,475	33	92,475		_	33	92,475	33	92,475
French		125	1,008	4	3,700	129	4,708	122	1,013	. 4	3,700	126	4,713
Portuguese	. ;	15	453	_	_	15	453	15	453		_	15	153
Spanish		_		11	18,331	11	18,331	_	-	11	18,331	11	18,331
Italian		_	_	1	1,363	1	1,363		_	1	1,363	1	1,363
American		5	3,358	_	_	5	3,358	5	3,358	-	-	5	3,358
TOTAL		182	5,713	495	842,679	677	848,392	177	5,693	486	834,272	663	839,965

No. 10.—Number and Tonnage of British and Foreign Vessels Entered and Cleared from and to Each Country, with Cargoes and in Ballast, during the Year 1903.

Q.,	WITH CARGOES.					In Ba	LLAST.		WITH CARGOES AND IN BALLAST,			
COUNTRIES FROM AND TO WHICH ENTERED AND	British.		FOREIGN.		British.		Foreign.		BRITISH.		Foreign.	
CLEARED.	Vessels.	Tons.	Vessels.	Tons.	Vessels.	Tons.	Vessels.	Tons.	Vessels.	Tons.	Vessels.	Tons.
	ENTERED.											
United Kingdom	130	217,402	_	_	5	121	_		135	247,523	_	_
British Possessions	19	13,294		_	1 }	3,320		-	20	16,614	!	-
Foreign Countries: Sweden	1	431 1,163 — 29,268 314,296	18 - 5 - 231	22,189 47,618 44;827 5,063 179 10,026 8,355 1,003 26,823 3,358	1 — — — — — — — — — — — — — — — — — — —	81 3,533	1   3   3   6		1 45 1 1 1 6 6 53 176 1 440	2,391 	14 6 5 125 18 1 5 237	22,1847,64 44,82 5,06 19 10,02 8,33 1,01 26,82 3,33 169,81
TOTAL Vessels Tons	655 844,519						22 373		677 818,392			
					<u> </u>	CLE	ARED.	-	1			
United Kingdom British Possessions	133	251,677 4,876	-   1	776	1	3,320 132	- -	_	131 13	254,997 4,508	-   1	- 11
Foreign Countries: Germany Bolgium Bolgium Posses-1 sions in Africa 1 France Portugueso Posses sessions in Africa	55 1 1 1 —	71,106 2,391 2,391 — — 1,159	17	36,036 41,827 47,618 2,478 200				= - - - - -	55 1 1  5	71,106 2,391 2,391 2,391 —	28 16 17 3	36,03 44,82 47,64 2,47
Spain Spanish Posses- ( sions in Africa ) Windward Coast (	1 51	553 29,302	5 6 110	8,355 10,026 865	_ _ _ 1	  	_ _ 	_ _ 148	1 52	553 29,326	5 6 122	8,35 10,02 1,01
of Africa (a)   Leeward Coast of   Africa (a)   United States	174 —	309,578	9	9,701 2,147		_			174	309,578	9	9,70 2,58
TOTALS OF BRITISH AND OF FOREIGN	428	672,533	212	163,059	8	3,476	15	897	436	676,009	227	163,95
TOTAL ( Vessels Tons	640 835,592						23 373	663 839,965				

⁽a) It is stated in the original returns that "vessels which had called (in case of those arriving in the Colony) or which intended to call (in case of those leaving the Colony) at more ports than one on the West Coast of Africa are said to have come from or to have left for the 'Windward Coast' when the ports are to the North of Sierra Leone, or the 'Leeward Coast' when the ports are to the South; excepting when the port of ultimate destination, or from which the vessels originally came is not one on the West Coast of Africa."

			ENTERED.				CLEARED.					
Ports.	WITH CARGOES.		IN BALLAST.		Тотль.		WITH CARGOES.		In Ba	LLAST.	Тотаь.	
	Vessels.	Tons.	Vessels.	Tons.	Vessels.	Tone.	Vessels.	Tons.	Vessels.	Tons.	Vessels.	Tons.
Freetown	646	811,409	20	3,863	666	848,272	621	833,121	23	4,373	647	837,497
Sherbro	1	27	-		1	27	4	2,345	-	_	4	2,345
The Isles de Los	2	10	2	10	4	20	2	11	-		2	11
Mahela	6	73	_		6	73	10	112	_	_	10	112
Тотаь	655	844,519	22	3,873	677	\$18,392	640	835,592	23	4,373	663	839,965
	<u> </u>				1				!			1

No. 12.—Total Value of the Imports and Exports of Merchandise, and of Bullion and Specie, in each of the Years 1901, 1902, and 1903.

					IMPORTS.			Exports.			
	YEARS.		Merchandise. Bullion and Specie. (a)		Total.	Merchandisc.	Merchandise. Bullion and Specie. (b)				
1901				£ 546,381	£ 1,902	£ 548,286	£ 265,423	£ 38,587	£ 301,010		
1902			•••	595,790	30,115	625,935	326,177	77,341	403,518		
1903	•••	•••	•••	661,589	36,238	700,827	341,294	77,337	418,631		

(a) Including bronze specie imported to the value of £150 in 1901, £5 in 1902, and £170 in 1903.
 (b) Including Gold Dust.

No. 13.—Total Value of Imports and Exports (including Bullion and Specie) from and to each Country, distinguishing the Exports of Domestic and other Produce, during the Year 1903.

	i	Exports.			
COUNTRIES.	Imports.	Produce of Sierra Leone.	Produce of Other Countries.	Total.	
United Kingdom	£ 514,970	£ 87,640	£ 40,242	£ 127,882	
Gold Coast Lagos Southern Nigeria Protectorate Bermuda	3,245 18,245 17,742 297 23	34,362 67 610 24 —	8,064 14,289 452 502	42,426 14,356 1,062 376	
TOTAL BRITISH POSSESSIONS .	39,658	35,063	23,107	58,170	
TOTAL BRITISH EMPIRE	. 554,628	122,703	63,349	186,052	

Q 6

No. 13.—TOTAL VALUE of IMPORTS and EXPORTS (including BULLION and SPECIE) from and to EACH COUNTRY, distinguishing the EXPORTS of DOMESTIC and OTHER PRODUCE, during the Year 1903—continued.

			Exports.	
Countries.	Imports.	Produce of Sierra Leone.	Produce of Other Countries.	Total.
Holland Belgium France	£ 72,559 8,324 688 7,018	£ 142,323 — — 5	£ 3,087 — 2,832	£ 145,410 — 2,837
Goree	57 83 1,121 23 323 358 49 621 5,863 9,016 2,660 839 839	8,415 3,747 19,182 725 9,224 — 3 2,030 32 150	145 14 137 7 - 92 - 33 13,973 15,816 10,527	8,560 8,761 19,319 732 9,316 
Maria Namana Cammana	146,199	185,886	46,693 110,012	232,579 418,631

⁽a) Sic in original.

No. 14.—QUANTITIES and VALUE of PRINCIPAL ARTICLES (including Bullion and Specie) Imported from various Countries during the Year 1903.

ARTICLES, AND COUNTRIES WHENCE IMPORTED.	Quantities.	Value.	ARTICLES, AND COUNTRIES WHENCE IMPORTED.	Quantities.	Value.
Acrated and Minoral Waters: United Kingdom British Possessions Germany Other Foreign Countries Total	= = =	£ 1,701 13 1,123 109 2,946	Bags, Empty (including Baskets): United Kingdom British Possessions Other Foreign Countries  Total	= =	£ 4,406 21 1,162 52
Ammunition (see also "Cartridges"): United Kingdom Foreign Countries Total		155 1 156	Beads: United Kingdom Lagos Other British Possessions Germany Other Foreign Countries Total	= = = = = = = = = = = = = = = = = = = =	490 370 8 2,463 12 3,343
Gunpowder and other Explosives (including Firoworks): United Kingdom Germany Total		858 124 982	Beer and Alo: United Kingdom Gambia Germany Other Foreign Countries Total		4,551 1 1,584 24 6,160
Apparel (see also "Hats and Caps"): United Kingdom British Possessions Germany Other Foreign Countries	- - - -	10,625 155 2,233 500 13,513	Boats: United Kingdom Germany Grand Canary Total	No. 7 1 1 1 9	911 260 393 1,564

No. 11.—QUANTITIES and VALUE of PRINCIPAL ARTICLES (including Bullion and Specie) Imported from various Countries during the Year 1903—continued.

ARTICLES, AND COUNTRIES WHENCE IMPORTED.	Quantities.	Value.	ARTICLES, AND COUNTRIES WHENCE IMPORTED.	Quantities.	Value.
Books, Stationery, and Printed Matter: United Kingdom	_	£ 7,522	Coal and Patent Fuel: United Kingdom Germany	Tons. 16,845 67	£ 19,265 111
British Possessions Foreign Countries Total		7,794	Total	16,912	19,406
10th		*,***	Coffee:	Chuta	
Boots and Shoes: United Kingdom British Possessions Germany	=	4,271 32 373	United Kingdom British Possessions Foreign Countries	Cuts. 27 1 4	(c) 180 5 17
Other Foreign Countries		293	Total	32	(c) 202
Total	_	4,969			
Bread: United Kingdom America Other Foreign Countries		2,727 352 176	Cotton Goods: United Kingdom Lagos Other British Possessions Germany Franco		163,530 3,272 521 11,585 993
Total		3,255	Windward Coast of Africa Other Foreign Countries	Ξ	1,249 1,816
Building Materials: United Kingdom Foreign Countries	_	9,432 12	Total		182,996
Total	<del></del>	9,414	Country Cloths: United Kingdom	_	1
			Lagos Other British Possessions Windward Coast of Africa	=	316 12 19
Butter: United Kingdom Gold Coast Germany Other Foreign Countries	Cwts. 249 1 419 27	(a) 1,984 11 3,060 190	Total	_	348
Total	696	(a) 5,245	Earthonware: United Kingdom British Possessions	=	5,376 38
Condian	0.4		Germany Other Foreign Countries	=	567 276
Candles: United Kingdom Foreign Countries	Cwts. 1,337 104	(b) 3,296 269	Total		6,257
Total	1,441	(b) 3,565	Fish Preserved :		
Cartridges (see also "Ammunition"): United Kingdom	_	1,302	United Kingdom Gambla Germany Other Foreign Countries	=	1,738 40 386 420
Foreign Countries Total		1,328	Total		2,584
10tht					
Carts and Carriages: United Kingdom Gold Coast	=	11,736 5 34	Flour: United Kingdom America Other Foreign Countries	Octs. 10,917 10,902 12	7,784 6,664 12
Foreign Countries  Total	<u> </u>	11 775	Total	21,831	14,460
Cemont: United Kingdom Germany Belgium France Other Foreign Countries	-	3,769 800 429 366 324	Furniture (including Wood, Manufactured): United Kingdom British Possessions Germany Other Foreign Countries	=	2,°03 13 380 377 171
Total		5,688	Total	ı —	3.844

(a) Including £81, for which the quantity was not stated.
(b) " £37, " " " " " " (c) " £40, " " " " " " "

No. 14.—QUANTITIES and VALUE of PRINCIPAL ARTICLES (including Bullion and Specie) Imported from various Countries during the Year 1903—continued.

ARTICLES, AND COUNTRIES WHENCE IMPORTED.	Quantities.	Value.	ARTICLES, AND COUNTRIES WHENCE IMPORTED.	Quantities	Value.
Grain:  Rice: United Kingdom British Possessions France Windward Coast of Africa Leeward Coast of Africa Other Foreign Countries	Cicts. Lushels 3,424 — 100 — 983 — 10 2,304 1,350 — 167 —	£ 1,867 52 491 438 641 150	Oil, Kerosine: United Kingdom Gambia Grand Canary America Other Foreign Countries Total	Gallons. 21,425 5 16,116 178,996 2,814 219,356	£ (c) 798 523 5,218 108 (c) 6,617
Total	6,034 2,316	3,639			**
Haberdashory: United Kingdom British Possessions Germany Canary Islands Windward Coast of Africa Other Foreign Countries		26,986 165 1,939 551 502 764	Porfumory: United Kingdom British Possessions Germany Holland Other Foreign Countries	- - -	1,152 2,163 416 153 3,886
Total		30,907	Provisions (including		•
Hardware and Cutlery (a): United Kingdom British Possessions Germany Holland America		73,746 22 3,458 648 756	Bacon, Hams, Beef, and Pork): United Kingdom British Possessions Germany Leoward Coast of Africa America Other Foreign Countries	_ _ _ _	19,796 194 622 583 631 689
Other Foreign Countries		527	Total		22,418
Total		79,157			t de la company
Hats and Caps: United Kingdom British Possessions Germany Other Foreign Countries	=	6,394 12 1,243 394	Rubbor: Portuguese West Africa Windward Const of Africa Total	Lbs. 384 7,270 7,654	556 571
Lard: United Kingdom Gambia	Crets. 1,149 ————————————————————————————————————	8,043 3,001 1 403	Salt: United Kingdom Germany Other Foreign Countries Total	7ons. 4,713 547 48 5,308	12,159 1,368 185 18,692
America Other Foreign Countries	136	372 166	Silk Goods:		
Total	1,493	3,948	United Kingdom		1,833 42 143 203
Lumber: United Kingdom Grand Canary America Other Foreign Countries	Fret. 11,560 89,306 1,586,433 24,251	(b) 153 830 9,954 221	Total		2,22
Total	1,711,550	(b) 11,158	Genera: United Kingdom British Possessions	Gallons. 3,988 3	1,24
Machinery : United Kingdom Foreign Countries		10,575 318	Germany Holland Other Foreign Countries	78,769 31,098 25	11,16 4,60
Total		10,893	Total	113,883	17,01
Medicines and Drugs: United Kingdom British Possessions America Other Foreign Countries	-	5,993 5 277 245	Rum: United Kingdom British Possessions Germany Other Foreign Countries	Gallons, 72,664 86 102,317 9,244	4,46 20 7,00 66
		6,522	-1; i		12,13

 ⁽a) Including iron pots, lamps of all kinds and electro-plated goods, but excluding tools and agricultural implements to the value of £254.
 (b) Including £47, for which the quantity was not stated.
 (c) Including £125, for which the quantity was not stated.



495

No. 14.—QUANTITIES and VALUE of PRINCIPAL ARTICLES (including BULLION and SPECIE) IMPORTED from VARIOUS COUNTRIES during the Year 1903—continued.

ARTICLES, AND COUNTRIES WHENCE IMPORTED,	Quantities.	Value.	ARTICLES, AND COUNTRIES WHENCE IMPORTED.	Quantities.	Value.
Spirits—cont.	Gallons.	£	Umbrellas:		£
Other (including Cordials):	13,869	(a) 4,931	United Kingdom British Possessions		2,022 3
British Possessions	41	44	Germany		1,388
Germany Other Foreign Countries	22,057 865	1,419 569	Other Foreign Countries		18
		,			
Total	36,832	(a) 6,963	Total		3,131
Sugar:					
Raw: United Kingdom	Cwts. 2,555	(b) 2,012	Wine:	Gallons.	
Jamaica	61	47	United Kingdom	6.458	(c) 3,611
Germany	1,076	757	British Possessions	286	62
Other Foreign Countries	177	127	Germany	6,530	1,188
Total	3.869	(b) 2,973	Windward Coast of Africa	5,510 3,387	1,409 616
2041111 111	********	(-, -, -, -, -, -, -, -, -, -, -, -, -, -	Other Foreign Countries	3,700	618
Refined:	Cuts.		Total	25,901	(c) 7,591
United Kingdom British Possessions	911	970	10mil	-11,5114	(.,,,,,,,,,,,,,,,,,,,,,,,,,,,,,,,,,,,,,
British Possessions Germany	5,375	3,742			1
Other Foreign Countries	107	94	5		
Total	6.426	4,810	Wood and Timber (see "Lumber").		
Ten: United Kingdom British Possessions Foreign Countries Total	7,6x, 13,737 5 497	(c) 1,007 27 (c) 1,031	Woollon Goods: United Kingdom British Possessions Germany Other Foreign Countries		6,801 24 3,051 665
Cobacco:					-
Unmanufactured: United Kingdom	<i>Lbs.</i> 1,004,259	(d) 22,242			
Germany	27,181	614	Bullion and Specie:		
America Windward and Leeward	511,718	10,370	Specie:		İ
Coast of Africa	45,156	850	United Kingdom		1,944 17,482
	·		Gold Coast	_	13,000
Total	1,588,314	(d) 34,106	Gambia		1,291
		<u> </u>	Grand Canary	-	1,600 593
Monutactured (including		<u> </u>	Other Foreign Countries	_	323
(ligars):	J,ba.		, and a second		
United Kingdom	13,835	3,300	Total		/ (3) 90 000
British Possessions Germany	34 3,653	17 570	local	_	(A) 36,238
Germany Holland	1,148	274		;- <del></del>	
Other Foreign Countries	575	768	TOTAL VALUE OF ALL )		
Total	19,245	4,329	ARTICLES IMPORTED (INCLUDING BULLION AND SPECIE.)	£700	0,827

(a) Including £20, for which the quantity was not stated,
(b) " £70 " " " "
(c) " £159 " " " "
(d) " £10 " " "
(e) " £21 " "
(f) " bronze, pecie to the value of £170,"

No. 15.—QUANTITIES and VALUE of PRINCIPAL ARTICLES (including Bullion and Specie) Exported to various Countries during the Year 1903.

		·		ı	
ARTICLES, AND COUNTRIES TO WHICH EXPORTED.	Quantities.	Value.	ARTICLES, AND COUNTRIES TO WHICH EXPORTED.	Quantities.	Value.
Benni Seed: (a) United Kingdom Germany France Windward Coast of Africa	Cicts. 10 4,047 1,789	£ 3 1,849 695	Palm Oil: United Kingdom British Possessions Germany Other Foreign Countries	Gallons. 188,807 1,288 32,931 8,974	£ 11,292 117 1,993 666
Total	5,847	2,548	Total	232,000	14,068
Coffee: United Kingdom British Possessions	Cicts. 19 5	57 13	Palm Kernels: United Kingdom Germany Windward Coast of Africa	Tons. 6,882 15,872 6	57,518 138,563 50
Foreign Countries	274	418	Total	22,760	196,431
Cola Nuts (fresh and dried):	- "		Pinssava : (b) United Kingdom Germany	Cuts. 2,349 1,196	2,224 1,301
United Kingdom Gambia Other British Possessions	125 6,791 48	180 31,121 201	Total	3,515	3,525
Ruffsquo	1,620 712 3,485 2,052	\$,294 3,737 19,089 9,223	Rubber: United Kingdom Germany	Cuts. 908 41	8,874 381
Other Foreign Cumtries	311	1,511	Total	952	9,238
Cotton, Raw: United Kingdom	15,177 1,6s 1,129	20	Tobacco:  United Kingdom  Liberia  Windward Coast of Africa  Total	Lbz. 12 8,721 2,001	1 160 44 205
Cotton Goods (see also "Country Cloths"): United Kingdon British Possessions Windward Coast of Africa Liberia Other Foreign Countries	=	226 233 292 1,714 21	Manufactured (including (Tigars): United Kingdom British Possessions Windward Coast of Africa	Lbs. 29 4 4	5 1 1
Total	_	2,516	Total	37	7
Country Cloths: United Kingdom British Possessions Foreign Countries	=	27 78 121	Bullion and Specie: Bullion: Gold dust: United Kingdom	Ozs.	7
Ginger: United Kingdom British Possessions Foreign Countries	Cwts. 17,441 5	15,745 6 147	Specie:  (iold: United Kingdom Gold Coast Gambia Windward Coast of Africa Leeward Coast of Africa Liberia		1,000 13,501 800 400 11,093 2,674
Total	17,568	15,898	Total		29,468
Gum Copal : United Kingdom Germany Total	Cuts. 1,322 18 1,340	6,675 66 6,741	Silver: United Kingdom Gambla France Windward Coast of Africa Liberia	-	16,934 6,688 2,029 12,483 4,695 5,033
Hides: United Kingdom Germany France	=	232 293 44	Total Total Value of all Ar-1	-	47,862
Total	-	569	TICLES EXPORTED (IN- CLUDING BULLION AND SPECIE)	£41	8,631

(a) Benni seed is the local name for seed of the Semmum indicum,
 (b) The stalks of a South American palm, used for making brushes and street-sweeping machines.



No. 16.—RATES and AMOUNT of CUSTOMS DUTIES levied on PRINCIPAL DUTIABLE ARTICLES IMPORTED during the Year 1903.

A	RTICLES.			RATES OF DUTY LEVIED DURING THE YEAR 1903. (a)	Amount Received.
Імго	RT DUTI	es.		£ s. d.	
Apparel (see also "Hats	and Caps	").	ad rai		£ 896
Bags, Empty	•••			If for use in exportation of West African	62
Beads			ad val	produce, free; otherwise 10% ad ral.	285
Beer, Ale, and Porter	•••		per Gallor	1 006 11	
11 11 11	•••	per d	oz. Qt. Bottles	( Bibles and neuropeper free a sub-	1,011
Books, Stationery, and P	rinted M	ntter .		(Bibles and newspapers, free: other, 10°/, ad ral. (except when certified to be for educational purposes, free).	412
Boots and Shoes	•••		ad ral		455
Bread, or Biscuits : In barrels			per 50 Lhs.	2.2.7	
In other packages	•••	••• •	. ad ral,	10"/ }	113
Building Materials	•••		ad rai		42
Butter Candles	•••		. ,	10%	488 201
Cartridges (Ball) for Rith	Pet		per 100	0 5 0	301
Rev	olvers an	d other	l'istols	0 2 6	46
" All other kir Cotton Goods	ids		ad ral	10°/, 10°/	17 110
Earthenware	•••		•• 11	10%	17,119 371
Flour:					
In barrels or half barr In other packages	cls 		per 50 Lbs. ad val.		621
Grain :					
Rico	•••		ad rai	. 10"/.	281
llaberdashery	•••	•••	,,	10%	2,733
Hardware and Cutle Electro-plated Goods s			} "	(Tools and implements for prospectors)	1,695
lists and Caps	***		11	107	695
lard	•••		;;	10%	354
Medicines and Drugs Oil, Kerosene	••• DCI	OLA 11	ine Gallon (c)	10% 10% 0 0 %	507 5,484
Perfumery	***		ad ral	16%	2,101 232
		$Hams_t$	]	10%	1,718
Beef, and Pork)	•••		\ per Ten	1	2,123
Silk Goods	•••		ad tal		215
Spirits: The strength of	which c	an ha	) per Proof	U 3 0(b)	
ascertained by Syke	i' hydron	ieter	Gallon		52,641
The strength of wh ascertained by Syke	ich can hydron	not be icter	per Gallon	0 8 0	02,011
Sugar:					
Unrefined	•••	•••	per Wet	0 2 6	495
tranted tre ter	•••	•••	11		2,412
Tobacco:					
Unmanufactured Manufactured, of all	cinda		per Lb	0 0 1	24,528 1,925
Umbrellas	***		ad ral		1,925 315
Wine:					
Wine: Claret			per Gallon	0 1 0	774
Other	•••	***	jer (rano)	0 1 6	711
Wood and Timber:					
Lumber	***	•••	per 1,000 feet	080	682
Woollen Goods	•••		. ad rai		951
	Tor		wa on Draw	Proprint on the Approximation	100.011
	# OTA	JOKA 1	PLOE DOLL	RECEIVED ON ALL ARTICLES IMPORTED	126,811

Notes,-There are no Export Duties levied in Sierra Leone.

The rates of Customs Duty are the same for the British Protectorate in the binterland as for the Colony of Slerra Leone. Goods that have paid duty on importation into the Colony may be removed into the British Protectorate without payment of further duty.

(a) West African Produce is free of duty.

(b) No allowance for under-proof.

(c) About \$\frac{1}{2}\$ that of an Imperial Gallon.

No. 17.—Amount Deposited in, and Withdrawn from, the Government Savings Bank in each of the Years 1901, 1902, and 1903, with the Number of Depositors and Amount standing to their Credit at the end of each of those Years.

	Number of		Amount.					
	YEA	rs.	Number of Depositors at end of Year.	Deposited.	Withdrawn.	Standing to Credit of Depositors at end of Year (including interest credited).		
1901	•••		 4,116	£ 24,475	£ 25,648	£ 48,905		
1902			 4,570	31,645	31,262	50,413		
1903	•••		 5,307	36,682	29,381	58,524		

No. 18.—Number of Post Offices and Estimated Number of Letters, Newspapers, Parcels, &c., dealt with in each of the Years 1901, 1902, and 1903.

Delivery.	YEARS.	Letters.	Post Cards.	NEWSPAPERS, BOOK PACKETS, SAMPLES, AND CIRCULARS.	Parcels.
Internal	1901 1902 1903 1901 1902 1903	No. 98,760 133,582 147,691 286,696 335,857 372,086	No. 1,123 2,244 2,427 13,027 26,661 37,486	No. 25,696 25,183 30,760 125,708 130,465 141,338	No. 1,512 2,662 3,771 9,363 12,218 15,385
TOTAL	1901 1902 1903	385,456 469,439 519,777	14,150 28,905 39,913	151,404 155,648 172,098	10,875 14,880 19,156

Note.- There were 36 Post Offices open in 1901 and 1902, and 38 in 1903.

No. 19.—NUMBER OF MONEY ORDER OFFICES and AMOUNT OF MONEY ORDER TRANSACTIONS between the COLONY and PLACES ABROAD in each of the Years 1901, 1902, and 1903.

	<b>77</b>			Number of Money	AMOUNT OF MONEY ORDERS.					
	YEARS.			ORDER OFFICES.	Issued.	Paid.				
1901				10	£ 26,554	£ 8,431				
1902	•••	•••		10	26,873	6,234				
1903	•••	•••		11	24,871	7,779				

No. 20.—STATISTICS of the GOVERNMENT RAILWAY (a) for each of the Years 1901, 1902, and 1903.

								REVENUE.	<del></del>	<u> </u>
Years.						LENGTH OF LINE OPEN AT END OF YEAR.	Passenger and other Receipts.	Goods Receipts (including Construction Materials).	Total.	Working Expenditure.
1901	Miles, 76			£ 10,015	£ 7,742	£ 17,757	£ 18,518			
1902	•••					76	12,598	8,708	21,306	21,230
1903 (a)	003 (a) 146		136	16,349	20,271	36,620	31,926			
							,			

(a) A mountain railway, 51 miles in length, was also completed by the Government in December 1903, and is not included in the above statement. The line runs from Freetown to Hill Station, at an altitude of 900 ft. The cost of construction amounted to £31,903.



## SIERRA LEONE.

No. 21.—Average Prices of various Articles of Use or Consumption in each of the Years 1901, 1902, and 1903.

						Average Prices.	
	. A.F	RTICLĖS.			1901.	1902.	1903.
Wheaten Flour Wheaten Bread Horned Cattle Horses Sheep Goats Milk (fresh) Butter, Fresh " Salt (in tins Cheese			per Bo	urrel of 196 Lbs per Lb Each " " " per Pint per Lb " "	£ s. d. 2 2 0 0 0 2 \$\frac{3}{4}\$ 3l. to 4l. 20l. to 30l. 15s. to 1l. 7s. 6d. to 15s. 1l. to 1l. 10s. 0 0 4 0 1 8 0 1 8 0 1 6	£ s. d. 2 2 0 0 0 23 3l. to 4l. 20l. to 30l. 15s. to 1l. 10s. 7s. 6d. to 10s. 15s. to 1l. 0 0 6 0 1 8 0 1 8 0 1 6	£ s. d. 2 2 0 0 0 23 3l. to 6l. 10l. to 30l. 12s. to 2l. 7s. 6d. to 10s. 15s. to 1l. 0 0 6 0 1 8 0 1 8
Beef: Fresh Salt Mutton Pork (fresh) " (salt) Rice, Indian or Am. " African Potatoes, Irish " Sweet Coffee, Raw " Roasted and Tea Sugar Sugar Wine, Port, or Sher " Claret " Claret " Brandy Beer in Bottle Tobacco, Unmanufs	erican			per Cwt per Bushel per Lb per Bushel per Bushel per Bushel per Bottle per Bottle per Dozen per Lb.	0 0 8 0 0 6 0 0 9 0 0 5 0 0 4 0 12 0 0 8 0 0 0 2½ 0 0 0½ 0 0 5 0 1 3 2s. to 3s. 6d. 0 0 6 0 2 7 3s. 6d. to 4s. 1s. to 1s. 3d. 0 5 9 0 9 0 0 1 2	0 0 8 0 0 6 0 0 9 0 0 8 0 0 6 0 12 0 0 8 0 0 0 2½ 0 0 1 0 0 5 0 1 3 2s. to 3s. 6d. 0 0 6 0 2 7 3s. 6d. to 4s. 1s. to 1s. 3d. 0 5 9 0 9 0 0 1 2	0 0 8 0 0 9 0 0 9 0 0 8 0 0 0 6 0 12 0 0 8 0 0 0 24 0 0 1 0 0 5 0 1 3 2s. to 3s. 6d. 0 0 6 0 2 7 3s. 6d. to 4s. 1s. to 1s. 3d. 0 5 6 0 9 0 0 1 2

No. 22.—Average Rates of Wages for various Descriptions of Labour in each of the Years 1901, 1902, and 1903.

			Desc	RIPTION	AU.	T.A.ROIT	R.				RATES OF WAGES.
											1901-2-3.
Domestic : Male—s	20s. to 30s.										
,, 0	ooks	27		,,						,,	30s. to 40s.
Women	Servants	employe	d by	Natives		•••	•••		•••	"	10s. to 15s.
Children	ı (a)	"		,,		•••	•••		•••	"	4s. to 5s.
Near	Laboure towns or	r village	·							"	Ss. 4s.
Trades : Blacksn	niths		•••			•••		•••		per Day	2s. 6d. to 3s.
Carpent	ers	•••	•••	•••				••		"	2s. 6d. to 3s. 6d.
Coopers	•••			•••		•••		•••		**	2s. 6d. to 4s. 6d.
Masons	Bricklay	ers, and	Plas	terers						"	2s to 3s.
Painter	·			•••		•••		•••		31	2s. to 3s.
Shoema	kers and	Tailors		•••		•••		•••		,,	2s. to 3s. 6d.

⁽a) With food and clothes.

⁽b) With food, viz., about a bushel of rice per month.

No. 23.—Abstract of Meteorological Observations taken at Freetown (224 feet above sea level) in each of the Years 1902 and 1903.

				TEMPERAT	URE OF TH	e Air in ti	ie Shade.		ME Humi	DITY.	RAIN	
Monti	HS.			1902.			1903.		(Com saturatio		ZVIIII ADU.	
			Absolute Maximum	Absolute Minimum. Mean.		Absolute Maximum.	Absolute Minimum. Mean.		1902.	1903.	1902.	1903.
January	•••		Deg. Fah. 92.0	Deg. Fah. 73·2	Deg. Fah. 82·2	Deg. Fah. 95.0	Deg. Fah. 71.0	Deg. Fah. 81.7	Per Cent. 74	Per Cent. 67	Inches. 0.0	Inches. 0.5
February	•••	•••	93.0	72.8	82.7	95.0	73·5	82.8	70	64	0.0	0.0
March			92.6	70.0	82.3	98.0	71.0	83•5	67	63	5.4	1.1
April	•••		93.0	68.0	81.4	95.0	69.0	83.0	73	65	12.7	4.8
May			94.2	69.0	82.0	94.0	70.0	82.6	72	69	9.4	12.9
June			94.4	67:0	81.0	92.0	68.0	79.9	71	75	22.6	18-1
July			89.5	67.8	79.2	88-4	68.0	78.2	79	82	38.8	36.9
August		•••	89.0	68-0	78.3	87.0	62.9	77:0	84	86	43.2	53.7
September	•••		88.0	69.0	78:3	90.4	67.0	79.0	81	80	34.1	29.9
October			89.4	70.0	79.6	. 91.8	68.4	82.2	77	75	11.3	11.4
November		•••	91.4	68.5	80-6	93.0	66.0	81.3	73	60	3.2	3.8
December			91.6	69.0	81.3	93.9	70.4	81.2	68	66	2.3	0.2
For the	YEAR		94-4	67:0	80.7	98.0	62.9	81.1	74	· 71	183-3	162·0(a)

(a) Sic in original.

No. 1.—Area, and Population of each Sex according to the Census taken in each of the Years 1891 and 1901.

	,		POPULATION.											
DISTRICT.	AREA.	Census of 1891.					Census of 1901,							
		White.	Coloured.	Males.	Females.	TOTAL.	White.	Coloured.	Males,	Females.	TOTAL			
Bathurst	Sq. Miles. 5	No. 62	No. 6,177	No. 2,841	No. 3,398	No. 6,239	No. 193	No. 8,614	No. 4,911	No. 3,896	No. 8,807			
Ceded Mile	42	-	4,207	1,806	2,401	4,207	_	1,611	823	818	1,611			
British Combo	15	- 1	1,705	846	859	1,705	_	2,211	1,184	1,027	2,211			
McCarthy's Island	7	2	904	499	407	906	5	797	470	\$32	802			
TOTAL	69	64	12,993	5,992	7,065	13,057	198	13,263	7,388	6,073	13,461			

Note.—The figures in the table are exclusive of the area and population of the Protected territories adjacent to the Colony. The area of this Protectorate is about 3,550 square miles, and the population was stated in the Gambia Blue Book for 1903 to be 76,893 (36,497 males and 40,396 females) in 1901.

No. 2.—Number of Births, Deaths, and Christian Marriages registered in each of the Years 1901, 1902, and 1903.

YEARS.	Birtus.	Deaths.	Christian Marriages.
1901 1902	No. 348 403 408	No. 380 410 495	No. 23 · 28 23

No. 3.—NUMBER of PRIMARY SCHOOLS and of SCHOLARS of EACH SEX on the SCHOOL REGISTERS, and AVERAGE ATTENDANCE at SCHOOLS, in each of the Years 1901, 1902, and 1903.

V	ì	NUMBER OF	s	Average				
YEARS.		Schools.	Males.	Females.	TOTAL.	ATTENDANCE.		
1901		6	No. 490	No. 389	No. 879	No. 725		
1902		6	556	478	1,029	709		
1903		7	811	456	1,267	747		
					l			

No. 4.—Number of Persons Apprehended or Summoned, Convicted, and Acquitted in each of the Years 1901, 1902, and 1903.

Number of Person	s Ap	PREHENDED	or Summone	D	•••		$$ $ \begin{cases} 1901 \\ 1902 \\ 1903 \end{cases}$	361 276 190
				Number o	F PERSONS C	onvicted.		NUMBER
	YEARS.		For Larceny.	For other Offences against Property.  For Offences against the Person.		For other Offences.	Total.	OF PERSONS ACQUITTED OR DISCHARGED.
In Inferior Courts	{	1901 1902 1903	29 15 19	2 5 1	50 28 20	181 146 62	262 194 102	88 71 61
In Superior Courts	{	1901 1902 1903	1 1 7	3 7 3	10 9	$\frac{1}{1}$	9 18 20	2 6 (a) 9

⁽a) Inclusive of two insane persons remitted direct from the Protectorate.

No. 5.—Total Gross Amount of the Public Revenue and Expenditure in each of the Years 1901, 1902, and 1903.

		1901.	1902.	1903.	
	Revenue	£ 43,726	£ 51,016	£ 55,564	
•	EXPENDITURE	48,518	51,536	67,504	

No. 6.—Gross Amount of the various Branches of Public Revenue and Expenditure during the Year 1903.

Branches of Revenue.	GROSS AMOUNT.	Branches of Expenditure.	GROSS AMOUNT.
Customs: Import Duties Export Duties Export Duties Buoyage and Wharfage Dues Licenses: Spirit Other Fines, Forfeitures, and Fees Rents: Warehouse Market Dues Land and other Post Office Sale of Government Property Interest on Surplus Funds invested Sale of Ammunition Government Vessels (freight and passages). Protectorate: Licenses to Traders up the Rivers Hut Tax Farm Rents, Royalty on Timber, &c. Overpayments recovered Miscellaneous	£ 26,471 15,158 1,014 824 192 570 109 851 90 553 559 1,794 878 434  863 3,068 2,118 76 142	The Governor The Colonial Secretary Protectorate (Administration) Treasury Audit Department Customs Department Administration of Justice Police and Gaols Education Medical and Hospitals Agriculture, Encouragement of Charitable Allowances Grant in aid of Board of Health Transport Colonial Engineer's Department Public Works : Recurrent Extraordinary Everyance of Mails Expenses on Remittances Interest on Savings Bank Deposits Printing and Stationery for Departments Brinting and Stationery for Departments Gambia Expedition Frontier Force Drawback, &c. Miscellaneous	£ 2,896 1,167 5,779 1,011 505 1,927 1,787 5,030 3,019 587 91 749 400 897 1,532 5,224 11,710 2,272 500 620 111 123 1,189 10,154 5,900 33 1,542
Тотаь	55,564	Тотац	67,504

503⁻

PUBLIC DEBT .- Nil.

No. 7.—Number and Tonnage of British and Foreign Vessels Entered and Cleared in each of the Years 1901, 1902, and 1903.

				ENTE	ERED.		CLEARED.						
YEARS.		British.		Foreign.		Тотаь.		British.		Foreign.		TOTAL.	
		Vessels.	Tons.	Vessels	Tons.	Vessels.	Tons.	Vessels.	Tons.	Vessels.	Tons.	Vessels.	Tons.
1901		 72	107,475	95	32,911	167	140,419	76	112,623	90	32,029	166	144,652
1902		 77	91,263	111	19,139	188	143,407	77	91,278	111	49,193	188	143,471
1903		 94	124,701	137	69,172	231	193,873	95	124,673	137	69,169	232	193,841

No. 8.—Number and Tonnage of Sailing and Steam Vessels of each Nation Entered and Cleared during the Year 1903.

					ENTE	ERED.					CLEA	RED.		
NATIONALITY OF VESSELS.		0F	SAILING.		STEAM.		То	TOTAL.		ING.	STI	ЕАМ.	TOTAL.	
			Vessels.	Tons.	Vessels.	Tons.	Vessels.	Tons.	Vessels.	Tons.	Vessels.	Tons.	Vessels.	Tons.
British			2	360	92	121,311	10	124,701	3	361	92	124,311	93	121,675
Russian	•••		_	- '	4	4,351	4	4,351		-	4	4,351	4	4,351
Norwegian	•••	•••	-		8	8,345	8	8,345			8	8,315	s	8,345
German	•••		1		11	12,514	14	12,544	_	-	14	12,544	14	12,514
Dutch	•••		_	-	1	906	1	906	- 1		1	906	1	906
French	•••		-14	1,127	49	38,021	93	39,148	45	1,146	49	38,106	-94	39,252
Portuguese			s	805	_		8	803	7	687	_	_	7	687
Italian			_	_ ;	1	1,362	1	1,362		-	1	1,362	1	1,362
American			8	1,711	-	_	8	1,711	8	1,722	· —	-	8	1,722
Тотл	λL	•••	62	4,003	169	189,870	231	193,873	63	3,919	169	189,925	232	193,844
					•									

No. 9.—Number and Tonnage of British and Foreign Vessels Entered and Cleared from and to each Country, with Cargoes and in Ballast, during the Year 1903.

Countries	<del></del> ,	WITH C	Angoes.			In Ba	LLAST.		WITH	Cargoes	AND IN E	ALLAST
FROM AND TO WHICH ENTERED AND	BRIT	risn.	For	EIGN.	Bri	risii.	For	eign.	Bri	ITISH.	For	EIGN.
CLEARED.	Vessels.	Tons.	Vessels.	Tons.	Vessels.	Tons.	Vessels.	Tons.	Vessels.	Tons.	Vessels.	Tons.
						ENTE	ERED.					
United Kingdom	30	42,703	1	906	7	8,988	12	13,252	37	51,691	13	14,158
British Possessions : St. Helena Sierra Leone	-28	40,309	- 4	3,253	_ 1	1,116	_	=	1 28	1,116 40,809	- 4	 3,253
Foreign Countries: Norway Germany Belgium France Spain Rufisque Foundiongue Carabane Conakri Liberia Cother parts of West Coast of Africa United States  TOTALS OF BRITISH AND OF FOREIGN	17 - 1 - 1 - 1 1 1 - 2 1 1 - 1 1 - 1 1 - 1 1 1 - 1 1 1 1	24,052 	11 1 24 7 9 5 5 6 34 2 104	8,748 1,312 23,173 287 201 1,075 — 9,482 1,751 1,227	1 3	959 — 11 — 2,540 —	1 3 - 11 3 - 3 - 33 - 33 + 33 + 33 + 33	1,063 		24,052 959 896 11 871 433 4,014 349	- 8 - 6 - 37 - 2	1,063 8,748 1,312 26,367 287 333 1,124 9,482 1,818 1,227
TOTAL { Yessels   Tons		162,	185 505			31,	46			193,	231 873	
-				<del></del> ,		CLEA	RED.			,		
United Kingdom British Possessions:	28	40,309	-	-	-		-		28	40,309	-	-
Sierra Leone  Foreign Countries: Holland Helgium France Austria - Hungary Runsque Foundiongue Carabane Conakri Other parts of Africa United States  TOTALS OF BRITISH AND OF FOREIGN	45   -1   -1   -1   -1   -1   -1   -1   -	1,002 17,893 11 11 1,474 349	11 2 1 34 1 4 19 7 2 7 10	8,762 2,111 876 36,544 1,066 160 1,149 2,483 1,679 8,352 1,837 —		31 35		81 64 31 2,747 1,227	15 -15 -2 	1,002 17,893 15 	11 2 1 31 1 8 22 9 2 7 38 2 2 1 37	2,111 876 36,544 1,065 241 1,213 2,514 1,679 8,352 4,584 1,227
$ ext{Total}egin{cases}  ext{Vessels} \  ext{Tons}   \end{bmatrix}$		1 189,6	91 59			4,18				2 193,8	32	

Note.—Bathurst is the only port of entry or clearance within the Oclony.

No. 10.—Total Value of the Imports and Exports of Merchandise, and of Bullion and Specie, in each of the Years 1901, 1902, and 1903.

						Imports.		Exports.				
		YEARS.			Merchandise.	Bullion and Specie.	Total.	Merchandise.	Bullion and Specie.	Total.		
1901					£ 185,095	£ 67,552	£ 252,647	£ 194,455	£ 39,212	£ 233,667		
1902					188,239	115,576	303,615	210,350	37,790	248,140		
1903		•••			214,790	126,273	341,063	290,740	43,277	334,017		

No. 11.—Total Value of Imports and Exports (including Bullion and Specie) from and to Each Country, distinguishing the Exports of Domestic and other Produce, during the Year 1903.

			Exports.	
Countries.	Imports.	Produce of Gambia.	Produce of Other Countries.	Total.
United Kingdom	 £ 142,560	£ 8,999	£ 13,081	£ 22,080
British Possessions: Sierra Leone Lacos Gold Coast Nigeria	 42,957 5,051	759 967	629 3 8,519 170	1,388 3 9,516 170
TOTAL BRITISH POSSESSIONS	 48,008	1.726	9,351	11,077
TOTAL BRITISH EMPURE  Foreign Countries:  Denmark  Germany  Holland  Belgium	 14,163	8,000 9,079		8,000 9,979
France	 105,068 15,168 2,015 7,081	253,725 665 — —	22,388 6,057 42 4	276,113 6,722 42 1
TOTAL FOREIGN COUNTRIES TOTAL	 150,495 341,063	272,369 283,091	28,491 50,923	300,860 331,017

No. 12.—QUANTITIES and VALUE of PRINCIPAL ARTICLES (including Bullion and Specie) Imported from various Countries during the Year 1903.

ARTICLES, AND COUNTRIES WHENCE IMPORTED.	Quantities.	Value.	ARTICLES, AND COUNTRIES WHENCE IMPORTED.	Quantities.	Value.
Apparel (see Wearing Apparel).  Bags (empty): United Kingdom		£	Beer, Ale and Porter: United Kingdom Germany France	Gallons, 3,186 345 636	£ 529 56 89
Germany France Portuguese Colonies	=	1115 1,444 8	Total	4,167	674
Total Beads:	_	3,360	Boots and Shoes: United Kingdom		703
United Kingdom Sierra Leone Germany Franco French Colonies		115 40 516 316 146	Sierra Leone France French Colonies Portuguese Colonies	=	8 666 172 6
Total		1,133	Total	_	1,575

No. 12.—QUANTITIES and VALUE of PRINCIPAL ARTICLES (including Bullion and Specie) Imported from various Countries during the Year 1903—xontinued.

ARTICLES, AND COUNTRIES WHENCE IMPORTED.	Quantities.	Value.	ARTIGLES, AND COUNTRIES WHENCE IMPORTED.	Quantities.	Value.
Bread :	<del></del>	£	Furniture:	·i	£
United Kingdom	- ,	736	United Kingdom		74
France Portuguese Colonies	= 1	244 2	Sierra Leone Foreign Countries		5 28
~			-11	·	
Total	_	982	Total		1,07
Theighe	,		Grain:	77	
Bricks: United Kingdom	No. 100	1	Corn: Sierra Leone	Bushels,	1:
France	20,700	1,106	France		
Total	20,800	1,107	French Colonies	82	1
			Total	152	2
Cement :	Barrels.				
United Kingdom	200	150	Rice:	Cuts.	
Germany France	408 1,758	208 744	United Kingdom Sierra Leone	*	7,09 7
Portuguese Colonies	3	1	Germany		7,54
			France		7,82
Total	2,369	1,103	French Colonies		
	· · · · · · · · · · · · · · · · · · ·		Total	49,997	22,53
Coal:	Tons.				
United Kingdom	483	572	Ground Nuts:	Tons.	
Belgium France	500 311	7,000 516	French Colonies	iii	91-
French Colonies	161	405			
Total	1,458	8,493	-		
	-,	0,100	Gunpowder:	Barrels.	
İ			United Kingdom	190	34
Gala Nuta	.,		France	92	159
Cola Nuts: Sierra Leone	Lbs. 871,069	32,820	Total	282	50
		-	•		
Cordage and Rope:			Guns and Pistols:		•0
United Kingdom		346	United Kingdom Foreign Countries	:	69° 16
France French Colonies		138 47			
	<del></del>		Total	_	859
Total		831			
1			Haberdashery:		0.05
Cotton Goods:			United Kingdom British Possessions	_	2,67: 13
United Kingdom Sierra Leone		57,183 116	Germany	_	1:
France		6,036	France French Colonies	_	658 776
French Colonies	_	1,032 503	Portuguese Colonies	= 1	17:
m-1.		64,870	Total		4,420
Total		valou.			
Drugs and Chemicals:			Hardware and Cutlery:		
United Kingdom		674	United Kingdom		7,31
Sierra Leone		16	Sierra Leone		489
France Other Foreign Countries	=	240 39	France		1,570
ı			French Colonies Portuguese Colonies	•	268
Total		969	1	·	
			Total		9,67
Flour:	Barrels.				
United Kingdom	534	663	Iron Bars : United Kingdom	Cwts. 531	240
France French Colonies	1,343	712	Germany	1040	680
America	221 600	130 622	France	21	36
Total	2,698	2,127	Total	1,901	950
		.,	1		

No. 12.—QUANTITIES and VALUE of PRINCIPAL ARTICLES (including Bullion and Specie) Imported from various Countries during the Year 1903—continued.

ARTICLES, AND COUNTRIES WHENCE IMPORTED.	Quantities.	Value.	ARTICLES, AND COUNTRIES WHENCE IMPORTED.	Quantities.	Value.
Machinery: United Kingdom	i	£	Spirits-cont.	Gallons.	£
Sierra Leone	= .	747 43	Rum: United Kingdom	8,193	578
France Other Foreign Countries	= ,	274 27	Germany Other Foreign Countries	3,008 77	176 51
Total		1,091	Total	11,278	805
Oil:			Whiskey:	Gallons.	
Cotton Seed: United Kingdom	Gallons. 26,294	2,730	United Kingdom Germany	816   23	455 12
Germany Other Foreign Countries	6,836	661	h ·	······································	
		78	Total	839	467
Total					
			Stationery: United Kingdom		663
Kerosine: United Kingdom	Gallons.		I France		255
America	847 12,240	31 538	Other Foreign Countries		59 
Other Foreign Countries	3,463	186	Total	- !	977
Total	16,550	758			
			Sugar:	Crots.	
Provisions:			United Kingdom Germany	1,258 263	1,229 220
United Kingdom	_	2,258	Franco	3,881	3,033
Sierra Leone France		96 1,178	French Colonies	222	185
Other Foreign Countries		329	Total	5,624	4,667
Total		3,861	,		-
,	-	وهاليسو خياشا	Tea : United Kingdom Foreign Countries	Lbs. 786 39	54 9
Salt:	Tons.		<b>l</b> i		
Portuguese Colonies	1,238	5 1.036	Total	825	63
Total	1,240	1,041	•		
		⊷ند د حيي	Tobacco: Manufactured and Un-	1	
	·		manufactured:	Lbs.	
Soap:	Cwts.		United Kingdom Sierra Leone	82,060 14	2,271 2
United Kingdom Franco Other Foreign Countries	488 2.933	520 2,276	I. France	23,163	573
Other Foreign Countries	55	36	French Colonies	11,612 141,566	300 3,270
Total	3,476	2,832	Other Foreign Countries	612	85
		*** 2- · ***	Total	259,027	6,501
Spirits:	,			×->	
Brandy: United Kingdom	Gallons. 27	63	4° ∮1	,	
France	59	38 55	Wearing Apparel : United Kingdom	-	1,958
Total	86	93	Sierra Leone	= _	132
	-		France	= i	326 261
,	1		Other Foreign Countries	- 1	89
Cordials: United Kingdom	Gallons. 1,221	408	Train!		A # = =
Germany	544	91	Total	-	2,757
France	1,805	488	•	-	
Total	3,570	987	Wing	a 11	
1		*	Wine: United Kingdom	Gallone, 2,251 11,476	692
Gin:	Gallous,		France French Colonies		1,381
United Kingdom	442	79	Other Foreign Countries	2,552 241	221 78
Germany	10,662	1,696 1,775			
Total			Total '	16,520	2,372

No. 12.—QUANTITIES and VALUE of PRINCIPAL ARTICLES (including Bullion and Specie) Imported from various Countries during the Year 1903—continued.

ARTICLES, AND COUNTRIES WHENCE IMPORTED.	Quantities.	Value.	ARTICLES, AND COUNTRIES WHENCE IMPORTED.	Quantities.	Value.
Wood and Timber:	Feet.	£	Woollen Goods: United Kingdom		£ 630
United Kingdom	158.056	718	Sierra Leone	_	6
America	599,720	2,348	France		210
Other Foreign Countries	3,117	1 39	Other Foreign Countries		55
Total	760,893	3,105	Total		901
Other. Inmanufactured: United Kingdom Sierra Leono France French Colonics	= = = = = = = = = = = = = = = = = = = =	311 4 782 10	Bullion and Specie: Specie: United Kingdom Sierra Leone		36,932 8,350
Total		1,107	France French Colonies	=	5,000 67,161 8,830
Manufactured (except Furniture): United Kingdom		ne	Total		126,273
L'amon au		98 161			
Other Foreign Countries	= !	65	TOTAL VALUE OF ALL 1		
Total		324	ARTICLES IMPORTED (INCLUDING BULLION AND SPECIE)	£311,0	963

No. 13.—QUANTITIES and VALUE of PRINCIPAL ARTICLES of DOMESTIC PRODUCE EXPORTSD to VARIOUS COUNTRIES during the Year 1903.

ARTICLES, AND COUNTRIES TO WHICH EXPORTED,	Quantities.	Value.	ARTICLES, AND COUNTRIES TO WHICH EXPORTED.	Quantitles.	Value,
Cotton Raw : United Kidgdom French Colonies		£ 9	Live Stock: United Kingdom Slerra Leone Gold Coast	No. 15 826 168	£ 23 469 967
Total	1,560	13	French Colonies		170
			Total	562	1,620
Fibro: United Kingdom		415	Palm Kornels: United Kingdom	Cwts. 2,177	793
Ground Nuts: United Kingdom Sierra Leone Denmark	Tons. 613 8 1,250	5,013 30 8,000	Rubbor: United Kingdom France	<i>Lbs.</i> 13,904 5,647	1,030 614
Holland France	1,905 41,701	9,979 252,872	Total	19,551	1,64
Total	45,477 No.	275,394	Wax: United Kingdom France French Colonies	Lbr. 28,654 5,941 4,045	1,118 287 184
United Kingdom France French Colonies	2,147 1,914 217	449 499 66	Total	38,640	1,589
Total	4,308	1,014	TOTAL VALUE OF ALL ARTICLES OF DOMESTIC PRODUCE EXPORTED	£283,	094

No. 14.—RATES and AMOUNT of CUSTOMS DUTIES LEVIED on PRINCIPAL DUTIABLE ARTICLES IMPORTED and EXPORTED during the Year 1903.

	Pat	NGIPAI	DUTI	ABLE .	ARTIC	lis.	RATES OF DUTY LEVIED DURING THE YEAR 1903.	Amount Received.
		I)	PORT	Dutie	s.			
Cola Nut	s					per Lb.	£ s. d. 0 0 2	£ 6,717
Grain : I	lice	•••	•••	•••		per Cwt.	0 0 6	1,260
Guns, &c	.: Bro	ech-lo	nding	•••	•••	Each	1 0 0	
	Otl	er	•••		•••	,	0.40	261
Gunpowe	ler		•••	•••	•••	per Lb.	0 0 1	117
Malt Liq	uors	•••	•••	•••	•••	per Gall.	Paints, Turps, Kerosine, and other burn-	208
0il•		• • •	•••	•••	•••	per Gall.	Il ing oils not being within 2.1 a other il	1,059
Salt	•••	•••	•••		•••	per Ton	(Brandy, 3s. per imperial gallon (a), )	310
Spirits	•••		•••		•••	per proof Gall	Brandy and Whiskey 4s. per proof gallon (c), and other kinds 4s. per	1,310
Sugar		•••	•••	•••	•••	per Lb.	proof gallon (d).	2,587
Товлесо	: Unn	anufa	ctured	•••	•••	••• ,,	0 0 3	
	Man	ufactu	red	•••	•••	··· n	0 1 6	3,335
	Ciga	rs	•••	•••	•••	••• 11	020	
Wine	•••	•••	•••	•••	•••	per Gall,	Claret in bulk, 1s. : otherWines, 2s.	921
Articles	paying	ad ta	lorem (	luties	•••	ad ral.	8 /	5,318
			Тотаі	гоил .	NT O	r Dury Reori	VED ON ALL ARTICLES IMPORTED	26,470
		E	XPORT	Dury.			-	
Ground :	Nuta	•••	•••	•••	•••	per Ton	(6) 0 6 8	15,158

Note.—No deries are levied on goods passing between the Colony and the Protectorate on which import duties have already been paid.

No. 15.—Amount Deposited in, and Withdrawn from, the Government Savings Bank in each of the Years 1901, 1902, and 1903, with the Number of Depositors and Amount standing to their Credit at the end of each of those Years.

					AMOUNT						
	YEA	rs.		NUMBER OF DEPOSITORS AT END OF YEAR.	Deposited.	Withdrawn.	Standing to Credit of Depositors at end of Year, including Interest.				
1991	•••			238	£ 2,039	£ 1,912	£ 5,019				
1902	•••		•••	275	2,051	2,354	4,632				
1903	•••	•••	•••	349	2,291	1,857	5,382				

⁽a) Irrespective of strength.
(b) No export duty is levied on the ground nuts imported from places "beyond the seas," and re-exported within twelve months from the date of importation.
(c) No allowance for underproof.
(d) If the strength cannot be ascertained by Sykes hydrometer the duty is 4s, per imperial gallon.

No. 16.—ESTIMATED NUMBER of LETTERS, NEWSPAPERS, PARCELS, &c., DEALT with in each of the Years 1901, 1902, and 1903.

Delivery.	YEARS.	Letters.	POST CARDS.	NEWSPAPERS, BOOK PACKETS, SAMPLES, AND CIRCULARS.	Parcels.
	[ [1901	No. 2,526	No.	No. 55	No.
Internal	1902	1,608	; -	ā	
	1903	3,771	_	129	
	ſ1901	56,043	909	18,104	1,151
External (from and to Places outside the Colony)	1902	53,911	2,686	20,512	1,340
	1903	66,492	4,365	19,668	1,532
	1901	58,569	909	18,459	1,151
TOTAL	1902	55,519	2,686	(a) 19,721	1,340
	1903	70,263	4,305	19,797	1,532

Notes.—There is one Post Office within the Colony, but no Government Telegraph Office.
The African Direct Telegraph Company, subsidized by the Colonial Government at the rate of £500 per annum, has a station at Bathurst.

(a) Sie in original.

No. 17.—Number of Money Order Offices and Amount of Money Order Transactions between the Colony and Places Abroad in each of the Years 1901, 1902, and 1903.

,	, Verse			NUMBER OF MONEY	Amount of Money Orders,			
	Years.			ORDER OPPICES.	Issued.	Paid.		
1901				1	£ 9,865	£ 363		
1902	•••	•••		1	3,254	816		
1903	•••	•••	•••	1	2,410	160		

No. 18.—Average Prices of Various Articles of Use or Consumption in each of the Years 1901, 1902, and 1903.

					Ì	Average	PRICES.	
	Al	iticli≊.				1991,	1902 and 1903,	
Wheaten Flour Wheat Wheaten Bread Horned Cattle Horses Swine Swine Milk White Condensed Butter, Salt Cheese Beef Mutton Fork Rico Coffee Tea Sugar Sugar Sugar Sugar Tobacco (Unman			per Ba	// / / / / / / / / / / / / / / / /	196 Lbs. 1 Hushel per Lb. cer Head  (1 Plut) per Th. per Lb. cer Huttle per Lb. "" "" "" "" "" "" "" "" "" "" "" "" ""	£ s. d. 2 5 0 2 10 0 2 1. to 6l. 5l. to 25l. 12s. to 2l. 2. to 10s. 6s. to 60s. 0 0 3 6d. to 9d. 0 1 6 0 0 9 0 1 0 0 0 8 0 0 1 9 0 1 1 3 3s. 6d. to 9d. 0 1 0 4s. to 6s.	£ x. d. 2 5 0 2 10 0 2 10 0 3 10 0 3 21, to 61, 31, to 23, 12x, to 24, 2x, to 10x, 6x, to 60x, 0 0 3 6d, to 9d, 0 1 0 0 1 0 0 1 0 0 1 3 3x, 6d, to 4x, 6d, to 9d, 0 1 0 4x, to, 6x, 0 1 0 9d, to 1x, 6d,	

No. 19.—Average Rates of Wages for various Descriptions of Labour in each of the Years 1901, 1902, and 1903.

Deservation on T	RATES OF WAGES.
DESCRIPTION OF LABOUR.	1901-2-3.
Domestic per Month	10a. to 60a.
Prædial per Day	1s. to 1s. 6d.
Trades:	
Shipwrights ,,	24. 6d. to 6s.
Carpenters, Printers, and Masons "	2s. 6d. to 5s.
Blacksmiths ,,	3s. to 4s.
Labourers	1s. to 2s.

No. 20.—ABSTRACT of METEOROLOGICAL OBSERVATIONS taken at BATHURST (6 feet above Sea Level) in each of the Years 1901, 1902, and 1903.

						Ties	PERATUI	te of Th	n Air i	S THE SI	iade.			
		Мокт	us.			Average Maximum at 3 p.m.			Average Minimum at 7 a.m.			RAINFALL.		
						1901.	1902.	1903,	1901.	1902,	1903.	1901.	1902.	1903,
Jannary	•••	***		•••		Deg. Fahr. 87:5	Deg. Fahr. 83:7	Deg. Fahr. 81:8	Deg. Fahr. 62:7	Deg. Fahr.	Deg. Fahr. 61:9	Inches.	Inches.	Inches
	***	•••		•••	•••	90-2	89.3	81:1	65:2	63.6	66°å	0.00	0.00	0-00
v		•••	•••	•••		84:5	78:2	86.7	65%	62:3	66-1	uoxi	0.00	0.00
April		•••		•••		87:3	83.5	82.3	69-4	68:2	68:1	0:00	0.05	0.00
May	•••	•••	•••	••		85-1	86-2	81:9	69.8	70°3	68:9	0.08	0.09	0.00
June	•••	•••	•••	•••	***	89:1	87.7	85.7	72:3	71"2	72.6	2:17	1-54	5.91
July	***	•••	•••	•••	•••	85%	86:0	83 7	72:3	74:3	71:3	1444	4.76	713
August	•••	•••	***	•••	***	85:1	86.3	85:3	71:8	71.7	73:3	19490	1456	85-87
September	***	•••	•••	••		86.7	88-2	86-5	72-7	72-3	72-1	4:91	4.67	4.12
October		•••	•••	•••		<b>57</b> ·6	88.1	87'7	71-1	70-8	71/8	3:81	3:85	4.07
November	•••	•••	•••	•••		86-1	88:3	88:2	67:9	73-2	69-9	0.00	0.0:4	0.00
December	•••	•••	••	•••		83.6	85.0	83-2	63.7	63-8	61:5	U-OO	0.00	0.00
For	THE	YEAR	•••			86·6	85.8	84-7	68.8	69-0	64-9	45:31	29-12	57:13

# DOMINION OF CANADA.

No. 1.—Area, and Population of each Sex in Each Province of the Dominion of Canada, according to the Census taken in each of the Years 1891. and 1901.

	AR	EA.		•	Popul	ATION.		
Provinces.	(As stated for the Ceusus of 1901.)		Ce	ensus of 189	1.	Census of 1901.		
	Land.	Water.	Males.	Females.	TOTAL.	Males.	Females.	Тотац
Ontario Quebec Nova Scotia New Brunswick Prince Edward Island Manitoba British Columbia The Territories: Assiniboia Alberta Saskatchewan Yukon Keewatin Athabaska Mackenzie Ungava Franklin	 \$9. Miles. 220,508 341,756 21,068 27,912 2,184 64,327 370,191 88,279 101,521 103,845 196,327 456,997 243,160 532,635 349,109 500,000	Sq. Miles. 40,354 10,117 360 73 - 9,405 2,489 600 362 3,773 649 13,419 8,805 29,547 5,852	1,069,487 744,141 227,093 163,739 54,881 84,342 63,003 17,164 14,649 5,793	1,044,834 744,394 228,308 157,524 54,197 68,164 35,170 18,188 10,628 5,357	2,114,321 1,488,535 450,396 321,263 109,078 152,506 98,173 30,372 25,277 11,150	1,096,641 824,454 233,642 165,639 51,959 138,504 114,081 37,302 36,901 13,250 23,084	1,086,306 824,444 225,932 162,481 51,300 116,707 64,576 30,083 28,975 12,429 4,135	2,182,94' 1,648,891 459,57' 331,121 103,25' 255,21' 178,65' 67,38' 65,87' 25,67' 27,219
TOTAL	 3,619,819	(a) 125,755	2,460,471	2,372,768	4,833,239	2,751,645	2,619,670	5,371,3

Note.—The estimated population of the Dominion was 5,528,847 on June 30th, 1903.

(a) Exclusive of the area of territorial Seas, such as Hudson Bay, Ungava Bay, the Gulf of St. Lawrence, and the Bay of Fundy.

No. 2.—NUMBER of BIRTHS, DEATHS, and MARRIAGES in EACH PROVINCE of the DOMINION of CANADA in each of the Years 1901, 1902, and 1903, so far as available.

		Births.		, and 1905	DEATHS.				
Provinces,					DEATHS.		Marriages		
1	Males.	Females.	Тотаь.	Males.	Females.	Тотаь.	MARKIAGE		
				1901.					
Ontario Quebec	23,732	22,299	46,031 55,398	15,319	14,211	(a) 29,608 32,219	18,035		
Nova Scotia New Brunswick	}		Information	not available.		}	2,412 —		
Prince Edward Island Manitoba British Columbia The Territories Yukon	1,048 1,593 46	1,059 1,504 27	6,571 2,107 3,097 (b) 77	1,011 623 118	448 442 23	2,596 (c) 1,460 1,065 141	2,048 1,122 869 56		
-		1902.							
Ontario Quebec Nova Scotia	24,864	22,932	47,796 53,134	14,669 \	13,122	(d)27,864 28,433	18,072 10,671 2,625		
Nova Scotia New Brunswick Prince Edward Island	<b>\</b>		Information	not available		}			
Manitoba British Columbia	<b>'</b> –			not available.		2,909	2,327 —		
The Territories Yukon	2,069 77	1,883	3,952 138	875 101	683 43	1,558 144	.1,094 111		
				1903.		······································			
Ontario Quebec Nova Scotia	25,071	23,671	48,742 60,419	15,586	14,022	(e) 29,664 30,876	19,830 11,125 2,729		
New Brunswick Prince Edward Island Manitoba	}		Information	not available.		}	=		
British Columbia The Territories Yukon	2,338	2,218	4,556 Information	942 not available.	739	1,681	1,521		

(a) Includes 78, sex not stated. (b) Includes 4, sex not stated. (c) Includes 1, sex not stated. (c) Includes 56, sex not stated.

## DOMINION OF CANADA.

No. 3.—Number of Immigrants (declared settlers), distinguishing Nationalities and Ports of Arrival, in each of the Years ended 30th June, 1902, 1903, and 1904.

[From the "Annual Report of the Department of Interior."]

		1902.	1903.	1904.
			Years ended 30th June	
NATIONALITIES.		No. 26,388	No. 49,473	No. 45,229
British: English and Welsh Scotch Irish TOTAL BRITISH	 	13,095 2,853 1,311 17,259	32,510 7,046 2,236 41,792	36,694 10,552 3,128 50,374
Austrians and Galicians Germans Hungarians Scandinavians French and Belgians Russians and Finlanders Other Nationalities  TOTAL ALL NATIONALITIES	 	6,870 1,048 1,048 2,451 654 3,759 7,902	10,939 1,887 2,156 5,448 1,240 7,277 8,152	9,930 2,985 1,207 4,203 2,392 2,811 11,200
PORTS OF ARRIVAL.  St. John Quebec	 	$ \begin{cases}                                   $	10,343 36,816 4.341 2,139 27,456 42,024 5,245	8,259 45,987 5,316 2,496 25,598 33,266 9,409
TOTAL ALL PORTS	 	67,379	128,364	130,331

No. 4.—NUMBER of ELEMENTARY and HIGH SCHOOLS, TEACHERS, and SCHOLARS on the ROLLS and in AVERAGE ATTENDANCE, in the PROVINCE of ONTARIO in each of the Years 1901, 1902, and 1903.

	(Public	ELEN and Protest				eparate	High Schools (a) (including Collegiate Institutes).					
Years.	NUMBER	Number of				Average Attend-	OF NUMBER	Number Of	ScH	OLARS ON ROLLS.	THE	Average
	Schools.		Males.	Females.	Тота <b>г.</b> (b) .	ANCE. (b)		TEACHERS.	Måles.	Females.	TOTAL.	ATTEND-
1901	6,035	9,221	236,482	222,124	458,606	262,010	131	579	10,869	11,654	22,523	13,224
1902	6,062	9,367	232,880	221,208	454,088	261,480	134	593	11,629	12,843	24,472	14,436
1903	6,146	9,456	230,630	219,648	450,276	260,268	, 135 ,	619	11,988	13,734	25,722	15,317

(a) Exclusive of the normal college and normal and model schools for teachers in-training.(b) Exclusive of Kindergarten and night school pupils.

No. 5.—Number of Elementary and Supprior Schools, Teachers, and Scholars on the Rolls and in Average Attendance, in the Province of Quebec in each of the Years ended 30th June, 1901, 1902, and 1903.

		ELE	MENTAR	r School	s.		Superior Schools. (a)					
YEARS ENDED 30TH	Number of	Number Op	, , , , , , , , , , , , , , , , , , , ,		Average Attenda	Number	NUMBER NUMBER ROLLS.		THE	AVERAGE ATTEND-		
June.			Males.	Females.	TOTAL.	ANCE.		TEACHERS.	Males.	Females.	TOTAL.	ANCE.
1901	5,245	6,095 '	99,440	101,684	201,124	138,787	736	4,154	54,862	60,256	115,118	94,532
1902	5,298	6,062	100,332	102,634	202,966	140,005	745	4,348	56,445	63,234	119,679	98,028
1903	5,379	6,301	101,532	103,525	205,057	143,044	744	4,345	57,997	64,577	122,574	101,281

(a) Including normal schools, model schools, and academies, but not colleges, schools for the deaf, dumb, and blind, schools of arts and manufactures, nor agricultural and dairy schools.

R

No. 6 .- NUMBER of PUBLIC SCHOOLS, of SCHOLARS on the ROLLS and in AVERAGE ATTENDANCE, in the Provinces of Nova Scotia, New Brunswick, Prince Edward Island, British Columbia, Manitoba, and the North-West Territories in each of the Years 1901, 1902,

		Number	NUMBER	Schola	RS ON THE	Rolls.	Average
Provinces.	Ревіод.	Schools.	OF TEACHERS.	Males.	Females.	TOTAL.	ATTEND- ANCE.
	\(\begin{align*} \text{1901} \end{align*}	2;387	_	49,768	48,642	98,410	53,643
Nova Scotia (a)	Term ended 31st July 1902	2,394	-	50,247	48,812	99,059	55,438
	1903	2,395	-	49,789	48,979	98,768	55,213
	C1901	1,741	1,841	30,870	29,550	60,420	37,717
New Brunswick (b)	Term ended 30th June { 1902	1,736	1,825	30,767	29,710	60,477	38,736
	[1903	1,726	1,815	30,172	29,141	(f)58,863	37,552
	[1901	474	- 589	h	1	20,779	12,330
Prince Edward Island	Year 1902	(e) 588	588	Not	stated.	20,803	12,884
	[1903	(e) 572	572	}	1 (	19,956	12,112
	C1901	318	543	12,069	11,546	23,615	15,334
British Columbia (c)	Year ended 30th June { 1902	337	570	12,254	11,647	23,901	15,808
	[1903	346	607	12,561	11,988	24,499	16,627
	[1901	1,416	1,669	h	lſ	51,888	27,550
Manitoba $(d)$	Year 1902	1,488	1,869	Not	stated.	54,056	28,306
	1903	1,584	2,094	IJ	j l	57,409	36,479
	[1901	562	679	12,230	11,457	23,687	11,889
North-West Territories	Year 1902	640	783	14,241	13,200	27,441	13,765
•	1903	743	1,152	16,908	16,283	.33,191	16,321

(a) County academies and normal and model schools are not included.
(b) Grammar schools and normal schools are not included.
(c) Graded and high schools are included.
(d) Normal schools for the training of teachers are not included.
(f) Number of School Departments. The number of schools cannot be stated.
(f) Sie in original.

No. 7.—Number of Patents Applied for, of Patents and Certificates Granted, of Caveats Filed, and of Assignments of Patents Registered, with Amount of Fees received, in each of the Year ended 31st October, 1902, 1903, and 1904.

YEARS ENDED 31ST OCTOBER.	APPLICATIONS FOR PATENTS.	PATENTS GRANTED.	CERTIFICATES GRANTED.	CAVEATS FILED.	Assignments of Patents Registered.	FEES RECEIVED ON ACCOUNT OF PATENTS.
1902	No. 5,301	No 4,391	No 510	No. 317	No. 2,339	Dollars. 129,897
1903	5,912	5,673	432	328	2;384	141,364
1904	6,061	6,091	517	• 303	2,472	145,896

No. 8.—Number of Copyrights, Trade Marks, Industrial Designs, Timber Marks, and Assignments of the same Registered, with Total Amount of Fees received, in each of the Years ended 31st October, 1902, 1903, and 1904.

YEARS ENDED 31st October.		Copyrights Registered.	TRADE MARKS REGISTERED.	Industrial Designs Registered.	TIMBER MARKS REGISTERED,	Assignments Registered.	Fees Received.		
1902	•••	•••		No. 900	No. 528	No. 164	No. 26	No. 222	Dollars. 17,703
1903	•••	•••	•••	900	557	88	23	272	18,086
1904	•••	•••	•••	. 1,106	621	107	25	118	20,647

No. 9.—Number of Persons convicted of various Indictable Offences, and Total Number charged with such Offences, and Number of Persons Summarily Convicted of various Offences in the Several Provinces and in the Territories during the Year ended 30th September, 1903.

				Prov	INCES an	d Terri	rories.			<i>t</i>
NATURE OF OFFENCES.	Ontario.	Quebec.	Nova Scotia.	New Bruns- wick.	Prince Edward Island.	Mani- toba.	British Colum- bia.	The Terri- tories.	Yukon.	Тотаь.
Indictable Offences.										
Persons convicted for offences:										
Against the person	662	345	194	62	28	53	152	90	20	1,606
" property with vio- }	216	159	- 59	6	-	53	35	14	1	543
" property without (	1,791	1,002	143	69	10	245	272	188	19	3,739
Malicious offences against property	48	26	16	3	_	2	20	10	3	128
Forgery and offences against (	54	25	2	5	_	25	2	7		120
the currency S	113	119	30	10	_	3	35	61	14	385
	<del></del>									
Total number 1902-3	2,884	1,676	444	155	38	381	516	370	57	6,521
of persons < 1901-2	2,570	1,405	418	158	49	223	517	272	48	5,660
convicted. [1900-1	2,769	1,490	329	127	17	202	457	207	40	5,638
-7			-		** <u>-</u>					
(1902-3	4,451	2,086	672	243	53	476	803	706	132	9,622
Total number   of persons   1901-2	4,010	1,816	635	230	58	295	800	513	182	8,539
charged. 1900-1	4,289	1,768	416	225	31	271	693	428	170	8,291
(	-,	2,100						100		
OFFENCES TRIED SUMMARILY.										
Persons convicted for offences :										
Assaults	1,601	891	230	134	15	105	49	310	59	3,394
Breach of peace Cruelty to animals	282 165	169 123	274 25	7 <del>1</del> 7	_ 1	1 11	74 6	86 23	15 6	976 366
Game laws, breaches of Gambling Acts, breaches of	31 116	32 2	2 2	5 1	_	6 20	7 214	27 16	1 53	111 424
Iarceny	115	28	25	4		11	1	70		254
Liquor laws, breaches of Malicious and other wilful (	1,051 362	660 236	422 65	294 21	50 5	76 31	169	237 92	72 4	3,031 823
injury to property  Masters and Servants Acts, (	282	27	1			131		110	99	650
breaches of Municipal Acts and by elaws,										
breaches of Exercising various callings	3,717	389	154	35	18	305	335	153	134	5,240
without license	107	108	11	14	_	7	—	8	10	265
Health byelaws, breaches of Highways, offences relating to	61 314	7 40	6 47	5 22	- 1	41 53	45 43	43 12	16 8	224 540
Profanation of the Lord's Day Threats and abusive language	157 185	127	3 60	14 6	6	12 23	2 13	27 14	_ 6	227 434
Trespass	722	24	4	8	1	9	3	4	-	774
idle, and disorderly	3,023	1,613	138	46	18	248	• 257	169	45	5,557
Insulting, obscene, and pro-	430	20	96	50	2	14	8	22	2	644
Drunkenness Keeping,frequenting bawdy	5,043	2,931	2,726	1,458	274	1,466	1,356	941	337	16,532
houses and inmates thereof fishery Acts, breaches of	633 38	518 17	13 28	3,4	_ i	75	393 6	100 11	33	1,799 100
Railway Acts, breaches of	304	38	39	2	-,	6	3	35	. 1	428
other onences	303	266	90	34	4	28	95	105	1	926
Total	19,042	8,266	4,461	2,268	400	2,679	3,086	2,615	902	43,719
Persons found insane	70	2	1	10	_	3		37	20	143
[1902-3	19,112	8,268	4,462	2,278	400	2,682	3,086	2,652	922	43,862
TOTALS { 1901-2	16,892	7,941	8,459	2,220	811	2,049	2,990	1,067	947	37,876
1900-1	16,268	7,894	2,648	2,165	' '321	2,018	2,714	1,223	1,259	36,510
1				,		,				, ,

No. 10.—TOTAL NET AMOUNT of the PUBLIC REVENUE and EXPENDITURE (CONSOLIDATED FUND) in each of the Years ended 30th June 1902, 1903, and 1904.

	1902.	1903.	1904.				
	Years ended 30th June						
REVENUE $(a)$ $\left\{ egin{array}{ll} \operatorname{Dollars} \\ \pounds \\ \end{array} \right.$ Expenditure $(b)$ $\left\{ egin{array}{ll} \operatorname{Dollars} \\ \pounds \end{array} \right.$	59,276,653 12,184,645 49,305,489 10,153,507	67,312,890 13,836,539 50,322,400 10,344,049	72,310,889 14,863,905 54,912,907 11,287,653				

Note.—Conversions into £ sterling have been made at the rate of 4s. 13d. per dollar.

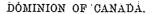
(a) Exclusive of receipts from loans.

(b) Exclusive of payments to finking funds and repayment of loans.

No. 11.—NET AMOUNT of PUBLIC RECEIPTS and PAYMENTS during the Year ended 30th June, 1904.

Receipts.	NET AMOUNT.	PAYMENTS.	NET AMOUNT.
Consolidated Fund.	Dollars.	CHARGED TO CONSOLIDATED FUND.	Dollars.
Customs :—		Governor-General's Office	80,186
Import Duties	40,437,551	Lieutenant Governors (8) of Provinces :	
Chinese Immigration Fees	240,620	Salaries	71,000
Other Receipts	52,051	High Commissioner's Office, London	29,830
Excise	12,958,708	Privy Council Office	48,053
Dominion and Ordnance Lands	1,455,367	Legislature :	
Cullers' Fees	9,449	Senate and House of Commons Election expenses	1,036,702 23,478
Patent Fees	162,715	Printing, Binding and distributing	132,084
Electric Light Inspection	20,258	Documents. Other Charges	75,214
Steamboat "	10,812	Auditor-General's Office	50,814
Gas "	26,955	Customs Department	1,423,166
T	14,628	Inland Revenue Department:	
,	•	Controller and Departmental Ex-	50,991
Weights and Measures Inspection	66,325	penses. Excise Culling Timber	522,361
Inspection of Staples	58,127	Weights and Measures	14,722 84,769
Other Fees	187,756	Gas and Electric Light Inspection of Staples and adul-	33,426 94,538
Law Stamps	17,006	teration of Food, &c.	•
Post Office Receipts (b)	6,267,465	Finance Department	70,336
Telegraph "	147,394	Secretary of State's Department and Civil Service Roard.	59,773
Railway "	6,627,056	Dominion and Mounted Police	996,345
Canals	79,536	Penitentiaries	448,846
Wharfs, Docks, Slides, Lighthouse	117,356	Department and Administration of	1,052,730
Service, &c. Dominion Steamers	21,402	Justice.	
Fisheries	95,757	Interior Department:	163,167
Interest on Investments	2,236,256	Salaries and Contingencies Immigration (a) Government in N.W. Territories and	748,982 895,231
Premium, Discount, and Exchange	77,316	Keewatin.	
Sale of Ammunition, &c., and Fees of	43,217	Government of the Yukon Territory	638,388
Royal Military College.	10,211	Boundary Survey:  Investigations, Demarcations, &c	57,937
Penitentiaries: Sale of Goods produced, &c	72,863	Dominion Lands Banff Springs	247,282 32,420
Carried forward	71,506,946	Carried forward	9,184,771

 ⁽a) Including cost of Chinese Immigration (\$4,193) chargeable to Trade and Commerce Department.
 (b) Gross receipts, including receipts for disburgements, see expenditure on next page.



517

No. 11 .- NET AMOUNT OF PUBLIC RECEIPTS and PAYMENTS during the Year ended 30th June, 1904-continued.

RECEIPTS.	NET AMOUNT.	Payments.	NET AMOUNT.
CONSOLIDATED FUND—cont.	Dollars.	CHARGED TO CONSOLIDATED FUND-cont.	Dollars.
Brought forward	71,506,946	Brought forward	9,184,771
Department of Agriculture:		Quarantine	217,765
Receipts (Experimental Farm Sales, &c.), except Cattle Inspection Fees.	5,900	Indian Affairs Department	1,147,457
Fines, Forfeitures, and Seizures, except Customs Seizures.	14,656	Militia and Defence	2,310,623
Contribution to Superannuation Fund	62,461	Arts, Agriculture, and Statistics  Post Office:	755,294
Sick Mariners' Fund	61,785	Disbursements (b) Other Charges	1,615 141 4,613,873
Canada Gazette	4,954	Telegraphs (Maintenance and Con-	389,578
Profits on Coinage	534,546	struction).  Pacific Cable	100 207
Repayments on Account of Seed Grain advances.	(a) 26,990	Public Works Department:	122,367
Miscellaneous	92,651	Buildings	1,760,500 2,667,107 312,011
_		Railways and Canals :  Canals, Working Expenses Railways " " Other Charges	797,475 7,599,959 456,328
		Marine and Fisheries :  Departmental Expenses Ocean and River Service Lighthouse and Coast Service	91,985 566,547 1,275,017
		Marino Hospitals and Distressed Scamen. Steamboat Inspection Fisheries (except Fishing Bounties)	33,609 475,375
		Care and Cleaning of Departmental Buildings, &c. Mail Subsidies and Steamship Sub- ventions.	29,771 851,748
		Trade and Commerce Department (c)	61,234
		Fishing Bounties (f)	158,914
		(For other Bounties, see next page.)	
		Printing and Stationery Departmental Expenses. (d)	86,499
		Plant for Printing Office	23,003
		Scientific Institutions and Hydrographic Surveys. Geological Survey	125,123 127,385
		Insurance Inspection	15,685
		Pensions and Superannuation Allow-	468,918
		Public Debt :	
		Interest (*) Premium Discount and Exchange Charges of Management (g)	11,128,637 6,740 282,244
		Subsidies to Provinces	4,402,292
		Refunds of Gold Royalties	85,720
		Ottawa Improvement Commission	60,000
Carried forward	72,310,889	Carried forward	54,387,027

⁽a) Inclusive of small sums not brought to the account of the Consolidated Fund.
(b) In the Canadian Accounts the expenditure under this head is not included, and the Post Office receipts are given less the disbursements.
(c) Except cost of Chinese immigration (\$4,193), included with Immigration Expenditure chargeable to the Department of Interior.
(d) Including Miscellaneous Printing; the printing and stationery required in connection with the various departments are included in the expenses of those departments.
(e) Including Interest on Deposits in the Government and Post Office Savings Banks.
(f) Bounties, not to exceed \$160,000 per annum, were, by Acts 18 of 1882 and 42 of 1891, granted to owners of vessels and fishermen, to aid in the development of the sea fisheries of Canada, to encourage the building and fitting out of improvel vessels, and to improve the condition of the fishermen.
(g) Exclusive of \$184,783 expended from Loan Account. See end of Table.

No. 11.—NET AMOUNT of PUBLIC RECEIPTS and PAYMENTS during the Year ended 30th June, 1904—continued.

Receipts.	NET AMOUNT.	Payments.	NET AMOUNT.
Brought forward	Dollars. 72,310,889	CHARGED TO CONSOLIDATED FUND —continued.	Dollars.
Diougho forward	12,010,000	Brought forward	54,387,027
		Department of Labour	41,601
		Dominion Map	15,000
		Assay Office in British Columbia	10,523
		Astronomical Observatory, Tolescope, &c.	3,630
		Contribution to Congress of Chambers of Commerce at Montreal.	25,000
		Alaskan Boundary Commission	131,607
		Queen Victoria Memorial	146,000
		Consolidation of Dominion Statutes	25,031
		Miscellaneous	127,428
( Dollars	72,310,889	( Dollars	54,912,907
TOTAL (CONSOLIDATED FUND) { £	(a) 14,863,905	Total (Consolidated Fund) {	(a) 11,287,653
		Redemption of Public Debt:	D. 11
Temporary Loans raised	Dollars. 8,760,000	Intercolonial Railway Loans	Dollare. 9,733,333
Loans of 1874 reduced and extended	14,115	Rupert's Land Loan	1,460,000
Dominion Notes issued	4,218,653	Loan of 1874	7,300,000
		Temporary Loans	8,893,333
		Currency Loan of 1883	1,377,400
		Dominion Stock	31,500
		Dominion Notes paid	1,680,068
		Sinking Funds	2,315,066
-		Railway Subsidies	2,016,878
		Bounties (b)	1,130,041
		Capital Expenditure:	
		Railways	2,617,769
		Canals	1,880,788
		Public Works	1,334,396
		Dominion Lands	748,855
		Militia	1,299,910
		Charges of Management of Public Debt—Loan Account.	184,783

 ⁽a) Conversions into £ sterling have been made at the rate of 4s. 1¼d. per dollar.
 (b) For further particulars as to Bounties, see Tables Nos. 57 and 58.



No. 12.—Public Debt:—Rates of Interest and Amount of the Liabilities of the Dominion of Canada on the 30th June, 1902, 1903, and 1904.

NATURE OF DEBT.	Rates	Amount of Dei	et Outstandin	g on 30th June.
Antone of Babi.	of Interest.	1902.	1903.	1904.
Payable in London.	Per Cent.	Dollars.	Dollars.	Dollars.
Intercolonial Railway Loan	5 4 4 3 3 2 1	2,433,333 31,633,333 109,223,263 24,333,333 50,602,211 9,733,333	2,433,333 31,633,333 109,223,263 24,333,333 50,602,241 9,733,333	22,873,333 101,640,957 24,333,353 50,898,662 9,733,333
Payable in Canada.			ļ	
New Brunswick Bonds Canada (Old) Bonds Dominion Bonds  "" and Bonds Indemnity to Seigneurs Townships Provincial Debts assumed by the Dominion Quebec Railway Subsidies Post Office Savings Banks Other Government Savings Banks Trust Funds  """ Notes, Dominion """ Notes, Dominion """ Nova Scotia Temporary Loans Banking Accounts and other Miscellaneous Liabilities	1	(a) 600 (a) 403 1,198,000 1,198,000 1,654,000 3,752,065 76,109 153 16,672,336 2,391,100 42,320,210 16,117,779 1,097,056 5,485,686 5,010,433 32,780,387 39,407 9,793,019	(a) 600 (a) 400 1,198,000 8,000 1,583,000 3,702,131 76,109 153 6,523,165 2,304,000 44,255,327 16,515,802 1,002,719 5,480,387 — 5,608,419 39,006,199 39,407 5,901,144	(a) 600 (a) 400 ———————————————————————————————————
TOTAL $\{ egin{array}{lll} \operatorname{Dollars} & & & & \\ & & & & \\ & & & & \\ & & & \\ & & & \\ & & & \\ & & & \\ & & & \\ & & & \\ & & \\ & & \\ & & \\ & & \\ & & \\ & & \\ & & \\ & & \\ \end{array} \}$	=	366,358,476 75,307,020	361,344,098 74,276,287	364,962,512 75,020,071

(a) Amount outstanding, and on which interest is no longer paid.
(b) Conversions inco £ sterling have been made at the rate of 4s. 11d. per dollar.

No. 13.—Total Amount of the Liabilities of the Dominion of Canada (classified according to the Rates of Interest payable thereon), and of the Investments on account of the Sinking Fund, on the 30th June, 1902, 1903, and 1904.

							A	моинт он 30ти Ји	NE.
		_					1902.	1903.	1904.
LIABILITIES: At 6 per cent.	Interest						Dollars. 1,272,893	Dollars, 1,285,720	Dollars. 1,300,874
,, 5 ,,	11	•••	•••	•••			26,985,955	16,831,284	19,803,002
,, 4 .,	11		•••	•••	•••		143,800,656	143,770,889	124,701,711
,, 31, ,,	11		•••	•••	•••		28,085,398	28,035,765	32,907,865
"3,	"	<b></b>	•••	••,	•••	•••	115,849,343	119,235,036	126,410,803
,, 21, ,,	"	•••	•••	•••	••	•••	9,733,333	9,733,333	9,733,333
Not bearing In	terest	•••	•••	•••	•••	•••	40,630,898	42,452,071	50,102,922
	TOTAL	•••			${\mathrm{Dol}}_{\mathfrak{L}}$	lars	366,358,476 75,307,020	361,314,098 74,276,287	364,962,512 75,020,072
Sinking Fund: Amount Inves	ted		•••		$\left\{egin{array}{c}  ext{Dol} \  ext{\pounds} \end{array} ight.$	llare	50,874,000 10,457,433	53,494,588 10,996,110	44,770,876 9,202,902

Note.—Conversions into £ sterling have been made at the rate of  $4s.\,1\frac{1}{3}d.$  per dollar.

No. 14.—TOTAL NUMBER and TONNAGE of BRITISH and FOREIGN VESSELS ENTERED and CLEARED, with CARGOES and in BALLAST, distinguishing the OCEAN and the RIVER and LAKE (a) TRADE, in each of the Years ended 30th June, 1902, 1903, and 1904.

		***************************************	ENT	PERED.					CLE	EARED.		
	BRIT	ish.(b)	For	REIGN.	T	OTAL.	BRIT	ısн. (‡)	For	REIGN.	T	OTAL,
	Vessels.	Tons.	Vessels.	Tons.	Vessels.	Tons.	Vessels.	Tons.	Vessels.	Tons.	Vessels.	Tons.
·		1901–2.										
Ocean Trade	7,937	1,633,839	7,402	2,969,195	15,339	7,603,034	7,839	4,169,312	7,128	2,959,142	14,967	7,128,454
River and Lake Trade between Canada and the United States	10,996	3,845,239	12,589	3,750,502	23,585	7,595,741	10,793	3,872,062	13,029	3,826,113	23,822	7,698,175
TOTAL (c)	18,933	8,479,078	19,991	6,719,697	38,924	15,198,775	18,632	8,041,374	20,157	6,785,255	38,789	14,826,629
		1902-3.										
Ocean Trade	7,910	5,069,391	6,368	2,981,125	14,278	8,030,516	8,019	4,769,965	6,035	3,020,694	14,054	7,790,659
River and Lake Trade between Canada and the United States	10,547	4,461,467	20,272	4,642,919	30,819	9,107,386	9,705	3,932,905	20,870	4,773,577	30,575	8,706,452
TOTAL (6)	18,457	9,533,858	26,640	7,624,014	45,097	17,157,902	17,724	8,702,870	26,905	7,794,271	41,629	16,497,14
	FPTTLAS				·	190	3-4.					
Ocean Trade	8,212	5,351,533	6,773	2,792,323	14,935	8,143,856	7,830	4,674,087	7,229	3,008,762	15,059	7,682,843
River and Lake Trade between Canada and the United States (a)	10,371	4,491,324	10,739	3,628,515	21,110	8,122,839	9,518	3,481,163	10,998	3,771,498	20,516	7,232,661
Total (0)	18,583	9,845,857	17,512	6,420,838	36,095	16,266,695	17,848	8,155,250	18,227	6,780,260	35,575	14,935,51

No. 15.—Total Number and Tonnage of British (distinguishing Canadian) and of Foreign Vessels with Cargoes and in Ballast, Entered and Cheared by Sea (exclusive of River and Lake Trade) during the Year ended 30th June, 1904.

		OCEAN TRADE (exclusive of River and Lake Trade).														
			ENT	ERED.					CLE	ARED.						
Nationality.	WITH CARGOES.		In B.	ALLAST.	То	TAL.	WITH CARGOES, IN BALLAST.			TOTAL						
	Vessels.	Tons.	Vessels.	Tons.	Vessels.	Tons.	Vessels.	Tons,	Vessels.	Tons.	Vessels.	Tons				
British	1,920	3,597,209	881	799,385	2,804	4,396,594	1,963	3,421,445	230	227,778	i	3,619,2:3				
Canadian	3,081	572,460	2,327	382,479	5,408	954,939	3,267	780,491	2,370	214,378	1	1,031,861				
Foreign	3,349	1,676,567	8,424	1,215,756	6,773	2,792,323	3,841	2,079,902	3,388	928,860	7,222	3,008,762				
Total	8,350	5,746,236	6,635	2,397,620	14,985	8,143,856	9,071	6,281,838	5,988	1,401,011	15,059	7,682,543				

⁽a) For details of the River and Lake Trade, see Table No. 20.
(b) Including Canadian vessels.
(c) Exclusive of the Coasting Trade, for which see Table No. 16.



No. 16.—Total Number and Tonnage of British and Foreign Sailing and Steam Vessels Entered and Cleared, in the Coasting Trade,(a) in each of the Years ended 30th June 1902, 1903, and 1904.

					Coasting !	l'rade (f	Exclusive	of River	R AND LAK	E TRADE	).				
				ENT	ERED.			CLEARED.							
(ATIONALI	TY.	Sai	LING.	Sr	EAM.	Тотаь.		Sai	LING.	ST	EAM.	To	TAL.		
		Vessels.	Tons.	Vessels.	Tons.	Vessels.	Tons.	Vessels.	Tons.	Vessels	Tons.	Vessels.	Tons.		
						·	190	12.							
British		32,478	3,594,577	47,514	17,151,990	79,992	20,746,567	32,292	3,474,328	43,710	15,515,593	76,002	18,989,926		
Foreign		380	75,745	871	423,337	1,251	499,082	363	75,750	849	389,582	1,212	465,332		
TOTAL.		32,858	3,670,322	48,385	17,575,327	81,243	21,215,619	32,655	3,550,078	41,559	15,905,180	77,214	19,455,258		
			-	-			190	02 3.	-		-				
British		30,360	3,323,715	51,400	19,178,925	81,760	22,502,640	30,243	3,802,362	47,826	17,627,101	78,069	20,929,166		
Foreign		250	43,850	1,211	738,580	1,491	782,430	211	42,987	1,233	732,835	1,411	775,822		
TOTAL.		30,610	3,367,565	52,641	19,917,505	83,251	23,285,070	30,454	3,315,349	49,059	18,359,939	79,513	21,705,288		
				-			190	3-4.	•		•				
British		28,287	3,357,690	49,157	18,737,830	77,414	22,095,520	28,562	3,363,415	44,890	17,429,661	73,452	20,793,076		
Foreign		217	69,726	1,670	1,247,634	1,887	1,317,360	345	81,586	1,622	1,214,580	1,967	1,299,166		
TOTAL		28,504	3,427,416	50,827	19,985,464	79,331	23,412,880	28,907	3,448,001	46,512	18,644,241	75,419	22,092,212		

⁽a) Exclusive of River and Lake Trade, between Canada and the United States, for which see Tables Nos. 14 and 20.

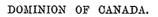
No. 17.—NUMBER and TONNAGE of SAILING and STEAM VESSELS of each NATION ENTERED and CLEARED by SEA (exclusive of River and Lake Trade) at Ports in the Dominion of Canada during the Year ended 30th June 1904.

				OCEAN TI	ADE (EX	CLUSIVE (	or Rivin	AND LAR	E TRADE	:).		
NATIONALITY OF			ENT	ERED.					CLE	ARED.		
Vessels.	Sailing.		STEAM.		TOTAL.		Sailing,		STEAM.		TOTAL	
	Vessels.	Tons.	Vessels.	Tons.	Vessels.	Tons.	Vessels.	Tons.	Vessels,	Tons.	Vessels.	Tons.
British (a) Rassian Swedish and Nor- wegian. Danish German Dutch Edgian French French Spanish Italian Lastro-Hungarian J.;nanee United States	4,812	560,844 565,806	-	4,790,689 2,227,017	21 449 43 83 2 253 4 8 41 1	5,351,533 21,628 599,981 44,221 171,003 2,451 57,713 1,156 2,316 46,192 2,929 128,987 1,714,646	4,897	551,752 645,352	-	4,122,335 2,363,410	7,830 45 506 46 97 2 1 243 3 3 40 27 6,224	4,674,087 91,051 679,939 47,225 197,673 2,451 1,547 56,934 916 4,070 48,657 4,318 64,180
TOTAL	8,416	1,126,150	6,569	7,017,706	14,985	8,143,856	9,089	1,197,104	5,970	6,485,745	15,059	7,682,819

⁽a) Including Canadian.

No. 18.—Number and Tonnage of British and Foreign Vessels Entered and Cleared by Sea (exclusive of River and Lake Trade), from and to each Country, with Cargoes and in Ballast, during the Year ended 30th June 1904.

				CEAN TRA	DE (Exc	CLUSIVE (	of Rive	AND LA	KE TRAI	DE).		
COUNTRIES FROM		With	CARGOES	·.		In Ba	allast.		With	CARGOES	AND IN	Ballas
WHICH ENTERED.	(inc	ITISH luding adian).	Fo	REIGN.	(inc	TISH luding idian).	Fo	REIGN.	(inc	ITISH luding adian).	Fo	REIGN,
	Vessels.	Tons.	Vessels	Tons.	Vessels.	Tons.	Vessels	Tons.	Vessels.	Tons.	Vessels	Tons
						ENT	ERED.				· • • • • • • • • • • • • • • • • • • •	·
United Kingdom	954	2,755,265	45	52,661	494	284,207	157	157,594	1,448	3,039,472	202	210,23
British Possessions:			1	!	[ :		į.		[			
Gibraltar "British Africa"	1 6	99 16,275	-	S22	-, 1	6,890	- 5	5,232	10	99 23,165		_
East Indies	1	2,270		-022					1	2,270		<b>6</b> ,60
Australia Newfoundland	23 487	52,279 175,332	42	54,395	442	6,715 87,196	27	25,446	26 929	58,994 262,528	69	79,81
West Indies	138	83,616	23	17,181	iõ	4,274	10	8,814	148	87,890	33	26,02
Guiana Falkland Islands	29	39,616	_1	1,164	-	1,008	_	_	29 11	39,616 1,005	_1	1,16
Sweden and Norway	_	_	9	17,414	12	16,731	29	23,117	12	16,731	38	10,27
Iceland	_	_	_	_	_		4	3,393	_	_	4	3,393
Danish West Indies	1	147	2	1,106	-	_	ľ –	•	1	147	2	1,1%
Germany	5	10,406	29	82,917	5	5,584	s	10,135	10	15,990	37	93/02
Holland	11	28,765	1	7,583	- :	-	1	7,127	11	28,765	8	13,012
Dutch East Indies	1	2,401	1	2,929	- 1		_	-	1	2,401	1	2,939
Belgium	47	151,612	7	13,412	1 ;	3,166	1	1,637	48	151,778	ន	16,49
France	3	5,935	16	24,437	2	3,307	12	9,186	5	9,212	28	33,627
St. Pierre	54	4,770	25	11,861	43	3,636	SI	13,389	97	8 406	106	23,23
Other French Possessions	1	2,673	ı	541	-	-	-	_	1	2,673	1	241
Portugal	3	280	2	997	2	198	1	851	5	478	3 .	1,48
Portugueso Possessions			3	1,596	2	3,680	3	3,437	2	3,680	. 6	5/33 *******
Spain Spanish Possessions in Africa	16	14,615	7	8,920	3	4,511		499	19	19,126	7 1	8,99) (9)
Italy		3,762	9	10,183		1,952	13	15,638	3	5,701	22	23.21
"Mediterranean Ports"	1,	1,861		15,100			13	10,000	1	1,864	·	_
China	7		45	151,500	21	60,464	2	4,947	28	84,157	47	13616
Japan	21	68,971					_		- 24	68,971	_	-
United States	1,833	619,639	2,556	1,075,152	1,733	626,648	2,403	864,051	3,566	1,276,287	4,959 1	939,23
llawaii	_ ;			-	_		3	3,467	_		3	अह
Cuba and Porto Rico	30	7,996	2	333	5	782	ı	672	35	8,778	3	1,90
Mexico	_	-			1	1,212	2	3,664	1	1,212	2	1,64
South America : Peru	1,	2,416			•	i	1		1	2,416		_
Chili		-,110	: = :		1	1.608	_	_	1	1.538		-
Brazil Argentine Republic	= :	_	_		11	4,599 746	1 5	549 5,107	11	4,599 746	1 5	543 5,1.1
Sea Fisheries	1,322	64,982	δ19	38,458	386	31,868	647	44,539	1,708	96,850	1,166	52,9%
'Sea"	_	_	-	_	17	20,852	4	2,935	17	20,882	+	2,345
TOTALS OF BRITISH   AND OF FOREIGN	5,001	1,169,669	3,349	1,576,567	3,211	,181,864	3,424	1,215,756	8,212	5,851,533	6,773 3,	92,22
(Vessels			350		~		 			14,5	983	
TOTAL {		•		]			632					j
(Tons	5,746,236					2,397,	620	- 1		8,143.8	) <b>30</b>	4



NO. 18.—Number and Tonnage of British and Foreign Vessels Entered and Cleared by Sea (exclusive of River and Lake Trade), from and to each Country, with Cargoes and in Ballast, during the Year ended 30th June 1904—continued.

			Od	EAN TRA	DE (EXC	LUSIVE O	F RIVER	AND LA	KE TRAI	DE).				
# # WILLIAM	WITH CARGOES.					In Ballast.				WITH CARGOES AND IN BALLAST.				
CLEARED.	(incl	TISH uding dian).	Foreign.		BRITISH (including Canadian).		Foreign.		BRITISH (including Canadian).		Foreign.			
	Vessels.	Tons.	Vessels.	Tons	Vessels.	Tons.	Vessels.	Tons.	Vessels.	Tons.	Vessels.	Tons.		
						CLE	ARED.							
Caited Kingdom	979	2,369,912	376	405,203	342	40,761	7	10,360	1,321	2,410,673	383	415,566		
British Possessions :  "British Africa" Australia Newfoundland West Indies	25 26 931 131	63,571 57,250 259,017 57,165	5 7 21 17	5,719 11,066 20,089 8,449	1 6 93	2,018 13,642 55,142	_ 93 1	77,810 672	26 32 1,024 131	65,619 70,892 314,159 57,165	5 7 114 18	5,719 11,060 97,899 9,121		
Gniana Other (a)	9 2	1,174 801	-1		=	_	_ = !	=	9 2	1,174 501	1 _1	130		
Rassia	<u>-</u>		1	182	-		` <del>-</del> .	-	-	-	1	182		
Szeden and Norway  Germany	5	7,211 1,287	8 12	19,176 25,853	6	9,513 2,574	- 6	13,017	11 3	16,721 3,861	8 18	19,170 38,870		
Germany Holland	3	7,014	_	2.7,0.7.3	· _ 1	-,011	_		3	7,014	!			
Belgium	19	76,808	_				· – '		19	76,808	_	_		
France	10	16,235	22	28,783	2	3,224	2	2,090	12	19,479	21	30,873		
St. Pierre	98	7,51:	89	18,017	6	527	15	5,370	104	8,039	101	23,383		
other French Possessions	ı	192	- 1	_	_	_	<u> </u>		1	192	_	! <del>-</del>		
Portugal	6	2,570	2	1,819	1	247			7	2,817	2	1,819		
Portuguese Possessions	2	341	1	253	• 1	199	_		3	540	1	253		
Spain	5	979	7	7,691	2	1,239	1	1,341	7	2,218	8	9,035		
Spanish Possessions in I Africa.	2	572	4	1,984	-		- '		2	572	4	1,984		
ltsly	3	1,562	-	-	1	1,252			4	2,814				
China	1	11,688	6	10,678	12	36,273	18	65,031	16	47,961	21	75,73		
Impan	23	68,735	-	_		000 545			23	68,733		-		
Talied States	2,296	1,102,512	2,640	1,138,188	814	223,505	2,257 1	674,379 6,195	3,110	1,326,017	4,897 1	2,110,56 6,19		
Philippine Islands	77	17,303	10	7,585		_		0,120	77	17,303		7,58		
Nerico			1	2,104	_	_					1	2,10		
South, America : Firm	1 16 8	2,826 4,033 1,682	1 2 2	2,054 2,147 1,842	=	=	= =	=	1  16 3	2,826 4,033 1,682	1 2 2	2,05 2,11 1,81		
Argentino Republic	3\$	27,762	10	19,518	1			-	. 38	27,762		19,51		
Sea Finheries	514	84,197	587	43,339	1,303	78,533 3,472		72,572 —	1,622	112,730 3,472	, .	115,91		
							-		<u> </u>					
Totals of British and of Foreign	5,230	1,201,936	3,841	2,079,902	2,600	472,151	3,388	928,860	7,830	4,674,087	7,229	3,008,76		
TOTAL \ Vessels	١.	:	0,071			i	5,988			1	5,039			
Tons	•	6,28	1,838			1,40	1,011			7,68	2,849			

21463---1

(a) Sic in original.

No. 19.—Number and Tonnage of Vessels Entered and Cleared at the Principal Ports in each Province by Sea (exclusive of River and Lake Trade), with Cargoes and in Ballast, during the Year ended 30th June 1904.

			00	EAN TRA	ов (Ехс	LUSIVE O	F RIVER	AND LAF	E TRAD	E).		
Principal			ENTI	ERED.				•	CLEA	RED.	<i>u</i>	
Ports.	With C	Cargoes.	In Ba	LLAST.	То	TAL.	With (	CARGOES.	In Ba	Llast.	To	TAL.
	Vessels.	Tons.	Vessels.	Tons.	Vessels.	Tons.	Vessels.	Tons.	Vessels.	Tons.	Vessels.	Tons.
Quebec: Chicoutimi Gaspé Matane Montreal Paspebine Quebec Rimouski Rivière du Loup Sorel St. Johns Three Rivers	1 6 393 13 235 — 1 47 963 13	1,802 1,084 1.250,541 2,338 788,873 199 9,029 93,683 37,439	4 5 7 37 15 57 17 —	5,884 4,587 7,475 60,807 7,792 136,389 20,421	5 11 7 430 28 292 17 1 47 963 13	7,686 5,671 7,475 1,311,348 10,130 925,253 20,421 199 9,029 93,683 37,439	12 21 8 435 53 180 3 7 3 -	20,342 9,287 8,683 1,321,760 14,222 461,901 5,488 12,392 4,575 51,732	12 - 12 - 9 8 - 40 1,460	18,930 6,790 12,087 5,258 128,118	12 21 8 447 63 189 11 7 43 1,460 24	20,345 9,237 8,683 1,340,690 14,225 468,691 17,573 12,395 9,833 128,118 51,732
New Brunswick: Isaio Verte Isaio Verte Isaio Verte Isaio Verte Isathuret Isathuret Isampbello Isampbello Isampbello Isampbello Isampbello Isampbello Isampbello Isampbello Isampbello Isampbello Isampbello Isampbello Isampbello Isampbello Isampbello Isampbello Isampbello Isampbello Isampbello Isampbello Isampbello Isampbello Isampbello Isampbello Isampbello Isampbello Isampbello Isampbello Isampbello Isampbello Isampbello Isampbello Isampbello Isampbello Isampbello Isampbello Isampbello Isampbello Isampbello Isampbello Isampbello Isampbello Isampbello Isampbello Isampbello Isampbello Isampbello Isampbello Isampbello Isampbello Isampbello Isampbello Isampbello Isampbello Isampbello Isampbello Isampbello Isampbello Isampbello Isampbello Isampbello Isampbello Isampbello Isampbello Isampbello Isampbello Isampbello Isampbello Isampbello Isampbello Isampbello Isampbello Isampbello Isampbello Isampbello Isampbello Isampbello Isampbello Isampbello Isampbello Isampbello Isampbello Isampbello Isampbello Isampbello Isampbello Isampbello Isampbello Isampbello Isampbello Isampbello Isampbello Isampbello Isampbello Isampbello Isampbello Isampbello Isampbello Isampbello Isampbello Isampbello Isampbello Isampbello Isampbello Isampbello Isampbello Isampbello Isampbello Isampbello Isampbello Isampbello Isampbello Isampbello Isampbello Isampbello Isampbello Isampbello Isampbello Isampbello Isampbello Isampbello Isampbello Isampbello Isampbello Isampbello Isampbello Isampbello Isampbello Isampbello Isampbello Isampbello Isampbello Isampbello Isampbello Isampbello Isampbello Isampbello Isampbello Isampbello Isampbello Isampbello Isampbello Isampbello Isampbello Isampbello Isampbello Isampbello Isampbello Isampbello Isampbello Isampbello Isampbello Isampbello Isampbello Isampbello Isampbello Isampbello Isampbello Isampbello Isampbello Isampbello Isampbello Isampbello Isampbello Isampbello Isampbello Isampbello Isampbello Isampbello Isampbello Isampbello Isampbello Isampbello Isampbello Isampbello Isampbello Isampbello Isampbello Isamp	2 -1 244 10 3 - - 126 187 792 27	1,094 	7 18 13 363 36 35 10 91 14 26 30 271 604	5,042 22,582 13,112 29,509 40,759 23,831 4,909 42,654 11,735 26,035 2,933 11,132 126,563 9,673	9 18 14 607 46 98 10 24 26 458 1,396	6,136 22,582 13,311 37,028 45,540 25,970 4,909 42,654 13,323 26,035 24,661 38,423 833,275 12,887	9 25 24 13 67 38 124 14 51 22 329 958 17	7,811 24,190 18,785 25,7 55,932 25,694 9,139 55,253 9,067 35,835 1,010 21,552 578,765 385	11	380 	9 25 24 57 38 18 124 51 162 451 1,210	7,811 24,190 18,782 637 55,932 25,693 55,253 5,253 25,023 35,835 602,171 12,548
Nova Scotia: Annapolis Royal Baddeck Bear River Bridgewater Caneo Gheverie Halifax Hantsport Liscombe Liverpool Louisburg Lunenburg Morth Sydney Parrsboro Port Greville Hawkesbury Pubnico Pugwash Shelburne Sydney Tusket Wedge Walton Weymouth Windsor Yarmouth	17 99 20 11 5 1,074 31 103 159 655 189 177 31 115 146 174 99 15	2,393 23,004 3,261 6,141 671 552 845,750 1,024 9,423 52 18,089 10,095 17,181 22,835 62,411 9,011 12,447 165,028 1,345 1,285 3,240 186,663	16 15 99	4,677 3,698 1,433 3,927 59,582 10,730 75,502 19,835 7,630 253,238 1,169 98,366 56,671 19,522 10,060 12,631 12,631 12,631 12,631 12,631 12,631 12,631 12,631 12,631 12,631 12,631 12,631 12,631 12,631 12,631 12,631 12,631 12,631 12,631 12,631 12,631 12,631 12,631 12,631 12,631 12,631 12,631 12,631 12,631 12,631 12,631 12,631 12,631 12,631 12,631 12,631 12,631 12,631 12,631 12,631 12,631 12,631 12,631 12,631 12,631 12,631 12,631 12,631 12,631 12,631 12,631 12,631 12,631 12,631 12,631 12,631 12,631 12,631 12,631 12,631 12,631 12,631 12,631 12,631 12,631 12,631 12,631 12,631 12,631 12,631 12,631 12,631 12,631 12,631 12,631 12,631 12,631 12,631 12,631 12,631 12,631 12,631 12,631 12,631 12,631 12,631 12,631 12,631 12,631 12,631 12,631 12,631 12,631 12,631 12,631 12,631 12,631 12,631 12,631 12,631 12,631 12,631 12,631 12,631 12,631 12,631 12,631 12,631 12,631 12,631 12,631 12,631 12,631 12,631 12,631 12,631 12,631 12,631 12,631 12,631 12,631 12,631 12,631 12,631 12,631 12,631 12,631 12,631 12,631 12,631 12,631 12,631 12,631 12,631 12,631 12,631 12,631 12,631 12,631 12,631 12,631 12,631 12,631 12,631 12,631 12,631 12,631 12,631 12,631 12,631 12,631 12,631 12,631 12,631 12,631 12,631 12,631 12,631 12,631 12,631 12,631 12,631 12,631 12,631 12,631 12,631 12,631 12,631 12,631 12,631 12,631 12,631 12,631 12,631 12,631 12,631 12,631 12,631 12,631 12,631 12,631 12,631 12,631 12,631 12,631 12,631 12,631 12,631 12,631 12,631 12,631 12,631 12,631 12,631 12,631 12,631 12,631 12,631 12,631 12,631 12,631 12,631 12,631 12,631 12,631 12,631 12,631 12,631 12,631 12,631 12,631 12,631 12,631 12,631 12,631 12,631 12,631 12,631 12,631 12,631 12,631 12,631 12,631 12,631 12,631 12,631 12,631 12,631 12,631 12,631 12,631 12,631 12,631 12,631 12,631 12,631 12,631 12,631 12,631 12,631 12,631 12,631 12,631 12,631 12,631 12,631 12,631 12,631 12,631 12,631 12,631 12,631 12,631 12,631 12,631 12,631 12,631 12,631 12,631 12,631 12,631 12,631 12,631 12,631 12,631 12,631 12,631 12,631 12,631 12,631 12,631 12,631 12,631 12,631 12,631 12,631 12,631 12,631	30 175 31 41 41 41 41 41 41 41 41 41 41 41 41 41	7,070 26,702 4,694 10,068 41,282 921,252 20,505 17,916 276,293 19,249 10,097 145,547 55,671 42,571 43,563 52,411 22,507 22,507 8,110 5,323 67,027 162,778	37 113 44 24 3 32 1,144 215 225 43 338 149 30 26 139 147 11 11 115 360 22 27 45	11,058	15 163 26 72 49 8 59 187 777 382 3 123 123 137	12,179 199 40,801 32,930 6,038 6,007 4,237 931 8,910 10,725 90,735 3,917 9,014 110,156 22,688	37 168 44 466 32 1,173 82 23 23 23 23 26 720 149 270 11 294 415 27 45 161 593	11,036 19,509 7,720 9,129 41,006 5,578 940,029 11,329 17,833 300,514 22,461 11,223 169,290 63,509 11,972 14,531 20,933 333,957 11,038 8,598 163,415
British Columbia: Chemainus Comox Ladysmith Nanaimo New Westminster Port Simpson Vancouver Victoria Prince Edward	18 50 34 66 511 810	2,692 39,251 59,877 5,719 468,481 669,675	40 81 198 40 57 20 268 349	20,167 69,340 126,837 30,346 5,189 6,660 147,324 402,227	\$ 20 719	22,859 69,540 166,088 96,228 10,908 6,660 615,805 1,071,912	18 67 228 149 27 571 533	27,994 63,233 161,830 100,511 6,414 528,015 899,844	35 6 5 7 5 5 5 5 5 5 5 5 5 5 5 5 5 5 5 5	3,388 569 8,233 3,006 4,894 10,197 107,754 602,101	53 73 239 173 110 29 783 1,158	31,352 63,622 170,053 103,517 10,308 10,192 633,769 1,001,445
Island: Charlottetown Yukon Territory:	78	51,035	0	547	79	51,582	92	76,950 6,302	2 12	5,158	91	76,109 11,463
Dawson Total of ALL!	30	13,939 5,746,236	2	1,003 2,897,620	32	14,942	12	6,302	ilar 🛶	1,401,011		=

## DOMINION OF CANADA.

No. 20.—NUMBER and TONNAGE of CANADIAN and UNITED STATES VESSELS trading on the RIVERS and LAKES between CANADA and the UNITED STATES (exclusive of FERRIAGE), which ENTERED and CLEARED at ports in the DOMINION of CANADA, during the Year ended 30th June 1904.

							Rivi	er and I	ARE T	RADE.						
				ENTE	RED.				CLEARED.							
NATION- ALITY.	ONT	ARIO.	QUI	BEC.	YUI A? BRII COLU	(D)	TOTAL FOR THE DOMINION,		ONTARIO.		QUEBEC.		YURON AND BRITISH COLUMBIA.		FOI	TAL THR INION,
	Vessels.	Tons.	Vessels.	Tony.	Vessels.	Tons.	Vessels.	Ton4,	Vessels.	Tons.	Vessels.	Tona.	Vessela,	Tons.	Vessels.	Tons.
Canadian: Sailing	1,151	308,652	401	01,427	1	(123	1,656	403,701	1,080	335,141	419	07,270	1	622	1,500	436,015
Steam	8,253	3.983,560	481	96,372	72	10,691	8,815	4,000,623	7,322	2,895,319	625	130,012	71	10,758	8,018	3,045,118
TOTAL	9,413	4,292,212	885	190,799	73	11,313	10,371	4,491,324	8,102	7,233,402	1,011	238,231	72	11,380	P,518	3,481,163
Volted States: Salling	1,732	520,400	1,710	108,443	7	2,180	3,449	721,038	1,753	400,028	2,078	224,157	10	3,563	3811	726,731
Steam	7,079	2,821,801	179	69,123	32	13,458	7,299	2,007,477	0,020	2.917,275	195	81,166	38	16,006	7,157	3,911,747
Total	8,811	3,315,300	1,689	267,568	39	15,647	10,739	3,628,516	8,070	3,410,301	2,373	305,023	46	10,374	10,028	3,771,198
TOTAL: Sailing	2,834	829,038	2,111	202,870	8	2,811	5,005	1,124,730	2,833	837,170	2,497	321,430	11	4,190	5,311	1,162,798
Steam	15,338	6,808,454	663	165,197	101	21,149	16,105	6,998,100	14,218	5,812,023	820	220,478	107	20,704	15,175	237,980.0
TOTAL	18,224	7,637,512	2,774	458,307	112	26,960	21,110	8,122,839	17/81	6,679,793	3,317	511,914	118	30,851	20,516	7,252,661

No. 21.—NUMBER and TONNAGE of SAILING and STEAM VESSELS BUILT in the VARIOUS PROVINCES in each of the Years ended 30th June 1903 and 1901.

	SAILING. STEAM.			EAM.	TOTAL.		Sailing.		Stean.		TOTAL.	
Province.	No.	Tons.	No.	Tons.	No.	Tons.	No.	Tons.	No.	Tons.	7,0°	Tons,
		Year	ended 3	0th June	1903.		_	Year	ended :	30th June	1901.	-
Ontario	15 128 17 22 6	3,853 915 12,616 460 1,045 408	45 16 11 6 21 2	9,180 794 698 178 629 180	48 31 139 23 46 2 6	13,033 1,709 13,214 638 1,674 180 408	18 73 7 4 -3	828 571 7,288 810 1,029 113	53 11 12 4 15 6 1	1,003	37 32 85 11 19 6 4	13,753 2,276 7,773 1,818 2,228 431 116

No. 22.—Number and Tonnage of Sailing and Steam Vessels on the Registers in the various Provinces on the 31st December of each of the Years 1902 and 1503.

			İ		On 31st De	cember 1902	•	On 31st Dreember 1903,					
Province.				Sr	EAM.	SAILING.	and Steam.	ST	EAM,	SAILING AND STEAM			
				No.	Gross Tonnage.	No.	Net Tonnage.	* No.	Gross Tonnage,	No.	Net Tonnage.		
Ontario Quebeo Nora Scotia New Brunswick Eritiah Columbia Manitoba Prince Edward Island Yakon District	*** *** *** *** *** ***	***		1,138 363 172 129 859 97 16	125,010 77,500 20,530 9,901 55,050 7,030 5,272 4,010	1,699 1,288 2,037 917 584 139 166 16	156,449 136,660 212,967 64,605 58,292 7,536 13,464 2 640	1,199 878 184 186 891 97 17	141,501 82,875 22,418 10,523 67,620 7,263 2,375 3,376	1,778 1,288 2,069 929 639 159 164	169,086 138,570 216,053 69,508 76,215 7,695 13,739 2,281		
TOTAL	•••	***	į	2,289	503,353	6,836	652,618	2,410	338,251	7,020	683,147		

21405-1

R 7

No. 23.—Total Value of the Imports and Exports of Merchandise and of Bullion and Specie (distinguishing Imports for Home Consumption and Exports of Domestic Produce) in each of the Years ended 30th June 1902, 1903, and 1904.

			(exc		orts Provincial Tr	EXPORTS (excluding Inter-Provincial Trade).					
YEARS	S ENDI	ED 30TH JUNE.	Merchandise.	Bullion and Specie.	Тотац.	Total Entered for Home Consumption.	Merchandise.	Bullion and Specie. (a)	TOTAL.	Total Exports of Produce of the Dominion.	
1902		$\dots \ {egin{array}{c} \operatorname{Dollars} \\ \mathfrak{L} \end{array}}$	205,958,753 42,335,966	6,311,405 1,297,344	212,270,158 43,633,310	202,791,595 41,684,939	209,971,793 43,160,868	1,668,493 342,968	211,640,286 43,503,836	196,019,763 40,292,951	
1903		$\dots \begin{cases} \text{Dollars} \\ \mathfrak{L} \end{cases}$	232,238,164 47,737,845	8,976,797 1,845,230	241,214,961 49,583.075	233,790,516 48,056,939	225,230,518 46,297,384	619,206 127,281	225,849,724 46,424,665	214,401,674 44,071,455	
1904		{Dollars	251,337,469 51,663,813	7,874,334 1,618,613	259,211,803 53,282,426	251,464,332 51,689,890	211,058,452 43,384 237	2,462,783 506,239	213,521,235 43,890,476	198.414,439 40.785.190	

Note.—Conversions in £ sterling have been made at the rate of 4s. 1½d. per dollar.

(a) Exclusive of "Gold-bearing Quartz, Dust, Nuggets, &c.," and of "Metallic Silver contained in ore, concentrates, &c." (included with Merchandise), to the value of \$18,817,787 (£3,868,101) and \$1,869,113 (£384,207) respectively in 1903-4.

No. 24.—Total Value of the Imports, Imports for Home Consumption, and Exports (including Bullion and Specie) into and from the various Provinces in each of the Years ended 30th June, 1902, 1903, and 1904.

	I	MPORTS (inc	luding Bullic Inter-Provi	on and Specie acial Trade).	, but exclud	ing	EXPORTS (including Bulli and Specie, but excluding Ir						
Provinces.	ŗ	Cotal Import	s.	Imports f	or Home Cor	sumption.	and Specie, but excluding Inter- Provincial Trade).						
	1902.	1903.	1901.	1902.	1903.	1904.	1902.	1903.	1904.				
		Years ended 30th June.											
Ontario	Dollars. 86,232,560 82,014,443 12,510,752 7,307,271 10,391,256 613,829 8,659,028 2,019,782 2,491,237	Dollars. 96,765,948 93,183,449 13,481,917 7,934,370 11,141,068 586,988 11,797,278 1,693,683 4,622,069	Dollurs. 108,172,594 95,046,849 13,167,649 8,956,531 12,079,088 660,331 14,231,560 1,995,243 4,891,763	Dollars, 85,235,418 73,634,001 12,480,164 7,245,827 10,275,548 648,714 8,703,488 2.068,175 2,500,260	Dollars. 95,856,182 86,785,864 13,525,276 7,944,219 10,830,889 592,529 11,802,173 1,818,526 4,631,667	Dollars. 106,923,369 88,973,252 13,268,854 5,814,511 11,816,527 664,827 14,235,078 1,560,270 4,900,449 7,195	Dollars. 48,597,480 91,057,201 14,978,222 17,657,751 18,385,335 801,013 4,896,149 14,983,487 1,183,618	Dollars. 51,312,217 105,841,034 17,016,554 18,796,463 15,604,896 822,593 2,068,074 10,811,211 3,576,682	Dollars. 41,941,605 102,S16,197 17,096,839 17,931,834 16,536,328 726,414 1,049,636 12,247,254 3,175,108				
$\begin{array}{c} \mathbf{TOTAL} & \left\{ \begin{matrix} \mathbf{Dollars} \\ \mathbf{\mathfrak{L}} \end{matrix} \right. \end{array}$	212,270,158 43,633,310	241,214,961 49,583,075	259,211,803 53,282,426	202,791,595 41,684,939	233,790,516 48,056,939	251;464,332 51,689,890	211,610,286 43,503,836	225,849,724 46,424,665	213,521,233 43,890,476				

Note.—Conversions into £ sterling have been made at the rate of 4s. 14d. per dollar.

No. 25.—Value of Merchandise Imported into, and Exported from, the Dominion of Canada through the United States from and to various Countries in each of the Years ended 30th June 1902, 1903, and 1904.

		MERCHANDISE H THE UNITED		VALUE OF MERCHANDISE EXPORTS THROUGH THE UNITED STATES.			
COUNTRIES WHENCE IMPORTED OR TO WHICH EXPORTED.	1902.	1902. 1903. 1904. 1902.					
			Years ende	d 30th June.			
United Kingdom British Possessions	Dollars. 12,634,004 781,018 3,195,537 2,722,844 2,989,318	Dollars. 12,796,772 1,287,126 4,141,974 2,705,440 3,912,068 24,843,380	Dollars. 12,685,878 3,684,933 2,883,885 2,544,973 3,362,710 25,162,379	Dollars. 42,576,582 2,284,203 920,395 589,098 1,822,572 48,192,850	Dollars. 41,174,715 3,443,050 977,595 721,562 3,192,104 49,509,026	Dollars, 29,274,16: 3,381,731 982,590 786,996 3,374,662	

No. 26.—Total Value of Imports, Imports for Home Consumption, and Exports (including Bullion and Specie) from and to each Country, distinguishing the Exports of Domestic and other Produce, during the Year ended 30th June 1904.

	<u>-</u>			Exports.	
Countries.	TOTAL	IMPORTS FOR HOME	Duaduas as	1 7	
COUNTRIES.	IMPORTS.	CONSUMPTION	Produce of the Dominion.	Produce of Other Countries.	Тотаь.
United Kingdom	Dollars. 61,960,909	Dollars. 61,777,574	Dollars. 110,120,892	Dollars. 7,470,484	Dollars. 317,591,376
British Possessions :			- 100		
Gibraltar	69,141	69,141	5,108 2,318,859	61,597	5,108 $2,380,456$
East Indies Hong Kong	3,309,576 124,821	3,164,717 125,290	18,768 25,452	60 13,907	18,828
Australia	102,169	99,759	2,585,805	36,951	39,359 $2,622,756$
New Zealand Fiji	19,254 138	19,442 175,849	587,451 68,503	5,376	592,827 68,503
Newfoundland (including Labrador) West Indies	1,076,757 4,815,828	1,076,667	2,762,348	136,403	2,898,751
British Honduras		4.196,800	2,152,129 5,951	27,645 30	2,179,774 5 981
Guiana Other British Possessions (a)	2,191,064 5,754	2,178,885 5,022	481,133 61,736	1,617 3,404	482,750 65,140
Total British Possessions	11,714,502	11,111,572	11,073,243	286,990	11,360,233
TOTAL BRITISH EMPIRE	73,675,411	72,889,146	121,194,135	7,757,474	128,951,609
Foreign Countries:					
Russia Sweden and Norway	262,560 193,769	263,714 192,472	255,927 426,543	11 102	255,938 426,645
Denmark	16,456	16,434	161,112	12	161,124
Danish West Indies	$\frac{552}{1,732}$	552 7,899	558 16,559	- 5	558 16,564
Germany German Possessions in Africa	8,028,544	8,175,601	1,358,910 300	460,313	1,819,223
Holland	975,442	916,071	841,368	193,959	300 1,035,327
Dutch East Indies	463,744	407,980	180 3,392		180 3,392
" Guiana Belgium	3,392,384	3,129,513	19,811		19,841
France	6,289,362	6,206,525	\$30,174 1,539,462	296,243 58,466	1,126,417 1,597,928
French Possessions in Africa St. Pierro	28,691 14,114	28,275 6,536	5,648 194,334	14,795	5,648 209,132
French West Indies			69,373		69,373
Madeira	106,376	100,713	109,340 27,333	_	109,340 27,333
Other Portuguese Possessions Spain	1,015 857,765	1,045 865,096	22,688 98,408	170	22,688 98,578
Spanish Possessions in Africa		<b>—</b>	60,105	139	60,244
Italy Switzerland	626,047 1,390,367	401,928 1,389,000	237,963 3,761	3,000 134	240,963 3,895
Austria-Hungary Greece	804,073 247,801	843,645 229,612	89 5,334	. 249 300	338
Roumania	1,957	1,957	21,475		5,634 21,475
Turkey Egypt	322,994 26,531	199,120 22,858	5,600 5,064	=	5,600 5,064
Arabia Persia	16,639 3,398	15,474 3,398	3,649	-	
China	556,306	618,745	226,167	700	3,649 226,867
Corea Japan	1,998,801	1,947,231	1,037 341,803	313	1,037 342,116
Philippine Islands	15,051 2,273	13,721 2,273	33,996 15,087	-	33,996
United States	156,997,180	150,826,515	66,856,885	6,316,664	15,241 73,173,549
Cuba	367,808 297,037	351,186 257,275	\$19,482 424,948	2,500	\$21,982 424,948
Hayti and San Domingo	655	655	67,442		67,442
Central American States	85,078 71,210	\$2,835 71,210	124,058 38,141	350 40	124,408 38,181
South America : Republic of Colombia	52	52	31,623	_	31,628
Venezuela	24,319	24,319	34,045	-	34,045
Chili	279,394 87,617	187,985 87,617	30,311 250,774	- s	30,311 250,782
Brazil Uruguay	179,264	179,261	393,811 81.491	=	393,811 81,491
Argentine Republic Other parts of South America	498,915 3,086	498,885	1,119,288 5,425	29 663	1,119,317 6,088
TOTAL FOREIGN COUNTRIES	185,586,392	178,575,186	77,220,304	7,349,322	84;569,626
TOTAL Dollars	259,211,803	251,464,332	158,414,439	15,106,796	213,521,235
101Ab {£	53,282,426	51,689,890	40,785,190	3,105,286	43,890,476

Note.—Conversions into £ sterling have been made at the rate of 4s,  $1\frac{1}{3}d$ , per dollar.

(a) Further details cannot be given.

No. 27.—Total Value of Merchandise (including Bullion and Specie) Imported for Home Consumption from the United Kingdom, British Possessions, and Foreign Countries in each of the Years ended 30th June 1902, 1903, and 1904, with Amount of Duties Collected, distinguishing the value of Dutiable Goods entered, and the Amount of Duties collected, under the General, Preferential, and Surtax Tariffs.

Total { Dollars   Dollars   Dollars   Dollars   Dollars   Dollars   Dollars   Dollars   Dollars   Dollars   Dollars   Dollars   Dollars   Dollars   Dollars   Dollars   Dollars   Dollars   Dollars   Dollars   Dollars   Dollars   Dollars   Dollars   Dollars   Dollars   Dollars   Dollars   Dollars   Dollars   Dollars   Dollars   Dollars   Dollars   Dollars   Dollars   Dollars   Dollars   Dollars   Dollars   Dollars   Dollars   Dollars   Dollars   Dollars   Dollars   Dollars   Dollars   Dollars   Dollars   Dollars   Dollars   Dollars   Dollars   Dollars   Dollars   Dollars   Dollars   Dollars   Dollars   Dollars   Dollars   Dollars   Dollars   Dollars   Dollars   Dollars   Dollars   Dollars   Dollars   Dollars   Dollars   Dollars   Dollars   Dollars   Dollars   Dollars   Dollars   Dollars   Dollars   Dollars   Dollars   Dollars   Dollars   Dollars   Dollars   Dollars   Dollars   Dollars   Dollars   Dollars   Dollars   Dollars   Dollars   Dollars   Dollars   Dollars   Dollars   Dollars   Dollars   Dollars   Dollars   Dollars   Dollars   Dollars   Dollars   Dollars   Dollars   Dollars   Dollars   Dollars   Dollars   Dollars   Dollars   Dollars   Dollars   Dollars   Dollars   Dollars   Dollars   Dollars   Dollars   Dollars   Dollars   Dollars   Dollars   Dollars   Dollars   Dollars   Dollars   Dollars   Dollars   Dollars   Dollars   Dollars   Dollars   Dollars   Dollars   Dollars   Dollars   Dollars   Dollars   Dollars   Dollars   Dollars   Dollars   Dollars   Dollars   Dollars   Dollars   Dollars   Dollars   Dollars   Dollars   Dollars   Dollars   Dollars   Dollars   Dollars   Dollars   Dollars   Dollars   Dollars   Dollars   Dollars   Dollars   Dollars   Dollars   Dollars   Dollars   Dollars   Dollars   Dollars   Dollars   Dollars   Dollars   Dollars   Dollars   Dollars   Dollars   Dollars   Dollars   Dollars   Dollars   Dollars   Dollars   Dollars   Dollars   Dollars   Dollars   Dollars   Dollars   Dollars   Dollars   Dollars   Dollars   Dollars   Dollars   Dollars   Dollars   Dollars   Dollars   Dollars   Doll			IMPORTS FO	OR HOME C	NOITHMURKO	•	AMOUNT	OF CUSTOMS	DUTIES O	OLLECTED
Control   Control   Control   Control   Control   Control   Control   Control   Control   Control   Control   Control   Control   Control   Control   Control   Control   Control   Control   Control   Control   Control   Control   Control   Control   Control   Control   Control   Control   Control   Control   Control   Control   Control   Control   Control   Control   Control   Control   Control   Control   Control   Control   Control   Control   Control   Control   Control   Control   Control   Control   Control   Control   Control   Control   Control   Control   Control   Control   Control   Control   Control   Control   Control   Control   Control   Control   Control   Control   Control   Control   Control   Control   Control   Control   Control   Control   Control   Control   Control   Control   Control   Control   Control   Control   Control   Control   Control   Control   Control   Control   Control   Control   Control   Control   Control   Control   Control   Control   Control   Control   Control   Control   Control   Control   Control   Control   Control   Control   Control   Control   Control   Control   Control   Control   Control   Control   Control   Control   Control   Control   Control   Control   Control   Control   Control   Control   Control   Control   Control   Control   Control   Control   Control   Control   Control   Control   Control   Control   Control   Control   Control   Control   Control   Control   Control   Control   Control   Control   Control   Control   Control   Control   Control   Control   Control   Control   Control   Control   Control   Control   Control   Control   Control   Control   Control   Control   Control   Control   Control   Control   Control   Control   Control   Control   Control   Control   Control   Control   Control   Control   Control   Control   Control   Control   Control   Control   Control   Control   Control   Control   Control   Control   Control   Control   Control   Control   Control   Control   Control   Control   Control   Control   Control   Cont	Countries.	DUTIAB		IPORTED	Enga					
Dollars		General Tariff.	Preferential	Surtax Tariff. (b)	Goods.	TOTAL.		Preferential	Surtax Tariff. (b)	TOTAL
United Kingdom 6,332,175 28,730,389   1,905,500   Nil.   14,143,498 49,206,662 3,029,093 5,395,600   5,295,600   S1,21,80   S1,553,935   Nil.   14,143,498 49,206,662 3,029,093 5,395,600   S1,21,80   S1,553,935   Nil.   148,903,474 23,412,064			YEAR ENDED 30TH JUNE 1902.							
Delia		Dollars.	Dollars.	Dollars.	Dollars.	Dollars.	Dollars.	Dollars.	Dollars.	Dollars,
St.   St.   St.   St.   St.   St.   St.   St.   St.   St.   St.   St.   St.   St.   St.   St.   St.   St.   St.   St.   St.   St.   St.   St.   St.   St.   St.   St.   St.   St.   St.   St.   St.   St.   St.   St.   St.   St.   St.   St.   St.   St.   St.   St.   St.   St.   St.   St.   St.   St.   St.   St.   St.   St.   St.   St.   St.   St.   St.   St.   St.   St.   St.   St.   St.   St.   St.   St.   St.   St.   St.   St.   St.   St.   St.   St.   St.   St.   St.   St.   St.   St.   St.   St.   St.   St.   St.   St.   St.   St.   St.   St.   St.   St.   St.   St.   St.   St.   St.   St.   St.   St.   St.   St.   St.   St.   St.   St.   St.   St.   St.   St.   St.   St.   St.   St.   St.   St.   St.   St.   St.   St.   St.   St.   St.   St.   St.   St.   St.   St.   St.   St.   St.   St.   St.   St.   St.   St.   St.   St.   St.   St.   St.   St.   St.   St.   St.   St.   St.   St.   St.   St.   St.   St.   St.   St.   St.   St.   St.   St.   St.   St.   St.   St.   St.   St.   St.   St.   St.   St.   St.   St.   St.   St.   St.   St.   St.   St.   St.   St.   St.   St.   St.   St.   St.   St.   St.   St.   St.   St.   St.   St.   St.   St.   St.   St.   St.   St.   St.   St.   St.   St.   St.   St.   St.   St.   St.   St.   St.   St.   St.   St.   St.   St.   St.   St.   St.   St.   St.   St.   St.   St.   St.   St.   St.   St.   St.   St.   St.   St.   St.   St.   St.   St.   St.   St.   St.   St.   St.   St.   St.   St.   St.   St.   St.   St.   St.   St.   St.   St.   St.   St.   St.   St.   St.   St.   St.   St.   St.   St.   St.   St.   St.   St.   St.   St.   St.   St.   St.   St.   St.   St.   St.   St.   St.   St.   St.   St.   St.   St.   St.   St.   St.   St.   St.   St.   St.   St.   St.   St.   St.   St.   St.   St.   St.   St.   St.   St.   St.   St.   St.   St.   St.   St.   St.   St.   St.   St.   St.   St.   St.   St.   St.   St.   St.   St.   St.   St.   St.   St.   St.   St.   St.   St.   St.   St.   St.   St.   St.   St.   St.   St.   St.   St.   St.   St.   St.   St.   St.   St.   St.	United Kingdom	6,332,175	28,730,389	) (	14,143,498	49,206,062	3,029,093	5,895,600	l) i	8,424,693
Poreign Countries	British Possessions	135,499	1,505,500		2,641,060	4,682,059	182,430	333,351		515,781
Total { Dollars   S8,021,607   30,635,889   -   S4,134,099   202,791,595   26,696,301   5,729,231   -   32,425,53   1,177,675   -   6,685,24   18,093,330   6,297,377   -   17,294,232   41,684,939   5,487,573   1,177,675   -   6,685,24   17,294,232   41,684,939   5,487,573   1,177,675   -   6,685,24   17,294,232   14,684,939   5,487,573   1,177,675   -   6,685,24   17,046,411   35,163,754   18,163,754   18,163,754   18,163,754   18,163,754   18,163,754   18,163,754   18,163,754   18,163,754   18,163,754   18,163,754   18,163,754   18,163,754   18,163,754   18,163,754   18,163,754   18,163,754   18,163,754   18,163,754   18,163,754   18,163,754   18,163,754   18,163,754   18,163,754   18,163,754   18,163,754   18,163,754   18,163,754   18,163,754   18,163,754   18,163,754   18,163,754   18,163,754   18,163,754   18,163,754   18,163,754   18,163,754   18,163,754   18,163,754   18,163,754   18,163,754   18,163,754   18,163,754   18,163,754   18,163,754   18,163,754   18,163,754   18,163,754   18,163,754   18,163,754   18,163,754   18,163,754   18,163,754   18,163,754   18,163,754   18,163,754   18,163,754   18,163,754   18,163,754   18,163,754   18,163,754   18,163,754   18,163,754   18,163,754   18,163,754   18,163,754   18,163,754   18,163,754   18,163,754   18,163,754   18,163,754   18,163,754   18,163,754   18,163,754   18,163,754   18,163,754   18,163,754   18,163,754   18,163,754   18,163,754   18,163,754   18,163,754   18,163,754   18,163,754   18,163,754   18,163,754   18,163,754   18,163,754   18,163,754   18,163,754   18,163,754   18,163,754   18,163,754   18,163,754   18,163,754   18,163,754   18,163,754   18,163,754   18,163,754   18,163,754   18,163,754   18,163,754   18,163,754   18,163,754   18,163,754   18,163,754   18,163,754   18,163,754   18,163,754   18,163,754   18,163,754   18,163,754   18,163,754   18,163,754   18,163,754   18,163,754   18,163,754   18,163,754   18,163,754   18,163,754   18,163,754   18,163,754   18,163,754   18,163,754   18,163,754   18,163,754   18,163,754   18,163,754	Foreign Countries	81,553,933	_	) XII. j	67,349,541	148,903,474	23,412,064	-		23,412,064
TOTAL { E   18,003,330   6.297,377     17,204,232   41,684,939   5,487,673   1,177,675     6,685,94      Year ended 30th June 1903.	Additional Duties, &c	_	-	J (	_	_	72,714	280	<b>]</b> [	72,994
Total	Dollars	88,021,607	30,635,889	_	84,134,099	202,791,595	26,696,301	5,729,231	_	32,425,532
Dollars	£ j tator	18,093,330	6.297,377	_	17,294,232	41,684,939	5,487,573	1,177,675	_	6,665,248
United Kingdom 7,046,411 35,163,754 321,328 2,450,751 321,328 2,450,751 321,328 2,450,751 321,328 2,450,751 321,328 2,450,751 321,328 32,450,751 321,328 32,450,751 321,328 32,450,751 321,328 32,450,751 321,328 32,450,751 321,328 32,450,751 321,328 32,450,751 321,328 32,450,751 321,328 32,450,751 321,328 32,450,751 321,328 32,450,751 321,328 32,450,751 321,328 32,450,751 321,328 32,450,751 321,328 32,450,751 321,328 32,450,751 321,328 32,450,751 321,328 32,450,751 321,328 32,450,751 321,328 32,450,751 321,328 32,450,751 321,328 32,450,751 321,328 32,450,751 321,451,328 32,450,751 321,451,328 32,450,751 321,451,328 32,450,751 321,451,328 32,450,751 321,451,328 32,450,751 321,451,451,451,451,451,451,451,451,451,45			YEAR ENDED 30TH JUNE 1903.							
Total { Dollars   99,181,560   37,614,505   - 96,994,451   233,790,516   30,040,662   7,069,693   - 37,116,333   20,387,321   7,731,870   - 19,937,748   48,056,939   6,175,025   1,453,215   - 7,628,240   1,453,215   - 7,628,240   1,453,215   - 7,628,240   1,453,215   - 7,628,240   1,453,215   - 7,628,240   1,453,215   - 7,628,240   1,453,215   - 7,628,240   1,453,215   - 7,628,240   1,453,215   - 7,628,240   1,453,215   - 7,628,240   1,453,215   - 7,628,240   1,453,215   - 7,628,240   1,453,215   - 7,628,240   1,453,215   - 7,628,240   1,453,215   - 7,628,240   1,453,215   - 7,628,240   1,453,215   - 7,628,240   1,453,215   - 7,628,240   1,453,215   - 7,628,240   1,453,215   - 7,628,240   1,453,215   - 7,628,240   1,453,215   - 7,628,240   1,453,215   - 7,628,240   1,453,215   - 7,628,240   1,453,215   - 7,628,240   1,453,215   - 7,628,240   1,453,215   - 7,628,240   1,453,215   - 7,628,240   1,453,215   - 7,628,240   1,453,215   - 7,628,240   1,453,215   - 7,628,240   1,453,215   - 7,628,240   1,453,215   - 7,628,240   1,453,215   - 7,628,240   1,453,215   - 7,628,240   1,453,215   - 7,628,240   1,453,215   - 7,628,240   1,453,215   - 7,628,240   1,453,215   - 7,628,240   1,453,241   1,454,677   1,454,733   1,434,677   1,434,677   1,434,677   1,434,677   1,434,677   1,434,677   1,434,677   1,434,677   1,434,677   1,434,677   1,434,677   1,434,677   1,434,677   1,434,677   1,434,677   1,434,677   1,434,677   1,434,677   1,434,677   1,434,677   1,434,677   1,434,677   1,434,677   1,434,677   1,434,677   1,434,677   1,434,677   1,434,677   1,434,677   1,434,677   1,434,677   1,434,677   1,434,677   1,434,677   1,434,677   1,434,677   1,434,677   1,434,677   1,434,677   1,434,677   1,434,677   1,434,677   1,434,677   1,434,677   1,434,677   1,434,677   1,434,677   1,434,677   1,434,677   1,434,677   1,434,677   1,434,677   1,434,677   1,434,677   1,434,677   1,434,677   1,434,677   1,434,677   1,434,677   1,434,677   1,434,677   1,434,677   1,434,677   1,434,677   1,434,677   1,434,677   1,434,677   1,434,677		Dollars.	Dollars.	Dollars.	Dollars.	Dollars.	Dollars.	Dollars.	Dollars.	Dollars.
Total { Dollars   99,181,560   37,614,505   - 96,994,451   233,790,516   30,040,662   7,069,693   - 37,116,333   20,387,321   7,731,870   - 19,937,748   48,056,939   6,175,025   1,453,215   - 7,628,240   1,453,215   - 7,628,240   1,453,215   - 7,628,240   1,453,215   - 7,628,240   1,453,215   - 7,628,240   1,453,215   - 7,628,240   1,453,215   - 7,628,240   1,453,215   - 7,628,240   1,453,215   - 7,628,240   1,453,215   - 7,628,240   1,453,215   - 7,628,240   1,453,215   - 7,628,240   1,453,215   - 7,628,240   1,453,215   - 7,628,240   1,453,215   - 7,628,240   1,453,215   - 7,628,240   1,453,215   - 7,628,240   1,453,215   - 7,628,240   1,453,215   - 7,628,240   1,453,215   - 7,628,240   1,453,215   - 7,628,240   1,453,215   - 7,628,240   1,453,215   - 7,628,240   1,453,215   - 7,628,240   1,453,215   - 7,628,240   1,453,215   - 7,628,240   1,453,215   - 7,628,240   1,453,215   - 7,628,240   1,453,215   - 7,628,240   1,453,215   - 7,628,240   1,453,215   - 7,628,240   1,453,215   - 7,628,240   1,453,215   - 7,628,240   1,453,215   - 7,628,240   1,453,215   - 7,628,240   1,453,215   - 7,628,240   1,453,215   - 7,628,240   1,453,215   - 7,628,240   1,453,215   - 7,628,240   1,453,241   1,454,677   1,454,733   1,434,677   1,434,677   1,434,677   1,434,677   1,434,677   1,434,677   1,434,677   1,434,677   1,434,677   1,434,677   1,434,677   1,434,677   1,434,677   1,434,677   1,434,677   1,434,677   1,434,677   1,434,677   1,434,677   1,434,677   1,434,677   1,434,677   1,434,677   1,434,677   1,434,677   1,434,677   1,434,677   1,434,677   1,434,677   1,434,677   1,434,677   1,434,677   1,434,677   1,434,677   1,434,677   1,434,677   1,434,677   1,434,677   1,434,677   1,434,677   1,434,677   1,434,677   1,434,677   1,434,677   1,434,677   1,434,677   1,434,677   1,434,677   1,434,677   1,434,677   1,434,677   1,434,677   1,434,677   1,434,677   1,434,677   1,434,677   1,434,677   1,434,677   1,434,677   1,434,677   1,434,677   1,434,677   1,434,677   1,434,677   1,434,677   1,434,677   1,434,677   1,434,677	United Kingdom	7,046,411	35,163,754	) <b>j</b> [	16,686,736	58,896,901	3,334,381	6,507,246	) ¥ (	9,841,627
Total { Dollars   99,181,560   37,614,505   - 96,994,451   233,790,516   30,040,662   7,069,693   - 37,116,333   20,387,321   7,731,870   - 19,937,748   48,056,939   6,175,025   1,453,215   - 7,628,240   1,453,215   - 7,628,240   1,453,215   - 7,628,240   1,453,215   - 7,628,240   1,453,215   - 7,628,240   1,453,215   - 7,628,240   1,453,215   - 7,628,240   1,453,215   - 7,628,240   1,453,215   - 7,628,240   1,453,215   - 7,628,240   1,453,215   - 7,628,240   1,453,215   - 7,628,240   1,453,215   - 7,628,240   1,453,215   - 7,628,240   1,453,215   - 7,628,240   1,453,215   - 7,628,240   1,453,215   - 7,628,240   1,453,215   - 7,628,240   1,453,215   - 7,628,240   1,453,215   - 7,628,240   1,453,215   - 7,628,240   1,453,215   - 7,628,240   1,453,215   - 7,628,240   1,453,215   - 7,628,240   1,453,215   - 7,628,240   1,453,215   - 7,628,240   1,453,215   - 7,628,240   1,453,215   - 7,628,240   1,453,215   - 7,628,240   1,453,215   - 7,628,240   1,453,215   - 7,628,240   1,453,215   - 7,628,240   1,453,215   - 7,628,240   1,453,215   - 7,628,240   1,453,215   - 7,628,240   1,453,215   - 7,628,240   1,453,215   - 7,628,240   1,453,215   - 7,628,240   1,453,215   - 7,628,240   1,453,241   1,454,677   1,454,733   1,434,677   1,434,677   1,434,677   1,434,677   1,434,677   1,434,677   1,434,677   1,434,677   1,434,677   1,434,677   1,434,677   1,434,677   1,434,677   1,434,677   1,434,677   1,434,677   1,434,677   1,434,677   1,434,677   1,434,677   1,434,677   1,434,677   1,434,677   1,434,677   1,434,677   1,434,677   1,434,677   1,434,677   1,434,677   1,434,677   1,434,677   1,434,677   1,434,677   1,434,677   1,434,677   1,434,677   1,434,677   1,434,677   1,434,677   1,434,677   1,434,677   1,434,677   1,434,677   1,434,677   1,434,677   1,434,677   1,434,677   1,434,677   1,434,677   1,434,677   1,434,677   1,434,677   1,434,677   1,434,677   1,434,677   1,434,677   1,434,677   1,434,677   1,434,677   1,434,677   1,434,677   1,434,677   1,434,677   1,434,677   1,434,677   1,434,677   1,434,677   1,434,677	British Possessions	321,328	2,450,751	l um eral ff."	3,341,291	6,113,370	298,971	562,419	l uz ff.".	\$61,390
Total { Dollars   99,181,560   37,614,505   - 96,994,451   233,790,516   30,040,662   7,069,693   - 37,116,333   20,387,321   7,731,870   - 19,937,748   48,056,939   6,175,025   1,453,215   - 7,628,240   1,453,215   - 7,628,240   1,453,215   - 7,628,240   1,453,215   - 7,628,240   1,453,215   - 7,628,240   1,453,215   - 7,628,240   1,453,215   - 7,628,240   1,453,215   - 7,628,240   1,453,215   - 7,628,240   1,453,215   - 7,628,240   1,453,215   - 7,628,240   1,453,215   - 7,628,240   1,453,215   - 7,628,240   1,453,215   - 7,628,240   1,453,215   - 7,628,240   1,453,215   - 7,628,240   1,453,215   - 7,628,240   1,453,215   - 7,628,240   1,453,215   - 7,628,240   1,453,215   - 7,628,240   1,453,215   - 7,628,240   1,453,215   - 7,628,240   1,453,215   - 7,628,240   1,453,215   - 7,628,240   1,453,215   - 7,628,240   1,453,215   - 7,628,240   1,453,215   - 7,628,240   1,453,215   - 7,628,240   1,453,215   - 7,628,240   1,453,215   - 7,628,240   1,453,215   - 7,628,240   1,453,215   - 7,628,240   1,453,215   - 7,628,240   1,453,215   - 7,628,240   1,453,215   - 7,628,240   1,453,215   - 7,628,240   1,453,215   - 7,628,240   1,453,215   - 7,628,240   1,453,215   - 7,628,240   1,453,241   1,454,677   1,454,733   1,434,677   1,434,677   1,434,677   1,434,677   1,434,677   1,434,677   1,434,677   1,434,677   1,434,677   1,434,677   1,434,677   1,434,677   1,434,677   1,434,677   1,434,677   1,434,677   1,434,677   1,434,677   1,434,677   1,434,677   1,434,677   1,434,677   1,434,677   1,434,677   1,434,677   1,434,677   1,434,677   1,434,677   1,434,677   1,434,677   1,434,677   1,434,677   1,434,677   1,434,677   1,434,677   1,434,677   1,434,677   1,434,677   1,434,677   1,434,677   1,434,677   1,434,677   1,434,677   1,434,677   1,434,677   1,434,677   1,434,677   1,434,677   1,434,677   1,434,677   1,434,677   1,434,677   1,434,677   1,434,677   1,434,677   1,434,677   1,434,677   1,434,677   1,434,677   1,434,677   1,434,677   1,434,677   1,434,677   1,434,677   1,434,677   1,434,677   1,434,677   1,434,677	Foreign Countries	91,813,821	-	Tari	76,966,424	168,780,245	26,319,564	-	Tari	26,319,56
TOTAL    E	Additional Duties, &c		-		_	_	87,746	28		87,774
YEAR ENDED 30TH JUNE 1904.  YEAR ENDED 30TH JUNE 1904.  Dollars. Dollars. Dollars. Dollars. Dollars. Dollars. Dollars. Dollars. Dollars. Dollars. Dollars. Dollars. Dollars. Dollars. Dollars. Dollars. Dollars. Dollars. Dollars. Dollars. Dollars. Dollars. Dollars. Dollars. Dollars. Dollars. Dollars. Dollars. Dollars. Dollars. Dollars. Dollars. Dollars. Dollars. Dollars. Dollars. Dollars. Dollars. Dollars. Dollars. Dollars. Dollars. Dollars. Dollars. Dollars. Dollars. Dollars. Dollars. Dollars. Dollars. Dollars. Dollars. Dollars. Dollars. Dollars. Dollars. Dollars. Dollars. Dollars. Dollars. Dollars. Dollars. Dollars. Dollars. Dollars. Dollars. Dollars. Dollars. Dollars. Dollars. Dollars. Dollars. Dollars. Dollars. Dollars. Dollars. Dollars. Dollars. Dollars. Dollars. Dollars. Dollars. Dollars. Dollars. Dollars. Dollars. Dollars. Dollars. Dollars. Dollars. Dollars. Dollars. Dollars. Dollars. Dollars. Dollars. Dollars. Dollars. Dollars. Dollars. Dollars. Dollars. Dollars. Dollars. Dollars. Dollars. Dollars. Dollars. Dollars. Dollars. Dollars. Dollars. Dollars. Dollars. Dollars. Dollars. Dollars. Dollars. Dollars. Dollars. Dollars. Dollars. Dollars. Dollars. Dollars. Dollars. Dollars. Dollars. Dollars. Dollars. Dollars. Dollars. Dollars. Dollars. Dollars. Dollars. Dollars. Dollars. Dollars. Dollars. Dollars. Dollars. Dollars. Dollars. Dollars. Dollars. Dollars. Dollars. Dollars. Dollars. Dollars. Dollars. Dollars. Dollars. Dollars. Dollars. Dollars. Dollars. Dollars. Dollars. Dollars. Dollars. Dollars. Dollars. Dollars. Dollars. Dollars. Dollars. Dollars. Dollars. Dollars. Dollars. Dollars. Dollars. Dollars. Dollars. Dollars. Dollars. Dollars. Dollars. Dollars. Dollars. Dollars. Dollars. Dollars. Dollars. Dollars. Dollars. Dollars. Dollars. Dollars. Dollars. Dollars. Dollars. Dollars. Dollars. Dollars. Dollars. Dollars. Dollars. Dollars. Dollars. Dollars. Dollars. Dollars. Dollars. Dollars. Dollars. Dollars. Dollars. Dollars. Dollars. Dollars. Dollars. Dollars. Dollars. Dollars. Dollars. Dollars. Dollars. Dollars. D	Dollars	99,181,560	37,614,505	_	96,994,451	233,790,516	30,040,662	7,069,693	-	37,110,333
Dollars   Dollars   Dollars   Dollars   Dollars   Dollars   Dollars   Dollars   Dollars   Dollars   Dollars   Dollars   Dollars   Dollars   Dollars   Dollars   Dollars   Dollars   Dollars   Dollars   Dollars   Dollars   Dollars   Dollars   Dollars   Dollars   Dollars   Dollars   Dollars   Dollars   Dollars   Dollars   Dollars   Dollars   Dollars   Dollars   Dollars   Dollars   Dollars   Dollars   Dollars   Dollars   Dollars   Dollars   Dollars   Dollars   Dollars   Dollars   Dollars   Dollars   Dollars   Dollars   Dollars   Dollars   Dollars   Dollars   Dollars   Dollars   Dollars   Dollars   Dollars   Dollars   Dollars   Dollars   Dollars   Dollars   Dollars   Dollars   Dollars   Dollars   Dollars   Dollars   Dollars   Dollars   Dollars   Dollars   Dollars   Dollars   Dollars   Dollars   Dollars   Dollars   Dollars   Dollars   Dollars   Dollars   Dollars   Dollars   Dollars   Dollars   Dollars   Dollars   Dollars   Dollars   Dollars   Dollars   Dollars   Dollars   Dollars   Dollars   Dollars   Dollars   Dollars   Dollars   Dollars   Dollars   Dollars   Dollars   Dollars   Dollars   Dollars   Dollars   Dollars   Dollars   Dollars   Dollars   Dollars   Dollars   Dollars   Dollars   Dollars   Dollars   Dollars   Dollars   Dollars   Dollars   Dollars   Dollars   Dollars   Dollars   Dollars   Dollars   Dollars   Dollars   Dollars   Dollars   Dollars   Dollars   Dollars   Dollars   Dollars   Dollars   Dollars   Dollars   Dollars   Dollars   Dollars   Dollars   Dollars   Dollars   Dollars   Dollars   Dollars   Dollars   Dollars   Dollars   Dollars   Dollars   Dollars   Dollars   Dollars   Dollars   Dollars   Dollars   Dollars   Dollars   Dollars   Dollars   Dollars   Dollars   Dollars   Dollars   Dollars   Dollars   Dollars   Dollars   Dollars   Dollars   Dollars   Dollars   Dollars   Dollars   Dollars   Dollars   Dollars   Dollars   Dollars   Dollars   Dollars   Dollars   Dollars   Dollars   Dollars   Dollars   Dollars   Dollars   Dollars   Dollars   Dollars   Dollars   Dollars   Dollars   Dollars   Dollars   Doll	a) da ¹⁰¹	20,387,321	7,731,870	_	19,937,748	48,056,939	6,175,025	1,453,215	_	7,628,240
United Kingdom 5,781,301 38,475,505 683,023 16,837,745 61,777,574 3,094,911 7,454,733 288,373 10,838,017  British Posessions 382,242 6,289,748 2,736 4,436,846 11,111,572 336,377 1,434,677 406 1,771,60  Foreign Countries 93,004,170 — 4,290,851 81,280,165 178,575,186 26,622,931 — 1,607,749 28,230,659  Additional Duties, Se — — 114,192 — 114,192 — 114,192  TOTAL \{ Dollars 99,167,713 44,765,253 4,976,610 102,554,756 251,464,332 30,168,411 8,889,410 1,896,528 40,954,349 1.896,528 40,954,349 1.896,528 40,954,349 1.896,528 40,954,349 1.896,528 40,954,349 1.896,528 40,954,349 1.896,528 40,954,349 1.896,528 40,954,349 1.896,528 40,954,349 1.896,528 40,954,349 1.896,528 40,954,349 1.896,528 40,954,349 1.896,528 40,954,349 1.896,528 40,954,349 1.896,528 40,954,349 1.896,528 40,954,349 1.896,528 40,954,349 1.896,528 40,954,349 1.896,528 40,954,349 1.896,528 40,954,349 1.896,528 40,954,349 1.896,528 40,954,349 1.896,528 40,954,349 1.896,528 40,954,349 1.896,528 40,954,349 1.896,528 40,954,349 1.896,528 40,954,349 1.896,528 40,954,349 1.896,528 40,954,349 1.896,528 40,954,349 1.896,528 40,954,349 1.896,528 40,954,349 1.896,528 40,954,349 1.896,528 40,954,349 1.896,528 40,954,349 1.896,528 40,954,349 1.896,528 40,954,349 1.896,528 40,954,349 1.896,528 40,954,349 1.896,528 40,954,349 1.896,528 40,954,349 1.896,528 40,954,349 1.896,528 40,954,349 1.896,528 40,954,349 1.896,528 40,954,349 1.896,528 40,954,349 1.896,528 40,954,349 1.896,528 40,954,349 1.896,528 40,954,349 1.896,528 40,954,349 1.896,528 40,954,349 1.896,528 40,954,349 1.896,528 40,954,349 1.896,528 40,954,349 1.896,528 40,954,349 1.896,528 40,954,349 1.896,528 40,954,349 1.896,528 40,954,349 1.896,528 40,954,349 1.896,528 40,954,349 1.896,528 40,954,349 1.896,528 40,954,349 1.896,528 40,954,349 1.896,528 40,954,349 1.896,528 40,954,349 1.896,528 40,954,349 1.896,528 40,954,349 1.896,528 40,954,349 1.896,528 40,954,349 1.896,528 40,954,349 1.896,528 40,954,349 1.896,528 40,954,349 1.896,528 40,956,528 40,956,528 40,956,528 40,956,528 40,	•				YEAR EN	рер Зоти Ј	UNE 1904.			
British Possessions 382,242 6,289,748 2,736 4,436,846 11,111,572 336,377 1,434,677 406 1,771,69  Poreign Countries 93,004,170 — 4,290,851 81,280,165 178,575,186 26,622,931 — 1,607,749 28,230,69  Additional Duties, \$\( \sqrt{c} \) — - 114,192 — 114,192  Dollars 99,167,713 44,765,253 4,976,610 102,554,756 251,464,332 30,168,411 8,889,410 1,896,528 40,954,349		Dollars.	Dollars.	Dollars,	Dollars.	Dollars.	Dollars.	Dollars.	Dollars.	Dollars.
Foreign Countries 93,001,170 — 4,290,851 \$1,280,165 178,575,186 26,622,931 — 1,607,749 28,230,650 114,192 — 114,192 — 114,192 — 114,192 — 114,192 — 114,192 — 114,192 — 114,192 — 114,199 — 114,199 — 114,199 — 114,199 — 114,199 — 114,199 — 114,199 — 114,199 — 114,199 — 114,199 — 114,199 — 114,199 — 114,199 — 114,199 — 114,199 — 114,199 — 114,199 — 114,199 — 114,199 — 114,199 — 114,199 — 114,199 — 114,199 — 114,199 — 114,199 — 114,199 — 114,199 — 114,199 — 114,199 — 114,199 — 114,199 — 114,199 — 114,199 — 114,199 — 114,199 — 114,199 — 114,199 — 114,199 — 114,199 — 114,199 — 114,199 — 114,199 — 114,199 — 114,199 — 114,199 — 114,199 — 114,199 — 114,199 — 114,199 — 114,199 — 114,199 — 114,199 — 114,199 — 114,199 — 114,199 — 114,199 — 114,199 — 114,199 — 114,199 — 114,199 — 114,199 — 114,199 — 114,199 — 114,199 — 114,199 — 114,199 — 114,199 — 114,199 — 114,199 — 114,199 — 114,199 — 114,199 — 114,199 — 114,199 — 114,199 — 114,199 — 114,199 — 114,199 — 114,199 — 114,199 — 114,199 — 114,199 — 114,199 — 114,199 — 114,199 — 114,199 — 114,199 — 114,199 — 114,199 — 114,199 — 114,199 — 114,199 — 114,199 — 114,199 — 114,199 — 114,199 — 114,199 — 114,199 — 114,199 — 114,199 — 114,199 — 114,199 — 114,199 — 114,199 — 114,199 — 114,199 — 114,199 — 114,199 — 114,199 — 114,199 — 114,199 — 114,199 — 114,199 — 114,199 — 114,199 — 114,199 — 114,199 — 114,199 — 114,199 — 114,199 — 114,199 — 114,199 — 114,199 — 114,199 — 114,199 — 114,199 — 114,199 — 114,199 — 114,199 — 114,199 — 114,199 — 114,199 — 114,199 — 114,199 — 114,199 — 114,199 — 114,199 — 114,199 — 114,199 — 114,199 — 114,199 — 114,199 — 114,199 — 114,199 — 114,199 — 114,199 — 114,199 — 114,199 — 114,199 — 114,199 — 114,199 — 114,199 — 114,199 — 114,199 — 114,199 — 114,199 — 114,199 — 114,199 — 114,199 — 114,199 — 114,199 — 114,199 — 114,199 — 114,199 — 114,199 — 114,199 — 114,199 — 114,199 — 114,199 — 114,199 — 114,199 — 114,199 — 114,199 — 114,199 — 114,199 — 114,199 — 114,199 — 114,199 — 114,199 — 114,199 — 114,199 — 114,199 — 114,199 — 114,199 — 114,199 — 114,199 — 1	United Kingdom	5,781,301	38,475,505	683,023	16,837,745	61,777,574	3,094,911	7,454,733	288,373	10,838,017
.1dditional Duties, &c 114,192 - 114,192 - 114,192  Dollars 99,167,713 44,765,253 4,976,610 102,554,756 251,464,332 30,168,411 8,889,410 1,896,528 40,954,349	British Possessions	382,242	6,289,748	2,736	4,436,816	11,111,572	336,377	1,434,677	406	1,771,160
Dollars 99,167,713 44,765,253 4,976,610 102,554,756 251,464,832 30,168,411 8,889,410 1,896,528 40,954,349	Foreign Countries	93,004,170	- ;	4,290,851	81,280,165	178,575,186	26,622,931	_	1,607,749	28,230,680
TOTAL	Additional Duties, Sc	<b></b> !		_	_	-	`114,192	_	-	114,199
10TAL { £ 20,384,474   9,201,746   1,022,970 21,080,700 51,689,890   6,201,284   1,827,268   389,842 8,418,384	( Dollars	99,167,713	44,765,253	4,976,610	102,554,756	251,464,332	30,168,411	8,889,110	1,896,528	40,954,319
	TOTAL {	20,384,474	9,201,746	1,022,970	21,080,700	51,689,890	6,201,284	1,827,268	389,842	8,418,391

Nulc.—Conversions into £ sterling have been made at the rate of 4s, 13d, per dollar.

(a) The British Preferential Tariff came into force on August 1st, 1898, and entitled goods, the produce or manufacture of the United Kingdom and of certain British Possessions, to be imported into the Dominion at a reduced rate of duty.

See Note (a), Table No. 3l, page 558.

(b) A surtax equal to 3rd of the general rate of duty was imposed on German goods from April 17th, 1903.



No. 28.—Total Value of Exports of various Classes of Goods to the United Kingdom, British Possessions, the United States, and to other Foreign Countries in each of the Years ended 30th June 1902, 1903, and 1904.

		To	TAL EXPORTS T	0	
	UNITED KINGDOM.	BRITISH Possessions.	UNITED STATES.	OTHER FOREIGN COUNTRIES.	Total.
		YEAR END	ED SOTH JUNE	1902.	
Products of the Mines	Dollars, 802,852	Dollars. 428,166	Dollars. 33,261,024	Dollars. 596,186	Dollars. 35,091,228
Fisheries	6,374,877	1,507,620	4,203,034	2,101,539	14,187,070
Forest	14,161,269	700,816	15,521,860	1,746,938	32,130,913
nimals and Animal Produce	52,882,058	1,174,670	5,592,493	180,931	59,830,152.
Agricultural Products	35,527,235	4,709,280	2,715,778	4,589,550	47,541,843
Manufactures	7,537,191	3,176,434	7,967,806	2,154,906	20,836,337
Miscellaneous Articles	32,739	21,413	298,166	1,932	354,250
TOTAL	117,318,221	11,718,429	69,563,161	11,371,982	209,971,793
Coin and Bullion	2,000	31,970	1,634,523		1,668,493
( Dollars	117,320,221	11,750,399	71,197,684	11,371,982	211,640,286
GRAND TOTAL	24,115,823	2,415,360	14,635,079	2,337,574	43,503,836
	21,110,020	2,110,000	11,000,010	2,00.,01.	
		YEAR I	ENDED 30TH JU	NE 1903.	
Products of the Mines	Dollars. 599,067	Dollars. 500,856	Dollars. 29,693,217	Dollars. 442,025	Dollars. 31,235,165
" " Fisheries …	3,904,892	1,321,135	3,769,996	2,830,623	11,826,646
" " Forest	16,766,001	655,936	16,997,787	2,011,390	36,431,114
Animals and Animal Produce	63,065,535	924,476	5,877,618	595,960	70,466,619
Agricultural Products	39,900,771	3,578,455	4,131,489	3,962,174	51,572,889
Manufactures	6,838,382	3,738,428	10,110,930	2,193,193	22,880,933
Miscellaneous Articles	127,450	48,729	629,659	11,311	817,152
Тотац	131,202,098	10,768,015	71,210,726	12,049,679	225,230,518
Coin and Bullion	223	5,650	573,198	40,135	619,206
( Dollars	131,202,321	10,773.665	71,783,921	12,089,814	225,849,724
GRAND TOTAL &	26,969,366	2,214,587	14,755,584	2,485,128	46,424,66
	*****	YEAR E	NDED 30TH JU	NE 1904.	
	Dollars.	Dollars.	Dollars.	Dollars.	Dollars.
Products of the Mines	641,082	555,301	32,203,608 4,231,133	428,871 2.235,355	33,828,86 10,773,19
, Fisheries	3.084,930	1,221,779		2,255,555	33,368,78
" " Forest Animals and Animal Produce …	15,215,151	978,771	15,018,815	2,186,044	64,360,44
	58,037,502	1,192,961	4,617,862	•	
Agricultural Products	34,099,114	3,300,093	4,517,727	3,705,051	45,621,98
Manufactures	6,453,080	4,063,554	9,575,036	2,351,023	22,442,69
Miscellaneous Articles	60,517	47,713	551,646	2,618	911 029 12
Тотац	117,591,376	11,360,172	70,715,827	11,391,077	211,058,45
Coin and Bullion		61	2,457,722	5,000	2,462,78
GRAND TOTAL ( Dollars	117,591,376	11,360,233	73,173,519	11,396,077	213,521,23
. (£	24,171,561	2,335,159	15,041,229	2,342,527	43,890,47

Note.—Conversions into £ sterling have been made at the rate of 4s.  $1\frac{1}{3}d$ . per dollar,

No. 29.—QUANTITIES and VALUE of PRINCIPAL ARTICLES (including BULLION and SPECIE) IMPORTED from VARIOUS COUNTRIES during the Year ended 30th June 1904.

Agricultural Implements	IMIONIED IIO	II VARIOUS	COUNTRIES	during the real ended of	Jun o ano roc	/ 1.
Cee	COUNTRIES WHENCE	Quantities.	Value.	COUNTRIES WHENCE	Quantities.	Value.
Anne   Anne   Anne   Anne   Anne   Anne   Anne   Anne   Anne   Anne   Anne   Anne   Anne   Anne   Anne   Anne   Anne   Anne   Anne   Anne   Anne   Anne   Anne   Anne   Anne   Anne   Anne   Anne   Anne   Anne   Anne   Anne   Anne   Anne   Anne   Anne   Anne   Anne   Anne   Anne   Anne   Anne   Anne   Anne   Anne   Anne   Anne   Anne   Anne   Anne   Anne   Anne   Anne   Anne   Anne   Anne   Anne   Anne   Anne   Anne   Anne   Anne   Anne   Anne   Anne   Anne   Anne   Anne   Anne   Anne   Anne   Anne   Anne   Anne   Anne   Anne   Anne   Anne   Anne   Anne   Anne   Anne   Anne   Anne   Anne   Anne   Anne   Anne   Anne   Anne   Anne   Anne   Anne   Anne   Anne   Anne   Anne   Anne   Anne   Anne   Anne   Anne   Anne   Anne   Anne   Anne   Anne   Anne   Anne   Anne   Anne   Anne   Anne   Anne   Anne   Anne   Anne   Anne   Anne   Anne   Anne   Anne   Anne   Anne   Anne   Anne   Anne   Anne   Anne   Anne   Anne   Anne   Anne   Anne   Anne   Anne   Anne   Anne   Anne   Anne   Anne   Anne   Anne   Anne   Anne   Anne   Anne   Anne   Anne   Anne   Anne   Anne   Anne   Anne   Anne   Anne   Anne   Anne   Anne   Anne   Anne   Anne   Anne   Anne   Anne   Anne   Anne   Anne   Anne   Anne   Anne   Anne   Anne   Anne   Anne   Anne   Anne   Anne   Anne   Anne   Anne   Anne   Anne   Anne   Anne   Anne   Anne   Anne   Anne   Anne   Anne   Anne   Anne   Anne   Anne   Anne   Anne   Anne   Anne   Anne   Anne   Anne   Anne   Anne   Anne   Anne   Anne   Anne   Anne   Anne   Anne   Anne   Anne   Anne   Anne   Anne   Anne   Anne   Anne   Anne   Anne   Anne   Anne   Anne   Anne   Anne   Anne   Anne   Anne   Anne   Anne   Anne   Anne   Anne   Anne   Anne   Anne   Anne   Anne   Anne   Anne   Anne   Anne   Anne   Anne   Anne   Anne   Anne   Anne   Anne   Anne   Anne   Anne   Anne   Anne   Anne   Anne   Anne   Anne   Anne   Anne   Anne   Anne   Anne   Anne   Anne   Anne   Anne   Anne   Anne   Anne   Anne   Anne   Anne   Anne   Anne   Anne   Anne   Anne   Anne   Anne   Anne   Anne   Anne   Anne   Anne   Anne   Anne   Anne   Anne   Anne   Anne	Agricultural Implements (see "Tools and Implements").			Broom Corn: (a) United States		Dollars. 197,982
Bacon and Hams, Shoulders and Sides   Lbs. United Kingdom   1,619   118   United Kingdom   996   22   United States   9,840   1,650   118   United Kingdom   9,840   2,640   1,650   1,650   1,650   1,650   1,650   1,650   1,650   1,650   1,650   1,650   1,650   1,650   1,650   1,650   1,650   1,650   1,650   1,650   1,650   1,650   1,650   1,650   1,650   1,650   1,650   1,650   1,650   1,650   1,650   1,650   1,650   1,650   1,650   1,650   1,650   1,650   1,650   1,650   1,650   1,650   1,650   1,650   1,650   1,650   1,650   1,650   1,650   1,650   1,650   1,650   1,650   1,650   1,650   1,650   1,650   1,650   1,650   1,650   1,650   1,650   1,650   1,650   1,650   1,650   1,650   1,650   1,650   1,650   1,650   1,650   1,650   1,650   1,650   1,650   1,650   1,650   1,650   1,650   1,650   1,650   1,650   1,650   1,650   1,650   1,650   1,650   1,650   1,650   1,650   1,650   1,650   1,650   1,650   1,650   1,650   1,650   1,650   1,650   1,650   1,650   1,650   1,650   1,650   1,650   1,650   1,650   1,650   1,650   1,650   1,650   1,650   1,650   1,650   1,650   1,650   1,650   1,650   1,650   1,650   1,650   1,650   1,650   1,650   1,650   1,650   1,650   1,650   1,650   1,650   1,650   1,650   1,650   1,650   1,650   1,650   1,650   1,650   1,650   1,650   1,650   1,650   1,650   1,650   1,650   1,650   1,650   1,650   1,650   1,650   1,650   1,650   1,650   1,650   1,650   1,650   1,650   1,650   1,650   1,650   1,650   1,650   1,650   1,650   1,650   1,650   1,650   1,650   1,650   1,650   1,650   1,650   1,650   1,650   1,650   1,650   1,650   1,650   1,650   1,650   1,650   1,650   1,650   1,650   1,650   1,650   1,650   1,650   1,650   1,650   1,650   1,650   1,650   1,650   1,650   1,650   1,650   1,650   1,650   1,650   1,650   1,650   1,650   1,650   1,650   1,650   1,650   1,650   1,650   1,650   1,650   1,650   1,650   1,650   1,650   1,650   1,650   1,650   1,650   1,650   1,650   1,650   1,650   1,650   1,650   1,650   1,650   1,650   1,650   1,650   1,650   1,650   1,650   1,650   1,650	Dyes: United Kingdom Germany Switzerland United States Other Foreign Countries	92,786 497,193 68,108 537,284 26,628	28,297 139,276 20,237 181,628 6,078	Whisks: United Kingdom British Possessions Germany France Japan United States Other Foreign Countries		21,290 16 25,526 73,926 21,686 126,360 3,352
Newfoundland	Shoulders and Sides: United Kingdom Hong Kong United States Other Foreign Countries	Lbs. 5,753 1,619 3,332,970 470	439,836 36	Butter: United Kingdom Australia New Zealand United States	996 67,640 9,840 552,177	253 11,680 2,252 136,764 150,949
Bicycles and Tricycles	Newfoundland United States Other Foreign Countries	417,468 7,395	11 163,906 3,799	United Kingdom British Possessions Germany France Austria-Hungary United States	= -	50,240 814 35,774 34,130 53,812 151,732
United Kingdom	Bioyoles and Trioyoles		1			332,108
United Kingdom	United Kingdom United States	======================================	153,507	Brussels (Woollen): United Kingdom	817,255	536,999 7,611
Boots and Shoes of Leather:	United Kingdom British Possessions Germany Belgium France United States		8,336 8,512 117,197 1,014,109	Tapestry (Woollen): United Kingdom Foreign Countries	Yds. 1,737,381 10,961	514,610 690,859 7,125 697,984
Boots and Shoes of Leather:	Total		1,527,456		1,770,012	57,301
Brass (see "Metals").  Brimstone and Sulphur,	Leather: United Kingdom British Pessessions United States Other Foreign Countries	= .	1,830 960,454 1,302	presed Felt, &c. (b) (see also "Oil Cloth"): United Kingdom British Possessions Germany Austria-Hungary China Japan United States		520,613 1,812 21,305 7,078 8,608 47,345 46,455 3,272
crude (roll or flour):     Lbs.     Fell, pressed, not filled with       United Kingdom     8,687,594     88,240     any woren fabric :     16,36       Spain     207,622     2,209     United Kingdom     80,77       Italy     545,502     6,023     Germany     9       Japan     3,584,000     35,760     France     61,15       United States     6,340,012     72,441     Austria-Hungary     41,33       United States     United States     90,000	Brass (see "Metals").	,	•			
	crude (roll or flour): United Kingdom Spain Italy Japan	8,687,594 207,622 545,502 3,584,000	2,209 6,023 35,750	any woren fabric: United Kingdom Germany France Austria-Hungary		16,367 80,779 10,068 61,192 41,320
Total 19,364,730 204,668 Total	Total	19,364,730	204,668	m-t-3		212,726

 ⁽a) The Sorghum dora, which is cultivated for its brush to make brooms. The grain of the panieles is used as poultry-food.
 (b) Including Door and Carriago Mats, and Hemp, Jute, Cocoa, and Straw Carpeting, Rugs, Mats, and Matting.



No. 29.—QUANTITIES and VALUE of PRINCIPAL ARTICLES (including Bullion and Specie) Imported from various Countries during the Year ended 30th June 1904—continued.

ARTICLES, AND COUNTRIES WHENCE IMPORTED.	Quantities.	Value.	ARTICLES, AND COUNTRIES WHENCE IMPORTED.	Quantities.	Value.
Carriages and Carts (see ulso "Railway Cars, &c."). Farm Wagons: United States	No. 4,247	Dollars. 238,072	Cocoa and Chocolate, and Preparations thereof (including Cocoa Paste and Cocoa Butter):  Cocoa beans, not reasted, crushed, or ground:	Lhs.	Dollars.
Cartridges, &c. (Gun, Rifle, and Pistol): United Kingdom United States Other Foreign Countries		136.765 171,511 1,490	United Kingdom British East Indies British West Indies British Guiana Holland United States	146,952 \$0,644 550,255 459 18,792 669,594 1,466,696	18,254 15,613 63,655 55 3,184 91,184
Total		309,766		1,100,000	
Cash Registers: United States	No. 1,471	200,074	All other kinds: United Kingdom Holland Switzerland United States Other Foreign Countries	Lbs. 1,168,207 93,841 62,482 888,997 38,421	211,689 23,001 17,784 203,494 6,587
Cement, Portland: United Kingdom	Cwts. 491,798	178,217	Total	2,251,948	462,555
Hong Kong Germany Belgium France Japan United States	291,938 502,635 2,652 51,113 1,039,922 2,879,962	98,435 154,580 640 22,934 510,718	Coffee: Green: United; Kingdom British West Indies Other British Possessions Dutch East Indies Arabia United States	Lbs. 947,303 91,555 36,870 175,561 81,790 495,730	120,040 8,136 4,227 18,012 10,113 51,934
Cheese: United Kingdom France Italy Switzerland United States	<i>Lhs.</i> 16,007 32,717 42,166 44,640 765,546	3,585 6,262 6,218 7,225 80,636	Central American States Venezuela Brazil Other Foreign Countries Total  Ali other kinds, including	570,586 853,677 2,673,167 72,460 5,498,699	71,064 24,135 178,265 9,826 495,752
Other Foreign Countries  Total	902,255	104,214	Chicory, Extracts, Imita- tions, Substitutes, and Coffee condensed with		
Clocks (see "Watches").			Milk: United Kingdom United States Other Foreign Countries	=	7,185 109,388 618
Coal and Coal Dust:	Tons. (2,000 lbs.)		Total		117,191
United Kingdom United States	13,411 2,261,607	51,356 10,409,867	Total Coffee, &c	_	612,943
Bituminous (including coal dust): United Kingdom British Possessions United States	2,275,018 Tims. (2,000 lbs.) 159,183 197 4,818,519	337,543 457 9,965,231	Combs, Dress and Toilet, of all kinds: United Kingdom		71,374 7 19,422 15,782 72,609
Total	5,607,929	10,303,231	Total		179,886
Total Coal of all kinds	Tons. (2,000 lbs.) 7,282,947	20,761,454	Copper (see "Metals").  Cotton and Manufactures thereof:		
Coke: United Kingdom United States	Tons. (2,000 lbs.) 5,873 215,177	22,440 742,683	Raw (including Cotton Wool): United Kingdom China United States	Lbs. 23,328 179,381 43,457,868	4,249 23,670 5,927,226
Total	221,050	765,123	Total	48,660,577	5,955,145

No. 29.—QUANTITIES and VALUE of PRINCIPAL ARTICLES (including BULLION and SPECIE) IMPORTED from VARIOUS COUNTRIES during the Year ended 30th June 1904—continued.

ARTICLES, AND COUNTRIES WHENCE IMPORTED.	Quantities.	. Value.	Articles, and Countries whence Imported.	Quantities.	Value.
Cotton and Manufac-			Cuffs and Collars of		
tures thereof-cont.	.,	73.17	Cotton, Linen, Xylo-	Į	D.11
Waste: United Kingdom	Lbs. 803,924	Dollars. 41,759	nite, Xyolite, or Cellu-		Dollars.
Germany	475,793	20,535	United Kingdom		38,688
Germany Austria-Hungary	11,447	918	Hong Kong		- Pro
United States	5,824,734	381,593	Germany Austria-Hungary		5,858 36,536
Total	7.115,898	444,835	United States Other Foreign Countries		98,147 12,059
Yarns:		With the second second second second second second second second second second second second second second second second second second second second second second second second second second second second second second second second second second second second second second second second second second second second second second second second second second second second second second second second second second second second second second second second second second second second second second second second second second second second second second second second second second second second second second second second second second second second second second second second second second second second second second second second second second second second second second second second second second second second second second second second second second second second second second second second second second second second second second second second second second second second second second second second second second second second second second second second second second second second second second second second second second second second second second second second second second second second second second second second second second second second second second second second second second second second second second second second second second second second second second second second second second second second second second second second second second second second second second second second second second second second second second second second second second second second second second second second second second second second second second second second second second second second second second second second second second second second second second second second second second second second second second second second second second second second second second second second second second second second second second second second second second second second second second second second second second second	Total		191,289
United Kingdom	-	258,810	Total	_	101,200
Germany United States	_	7,894 74,530	1		
Other Foreign Countries	-	1,639	Curtains and Shams	i	
m		010.000	when made up, Trimmed	į .	
Total	_	342,923	or Untrimmed: United Kingdom	_ ,	427,432
		<u> </u>	British Possessions		69
Sewing and Crocket Thread:			France		27,731 88,941
United Kingdom		559,924	Switzerland United States		58,633
Belgium United States	_	20,413 184,755	Other Foreign Countries		3,550
Other Foreign Countries	_	5,677			· .
Total		770,769	Total		606,35
Embroideries, White:				·	
United Kingdom		39,707	Cutlery, other than Knife	1	
France Switzerland	_	17,068 275,640	Blades in the Rough :		
Austria-Hungary	_	11,051	United Kingdom	'	398,013
United States		12,182	Hong Kong Germany		150,893
Other Foreign Countries		2,855	United States	-	99,66:
Total		358,503	Other Foreign Countries		2,75
Handkerchiefs:	V. Same a Same and a same and a same a same a same a same a same a same a same a same a same a same a same a s	000 220	Total		651,33
United Kingdom Hong Kong		262,339 4			******
Switzerland		18.068	Knife Blades and Forks in the Rough:	•	
Other Foreign Countries		9,959	United Kingdom	-	28
Total	-	290,370	United States Total		
Piece Goods (including Velvets, veteens and Cotton Velvets, Jeans, and Coloured and Uncoloured Fabrics):					manus en la galance
United Kingdom	_	4,497,287	Diamonds, Unset: (a) United Kingdom		397,798
Hong Kong Germany		60,489	Holland		249,40
France		55,365	Belgium		98,99 47,20
Switzerland		43,215	France United States		57,25
United States Other Foreign Countries	_	1,027,187 5,261	Other Foreign Countries	-	3,29
Total		5,688,844	Total		853,91
Hosiery, Shirts, Drawers,		<u> </u>	Bouthon and Ohio. W		
Shawls, Clothing (except			Earthen and China Ware (excluding Drdin Tiles		
Cotton Collars and Cuffs): United Kingdom		371,791	and Pipes):		
British Possessions	_	1,100	United Kingdom		956,64
Germany		117,974	British Possessions Germany		239,73
France Switzerland	_	32,811 8,252	France	- 1	76,30
United States		577,383	Austria-Hungary	_	42,730 46,550
Other Foreign Countries		10,978	Japan United States	_	46,558 236,261
Total		1,120,289	Other Foreign Countries		7,49
Sheets and Bed Quilts and			Total	_	1,606,348
Damask of Cotton:			77		
United Kingdom Hong Kong		132,015	Drain Tiles and Pipes and Chimney Linings:		
United States	_	12,914	United Kingdom	-	9,038
Other Foreign Countries	_	2,871	United States		46,53
Total		147,839	Total	_	55,593

⁽a) Including diamond dust, or bort, and black diamonds for borers.



No. 29.—QUANTITIES and VALUE of PRINCIPAL ARTICLES (including Bullion and Specie) Imported from various Countries during the Year ended 30th June 1904—continued.

Articles, and Countries whence Imported.	Quantities.	Value.	ARTICLES, AND COUNTRIES WHENCE IMPORTED.	Quantities.	Value.
Eggs: United Kingdom Hong Kong United States	Doz. 14 9,111 940,667	Dollars, 35 392 201,328	Fancy Goods—cont. Laces, Lace Collars and similar goods, Lace Nets, and Nettings:		Dollars.
Other Foreign Countries	26,207	1,737	United Kingdom	_	832,680 581
Total	975,999	203,492	British Possessions Germany	=	175,954
			Belgium		15,841 178,247
			Switzerland	_	81,354 59,952
Electric Apparatus: (a) United Kingdom		59,344	Other Foreign Countries	_	5,626
Germany		5,623 15,706	Total		1,350,238
United States Other Foreign Countries	_	2,400,671 4,298			
Total		2,485,642	Toys and Dolls: United Kingdom	_	21,382
		, ,	Hong Kong	_	39 144,812
Electro - plated and			France	-	14,175
Silver Wares:		96,546	United States Other Foreign Countries	_	90,624 6,722
British Possessions Germany	_	458 18,041	Total		277,754
France United States		12,399 262,778			
Other Foreign Countries		4,826	Fire Brick and Clay and Stove Linings:		
Total		395,048	United Kingdom Belgium	_	136,777 8,187
and the second of			United States Other Foreign Countries	_	807,609 8,957
Extract of Logwood, Fustic, Oak, Oak	,,,		Total		156,530
Bark, and Quebracho: United Kingdom	1.bs. 1,944,259	71,813		5 m	-
British West Indies United States	71,161 10,240,583	8,229 328,994	Dincomme ( (C to !!)		
Mexico Other Foreign Countries	1,074,085 128,050	25,035 6,131	Firearms (see "Guns, &c.").		
Total	13,458,138	440,202	Fish:		
2000 00			Cod. Haddock, Ling, and Pollock: Fresh:	Lbs.	
Fancy Goods:			British Possessions	4,983 1,060,708	139 37,621
Braids, Bracelets, Cords, Fringes, Tassels, Sc.:			United States		
United Kingdom Germany	_	184,887 207,614	Total	1,065,691	37,760
France	_	48,972 13,995		. A torner to	
United States	=	157,874	Salted, Smoked or Pickled: United Kingdom	Lbs. 300	23
Other Foreign Countries		7,503	Hong Kong	83,607 12,276,200	488 467,026
Total		620,845	St. Pierre	169,440 122,172	7,154
	~~~ <u>~~~~~</u>	-	United States Other Foreign Countries	128,170	6,457 3,736
Feathers, Fancy:			Total	12,729,889	484,884
United Kingdom		300,695 179	İ		
Germany	-	18,070	Herrings:	Lbs.	
France United States	_	36,620 31,803	Fresh: United Kingdom	252	
Other Foreign Countries		4,522	Newfoundland United States	1,603,055 37,330	21,161 1,367
Total		391,889	Total	1,640,637	22,533
10tai					
Flowers, Artificial: United Kingdom		70,718	Pickled, Smoked or Salted:	Lbs.	9.000
Flowers, Artificial: United Kingdom Hong Kong Germany	<u>-</u>	24 15,967	United Kingdom Newfoundland	94,145 11,015,675	3,903 124,907
Flowers, Artificial: United Kingdom Hong Kong Germany France	- - -	24 15,967 30,644	United Kingdom Newfoundland Holland	94,145 11,015,675 116,761	124,907 4,513
Flowerz, Artificial: United Kingdom Hong Kong Germany	- - - - -	24 15,967	United Kingdom Newfoundland	94,145 11,015,675	

⁽a) Including telephones, telegraphic instruments, and galvanic batteries.

No. 29.—QUANTITIES and VALUE of PRINCIPAL ARTICLES (including BULLION and SPECIE) IMPORTED from VARIOUS COUNTRIES during the Year ended 30th June 1904—continued.

ARTICLES, AND COUNTRIES WHENCE IMPORTED.	Quantities.	Value.	ARTICLES, AND COUNTRIES WHENCE IMPORTED.	Quantities.	Value.
Fish—cont.	* = ~	_	Furniture (including		
Oysters:	Gallons.	Dollars.	parts):		Dollars.
Shelled in bulk: United States	226,146	289,677	United Kingdom British Possessions	= 1	35,683 1,779
			France		5,234
			Austria-Hungary United States		6,346 528,184
All other kinds of oysters :			Other Foreign Countries		8,260
United Kingdom		47			
Hong Kong United States		175	Total	- 1	585,480
Other Foreign Countries	_	78,945 344	#		
_			Fur Skins:	!	
Total		79,511	Undressed (including the Produce of Marine		
j			Animals):	!	
lour and Meal:			United Kingdom	-	320,113
Wheat Flour:	Barrels.		British East Indies		39,957 23,498
United States	42,827	169,357	Australia Newfoundland	_ 1	12,207
ļ			 Other British Possessions 	- 1	184
	1		Russia	- ;	146,455 430,769
Indian or Corn Meal:	Barrels.		France	_	18,879
United States	48,551	122,640	United States	- !	1,314,641
ļ			Other Foreign Countries		10,421
ruit:	r		Total	-	2,347,124
Green: Bananas:	Bunches.		1		
British West Indies	24.125	17,585	i ¹ .	1	
British West Indies United States	792,383	792,029	Dressed (wholly or	·	
Total			partially):	-	200 200
			United Kingdom British Possessions	= ;	299,809 141
i			Russin		35,525
Oranges, Lemons, and	,		Germany		241,748
Limes: United Kingdom	į	103,133	Belgium		10,590 109,947
United Kingdom	= ;	29,365	United States		170,739
Other British Possessions	- '	392	Other Foreign Countries		5,249
Italy		313,696 15,620	Total	,	873,718
United States	_	709,620			
Mexico		16,454		,	200 A 100
United Kingdom British West Indies Other British Possessions Italy Japan United States Mexico Other Foreign Countries		2,976	Glass and Glassware: Bottles, Flasks, Tableware		
Total		1,221,256	and Lamp Chimneys,		
			Shades and Globes		****
Oried :			United Kingdom British West Indies		58,943 87
Currants:	Lbs.		Germany		140,913
United Kingdom	252,323	8,319	Holland	_	15,509 11,305
Newfoundland Spain	360 385,091	$\frac{27}{10,664}$	France	= !	20,035
Greece	7,621,986	230,671	Austria-Hungary	- ;	46,946
United States Other Foreign Countries	687,902	24,799	United States Other Fereign Countries		381,425 4,569
Other Foreign Countries	79,138	2,252	Other rereign countries		
Total	9,026,800	276,732	Total		679,732
Dates, Figs, and Prunes:		***	Common Window Classes	Sa Bast	
United Kingdom Hong Kong		16,519 2	Common Window Glasi: (a) United Kingdom	Sq. Feet. 9,873,828	242,642
Portugal	- 1	19,314	Germany	59,685	1,555
Turkey		58,771 171,149	Belgium	17,924,624 222,982	385,877 6,635
United States Other Foreign Countries		171,149 16,820	United States	1,362,200	37,471
•			Total	29,443,319	674,180
Total =		282,575	10411		arajeni Arabana
Itaisins: United Kingdom	Lbs. 274,808	14,349	Plate Glass (except bent):	Sq. Feet.	
Australia	150	9 eto,r1	United Kingdom	1,035,045	142,539
Spain	8,013,422	398,863	Bélgium	546,945	87,221
Turkey United States	1,420,563 3,454,139	54,937 222,212	France United States	142,146 35,804	26,919 5,442
Other Foreign Countries	10,910	222,212 491	Other Foreign Countries	21,939	4,007
- \-	13,173,992			1,781,879	266,128
Total	10,110,002	690,861	Total	4,102,010	2001.20

(a) Including plain, coloured, opaque, stained, tinted, or muffled glass.

No. 29.—QUANTITIES and VALUE of PRINCIPAL ARTICLES (including BULLION and SPECIE-IMPORTED from VARIOUS COUNTRIES during the Year ended 30th June 1904—continued.

Anguage AND			Aprici re avo		
ARTICLES, AND COUNTRIES WHENCE IMPORTED.	Quantities.	Value.	ARTICLES, AND COUNTRIES WHENCE IMPORTED.	Quantities.	Value.
Glass and Glassware—			Grain—cont. Rice (including Paddy):	Lhs.	Dollars.
Silvered Glass and German Looking Glass (thin		Dollars.	United Kingdom British East Indies	8,010,987 3,933,116	178,102 61,601
plate), unsilvered, &c.: United Kingdom	_	5,834	Hong Kong China	3,597,210 5,837,613	63,916 91,651
Hong Kong	_	2	Japan United States	5,487,048	137,820
Germany France	=	$\frac{45,711}{9,652}$	Other Foreign Countries	308,868 51,630	11,860 1,683
Austria-Hungary	_	18,206 23,210	Total	27,226,472	566,633
United States Other Foreign Countries	=	4,518	10uu	21,220,112	
Total		107,183			
,			Rye:	Bushels.	
All other Glass and Glass.			United States	261,365	157,467
ware: (a)		E0 994	1		
United Kingdom Germany		59,334 19,898	Wheat:	Bushels.	
Belgium		7,611 7,983	United States	4,988,833	3,849,308
France Austria-Hungary		22,599		í	-
United States Other Foreign Countries	_	91,415 2,765			
		211,515	Grease of all kinds: United Kingdom		13,671
Total		•	British West Indies	- ,	32
Total Glass and	i	1 000 400	United States Other Foreign Countries		429,655 6,827
Glassware	_	1,938,688	Total		450,185
			1041	1	100,100
Gloves and Mitts of all kinds:			Gums:	•	•
United Kingdom	_	331,548 157,097	Amber, Arabic, Australian.		
Germany France		280,980	Copal, Damar, Elemy, Kauric, Mastic, Sandarac,		
Austria-Hungary	_	41,755 124,233	Senegal, Shellao; and qum		
United States Other Foreign Countries		6,882	tragacanth, gum gedda, and gum barberry:		
Total		945,495	United Kingdom	= .	27,988 2,932
2	garantee and the composition of		United States		281,850
Glue, povidered, sheet,			Other Foreign Countries		136
Glue, powdered, sheet, and liquid:		00 -1-	Total	- ;	315,901
United Kingdom Germany		28,517 37,785			
France Austria-Hungary	=	11,613 9,063			
United States		73,653	Chicle or Sappato, crude:	Lhs. 2,193,005	531,416
Other Foreign Countries		6,312			
Total		166,943	Guns, Rifles, Revolvers, and other Firearms:	,	
Glycerine:	Lbs.		United Kingdom	-	40,199
United Kingdom	1,817,116	211,153	British Possessions Belgium	_	510 101,730
France United States	200 352,996	28 43,959	France	_	14,202
Mexico	88,665	10,021	United States Other Foreign Countries	_	202,143 1,833
Total	2,258,977	265,161	Total		463,617
Grain : Indian Corn ; United States	Bushels. 10,772,154	5,416,770	Hardware, viz., Builders', Cabinetmakers', Up- holsterers', Harness- makers', and Saddlers' (including Curry Combs,	<u>.</u>	Action with white
Oals:	Bushels,		Horse Boots, Carriage Hardware, &c.):		
United Kingdom	358	274	United Kingdom	_	92,586
Sweden and Norway United States	59 69,955	14 32,619	United States Other Foreign Countries		665,023 2,980
	00,000	,010	sence a vicigii conntrica		2,000
Total	70,372	32,907	Total		760,589

⁽a) Including bent plate glass, not separately distinguished. The value of glass bulbs for electric lights (\$50,266) is included with the figures shown for "Electric Apparatus."

(b) Including air guns and rifles (not being toys).

No. 29.—QUANTITIES and VALUE of PRINCIPAL ARTICLES (including Bullion and Specie) Imported from Various Countries during the Year ended 30th June 1904—continued.

ARTICLES, AND COUNTRIES WHENCE IMPORTED.	Quantities.	Value.	ARTICLES, AND COUNTRIES WHENCE IMPORTED.	Quantities.	Value.
Hats, Caps, and Bonnets, including shapes (except of Fur): United Kingdom British Possessions		<i>Dollars.</i> 948,472 86	India-rubber and Gutta Percha—cont. Manufactured: Clothing (including Boots and Shoes):		Dollars.
France ltaly United States	=	20,544 17,310 1,192,298	United Kingdom Hong Kong United States	=	288,192 32 199,600 1,494
Other Foreign Countries Total		2,186,178	Other Foreign Countries Total		489,318
Caps, Hats, Muffs, Tippets, Sc., of Fur: United Kingdom Belgium United States Other Foreign Countries Total		35,265 8,833 78,311 6,163	Other kinds: (a) United Kingdom Nowfoundland Germany United States Other Foreign Countries		132,208 14 19,201 752,537 9,758
Hemp, undressed: United Kingdom New Zealand Italy United States Total	(\forall tx.) (100 lbs.) 47,871 2,005 675 73,334	333,773 10,495 6,396 561,304	Iron and Steel: Pig Iron and Iron or Steel Ingots, Slabs, Blooms, Loops, Sc.: (b) United Kingdom	Tons. (2,000 lbs.) 38,343 2,494 29,378 227	528,469 56,031 474,957 1,255 1,063,712
Hides and Skins (not including Fur Skins), undressed: United Kingdom "British Africa" "East Indies Australia British West]Indies Other British Possessions Russia		791,355 50,920 118,395 7,072 194,124 621 29,342	Bars, Plates, Sheets, and Hoops (aher than Railway Bars, Corrugated Sheets, and Bridge Plate as shown elsewhere): (c) United Kingdom	Cwts. (100 lbs.) 1,356,266 106,733 68,572 1,282 1,242,304 4,104	2,545,031 146,122 89,613 18,734 2,697,025 8,988
Germany Belgium France French Africa	= :	47,884 12,839 395,065 26,137	Total	2,779,261	5,405,513 ,
Turkey China United States Argentine Republic Other Foreign Countries	=======================================	10,138 21,769 2,767,982 185,629 15,924	Sheets, corrugated: United Kingdom United States	Cicts. (100 lbs.) 8,680 1,682	22,116 4,676
Total		4,915,196	Total	10,562	26,792
Hops: United Kingdom Germany Belgium Austria-Hungary United States	Lbs. 135,670 45,217 453 15,072 610,477	35,863 19,770 239 6,753 156,377	Beams, Sheets, Plates, Sc., for ressels: United Kingdom United States Total	Cicts. (100 lbs.) 24,610 16,373 40,983	39,158 27,330 66,488
Total	806,889	218,002	Bridges or parts thereof, including Plates, Sc., for Bridges, or Structural	Cuets. (100 lbs.)	
India-rubber and Gutta Peroha: Crude: United Kingdom	Lhs. 575	773	Work: (d) United Kingdom Germany Belgium France United States	258,818 261,082 144,838 439 519,969	299,276 282,191 149,556 799 912,869
United States	3,212,787	2,197,055	Total	1,180,146	1,614,691
Total	3,213,362	1	1		

⁽a) Inclusive of elastic; fillets of cotton and rubber used by card clothing manufacturers; powdered and waste rubber; recovered rubber and rubber substitutes.
(b) Exclusive of steel billets to be used exclusively in the manufacture of springs for carriages, and not separately distinguished.
(c) Exclusive of sheets and plates for vessels; and hammered iron or steel bars not separately distinguished; but inclusive of skelp iron, sheared or rolled in grooves.
(d) For structural iron for bestroot sugar factories, see under "Machines and Machinery."



No. 29.—QUANTITIES and VALUE of PRINCIPAL ARTICLES (including BULLION and SPECIE) 1MPORTED from VARIOUS COUNTRIES during the Year ended 30th June 1904—continued.

•					
ARTICLES, AND COUNTRIES WHENCE IMPORTED.	Quantities.	Value.	ARTICLES, AND COUNTRIES WHENCE IMPORTED.	Quantities.	Value.
Iron and Steel—cont. Chains, Links and Shackles: United Kingdom British West Indies United States Other Foreign Countries Total		Dollars. 78,999 24 197,134 6,484	Iron and Steel—cont. Scrap and Old for remanufacture: United Kingdom British Africa British West Indies Other British Possessions Germany	Cwts. (100 lbs.) 309,763 15,543 15,494 12,036 21,479	Dollars. 228,189 5,684 6,871 2,722 17,548
Castings, mallcable and in the			St. Pierro United States	4,023 269,901	1,375 188,340
rough: United Kingdom Sewfoundland Germany United States Total	1	13,600 26 272 226,819 240,747	Total Steel for Saws and Straw Cutters, cut to shape but not further manufactured: United Kingdom	648,242 Curts. (100 lbs.) 2,191	13,061 102,608
Fittings for Iron or Steel			United States Total	11,151	115,669
Pipes: United Kingdom Germany United States Total	=	1,324 130 350,929 352,383	Stores of all kinds: United Kingdom Newfoundland United States		3,643 30 359,992
Locks of all kinds: United Kingdom United States Other Foreign Countries		6,246 188,075 1,404	Other Foreign Countries Total	*	2,483 366,148
Total	_	195,725	Tin Plates and Sheets (not decorated): United Kingdom	Cwts. (100 lbs.) 412,186	1,215,700
Pipes and Tubing: (a) United Kingdom Germany Belgium Austria-Hungary	=	308,705 17,922 410 13,080	United States Total	84,214 496,400	1,461,811
United States Total Railway and Tramway		1,092,493	Wire Itods (rolled round in the Coil not above \(\frac{1}{2}\)-inch in diameter) for making Wire: United Kingdom	Crets. (100 lbs.) 274,060	846,537
Materials (see also under "Machines and Ma- chinery" and "Railway Cars"): Hars and Rails: (b)	(Tects. (100 lbs.)		Sweden and Norway Germany Belgium United States	336 23,125 23,074 525,655	703 27,698 32,096 727,115
United Kingdom Germany Belgium United States	1,679,166 448,938 724,190 1,233,664	1,903,441 502,421 874,082 1,398,628	Total	816,250	1,134,149
Total	4,085,958	4,678,572	Wire of all kinds, Wire Fencing, and Wire Rope: (0)		
Fish Plates and Tie Plates: United Kingdom Germany Belgium United States	Tons. (2,000 lbs.) 1,248 2,330 1,748	34,156 61,453 45,374 71,982	United Kingdom Germany Belgium United States Other Foreign Countries	=	280,165 92,423 19,751 1,834,168 1,051 2,234,560
Total	7,168	212,965			
Lecomotive and Car Whel Tyres, in the nough: United Kingdom Germany Belgium United States	Cuts. (100 lbs.) 173 53,123 661 4,875	670 75,209 2,240 17,631	Jewellery: United Kingdom British Possessions Germany France Austria-Hungary United States Other Foreign Countries	=	95,168 326 47,098 30,254 18,153 689,159 1,703
Total	38,832	95,750	Total	_	876,841

(a) Exclusive of wrought-iron tubing for use in mining, smelting, &c., not separately distinguished.
(b) Exclusive of axle bars for railway and tramway verdeles not separately distinguished.
(c) Including brass and zinc wire used in the manufacture of boots and shoes; also including steel strip and flat steel wire for the manufacture of buckthorn and plain strip fencing.

No. 29.—QUANTITIES and VALUE of PRINCIPAL ARTICLES (including Bullion and Specie) Imported from various Countries during the Year ended 30th June, 1904—continued.

Articles, and Countries whence Imported.	Quantities.	Value.	Articles, and Countries whence Imported.	Quantities,	Value.
Jute Cloth (unfinished, and bleached or calendered): United Kingdom British East Indies United States	Yards. 22,398,722 2,352,522 174,906	Dollars. 854,360 73,522 6,048	Leather—cont. Sole Leather: United Kingdom Belgium France United States	<i>Lbs.</i> 193,539 278 35,162 63,991	Dollars. 31,521 230 10,969 15,981
	=======================================	200,200	Total	292,970	58,600
Lamps, Side Lights, &c. of Metal (not including Electric Light Fixtures): United Kingdom British Possessions German Austria-Hungary United States Other Foreign Countries	- - - -	8,018 37 9,541 6,236 350,168 5,789	Linen Piece Goods (including Linen Handker-chiefs and Towels): United Kingdom	 	1,654,396 20,748 18,100 11,105 17,337 16,392 26,393 3,129
Gas. Coal, or other Oil,		in the state of th	Total	_	1,767,600
and Electric Light Fix- tures (of Metal): United Kingdom United States Other Foreign Countries	= =	12,138 219,909 6,101	Linen Thread: United Kingdom Foreign Countries		159,313 4,016
Total	_	238,148	Total	_	163,329
Load (see "Motals"). Leather: Calf, Aid, or Goat, Lamb and Sheep Skins, tanned, dressed, waxed, or glazed: (a)	Lbz.		Liquorice, in paste, rolls, and sticks: United Kingdom Turkey United States Other Foreign Countries	Lbs. 83,667 1,535,214 971,192 17,132	6,881 174,908 75,511 2,015
United Kingdom Newfoundland France United States	111,287 206 45,341 143,367	69,779 103 28,020 109,229	Total Live Stock:	2,637,205	259,315
Other Foreign Countries	5,678 305,879	3,338	Horses: United Kingdom Newfoundland Belgium	No. 417 76 10	276,941 2,799 6,962
Glore Leather: (b) United Kingdom Germany France	Lbs. 715 7,050 341	555 9,499 295	United States Total	33,805 33,808	1,871,724 2,138,426
United States Total	450,963 459,069	241,276 251,625	Horned Cattle: United Kingdom Newfoundland United States	No. 255 2 37,253	32,709 40 522,827
Harness and Belting Leather: United Kingdom United States	Lbs. 265,316 5,827	90,766 2,0\$1	Total	37,510 37,510	555,576
Total	271,142	92,847	Sheep: United Kingdom Germany	No. 227 6	7,141 120 199,906
Upper Leather (including Dongola, Cordoran, Kangaroo, Alligator, and Chamois Skins). dressed,	71		United States	72,490	207,167
wazed, or glazed : (o) United Kingdom Newfoundland Germany France Japan United States	Lbs. 33,190 Not stated, 14,251 22,705 829 133,242	30,766 163 20,501 10,788 199 114,439	Machines and Machinery: Creum Separators and Steel Bowls for same: (d) United Kingdom United States Other Foreign Countries	=	176,309 307,097 7,040
Total		176,858	Total	-	190,116

⁽a) Not including Glove, Harness, or Belting Leather.
(b) Imported by glove manufacturers for use in their own factories in the manufacture of gloves.
(c) Including Japanned, Patent, or Enamelled Leather, and Morocco Leather.
(d) Including also articles for the manufacture of cream separators (to the value of \$40,017) imported by manufacturers of such articles for use in their own factories.



No. 29.—QUANTITIES and VALUE of PRINCIPAL ARTICLES (including BULLION and SPECIE) IMPORTED from VARIOUS COUNTRIES during the Year ended 30th June 1901—continued.

ARTICLES, AND COUNTRIES WHENOE IMPORTED.	Quantities.	Value.	ARTICLES, AND COUNTRIES WHENCE IMPORTED.	Quantities.	Value.
Machines and Machinery —ront. Engines of all kinds (except Incomptives) and Boilers: (a) United Kingdom Switzerland United States Total		Dollars. 46,842 15,419 1,036,240 1,098,501	Meat, Poultry and Game (see also "Bacon and Hams" and "Pork"): Canned (including Poultry and Game): United Kingdom British Possessions United States Other Foreign Countries	Lbs. 22,214 37,584 1,133,706 20,825	Dollarz. 3,523 3,309 136,219 3,505
			Total	1,213,929	146,556
Locomotices for Railways: United Kingdom Germany Franco United States	No. 48 20 1 131	591,386 269,200 2,269 1,568,365	Uried, Smoked, and Salted: United Kingdom Hong Kong United States	J.bs. 28,832 23,816 3,562,287	3,209 1,469 201,172
Total	200	2,431,220	Other Foreign Countries	61,616	4,182
Machinery and Structural Iron for Dectroot Sugar Factories: United States		12,278	Total Medicines, Proprietary:	3,666,651	213,032
Scales, Balances, Weighing Beams and Strength Test- ing Machines:		n - managamilika	United Kingdom		97,297 838 6,653 31,981 846,097 6,459
United Kingdom Hong Kong	_	3,234 1			
United States	=	110,297	Total		489,325
Other Foreign Countries		1,100			
Swing Machines and parts (including attachments): United Kingdom British West Indies		114,632 12,395 10	Motals (other than Iron or Steel): Brass and manufactures thereof: (c) United Kingdom British Possessions Germany France		169,241 4,869 10,954 14,012
United States Other Foreign Countries	. =	370,411 852	United States	_	1,065,086
			Other Foreign Countries		4,166
Total	_	383,668	Total	-	1,258,328
Twis and Machinery for the manufacture of Rides for the Gov nment of Canada: United Kingdom United States		11,409 38,116	Copper and manufactures thereof: Ingots, Holts, Bars, and Rods, unmanufactured: United Kingdom United States	Civts. (100 lbs.) 1,558 72,826	19,444 966,772
Total	-	52,525	ĺ	` 	
All other (including Typa- writing Machines) and parts: (b) United Kingdom Newfoundland	-	395,983 142	Total Strips, Sheets, and Plates,	74,384 Crets. (100 lbs.)	986,216
Norway and Sweden	_	8,028 56,262	not planished, coated, Sc. United Kingdom	1,962	32,207
Belgium		7,416	United States	16,648	261,707
France Switzerland		6,476 40,636	Total	18,610	296,914
United States	=	7,348,859	1	· 	
Other Foreign Countries		975	All other kinds:		
Total	-	7,861,797	United Kingdom British Possessions United States Other Foreign Countries	=	6,661 1,594 170,129 950
Manilla Grass:	(100 lbs.)		1		
United Kingdom	36,269 59,173	321,742 471,282	Total	_	179,334
United States	2,825	21,063	1		
United States			Total, Copper and Manu-	_	1,462,464

⁽a) Excluding blast furnace blowing engines included with "all other machinery."
(b) Including type-making accessories for lithographic presses and blast furnace blowing engines not separately distinguished.
(c) Excluding brass wire used in manufacturing boots and shoes, included with iron or steel wire.

No. 29.—QUANTITIES and VALUE of PRINCIPAL ARTICLES (including Bullion and Specie) Imported from various Countries during the Year ended 30th June 1904—continued.

Mattoles, and Quantities, Value, Courties whence Important Quantities, Walue, Courties whence Quantities, Walue, Courties, and courties, Quantities, Courties,	IMPORTED ITOM VA					
Lead, old, sorap, pig, block, bars, and sheets (excluding from the sheets) (excludin	COUNTRIES WHENCE	Quantities.	Value.	COUNTRIES WHENCE	Quantities.	Value.
Tra Lead and Tin Foil; United Kingdom	Lead, old, scrap, pig, block, bars, and sheets (exclud- ing Tea Lead): United Kingdom Nowfoundland	(100 lbs.) 50,710 24 2	127,826 45 10	Organs, Cabinet and Pipe: United Kingdom United States Other Foreign Countries		Dollars. 180 15,166 153 15,499
Tra Lead and Tin Foil: United Kingdom	Total	108,786	161,366	71		
Tin in blocks, pigs, and Cotts.	United Kingdom Germany, United States	=	5,543 81,698	United Kingdom United States Other Foreign Countries	646 5	1,181 106,360 847 108,388
Tin in blocks, pigs, and bars: (100 lbs.) (100 lbs.	Total	_	113,159			
Total 26,856	bars: United Kingdom British East Indies	(100 lhs.) 8,506 1,059	33,395	United Kingdom Germany United States Other Foreign Countries	- - - -	3,209 33,942 188,023 4,069 229,243
Time	Total			Nets, &c.:		
Other Foreign Countries 271	zinc or Spelter, in blocks, pigs, sheets, and plates: United Kingdom Nowfoundland Germany Belgium Belgium	(100 lbs.) 13,054 22 8,813 29,063	15 48,558 143,196	Twine for the same (other than sportsmen's, not separately distinguished): United Kingdom Newfoundland Japan United States Other Foreign Countries		293,374 2,606 22,143 351,776 1,729 671,628
Molasses and Syrups Cexcluding Glucose and Corn and Maple Syrup): United Kingdom Lbs. 13,492 4,992 1414 1,215 1,133,4556 1,133,6	Other Foreign Countries	271			_	13,771
United States { Lbs. Galls. 1,139,556 177,866 177,866 1,139,556 10,407 United Kingdom G3,457 United States Coher Foreign Countries Lbs. 3,660 84 1,727 United States Coher Foreign Countries .	Molasses and Syrups (excluding Glucose and Corn and Maple Syrup): United Kingdom Lbs. Newfoundland { Lbs.	37,888 13,492 6,041 2,394,745 2,912	1,338 4,992 1,215 497,214 155	British West Indies Other British Possessions France Spain Italy Japan United States Other Foreign Countries	- - - - - - -	37,441 6,053 163,448 101,792 16,051 7,109 360,782 1,591 711,033
Galls Galls Galls Galls Galls Galls Gallon	$egin{array}{ll} ext{United States} & Lbs. \\ ext{Galls.} \\ ext{Porto Rico} & Calls. \\ ext{Other Foreign} \\ ext{Countries} & Calls. \\ ext{Galls.} \\ ext{} \end{array}$	2,582,311 1,139,556 453,656 1,137,303 3,660 7,851	44,724 177,866 10,407 283,538 84	Lubricating: United Kingdom United States Other Foreign Countries	63,457 2,389,620 206	14,712 865,223 166 380,101
Glucose and Glucose and Lbs. United Kingdom 25,432 22,912,013			1,023,788			
Total 666,020 15,048	Corn Syrups: United Kingdom Australia United States	13,578 1,056 651,386	48 14,556	caling Oils): United Kingdom United States Other Foreign Cou_tries	26,432 22,912,013 84	5,612 1,965,543 56 1,971,211
Translation in the state of the	Total	666,020	15,048	Vanatable		
Motor Cars: No. Vegetable : Cotton Seed (crude and refined): Gallons. United Kingdom 2 3,603 United Kingdom 21,120 United States 360 313,879 Other Foreign Countries 43	United Kingdom Germany United States	_ 2	218	Cotton Seed (crude and refined): United Kingdom United States Other Foreign Countries	21,120 734,747 43	8,598 251,090 11
Total — 317,700 Total 755,910	Total ,	_	317,700	Total	755,910	259,699

No. 29.—QUANTITIES and VALUE of PRINCIPAL ARTICLES (including Bullion and Specie) Imported from Various Countries during the Year ended 30th June 1904—continued.

	· · · · · · · · · · · · · · · · · · ·	,	,		
Articles, and Countries whence Imported.	Quantities.	Value.	Articles, and Countries whence Imported.	Quantities.	Value.
Oil—cont. Linseed (raw or boiled): United Kingdom United States Other Foreign Countries	Gallons. 812,998 49,404 227	Dollars. 258,459 22,777 65	Paints, &c.: Dry White and Red Lead, Orange Mineral and Zine White: United Kingdom Newfoundland	Lbs. 3,494,391 7,179	Dollars. 116,526 112
Total	862,629	281,301	Germany	5,173,006	168,324
Oil Cloth (including Cork Matting or Carpet and Linoleum): United Kingdom United States	Sq. Yards, 1,533,207 52,193	573,581 16,764	Holland Belgium France United States Total	16,825 612,065 155,290 7,617,608	695 25,459 5,479 349,770 666,365
Other Foreign Countries	609	257			
Total Oilmen's Stores: Jellirs, Jams, and Preserves: United Kingdom British Possessions China United States Other Foreign Countries	1,586,009 ———————————————————————————————————	\$5,352 2,310 5,785 13,592 431	Paper, and Manufactures thereof: Albumenized and other Papers and Films for Photographers' Use: United Kingdom	=======================================	4,634 105,854 497
Total		107,470	Total	_	110,985
Pickles and Sauces: United Kingdom British Possessions France Japan		234,863 1,227 4,709 6,047	Paver Hangings, including Jorders: United Kingdom United States Other Foreign Countries		11,221 173,332 3,777
United States Other Foreign Countries	_	117,760	Total		188,330
m		6,678			100,000
Total	_	371,284			
Spices and Mustard: United Kingdom British East Indies British West Indies Other British Possessions United States Other Foreign Countries	- - - -	224,843 22,266 22,442 421 118,119 8,042	Playing Cards: United Kingdom United States Other Foreign Countries Total	Packs. 134,565 461,214 1,492 597,271	16,219 49,129 38 65,386
Total	_	396,133			
Opium, Crude : United Kingdom British East Indies Turkey	Lbs. 3,477 43,273	10,726 175,992	Printing Paper: United Kingdom United States Other Foreign Countries	Lbs. 2,465,112 5,673,114 45,167	143,264 289,993 3,638
United States	633 3,269	1,336 6,598	Total	8,183,393	436,895
Total	50,652	194,652			
Ores of Metals, all kinds (including Cobalt Ore): United Kingdom Newfoundland Sweden and Norway Spain United States	— — — —	8,026 200,541 140,427 56,835 706,364	All other: (a) United Kingdom British Possessions Germany Holland Belgium France Austria-Hungary Japan	 	331,258 755 50,213 11,980 53,649 18,870 5,228 5,979
Potal	_	1,112,193	United States Other Foreign Countries	_	1,339,433 5,858
Paintings in Oil or Water Colours by Artists of well-known merit, or by Canadian Artists, also Copies of Old Masters:			Total		1,822,723
United Kingdom France United States Other Foreign Countries	=	239,803 9,962 43,478 9,069	Pork, barrelled in brine: United Kingdom Newfoundland United States	<i>Lbs.</i> 17,000 700 6,030,367	1,075 75 417,917
Total		302,312	Total	6,098,067	419,067
(a) Including and pasts					

⁽a) Including card, paste, felt, straw, mill, and leather board, papeteries, papier maché ware and all descriptions of paper manufactures (except hemp paper for cartridges to the value of \$6,892).

No. 29.—QUANTITIES and VALUE of PRINCIPAL ARTICLES (including BULLION and SPECIE) IMPORTED from VARIOUS COUNTRIES during the Year ended 30th June 1904—continued.

ARTICLES, AS COUNTRIES WH IMPORTED	ENCE	Quantities.	Value.	Articles, and Countries whence Imported.	Quantities.	Value.
France	tations, also c.): untries		Dollars. 257,121 266 10,834 46,631 34,621 2,900	Seeds—cont. All other kinds (not including Bulbs or Roots, Mushroom Spawn, and Aromatic Seeds): United Kingdom British Possessions Germany Holland France United States United States Other Foreign Countries		Dollars. 45,088 363 18,254 6,078 42,977 4,732 342,419 1,972
Rags, paper was ings, and wast kind (except m United Kingdom	e clipp- e of any ineral) :			Total Bulhs or Roots, Mushroom	_	461,883
British Possession Germany United States Other Foreign Con	ns untries	= = = =	136,611 8,392 34,528 145,304 8,980	Spawn, and Florist Stock (viz., Palms, Corms, Tubers, &c.): United Kingdom British Possessions Gormany Holland		3,414 1,340 8,445 31,088
Total		_	333,815	Holland Belgium Frauce United States Other Foreign Countries	<u>-</u>	7,051 7,429 36,457 2,015
Railway Cars of a and parts the cept springs, tyr &c., not sepa distinguished):	reof (ex- es, axles, rately			Total		47,239
United Kingdom Germany France United States		= = = = = = = = = = = = = = = = = = = =	18,213 60,480 1,002 530,373	Settlers' Effects: United Kingdom Newfoundland	=	1,431,292 9,820
Total		<u> </u>	610,068	Other British Possessions Germany France United States Other Foreign Countries	=	6,714 60,804 9,975 5,233,437 6,871
Ribbons of all ki United Kingdom Hong Kong		_	582,873 16	Total		6,758,913
Germany Franco Switzerland			59,591 192,424 161,485 55,952 6,678	Ships and other vessels and all appurtenances: United Kingdom United States		9,097 56,712 65,809
Total		_	1,059,019			
Rice (see "Grain") Salt United Kingdom British West Indi		Lbs. 148.248,489 9,934,548	289,749 11,929	Silk, and Manufactures thereof: Raw (including Silk in the gum or spun): (a) United Kingdom United States Total	Lbs. 12,007 101,896	20,596 375,618 396,214
Italy		302,240 17,787,320 16,266,680 32,842,199 3,043,450	346 15,828 10,715 80,109 3,725	Fabrics (inc'uding Velrets, Velreteens, and Plush Fabrics): United Kingdom		1,496,794
Total		228,424,926	412,401	United Kingdom Hong Kong Germany France Switzerland	=	3,406 187,648 592,216 258,246
Seeds: Flax: United Kingdom United States Other Foreign Co		Lbs. 4,690,363 24,190,438 33,325	85,216 461,707 1,789	Italy Austria-Hungary Japan United States Other Foreign Countxies	=======================================	73,250 57,993 366,259 96,709 8,522
Total	- 1	28,914,126	548,712	Total	-	3,141,043

(a) Excluding Silk cocoons and Silk waste (to the value of \$3,401).

No. 29.—QUANTITIES and VALUE of PRINCIPAL ARTICLES (including Bullion and Specie) IMPORTED from VARIOUS COUNTRIES during the Year ended 30th June 1904—continued.

ARTICLES, AND COUNTRIES WHENCE IMPORTED.	Quantities.	Value.	ARTICLES, AND COUNTRIES WHENCE IMPORTED.	Quantities.	Value.
Silk, and Manufactures thereof—cont. Handkerchiefs: United Kingdom British Possessions Japan Other Foreign Countries Total		Dollars. 42,030 1,255 74,384 8,074	Spirits: Brandy (including imitations thereof): United Kingdom France Other Foreign Countries Total	Gallons. 21,871 320,709 2,383 344,963	Dollars. 45,790 487,875 6,605
Hosiery, Shirts, Drawers, Shawls, and other Clothing: United Kingdom	 	173,035 1,220 13,921 12,786 7,114 17,216 63,542	Gin: United Kingdom Holland Other Foreign Countries Total	Gallons. 73.388 807,522 106 881,016	77,314 336,035 161 413,510
Other Foreign Countries Yotal		2,256	United Kingdom British West Indies British Guiana France Other Foreign Countries	35,544 22,301 56,528 16,813 4,789	22,026 10,299 6,990 16,352 1,941
Ribbons (included with "Ribbons of all kinds").			Total	135,975	57,608
All other kinds: (b) United Kingdom Hong Kong Germany France Japan United States Other Foreign Countries	 	69,810 384 12,651 9,216 26,315 39,073 5,166	Whishey: United Kingdom United States Other Foreign Countries Total	Gallons. 567,776 7,932 171 575,879	856,816 17,358 57 874,261
Total Total, Silk, &c. (except) Ribbons) (a) (b)	_	4,116,695	Sugar: Not above No. 16 Dutch Standard (including Me- lada, Tank Bottoms and Sugar Concrete): British East Indies	Lbs.	
Silverware (see "Electro- plated Ware"). Soap: Connon or Laundry: United Kingdom United States Other Foreign Countries Total	Lbs. 79,719 1,076,025 4,296	3,531 56,896 241 60,668	British East Indies Hong Kong British West Indies , Guiana Outch East Indies Bolgium United States Peru Other Foreign Countries	12,320,000 18,017 200,969,489 109,555,260 16,286,755 21,262,620 27,885,062 9,322,754 14,615,522 24,168	211,171 282 3,853,344 2,186,336 317,992 445,438 508,219 163,701 279,394 494 7,960,374
All other kinds (including Saap Paucders): United Kingdom British Possessions		35,373 46 74,396 244,445 4,192 358,452	Above No. 16 Dutch Standard and all refined Sugars: United Kingdom British Possessions Russia Germany Holland Belgium Austria-Hungary United States Other Foreign Countries	Lbs. 9,482,698 103,568 2,068,845 2,355,034 458,000 653,330 5,316,844 2,187,714 42,661 22,668,689	242,293 2,494 42,853 50,725 11,836 15,866 127,340 67,814 909
Soda, and Silicate of Soda: United Kingdom Germany Belgium United States Chili	26,777,744 292,447 27,204	284,242 9,988 1,295 253,186 87,592	Maple and Maple Syrup ; United States	Lbs. 110,010	11,787
Total	49,233,112	636,303	Total Sugar (includ-) ing Maple Syrup).		8,533,791

(a) Excluding Silk cocoons and Silk waste (to the value of \$3,401).
(b) ", bolting cloth, not made up (to the value of \$15,359).

No. 29.—QUANTITIES and VALUE of PRINCIPAL ARTICLES (including BULLION and Specie) Imported from various Countries during the Year ended 30th June 1904—continued.

	ARTICLES, AND COUNTRIES WHENCE IMPORTED.	Quantities.	Value.	Articles, and Countries whence Imported.	Quantities.	Value.
	Sugar—cont. Sugar Candy and Confectionery, including sweetened gums and pop corn: United Kingdom Hong Kong France United States Other Foreign Countries	- - - - -	Dollars. 128,856 533 9,339 100,109 4,327	Tobacco Pipes of all kinds, Cigar and Cigarette Holders, Smokers' Sets, &c.: United Kingdom Hong Kong		Dollars. 228,111 21 31,710 111,995 34,031 36,854 2,025
İ	Tea:			Total		======
	Black: United Kingdom British East Indies Hong Kong China United States Total	Lhs. 4,499,022 11,172,944 43,742 674,620 131,951 16,522,279	770,332 1,672,920 5,468 79,120 12,195 2,540,035	Tools and Implements (including Agricultural Implements): Harresters', self-binding: United States	No. 7 ₁ 546	751,550
ľ	_			Mowing machines: United States	_	318,063
	Gren: United Kingdom British East Indies Hong Kong China Japan United States	Lbs. 1,195,614 5,371,568 3,060 1,425,289 6,370,513 451,277	179,410 790,344 469 180,742 978,114 26;326	Ploughs: United Kingdom Australia United States Other Foreign Countries	No. 6 1 13,748 10	122 81 300,157 193
	Total	14,817,321	2,155,405	Ţotal	13,765	300,553
	Countries of Origin of the Tea Imported: India	Lb*. 8,230,922 13,749,842 2,661,532 6,693,980 3,324 31,339,600	1,207.160 2,163,427 329,381 995,014 468 4,695,440	All other kinds (including parts): (a) United Kingdom British Possessions Germany France United States Other Foreign Countries	1111	101,984 166 55,648 11.117 2,384,548 795
l	Min ((Ar.)) In			Total		2,554,258
ļ	Tin (see "Metals"). Tobacco: Unmanufactured (including samples): United Kingdom British West Indies	<i>Lbs.</i> 10,793 3,665	3,004 831	Turpentine, Spirits of: United Kingdom United States Total	Gallons. 5,935 674,745 680,680	2,910 420,340 423,250
	British West Indies Germany	96.892 15,139,214 264,930 3,864	28,557 2,773,120 80,442 1,429	Twine for Harvest Binders (Hemp, Jute, Manilla, or Sisal): United Kingdom	Lbs. 4,380	591
Ì		15,519,358	2,897,383	United States Total	12,623,608	1,459,113
	Manufactured: Cigars and Cigarettes: United Kingdom British Possessions Egypt Philippine Islands United States Cuba Mexico		32,868 2,526 20,018 12,831 33,506 285,652 4,080	Articles for the manufacture of Binder Twine: United Kingdom United States Total		8,495 66,207 74,702
	Other Foreign Countries Total		4,543	Vegetables (including Melons and Tomatoes):		00 607
	All other (including Snuff): United Kingdom British Possessions United States Other Foreign Countries	- - - - -	98,792 846 119,116 3,114	United Kingdom Hong Kong Other British Porsessions France Egypt China Japan United States Other Foreign Countries		92,697 5,020 3,344 48,990 4,515 11,068 5,689 520,609 8,187
1	Total		221,868	Total	-	700,110

⁽a) Tools for the manufacture of Rifles for the Government of Canada are included with "Machinery."

No. 29.—QUANTITIES and VALUE of PRINCIPAL ARTICLES (including Bullion and Specie) IMPORTED from VARIOUS COUNTRIES during the Year ended 30th June 1904—continued.

	1		,		`
ARTICLES, AND COUNTRIES WHENCE IMPORTED.	Quantities.	Value.	ARTICLES, AND COUNTRIES WHENCE IMPORTED.	Quantities.	Value.
Watches and Clocks and parts thereof(including keys and watch glasses): United Kingdom Hong Kong Germany France Switzerland United States Other Foreign Countries		Dullars. 32,632 . 36,486 23,316 202,828 938,962 1,827	Wood and Timber—cont. Logs, and round unmanufac- tured Timber: British West Indies United States Total Planks, Boards, &c. (not	=	Dollars. 364 395,984 396,348
Total		1,236,054	otherwise manufactured than Rough Sammor Split or creosoted, vulcanized, &c.):		,
Webbing, clastic and non-clastic: United Kingdom United States Other Foreign Countries	<u>-</u>	65,754 132,791 3,604	Oak: United Kingdom United States Total	Feet. 405 45,922,940 45,923,345	1,492,536 1,492,577
Total Wine:	_	202,149	Pitch Pine: Danish West Indies United States	Feet, 300 15,055,596	5 302,370
Other than sparkling (including Ginger, Orange, Elder, &c., Wines): Containing 20° / ₀ of spirit or			Total	15,055,896	302,375
United Kingdom British Possessions Germany France Spain Italy United States	Gallons. 7,351 21 4,314 133,687 103,412 10,066 21,610	7,633 18 6,536 112,494 39,528 4,616 12,704	Other planks, Sc.: United Kingdom British Possessions United States Total	- - - -	12,213 1,903 751,269 765,385
Other Foreign Countries Total	284,451	2,755	All other wood and timber: (a) United Kingdom British Possessions St. Pierre	· =	703 6,671 216
Containing more than 26% of spirit:	Gallons.		United States Total		3,501,488
United Kingdom British Possessions France Portugal Spain Italy China Japan United States Other Foreign Countries	17,117 10,387 3,969 37,110 73,480 7,098 33,242 9,859 10,781	26,607 2,797 5,260 52,401 81,131 3,791 6,071 4,708 8,063	Laths, Palings, Pickets, Staces, and Shingles: British Possessions United States Total		926 227,549 228,475
Total	203,984	190,851	Wool, Raw, except Noils: United Kingdom Australia Other British Possessions	Lbs. 4,058,405 176,616 75,973	726,590 26,564 7,933
Sparkling: United Kingdom France United States Other Foreign Countries	<u>-</u>	15,191 216,969 3,804 2,476	France Italy United States Argentine Republic Other Foreign Countries Total	853,533 55,142 1,611,601 381,629 96,440 7,339,369	217,235 10,275 258,248 60,556 12,284 1,319,785
Total	_	238,440	Nolls: (b) United Kingdom Belgium	=	154.684 9,794
Wood and Timber: Fence Posts and Railroad Ties: United States		ans 225	France United States Other Foreign Countries	=	32,337 8,928 1,171
United States	_	202,887	Тоты		206,914

⁽a) Including timeer squared or sided, but excluding laths, palings, pickets, staves and shingles.(b) The short wool which falls from the combs in worsted factories.

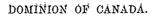
No. 29.—QUANTITIES and VALUE of PRINCIPAL ARTICLES (including BULLION and SPECIE) IMPORTED from VARIOUS COUNTRIES during the Year ended 30th June 1904—continued.

Articles, and Countries whence Amported.	Quantities.	Value.	Articles, and Countries whence Imported.	Quantițies.	Value.
Woollen Manufactures: Yarus: (a) United Kingdom Hong Kong	_	Dollars. 718,158	Woollen Manufactures— cont. Hosiery, Shirts and Underwar:		Dollars.
Germany Belgium United States	=	42,401 20,505 15,809	United Kingdom Germany France	_	1,138,778 90,654 19,757
Other Forcign Countries		4,122 801,000	Switzerland United States Other Foreign Countries		6,250 59,699 2,158
	ا م	v sprace tableton =	Total		1,317,296
Dress and Piece Goods: Cassimeres, cloths, and	Yards.		Shawls :		
docskins: United Kingdom	4,066,696	2,201,741	United Kingdom		85,397
Germany France	63,547 93,760	33,121 38,048	Hong Kong Germany		133 23,089
United States	9,942	6,393	Other Foreign Countries	-	4,319
Other Foreign Countries	2,907	914	Total		112,938
Total	4,236,852	2,280,217	ť.		
Coatings and Overcoat-	Yards,		Articles for the use of the Government, Army and Navy:		
ings: United.Kingdom	1,739,571	1,035,128	United Kingdom		1,498,762
Germany	15,134 15,627	10,906 4,281	British Africa Germany		130,658
France United States	692	343	Belgium	<u> </u>	274,296
Total	1,771,024	1,050,658	France United States		6,778 504,878
Total ,			Other Foreign Countries	_	2,784
Tweeds: United Kingdom Germany France	1'ards, 3,857,716 46,356 38,739	2,014,371 18,245 14,107	Total		2,418,161
Other Foreign Countries	6,769	3,050	Zinc (see " Metals").	1	ļ
Total	3,949,580	2,049,773	Bullion and Specie: Bullion: Gold:	1	
All other Dress and Piece Goods (including Flan- nel):			United Kingdom Newfoundland France	=	15 78 14
United Kingdom British West Indies	=	3,290,998 20	United States	· —	525,459
Germany Belgium France	<u>-</u>	165,095 13,172 736,071	Total		525,566
Switzerland		31,311 124,423	Silver :		
United States Other Foreign Countries	_	3,886	United Kingdom	_	277 319,119
Total		4,364,976	United States		
			Total	_	319,396
Total Dress and Piece Goods	_	9,745,624	Specie : United Kingdom Newfoundland	_	52,666 5,058
Ready-made Clothing (ex- cept Military and Naral):	Act of manager and action of		Other British Possessions United States	=	268 6,971,380
United Kingdom British Possessions	=	767,576 316 447,488	Total	_	7,029,372
France		14,574			
Switzerland United States	=	5,135 283,800	TOTAL VALUE OF		
Other Foreign Countries	_	3,444	IMPORTED (IN. Dollars.		11,803
Total	_	1,472,333	CLUDING BUL- LION AND SPECIE).	58,2	82,426

Note.—Conversions into £ sterling have been made at the rate of 4s, 11d, per dollar.

(a) Including yran spun from the hair of the alpaca or angora goat and mohair yarn.





Sol

No. 30.—QUANTITIES and VALUE of PRINCIPAL ARTICLES of DOMESTIC PRODUCE (including Bullion) Exported to various Countries during the Year ended 30th June 1904.

ARTICLES, AND COUNTRIES TO WHICH EXPORTED.	Quantities.	Value.	ARTICLES, AND COUNTRIES TO WHICH EXPORTED.	Quantities.	Value.
Agricultural Implements: United Kingdom British Africa Australia New Zealand Other British Possessions	= = = = = = = = = = = = = = = = = = = =	Dollars. 479,667 56,972 1,030,587 145,781 1,152	Beet: United Kingdom Newfoundland Other British Possessions Germany United States Other Foreign Countries	Lbs. 1,828,101 98,359 49,365 831,742 128,032 27,161	Dollar*. 161,013 7,520 4,865 69,611 10,361 1,923
Russia Sweden and Norway	_	113,162 13,791	Total	2,962,760	255,293
Denmark Germany Holland Belgiom France Spain Roumania United States Uruguay Argentine Republic Other Foreign Countries		13,230 126,645 20,057 12,057 12,057 298,844 15,888 21,415 26,837 24,939 138,283 14,524	Bioyoles (including parts thereof): United Kingdom Australia New Zealand Other British Possessions France Other Foreign Countries Total	-	921 202,250 30,535 1,015 10,978 6,497 252,199
	Tons.		Boots and Shoes of Leather:		
Asbestos: United Kingdom British Possessions Russia Germany Holland Relgium France Italy United States	(2,000 lbs.) 4,375 126 20 1,894 173 1,354 1,154 560 24,980	116,866 5,278 400 47,560 10,200 13,428 53,412 28,311 709,381	United Kingdom New Zealand New Zealand British West Indies Other British Possessione United States Other Foreign Countries	- - - - - - - -	5,620 15,840 76,514 11,970 7,468 26,954 7,750
Total	34,636	984,836		0.4.	
Ashes: Pot and Pearl: United Kingdom Belgium United States Total	Barrels, 600 23 309	27,766 1,025 7,042 35,838	Bran : United Kingdom British Africa " West Indies Newfoundland Germany United States Other Foreign Countries	Cwts. (100 lbs.) 152,648 865 16,477 9,301 55,823 311,545 3,382	117,606 745 16,760 9,607 32,189 195,066 2,391
All other kinds: St. Pierro United States	=	65,980 65,980	Total	550,036	374,364
Total	_	60,028	Butter :	Lbs,	}
Bacon (**o* also* "Hams") : United Kingdom British West Indies Other British Possessions Foreign Countries Total	Lbs, 123,943,777 73,673 38,164 4,984 124,060,598	12,590,669 7,480 4,620 752 12,603,521	United Kingdom British Africa Newfoundland British West Indies British Guana Germany Holland St. Pierre	22,979,617 83,950 466,157 543,723 24,051 165,060 54,500 144,137	4,400,774 16,417 88,422 127,790 6,412 25,644 8,175 26,598
Bark for tanning : United States	Cords. 14,967	66,903	Japan United States Foreign West Indies Other Foreign Countries	24,783 31,416 32,235 18,372	6,027 6,497 6,654 4,745
Bark, Hemlook (Extract of): United Kingdom British Possessions France	Barrels, 5,856 205 220	64,380 2,640 2,640	Total	24,568,001	4,724,155
Total	5,781	69,660	Cheeso: United Kingdom British Africa	Lbs. 233,299,338 67,709	24,099,004 7,559
Beans: United Kingdom British Possessions United States Cuba Other Foreign Countries	Bushels. 3,561 2,846 65,782 8,178 3,530	5,988 4,757 102,470 15,120 5,122	Australia	14,198 214,803 285,824 21,513 84,608 89,723	6,247 21,751 34,253 4,016 5,386 6,347
Total	88,897	133,457	Total	233,980,716	24,184,566

No. 30.—QUANTITIES and VALUE of PRINCIPAL ARTICLES of DOMESTIC PRODUCE (including Bullion) Exported to various Countries during the Year ended 30th June 1904—continued.

Articles, and	_	_	ARTICLES, AND	_	
COUNTRIES TO WHICH EXPORTED.	Quantities.	Value.	COUNTRIES TO WHICH EXPORTED.	Quantities.	Value.
Clothing and Wearing Apparel:		Dollars.	Eggs: United Kingdom	Doz. 5,679,048	Dollars, 1,036,035
United Kingdom	=	26,161 6,652	British Possessions St. Pierre	46,376 24,505	7,795 3,925
Newfoundland British West Indies	_	44,100 6,062	United States		5,641
Other British Possessions United States	1111111	5,588 44,575	Total	5,780,316	1,053,396
Mexico Other Foreign Countries	_	5,777 4,240			
Total		[143,155	Fish:		
			Fresh Lobsters:	Barrels. 66	435
	Tons.		United States	83,937	384,100
Coal: United Kingdom	(2,000 lbs.) 14,120	50,523	Total	34,003	384,544
British Africa Newfoundland	9,795 156,581	28,824 411,554	10001		,
British West Indies ,, Guiana	16,007 1,210	78,986 5,451			1
Sweden and Norway France	46.246 2,341	143,593 9,260	Other Fresh or Frozen fish : United Kingdom	-	50,427
St. Pierre Hawaii United States	13,552 1,466	34,989 5,864	British Possessions Germany United States	_	2,513 6,942
Guba	1,382,693 1,635	3,565,910 8,045	United States Other Foreign Countries	_	1,676,614 89
Other Foreign Countries	1,646,505	3,661	Total		1,736,615
Total	1,010,000	4,816,660	Total		
Coke:	Toux. (2,000 lbs.)	N=0.015	Pickled Herring:	Barrels.	9 969
United States	66,735	258,017	United Kingdom British West Indies		3,393 141,338
Copper, fine, contained			Guiana Other British Possessions	516	6,359 2,138 104,331
in Ore, Matte, Regulus, &c.: United Kingdom	J.lix.		United States Porto Rico	31,291 7,679 6,710	28,505 18,973
United Kingdom United States		63,699 4,415,075	Other Foreign Countries		10,513
Total	44,491,221	4,478,771	Total	89,896	308,037
Cordage, Rope, and		измент францу посмент положение то из положение	Pickled Mackerel:	Barrels.	
Twine: United Kingdom	_	35,132	Australia British West Indies	1	6 23,154
British West Indies Other British Possessions		25,262 8,683	Guiana United States	584 31,259	5,691 330,179
United States Other Foreign Countries	_	417,071 924	Porto Rico Other Foreign Countries		11,061 3,062
			Other Foreign Countries		
Total		517,072	Total	36,252	373,153
	-		,		
Cotton Manufactures: United Kingdom	_	67,459	Dry Salted Cod, Haddock,	Crots.	
British Africa Australia	_	22,686 99,336	Ling, and Pollock: United Kingdom	(100 lbs.) 23,169	89,672
New Zealand Newfoundland	_	99,336 38,148	British West Indies Guiana	141,274 40,625	637,191 165,157
British West Indies Other British Possessions	=	7,780 2,215	Other British Possessions Dutch Guiana	3,422 4,971	11,913 17,696
Germany China		5,259 65,133	Portugal	14,749 30,008	67,929 137,939
Japan United States	=	15,017 24,407	United States	148,380 71,406	624,281 275,410
Cuba Mexico	=	8,287 26,205	Porto Rico	67,606 12,349	332,911 61,602
Central American States Vonezuela	= .	9,917 23,699	Central American States Republic of Colombia	1,907 2,924	9,693 14,629
Other parts of South	-	38,106	Brazil Other Foreign Countries	60,934 4,416	293,074 16,830
Other Foreign Countries		16,321	Total	628,040	2,755,927
rotal		569,281	Total!	n28.040 i	4.100.741



No. 30.—QUANTITIES and VALUE of PRINCIPAL ARTICLES of DOMESTIC PRODUCE (including Bullion) Exported to various Countries during the Year ended 30th June 1904—continued.

ARTICLES, AND COUNTRIES TO WHICH EXPORTED.	Quantities.	Value.	ARTICLES, AND COUNTRIES TO WHICH EXPORTED.	Quantities.	Value.
Fish—cont. Lobsters: Canned: United Kingdom British Possessions Sweden and Norway Denmark	Lbs. 3,784,611 40,547 234,706 141,504	Dollars. 908,617 6,950 63,001 36,070	Fruit: Canned or Preserved: United Kingdom British Possessions United States Other Foreign Countries		Dollars. 320,418 12,101 22,534 3,889
Germany Holland Belgium France United States Other Foreign Countries	242,486 25,400 254,520 2,298,665 3,656,487 4,993	66,559 6,995 61,526 587,084 781,737 1,277	Total Apples, dried: United Kingdom	Lbs. 578,720	358,942
Total	10,683,919	2,519,816	British Possessions Germany Holland United States Other Foreign Countries	58,806 3,673,734 2,163,338 411,953 64,840	2,900 194.168 117,726 24,379 3,985
Canned: United Kingdom Australia New Zealand Fiji Other British Possessions	Lbs. 12,216,045 1,534,140 354,217 214,471 104,355	1,533,060 140,141 30,008 13,033 5,964	Total	6,981,391	368,697
Japan Other Foreign Countries	1,230,850 71,325 15,725,897	1,772,126	Apples, green or ripe: United Kingdom Nowfoundland Other British Possessions Germany	Barrels. 1,513,744 16,811 2,431 20,692	4,379,826 44,624 6,378 49,323
Pickled: United Kingdom British Possessions Japan United States	Barrels. 120 688 13,071 1,387	1,727 8,330 40,337 21,466	Holland	3,416 2,649 21,897 14,899 2,072 1,598,614	5,846 7,973 57,672 34,579 4,672
Other Foreign Countries Total	15,588	5,628 77,488	Furnituro (see under		
Flax : Belgium United States	Cwts. (100 lbs.) 8 27,775	40 271,473	"Wood and Timber"). Furs: Produce of Animals (not dressed):		
Total	27,783	271,513	United Kingdom Germany Belgium	=	1,409,778 16,451 35
Flour and Meal: Oatmeal: United Kingdom Newfoundland Other British Possessions Sweden and Norway Denmark Gernany United States	Barrels. 174,277 4,934 353 8,508 4,214 2,428 9,366 384	644,219 18,114 1,353 32,666 15,890 8,262 34,654 1,529	France	=	75,792 595,377 2,097,433
Total	201,464	756,687	United States Total		2,860
Wheaten Flour: United Kingdom British Africa Australia	Rarrels. 940,040 165,261 13,148 7,961 228,984 49,007 26,058 5,651 21,589 18,092	3,568,430 632,348 45,893 28,253 930,921 204,201 102,161 18,050 95,463 61,609	Gold bearing Quartz, Dust, Nuggets, &c.: United Kingdom China United States Total	-	100 1,730 18,713,709
Deumark	9,445 3,221 1,783 14,672 2,508 43,296 40,958 2,926	36,152 11,563 8,264 59,123 9,058 140,815 164,862 12,180	Grain: Barley: United Kingdom British Possessions Holland Belgium United States Other Foreign Countries	Bushels, 703,166 4,310 72,513 181,172 86,175 10,334	330.401 1,643 32,878 81,043 39,036 4,436
Total	1,587,600	6,129,226	Total	1,057,670	489,437

No. 30.—QUANTITIES and VALUE of PRINCIPAL ARTICLES of DOMESTIC PRODUCE (including Bullion) Exported to various Countries during the Year ended 30th June 1904—continued.

	1	1	1	1	1
ARTICLES, AND COUNTRIES TO WHICH EXPORTED.	Quantities.	Value.	ARTICLES, AND COUNTRIES TO WHICH EXPORTED.	Quantities.	Value.
Grain—cont Buckwheat: United Kingdom British Africa Germany Holland Belgium United States	Bushels. 284,078 7,898 101,312 8,426 22,991 15,934	Dollars. 154,121 5,066 51,857 5,055 10,375 7,555	Hides, Skins (other than Fur) and Sheep Pelts: United Kingdom Newfoundland Holland United States Other Foreign Countries	=	Dollars, 280,788 2,642 12,799 1,776,818 4,652
Total	440,639	231,029			2,077,729
Onta: United Kingdom British Africa New Zealand Newfoundland British West Indies Guiana Belgium United States Cuba	Bushels, 3,607,938 38,654 5 302,583 390,137 40,079 42,030 189,037 65,471	1,213,413 14,990 6 112,125 140,460 15,272 12,301 62,333 25,070	India-rubber: Manufactures: United Kingdom Australia New Zealand New foundland Other British Possessions United States Other Foreign Countries	1111	39,378 31,583 24,445 11,376 1,755 9,994 6,536
Other Foreign Countries Total	19,307	7,134	Scrap and all other India-		- :
Rye: United Kingdom	4,695,241 Bushels, 45,317	24,089	ruhber: United Kingdom United States Cuba	Lbs. 4,900 1,346,726 1,500	1,665 70,736 63
British Africa United States Other Foreign Countries	20,319 33,783	9,800 19,992	Total	1,353,126	72,461
Total	2,091	1,021 54,902	Iron and Steel: Iron Orc: United Kingdom	Tonz. (2,000 lbz.) 4,802	7,240
Wheat: United Kingdom British Africa Australia	Bushels, 16,346,793 110,306 8,001	13,106,081 88,985 8,000	United States Total	229,048	572,643 579,883
Other British Possessions Holland Belgium Japan United States Total	13,134 21,137 267,646 749 11,262	11,583 16,910 224,410 602 8,780	Pig Iron: United Kingdom Newfoundland United States Other Foreign Countries	Tons. (2,000 lbs.) 12,634 215 3,397 228	118,142 3,229 34,206 4,650
			Total	16,474	160,227
Gypsum or plaster, orude: British Possessions United States	Tons. (2,000 lbs.) 530 272,123 272,653	856 298,416 299,272	Scrap: United Kingdom Hoiland United States	Cwts. (100 lbs.) 13,053 1,172 93,288	6,943 673 61,931
Hams (see also " Bacon") :	Lbs.		Total	107,813	69,597
United Kingdom British Possessions Foreign Countries Total	3,772,908 106,262 4,735 3,883,905	406,051 12,097 592 418,740	Steel and manufactures of: United Kingdom British Africa Australia New Zealand	=	123,459 22,176 22,706 8,697
Hay: United Kingdom British Africa Newfoundland British West Indies British Guiana	Tons. (2,000 lbs.) 104,853 1,103 3,423 2,294 80	974,678 13,958 39,900 24,013 1,009	New Zealand New foundland Other British Possessions United States Other Foreign Countries Total	-	12,578 5,249 809,431 11,953
Portugese Africa St. Pierre	2,014 838 103,099 1,944 226	20,140 10,457 793,627 17,300 2,623	Lard: United Kingdom Newfoundland British West Indies Foreign Countries	Lbs. 441,539 48,639 3,339 419	40,228 5,114 236 39
Total	219,874	1,897,730	Total	493,936	45,617
•	i		1	1	1



No. 30.—QUANTITIES and VALUE of FRINCIPAL ARTICLES of DOMESTIC PRODUCE (including Bullion) Exported to Various Countries during the Year ended 30th June 1: 64—continued.

Lead, Metallic, contained in Ore, &c.: United States Leather: Sole: United Kingdom Newfoundland British West Indies Other British Possessions Belgium	Lbs. 16,153,208	Dollars. 346.743	Machines and Ma-		
Sole: United Kingdom Newfoundland British West Indies Other British Possessions			chinery: Sewing Machines: United Kingdom	No. 29	Dollars. 541
Newfoundland British West Indies Other British Possessions	Lbs. 7,501,545	1,585,174	British Possessions Belgium United States Mexico	35 50 443 452	805 667 11,098 7,352
United States Other Foreign Countries	7,501,545 199,035 38,609 5,232 264,642 117,727 10,500	40,159 8,120 1,125 71,901 24,838 2,301	Total Type-writers:	1,009 .Vo.	20,663
Total	8,137,290	1,783,621	United Kingdom British Possessions Belgium France	3,363 5 900 207	111,600 411 27,136 6,211
Upper: United Kingdom Newfoundland Other British Possessions Foreign Countries	1,535	182,936 5,697 1,410 1,015	Other Foreign Countries Total	4,611	5,523 150,914
Total	621,787	191,058	All other Machinery: United Kingdom British Africa Australia		99,765 22,799 55,816
Other, Unmanufactured: United Kingdom Newfoundland Other Eritish Possessions United States Other Foreign Countries	128,124 3,822 316,171	147,556 31,918 1,101 41,626 3,768	Newfoundland Other British Possessions Germany United States South America Other Foreign Countries	=	40,455 10,209 7,396 81,081 11,211 18,278
Total	1,122,714	225,969	Total		350,040
Live Stock: Heree: United Kingdom Newfoundland Other British Possessions St. Pierre United States	49t 137	26,900 37,265 15,105 130 322,207	Meats, Canned: United Kingdom British Africa Other British Possersions Foreign Countries	Lbs. 23,021,794 376,746 23,211 32,003	2,299,963 37,749 2,466 2,853
Total	2,395	401,607		20,100,101	2,343,031
Horsed Cattle: United Kingdom British Africa Newfoundland Other British Possessions Holland Belgium St. Pierro United States Other Foreign Countries	598 2,286 26 704 1,012 920 3 517	10,046,651 36,285 84,384 1,310 49,280 63,305 15,904 119,912 7,580 10,424,671	Milk and Cream, Condensed: United Kingdom British Africa Newfoundland Other British Possessions China Philippine Islands Other Foreign Countries Total		30 103,437 5,918 1,848 20,262 12,066 6,653
Sheep: United Kingdom Vewfoundland British West Indies	.Vo. 123,799 2,839 1,228	721,358 9,931 7,468	Mica : United Kingdom United States Other Poreign Countries	Lbs. 268,889 595,558 880	68,215 145,345 100
Other British Possessions Beignum St. Pierre	151 900 2,113	638 5,400 5,500	Total	865,327	213,660
Total	233,023	794,822 1,545,117	Musical Instruments: Organs: United Kingdom British Africa Australia	No. 3,611 219 182	200,838 12,674 12,477
Suine: British Possessions United States Other Foreign Countries	.No. 54 1,070 227	397 23,544 1,794	Australia	404 27 277 157 135	20,099 2,556 12,809 10,071 7,582
Total	1,351	26,035	Total	5,012	279,106

No. 30.—QUANTITIES and VALUE of PRINCIPAL ARTICLES of DOMESTIC PRODUCE (including Bullion) Exported to various Countries during the Year ended 30th June 1904—continued.

ARTICLES, AND COUNTRIES TO WHICH EXPORTED,	Quantities.	Value.	ARTICLES, AND COUNTRIES TO WHICH EXPORTED.	Quantities.	Value.
Nickel, fine. contained in Ore, Matte, or Speiss: United Kingdom France United States	<i>Lbs.</i> 2,307,538 80 11,922,355	Dollars. 292,036 15 915,256	Potatoes: United Kingdom Fiji Newfoundland British West Indies	Bushels. 4,969 172 54,937 131,022	Dollars, 1,689 100 20,028 75,393
Total	14,229,973	1,237,307	,, Guiana St. Pierre United States Cuba Other Foreign Countries	55,016 20,460 1,451,070 379,897 5,977	32,108 6,792 742,537 288,750 4,740
Oil Cake: United Kingdom British Possessions Holland Belgium	Cucts. (100 Lbs.) 212,335 316 2,917 13,354	269,015 321 3,534 13,354	Total Poultry, dressed or un-	2,106,520	1,172,137
Total	258,952	286,254	dressed: United Kingdom British Africa Nuwfoundland Other British Possessions	=	107,509 10,350 5,444 1,549
Ore, Iron (see under "Iron and Steel").			St. Pierre United States		257 15,105
Papor: Wall Paper: Australia New Zealand Newfoundland Other British Possessions United States	Rolls. 181,470 188,135 159,422 14,595 16,340	15,694 19,424 10,515 1,405 2,100	Total Seeds, Clover and Grass: United Kingdom Now Zealand Nowfoundland		552,354 62,705 19
Total All other Paper:	559,962	49,138	Denmark Germany France United States Other Foreign Countries	_ _ _ _	32,511 352,526 21,587 386,561 6,401
United Kingdom	-	447,536 7,667 367,055 23,930 29,026 13,013 775	Total	_	1,414,961
United States Mexico South America Other Foreign Countries	<u>-</u>	160,563 8,724 23,035 2,266	Ships sold to other Countries: Russia Sweden and Norway St. Pierre Italy	No. Tons. 2 2,437 2 1,497 1 26 2 2,434	21,906 10,607 704 15,327
Total	-	1,083,620	United States Total	9 6,480	1,625 50,165
Peas: United Kingdom British Africa Australia Newfoundland British West Indies Guiana	Hushels. 725,252 19,318 299 21,104 70,806 52,825	525,102 16,241 445 19,777 77,994 59,017	Silver, Metallio, con- tained in Ore, Con- centrates, &c.: China United States	<i>Oza.</i> 69,903 3,128,145	39,146 1,826,3 - 2
Holland France United States Other Fereign Countries	45,106 53,495 200,681 14,845	35,406 144,951 241,874 12,961	Total	3,198,048	1,865,528
Total	1,203,734	1,133,268	Spirits: Vhiskey: United Kingdom British Africa Australia	Gallons. 14,615 2,478 2,300	47,949 8,726 7,610
Pork: United Kingdom British Africa Nowfoundland Other British Possessions United States Other Foreign Countries	Lls. 188.512 3,036,252 667,677 187,804 133,807 73,019	23,851 334,539 54,948 9,803 18,055 5,311	Other British Pessessions Philippine Islands United States Mexico Central American States South America Other Foreign Countries	3,714 3,301 131,776 5,281 4,643 2,996 4,995	11,306 10,691 428,149 17,901 15,676 9,560 16,129
Total	4,259,071	446,507	Total	179,099	570,697

No. 30.—QUANTITIES and VALUE of PRINCIPAL ARTICLES of DOMESTIC PRODUCE (including Bullion) Exported to various Countries during the Year ended 30th June 1904—continueá.

ARTICLES, AND COUNTRIES TO WHICE EXPORTED.	эп	Quantities.	Value.	ARTICLES, AND COUNTRIES TO WHICH EXPORTED.	Quantities.	Value.
Sugar, Maple :	i	Lbs.	Dollars.	Wood and Timber—cont.	Cords.	Dollars.
United Kingdom Newfoundland		44,801 570	2,091 57	Firewood: British West Indies	10	20
United States	:::	1,799,710	138.850	St. Pierre	23	54
Other Foreign Countr	ies	140	13	United States	30,553	71,887
Total		1,815,224	141,011	Total	. 30,586	71,961
Curnips : United Kingdom		Bushels.	82	Joists and Scantling: United Kingdom		368,433
British Possessions St. Pierre	:::	8,838 2,819	2,058 471	British Possessions		$\frac{219}{113,428}$
United States		2,819 1,327,878	161,409	Uruguay	. 435	6,537
Total		1,340,218	167,020	Argentine Republic Other Foreign Countries	1,974	28,791 7,400
t . I I mt. I .				Total	. 49.744	521,838
Vood and Timber: Birch (Square): United Kingdom		Tons, (40 cub, ft.) 10,891	108,023	Laths:	M.	F 107 A
United States		100	1,252	Australia	. 1,817	11,987
Total		10,991	109,275	Other British Postession United States		1,275 710,717
				Other Foreign Countries.		4,070
Deals and Deal Ends: Deals, Pinc:		Std. Hund.		Total	. 353,698	728,019
United Kingdom		51,176	2,740,702			
British Africa United States	***	2,821 2,070	128,476 99,594			
Other Foreign Countr	ios	140	6,932	Palings and Pickets:	. 2,690	28,886
Total		56,210	2,975,614	United Kingdom	. 100	1,100
				Spanish Africa	101 5,815	1,908 76,896
Deals, all other:		Std. ilund.		1	8,736	107,890
United Kingdom British Africa		203,331 179	7,210,740 7,213	10		
Australia	•••	2,172	96,007			
British West Indies Other British Posses	sions	314 221	12,755 8,033		Tons.	
France	•••	5,647	190,828	Oak (Square): United Kingdom	(40 cub. ft.) 8,000	226,289
Portugal Spain	•••	1,047 1,744	36,005 77,202	United States	1 1111	470
United States South America	•••	7,593 514	260,145 18,082	Total	8,053	226,759
Other Foreign Count	ries	77	3,434		1	-
Total	•••	222,842	7,920,444	Piling: United States		91,715
Deal Ends:		Std. Hund,				
United Kingdom	•••	10,763	393,386		·	
British Possessions United States	•••	42 256	1,419 6,679	Pine (Logs): United Kingdom		6,298
Other Foreign Countr	ies	212	5,605	27 1 2 21	1,613	21,008
Total	•••	11,273	407,089	Total	1,960	30,306
Total, Deals and	Deal	Std. Hund.	17 But 148		7	. 43 .
Ends	•••	290,323	11,803,147		Tones.	
				Pine, Red (Square): United Kingdom	(40 cub. ft.) 1,052	19,450
Elm (Lugs):		M. Feet.	,,,,,,	P 10 1 1 1 1 1 1 1 1 1 1 1 1 1 1 1 1 1 1	689	13,935
United Kingdom United States	***	1,182 584	11,551 4,968	m 1	1 211	99 992
Total	•••	1,766	16,519	Total	1,741	33,385
		- 7	-		Tons.	
Elm (Square) :		Tons. (40 cub. ft.)		Pine, White (Square):	(40 cub. tt.)	
United Kingdom	•••	6,701	154,816	United Kingdom	53,989	1,506,040 17,385
British Possessions France	•••	70 178	1,570 3,350	B was a Managara	116	7,981
Total	•••	6,949	160,036	-li	55,013	1,530,506

No. 30.—QUANTITIES and VALUE of PRINCIPAL ARTICLES of DOMESTIC PRODUCE (including Bullion) Exported to Various Countries during the Year ended 30th June 1904—continued.

ARTICLES, AND COUNTRIES TO WHICH EXPORTED.	Quantities.	Value.	ARTICLES, AND COUNTRIES TO WHICH EXPORTED.	Quantitics.	Value.
Wood and Timber—cont. Planks and Boards: United Kingdom British Africa Hong Kong Australia Fiji British West Indies	M. Feet. 89,232 15,894 835 7,698 1,657 11,535	Dollar*. 1,616,397 242,867 11,594 102,694 22,661 165,585	Wood and Timber—cont. Starcs and Headings: United Kingdom British Possessions United States Other Foreign Countries Total	= = = =	Dollars. 47,735 5,138 145,064 9,553
Guianu Other British Possessions Belgium St. Pierre Madeira Spanish Possessions in Africa China Japan United States Cuba	2,386 429 850 2,162 1,014 1,739 5,141 2,581 594,871 9,565	38,995 5,687 15,149 29,085 20,474 34,740 65,444 41,688 8,905,259 140,840	Manufactured: Doors, Sashes, and Blinds: United Kingdom British Africa Other British Possessions United States Other Foreign Countries		153,567 24,413 220 3,364 5,994
Porto Rico Peru Chili Brazil Uruguay Argentine Republic Other Foreign Countries	2,857 1,806 14,601 4,346 2,875 49,550 780	41,764 22,395 209,210 59,595 43,185 862,296 16,308	Furniture, Household: United Kingdom British Africa , East Indies Australia New Zealand Newfoundland British West Indies United States		168,745 40,897 25,5 28,222 25,824 27,148 14,393 22,542
Shingles: British West Indies Other British Possessions United States Other Foreign Countries Total	M. 17,750 1,112 814,350 827 834,039	28,336 1,934 1,679,625 1,293 1,711,238	United States Cuba Other Foreign Countries Total Wood (in blocks or otherwise): United States		8,933 3,218 340,251 1,788,049
Shooks: United Kingdom British West Indies Other British Possessions Spanish Possessions in Africa United States Mexico Argentine Republic Other Foreign Countries	= - - = - - -	196,496 16,043 1,072 14,576 53,150 17,582 35,393 8,649	Wood Pulp: United Kingdom Australia Belgium France China Japan United States Total		548,720 1,367 21,531 375 8,574 21,065 1,807,442 2,409,074
Sleepers and Railroad Ties: United Kingdom British West Indies United States Total	Nu. 18,072 500 792,051 810,623	5,405 100 183,326 183,681	Wool: United Kingdom British Possessions St. Pierre United States Total Bullion: (a)	Lbs. 472,375 3,652 40 1,299,362 1,775,429	76,131 750 10 229,395 306,289
Spruce (Logs): Newfoundland United States Total	M. Fect. 32 6,092 6,124	324 68,786 69,110	TOTAL VALUE OF ALL APTICLES OF DOMESTIC PRODUCE EXPORTED (INCLUDING BULLION).	198,41 40,78	4,439 5,190

Note.—Conversions into £ sterling have been made at the rate of 4s. 1\frac{1}{3}a. per dollar.

(a) See under "Gold" and "Silver."



No. 31.—RATES and AMOUNT of CUSTOMS DUTIES levied on PRINCIPAL DUTIABLE ARTICLES IMPORTED during the Year ended 30th June 1904.

PRINCIPAL DUTIABLE ARTICLÈS.	RATES OF DUTY LEVIED DURING THE YEAR ENDED 30TH JUNE 1901. (a)	AMOUNT COLLECTED.
IMPORT DUTIES.		<u> </u>
Bacon and Hams, Shoulders and Sides Beer, Ale, and Porter p	per lb. 2 cts. rr gall. In bottles 24 cts.: other 16 cts. ad val. 30%.	Dollars, 64,208 117,632 47,383
Books	Novels &c. 20°, ad val.: other, part 10°, ad val. part Free. Old and scrap; bolts, bars and rods, not less than 6 feet in length unmanufactured, strips, sheets, or plates not polished.	99,154
Brass, and manufactures thereof	planished or coated; tubing, not less than 6 fect in length, not polished, bent, or otherwise manufactured, Free; plain wire 10%, ad val.; woven and twisted wire 25% ad val.; other wire 20%, ad val.; screws 35%, ad val.; other 30% ad val. (c)	200,618
Brushes	ad ral.	68,676
Butter	ad val. 25%, 4 cts. (Butterine prohibited.)	19,208
Buttons a	Papier-maché shoe buttons, Free; other	113,263
	d val. shoe buttons and pantaloon buttons wholly of metal, 25°_{o} ; all other, 35°_{o} , $12\frac{1}{2}$ cts.	290,778
Clocks and Watches (including parts and keys) a	Watch actions, movements and filled gold	202,728
Coal and Coal Dust	Bituminous (except slack). 53 ets. per ton of 2,000 lbs.; bituminous slack, such as will pass through a half-inch screen, 20° lo ad eal.; but not to be over 13 ets. per ton of	2,207,479
Cotton Manufactures :	2000 lbs.: other kinds, Free.	J
Piece goods	md val. White or grey, bleached or unbleached, 25%, (printed, dyed, or coloured, 35%,; printed, dyed, or coloured, 35%,; duck, white or grey, 221%,; jeans, sateens and coutils when imported by corset or dress stay makers for use in their own factories, 20%,; velvets and velveteens, 30%.	2,030,632
Other (except Cuffs and Collars and Sail Canvas)	Clothing, 35%; other cotton goods, part, Free; part, 15% to 35%	
Cuffs and Collars of cotton, linen, xylonite,	35%	63,803
xyolite or celluloid Curtains and shams made up	17	166,718
Earthen and China Ware (a)	Drain-pipes, chimney-tops, &c., and tiles, 35%; unglazed drain tiles, 20%; other	418,223
Electric apparatus (not including glass shades and metal fittings for electric light)	" 35°/ ₂ : unglazed drain tiles, 20°/ ₃ : other 30°/ ₂ Glass bulbs for electric light, 10°/ ₂ : carbons over 6 inches in diameter 15°/ ₂ : other carbons, 35°/ ₂ : machines for treating iron ores, Free; other, including telegraph and telephone instruments, 25°/ ₂	600,425
Electro-plated ware and Silverware Fancy Goods :	Communion plate for the use of churches, Free; other, 30%	107,969
Braids, bracelets, cords, fringes, tassels, &c. Feathers, fancy Flowers, artificial	Bullion or gold fringe, Free; other, 35%, Undressed, 20%, other, 30%, 25%,	238,207 91,704 44,755
Laces, lace collars and similar goods, lace nets	35 /	436,823
and nettings of whatever material Toys and Dolls	357	106,523
flour:	Constantial bound (CO. Service 1.)	
Wheat	, 60 cts. per barrel (if damaged by water in transit, 20% ad ral.)	(a) 24,509
Fruit: Dried: Currants and Raisins	ner lb. 1 ot.	216,559
Dates, Figs and Prunes	Prunes, 1 ct. per lb.; Dates and Figs, 25%	82,916
Oranges, Lemons and Limes	ad ral. In boxes not exceeding 2½ cubic feet, 25 c/s. per box; in ½ boxes not exceeding ½ cubic feet, 13 c/s. per half box; in barrels, 55 c/s. per barrel; in other packages	143,486
Furnitura(h)	10 cts, per cubic foot holding capacity; in bulk, \$1 50 cts, per 1,000.	179.000
	ad val. 30%	172,086
Fur Skins a	d vál. Not dřesšéd in any manner, Free; other, 15%	137.070

⁽a) See note (a) to this Table for regulations respecting the British Preferential and Surtax Tariffs, p. 558.

(b) If the property of settlers, and having been used by them for at least six months before removal to Canada, Irec.

(c) Cups, being rough blanks, for the manufacture of paper shells or cartridges, brass trimmings for bedsteads, wire for the manufacture of boots and shees, and umbrella ribs, caps, &c., when imported by manufacturers of these articles for use in their own factories, free.

(d) Cotton yarn, polished or glazed, when imported by manufacturers of shoe laces, for use in their own factories, and No. 40, and finer free.

(e) Exclusive of the duty collected on damaged flour.

No. 31.—RATES and AMOUNT of CUSTOMS DUTIES levied on PRINCIPAL DUTIABLE ARTICLES IMPORTED during the Year ended 30th June 1904—continued.

PRINCIPAL DU	TIABLE ARTICLE	s.	RATES OF DUTY LEVIED DURING THE YEAR ENDED 30TH JUNE 1904. (a)	AMOUNT COLLECTED.
IMPORT 1	DUTIES—cont.			
Glass and manufactures t Plate glass (b)	hereof:	ad val.	Bent, and German looking-glass, 20%; rough rolled, 30%; sheets not exceeding 25.81. ft. and not beyelled, 25%; other, 35%	Dollars.
Window glass (common Lamp shades and glo electric light) Table ware (cut, presse Other (c)	bes (except bulb		20% to 7th June, 1904, then, 15%.	466,988
Gloves and Mitts of all ki	inds	19	35°/ ₅	321,312
Grain:				
Indian corn		{	For purposes of distillation, 71 cts. per bushel; other, Free.	83,432
Rice		per lb.	Uncleaned, unhulled, or paddy, ½ ct.; cleaned, ½ cts. (d)	231,566
Hats, Caps, and Bonnets excluding Fur Caps, Fur Caps, Hats, Muffs,	&c.)	s, but {	30°/ ₅ 30°/ ₆	563,400 34,972
India-rubber and Gutta tures thereof	··· ··· ···	ufac-	Crude or unmanufactured, Free; manufactured, waterproof clothing, mats, matting, packing, clastic, and hose, 55%, ad val.; other, part Free; part 25%, ad val.	284,576
Iron and Steel and manu Pig iron Iron bars Railway bars or rails (per Ton	(2,000 lbs.) ad val.	\$2 50 cts. Hammered, 30% ad val.: puddled, \$2 per ton (2,000 lbs.); other, \$7 per ton (2,000 lbs.).	
Hardware and tools (f)	}	Hardware, 30%, knife blades or blanks, 10%, spades and shovels, 35%; other tools, 25% and 30%	
-	•	" }	tools, 25% and 30%	
Machines and Machines Sewing machines (f		" ; ; ;	30°/o; attachments, Free. Printing, &c., 10°/o (g); agricultural, 20°/o and 25°/o; fire engines and locomotives, 35°/o; machinery for the manufacture of bectroot sugar, Free; smelting, mining, and reducing, generally Free; other, 25°/o and 30°/c (b)	7,081,402
Wire (i) All other iron and ste		"	Barbed and fencing, Free; wire cloth or wove wire, wire netting, and wire covered with cotton, linen, silk, &c., 30%; wire rope, stranded or twisted wire, and uncovered cable, 25%; other, 20% and 35%. According to class	
Jewellery (not including		ones) "	30%	959 970
Lamps, Side Lights, Lam Fixtures for Gas, Coal, (of Metal)	terns. Chandeliers	. and \	30%	258,970 185,356
Leather: Sole leather		n	15% Upper (dressed, waxed, or glazed), 17½%;)
Other kinds		" \\	inpanned and morocco, $25^{\circ}/_{\circ}$; glove, $10^{\circ}/_{\circ}$, (j) ; harness leather and chamois skin, $171^{\circ}/_{\circ}$; other, $15^{\circ}/_{\circ}$ (k)	
Leather Manufactures:		Ĺ	1	447,404
Boots and shoes		" (Harness and saddlery, 30%; other, 20%	1
Other		n {	to 35%	
Linen Manufactures : Thread and piece goods		ad ral.	Sheeting, 30°/5; other, 25°/6	156,761
Damask and towels		"	308/	177,864
Handkerchiefs		"	35°/°	46,234

⁽a) See note (a) to this Table respecting the regulations under the British Preferential and Surtax Tariffs, p. 558.
(b) Plate glass, not be velled, in sheets not exceeding 7 sq. ft. each, 10° lo et al., and the same exceeding 7 sq. ft., but not exceeding 25 sq. ft. each, 25° lo at ral. from Sth June, 1904.
(c) Glass cut to size for the manufacture of dry plates for photographic purposes imported by manufacturers of such dry plates for use only in their own factories, Free, from 8th June, 1904.
(d) If imported by makers of rice starch for use in their factories, \(\frac{3}{4}\) cent per lh.
(e) Steel rails for railways, weighing not less than 45 lbs. per lineal yard, provided that they are not for use for railways for private purposes or for street railways and tramways, Free.
(f) If the property of settlers, and having been used by them for at least six months before removal to Canada, Free.
(g) Printing presses, of a kind not made in Canada, of not less value than \(\frac{5}{1}\),500 each, Free, from 8th June, 1904.
(h) Machinery for the manufacture of rifles for the Government of Canada, charcoal-making machinery, and, from 8th June, 1904, machinery of a class or kind not made in Canada for well-drilling and for the manufacture of linen and brass goods, Free.
(i) Crucible cast steel wire, wire rigging for ships and certain kinds of wire imported by manufacturers for use only in their own factories in the manufactures for use in their own factories, wire fencing, dress stays, and crinoline or corset wire, Free.
(j) When imported by glove manufacturers for use in their own factories.
(k) Raw-hide centres and textile leather when imported by whip manufacturers for use in their own factories, Free.

No. 31.—RATES and AMOUNT of CUSTOMS DUTIES levied on PRINCIPAL DUTIABLE ARTICLES IMPORTED during the Year ended 30th June 1904—continued.

PRINCIPAL DUTIABLE ARTICLES.	RATES OF DUTY LEVIED DURING THE YEAR ENDED 30TH JUNE 1901. (a)	Amount Collected.
IMPORT DUTIES—cont.		
ive Stock : Horned Cattle Horses	If for the improvement of stock, Free; otherwise, 20% ad val.	$ \begin{cases} Dollars, \\ 82,453 \\ 173,889 \\ 39,606 \end{cases} $
Medicines, Proprietary ad ral.	In liquid form and containing alcohol, 50%,; other, 25%, Cocoanuts, imported direct by vessel from	135,567
Tuts, edible (b)	place of growth, 50 cts. per 100; other cocoanuts, \$1 per 100; almonds, walnuts, brazils, pecans, and shelled pea nuts, 3 cts. per lb.; other, shelled, 5 cts. per lb.; not shelled. 2 cts. per lb.;	225,313
Dils: Lubricating	Composed of petroleum, costing under 25 cts. per gall., 5 cts. per gall. to 7th June, 1904, then 21 cts. per gall.; other, 25% ad val. to 7th June, 1904, then 20% ad val.	123,147
Coal, kerosene, naphtha, petroleum, and products thereof (c)	For illumination, costing more than 30 cts. per gall., 25% ad val. to 7th June 1901, then 20% ad val.; other, 5 cts. per gall. to 7th June. 1904, then 2½ cts. per gall.	1,001,736
Cotton seed (crude and refined) ad ral. Linseed (raw.or boiled) ,	20% (d) 25%	50,198 49,042
oil Cloth (including cork matting or carpet \ and linoleum)	393/6	120,004
Opium, crude per lb {	\$1 (the outward ball or covering to be free of duty).	40,755
Paper and manufactures thereof (not including books, papers for photographers' and val. use, and playing cards)	Union collar cloth paper, not glossed or finished 15%, glossed or finished 20%, s millboard, not strawboard, 10°; printing paper, 25%, (e); other, 25%, and 35%, (e) Playing cards, 6 cts. per pack; other, 30°;	679,925
Papers for photographers' use and playing cards	Playing cards, 6 cts. per pack; other, 30°1, ad rat. (f)	65,319
Pickles, sauces and catsups, including soy ad ral.	35%	100,873
Pork, barrelled in brine per lb.	2 cts.	113,330
Railway Cars and parts thereof ad ral.	30°′ ₅	187,207
Ribbons of all kinds	35%,	373,224
Silk and manufactures thereof: In the gum, or spun, not more advanced than singles, tram, or thrown organzine not coloured	15 / _o (g) 25°/o 30°/-	1,072,713
Other	10°/, 15°/, 30°/, and 35°/, (h) Common or laundry, 1 ct. per lb.; Castile, mottled or white, 2 cts. per lb.; harness, 25°/, ad ral.; other soap, 35°/, ad ral.; pearline and other soap powders, 30°/, ad ral.; (Whale oil soap, free from 8th June,	118,261
Spirits: Brandy (including artificial and imitations of)perproofgall.	1901).	746,284
Gin	\$2 40 cts. (i)	1,796,360 315,463 1,283,257
Sugar: Refined (including unrefined above No. 16. Dutch Standard in colour) per 100 lbs.	(If not testing more than 88 degrees by the polariscope), \$1 08 cts. (j) Not above No. 16 Dutch Standard in colour	2,182,493
Unrefined ,,	(if not testing more than 75 degrees by the polariscope), 40 cts. (j)	2,102,430
Maple and maple syrup ad ral.	20%	1,861

8 7

⁽a) See note (a) to this Table respecting the regulations under the British Preferential and Surtax Tariffs, p. 558.
(b) See note (c) to this Table respecting the reduction of duty on French nuts and soap, p. 558.
(c) Crude petroleum, fuel and gas oils (other than naphtha, benzine and gasoline) when imported by manufacturers (other than oil refiners) for use in their own factories for fuel purposes or for the manufacture of gas, 21 cts. per gall. to 7th June, 1904, when the tariff was altered as follows:—Crude petroleum, gas oils (other than naphtha, benzine and gasoline), lighter than *8235 but not less than *775 specific gravity, at 60° temperature, 1½ ct. per gall. Crude petroleum. fuel and gas oils, *8235 specific gravity or heavier, at 60° temperature, Free.
(d) Refined Cotton Seed oil (edible) for canning fish, Free.
(e) Printing paper, valued at not more than 2½ cts. per lb., 15°l, ad vcl. Hemp paper, under certain conditions, for the manufacture, of shot shells, when imported by manufacturers for use in their own factorice, album insides, paper waste clippings and papier-mache shoe buttons, Free.
(f) Plain basic photographic paper, baryta coated, when imported by manufacturers of sensitized paper for use only in their own factorice, Free from 8th June, 1901.
(g) Silk in the gum or spun, when imported by manufacturers of silk underwear, Free.
(h) Hatters' plush of silk when imported by manufacturers of use in their own factorics, and silk, raw or as reeled from the cocoon, not being doubled, twisted or advanced in manufacture in any way, and waste silk, Free.
(i) Spirits below 16°l, under proof rated as if at 15°lo.
(j) For each additional degree 1½ cts. per 100 lbs. (fractions of a degree above ½ dutiable as a degree.)

NO. 31.—RATES and AMOUNT of CUSTOMS DUTIES levied on PRINCIPAL DUTIABLE ARTICLE IMPORTED during the Year ended 30th June 1904-continued.

PRINCIPAL DUTIABLE ARTICLES.	RATES OF DUTY LEVIED DURING THE YEAR ENDED 30TH JUNE 1904. (a)	AMOUNT Collected.
IMPORT DUTIES—cont. Tobacco:		Dollars.
Manufactured: Cigars and cigarettes Cut per Us.	\$3 <i>per lb.</i> and 25°/ _o ad val. 55 cts. Samples, 40 cts. per lb.; Other, for Excise pur-	447,066 143,239
Unmanufactured	poses under the Inland Revenue Act, Free (h)	{ 104 64,213
Wines : (c) Sparkling ner doz. qts.	\$3 30 cts. and 30°/oud val. (bottles containing 1 pint or less, 82 cts. per doz. bottles and 30°/o ad val.).	58,403
Other wer gall.	Ginger wine, 90 cts. (a); Other, 25 cts. if containing not more than 26%, of spirit (and 3 cts. per gallon additional for each higher degree of strength to 40 degrees (c)), and 30% ad ral.	229,341
Woollen manufactures. (a) Yarns(f) ad ral. Piece goods:	30°/ ₀ (g)	}
Cassimeres, cloths, coatings, doeskins, tweeds, blankets, and flannels of every description, &c.	35%	
Other kinds ,, Clothing, ready made ,, Socks and stockings ,,	25°/ 35°/ 35°/ 35°/	3,953,913
Carpets ,, Shawls ,, Other ,,	30°/ ₆ 15°/ ₆ and 20°/ ₆	}
TOTAL AMOUNT OF DUTY COLLECT.	ED ON ALL ARTICLES IMPORTED & Dollars	40,954,349 8,418,394

Abstraction of goods manufactured or produced wholly or in part by prison labour, or which have been made within or in connection with any prison, jail, or penitentiary is prohibited.

As regards under-ralued goods it is provided, under Cap. 11 of 1901, which came into force on 8th June, 1904, that "whenever the export price or the actual selling price to the importer in Canada of any imported dutiable article of a class or kind made or produced in Canada, is less than the fair market value thereof, such article shall, in addition to the duty otherwise established, be subject to a special Customs duty equal to the difference between the fair market value and the said selling price—provided that the special duty is not to exceed one-half the ordinary Customs duty, except in regard to certain articles of iron and steel (pig iron, inzots, angles, plates, &c.), the special duty on which is not to exceed 15% ad val., nor more than the difference between the selling price and the fair market value of the article."

Conversions into £ sterling have been made at the rate of 4x. 14d. per dollar.

(a) In accordance with the provisions of the British Preferential Tariff:—

Articles, the growth, produce or manufacture of any of the following countries, when imported direct from any of the said countries and entered for duty or taken out of varehouse for consumption in Canada, were entitled to a reduction of one-third of the duties given in the above table.

The United Kingdom.

British India.

Straits Settlements.

Coylon.

The United Kingdom.

British India.

Straits Settlements.

Coylon.

South African Customs Union (From 1st July, 1904).

British West India Islands. New Zealand (From 26th February, 1904). South African Customs Union (From 1st July, 1904).

Coylon.

Bernauda.

The reduction of duty did not apply to wines, malt liquors, spirits, spiritnous liquors, liquid medicines and articles containing alcohol, tobacco, cigars, and cigarettes, nor to refined sugar, unless it was manufactured wholly from raw sugar produced in the British Colonies or Possessions, nor to raw sugar, unless it was imported wholly from raw sugar, unless it was imported direct from any British Colony or Possession.

From Sth June, 1904, the minimum duty on woollen fabrics, manufacturers (not including blankets, bed comforters, counterpanes, or finances) wearing apparel and ready-made clothing: cloths, doe-skins, cassineres, tweeds, coatings, and overcoatings when imported under the British Preferential Tariff was fixed at 30% ad valorem.

From the same date, the maximum duty on Table ware of china, porcelain, or other white clay, was 15% ad ratorem and on common and colourless window glass 7½% ad valorem, when imported under the British Preferential Tariff.

Goods the produce of Germany were subject to a surfax of ½rd, of the duties specified in the above Table.

(b) Under Cap. 19 of 1897 excise duties are imposed on all foreign raw leaf tobacco are into force on July 1st, 1903, additional excise duties were imposed as follows:—

On all foreign raw leaf tobacco taken for use in a licensed tobacco manufactory.

On all foreign raw leaf tobacco taken for use in a licensed tobacco manufactory:

(1) Except where making eighrettes:	:					
Unstemmed	•••	•••	•••	•••	20 cts. p	er lb.
Stemmed	•••	•••	•••	•••	28 ,,	,.
(2) In making eigarettes:						
Unstemmed	•••	•••	•••	•••	37½ ,,	"
Stemmed	•••	•••	•••	•••	53 ,,	٠,
On all foreign raw leaf tobacco taken for	use ii	ı a lice	nsed c	igar m	anufactory	:
Unstemmed		•••	•••	`	16 cts. p	
Stemmed	•••		•••	•••	23 ,,	12

EXPORT DUTIES, -See the next page,

EXPORT DUTIES.—The British Columbia Act 37 of 1900 provides for the imposition of a tax. payable by owners of coal mines or coke ovens in British Columbia, on coal and coke shipped, exported, or in any way delivered from the coal mines or coke ovens. The following are the taxes levied:—

Coal—5 cts. per ton (2,240 lbs.) Coke—9 cts.

Note.—The Act further provides that the above taxes are to be in addition to any royalty imposed, but in substitution of taxes upon the land from which the coal is mined and of taxes upon the personal property used in working coal mines or coke ovens.

An Ordinance passed on 21st May, 1902, provides that a royalty of 25° and val. shall be levied on all "GOLD sought to be shipped from the Yukon Territory." For the purpose of estimating such royalty the gold shall be valued at \$15 per ounce.

No. 32.—Total Amount of Customs Duty collected upon Goods Imported (and Entered for Consumption) from various Countries in each of the Years ended 30th June 1902, 1903, and 1904.

			AMOUNT	OF CUSTOMS DUTY (Collegred.
Countries	3	• ,	1902.	1903.	1904.
		•		Years ended 30th June	·
Juited Kingdom			Dollars. 8,424,693	Dollars. 9,841,627	Dollars. 10,838,017
British Possessions:		1-			1
East Indies		!	96,184	95,358	93,193
Hong Kong			5,391	77,616	70,756
Australia			9,188	2,875	5,406
New Zealand			31	97	577
Fiji			-	12,210	43,843
Newfoundland			7,023	1,914	2,780
West Indies			273,997	399,323	891,283
Guiana			121,206	269,421	660,772
Other British Possessions			2,761	2,546	2,849
Total Br	ıtısı Possi	ssions	515,781	861,390	1,771,459
TOTAL BRITISH	EMPIRE	{ Dollars	8,910,474 1,837,761	10,703,017 2,200,065	12,609,476 2,591,948
		`			
foreign Countries :		i i	Dollars.	Dollars.	Dollars.
Russin	•••		4,429	6,190	30,544
Sweden and Norway			9,448	7,977	10,149
Germany			2,741,263	3,255,122	2,172,571
Holland			1,306,968	1,527,113	1,726,682
Dutch East Indies			146,119	[183,678	145,035
Belgium			387,008	602,179	444,515
France	•••		2,163,016	2,098,634	2,113,668
Portugal	•••		42,701	45,913	41,226
Spain	•••		205,803	212,104	228,533
Italy Switzerland	•••		88,174	87,458	88,831
Assatute Transcon			199,638	255,251	376,616
			73,469	102,032	271,712
m ·			55,361	74,363	75,288
Pount			31,732 19,394	34,498 27,228	44,875 27,501
China			192,483	133,057	162,891
Japan		::: :::	178,483	222,915	281,854
Philippine Islands			30,172	33,807	36,972
United States			15,155,136	17,069,881	19,551,586
Cuba			252,783	259,801	293,612
Porto Rico			22,667	25,108	17,123
Mexico	***		21,048	11,658	10,384
Peru			78,522	33,658	70,054
Other Foreign Countries			3,247	6,910	5,453
-		(7)		20 210 707	
TOTAL FOREIGN	COUNTRIES	Dollars £	23,412,064 4,812,480	26,319,565 5,410,182	28,230,681 5,802,973
Additional Dutics, Post entries, S	ko	Dollar*	72,994	87,773	114,192
Total		f Dollars	32,425,532	37,110,355	40,954,349

Note.—Conversions into £ Sterling have been made at the rate of 4s. 13d. per dollar.

No. 33.—Assets, Liabilities, and Capital of Chartered Banks in the Dominion in the Months ended 30th June 1902, 1903, and 1904.

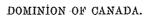
Totes in Circulation	Dollars. 53,953,043 105,137, 31 239,812,120 3,194,350 35,731,417 5,577,134	Dollars. 58,865,845 111,298,423 267,639,035 3,812,403	Dollars. 60,098,480 115,934,016
Deposits payable on demand in Canada	53,953,043 105,137, 31 239,812,120 3,194,350 35,731,417	58,865,845 111,298,423 267,639,035	60,098,480
and banks in United Kingdom Salances due to agencies of the banks, or to other agencies and banks when the control of the banks of the Maria Window.	3,321,527 5,024,180 1,054,241	36,235,655 1,598,232 3,406,854 8,180,084	307,940,014 3,615,212 35,292,092 4,515,413 5,020,912 8,028,962 1,601,743
banks elsewhere than in Canada and the United Kingdom joans from other banks in Canada, secured, including bills	C00.00C	050 000	070.700
re-discounted	698,096	676.068	859,706
Other liabilities	11,599,536	12,282,027	11,539,361
Тотав	465,103,425	508,019,963	554,445,911
	Mary No. 1 and 1 a	Assets.	
Specie	12,409,855 23,690,762 16,918,470 5,957,350	14,464,063 29,092,337 19,429,914 1,725,774	17,156,933 31,578,329 20,147,353 5,301,928
United Kingdom	10,024,060	11,760,805	10,674,984
Securities (Investments in Canadian Municipal and in other than to Canadian, British, Foreign, and Colonial Public Securities	14,717,139	14,976,300	14,897,875
nvestments in Railway and other Securities	34,850,386 3,935,592	37,399,754 1,641,117	39,486,637 2,490,441
nother banks in Canada, secured, including bills re-discounted	698,097 300,714,347 26,097,921 45,828,253 46,388,241 2,118,011 2,614,760 3,821,451 8,535,758 (a) 8,011,844	676,137 363,329,721 21,943,598 40,876,987 39,509,716 1,978,025 2,869,992 5,422,217 9,885,750 (4) 9,781,227	\$59,693 413,392,863 19,153,302 36,733,423 37,030,301 2,002,934 3,229,002 5,340,321 11,136,127 (a) 6,788,198
Тотав	581,876,985	641,985,372	694,303,415
Apital authorised	79,126,666 70,814,926 69,584,308 40,407,911	95,826,666 78,003,859 76,660,801 47,978,814	99,546,666 79,983,229 79,193,028 52,312,208

⁽a) Including bullion for two of the banks.

No. 34.—Post Office Savings Banks.—Number of Offices, Number and Amount of Deposits and Withdrawals, in each of the Years ended 30th June 1902, 1903, and 1904, and Number of Accounts Open and Total Amount Credited to Depositors on 30th June of each of those Years.

YEARS ENDED 30TH JUNE.		-	Number of Savings Banks at end of Year.	Number of Deposits received.	Amount of Deposits received.	Number of Withdrawals.	Amount Withdrawn,	Number of Accounts open at end of Year.	Amount to Credit of Depositors at end of Year, including accrued interest.	
1902			•••	915	219,678	Dollars, 11,382,035	105,916	Dollars. 10,617,071	(a) 162,761	Dollars. (b) 42,320,210
1903 1904		•••		934 961	231,619 235,043	12,060,825 11,737,940	104,393 108,237	11,379,757	167,023 168,572	41,255,327

⁽a) Including 712 accounts transferred from the closed agencies of the Dominion Government Savings Bank.
(b) Including the sum of \$415,508 " " " "



No. 35.—Dominion Government Savings Banks.—Amount of Deposits and Withdrawals in each of the Years ended 30th June 1902, 1903, and 1904, with Number of Depositors, and Amount standing to the Credit of Depositors on 30th June of each of those Years.

YEARS ENDED	Number of	Амо	Amount standing to credit of Depositors at		
30th June.	Depositors at ϵ nd of Year.	Deposited.	Withdrawn.	end of Year, including accrued interest.	
. 1902	49,001	Dollars. 2,971,583	Dollars. 3,425,284	Dollars. 16,117,779	
1903	46,615	3,051,868	3,129,088	16,515,802	
1901	47,531 .	2,879,793	3,140,084	16,738,741	

No. 36.—POSTAL STATISTICS of the SEVERAL PROVINCES in each of the Years ended 30th June 1903 and 1904.

	Ontario.	Quebec.	MANITOBA, NORTH-WEST TERRITORIES, AND YUKON.		Nova Scotia.	BRITISH COLUMBIA.	PRINCE EDWARD ISLAND,	Тотат.			
	YEAR ENDED 30TH JUNE 1903.										
Number of Post Offices (30th) June 1903) } Letters, Newpapers, &c. Posted:	3,359	1,932	1,008	1,253	1,789	390	419	10,150			
Letters No. Post Cards " Registered Letters " Free Letters "	116,460,000 17,300,000 2,565,000 5,690,000	50,820,000 4,300,000 1,270,000 1,049,000	23,690,000 1,526,000 555,000 470,000	11,210,000 1,100,000 256,000 242,000	16,820,000 1,500,000 407,000 401,000	14,551,000 760,000 361,000 269,000	2,240,000 160,000 56,600 51,000	285,791,000 26,646,000 5,470,000 (d)8,152,000			
Newspapers and Peri-	29,280,000	8,883,000	3,502,700	1,414,100	1,593,500	1,777,000	343,400	46,794,000			
Parcels (b) ,. Miscellaneous Articles ,,	21,721 2,471,000	9,611 597,000	5,181 163,000	1,763 161,000	3,573 205,000	5,811 125,000	80 21,000	47,740 3,743,000			
Postal Revenue (Net) Dollars. " Expenditure "	}	Revenue and Expenditure not separately stated for each Province.									
Number of Money Order) Offices (30th June 1903))	898	509	210	137	229	118	24	2,125			
Money Orders issued $\begin{cases} No. \\ Dollars. \end{cases}$ $\begin{cases} No. \\ Dollars. \end{cases}$ Postal Notes $paid(c)$	735,481 10,575,103 794,364 12,092,154 1,289,001	253,492 4,248,119 259,011 4,623,834 344,149	247,453 5,306,790 120,838 3,120,574 202,612	80,101 1,221,593 68,251 1,204,253 56,577	193,843 2,795,685 118,987 2,199,438 66,731	145,295 2,518,225 62,252 1,496,521 72,637	13,040 202,087 11,972 235,366 8,523	1,668,705 26,868,202 1,435,675 24,972,140 2,046,095 (d)			
	YEAR ENDED SOTH JUNE 1904.										
Number of Post Offices (30th June 1904) Letters, Newspapers, &c. Posted .:	3,392	1,989	1,139	1,272	1,836	406	426	10,460			
Letters Vo. Post Cards	125,066,000 17,388,000 2,732,000 6,060,000	55,143,000 4,387,000 1,381,000 1,133,000	699,000	11,948,000 1,100,000 271,000 256,000	18,088,000 1,514,000 485,000 429,000	16,637,000 817,000 111,000 306,000	2,350,000 158,000 57,000 53,000	259,190,000 27,178,000 5,986,000 8,819,000			
Newspapers and Peri- 1 odicals (a) 1	31,183,000	9,593,000	4,112,600	1,498,800	1,725,800	2,025,000	358,900	50,797,100			
Parcels (b) ,, Miscellaneous Articles ,,	23,132 2,631,000	10,380 615,000	6,528 1 205,000 1	1,869 170,000	3,823 219,000	6,625 142,000	22,600 _,	52,442 1,031,000			
Potal Revenue (Net) Dollars, Expenditure "	Revenue and Expenditure not separately stated for each Province.										
Number of Money Order Offices (30th June 1904)	917	543	227	139	283	129	26	2,214			
Honey Orders Issued \{ \begin{aligned} No. \\ Dollars. \\ No. \\ Dollars. \\ \end{aligned} \text{Postal Notes paid (o)} \end{aligned} \text{Postal Notes paid (o)} \text{n}	798,348 11,495,293 838,131 12,670,278 1,745,847	297,202 4,997,871 298,413 5,229,152 498,288	291,168 5,603,656 140,735 3,499,673 321,119	87,513 1,347,418 71,463 1,284,659 86,159	214,236 3,050,530 129,118 2,362,549 102,611	163,016 2,925,188 67,738 1,630,284 113,849	14,320 232,855 12,528 258,129 14,192	1,869,233 29,652,811 1,558,126 26,934,724 2,898,751 (d)			

⁽a) Including Book Packets, Circulars, Samples, Patterns, &c.
(b) Number for the United Kingdom and other Countries only.
(c) The total number of Postal Note Offices in operation was 6,181 on 30th June 1903 and 7,102 on 30th June 1901.
(d) Sic in original.

No. 37.--MILEAGE of TELEGRAPH and TELEPHONE LINES in operation in each of the Years 1901, 1902, and 1903.

 						,	
1	YEARS.				Telegraph Lines (including Cable Lines (a)).	Telephone Lines.	:
1901		•••			Miles. 35,902	Miles. 14,103	·
. 1902		•••	•••		35,972	15,362	1
1903	•••	•••	•••		36,780	18,883	
					'	1	ŧ

(a) The length of the cable lines was 397 miles at the end of 1903.

No. 38 .- STATISTICS of STEAM and ELECTRIC RAILWAYS in the DOMINION for each of the Years ended 30th June 1902, 1903, and 1904.

	19	02.	1903.		1904.				
	Years ended 30th June.								
	Steam Railways.	ELECTRIC RAILWAYS,	STEAM RAILWAYS.	ELECTRIC RAILWAYS.	STEAM RAILWAYS.	ELECTRIC RAILWAYS			
LENGTH OF LINE on 30th June: Constructed (f) Miles	18,868	558	19,078	759	19,611	76			
Under construction "	766	15	1,357	26	1,015	41			
Government , Open for traffic Private ,	(g) 1,513 17,171	557	(g) 1,551 17,437	759	(g) 1,551 17,880	- 767			
Total "	18,714	557	18,988	759	19,431	167			
CAPITAL: Ordinary Dollars Sharocapital, paid up	328,135,066	28,527,582	346,923,487	27,059,867	347,158,117	28,016,012			
(Preference "	132,266,797	1,452,832	136,846,825 424,100,762	2,376,952	145,559,412 449,114,035	2,248,033 19,291,230			
Bonded debt ,, Government Aid, paid up ,,	404,806,846 (b)206,095,585	15,326,825	(b) 210,487,417	17,034,210	(b) 216,719,196	60,50			
	1	173,000	16,551,015	173,000	17,157,810	173,00			
Municipal Aid, paid up ,	16,465,601	1,052,021	l .	•	10,838,348	607,033			
Paid up Capital from other sources ., (Dollars	11,082,308	(d) 41,593,064	11,641,233	147,078 (e) 47,274,853	1,186,546,918	30,399,18			
TOTAL CAPITAL PAID UP) £ (a)	225,875,176	(d) 8,549,685	235,679,880		243,901,311	10,359,53			
TOTAL NUMBER OF PASSENGERS CARRIED	20,679,974	137,681,402	22,148,742	155,662,812	23,640,765	181,689,993			
TOTAL FREIGHT CARRIED Tons of 2,000 lbs.	42,376,527	266,182	47,378,417	371,286	18,097,519	400,161			
RECEIPTS Per Train Mile	150·13 cts.	18·10 cls.	159.09 cts.	19.02 cts.	163·46 cts.	20·10 da			
Working Expenses "	102.89 "	10.61 "	111.76 "	11.76 "	121.61 "	1266 ,			
RECEIPTS: Passenger traffic Dollars	22,600,090	6,195,915	24,862,100	6,888.110	26,901,832	8,062,311			
Freight traffic ,,	53,986,672	127,917	63,089,118	. 161,188	61,673,919	182,103			
Mails and express freight ,,	3,273,303	15,953	3,396,146	20,276	4,031,662	20,52			
Other sources , ,,	3,806,138	146,653	4,716,824	160,863	1,612,023	158,333			
Dollars	83,666,503	6,486,438	96,064,527	7,223,677	100,219,436	8,153,039			
TOTAL £ (a)	17,198,115	1,839,823	19,746,597	1,486,922	20,600,662	1,737,63			
Note.—The above particulars for steam ra	llmara ana inalaa	ine of both Co-		tunto linos . Th	ora are no Corer	nmont eleter			

Note.—The above particulars for steam railways are inclusive of both Government and private lines. There are no Government elected

Note.—The above particulars for steam railways are inclusive of both Government and private lines. There are no Government railways.

(a) Conversions into £ sterling have been made at the rate of 4s. 1½d, per dollar.

(b) Including the cost of construction of Government lines, but excluding land grants to railway companies.

(c) Inclusive of Provincial Government aid amounting to \$305,946.

(d) Inclusive of floating debt to the amount of \$351,124 £72,854).

(e) Exclusive of particulars of 20 miles of line for which no returns as regards capital are available.

(f) Excluding sidings (3,327 miles for steam railways and 33 miles for electric railways on 30th June 1904).

(g) Inclusive of the length (169 miles) leased to the Government from the Grand Trunk and Drummond County Companies, and also of 32 miles of the Windsor line, maintained by the Government, but worked by a private company.

DOMINION OF CANADA.

No. 38.—Statistics of Steam and Electric Railways in the Dominion for each of the Years ended 30th June 1902, 1903, and 1904—continued.

	19	02.	19	03.	19	04.
			Years end	ed 30th June.		
	STEAM RAILWAYS.	ELECTRIC RAILWAYS,	STEAM RAILWAYS	ELECTRIC RAILWAYS.	STEAM RAILWAYS,	ELECTRIC RAILWAYS,
WORKING EXPENSES: Maintenance of way, buildings, &c. Dollars	12,959,575	145,837	15,502,711	481,237	15,569,061	606,147
Cost of motive power "	18,904,364	511,088	22,816,600	777,201	25,879,859	1,377,199
Maintenance of cars ,,	5,201,952	353,891	6,016,230	606,602	6,960,677	659,214
General and operating charges "	20,271,701	2,462,039	23,145,983	2,607,818	26,151,065	2,683,957
(Dollars	57,313,592	3,802,855	67,481,524	4,472,858	74,563,162	5,326,517
TOTAL £ (a)	11,787,294	781,698	13,871,202	919,421	15,326,872	1,091,895
Train Miles run : Passenger trains Miles	21,101,036	35,702,791	22,095,705	37,577,373	23,502,876	11,616,406
Freight ,, ,,	21,891,813	131,017	28,810,434	451,156	28,278,310	449,718
Mixed ,, ,,	9,734,007	_	9,416,781	_	9,530,816	
Тотал "	55,729,856	85,833,841	60,382.920	38,028,529	61,312,002	12,066,124
ROLLING STOCK :	2,144	2	2,587	1	2,768	2
First-class, dining, and sleeping cars "	1,117	}	{ 1,452	,	(1,551)
Second-class and immigrant cars ,,	573	(b) 2.191	590	(b) 2,323	595	(b) 2,361
Baggage, mail and express cars,	681	13	\$18	11	860	13
Conductors' vans	1,142		1,126	1	1,218	1
Refrigerator, cattle and box freight to cars	49,847	6	54,328	14	56,442	14
Platform cars "	15,834	65	18,285	70	18,614	75
Tool cars ,,	1,011	11	1,074	16	828	13
Coal and dump cars ,,	7,736	-	7,689	-	8,476	•1
Snow ploughs	313	28	313	(c) 97	304	(c) 112
lecidents: (Passengers	19	8	53	10	25	10
Persons killed Employees	146	2	186	70	192	3
Others	165	22	181	22	178	40
(Passengers	176	111	258	504	234	508
Persons injured Employees	932	32	946	62	912	64
1	220	120			,,,,	

Ndc.—The above particulars for steam railways are for both Government and private lines. There are no Government electric tilways.

(a) Conversions into £ sterling have been made at the rate of 4*, 1½d, per dollar,
 (b) Motor cars and trailers.
 (c) Inclusive of snow sweepers,

No. 39.—TONNAGE of GOODS and VESSELS (including their repeated voyages) that PASSED through the several Canals during the Seasons of Navigation ended 31st December 1901, 1902, and 1903.

					Ton	NAGE OF GO	ops.	Ton	NAGE OF VES	SELS.
•	Canals	•			Up.	Down.	Тотаь.	Մթ.	Down.	Тотаь.
				<u></u> 	reason is not professional to the		190	01.		
Welland				•••	106,405	513,804	620,209	397,777	407,803	805,580
St. Lawrence	•••				196,085	1,012,211	1,208,296	1,094,117	941,205	2,035,322
Chambly			•••		225,338	131,460	359,798	143,370	162,464	305,834
Murray			•••	•••	15,365	14,170	29,535	113,083	110,249	223,33
Ottawa		•••	•••	•••	935	411,927	445,862	48,056	209,502	257,55
Rideau		•••			27,106	29,270	56,376	80,016	84,203	164,249
St. Peter's				:	35,576	52,681	88,257	61,370	59,380	120,750
Trent Valley		•••	•••	;	26,150	10,382	36,532	49,813	50,352	100,16
Sault Ste. Marie	•••	•••		••• }	661,213	2,159,181	2,820,394	1,174,074	1,275,674	2,449,74
	Total			•••	1,294,178	4,371,086	5,665,259	3,161,706	3,300,832	6,462,53
							190	02.		
Welland					84,754	580,633	665,387	405,681	420,039	825,72
St. Lawrence	•••	•••		•••	290,449	802,684	1,093,133	989,651	851,906	1,811,55
Chambly		•••		'	266,767	112,675	379,442	174.098	213,853	387,45
Murray		•••		•••	22,713	12,465	85,178	120,321	103,676	223,99
Ottawa	•••				82	414,600	144,682	11,571	204,883	249,45
Rideau	•	•••	•••	•••	32,282	18,597	59,879	83,942	86,627	170,56
St. Peter's		•••		••• }	31,916	11,622	73,538	60,188	54,658	114,84
Trent Valley				•••	29,495	12,195	41,690	76,014	78,218	154,23
Sault Ste, Marie			•••	•••	784,910	3,944,858	4,729,268	2,385,913	2,218,389	4,604,80
	Total	•••	•••	•••	1,543,368	5,969,829	7,513,197	4,310,385	4,231,749	8,572,13
							19	03,		
Welland	•••	•••	•••	;	270,090	732,829	1,002,919	526,899	510,597	1,036,99
St. Lawrence	•••			•••	458,597	1,222,609	1,681,206	1,275,604	1,111,609	2,387,21
Chambly		•••	•••		225,101	121,470	846,571	151,033	191,975	343,00
Murray	•••		•••	•••	18,181	12,205	30,389	112,710	102,870	215,58
Ottawa			•••	•••	922	485,551	136,473	45,998	220,466	. 266,46
Rideau	•••		•••		26,081	35,039	61,120	82,517	87,062	169,57
St. Peter's	•••	•••	•••	•••	89,127	51,137	90,864	60,362	58,731	119,09
Treat Valley		•••	•••	•••	26,091	16,313	42,407	71,533	74,095	148,62
Sault Ste. Marie		•••	•••	•••	1,250,621	4,261,247	5,511,868	2,390,209	2,872,537	4,762,74
	TOTAL				2,315,117	6,888,700	9,203 817	4,719,365	4,729,942	9,449,30

Note.—The sensons of navigation vary according to the severity of the winter. As a rule the canals are open about 240 days during the year.

No. 40.—NUMBER and TONNAGE of CANADIAN and AMERICAN SAILING and STEAM VESSELS, which PASSED through the several CANALS during the SEASONS of NAVIGATION ended 31st December 1901, 1902, and 1903.

			Cana	DIAN.					Аме	RICAN.				
Canals.	Sail	ing.	Ste	am.	То	tal.	Sail	ing.	Ste	am.	To	tal.	10	TAL.
	Vessels.	Tons.	Vessels.	Tons.	Vessels.	Tons.	Vessels.	Tons.	Vessels.	Tons.	Vossels.	Tons.	Vessels.	Tons.
			-				` 1	901.			·		•	· • • • • • • • • • • • • • • • • • • •
Welland St. Lawrence Rideau, Ottawa (and Chambly (88 358 156	12,170 65,507 16,975	77 213 72	27,837 23,658 5,422	165 571 230	40,007 89,165 22,397	100	16,925 13,710 47,436	86 45 13	48,871 18,987 211	126 143 487	65,796 32,697 47,647	291 716 717	105,503 121,862 70,044
							1	002.			Market III alle Annual		- The management party	~ ~~~~~~~~~~~~~~~~~~~~~~~~~~~~~~~~~~~~
Welland St Lawrence Rideau, Ottawa 1 and Chambly 1		17,933 53,141 18,213	100 160 66	21,291 21,236 3,734	161 458 291	42,224 74,377 21,997	39 60 521	10,759 7,703 49,568	90 48 13	48,063 11,280 430	129 103 531	58,822 19,683 49,998	290 566 825	101,016 94,060 71,995
							1	903.		•			* **	·
Welland St. Lawrence Rideau, Ottawn / and Chambly)	54 274 215	15,603 58,852 15,810	121 177 150	41,942 37,112 4,894		57,515 95,961 20,701		20,053 16,258 51,603	131 53 14	69,086 15,961 179	208 189 513	89,139 32,219 51,782	383 640 908	146,684 128,183 72,486

6.41.—TONNAGE of GOODS of VARIOUS KINDS on which TOLLS were payable and NUMBER of PASSENGERS that PASSED through the CANALS of the DOMINION, and AMOUNT of TOLLS chargeable thereon during the SEASONS of NAVIGATION ended 31st December 1901, 1902, and 1903. (b)

		1901.			1902.			1903.	
			Tolls	TONNAGE	or Goons.	Tolls	Tonnage	or Goods.	Tolls Charge-
	Sault Ste. Mario Canal. (a)	Other Canals.	COL- LECTED. (a)	Sault Ste. Marie Canal. (a)	Other Canals,	ACTUALIA COL- LECTED, (a)	Sault Ste. Mario Canal,	Other Canals,	ABLE BUT NOT COL- LECTED. (h)
ion: Produce Im Stock Im Stock Imal Products Implement Products Implement Products Implement Products Implement Products Include Products Incl	41,732 497 1,215 493,894 69,969 2,213,087 2,820,394	870,564 2,981 13,845 932,883 149,889 874,703	Dollars, 46,974 189 1,501 51,060 14,523 84,205	118,753 501 1,505 1,211,658 81,266 8,315,685 4,729,268	991,888 3,352 14,229 985,481 191,354 591,622	Dollars, 67,650 220 1,680 54,187 17,223 45,569	76,725 61 2,202 1,438,057 110,683 3,884,140	1,018,155 3,819 14,212 1,405,272 273,898 916,593 3,691,949	23,551 102,844
realess	.Vo. 30,031	.Vo. 160,397	5,354	.Vo. 36,658	No. 151,423	4,429	. No. 82,410	.//. 204,413	G,5×4

(a) Vessels and freight passed through Sault Ste. Marie Canal free of tolls in 1901 and 1902.
 (b) See note (a) to the next Table respecting the abolition of tolls in 1903.

42.—Total Amount of Tolls chargeable on Freight, Vessels, and Passengers passed through the several Canals of the Dominion in each of the Seasons of Navigation ended 31st December, 1901, 1902, and 1903. (a)

				CAN	ALS.				
UE,	Welland.	St. Lawrence.	Chambly,	Murray.	Ottawa.	Rideau.	St. Peters.	Trent Valley.	Total.
1 1 1 1 1 1 1 1	Dollars, 86,761 98,602 130,843	Dallars. 97,277 65,081 123,190	Dollars. 24,665 22,713 24,759	Dollars. 1,049 1,061 1,135	Dollars. 25,627 24,852 29,439	Dollars. 4,114 3,831 5,000	Dollars, 3,299 3,031 3,293	<i>Dollars.</i> 1,063 1,329 1,508	Dollars. 214,055 220,503 325,167

Vol.—The figures for 1901 and 1902 show the amount of tolls actually collected.
(a) It is stated in the original canal statistics for 1903 that "for the seasons of navigation of 1903 and 1904, all canals were the fire (under Orders in Council of April 27th and May 19th, 1903), consequently no tolls were collected for the present. The statistics, as compiled, show the revenue as it would appear if tolls had been collected.

No. 43.--STATISTICS of LIFE INSURANCE COMPANIES in the DOMINION for each of the Years ended 31s December 1901, 1902, and 1903, distinguishing CANADIAN, BRITISH, and AMERICAN COMPANIES.

		19	01.			19	02.			19	03.	
	Canadian,	Britisii.	АЖЕВІСАЖ,	TOTAL	Canadian.	Britisii.	AMERICAN.	Тотал.	Ganadian,	Вкитен.	AMERICAN.	Toral
Number of Companies	19	(a) 15	(a) 14	(a) 48	20	(a) 15	(a) 15	(a) 50	21	(a) 14	(a) 15	u:
Income from Promiums\$	0,133,890	1,346,666	4,709,208	15,189,851	10,013,201	1,415,273	5,611,083	17,077,560	10,882,650	1,435,318	5,922,247	RSD
New and Taken So. up Policies Value\$	41,693 3×,298,747	1,733 3,059,013	127,701 32,511,438	171,220 73,899,228	56,353 45,882,167	1.715 3,324,317	93,110 31,346,182	156,380 80,552,966	80,925 55,169,101	1,708 3,132,904	96,323 33,205,797	1
Policies in force Net Net Return	239,653 281,684,621	20,288 40,216,189	224,119 138,868,227	481,060 163,769,034	268,870 308,202,596	20,966 41,556,245	251,657 159,953,461	511,403 508,812,305	301,196 335,638,940	21,430 42,127,260	251,155 170,676,800	,
Policies become No.	2,632 3,651,972	391 891,316	3,168 2,639,070	6,231 7,182 358	2,732 3,431,8\$4	379 821,552	3,631 2,713,677	6,745 6,970,113	3,036 3,816,822	434 1,141,044	4,060 2,034,687	
Claims paid (includ-) ing matured en-) down-nts)	3,458,362	871,026	2,515,653	6,845,911	8,555,740	811,043	2,656,263	7,023,016	3,779,745	1,151,663	2,563,159	ī.eu

Note. These figures relate only to business done within the Dominion.

(a) Inclusive of six British and of four American companies in 1901 and 1902, and of five British and four American companies in 1903 that have doing new business in Canada.

No. 44.—STATISTICS OF INLAND MARINE INSURANCE COMPANIES in the DOMINION for each of the Yeare 31st December 1901, 1902, and 1903, distinguishing Canadian, British, and American Companies.

		19	ol.			19	02.		1982		
	CANADIAN.	BRITISH.	Лизнісам,	Total.	CANADIAN.	Burtisu.	Аменісан.	Тотац	CANADIAN.	Burrisii.	AMBRICAN,
Number of Companies	2		2	4	2	2	2	6	2	2	;
Net Cash received for 8	21,530		6,533	31,113	27,714	5,531	11,916	45,211	31,980	13,65.;	31.06 2
Gross amount of Policies, New and Renewed	7,543,743		2,017,282	9,561,027	6,328,770	3,957,057	3,155,444	13,311,280	6,313,437	4,711,758	6,651,297 P.D.
Not losses paid 8	19,900	-	-	10,900	17,707	1,285	2,877	21,869	7,386	4,437	7,8 T
" incurred 8	29,093	-	~	29,092	8,779	1,285	2,877	12,941	15,276	4,457	619 5

Note.-These figures relate only to business done within the Dominion.

No. 45.—Statistics of Fire Insurance Companies in the Dominion for each of the Years endel 3 December 1901, 1902, and 1903, distinguishing Canadian, British, and American Companies.

		1:	901,			11	X02.		1907			
	CANADIAN.	Britisii,	Амписах.	TOTAL	CANADIAN.	Burtisie	Ажепсам.	TOTAL	CANADIAN	Buttell.	AMBBEAK.	
Number of Companies	9	21	8	38	9	21	8	38	D	19	,	
Net Cash received 8	1,727,410	6,595,447	1,327,491	8,630,348	2,055,783	6,946,919	1,574,372	10,577,081	2,282,498	7,234,432	Line D	
Gross Amount of Policies, New and 8 Renewed	170,894.005	542,142,232	108,484,527	K31,532,654	45,145,900	556,692,625	120,211,153	892,019,888	216,505,990	580,715,633	ixicin, ez	
Not Amount at risk at date of \$	221,758 637	&4,401,228	122,420,751	1,038,687,619	346,043,580	695,220,781	133,999,637	1,075,263,168	260,637,251	727,553,239	RUMAN INC	
Return) Net Amount of) losses incurred } during the year	1,005,700	4,890,710	887.207	6,763,617	873,930	2,508,689	607,683	4,288,563	1,213,577	3,738,400	80,53 D	
Net Amount paid s	1,000,599	4,889,192	875,805	0.774,958	865,214	2,721,457	562,588	4,152,239	1,200,678	3,903,764	Read R	

Note.—These figures relate only to business done within the Dominion, (a) Fx luding premium-received for re-insuring the fire risks of other companies.

DOMINION OF CANADA.

No. 46.—Total Value of the Yield of the Fisheries of the Dominion, and Receipts and Expenditure on behalf of the Fisheries' Service (except Civil Government), in each of the Years ended 30th June 1902, 1903, and 1904.

Town Name	Total Value of the	EXPENDITURE	FOR THE FISHE GOVER	RIES' SERVICE SMENT).	(EXCEPT CIVIL	Recupts
YEARS ENDED 30TH JUNE.	YIELD OF THE FISHERIES. (a) (b)	General Service.	Fish Breeding.	Fishing Bounties. (c)	Fisheries Protection Service.	(Licenor Fees, Fines, &c.).
1902 1903 1904	Dollars, 25,737,153 21,959,433 23,101,878	Dollars. 161,012 145,622 161,939	Dollars. 79,892 77,331 109,286	Dollars, 155,912 159,854 158,944	Dollars. 152,825 145,138 201,655	Dollars. 79,170 78,636 95,757

(a) For years ended 31st December 1991, 1992, and 1993.
(b) Exclusive of the Home Consumption of Fish by the Indians of British Columbia, of the Yukon district, and of the remote parts of the North-west Territories, for which no returns are available.
(c) The following were the rates of Bounties payable in each of the above-mentioned years:

Years.	Vossels.	Boats.	Vessel Fishermen.	Bont Fishermen,
1901 1902 1903	 Dollars, 1 per ton 1 "	Dollars, l each	Dollarz, 7 each 7-25 " 7-39 "	Dollars. 3:50 per man. 3:80

No. 47.-STATISTICS of the FISHERIES in the VARIOUS PROVINCES of the DOMINION for the Year ended 31st December 1903.

	Ontario.	Quenec.	New Bruns- wiok.	Nova Scotia.	PRINCE EDWARD ISLAND.	British Columbia.	MANITOBA AND N.W. TERRI- TORIES.
Vessels employed:	109 1,798 286,276 560 1,370 95,878 2,443 233,153 147,441	38 1,580 30,215 214 7,687 222,275 14,661 11 6,330 — 208,999 463 99,102 86,310 57,150 126,722	352 4,837 153,975 1,200 7,388 216,383 11,242 39,775 5,000 446,263 457 217,526 219,449 219,537 184,522	576 25,051 1,214,025 5,669 14,867 356,003 17,729 217 121,600 (d) 3,150 (d) 3,150 (d) 3,150 638,667 15,210 628,602 417,560 228,647	41 839 17,350 202 2,013 53,424 3,754 17 4,200 28,635 253,195 160,030 18,152	(a) 193 (a) 6,147 (a) 6,7300 (a) 1,222 (b) 5,021 (b)306,640 (c) 17,913 ———————————————————————————————————	34 2,460 245,410 237 2,338 60,450 2,336 — — — 134,080 — — 6,000
Produce of Fisheries : Lbs. Bass Value \$ Clams Value \$ Cod (except Tengues Cuts. and Sounds) Value \$ Cod Tongues and Harrels Sounds Value \$ Tom Cod or Frost Fish Value \$ Lbs. Value \$	6,050 484 ——————————————————————————————————	66,250 6,623 220,865 993,256 3,080 321,500 7,155 879,700 204 54,822 ———————————————————————————————————	114,500 11,440 101,405 94,600 423,178 250 250 1,538,500 55,155 29,800 191,000 5,730 159,513 717,808 3,983,000 39,712,400 191,248 17,730	15,725 1,572 31,814 496,595 2,234,677 8,570 302,530 9,076 23,080 813,095 24,393 51,272 230,724 110,965 942,045 18,841 49,532 742,987			

(a) Including 24 vessels (1,717 tons) employing 637 men, and valued at \$432,250 engaged in fur seal fishing.
(b) There were also 236 boats and canoes valued (with guns and equipment) at \$27,000, employed in fur seal fishing.
(c) Including hands employed in curing and canning salmon.
(d) Fishing dories.
(e) Canned clams.

House of Commons Parliamentary Papers Online. Copyright (c) 2006 ProQuest Information and Learning Company. All rights reserved.

No. 47.—Sⁿ Atistics of the Fisheries in the various Provinces of the Dominion for the Year ended 31st December 1903—continued.

	Year ended	JISC Dece	moei 1909		еа.		
	Ontario.	QUEBEC.	New Bruns: wick.	Nova Scotia:	PRINCE EDWARD ISTAND.	British Columbia.	MANITOBA AND N.W. TERRI- TORIES.
Do. smoked (Fin. $\{Lh\}$ man haddies) $\{Val\}$ Hake, dried $\{Val\}$ Do. sounds $\{Lh\}$ $\{Lh\}$	ue \$	1,500 180 8,005 24,015 55,500 1,665 — 326 734	483,000 57,960 3,681 11,043 1,459,000 43,770 140,900 42,053 17,935 3,967	5,075,126 609,015 62,570 187,710 6,438,703 193,162 1,545,880 110,753 78,424 176,455 41,627 20,813	43,100 5,172 875 2,625 120,300 3,609 — 3,685 8,291 7,029 3,515		
$ \begin{array}{cccccccccccccccccccccccccccccccccccc$	ue \$ — — — — — — — — — — — — — — — — — —	117,262 11,726 482 1,446 — — — — 369	127,600 12,760 180,000 360,000 2,951,500 147,575	964,316 96,432 — — — — — — — —	1,950 195 — — — — —	10,209,000 510,450 — — 6,325,600 7,075	-
$ \begin{array}{cccccccccccccccccccccccccccccccccccc$	ue \$ -	5,535 921,994 184,399 — — —	1,289,840 257,968 5,800 1,160 4,900 735	1,485 519,862 103,972 5,865 1,173 5,171 776	3,500 700 — —	387,030 2,506,850 250,685 510,750 51,075 22,744,656 2,274,466	=
Do. fresh, in shell $\begin{cases} Cwt \\ Vat \end{cases}$	uc \$ 58,438 uc \$ ue \$ -	150,670 9,040 978,434 244,608 108 540 368,300	6,475 908 2,136,612 534,153 17,545 143,230 218,600	5,153,712 1,288,428 90,474 827,772 131,477	2,335,409 583,850 400 2,800 23,240	30,000 3,000 — — — 364,200	1,013,100 127,900 — — — — — 72,000
Alewives \(\begin{aligned} Val \\ Bar \\ Val \\ \ Val \\ \ Val \\ \ \ Val \\ \ \ Val \\ \ \ Val \\ \ \ Val \\ \ \ Val \\ \ \ Val \\ \ \ \ Val \\ \ \ \ \ \ \ \ \ \ \ \ \ \ \ \ \ \	rels 613,971	36,830 — 309,600	21,860 18,407 71,330 7,755,200	13,148 14,025 56,100 360,475	2,324 979 3,916 740,740	36,420 — 450,060	3,600
Shad Val Shad Bar Val Savid Bar	rels — ne \$ — rels —	15,480 73,020 7,161	387,760 6,125 61,250 2,183	18,024 3,486 34,860 16,775	37,037 — — — —	22,503 60 600	
Whitefish $\begin{pmatrix} Lbs.\\ Bar\\ Val\\ \end{pmatrix}$	rels 2,632,770	64,050 6,405 244,900	8,732 9,700 — 1,455 117,900	67,100		1111	11,293,500 610,175 7,266,000
Pike Val	ue \$ 260,454 1,539,325 ue \$ 61,573	17,936 240,600 12,030	8,253 — — 20,814	104,482	=	1111	290,640 4,545,500 129,310
Oysters $\{egin{array}{cccc} Val \\ Bar \\ Val \\ Fish used as Bait & \\ Val \\ Val \\ \end{array}$	rels — ue \$ — rels —	77,752 116,628	41,628 12,470 62,350 104,550 156,825	208,964 1,354 6,770 78,767 118,150	18,333 91,665 37,718 56,577	18,000 — —	1
Other Fish and Products (including Fish Guanoand Fish used as Manure)		93,247	111,221	178,687	4,232	196,161	281,640
Consumption Val. Seal Skins (Fur and No. Hair) Val. Fish Oil Gal	ue \$	(a) 5,425 6,781 151,421	(a) 134 186 49;300	(a) 192 240 283,046	(a) - - 7,212	(b)300,000 26,446 311,902 223,550	(b) 35,400 — — —
TOTAL VALUE OF 1903 { Dol & & & & & & & & & & & & & & & & & & &	lars 1,535,144 (c) 315,557 lars 1,265,706 (c) 260,173	45,426 2,211,792 454,646 2,059,175 423,275 2,174,459	14,790 4,186,800 860,620 3,912,514 804,239 4,193,264 861,949	84,914 7,841,602 1,611,885 7,351,753 1,511,193 7,989,548 1,642,296	2,164 1,099,510 226,010 887,024 182,333 1,050,623	78,242 (b) 4,748,365 (b) 976,053 (b) 5,284,824 (b) 1,086,325 (b) 7,942,771 (b) 1,632,681	(b) 303,948 (b) 1,198,437 (b) 246,345 (b) 958,410
TOTAL VALUE OF PRO- DUCE OF THE DO- MINION(b) 190	2 {		£ (d Dollar £ (d Dollar	rs 23,101,878 4,748,719 rs 21,959,433 4) 4,513,883 rs 25,737,153 c) 5,290,415			

THIS VOLUME IS TIGHTLY BOUND!

Note.—The Canadian cwt. contains 100 lbs.

(a) Included in the details given above.

(b) Exclusive of the value of the Home Consumption of fish by the Indians of British Columbia, of the Yukon district, and of the remote parts of the North West Territories, for which no returns are available.

(c) Conversions into £ sterling have been made at the rate of 4s. 1\frac{1}{3}d. per dollar.



DOMINION OF CANADA.

No. 48.—ACREAGE under the PRINCIPAL CROPS and PRODUCE of those Crops in the SEVERAL PROVINCES of the DOMINION, according to the Census taken in each of the Years 1891 and 1901.

0	- 18	91.	190	1.	189	1.	190	1.
Crops,	Acreage.	Produce.	Acreage.	Produce.	Acreage.	Produce.	Acreage.	Produce.
		ATZO	RIO.			Quebi	ec.	
Wheat: Spring Fall	} 1,430,532	$\begin{cases} Bushels, \\ 6,773,546 \\ 14,541,036 \end{cases}$	372,477 1,115,156	Bushels. 6,539,901 21,879,006	} 174,570	$Bushels. \ \left\{ egin{array}{l} Bushels. \ 1,620,798 \ 15,523 \end{array} ight.$	139,344 482	Bushels, 1,961,576 6 627
Total Wheat	1,430,532	21,314,582	1,487,633	28,418,907	174,570	1,636,321	139,826	1,968,203
Barley	681,073 2,053,105 87,265 174,709 	13,419,354 47,160,246 1,064,345 9,835,737 1,470,511 12,760,331 664,541	586,010 2,707,357 151,916 331,641 73,038 586,857 42,086 117,020	16,087,862 88,138,974 2,032,385 24,463,694 1,056,998 11,351,646 767,255 3,365,554	96,625 1,178,096 25,939 17,586 ————————————————————————————————————	1,567,391 17,659,563 223,961 825,182 2,100,701 1,900,710 82,202	104,135 1,350,031 19.546 28,506 102,673 77,982 2,886 143,729	2,535,597 33,536,677 211,287 1,384,331 1,849,596 908,656 61,376 3,523,507
Нау	2,528,894	Tons. 3,465,633	2,606,316	Tons. 2,852,465	2,256,331	Tons. 2,243,435	2,548,450	Tons. 2,581,823
Forage crops: Summer Feeding Winter ,,	- - -	_	49,221 117,329	939,311	=	_	11,854 27,886	200,827
Potatoes Other Field Roots blax	179,663 114,289	Bushels, 17,635,151 41,200,779 71,339	176,170 169,387 6,388	Bushels. 20,042,258 63,368,463 67,276	125,606 12,366	Bushels, 15,680,065 2,610,359 29,151	127,205 9,029 1,881	Bushels. 17,135,739 3,526,187 19,309
Tobacco Hops	=	<i>Lhs.</i> 314,086 837,647	3,144 965	<i>Lbs.</i> 3,503,739 603,075	=	$Lbs. \ 3,958,737 \ 180,297$	8,661 116	<i>Lbs.</i> 7,655.975 62,930
Grass seed Clover ,,	=	Bushels. 236,819	=	Bushels, 80,339 133,744	<u>-</u>	$\left. egin{array}{c} Bushels. \ 86,197 \end{array} ight. ight.$	=	Bushels. 55,622 2,402
		New Bri	Inswick.			Nova S	COTIA.	
Wheat: Spring Fall	} 17,306 {	Bushels, 206,610 3,199	26,654 336	Bushels, 376,726 4,973	. } 14,157 {	Bushels. 158,306 7,500	16,174 160	Bushels. 246,325 2,151
Total Wheat	17,306	209,809	26,990	381,699	14,157	165,806	16,334	248,476
Barley Oats Rye Indian Corn, in ear Buckwheat Peas Beans Mixed Grains	6,141 157,176 — — — — — —	100,917 025,329 6,321 21,021 1136,528 24,352 20,137	4,581 186,932 188 259 73,521 1,707 709 1,230	99,050 4,816,173 2,809 12,509 1,390,885 16,808 13,573 27,706	11,992 94,117 — — — — — — —	227,580 1,559,842 23,500 16,890 184,421 19,536 24,950	7,710 91,087 1,018 177 9,371 156 824 2,900	181,086 2,347,598 15,702 9,358 196,498 3,067 16,034 90,869
Hay	470,834	Tons. 476,069	549,538	Tons. 512,584	539,057	Tons. 632,391	554,371	Tons. 658,330
Forage crops: Summer Feeding Winter ,,	=	=	665 3,473	7,687	=	=	590 1,592	5,64
Potatoes Other Field Roots Flax	42,703 5,075	Bushels. 4,827,830 974,363 459	40,330 7,119 57	Bushels. 4,649,059 2,070,486 283	44,154 6,843	Bushels. 5,113,612 1,349,076 410	37,459 6,557	Bushcls 4,894,413 2,074,800
Tobacco Hops	=	Lbs. 702 27,791	2 116	Lbs. 587 31,775	=	Lbs. 228 18,192	=	Lbs. 56 4,57
Grass seed Clover ,,	=	Bushels. 4,947	=	Bushels. 2,376 720	=	Bushels. 2,117	=	Bushels 54

No. 48.—ACREAGE under the PRINCIPAL CROPS and PRODUCE of those Crops in the SEVERAL PROVINCES of the DOMINION, according to the Census taken in each of the Years 1891 and 1901—continued.

	189	i.	19	01.	18	91.	19	01.
Crops.	Acreage.	Produce.	Acreage.	Produce.	Acreage.	Produce.	Acreage.	Produce.
	F	rince Edw.	ARD ISLAND			BRITISH Co	DLUMBIA.	
Wheat: Spring Fall	43,493 1,210	Bushels, 596,761 16,603	42,318	Bushels. 738,679	} 15,156 {	Bushels. 318,453 69,817	12,064 3,903	Bushels. 276,678 91,741
Total Wheat	44,703	613,364	42,318	738,679	15,156	388,300	15,967	368,419
Barley Oats Rye Indian Corn, in ear Buckwheat Peas Benns Mixed Grains Hay Forage crops :	7,594 153,924 — — — — 150,108	147,880 2,922,552 2,651 84,460 4,735 2,445 Tons. 182,959	4,563 164,472 5 37 2,993 148 38 6,788 181,996	105,625 4,561,097 65 834 49,689 2,245 496 227,146 Tins 168,326	2,228 24,148 — — — — — — — 64,611	79,024 943,088 6,141 3,938 276 85,774 4,888 70ns. 102,146	2,232 34,366 730 51 57 2,948 56 571 102,751	73,790 1,441,566 17,328 1,849 1,899 60,074 1,780 13,669 <i>Tons.</i> 170,187
Summer Feeding Winter ,, Potatoes Other Field Roots Flax	43,521 4,411 —	Bushels. 7,071,308 2,005,453 746	1,309 718 33,405 8,905 28	3,737 Bushels, 4,986,633 3,932,591 281	4,213 1,443	Bushels, 685,802 516,242 364	543 665 8,184 1,979	3,306 Bushels. 956,126 635,988
Tobacco Hops	= ;	Lbs, 795 5,637 Bushels,	17 2	Lbs. 30,994 1,425 Bushels.	=	Lbs. 343 55,288 Bushels.	61 262	Lbs. 61,830 299,717 Bushels.
Grass seed Clover ,,	=	12,417	_	8,362 1,419	=	1,658	=	462 150
		MANIT	OBA.		No	RTH-WEST T	ERRITORIE	5.
Wheat: Spring Fall	896,622 {	Bushels, 16,089,259 2,961	1,965,080 120	Bushels, 18,350,977 2,036	113,811 {	Bushels, 1,788,083 4,326	529,147 827	Bushels, 9,985,503 , 18,469
Total Wheat	896,622	16,092,220	1,965,200	18,353,013	113,811	1,792,409	530,274	9,103,972
Barley	56,505 256,211 ———————————————————————————————————	1,452,433 8,370,212 12,952 3,429 178 10,872 434 ——————————————————————————————————	139,672 573,858 937 62 56 406 98 769	2,666,803 10,592,600 7,085 1,944 1,294 1,950 710 13,323 Thax. 477,759	8,467 61,637 — — — — —	215,460 1,6-2,314 1,529 1,535 300 5,701 119 —————————————————————————————————	22,897 259,552 2,339 25 19 115 2 484	473,554 6,061,422 30,132- 1,400 300 1,497 52 5,847 Tons. 831,157
Forage crops: Summer Feeding Winter , Potatoes Other Field Roots Flax Tobacco Hops Grass seed Clover seed	9,791 2,102 — — — —	Bushels. 1,757,231 547,559 34,588 Lbs. 1,807 1,022 Bushels. 849	1,063 42,604 16,042 978 14,404 10 7	53,191 Bushels. 1,920,794 232,243 81,898 Lhs. 6,365 650 Bushels. 282 15	3,891 1,877 — — —	Bushels. 538,126 429,577 1,462 Lbs. 1,238 356 Bushels. 295	1,743 15,095 9,925 1,205 327 11	37,676 Hushels. 1,277,793 234,378 3,113 Ibs. 6,682 73 Bushels. 1,785 38

Note.—Later particulars cannot be stated for all Provinces, but such information that is available for 1903 is given in the next Table.

No. 49.—Acreage under the Principal Crops and Produce of those Crops in the Provinces of Ontario, New Brunswick, Manitoba, and the North-West Territories during the Year 1903.

Crops.	ראס	ARIO.	New Br	unswick.	Mani	това.		-WEST TORIES.
	Acreage.	Produce.	Acreage.	Produce.	Acreage,	Produce.	Acreage.	Produce.
Wheat: Spring Fall	 248,518 665,028	Bushels. 4,650,707 17,212,763	} 21,544	Buehels. 456,245	2,442,873	Bushels. 40,116,878	837,234 3,440	Bushels. 16,029,149 82,420
Total Wheat	 913,546	21,893,470	21,544	456,245	2,442,873	40,116,878	840,674	16,111,569
Barley Oats Rye Flax Indian Corn :	 709,839 2,638,665 179,277	24,378,817 109,874,053 2,970,768	4,113 176,909 —	105,117 5,791,607 —	326,537 855,431 4,899 55,900	8,707,252 83,035,774 88,182 586,950	69,667 440,662 32,431	1,741,209 14,179,705 292,852
For Husking	 378,924 209,727	29,287,888 Tons, 2,564,400	}		Cannot	be stated.		
Buckwheat Peas Potatoes Turnips Carrots Mangel-Wurzels Hay and Clover	 95,487 407,133 53,039 139,011 134,469 7,805 80,918 2,783,565	336,367 34,367 36,367 378,246 16,676,447 69,316,341 2,612,778 41,768,239 Tons. 4,336,562	Cannot 34,514 5,001	1,424,728 be stated. { 4,686,906 2,595,156 be stated.	2,357 Cannot 1 27,198	to stated. 4,757,000 (a)3,452,340	Cannot	be stated.

Note.—Similar particulars for the other Provinces of the Dominion are not available.

No. 50.—Number of Horses, Horned Cattle, Sheep, and Pigs in the Several Provinces of the Dominion according to the Census taken in each of the Years 1891 and 1901.

_	Hor	SES.	Horned	CATTLE.	SH	ЕЕР.	Pigs.	
Provinces.	1891.	1901.	1891.	1901.	1891.	1901.	1891.	1901.
Ontario Quebec New Brunswick Nova Scotia Princo Edward Island British Columbia North-West Territories	No, 771,838 314,290 59,773 65,017 37,392 44,521 86,735 60,976	No. 721,138 320,673 61,782 62,508 33,731 37,325 163,847 176,162	No. 1,940,673 969,312 201,692 321,772 91,695 126,919 230,696 231,827	No. 2,487,806 1,365,829 227,196 316,174 112,779 125,002 349,886 591,739	No. 1,021,769 730,286 182,941 331,492 147,372 49,163 35,838 64,920	No. 1,046,456 654,503 182,524 285,244 125,546 83,350 29,464 154,152	No. 1,121,396 369,608 50,945 48,048 42,629 30,764 54,177 16,283	No. 1,562,696 404,163 52,763 45,405 48,007 41,419 126,459 73,926
Total	1,470,572	1,577,493	4,120,586	5,576,411	2,563,781	2,511,239	1,733,850	2,353,838

Note.—Later particulars cannot be stated for all Provinces, but such information that is available for the years 1902 and 1903 is given in the next Table

No. 51.—Number of Horses, Horned Cattle, Sheep, and Pigs in the Provinces of Ontario and Manitoba in each of the Years 1902 and 1903.

Provinces.		Years.	Horses.	Horned Cattle,	Ѕнеер.	Pigs.
Ontario (on 1st July) Manitoba (on 31st July)	{	1902 1903 1902	No. 626,106 639,581 146,591	No. 2,562,584 2,674,261 282,343	.Vo. 1,715,513 1,642,627 20,518	1,684,635 1,977,386 95,598
inamicona (on Sist July)	(1903	161,250	310,577	22,569	105,157

⁽a) Roots of all kinds (except potatoes).

No. 52.—NUMBER of DISTILLERIES and BREWERIES, and QUANTITIES of VARIOUS ARTICLES subject to Excise Duties Produced and taken for Consumption, in each of the Years ended 30th June 1902, 1903, and 1904.

							1902.	1903.	1904.
						-	Y.	e.	
Distilleries Breweries Spirits, Distilled , taken for Co	 nsumptio	 n		 Imp. "	 Proof "	No. Gails. Gails.	10 133 3.234,147 3,123,430 27,623,767	10 134 4,063,603 3,208,767 25,755,154	12 134 5,678,154 3,713,071 27,335,985
Total Malt Manufac taken fo Malt used for Brewi	r Consun	nption	•••	•••		Lbs.	72,870,603 71,440,519 69,033,617	66,492,160 67,608,157 64,192,743	68,503,928 75,430,347 67,301,438
Grain, &c., used for Malc Indian Corn Rye Wheat Oats Molasses To	· ···	on :				Lbs. """"""""""""""""""""""""""""""""""""	3,432,066 41,397,871 9,449,057 29,470 413,965 ————————————————————————————————————	4,435,316 49,515,912 12,035,017 2,036,962 475,692 1,514,687 70,013,496	6,130,008 67,240,289 15,735,254 547,175 690,214 7,993,675
Tobacco, Manufactu Cigarettes ,, Cigars ;; Snuff ,, Tobacco, Snuff, and Cigars taken for Cor	 Cigarette		 for C	onsum	 ption	Lbs. No. Lbs. No.	11,466,478 138,266,934 156,686,795 173,188 22,677,302 151,780,516	12,664,497 178,734,031 171,996,232 170,622 24,653,214 168,290,422	12,662,601 215,882,930 183,048,907 178,058 25,348,131 180,485,202

No. 53.—QUANTITIES of SPIRITS, BEER, WINE, and TOBACCO subject to EXCISE and CUSTOMS DUTIES taken for CONSUMPTION per Head of Population in each of the Years 1902, 1903, and 1904.

	Years ended 30th June.						BEER.	WINE.	Tobacco.	
				Galls.	Galls.	Galls.	Lbs.			
1902				0.80	5·10	0.09	2.40			
1903	•••			0.87	4.71	0.10	2.55			
1904	1904			0.95	4.92	0.10	2.77			

No. 54.—CREAMERIES AND CHEESE FACTORIES: QUANTITY of BUTTER and CHEESE made in various Provinces of the Dominion in each of the Calendar Years 1901, 1902, and 1903 (so far as can be stated).

[From the Statistical Year Book of Canada.]

						CREAMERIES	·.					
	YEARS.			Number of	Витты	R MADE.	AVERAGE NUMBER	AMOUNT PAID TO				
				CREAMERIES.	Quantity.	Value.	OF PATRONS,	Patrons.				
					Ontario.							
1901 1902 1903	•••		•••	286 282 265	Lbs. 9,047,260 11,082,078 10,812,126	Dollars. 1,798,264 2,181,400 2,096,593	19,696 21,672 19,602	Dollars. 1,548,576 1,887,026 1,767,595				
					New Brunswick.							
1901 1902 1903	•••		 	3.5 40 42	542,626 750,911 895,086	111,043 153,063 182,423	1,422 1,543 1,466	Not stated.				



DOMINION OF CANADA.

No. 54.—CREAMERIES AND CHEESE FACTORIES: QUANTITY of BUTTER and CHEESE made in various Provinces of the Dominion in each of the Calendar Years 1901, 1902, and 1903 (so as far as can be stated)—continued.

						CREAMER	RIES—cont.					
	YEAR	s.		NUMBER OF	!	TTER MADE.		RAGE A	MOUNT PAID TO			
				CREAMERIES.	Quantity	. Valu	0	F RONS,	PATRONS.			
						PRINCE EDV	vard Island.					
1901 1902 1903	•••	•••		(a) 32 (a) 35 (a) 37	Lbs. 633,679 716,384 556,452	152,8	792 889 Not s	stated.	Dollars. Not stated. 117,097 87 707			
					Manitoba,							
1901 1902 1903	•••	•••	•••	} Not stated	2,460,650 1,406,450 1,532,835	261,6	500 ¡}	Not sta	ted.			
					THE TERRITORIES.							
1901 1902 1903	•••	•••	•••	19 19 19	672,393 532,477 663,066	104,6	30	1,345 1,014 1,231	Not stated.			
					CHEESE FACTORIES.							
				Number of	QUANT	TITY OF	GROSS VALUE	AVERAGE NUMBER	AMOUNT			
				FACTORIES.	Milk used.	Cheese made.	OF CHEESE.	OF PATRONS.	TO PATRONS.			
						Окт	ARIO.					
1901 1902 1903		•••		1,167 1,127 1,126	Lbs. (b) 1,434,540,520 1,537,532,591 1,734,676,167	Lbs. 134,942,517 146,805,776 165,306,573	Dollars, 12,269,073 14,792,924 17,203,233	59,377 55,843 57,102	Dollars, 10,814,539 13,153,255 15 393,250			
						New Br	UNSWICK.	·				
1901 1902 1903	•••			56 55 50	19,266,366 19,381,823 20,301,040	1,887,370 1,910,733 1,996,377	175,205 188,712 205,216	2,001 1,701 1,670	} Not stated.			
				PRINCE EDWARD ISLAND.								
1901 1902 1903	 	•••		(c) 43 (c) 43 (c) 41	37,675,037 26,905,986 29,833,622	3,597,689 2,568,166 2,729,556	324,387 257,071 279,752	Not stated.	248,611 203,139 220,769			
				<u></u>		MANI	TOBA.					
1901 1902 1903	•••			Not st	ated {	1,039,392 1,093,653 1,382,304	88,348 111,443 151,362	} Not	stated.			

Note.—There are a few Creameries and Cheese Factories in the other Provinces of the Dominion, but the details are not complete.

(b) Sic in original.

⁽a) Of these, 27 in 1901 and 1902 and 28 in 1903, also made cheese.(c) Of these, 27 in 1901 and 1902 and 28 in 1903, also made butter.

No. 55.—QUANTITIES and VALUE of VARIOUS METALS and MINERALS, &c., PRODUCED in the DOMINION of CANADA in each of the Years ended 31st December 1901, 1902, and 1903.

[From the Statistical Year Book of Canada.]

D	190	01.	19	02.	1903.		
Preduct	QUANTITIES.	Value.	QUANTITIES.	VALUE.	QUANTITIES.	VALUE,	
Asbestos \{ \begin{array}{cccccccccccccccccccccccccccccccccccc	40,217 6,227,352 365,531 37,827,019 1,167,320 293,799 83,100	Dollars. 1,259,759 12,005,565 1,228,225 6,096,581 21,128,503 340,148 1,212,113	40,416 7,193,142 502,013 38,804,259 1,032,253 332,045 71,664	Dollars. 1,148,319 14,478,181 1,519,185 4,511,383 21,336,667 359,277 1,013,007 stated.	41,677 7,643,999 561,318 42,684,454 91,639 314,489 42,652	Dollars. 929,757 15,095,423 1,734,404 5,649,487 18,843,599 388,459	
Lead	51,900,958 9,189,047 622,392 59,428 5,589,192	2,249,387 160,000 4,594,523 1,008,275 262,328 3,265,354	22,956,381 10,693,410 530,624 61,456 4,291,317	934,095 135,904 5,025,903 951,190 292,581 2,238,351	18,139,283 12,505,510 486,637 62,452 3,198,581	768,562 177,857 5,002,201 1,018,974 297,517 1,709,642	

Note.—For further details respecting Mineral Productions, see the succeeding Tables, Nos. 56 and 57.

No. 56.—Production of Coal, Gold and Silver in the various Provinces of the Dominion during each of the Calendar Years 1901, 1902, and 1903.

[From the Statistical Year Book of Canada.]

Provinces.		COAL.		Gold. (a)			Silver.		
PROVINCES.	1901,	1902.	1903,	1901.	1902.	1903.	1901,	1902	1903.
	Tons of 2,000 lbs.	Tons of 2,000 lbs.	Tons of 2,000 lbs.	Dollars.	Dollars.	Dollars.	Oze.	Ozs,	Oze.
Ontario	_		-	244,837	229,828	188,036	151,400	145,000	17,7
Quebec Nova Scotia	4,158,068	5,161,316	5,653,338	3,000 516,963	8,073 627,357	3,712	11,459	42,500	28,6
British Columbia	1,660,515	1,531,902	1,360,216	5,318,703	5,961,409	527,806 5,873,036	5,151,333	3,917,917	2,996,2
New Brunswick	17,630	18,795	16,000				11 0,	1	21000
Manitoba)			—	l 	. –	li —	ı —	-
Yukon	391,139	478,129	614,445	18,000,000	11,500,000	12,251,000	195,000	185,900	146,0
The Territories)		(15,000	10,000	_	(—	-	-
Total	6,227,352	7,193,142	7,643,999	24,128,503	21,336,667	18,843,590	5,539,192	4,291,317	3,198,5

⁽a) The figures showing quantities of gold produced in each Province are not available, but the total quantity produced in the Dominion in 1901, was 1,167,320 ozs., and in 1902, 1,032,253 ozs.

No. 57.—QUANTITY of PIG IRON, STEEL INGOTS and PUDDLED BARS MANUFACTURED, and Amount of Bounty Paid thereon, during each of the Years ended 30th June, 1901, 1902, and 1903.

[From the Statistical Year Book of Canada.]

				Pig Ii	RON.		Steel	Ingots.	PUDDLED BARS.		
	YEARS ENDED 30TH JUNE.		Quantit	y Made.			Quantity				
			From Foreigr. Ore.	From Canadian Ore.	Total.	Total. Bounty Paid.		Bounty Paid.	Quantity Made.	Bounty Paid	
1901			Tons of 2,000 lbs. 50,581	Tons of 2,000 lbs. 99,758	Tons of 2,000 lbs. 150,339	Dellars. 351,259	Tons of 2,000 lbs. 33,352	Dollars. 100,058	Ton« of 2,000 lbs. 5,563	Dollars. 16,703	
1902	•••		269,553	73,101	311,651	693,109	64,445	84,610	6,984	17,710	
1903	•••		274,741	46,450	321,191	670,340	232,641	721,924	2,482	9,541	

Note.—For the rates of bounty payable, see the rext Table.

No. 58,--RATES of BOUNTY payable on VARIOUS ARTICLES by the CANADIAN GOVERNMENT.

(Revised and corrected up to the end of 1904.)

ARTICLES ON WHICH BOUNTY IS PAID.	RATES OF BOUNTY.
IRON AND STEEL,	Per ton of 2,000 lbs.
Under Act No. 6 of 1897 (a):— i. Steel ingots manufactured from ingredients of which not less than 50% of the weight thereof consists of pig iron made in Canada	} \$3
ii. Puddled iron bars manufactured from pig iron made in Canada iii. Pig iron manufactured from ore:	\$3
On the proportion produced from Canadian ore	\$3
Note.—In accordance with the provisions of Act No. 68 of 1903, assented to on October 24th, 1903, the above bounties are to be continued to 30th June, 1907, but are subject to an annual reduction to rates as follows: From July 1st, 1903, to 30th June, 1904	\$2
, 1905, , , 1906 55%, , , , , , , , , , , , , , , , , ,	,
Under Act No. 68 of 1903 as amended by Act 39 of 1904:— iv. Articles manufactured in Canada from steel produced in Canada from ingredients of which not less than 50%, of the weight thereof consists of pig iron made in Canada, viz.:— (1) On rolled round wire rods, not over 4th of an inch in diameter when sold to	
wire manufacturers for use or when used in making wire in their own factories in Canada	\$ 6
(2) On rolled angles, tees, channels, beams, joists, girders, or bridge building or structural rolled sections, and on other rolled shapes not round, oval, square, or flat, and weighing not less than 35 lbs, per lineal yard, and also	\$ 3
on flat eye-har blanks, when sold for consumption or when used in Canada (3) On rolled plates not less than 30 inches in width, and not less than 1 inch in	
thickness, when sold for consumption or when used in Canada for manufacturing purposes for which such plates are usually required, not including plates to be sheared into plates of less width	\$3
Under Act 31 of 1903 : LEAD.	
Lead contained in lead-bearing ores mined in Canada	f 75 cts. per 100 lbs. to 30th
[Provided that (1) the sum to be paid as bounty shall not exceed \$500,000 per annum, and that (2) when the standard price of pig lead in London, England, exceeds £12 10s, per ton of 2,240 lbs., such bounty shall be reduced by the amount of such excess.]	June, 1908.
Note.—The Governor has power to grant bounties at such a reduced rate as may be deemed just, on lead contained in ores mined in Canada and exported for treatment abroad in such cases where charges for transportation and treatment of lead ores in Canada is excessive.	
Bounty may also be granted at the discretion of the Governor-in-Council on the products of lead manufactured in Canada direct from lead ores mined in Canada, without the intervention of the smelting process.	
BINDER TWING. Under Act 5 of 1903 :	
The bounty is to be equal to the amount paid as export duty in the Philippine Islands on manilla fibre produced in those islands, and used in the manufacture of binder twine in Canada, to be payable only in respect of binder twine manufactured on and after 1st September, 1902.	
Note.—The bounty is not to exceed 3 ct. per lb. on manilla fibre so used in the manufacture of binder twine.	
Under Act 25 of 1904 :	
On all crude petroleum produced from wells in Canada on and after June 8th, 1904	14 cents per Imperial gallon.
BEETROOT SUGAR,	
Under Acts 11 of 1901 and 9 of 1904:— For sugar of a first-class marketable quality produced at any factory within the Province of Ontario from sugar beets grown within the Province. [A sum of \$375,000 (\$225,000 under Act 11 of 1901 and \$150,000 under Act 9 of 1991) was set apart for the payment of the bounty, and not more than \$75,000 may be paid out of the Fund in any one year. In case the claims exceed that amount, the sum of \$75,000 will be divided in proportion to the amount of the claims. Claims will only be paid under the following conditions: [1] During the first year of the operations of the factory the full sum of at least \$4 per ton be paid-for all beets delivered at the factory, under contract	teent. per lb. annually during the first five years of the operations of the factory.
irrespective of the quantity of saccharine matter contained in such beets. (2) During the operations of the second, third, fourth, and fifth years of the factory for all beets grown according to contract and delivered at the factory shall be paid the rate of 331 cents per ton for every one per cent. of sugar which such beets contain. (3) All forms of contract for growing and delivery of beets must be submitted to the Minister of Agriculture for approval.	

Note.—For Fishing Bounties, see Table No. 46, p. 567.

(4) Act No. 6 of 1897 was brought into force on April 23rd, 1897, by Act No. 11 of 1898, and was continued to 30th June, 1907, by Act No. 8 of 1899. This latter Act was amended, so far as relates to the rates annually payable, by Act No. 68 of 1903.

No. 59.—RETAIL PRICES of VARIOUS ARTICLES OF USE or CONSUMPTION at MONTREAL in each of the Years 1901, 1902, and 1903.

[From the "Annual Reports of the Department of Interior."]

							RETAIL PRICES.	
		ART	ICLES.		* - *** **	1901.	1902.	1903.
Bacon		•••			per Lb.	\$ ets.	\$ cts. \$ cts. 0 13 to 0 15	\$ cts. \$ cts. 0 12 to 0 18
Beef	•••	•••	•••	•••	,,	0 05 , 0 15	0 05 ,, 0 18	0 06 ,, 0 15
Bread : Best Wh	iite		•••	}	oer 4 Lb. loaf.	16 cents	16 cente	16 cents
Brown	•••	•••	•••	1	oer 6 Lb. loaf.	16 "	16 ,,	16 ,,
Butter	:		•••	•••	per Lh.	0 18 to 0 30	0 18 to 0 25	0 18 to 0 25
Cheese	•••	•••	•••	•••	,,	0 12 , 0 15	0 13 ,, 0 15	0 12 ,, 0 25
Coal	•••	•••	•••	•••	per Ton.	5 75 , 6 50	6 00 , 6 50	6 50 to 7 00
Coal Oil	•••		•••	•••	per Gallon.	0 20 ,, 0 30	0 20 ,, 0 28	0 20 ,, 0 27
Coffee, roo	sted		•••		per Ll.	0 20 , 0 40	0 20 ,, 0 40	0 25 ,, 0 50
Cornmeal	•••	•••	•••	•••	per 100 Lbs.	2 00 , 2 50	2 00 ,, 3 00	2 cts. to 4 cts. per
Eggs		•••	•••	•••	per Doz.	0 12 , 0 30	0 15 , 0 25	0 15 to 0 25
Firewood	•••	•••		•••	per Cord.	4 00 , 7 00	4 50 ,, 6 50	4 00 ,, 7 00
Fish : Herring	×	•••			per Barrel.	5 00 n 6 00	(a) 0 35 to 0 40	(a) 0 20 ,, 0 30
Flour	•••	•••	•••	•••	per Barrel.	4 00 ,, 5 50	4 00 ,, 5 50	4 00 ,, 5 50
Buckwl	ieat	•••	•••		per 100 Lha.	2 00 , 2 50	2 00 , 3 00	2 cts. to 4 cts. per
Ham	•••	•••	•••		per Lb.	0 09 ,, 0 15	0 13 ,, 0 15	0 12 to 0 18
Milk			•••		per Quart	0 05 , 0 08	0 05 ,, 0 08	0 05 , 0 08
Mustard	•••	•••			per Lb.	0 25 , 0 40	0 25 ,, 0 40	0 23 ,, 0 40
Mutton	•••	••			, 1	0 10 , 0 15	0 10 ,, 0 15	0 08 , 0 12
Oatmeal	•••		•••		per 100 Lbs.	2 00 ,, 2 50	2 00 ,, 3 00	2 cts, to 4 cts, per
Pepper	•••	•••	•••	•••	per Lb.	0 20 ,, 0 40	0 20 , 0 40	0 20 to 0 40
Pork	•••	•••	•••		, ,	0 12 , 0 15	0 10 ,, 0 15	0 10 ,, 0 12
Pointoes	•••	•••	•••		per Bushel	0 30 , 0 60	0 10 ,, 0 75	0 50 ,, 0 60
Rice	•••	•••	•••	•••	per Lb.	0 04 , 0 06	6 03 ,, 6 05	0 04 ,, 0 06
Salt	***		•••	•••	•	l cent	l oent	0 01 ,, 0 02
Soap, lau		•••	•••	•••	"	0 05 to 0 07	0 05 to 0 08	0 03 ,, 0 07
Sugar :)	•••	•••	•••	"	V 0 tu V 01		
Brown	•••	•••	•••		,,	0 031, 0 04	4 cents	0 031 , 0 04
White	•••	•••	•••	•••	,,	0 041 , 0 05	5 ,,	0 04 ,, 0 06
Ten : Black		•••			37	0 15 n 0 50	0 20 to 0 60	0 15 ,, 0 50
Green	•••	•••	•••	•••	"	0 15 , 0 50	0 20 ,, 0 50	0 15 ,, 0 50
Tobacco	•••	•••			,,	0 15 ,, 1 00	0 10 , 1 00	0 15 , 1 00
Veal				•••	,,	0 10 ,, 0 15	0 10 ,, 0 15	0 10 ,, 0 15

(a) Price per dozen.

No. 60.—Average Market Prices of various Agricultural Products in the Province of Ontario during the Six Months ended December 1901 and 1902, and during the Four months ended December, 1903.

PERIOD ENDED DECEMBER.	FALL WHEAT.	Spring Wheat.	Barley.	OATS.	Peas.	BEANS.	Rye.	Виск- wнеат.	Corn (in ear.)	HAY.	Potatoes.	Wool.
	Per Bshl.	Per Bshl.	Per Bshl	Per Bshl.	Per Bshl.	Per Bshl.	Per Bshl.	Per Bshl.	Per Bshl.	Per Ton.	Per Bshl.	Per Lb.
1901	Cts. 66·1	Cts. 66·8	Cts. 45·0	Cts. 36·2	Cts. 65·3	\$ Cts. 1 25	Cts. 49·3	Cts. 48·4	Cts. 38·0	\$ Cts. 7 99	Cts. 42 [.] 6	Cts. 13·4
(6 months) 1902	70.7	69:6	45.1	34.8	71.0	1 35	50.2	48.0	40.6	8 15	56.5	12.8
(6 months) 1903 (4 months)	75.1	74·4 •	42.1	29:3	64:3	1 41	48.6	44.3	36-9	7 94	44.1	10.0

Note.—Similar particulars for other Provinces are not available.

No. 61.—Average Rates of Wages Paid at Montreal for various Descriptions of Labour in each of the Years 1901, 1902, and 1903.

[From the "Annual Reports of the Department of the Interior."]

_		_			RATES OF WAGES.														
Descript	NONS O	r Labo	UR.	į	1901.				1902.				1903.						
Farm Labourers (with bo	oard)			per Month	\$ 10	cts. 00	to	\$ 20	cts. 00	\$	cta. 00	to	\$ 20	cts. 00	\$ 10	cts.	to	\$ 18	cts. 00
Female Farm Servants (v	rith box	rd)	•••	11	6	00	**	12	00	6	00	1)	13	00	6	00	"	12	00
" Cooks	,,		•••	11	10	00	11	20	00	10	00	,,	20	00	12	00	,,	20	00
" Domestics	**		•••	,,	8	00	"	15	00	8	00	11	15	00	8	00	11	18	00
Gardeners)1		•••	,,	12	00	,,	20	00	12	00	21	25	00	12	00	17	25	00
Lumbermen	p		•••	"	18	00	11	30	00	18	00	r	30	00	16	00	,,	30	00
Bricklayers		•••	•••	per Day	2	50	,,	3	50	2	50	,,	3	50	2	60	11	3	50
Carpenters		•••	•••	n	2	00	,,	2	50	1	50	**	2	00	1	75	**	2	25
Electricians	•••	•••	•••	,,	2	00	,,	2	60	2	00	,,	2	50	2	00	,,	3	60
Engine Driver, stationary	,	•••	•••	11	2	00	"	2	50	2	00	17	2	٥٥	2	00	٠,	2	50
General Labourers	•••	•••	•••	,,	1	25	11	1	75	1	25	,,	1	50	1	25	"	1	50
Laundresses				,,	0	75	",	1	00	0	75	,,	1	00	0	75	"	1	00
Masons	•••	•••	•••	,,	2	00	"	3	00	2	00	**	3	00	2	00	11	3	00
Mechanics		•••	•••	"	2	00	**	2	50	2	00	**	2	50	2	00	**	3	00
Mill Hands		•••	•••	11	1	25	11	1	75	1	25	**	1	75	2	00	,,	5	00
Miners		•••		,,	1	50	"	2	00	1	50	11	2	00	1	25	,,	1	75
Saddlers	•••	•••	•••	**	1	50	,,	2	00	1	60	::	2	00	1	50	,,	2	ÇO
Shipwrights		•••	•••	,,	2	00	"	2	50	1	60	,,	2	60	1	50	11	2	50
Shoemakers		•••	•••	11	1	50	**	2	50	1	50	**	2	00	1	50	,,	2	50
Smiths			•••	**	1	50	"	2	00	1	50	**	2	00	1	50	,,	2	00
Tailors		•••	•••	11	1	50	"	2	60	1	50	,,	2	50	1	50	**	2	00
Plumbers		•••	•••	11	1	50	,1	2	50	1	50	10	2	50	1	50	11	2	50
Wheelwrights				11	2	00	"	2	50	2	00	.,	2	50	2	co	**	2	60

Note.—The average cost of board and lodging for working-men at Montreal was from \$3 to \$4 per week in each of the above mentioned years. The rent of working-men's dwellings (three to four rooms) was from \$6 to \$9 per month in 1901 and 1902, and from \$7 to \$10 in 1903. It is stated that in the suburbs cheaper rents were obtainable.

21405-1

No. 62.—ABSTRACT of METEOROLOGICAL OBSERVATIONS taken at the UNDER-MENTIONED PLACES in CANADA during each month of the Year 1903.

				STATIONS AN	D HEIGHT I	N FEET ABOVE	E SEA LEVEL		
	Монтив.	Toronto, Ont. (350.)	Montreal, Que. (187.)	Halifax, N. S. (118.)	St. John, N. B. (116.)	Charlotte- town, P.E.I. (38.)	Winnipeg, Man. (761.)	Edmonton, N. W. T. (2,158.)	Victoria, B. C.
		Highest in Shade. Lowest in Shade.	Highest in Shade. Lowest in Shade.	Highest in Shade. Lowest in Shade.	Highest in Shade. Lowest in Shade.	Highest in Shade. Lowest in Shade.	Highest in Shade. Lowest in Shade.	Highest in Shade. Lowest in Shade.	Highest in Shade.
1			S	Droi	iees banken	неіт.			
	January February	44 — 5 45 — 6	38 -20 46 -12	47 - 2 50 - 3	47 -12 49 - 5	41 -10	35 —29 36 —37	47 —28 49 —36	-54· 30 53 27
	March April	68 16 76 14	62 0 82 13	60 11	50 4 72 17	48 3 64 15	47 —15 71 14	50 —30 63 12	56 26 61 31
TEMPERA- TURE	May June	83 29 88 44	85 28 81 46	81 30 77 35	72 28 75 42	73 28 77 32	84 17 87 34	90 21 84 32	65 39 88 42
	July August September	91 47 83 47 84 39	88 47 80 43 83 40	87 44 79 41 87 37	80 48 74 48 82 39	83 42 80 43 76 38	94 35 83 37 78 24	78 41 77 37 76 27	75 47 76 43 71 42
	October November	71 28 70 6	67 25 56 4	71 31 67 18	63 27 62 12	68 30 57 17	69 15	78 19 74 —15	66 37
Ĺ	December FOR THE! YEAR	91 -10	37 -16 88 -20	87 - 3	$-\frac{49 - 5}{82 - 12}$	47 - 5 83 -10	32 —30	90 -36	51 34
ſ				<u> </u>	Іксика.	<u> </u>			
	January	2.7	4-1	5-1	4.0	2.8	0.3	(b) 0.5	5-9
	February	2·8 1·8	5·3 3·5	3·7 ·7·3	3·6 7·3	2·4 4·7	0·1 -1·1	0·5 1·0	1:3
TOTAL	April May June	3·7 1·8 3·2	2·2 0·1 4·7	6·5 0·7 3·5	5·7 3·1 3·1	0.8	0·5 3·4 0·5	0·5 4·2 .2·0	0-8
PRECIPI- TATION (a)	July August	4·3 3·6	2·9 3·2	4·3 4·2	2·3 1·5	3·2 2·2	3·0 2·0	4·1 7·7	0-5
	September October	0·1 2·8	1·3 3·7	4·2 5·4	2·2 4·1	4·2 3·7	2·8 0·7	1·8 0·0	3.8
	November December	1·3 2·0	1:5 4:3	9·6 4·6	G·1 3·8	7·9 4·3	0·0 1·0	0·6 0·2	21
l	TOTAL FOR }	30.4	36.8	58-1	46.8	42.8	15.4	23·1	264

 ⁽a) Ten inches of snow have been considered as equivalent to one inch of rain.
 (b) Figures for Calgary (3,389 feet above sea level) the particulars for Edmonton not being available

NEWFOUNDLAND.

No. 1.—AREA, and POPULATION of EACH SEX, according to the CENSUS taken in each of the Years 1891 and 1901, and as estimated on 31st December, 1903.

ARKA.	YEARS,			POPULATION.	
AREA.	, I EARS.		Males.	Females.	TOTAL.
Sq. Miles.		-			
[1891 (Census)		100,775	97,159	197,931
42,731 (a)	1901 ,,		111,311	105,726	217,037
(1903 (Estimated)		113,162	107.083	220,215

(a) Exclusive of Labrador, with estimated area of 120,090 square miles, and a total population of 4,106 in 1891, 3,631 in 1901, and 3,917 in 1903.

No. 2.—Number of State-Aided Schools, and of Scholars on the Rolls in each of the Years ended 30th June 1900 and 1901.

DESCRIPTION OF	. i	Number	NUMBER OF	r Scholars on	THE ROLLS.
Senoois.	1	or Schoops,	Males.	Females.	TOTAL.
		,	Year ended :	30TH JUNE, 1900).
Board Schools		644	16,132	13,653	29,785
Aided Private Schools		48	2,080	3,627	5,707
Secondary Schools	•••	7	787	252	1,039
Тотац		699	18,999	17,532	36,531
		Y	EAR ENDED 30	оти Ј икк, 1901.	
Board Schools		652	16,525	14,563	31,088
Aided Private Schools		54	2,458	3,586	6,014
Secondary Schools	!	8	747	379	1,126
Total	•	714	19,730	18,528	38,258

Note.-Later information is not available.

CRIMINAL STATISTICS.—No complete returns are available.

•

21405—1 T 3

No. 3.—Total Gross Amount of Public Revenue and Expenditure in each of the Years ended 30th June 1901, 1902, and 1903.

	1901.	1902.	1903.
	Yes	ars ended 30th Ju	ine.
REVENUE (a) Dollars	2,060,581	2,193,526	2,328,011
Expenditure (b) "	2,024,952	2,129,465	2,270,208

No. 4.—Gross Amount of the various Branches of Public Revenue and Expenditure during the Year ended 30th June 1903.

1903. Dollars. 2,069,661 27,986 1,019 2,296 4,463 7,413 12,585 2,327 1,675 26,704 63,041	Civil Government	1903. Dollars. 127,750 102,685 152,858 29,992 13,846 218,101 275,415 176,571 57,052 170,379
2,069,661 27,986 1,019 2,296 4,463 7,413 12,585 2,327 1,675 26,701	Customs Department	127,750 102,685 152,858 29,992 13,846 218,101 275,415 176,571
5,892 12,000 25,000 13,238 9,284	Engouragement of mining and agri- culture	15,920 49,973 778,764 36,537
9,284 13,313 20,720 9,397 2,328,044 478,542	TOTAL { Dollars }	2,270,203 465,654 Dollars. 94,313
	13,238 9,284 13,313 20,720 9,397	25,000 Expenditure under 33rd Sec. of Audit Act

Note -Conversions into £ sterling have been made at the rate of 4s, 14d, per dollar,

⁽a) Exclusive of Loans raised.(b) Exclusive of Loans repaid, and of amounts expended from Loans on public works.

No. 5.—Total Amount of Public Funded Debt at various Rates of Interest outstanding on 30th June of each of the Years 1901, 1902, and 1903.

	K	ATES (or Int	EREST			Амоият ог	PUBLIC DEBT OF ON 30TH JUNE.	JTSTANDING
***********							1901.	1902.	1903.
3°/ ₆ 3½°/ ₆ 4°/ ₆ 5 / ₆							Dollars.	Dollars.	Dollars, 1,581,667 11,153,920 7,299,394
	T	OTAL I	FUNDE	р Ден	ıт (a)	••• ,	17,378,120	19,617,217	20,039,581

⁽a) Including Municipal Loans guaranteed by the Government.

No. 6.—Number and Tonnage of British and Foreign Vessels Entered and Cleared in each of the Years ended 30th June 1902, 1903, and 1904.

		<u> </u>		ENT	ERED.			CLEARED.							
YEARS EN 30TH JU		Buicisu.		For	etan.	To	ral.	Buttisu,		Fonkian.		Тотаг.			
	-	Vessels.	Tons.	Vezagla.	Tons.	Vessels.	Tons.	Vessels.	Tons.	Vessels.	Tons.	Vessels.	Tons.		
1902		1,729	581,957	10:	323,130	2,131	905,087	1,578	557,713	314	311,572	1,892	869,285		
1903	• •••	1,735	588,605	108	319,421	2,146	903,029	1,666	564,273	308	312,747	1,974	877,020		
1904	• •	1,650	532,097	405	296 961	2,055	\$29,061	1,524	515,893	306	286,189	1,830	802,051		

No. 7.—Number and Tonnage of Sailing and Steam Vessels of Each Nation Entered and Cleared during the Year ended 30th June 1904.

			ENTI	ERED.			GLEARED.								
NATIONALITY OF VESSELS,	Sall	ING.	STEAM.		To	Total.		SAILING,		STEAM.		TAL.			
	Vessels.	Tons,	Vessels.	Tons.	Vessels.	Tons.	Vessels.	Tons.	Vessels.	Tous.	Vessels.	Tons.			
British : Vnited Kingdom	126	17,431	176	295,153	302	312,584	138	19,200	182	309,363	320	328,56			
Colonial	1,014	70,819	335	147,042	1,349	217,861	900	58,893	304	128,439	1,204	187,33:			
Norwegian	12	1,828	150	256,262	162	258,090	11 1	2,054	145	251,914	1	253,96			
Danish	19	2,352	_	_	19	2,352	20	2,203		_	20	2,20			
German	1	159	. 7	16,034	. 8	16,243	1 ;	159	7	16,156	,	16,31			
Dutch	_		1	814	1	814	_ '		1	814		81			
French	6.	299	27	2,867	33	2,866	4 ,	533	25	2,503	29	3,03			
Italian	_ '		1	1,903	1	1,903	_	_	1	1,904		1,90			
American (U.S.)	177	15,935	3	413	180	16,348	87	7,861	1	88		7,91			
TOTAL	1,355	103,823	700	720,238	2,035	829,061	1,164	90,903	666	711,181	1,830	802,0S			

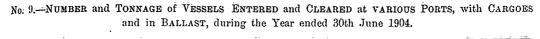
21405-1

No. 8.—NUMBER and TONNAGE of BRITISH and FOREIGN VESSELS ENTERED and CLEARED from and to EACH COUNTRY, with CARGOES and in BALLAST, during the Year ended 30th June 1904.

		With C	ARGOES.			In Ba	LLAST.	-	With (CARGOES	and in B	ALLAST.
COUNTRIES FROM AND TO WHICH ENTERED AND CLEARED.	Brit	rish.	Fori	EIGN.	Brit	тķн.	Fori	eign.	Bri	rish.	For	EIGN.
AND OLEARED.	Vessels.	Tons.	Væsels.	Tons.	Vessels.	Tons.	Vessels.	Tons.	Vessels.	Tons.	Vessels.	Tons.
		<u> </u>	· · · · · · · · · · · · · · · · · · ·			ENTE	RED.	•				
United Kingdom	85	109,069	29	26,961	14	18,323	28	46,877	99	127,392	57	73,838
British Possessions: Dominion of \ Canada \ Other British \	858 28	231,830	19	26,677	96	54,229	29	49,599	954 29	286,059 5,758	48	76,276
Possessions	28	5,609	-	_	1	149	_	_	29	5,758	_	-
Norway Denmark Denmark Danish Possessions Germany Holland Belgium French Posses sions Portugal Spain Italy United States Brazil	1 2 263 33 99 1 33	18 397 98 8,524 3,277 14,550 95 66,806	1 -3 -3 9 -13 -84	24 414 2,713 612 6,813 35,608	73 25 1 25 4 32	2,984 2,630 82 6,477 6,950	7 1 4 25 32 32 3 115	4,689 76 385 62,220 1,392 283 31,621	1 2 -1 336 58 100 1 37 32	397 	8 1 4 3 25 3 41 3 13 —————————————————————————————	4,713 76 385 414 62,220 2,713 2,004 283 6,813
TOTALS OF BRITISH AND OF FOREIGN.	1,404	440,273	161	99,822	246	91,824	244	197,142	1,650	532,097	405	296,964
$ extbf{Total} \left\{egin{array}{l} extbf{Vessels} \ extbf{Tons} \end{array} ight.$,		,565 ,095			288	490 ,966				,055 ,061	
					•	CĹĒ	ARED.	-		- <u> </u>		
United Kingdom	79	106,126	39	49,477	2	1,923	_	· -	81	108;049	.39	49,477
British Possessions: Dominion of Canada Other British Possessions	546 56	268,682 7,874	29 7	51,864 1,019	342 —	60,936 —	20 —	26,969	888 56	329,618 7,874	49 7	78,833 1,019
Foreign Countries: Germany Holland Belgium France Freich Possessions Portugal	1 1 2 31 104	250 2,612 ————————————————————————————————————	1 33 1 - 4 14	. 140 81,707 1,366 — 187 1,183				987	1 1 2 275 104 15	250 2,612 297 7,347 10,984 2,218	1 33 1 	140, 81,707, 1,366, 1,174, 1, 83, 587,
Spain Italy Greece United States Brazil	14 3 2 24 69	2,123 378 242 28,920 15,091	100 -	587 876 66,346	- 1 - 3 	2,015	29 ————————————————————————————————————	3,481	3 2 27 69	2,218 378 242 30,935 15,091	129	69,827
TOTALS OF BRITISH AND OF FOREIGN.	932	445,283	235	254,752	592	70,612	71	31,437	1,524	515,895	306,	286,189
TOTAL (Vessels Tons),167),035			102	663 ,049	·			1,830 02,084	

Note.—There are certain discrepancies between the Country and Nationality Tables of shipping in the original returns in regard to the number and tonnage of British and Foreign vessels entered during the above-mentioned year.





		<u>.</u> .	ÉNTI	EŘÉĎ.					CLE	ARED.		
Ports.	WITH C	Argoes.	In Ba	LLAST.	Тот	TAL.	WITH C	ARGOES.	In Ba	LLAST.	To	ΓAΙ.
	Vessels.	Tons.	Vessols.	Tons.	Vessels.	Tons.	Vessels.	Tons.	Vessels.	Tons.	Vessels.	Tons.
Baie Verte		_	1	1,549	1	1,549	5	6,428	_		5	6,42
Bay Bulls	10	1,183	23	1,885	33	3,068	==	-	23	1,690	23	1,69
Bay of Islands	87	i 3,061	7	2,850	94	15,911	95	12,478	8	3,703	103	16 18
Bell Isle	15	i8,274	92	205,425	107	223,699	114	231,837	2	1,069	116	232,90
Belleoram	22	1,087	3	140	25	1,227	8	514	11	467	19	98
Blanc Sablon	11	848	1	79	12	927	5	535	<u> </u>		5	58
Bonne Bay	35	4,509	3	314	38	4,823	36	4,740	4	390	40	5,18
Botwoodville	_	_	2	1,208	2	1,208	4	3,778	_	-	4	3,77
Britannia Cove	3	274	3	3,986	6	4,160	4	4,011	1	96	5	4,10
Burgeo	34	2,051	2	71	36	2,122	16	1,022	13	738	29	1,76
Burin	49	2,488	33	2,958	82	5,446	32	1,906	25	1,245	57	3,15
Carbonear	19	2,027	1	99	20	2,126	4	454	11	1,127	15	1,58
Channel	80	6,482	32	4,334	112	10,816	52	6,937	44	1,766	96	8,70
Codroy	22	3,396	_	_	22	3,396	9	1,203	_	_	9	1,20
Ferryland	3	877	_	_	3	877	2	778		_	2	77
Fogo	8	693		_	8	693	Ì.	1,467	-		15	1,46
Fortune	37	1,992	16	1,086	53	3,078	4	262	52	2,732	56	2,99
Grand Bank	57	3,850	19	1,152	76	5,002	23	1,710	26	1,608	49	3,31
Harbour Breton	38	2,961	21	1,027	59	2,988	ÌĠ	894	28	690	44	1,58
Harbour Grace	19	2,203	2	244	21	2,447	17	2,569	3	297	20	3,16
	14	3,403		211	14	3,403	62	10,338			62	10,33
	91	874	33	479	124	1,353	3	10,555	147	1,145	150	1,28
	13	1,193	- 39	479	13	1,193	2	104	1	37	3	14
± a. ,	5	6,671	5	8,325	10	14,996	10	13,888	1	1,683	.11	15,57
	i	' '	4)	26,011	18	24,020		1,000	18	24,02
·	15	21,103	*	4,908	19 13		6	1,799	9	6,678	15	8,47
Placentia Port-aux-Basques	13	6,023	_		}	6,023	118	39,334	3	1,022	121	40,35
•	126	42,799			126	42,799	25	,		857	66	2,50
Pushthrough	74	2,274	25 2	2,225	99	4,499		1,645	41			
Rose Blanche	32	i,606	7	422	39	2,028	15	925	27	2,223	42 32	3,14 2,14
Sandy Point	.51	6,378		-	51	6,378	31	2,112	1	31 E16	19	1,01
St. Jacques	16	751	14	1,212	30	1,963	7	497	12	516	1	
St. John's	462	350,199	81	22,507	543	372,706	336	279,168	106	63,801	442	342,96
St. Lawrence	14	807	11	882	25	1,689	3	572	8	432	11	1,00
St. Mary's	5	374	24.	2,335	29	2,709	1	62	25	2,523	27	2,58
Tilt Cove	21	21,453	14	16,729	35	38,182	32	36,479	-		32	36,47
Other	64	5,931	11	635	75	6,566	37	5,125	30	3,483	67	8,60
TOTAL	1,565	540,095	. 490	288,966.	2,055	829,061	1,167	700,035	663	102,049	1,830	802,08

21405—1

No. 10.—Number and Tonnage of Vessels Built in the Colony and of Vessels Registered therein in each Year from 1900 to 1904, and Number and Tonnage of Vessels on the Register on 31st December of each of those Years.

Description of	VESSELS BUILT 30TH	(Years ended June).	Vessels Regis ENDED 31st	TERED (YEARS DECEMBER).	VESSELS ON 3	THE REGISTER DECEMBER.
Vessels.	No.	Tons.	No.	Tons.	No.	Tons.
			190	00.		
Sailing	} 121	3,885 {	161	6,674	2,546	102,239
Steam	} 121	,)	8	1,556	45	9,982
TOTAL	121	3,885	169	8,230	2,591	112,221
			190	01.		
Sailing)		138	5,567	2,637	105,161
Steam	108	Not stated.	. 4	1,108	47	9,392
TOTAL	108	_	142	6,675	2,684	114,553
			19	02.		
Sailing)	()	155	6,250	2,751	109,205
Steam	Cannot be	stated.	3	479	48	9,728
TOTAL		_	158	6,729	2,799	118,933
	<u> </u>	utra an ministra (1977)	19	03.		
Sailing)		111	4,404	2,802	110,762
Steam	Cannot	pe stated.	6	803	54	10,531
TOTAL		_	117	5,207	2,856	121,293
	2000 - E 2000 - E 2000 - E 2000 - E 2000 - E 2000 - E 2000 - E 2000 - E 2000 - E 2000 - E 2000 - E 2000 - E 20	and the control of th	lo	04.		
Sailing	1		139	7,193	2,880	.113,909
Steam	Cannot t	e stated.	12	1,093	65	11,697
TOTAL			151	8,286	2,945	125,506

No. 11.—Total Value of the Imports and Exports of Merchandise and of Bullion and Specie in each of the Years ended 30th June 1902, 1903, and 1904.

					Imports. (a)		Exports. (a)			
		EARS 30th J	une.	Merchandise.	Bullion and Specie.	TOTAL.	Merchandise.	Bullion and Specie.	Toral	
			(Dollars	7,812,887	23,798	7,836,685	9,502,493	50,031	9,552,524	
1902	•••	•••	i £	1,605,982	4,892	1,610,874	1,953,290	10,284	1,963,574	
			Dollars	8,452,201	27,744	8,479,945	9,912,878	63,626	9,976,504	
1903	•••	•••	₹ £	1,737,397	ŝ, 7 03	1,743,100	2,037,647	13,079	2,050,726	
			(Dollars	9,321,655	127,009	9,448,664	10,380,391	1,506	10,381,897	
1904	•••	-• i	£	1,916,117	26.108	1,942,225	2,133,748	309	2,134,057	

⁽a) Including Imports into and Exports from Labrador.

NEWFOUNDLAND.

No. 12.—TOTAL VALUE of IMPORTS and EXPORTS (including Bullion and Specie) from and to EACH COUNTRY, distinguishing the EXPORTS of DOMESTIC and other PRODUCE during the Year ended 30th June 1904.

					Exports, (a)	
Counti	RIES.		IMPORTS. (a)	Produce of Newfoundland,	Produce of Other Countries,	Total.
United Kingdom			Dollars. 2,479,138	Dollars. 1,956,935	Dollars. 37,060	Dollars. 1,993,995
British Possessions: Gibraltar Malta Cape Colony India Ceylon Australia Dominion of Canada British West Indies			353 35,993 3,423,225 236,631	762,899 4,090 5 330 - 2,782 1,032,344 381,941	70,364 41	762,899 4,090 5 330
TOTAL BRITISH			5,696,202 6,175,340	2,184,391 4,141,326	70,405 107,465	2,254,796 4,248,791
Foreign Countries: Russia Sweden Norway Denmark Germany Holland Belgium France St. Pierre Portugal			2,657 1,304 24,343 77,363 21,314 13,170 17,373 8,622 37,845	132 20 4,925 153,510 215,984 27,996 33,547 6,876 1,712,636		132 20 4,925 153,510 215,984 27,996 33,547 6,957 1,713,636
Spain Canary Islands			71,188 — 273 713 76 3,791 7 301 2,991,022 1,405	348,262 44 	21,087	318,262 44 464,060 40 44,152 — 1,470,497 56,169 5,405
Panama Republic of Colombia Brazil Argentine Republic Total Foreign	Countries		557 — 3,273,324	8,673 1,578,149 539 6,108,424	14	5,673 1,578,163 539 6,133,106
Тотаг		{ Dollars }	9,448,664 1,942,225	10,249,750 2,106,893	132,147 27,164	10,381,897 2,131,057

Note.—Conversions into £ sterling have been made at the rate of 4s. 11d. per dollar.

(a) Including Imports into and Exports from Labrador.

No. 13.—QUANTITIES and VALUE of PRINCIPAL ARTICLES (including Bullion and Specie) Imported from various Countries during the Year ended 30th June 1904.

ARTICLES, AND COUNTRIES WHENCE IMPORTED.	Quantities.	Value.	Articles, and Countries whence Imported.	Quantities.	Value.
Agricultural Implements (included in " Hardware, &c.").			Beef, Salted: Dominion of Canada United States	Barrels. 1,700 22,571	Dollars, 15,903 197,582
			Total	24,274	213,455
Bacon and Hams: United Kingdom Dominion of Canada United States	Lbs. 23,199 78,925 220,320	Dollars. 3,900 9,397 24,462	Beer and Ale: United Kingdom Dominion of Canada United States	316	6,772 299 147
Total	322,444	37,759	Total	8,521	7,218
			10001	0,021	

21405—1 T 5

No. 13.—QUANTITIES and VALUE of PRINCIPAL ARTICLES (including BULLION and SPECIE) IMPORTED from VARIOUS COUNTRIES during the Year ended 30th June 1904—continued.

			1 1		
ARTICLES, AND COUNTRIES WHENCE IMPORTED.	Quantities.	Value.	Articles, and Countries whence Imported.	Quantities.	Value.
Books, Printed: United Kingdom Dominion of Canada United States Other Foreign Countries	=	Dollars. 21,043 8,861 8,115 169	Clothing, Ready-made: (See also "Oiled Clothes.") United Kingdom Dommion of Canada Germany United States Other Foreign Countries	1111	Dollars. 146,987 11,945 1,027 28,551 190
Total	_	38,188	Total		188,700
Butter (including substitutes): United Kingdom Dominion of Canada Holland St. Pierre United States Total	Lbs. 4,217 526,875 27,720 199 99,858	465 97,950 2,844 40 18,275	Coal: United Kingdom Dominion of Canada St. Pierre United States Total	Tons. 41,874 112,014 16 9,919	125,289 342,614 91 44,361 512,355
Butterine Materials: Oils for Butterine: France United States		8,665 113,211	Coke : Dominion of Canada United States	Tons. 18	2 61
Total	_	121,876	United States Total	18	63
Lard for Butterine: United Kingdom Canada France United States	 	283 3,158 610 46,691 50,743	Coffee (Green and Roasted): United Kingdom Dominion of Canada Foreign Countries Total	7.bs. 48,091 621 9,413	6,107 148 1,125 7,380
Other Butterine Materials: United Kingdom Ganada United States	=	1,942 36 1,088	Total Chicory: United Kingdom	Lbs. 5,846	917
Total		3,066	Coffee Preparations: United Kingdom	_	310
Cabinet Ware: United Kingdom Dominion of Canada United States Other Foreign Countries Total	- - - -	10,474 30,003 4,562 135	Cordage: United Kingdom Canada Norway United States	Lbs. 464,831 30,081 37,824 61,034	42,308 3,968 5,469 7,470
Canvas :			Other Foreign Countries Total	600,099	60,098
United Kingdom Deminion of Canada St. Pierre United States Total		8,748 16,771 35 16,507 42,061	Dry Goods (Blankets, Shawls, Gloves, Socks and Stockings, Carpetings,		
Sails: United Kingdom Dominion of Canada Forcign Countries	=======================================	112 124 733	Rugs, Umbrellas, Tweeds, Dress Goods, &c.): (a) United Kingdom Dominion of Canada Holland United States Other Foreign Countries	_ _ _	670,486 61,562 2,415 129,397 1,072
Total	_	969	Total	_	864,932
Choose: United Kingdom Dominion of Canada Foreign Countries	Lbs. 3,836 348,748 3,545	609 35,630 443	Earthen and Chinaware: United Kingdom Dominion of Canada United States Other Foreign Countries		31,742 3,619 2,298 647
Total	356,129	36,682	Total		38,306

(a) No further details of what is included under "dry goods" can be given.

أدرا

No. 13.—QUANTITIES and VALUE of PRINCIPAL ARTICLES (including Bullion and Specie) IMPORTED from VARIOUS COUNTRIES during the Year ended 30th June 1904—continued.

ARTICLES, AND COUNTRIES WHENCE IMPORTED.	Quantities.	Value.	ARTICLES, AND COUNTRIES WHENCE IMPORTED.	Quantities.	Value.
Earthen and Chinaware —cont. Bricks, Stock and Facing: United Kingdom Dominion of Canada Foreign Countries	= = = =	Dollars. 1,825 645 142 2,612	Government and Municipal Stores: United Kingdom Dominion of Canada United States Total		Dollars. 25,029 10,755 20,024 55,808
Fancy Wares: United Kingdom British Possessions United States Other Foreign Countries Total	- - -	18,313 1,329 3,940 425 24,007	Grain: Oats: United Kingdom Dominion of Canada St. Pierre United States Total	Bushels. 55 342,501 26 3,006	55 141,188 14 1,130
Fishing Tackle (Nets, Lines and Twines): United Kingdom Dominion of Canada St. Pierre United States Total	 	22,245 11,505 279 41,050 78,077	Grocories. General: United Kingdom Dominion of Canada British West Indies United States Other Foreign Countries		50,322 18,201 56 49,903 1,673
Flour and Meal: Flour: United Kingdom Dominion of Canada St. Pierre United States Total		81 1,112,645 286 501,010 1,614,022	Hardware and Cutlery (including Nails, Agri- cultural Implements, and Tools): United Kingdom Dominion of Canada Norway United States Other Foreign Countries Total	1	163,977 64,300 14,206 131,218 340
Indian Meal: Dominion of Canada St. Pierre United States Total	Barrels, 2,956 6 95 3,057	8,704 19 248 8,971	Jinware: United Kingdom Dominion of Canada United States Other Foreign Countries		8,006 7,411 2,953 156
Outmeal: United Kingdom Dominion of Canada United States Total	Lbs. 25,420 519,265 52,040 576,725	911 12,266 732	Total Hats and Caps of all kinds: United Kingdom Dominion of Canada		18,526 53,174 3,910
Fruit . Fresh, Dried, and Preserved: United Kingdom	<u> </u>	42,078	United States Other Foreign Countries Total		2,959 29 60,072
Dominion of Canada British West Indies Spain Greece United States Other Foreign Countries Total	= = = = =	46,853 4 5,246 3,791 45,764 790	Hemp and Manufactures of Hemp (see also "Cord- ago"): United Kingdom Russia United States Total		140,681 • 2,470 37,912 181,063
Glass and Glassware: United Kingdom Dominion or Canada Germany Belgium	- - - -	15,834 4,239 1,933 2,498 10,031	India Rubber Goods: United Kingdom Dominion of Canada United States Other Foreign Countries	<u>-</u>	12,964 22,793 29,506 129
United States Other Foreign Countries		72	Conci Porcigii Countries		

No. 13.—QUANTITIES and VALUE of PRINCIPAL ARTICLES (including Bullion and Specie) Imported from various Countries during the Year ended 30th June 1904—continued.

ARTICLES, AND COUNTRIES WHENCE IMPORTED.	Quantities.	Value.	Articles, and Countries whence Imported.	Quantities.	Value.
Iron and Steel: Boiler Plates: United Kingdom		Dellars. 10,001	Live Stock—cont. Pigs and Sheep: United Kingdom	No.	Dollars.
Dominion of Canada Germany	_	872 1,067	Dominion of Canada St. Pierre	3,002 12	9,705 23
United States		3,131	Total	3,020	9,767
Total	_	15,071	2000		* *
r 11.11			Machinesand Machinery:		
Iron Bridges: United Kingdom	_	2,398	Cranes, Derricks, Sc.: United Kingdom		13,260
Dominion of Canada United States	_	14,032 5,772	Dominion of Canada United States	=	46,409 128,427
Total		22,202	Total		188,096
All other kinds of Iron and			All other Machines and		
Steel:		66,005	Machinery (except Loco- motives):		
Dominion of Canada		19,057	United Kingdom	_	24,558
Germany France	_	3,384 1,258	Dominion of Canada Norway	=	60,212 2,230
United States		13,727 494	United States Other Foreign Countries	=	105,450 683
Other Foreign Countries Total		103,925	Total		193,133
- VWF 111 111					
Jewellery : United Kingdom		10,729	Locomotives: United Kingdom		79
Dominion of Canada	_	2,578	Dominion of Canada	-	3,324
United States Other Foreign Countries	_	8,441 130	United States		18,186
Total		21,878	Total	_	21,589
raus (O			Meat. Poultry, and Sau-		
Lard (Sec also under Butterine Materials.)"]	Meat, Poultry, and Sausages (see also "Bacon, &c.," "Beef" and "Pork"): United Kingdom	Lbs.	
United Kingdom Dominion of Canada	_	61 991	United Kingdom	145	27
St. Pierre	_	3	Dominion of Canada St. Pierre	242,779 25	21,614
United States		3,228	United States	112,631	10,881
Total		4,283	Total	355,580	32,528
Leather :			Medicines :	***************************************	
Sole: United Kingdom		1	United Kingdom	_	17,861
Dominion of Canada	-	29,506	Dominion of Canada British West Indies	_	41,943
United States		80,673	United States Other Foreign Countries	_	13,570 287
Total	Security	110,183	m		
Ail other kinds:			Total		73,66
United Kingdom	_	2,371	Molasses:	Gallons,	
Dominion of Canada United States	_	53,143 15,860	Dominion of Canada	60,714	19,07
M-4-1			British West Indies United States	1,092,634 45	218,84
Total		71,374	Total	1,153,393	237,93
Leatherwares: United Kingdom	- 6	14.007			-
Dominion of Canada	_	14,965 76,888	Nails (included with "Hardware, &c.").		
United States Other Foreign Countries	_	30,041 46			
Total		121,940	Oatmeal (see under "Flour, &c.").		
		 	Oil :		
Live Stock: Oxen and Horses (excluding			Kerosene:	Gallons, 30	1:
Calves):	No.	1	United Kingdom Dominion of Canada	40,283	6,66
Dominion of Canada St. Pierre	3,347 4	150,790 127	St. Pierre United States	745,101	93,84
m. i. i		-			
Total	3,351	150,917	Total	785,418	100,52

NEWFOUNDLAND.

No. 13.—QUANTITIES and VALUE of PRINCIPAL ARTICLES (including Bullion and Specie) Imported from Various Countries during the Year ended 30th June 1904—continued.

ARTICLES, AND COUNTRIES WHENCE IMPORTED.	Quantities.	Value.	Articles, and Countries whence Imported.	Quantities.	Value.
Oil—cont.	1	Dollars.	Potatoes:	Bushels.	Dollars.
Linseed: United Kingdom	_	20,928	United Kingdom Dominion of Canada	114 55,798	70 22,417
Dominion of Canada		3,414	St. Pierre	443 1	232
St. Pierre		35,829	United States	1,220	1,197
United States	` <u> </u>	50,025	Total	57,575	23,916
Total		60,174			
Other (except Olein): United Kingdom		1 200	Salt: United Kingdom		1,150
United Kingdom Dominion of Canada		1,890 2,951	Dominion of Canada	_	19,945
United States	.'	8,465	St. Pierre	-	3,434
Other Foreign Countries		169	Portugal Spain	_	5,921 61,287
Total	. _	13,475	Italy	_ '	221
	-		United States		13,148
Oil Cake: United Kingdom		914	Total		105,406
Dominion of Canada British West Indies		19,873 290	Small Wares (Handker-		
British West Indies United States		58,556	chiefs, Ribbons, Velvets.		
	!		chiefs, Ribbons, Velvets, Cettons, &c.) (a): United Kingdom		186,186
Total	_	79,633	Dominion of Canada		16,390
Ollad Olathan / 1	.		British West Indies	. – !	17
Oiled Clothes (see also "Clothing, Ready-made"	S! `	[United States Other Foreign Countries	;	10,915 132
United Kingdom		2,983	į	· †	
Dominion of Canada St. Pierre		17,830 26	Total	, - 1	213,640
United States		5,702			
Total		26,541	Soap :	,	
			United Kingdom	_	14,279 3,053
"Olein Oil" (see under "Butter").			Dominion of Canada United States Other Foreign Countries	Ξ	9,042 148
Paint:		07.400			26,522
United Kingdom Dominion of Canada		25,492 24,532	Total	_	20,022
United States	1	16,718		(
Other Foreign Countries		868	Spirits:	Cullana	
Total	. ! —	67,610	Brandy: United Kingdom	Gallons. 2,443	3,099
			Dominion of Canada	193	424
Banes Printing.			France St. Pierre	3,445	3,164 10
Paper, Printing: United Kingdom	. -	2,973	li .		
Dominion of Canada	· i —	9,500	Total	6,086	6,697
Portugal United States		11,025	4		
Total	-	23,505	Rum: United Kingdom	Gallons. 7,247	2,343
			Dominion of Canada	455	305
Paper Hangings:	1	10.000	British West Indies	43,866 56	10,133 79
United Kingdom Canada	1	12,326 7,643	Foreign Countries		
United States	1	1,780	Total	51,624	12,860
Total		21,749			
			Whiskey:	Gallons.	į
Peas:	1		United Kingdom	20,044 82	30,288 298
United Kingdom Dominion of Canada		941 26,152	Deminion of Canada Foreign Countries	82	298 32
Foreign Countries		779			
Total		27,872	Total	20,134	30,618
*			Gt-tlenen (1)		
Pork (including pig's head and jowls):	Barrels.	1	Stationery (b): United Kingdom	_	25,664
United Kingdom		209	Dominion of Canada	-	41,831
Dominion of Canada United States	0 0 007	56,337 338,623	United States Other Foreign Countries	_	26,089 120
			1		
Total	. 29,359	395,169	Total		93,704

(a) Further details as to the imports of various classes of smallwares cannot be given.
 (b) Inclusive of Parchment and Advertising Stationery—see also "Paper, Printing."

21405-1

No. 13.—QUANTITIES and VALUE of PRINCIPAL ARTICLES (including Bullion and Specie) Imported from various Countries during the Year ended 30th June 1904—continued.

ARTICLES, AND COUNTRIES WHENCE IMPORTED.	Quantities.	Value.	ARTICLES, AND COUNTRIES WHENCE IMPORTED.	Quantities.	Value.
Sugar: United Kingdom Dominion of Canada British West Indies Germany United States Other Foreign Countries	Lhs. 525,290 118,647 119,747 2,129,707 1,476,183 2,615	Dollars. 12,395 3,712 2,820 49,335 40,081 107	Wine: United Kingdom Dominion of Canada Portugal Spain Other Foreign Countries Total	Gallons. 1,369 126 7,975 4,299 755	Dellars. 3,098 1,325 18,947 3,729 1,196
Total	4,372,189	108,450			
Tea: United Kingdom Coylon Dominion of Canada Foreign Countries	Lbs. 465,610 262,191 381,704 5,371	85,574 35,894 61,614 1,064	Wood and Timber: Lumber: United Kingdom Dominion of Canada British West Indies St. Pierre United States United States		3,274 8,144 1,274 114 12,764
		Miles and the second se		***	
Tinware (see under "Hardware"). Tobacco:			Masts, Laths, Shingles Stares and Headings: Dominion of Canada United States Other Foreign Countries	=	6,372 75,533 1,967
Unmanufactured (Leaf and Stems): Dominion of Canada United States	Lbs. 20 401,721	4 31,973	Total ,		83,872
Total	401,741	31,977	Woollen Wares (See under "Dry Goods").		
Manufactured (including Snuff but excluding Gigars and Cigarettes): United Kingdom Dominion of Canada United States Other Foreign Countries		2,509 19,481 35,159 128 57,577	Yarn of all kinds (other than Hemp): United Kingdom Dominion of Canada United States Total		22,497 127 28 22,652
Cigars and Cigarettes; United Kingdom Indu Dominion of Canada British West Indies		5,284 353 3,870 2,710	Bullion and Specie: United Kingdom Dominion of Caunda United States Total	=	468 124,417 2,124 127,009
Holland United States Other Foreign Countries Total		2,128 2,771 2,431 19,550	TOTAL VALUE OF ALL ARTICLES IM- PORTED (including BULLION and SPECIE) (a)		8,664 12,225

Note.—Conversions into £ sterling have been made at the rate of 4z, $1\frac{1}{2}d$, per dollar.

ARTICLES, AND COUNTRIES TO WHICH EXPORTED.	Quantities.	Value.	ARTICLES, AND COUNTRIES TO WHICH EXPORTED.	Quantities.	Yalue.
Copper Ore:	Tons. 39,575	Dollars. 199,086	Fish—cont. Salmon—cont.		
United States	38,427	201,885	Fresh:	1.bs. 121,675	Dollars.
Total	78,002	403,971	Dominion of Canada United States	4,800	8,431 337
			Total	129,175	8,768
Fertilizers (Whale): United Kingdom	Tons.	146	1	·	
British Possessions	63	1,935	j		
United States	1,229	36,900	Lobsters (preserved): United Kingdom	Cases. 17,250	222,336
Total	1,291	38,981	India Dominion of Canada	25 3,311	330 42,930
1	-		Denmark	11/19	4,925
Fish : Dried Cod :	Quintals. (112 lbs.)	1	Germany Holland	1,150	100,019 18,150
United Kingdom	41,841	151,665	Belgium	830	10,696 3,788
Gibraltar	207,429 107,130	760,759 418,682	United States	507	7,086
British West Indies	75,926	339,419	Other Foreign Countries	12	145
Other British Possessions	377,924	3,792 1,713,535	Total	31,575	410,405
Spain	85,583 107,647	318,218 454,971	· .		
Greece	12,010	43,852 62,219	1 _		
United States	13,642 12,009	62,219 54,395	Furs: United Kingdom	_ 1	11,309
Brazil Other Foreign Countries	315,112 2,916	1,578,149 13,407	Dominion of Canada	· - ;	16,003 20
ű		<u>;</u>	St. Pierre United States	=	9,007
Total	1,360,378	5,942,063	Total	_	69,339
Herrings:	liarrels,		¹ Iron:		
Deminion of Canada United States	6,483 21,915	10,014 34,957	Ore:	Tous. 56,575	56,573
Onited States	21,510	1	United Kingdom Dominion of Canada	209,000	209,000
Total	28,398	14,971	Holland United States	197,030 63,680	197,030 63,680
20		-	Total	526,285	526,285
Pickled :	. Barrels.	1		·• · •	
United Kingdom	2,922	\$,287		<i>(</i> P	
Dominion of Canada British West Indies	54,816 10,301	135,475	Pyrites: United States	Tons. 57,923	311,162
United States Other Foreign Countries	16,234 373	52,790 1,515			
Total	\$4,616	234,885			
2000-00			Oil:	· Tuks.	
			United Kingdom Dominion of Canada	1,426 239	119,651 19,624
All on black of Bounts .	Barrels.	(3134)	Other British Possessions	57 11	4,869 3,290
Other kinds of Herrings: Dominion of Canada	3,156 35,665	(a) 4,211 41,580	Germany United States	1,553	138,498
United States	38,821	(a) 18,821	- Other Foreign Countries	15	1,113
Total			Total	3,331	287,045
Salmon : Pickled :	Tierces,	1	Cod, Refined (Cod Liver):	Gallors.	
United Kingdom	1,817	11,112	United Kingdom	102,935	251,833
Malta	13 800	1 320 11,7,3	Dominion of Canada United States	15,269 69,738	43,930 178,291
British West Indies United States	86 271	1,202	Other Foreign Countries		8,738
Other Foreign Countries	131	5,303 2,420	Total	191,403	482,792
Total	3,118	65,190	-		
Preserved:	Cases.		Seal Oil:	Tuns. 1,353	152,162
United Kingdom	3	22	United Kingdom Dominion of Canada	324	32,631
Dominion of Canada British West Indies	212 7	969	Germany France	390 295	46,433 29,375
United States	Ġ	35	United States	386	42,466
Total	228	1,117	Total	2,748	303,067

21405 - 1

(a) Inclusive of 47l, the quantity for which was not stated.

T S

No. 14.—QUANTITIES and VALUE of PRINCIPAL ARTICLES of DOMESTIC PRODUCE EXPORTED to VARIOUS COUNTRIES during the Year ended 30th June, 1901—continued.

ARTICLES, AND COUNTRIES TO WHICH EXPORTED.	Quantities.	Value.	ARTICLES, AND COUNTRIES TO WHICH EXPORTED.	Quantities.	Value.
Oil—cont. Whale Oil: United Kingdom Dominion of Canada Germany United States	Tuns. 3,361 112 20 215	Dollars. 267.889 10,803 1,713 17,010	Whale Bone: United Kingdom France United States Total		Dollars, 12,023 14,832 2,702
Total Seal Skins, undressed :	3,708	297,415	Wood and Timber:	,	
United Kingdom Dominion of Canada United States	96,264 143	106,816 129 152,012 258,987	United Kingdom Dominion of Canada Belgium St. Pierre United States	_	270,332 3,090 17,300 480 16,338
Slate: United Kingdom	T.n 2,360	38,730	Total		307,540
Total	2,375	39,850	TOTAL VALUE OF ALT ARTICLES OF \$ DOMESTIC PRO- DUCE EXPORTED(b)	10,249 2,106	

[.] Vote.—Conversions into £ sterling have been made at the rate of 4s, 12d, per dollar. (b) Including Exports from Labrador.

No. 15.—RATES and AMOUNT of CUSTOMS DUTIES levied on PRINCIPAL DUTIABLE ARTICLES IMPORTED during the Year ended 30th June, 1901.

Paincir	al Du	TIANI	ж Акт	icles.		RATES OF DUTY LEVIED DURING THE YEAR ENDED 30TH JUNE 1904.	1	AMOUNT RECEIVED.
	Imroi	r 1) U	TIES.			Dollars, Cts.		Dollars.
Bacon and Hams	•••			•••		Smoke-cured, 3 cts. per Lb. and 10% ad val.: Dry, salted, or pickled, 2 cts. per Lb.	}	10,710
Beef, Salted	***	•••	•••	•••	per Barrel	\$1, including duty on the barrel.		24,274
Beer and Ale: In the Bottle In the Cask	***	per 	Gallon 		eputed Ota. per Gullon	0 40 0 35		2,064 1,676
Butter and Butteri	ne	•••	•••		per I.b.	0 031 (a)		22,791
Cabinet Ware	•••	•••	•••	***	ad ral,	ŧ0°/ <u>,</u>		18,038
Çanvas	•••				**	5%		2,103
Cheese	7**	•••	•••	•••	per Lb.	0 031		12,306
Clocks and Watche	à	•••	•••	•••	ad ral.	344		6,162
Clothing, Ready in	ade		•••	•••	,,	15%		81,813
Coffee (except prep	aratio	ns and	lmixtu	res)	per Lb.	Green, 5 cts.; roasted, 7 cts.		3,691
Cordage	•••	•••	•••	•••	,,	0 011		9,010
Dry Goods (1)		•••	•••	***	ud cat.	35%		302,653
Earthenand Chinav Pipes)	 (i	ncludi 	ng Dra	iu /		30°, and 40°/,	t S	14,951
Fishing Tackle	•••	•••			*** ***	Lines and Twine, Free; Nets and Netting, 1 20%, ad ral.	{	6,315

⁽a) With an additional duty when imported from countries the fishermen of which have the privilege of taking codfish on all parts of the coast of Newfoundland and its Dependencies, and in which countries duties are or shall hereafter be levied upon fish, or the produce of the fisheries, exported from this Colony to such countries, as follows:—

Pork		•••	•••	•••	•••	per barrel	0·75
Flour	•••	•••	•••	•••	***	•	0.73
Butter	•••	•••	•••	•••	•••	per 100 lbs.	0.75
Tobacco	***	•••	•••	•••	•••	11	5.00
Oil, kerosene			•••	•••	•••	per gallon	0.02
Date						nor husbal	0.10

⁽b) Blankets, carpeting, mats, rugs, sheets, towels, muslins, shawls, umbrellas, shirts, socks, stockings, flannels, tweeds. dress goods, &c.

No. 15.—RATES and AMOUNT of CUSTOMS DUTIES levied on PRINCIPAL DUTIABLE ARTICLES IMPORTED during the Year ended 30th June, 1904—continued.

P	RINCIP	al Du	TIABI	LE ARI	iches		RATES OF DUTY LEVIED DURING THE YEAR ENDED 30TH JUNE 1904.	AMOUNT RECEIVED.
		IMPO	er Dr	TIES-	cont.		Dollars, Cts.	Dollars.
Flour				•••	***	per Barrel	; 25 cts. including duty on the barrel to 25th March, 1904, then Free (a) Fresh: Apples, 50 cts. per barrel; Other 15% ad val. Dried: Apples, 2 cts. per	67,631
Fruit :—Fre	≋h, Dri	ed, and	l Pres	erved	•••		lb.; Other, 3 cts. per lb. Fruit in air- tight packages 35% ad ral.; Fruit preserved in spirits, 40% ad ral.	57,073
Glass and G	aweerl	re	··· ,	••	•••	ad val.	30% and 40%	12,883
Grain :—Oa	ts	•••	•••	per	Bush	cl of 34 lbs.	0 05 (a)	17,294
Groceries, g	eneral	(b)	•••	•••	•••	ad ral.	35%	41,389
Hardware and other						21	Ploughs and harrows, patented, 10%; not patented, 20%: Other, part, Free; part 5% to 40%.	103,806
Tinware	•••	•••	•••	•••	'	"	4.5%	8,337
Hats and Ca	ijis	•••	•••	•••	•••	**	Rubber tyres for carriages 40% to 28th	24,029
India Rubb	er Good	ļ×	•••	•••	•••	, 11	Rubber tyres for carriages 40% to 28th March, 1904, then 20%; Other, 40% Rough, undressed, imported for further	26,308
Leather	•••	••	•••	•••	•••		dressing, 3 cts. per lb.; other, 20% to 30% ad val.	37,493
Leather Wa	res (ex	cluding	; Belt	ing)		ad ral.	10%	48,528
Live Stock Horses at		ı (excl	uding	Calves)	"	20%	26,711
Machinery	(includ	ing Lo	comot	iven)	•••	"	Part Free; part 10% to 35%.	58,650
Meats: Fresh	•••			•••		per Lh.	0 02	3,192
Medicines	•••	•••			•••	ad ral.	30% (0)	22,107
Molanses	•••	•••		•••			The produce of West Indian sugar cane, 4 cts. per yall, to 28th March, 1904, then Free.	19,534
Oil :Coal,	Kerose	ne, kc			***		6 rts, per gall, to 28th March, 1904, then Free (a)	33,783
Oiled Cloth	es	•••	•••	•••	•••	ad val.	30%	7,820
Paint	•••	•••	•••	•••	•••	11	(Belly, Back, Family Mess and Loin, \$2,	20,292
Pork	•••	•••	•••	•••	•••	per Barrel	including duty on the barrel; Pigs' Heads, Hocks, Feet, and Ribs, \$1: Other, \$150 cts., including duty on the barrel. (2)	44,590
Salt	•••	•••	•••	•••	•••		Dairy and Table, 10% ad val.; Other, Free.	271
Small Ware vetcens, 1						ad ral.	25% and 40%	78,629
Soap	•••		•••		•••	11	40%	10,598
Spirits:			٠	- ().J'		manasi Duning	3 50	16,533
Brandy Giz	•••	••	PE	r Gau.	. not c.	ccecd, Proof	2 60	6,723
fjum Whiskey	<i>.</i>			"	17	H 11	2 40 3 10	119,650 61,851
Sugar (Loa	f, Cube	, and (Castor)	•••	per Lb.	0 04	101 100
,, ,,,,,	r (excl	uding	Maple)	•••	*	White and granulated, 3 cts.; Brown, not granulated, 2 cts.; Cube, 4 cts.	163,286
Tea .,,	•••	•••	***	•••	•••	ad ral	(Leaf and Stems 40 cts. per lb, (if stripped	38,586
Tobacco: (Unmanu:		d	•••		•••		or partly manufactured, an additional 5% adval.). Stems for the manufacture of Snuff, 50 cts. per 100 lbs.	(d) 27
Manufact	tured (i	includi	ng Sn	uff)	•••		Snuff, 50 cts. per Lb.; Other, 33 cts. per Lb.	96,576
Çigars an			•••		•••		and 6% all ral. [Cigars, \$10 per M. and 20% ad ral.; [Cigarettes, \$6 per M. and 30% ad ral.]	20,642
Wood :Lt	ımber	•••	r	er M. I	Feet (1	inch thick)	Grooved or planed, \$5; Oak, Pitch Pine, Elm, Beech (from March 29th, 1904), Greenheart, and Ironwood, \$1; Other, \$4.	2,729
						TOTAL A	MOUNT OF DUTY RECEIVED ON Dollars	2,242,745
							ARTICLES IMPORTED	

Note.—The importation of prison-made goods is prohibited.
Conversions into £ sterling have been made at the rate of 4s. 1½d. per dollar.

(a) See note (a) on previous page.

(b) Jellies, glucose, honey, fruit syrups, canned meats, rolled oats, olive and salad oils, rice and sugo flour, spices, condensed milk. pickles, &c.

(c) All medicinal preparations containing over 30% of alcohol pay an import duty of 50% ad ral.

(d) The Customs returns show a large quantity of tobacco leaf imported free of duty for the purpose of manufacture within the Colony.

No. 16.—Amount Deposited in and Withdrawn from the Government Savings Bank in each of the Years ended 31st December 1901, 1902, and 1903, with the Number of Depositors and the AMOUNT standing to their CREDIT at the end of each of those Years.

					Amount.	
	YEARS, DEE		NUMBER OF DEPOSITORS AT END OF YEAR,	Deposited (including interest).	Withdrawa.	Standing to Credit of Depositors at end of Year, including accrued interest.
1901		'	4,110	Dollars. 404,494	Dollars, 301,262	Dollars. 1,296,940
1902	*** ***	•••	4,508	382,216	213 671	1,435,485
1903		•••]	4,938	469,694	322,253	1,582,926

No. 17.—ESTIMATED NUMBER of LETTERS, &c., DEALT WITH during the Year ended 30th June, 1901.

Delivery,	YEAR ENDED 30TH JUNE.	LETTERS AND Post Cards.	Newspapers, Book Packets. Circulans, &c.	Parcels.
Internal	1901	1,130,000	1,000,000	7,500
External (from and to places abroad)	1901	570,000	1,760,000	14,133
Тотая	1901	1,700,000	2,760,000	21,633

Note .- There were 400 Post Offices and 90 Money Order Offices open on 30th June, 1901. Particulars as to Money

Orders Issued and Paid are not available.

On the 30th June, 1902, there were 1,883 miles of telegraph lines and 275 miles of telephone lines.

No. 18.—RAILWAYS. There were 637 miles of line belonging to the Government, and 21 miles of private line open for traffic at the end of the Year 1903. The Government railways are leased for a term of years to a private individual, and no details as to receipts and working expenses are available.

No. 19 .- STATISTICS of the FISHERIES for the Year ended 30th June, 1903.

[From the Report of the Department of Fisheries for 1903.]

			-				YEAR ENDED 30TH JUNE, 1903
		,	Whai	æ Fisi	HERII:	8.	
Vhales Capturel:	-						
Sulphur Bottom	ĸ	***	***	•••	***	No.	225
	•••	***	•••	•••	•••	**	287
Finbacks	•••	***	•••	•••	•••	\$9	315
Quality unknow	Ħ	***	***	***	***	tt	1
		Total	•••	•••	•••	*1	858
roducts:							AND THE RESERVE OF THE PARTY OF
Guano	•••	•••	•••	***	•••	Tons.	282
****	•••	•••	***	•••	•••	**	778 41
An.	•••	•••	•••	•••	•••	Gallons,	962,951
•			SEAL	. Fisn	entes.		
onnage of Vessels	en	gaged in	Seal	Fisheri	es	Tous.	11,472
	•••	,,,,	***	***	***	No.	3,378
eals Caught:							N
Number Tonnage	•••	***	•••	***	***	,,, 17	317,760
1013119076	•••	***	•••	•••		Tons.	6,573

Note.—For further information as to the principal products of the Newfoundland Pisheries exported during the year ended 30th June, 1904, see Table No. 14, p. 591.

As regards the Cod-fishery, it is stated in the Report of the Department of Fisheries for 1903 that "the Bank Fishery in Newfoundland—carried on by Americans, Canadians, Frenchmen, and Newfoundlanders—has this season been very poor and unremunerative to the owners of fishing craft. The reason for this decline may be, in some measure, attributed to a scarcity of fish on the banks, but the main cause of the failure was the remarkable scarcity of bait, especially squid, on the south and west coasts."

No. 20.—EXTENT of LAND OCCUPIED, with PRODUCE of PRINCIPAL GROPS, according to the Census taken in each of the Years 1891 and 1901.

			1891.	1901.			
LAND OCCUPIED: In pasture In gardens					Acres	20,524 21,828	- 35,211 35,879
Total area occup	ied		•••		"	179,233	215,579
PRODUCE OF PRINCIP		Crors:					
Wheat and Barle	y	•••	•••		Bushela	491	824
Oats	•••	•••	•••	•••		12,900	10,773
Hay	•••	•••	•••	•••	Tons	36,052	63,871
l'otatoes	•••	•••	•••	•••	Barrels	481,208	541,766
Turnips	•••	•••	•••	•••		60,235	65,559
Cabbage	•••	•••	•••	•••	Heads	4,068,555	12,936,422
Other root crops	•••	•••	***	•••	Barrels	5,041	3,560

Note.-Later Agricultural statistics are not available.

No. 21.—Number of Each Description of Lave Stock, according to the Census taken in each of the Years 1891 and 1901.

	_	K	inds (e Sta		1891.	1901.			
Iorses						•••	•••		No. 6,139	No. 8,851
Iorned	Cattle			•••		•••	•••		23,828	32,767
Sheep	•••		•••		•••	•••	•••		60,853	78,052
wine	***	•••	•••	•••	•••	•••	•••		32,023	31,679
ionta	•••		•,•	•••	•••		•••		8,715	17,355
'owls	•••		•••	•••	•••		•••		127,631	207,151

Note.-Later particulars are not available,

MINING STATISTICS:—Large quantities of copper ore and hematite iron ore are produced in the Colony, but full details, however, are not available. For particulars of domestic exports, see Table No. 14, p. 591.

No. 22.—Average Prices of various Articles in each of the Years ended 30th June, 1900 and 1901.

	٨	Average Prices during Years ended 30th June 1909 and 1901.					
Wheaten Flou Wheaten Brea Horned Cattle Horses	d		pei	· Barr	el of 19	er Lh. Each	\$3 30 cts. to \$5 4 cts. to 5 cts. \$30 \$60 \$40 \$100
Sheep Coats		•••	•••	•••	•••	11 11	\$3 , \$5 \$3
Swine		•••	•••	•••	•••	?allon	\$8 to \$14 27 cts, to 30 cts.
Butter, Fresh Salt		•••	•••	•••		er Lb.	30 cts. 22 cts. to 25 cts.
Cheese		•••	•••	•••	***	:	15 ets. ,, 30 ets.
Th. 1		•••	•••	***	•••	: 1	15 cts. ,, 17 cts. (a)
Coffee (Green)		•••	•••	•••	•••	:	4 ets. 20 ets. to 25 ets.
Sugar		•••	•••	•••		Get.	40 ets. ,, 80 ets. \$8 ,, \$12
Wine, according	g to sort	•••	p	er Iun 	of 2,240 per (1	0 Zbs. Tallon	\$6 \$3 to \$18
Beer		•••	•••	•••	"	".	\$6 60 ets. to \$1
Tobacco .		•••	•••	***	··· 1)6	er Lb. i	40 ets. ,, 70 ets.

(a) In early winter these articles are imported largely from Prince Edward Island, the prices ranging from 4 cts. to 7 cts. per lb. per quarter or carcase.

No. 23.—Average Rates of Wages for various Descriptions of Labour in each of the Years ended 30th June, 1900 and 1901.

DESCRIPTIONS OF LABOUR.	Wages during Years ended 30th June, 1900 and 1901.
Domestic, with board and lodging: per Ann	Males, \$120 to \$140 Females, \$40 to \$50
Prædial ditto ditto: "	\$100 to \$120 (a)
 Trades Per I	Day \$1 20 cts. to \$2

⁽a) These rates apply to Spring and Summer only; at other seasons the work is paid for at the rate of 80 cts. per day.

No. 24.—ABSTRACT of METEOROLOGICAL OBSERVATIONS taken at St. John's (125 feet above Sea-level) in each of the Years 1901, 1902, and 1903.

		TEMPERATI	TRE OF THE	E AIR IN T	HE SHADE				· · · · · · · · · · · · · · · · · · ·
Months.	19	01.	19	02.	190	03.	RAINFALL.		
	Absolute Maximum.	Absolute Minimum.	Absolute Maximum,	Absolute Minimum.	Absolute Maximum.	Absolute Minimum.	1901.	1902.	1903.
January February March April May June July August September October November December	Deg. Fah. 46 40 50 64 72 80 83 81 79 67 58	Deg. Fah. — 6 12 5 24 24 35 36 45 36 25 23 16	Deg. Fah. 45 42 53 53 73 71 78 79 74 72 60 55	Deg. Fah. 5 6 9 20 30 35 40 48 36 24 18	Deg. Fah. 48 48 47 55 75 70 72 78 75 58 60 55	Deg. Fah. 1 -1 8 14 27 32 40 40 42 32 23 12	Inches. 5:5 4:8 2:3 2:3 2:1 3:1 4:0 4:8 1:7 2:1 7:9 4:3	Inches. 2:1 6:3 2:6 2:8 2:1 2:6 4:7 2:4 0:8 5:0 3:4 3:0	Inches. 4:0 0:8 2:0 4:4 1:7 1:8 3:4 2:5 3:4 5:6 4:6 3:5
FOR THE YEAR	83	- 6	79	5	78	= 1	44.9	37.8	37.7

WEST INDIES:—BAHAMAS.

No. 1.—Area, and Population of each Sex, according to the Census taken in each of the Years 1891 and 1901, and as estimated on 31st December, 1903.

4.77	Valar		Population.	
AREA.	YEARS.	Males.	Females.	Total.
Square Miles.	[1891 (Census)	22,555	25,010	47,565
4,404	1901 ,, 1903 (Estimated)	25,000	28,735	53,735 56,113

No. 2.—NUMBER of BIRTHS, DEATHS, and MARRIAGES during the 15 Months ended 31st March, 1902, and in each of the Years ending 31st December, 1902 and 1903.

YEARS.	BIRTHS.	DEATHS.	Marriages.	
1901-2 (15 months)	2,663	1,596	637	
1902	2,131	1,299	436	' - !
1903	2,096	1,173	425	

No. 3.—Number of Primary Schools, and of Scholars on the Rolls, and in Average Attendance in each of the Years ended 31st December 1901, 1902, and 1903.

Doughthave on Sanoer		NUMBER OF	ScHo	SCHOLARS ON THE ROLLS.				
DESCRIPTION OF SC	DESCRIPTION OF SCHOOL.		Schools. Males.		Females.	TOTAL.	IN AVERAGE ATTENDANCE	
					1901.			
Government Aided Private Church of England Roman Catholic Private TOTAL			14 12 28 3 20	3,079 525 791 158 137 4,690	2,797 145 809 258 236	5,876 970 1,609 416 373	3,987 601 Cannot be stated.	
					1902.		"	
Government Aided Private Church of England Roman Catholic Private Total			45 15 28 3 27	3,26S 683 778 158 250 5,132	2,975 613 796 251 277 4,912	6,243 1,296 1,574 401 527	4,416 807 Cannot be stated.	
					1903.		-	
Government Aided Private Church of England Roman Catholic Private			45 11 27 3 24	3.267 522 788 196 146	2,991 466 788 310 184	6,258 988 1,576 506 330	4,531 626 Cannot be stated.	
TOTAL			110	4,919	4,739	9,658		

Note .- There were also the following Secondary Schools :-

Years.		NUMBER OF	SCHOLARS ON THE ROLLS.				
	. 11	2.7102.		SCHOOLS.	Males. ,	Females.	TOTAL.
1902			 	4	26	41	67
1903			 	в	31	75	103

No. 4.—NUMBER of PERSONS APPREHENDED or SUMMONED, CONVICTED, and ACQUITTED during the 15 Months ended 31st March, 1902, and in each of the Years ended 31st December, 1902 and 1903.

NUMBER OF PERSO	ns Ap.	PREHENDED	or Summone	D			1901-2 (a) 1902 1903	3,021 2,827 3,006	
				NUMBER OF PERSONS CONVICTED.					
Y _E		YEARS.	For Prædial Larceny.	For other Offences against Property.	For Offences against the Person.	Other Offences.	Total,	OF PERSONS ACQUITTED OR DISCHARGED.	
	r	1901 -2 (a)	24	99	276	1,774	2,173	781	
In Inferior Courts	{	1902	35	. 101	290	1,760	2,186	598	
	ij	1903	50	119	278	1,717	2,164	805	
	[]	1901-2(a)	<u> </u>	12	8	1	21	6	
In Superior Courts	{	1902	1	16	10	6	33	28	
	_ IJ	1903	· - -	19	15	2	36	13	

⁽a) For 15 months ended 31st March, 1902.

No. 5.—Total Gross Amount of Public Revenue and Expenditure in each of the Years ended 31st March, 1902, 1903, and 1904.

	,	1992.	1903.	1904.
	1	Ye	ears ended 31st Marc	h.
·	REVENUE	£ 77,780	£ 72,442	£ 71,377
	Expenditure (a)	81,135	74,614	74,038

⁽a) Inclusive of payments into the Sinking Fund for redemption of debt.

No. 6.—Gross Amount of the various Branches of the Public Revenue and Expenditure during the Year ended 31st March, 1904.

Branches of Revenue.	GROSS AMOUNT.	BRANCHES OF EXPENDITURE.	Gross Amount.
Customs: Import Duties Export " Light Dnes Tonnage Dues Wharfage Dues Storage Charges on Gunpowder and I Dynamite Iquor Licenses Other Taxes and Licenses Other Taxes and Licenses Fines and Forfeitures Fees of Office Post Office Reimbursements-in-aid Stamp Duties Probate Duty Widows and Orphans Fund Rents from Government Property Market Rates and Tolls Interest on investment of surplus funds Miscellancous	£ 59,875 6 78 274 117 23 1,262 1,219 594 774 2,645 1,414 715 400 163 153 267 492 180 152	Governor and Staff	£ 1,361 1,057 1,123 3,036 6,644 865 5,605 1,712 458 7,630 940 230 4,828 2,149 794 455 464 12,048 6,649 3,926 8,608 3,461
TOTAL	71,377	TOTAL	74,038

WEST INDIES: -BAHAMAS.

No. 7.—TOTAL AMOUNT of PUBLIC DEBT OUTSTANDING on 31st March of each of the Years, 1902, 1903, and 1904, with the RATES of INTEREST payable thereon.

	R	Tres of	Interi	est.	Amount of Public Debt outstanding on 31st March,			
					1902.	1903.	1904.	
3 Per	Cen	t			 £ 6,000	£	£	
4	,,	•••	•••		 78,126	78,126	78,126	
41	,, .	•••	•••		 27,500	26,800	26,100	
		Тотац			 111,626	101,926	104,226	

No. 8.—Number and Tonnage of British and Foreign Vessels Entered and Cleared during the 15 months ended 31st March, 1902, and in each of the Years ended 31st December, 1902 and 1903.

					ENTI	ERED.		CLEARED.						
	Yr	LRS.	BRI	British.		. Foreign.		Total.		Ввітізн,		Foreign.		ral,
			Vessels.	Tons.	Vessels.	Tons.	Vessels.	Tons.	Vessels.	Tons.	Vessels.	Tons.	Vessels.	Tons.
19	901-2 (a)		 308	199,257	449	448,792	757	648,049	305	199,599	449	446,032	764	645,631
19	902	•••	 235	163,663	331	358,372	566	522,035	232	163,348	332	359,205	564	522,553
19	003		 222	161,712	307	400,409	529	562,121	216	160,603	311	401,163	527	561,766

(a) The figures are for the 15 months ended 31st March, 1902.

No. 9.—NUMBER and TONNAGE of SAILING and STEAM VESSELS of each NATION ENTERED and CLEARED during the Year ended 31st December, 1903.

	ENTERED.							CLEARED.						
Nationality of Vessels.		SAILING.		STEAM,		То	TOTAL.		SAILING.		STEAM.		TAL.	
		Vessels.	Tons.	Vessels.	Tons.	Vessels.	Tons.	Vessels.	Tons.	Vessols.	Tons.	Vessels.	Tons.	
British		165	10,759	57	150,953	222	161,712	159	9,650	57	150,953	216	160,603	
Norwegian		-	-	13	13,311	13	13,311	- ;		13	13,311	13	13,311	
German		-	-	96	181,437	96	181,437		_	96	181,437	96	181,437	
American		58	8,697	117	191,211	175	199,908	61	9,215	118	191,417	179	200,662	
Cuban		-	-	4	5,413	4	5,413	- :	_	4	5,413	4	5,413	
Dominican		4	20		_	4	20	-1	20	_	_	4	20	
Haytian		15	320	_	_	15	320	15	320	_ :	-	15	320	
TOTAL		242	19,796	287	542,325	529	562,121	239	19,205	288	512,561	527	561,766	

No. 10.—Number and Tonnage of British and Foreign Vessels Entered and Cleared from and to each Country, with Cargoes and in Ballast, during the year ended 31st December, 1903.

		With C	Jargoes.	·····		In Ba	LLAST.		WITH	CARGOES	AND IN B	ALLAST.
COUNTRIES FROM AND TO WHICH ENTERED AND CLEARED.	BRIT	rish.	For	EIGN.	Bri	risii.	For	EIGN.	Bri	TISH	For	EIGN.
AND UMANUD.	Vessels.	Tons.	Vessels.	Tons.	Vessels.	Tons.	Vessels.	Tons.	Vessels.	Tons.	Vessels.	Tong.
					ENTERED.							
United Kingdom British Possessions : West Indies	- 30	1,070	— 11	14,834	1 30	2,318 1,999	_ _	-	1 60	2,318 3,069		14,834
British Honduras Foreign Countries: Danish West Indies French West Indies United States	7 — 1 102	34,610 			- - 14	2,776 - 37,409	1 1	1,580 - 2,331	7 2 1 116	2,776 1,095 74,744	1 	1,580
Cuba and Porto Rico. Hayti Mexico Central America South America	17 = -	160 10,516 — 25,188	32 41 2 11	30,660 3,617 18,273	$\begin{bmatrix} & 7 \\ & \frac{1}{1} \\ & -\frac{1}{1} \end{bmatrix}$	5,727 1,211 256 p	6 2 1	3,896 1,378 895	9 18 1 -	5,887 10,528 1,241 — 25,444	38 43 3 11	67,731 32,038 4,542 18,273
TOTALS OF BRITISH AND OF FOREIGN.	165		278	390,329	57	51,738	29	10,080	222	161,712	307	400,409
TOTAL { Vessels Tons		500,:	443 303		86 61,818				529 562,121			
	***			7 - 1 - 2 - 1 - 1 - 1 - 1	CLEARED.							
British Possessions : West Indies British Honduras Foreign Countries :	28 1	1,589 6,203	_29	72,448	39 2	459 8,146	_ 2	925	67 3	2,048 14,349	31	73,373
United States Cuba Hayti Mexico Central America South America	102 	\$3,517 	25	182,806 48,662 63,070 19,200 1,872	$=\frac{16}{11}$	1,775 1,291 10,465 — 31,100	10 6 18 1	3,016 1,989 4,668 886 1,621	118 2 14 1 1 1	85,292 1,291 10,507 1,241 51 45,824	169 31 61 16 3	185,822 50,651 67,738 20,086 3,493
TOTALS OF BRITISH AND OF POREIGN,	139	107,367	269	388,058	77	53,236	42	13,105	216	160,603	311	401,163
TOTAL Vessels Tons		195,1	108 125			66,3	19 11		527 561,766			

No. 11.—Number and Tonnage of Vessels Entered and Cleared, at each Port, with Cargoes and in Ballast, during the year ended 31st December, 1903.

				ENTE	ENTERED.				CLEARED.					
Pours.	PORTS. WITH CARGOES		ARGOES.	IN BALLAST.		TOTAL.		WITH CARGOES.		IN BALLAST.		TOTAL.		
		Vessels.	Tons.	Vessels.	Tons.	Vessels.	Tons.	Vessels.	Tons.	Vessels.	Tons.	Vessels.	Tons.	
Abaco Biminis Crooked Island Eleuthera Harbour Island Inagua Long Island Nassau Ragged Island Rum Cay		16 7 31 21 2 157 1 196	1,152 150 80,080 2,071 212 223,354 51 192,729 456 18	13 3 49 1 10 6	1,796 370 57,966 41 771 540	16 7 34 37 5 206 2 206 11	1,152 150 80,080 3,867 612 281,320 92 193,500 996 352	9 9 32 53 6 133 2 149 13	682 310 80,068 6,131 660 222,667 92 183,385 1,120 307	3 3 3 4 69 -	190 82 18 232 598 58,440 	12 12 35 56 10 202 2 182 14	\$72 392 \$0,036 6,366 1,258 281,107 92 190,118 1,168 307	
Тотаь		443	500,303	86	61,818		562,121		495,425	119	66,341		561.766	

615

No. 12—Total Value of the Imports and Exports of Merchandise and of Bullion and Specie during the 15 Months ended 31st March, 1902, and in each of the Years ended 31st December 1:02 and 1903.

		IMPORTS.			Exports.			
YEARS.	Merchandise.	Bullion and Specie.	TOTAL.	Merchandise.	Bullion and Specie.	Total.		
1901-2 (a)	£ 405,523	£ 3,125	£ 408,648	£ 222,178	£	£ 222,178		
1902	297,900	8,198	306,098	207,601	_	207,601		
1903	282,815	11,775	291,590	210,493	_	210,493		

⁽a) The figures are for the 15 Months ended 31st March, 1992.

No. 13—TOTAL VALUE of IMPORTS and EXPORTS (including BULLION and SPECIE) from and to EACH COUNTRY, distinguishing the EXPORTS of DOMESTIC and OTHER PRODUCE, during the Year ended 31st December 1903.

				EXPORTS.	
Countries.		IMPORTS.	Produce of Bahamas.	Produce of other Countries.	TOTAL.
United Kingdom		£ 63,515	£ 16,749	£	£ 16,749
British Possessions: Dominion of Canada West Indies	::	3,074 3,300	2,333 157	=	2,333 157
TOTAL BRITISH POSSESSIONS		6,374	2,490		2,490
TOTAL BRITISH EMPIRE		69,889	19,239		19,239
Foreign Countries: Russia. Sweden Germany Holland France United States Cuba. Hayti Central and South America		28 1,785 2,295 81 217,771 1,721 487 272	2,223 14,109 11,959 8,625 152,722 ———————————————————————————————————	1,398 ————————————————————————————————————	2,223 14,109 11,959 8,625 154,120 218
TOTAL FOREIGN COUNTRIES		224,440	189,856	1,398	191,254
Wrecks and Hulks and Materials of Vessels		261			
Total		294,590	209,095	1,398	210,493

No. 14.—QUANTITIES and VALUE of PRINCIPAL ARTICLES (including BULLION and SPECIE) IMPORTED from VARIOUS COUNTRIES during the Year ended 31st December 1903.

ARTICLES, AND COUNTRIES WHENCE IMPORTED.	Quantities.	Value.	ARTICLES, AND COUNTRIES WHENCE IMPORTED.	Quantities.	Value.
Ale and Beer: In the Bottle: United Kingdom United States Hayti Total	1,732	£ 915 597 6	Butter: United Kingdom Canada United States Wrecks	Lbs. 336 1,442 140,662 15 142,455	£ 21 63 6,549 1
In the Wood: United Kingdom United States Total	200	464 14 478	Cheese: United Kingdom Holland United States Total	Lbs. 1,476 292 38,469 40,237	45 16 1,135

No. 14.—QUANTITIES and VALUE of PRINCIPAL ARTICLES (including Bullion and Specie) IMPORTED from VARIOUS COUNTRIES during the Year ended 31st December, 1903—continued.

Articles, And Countries whence Imported.	Quantities.	Value.	ARTICLES, AND COUNTRIES WHENCE IMPORTED.	Quantities.	Value.
Coal: United States	Zons. 1,681	£ 2,948	Meats: Salted or Cured: United Kingdom Dominion of Canada	Lbs. 226 2,048	£ 9 80
Coffee (Raw or Roasted): United Kingdom British West Indies United States Central and South America	Lbs. , 1,674 17,726 95,543 639	63 225 1,420 14	United States Wrecks Total	643,289 300 645,863	12,415 4 12,508
Hayti Total	2,927	1,762	Fresh, Poultry and Game: United States	Lbs. 138,749	3,816
Copper and Yellow Metal: United Kingdom United States	Lbs. 949 24,648	30 1,001	Oil: Kerosene: United States Wrecks	Gallons. 108,187 17	4,037
Total	25,597	1,031	Total	108,204	4,037
Corn Meal and Hominy : United States	Barrels. 13,740	10,414	Other kinds: United Kingdom United States Wrecks	Gallons. 4,798 9,792 7	720 611 1
Electrical Appliances: United States		273	Total	14,597	1,332
Flour, Wheat and Rye: Dominion of Canada British West Indies United States Wrecks	Barrels. 2,229 17 41,951	2,197 17 35,627 1	Printed matter: United Kingdom United States Total	<u>-</u>	609 245 854
Grain, Rice: United Kingdom Germany United States Total	Lbs. 1,846,098 223,458 97,288 2,166,844	9,590 1,016 489	Rope and Canvas: United Kingdom Dominion of Canada British West Indies United States Wrecks Total	 	126 95 21 4,947 1 5,190
	Tons. 2,440	2,539	Spirits: Rum: United Kingdom British West Indies Cuba Hayti	Gallons. 30 16,891 4 1,518	8 1,987 1 187
Lard: United States Wrecks	Lbs. 326,322 12	5,182	Total	18,443	2,183
Total	326,334	5,182	Whiskey:		
Live Stock, Cattle: United States	No. 108	2,256	United Kingdom Doz. Qts. Dominion of Doz. Qts. Canada Doz. Qts. United States Gallons Doz. Qts.	1,506 92 242 83	1,423 111 29 92
Machinery (see also "Electrical Appliances"): United Kingdom United States		255	Total { Gallons Doz. Qts.	242 1,681	} 1,655
Total	_	2,413	Brandy, Gin, and other spirits: United Kingdom Holland	Gallons, 300 12,074	203 2,104
Manures: United States	_]	2,242	United States Total	13,189	2,466

603

			:	X-14	
ARTICLĖS, AND COUNTRIES WHENCE IMPORTED	Quantities.	Value.	ARTICLES, AND COUNTRIES WHENCE IMPORTED.	Quantities.	Value.
Sugar :			Goods subject to general	;	
Hefined: United Kingdom United States	<i>Lbs</i> , 33,057 395,198	£ 207 2,442	ad valorem duties (a): Cotton, Woollen, Linen and Silk Goods:	-	£
Total	428,255	2,649	United Kingdom British West Indies United States	· =	21,543 375 24,040
Unrefined:	Lbs.		Other Foreign Countries		185
United Kingdom British West Indies Germany	712,772 66,578	4,367 346	Total		46,143
Cuba United States	44,271 277,262 18,156	253 1,405 126	Earthenware, Glassware, Furniture, &c.:		
Central and South America Hayti	8,634 1,366	58 12	United Kingdom Dominion of Canada	_	7,079 258
Total	1,129,039	6,567	British West Indies United States	=	80 32,388
			Other Foreign Countries Wreeks	=	289 12
Tea: United Kingdom Dominion of Canada United States	Lbs. 4,668 995 2,430	468 72 177	Total	_	40,106
Total	8,093	717	Tinware, Hardware, &c.: United Kingdom		2,921
Tobacco: Cigara: All Countries	No. 35,539	350	Dominion of Canada British West Indies United States Other Foreign Countries Wrecks	· =	8,940 39 8
Other: United Kingdom United States Other Foreign Countries	=	257 4,730 150	Total	_	11,927
Total		5,137	Preserved Kruits, Fish, Meats, So.: United Kingdom	_ !	4,912
Wine: United Kingdom Dominion of Canada British West Indies	Gallons, 1,651 59 15	504 16 4	Dominion of Canada British West Indies United States Other Foreign Countries Wrecks	=	10,427 63 2
United States Other Foreign Countries	483 147	247 48	Total		15,419
Total	2,355	819			
Wood and Timber: Lumber: United States	Feet, 1,704,119	8,255	Bullion and Specie: United Kingdom United States	=	5,075 6,700
Wrecks	23,878	57	Total		11,775
Total	1,727,997	8,312			
Shingles: United States	Fact. 675,717	1,004	TOTAL VALUE OF ALL ARTICLES IMPORTED (INCLUDING BULLION AND SPECIE)	£294	,590

⁽a) No further classification of the articles subject to ad ralorem Import duties can be given.

No. 15.—QUANTITIES and VALUE of PRINCIPAL ARTICLES of DOMESTIC PRODUCE EXPORTED to VARIOUS COUNTRIES during the Year ended 31st December, 1903.

ARTICLES, AND COUNTRIES TO WHICH EXPORTED.		Quantities.	Value.	ARTICLES, AND COUNTRIES TO WHICH EXPORTED.	Quantities.	Value.
Bahamas Hemp: United Kingdom		Lbs. 25,374	£ 396	Fruit—cont. Preserved Pine-apples:	Cases.	£
United States	•••	3,197,385	38,409	Dominion of Canada United States	6,600 22,2 42	1,804 5,778
Total		3,222,759	38,805	Total	28,842	7,582
Bark, Cascarilla : United Kingdom United States		<i>Lbs.</i> 20,462 139,403	258 2,420	Rubber: United Kingdom	Lbs. 84	2
				Salt: Jamaice	Bushels. 12,530	157
Total	***	159,865	2,678	United States Hayti	62,647 11,362	785 218
Cotton, Raw: United Kingdom		<i>Lbs.</i> 6,375	121	Total	86,539	1,160
Fruit: Grape Fruit: United States		Lhs. 357,308	1,992	Sponge: United Kingdom Dominion of Canada Russia Germany Holland France United States	Lbs. 118,785 2,631 27,774 169,145 161,605 72,289	8,619 257 2,192 13,991 11,892 8,553
Oranges: United States		No. 699,712	922	Total	963,397 1,515,626	58,890 104,394
Pine-apples:	ľ	Dozen.		Turtle Shell: United Kingdom United States	Lbs. 15,902 3,310	7,125 1,505
TT-24-1 CA. L.	:::	6,021 475,672	199 34,272	Total	19,212	8,630
Total		481,693	34,471	TOTAL VALUE OF ALL) ARTICLES OF DOMESTIC PRODUCE EXPORTED	£209	,095

No. 16.—RATES and AMOUNT of CUSTOMS DUTIES LEVIED on PRINCIPAL DUTIABLE ARTICLES IMPORTED during the Year ended 31st December 1903.

PRINCIPAL	Dutiable .	Auticles.	RATES OF DUTY LEVIED DURING THE YEAR ENDED 31ST DECEMBER, 1903.	Amount Received	
Im	ORT DUTIE	8.			
Ale and Porter, bottled		per doz	. reputed Qts.	s. s. d. 0 2 0	433
" " in wood			per Gall.	0 1 0	236
Butter			ad ral.	20°/。	1,299
Coffee			per 100 Lbs.	Raw, 8s.; Roasted or Prepared, 12s	. 494
Corn Meal and Hominy			per Barrel	0 2 0	1,374
Flour, Wheaten and Rye			1)	0 3 6	7,736
Grain, Rice			per 100 Lbs.	0 2 0	2,167
Lard		•••	per Lb.	0 0 1	1,360
Meat, Salted or Cured			per 100 Lbs.	0 6 0	1,929
Oil, Kerosene			per Gall.	0 0 3 (a)	1,334

⁽a) A drawback of $90^{\circ}/_{\circ}$ was allowed upon kerosene oil, when used as fuel for working steam engines.

No. 16.—RATES and AMOUNT of CUSTOMS DUTIES LEVIED on PRINCIPAL DUTIABLE ARTICLES IMPORTED during the Year ended 31st December, 1903—continued.

	PRIN	CIPAL	Duti	ABLE A	Artici	ES.		RATES OF DUTY LEVIED DURING THE YEAR ENDED 31ST DECEMBER 1903.	AMOUNT RECEIVED.
a • :i- :	Im	PORT 3	Dutie	s—cont	inued.			_	
Spirits : Brandy	•••	•••	•••	•••	•••	•••	per Gall,	£ s. d. 0 10 0	£ 36
Rum	•••	•••	•••	•••	•••	per	proof Gall.	0 5 0(b)	5,320
Whiskey	•••	•••	•••		$\left\{ _{pr}\right.$	r doz.	" reputed Qts.	0 6 0(h) 0 12 0	1,049
Gin and oth	ner un	enume	rated S	Spirits		per	proof Gall.	0 5 0(b)	3,002
Sugar, Refined	۱	•••	•••	•••	•••	• ••	per 100 Lbs.	0 8 0	1,227
" Unrefii	ned	•••	•••	•••	•••	•••	"	0 3 0	1,694
Tobacco: Unmanufac	tured	•••	•••		•••		per Lb.	0 0 3	527
Manufactur	ed, Fin	e Cut	•••	•••	•••		ad val.	40°/ ₀	0.000
"	Oth	er	•••	•••	•••	•••	per Lb.	0 0 6	2,333
Cigars	•••	•••	•••	•••	•••	•••	per 100	0 4 2	74
Wood and Tim Lumber, dre			er kind	ls	•••		ver 1,000 Ft.	0 10 0	846
Goods Unenun Cotton, Woo				k Good	ls		1	Glass bottles, syphons, diving apparatus, scientific and elec- trical apparatus, copper bolts	8,566
Earthenwar	e, Glas	sware,	Furni	ture, &	c	•••	ad rai.	and nails, machinery, railway materials, railings for graves.	6,852
Tinware, H	ırdwar	e, &c.			•••	•••	[""".	fresh meat, dead poultry or	1,107
Preserved F	ruits, l	Fish, N	leats, s	kc	•••	•••	}	game, metal roofing, and windmill pumps, Free; all other, 20°_{lo} . (d)	2,795
Тот	AL AM	OUNT	or Du	TY RE	CEIVE	n on	ALL ARTICL	es Imported	58,373

EXPORT DUTIES .- Exports of Guano, Cave or other Earths are charged a Duty of 2s. per ton, and the majority of articles imported free of duty when re-exported are liable to a duty of 1½ % ad. val. Cargoes of vessels entering in distress, if re-exported. are exempt.

No. 17—Amount Deposited in and Withdrawn from the Government Savings Bank during the Year ended 31st December, 1901, the six months ended 30th June, 1902, and the Year ended 30th June, 1903, with the Number of Depositors and Amount standing to their Credit at the end of each of those Periods.

		. AMOUNT.				
Years.	Number of Depositors.	Deposited,	Withdrawn,	Standing to Credit of Depositors at end of Year (including Accrued Interest).		
1901	1,421 1,480 1,610	7,664 4,143 8,157	£ 6,846 4,166 5,868	16,434 16,608 19,302		

⁽a) These figures are for the first six months of 1902 only.

⁽b) And 4d, per gall, for every degree over proof according to Sykes' hydrometer.

(c) A relate of the duty was allowed upon "lumber used in fitting up vessels for the reception of native fruit to be exported from the Colony."

(d) Goods "not originally shipped with the intention of being brought into the Colony, however subsequently they "may be imported, and when the requisite information for perfect outry of the same as to the cost or value in the country "of production or place at which they were originally shipped cannot be ascertained or obtained," were charged a duty of 33½% on the value at the port of entry.

No. 18.—ESTIMATED NUMBER of LETTERS, POST CARDS, &c., dealt with during the 15 months ended 31st March, 1902, and in each of the Years ended 31st March, 1903 and 1904.

Delivery.	YEARS.	Ļetters.	Post Cards.	NEWSPAPERS, BOOKS, PARCELS, AND CIRCULARS.	Parcels.
Internal External (from and to places abroad)	1901-2 (a) 1902-3 1903-4 1901-2 (a) 1902-3 1903-4	No. 58,695 48,812 53,828 299,740 217,269 234,470	No. 506 381 507 6,846 10,300 14,589	No. 21,506 20,883 25,864 147,836 91,443 93,946	No
TOTAL {	1901-2 (a) 1902-3 1903-4	358,435 266,081 288,298	7,352 10,681 15,096	169,342 112,326 119,810	5,593 4,321 4,411

Note.—There were 30 Post Offices open in the Colony in 1902, 31 in 1902, and 35 in 1903.

(a) The figures are for the 15 months ended 31st March, 1902.

No. 19.—Number of Money Order Offices and Number and Amount of Money Order Transactions between the Colony and Places Abroad during the 15 months ended 31st March, 1902, and in each of the Years ended 31st March, 1903 and 1904.

		MONEY ORDERS.							
Yrars.	NUMBER OF OPPIOES.	Iss	JED.	PAID.					
		Number.	Amount.	Number.	Amount.				
1901-2 (a)	1	2,670	£ 3,494	181	≴ 1,418				
1902-3	1	1,833	2,181	395	1,119				
1903-4	1	1,921	2,111	344	935				

(a) The figures are for the 15 months ended 31st March, 1902.

No. 20.—Telegraphs.—There is a Government Telegraph line from Nassau to Jupiter, Florida—the longth of land line being 6 miles and of the submarine cable 211 kncts.

No. 21.—AVERAGE PRICES of VARIOUS ARTICLES of USE or CONSUMPTION in each of the Years 1901, 1902, and 1903

607

		RATES OF WAGES.							
Prædial Domestic Trades							 1	per Day per Annum per Day	1s. 3d. to 2s. 6l. to 10l. 5s. to 6s.

No. 23.—ABSTRACT of METEOROLOGICAL OBSERVATIONS taken at NASSAU (25 feet above mean sea-level) in each of the Years 1902 and 1903.

	Т	EMPERATUI	RE OF THE	E AIR IN T	HE SHADE.			UMIDITY	Dire	FALL.
Months.		1902,			1903.			nplete on == 100).	ILAIN	FAUL,
	Absolute Maximum.	Absolute Minimum.	Mean,	Absolute Maximum.	Absolute Minimum.	Mean.	1902.	1903.	1902.	1903.
	Deg. Fah.	Deg, Fah.			Deg. Fah.			Per Cent.		Inches.
January		65.0	72.1	82.0	54.0	73.3	81	80	0.49	6.74
February		55.5	71.5	82.0	58.0	76.4	83	1 77	3.00	1.72
March		55.0	74.0	84.0	62.5	76.5	80	69	0.30	1.94
April		62.0	76.2	86.0	60.0	75.2	71	65	2.69	0.72
May		70.0	79.2	85.5	65.2	77.6	70	69	0.20	2.72
June		71.0	82.2	90.0	70.0	81.0	73	77	5.60	12.03
July	91.0	69.0	\$1.6	90.0	70.0	84.7	73	66	2.45	2.90
August		69.0	86.0	91.2	71.0	85.1	72	71	6.81	3.80
September		69.0	84.8	92.0	64.2	82.1	77	76	5.73	13.91
October		68.0	83.6	88.2	65.6	79.3	73	70	5.23	2.07
November		67.0	78.4	83.5	56.0	76-1	73	70	3.62	2.16
December	85.0	58.2	75.1	83.0	62.0	72.3	73	71	3.04	0.74
FOR THE YEAR	94.0	55.0	79.0	92.0	54.0	78-2	74	72	37.76	51.45

WEST INDIES:-TURK'S AND CAICOS ISLANDS.

No. 1.—Area, and Total Population of each Sex according to the Census taken in each of the Years 1891 and 1901.

					Po	PULATION.	, ,		-	
Area.	YEARS.		White.			Coloured.			TOTAL.	
		Males.	Females.	Total.	Males.	Females.	Total.	Males.	Females.	Total.
Sq. miles.	1891 (Census)	164 150	205 192	369 342	2,047 2,258	2,328 2,687	4,375 4,945	2,211 2,408	2,533 2,879	4,744 5,287

No. 2.—NUMBER of BIRTHS, DEATHS, and MARRIAGES in each of the Years 1901, 1902, and 1903.

	ΥE	ars.	Віктия,	DEATHS.	Marriages.
1901			 218	163	49
1902	••	•••	 206	127	45
1903	•••		 219	133	24

No. 3.—NUMBER of GOVERNMENT SCHOOLS and of SCHOLARS on the ROLLS and in AVERAGE ATTENDANCE in each of the Years 1901, 1902, and 1903.

	••••		Number of	Sc	HOLARS ON THE ROL	LS.	Average
,	ears.		Schools.	Males.	Females.	Total.	ATTENDANCE.
1901 1902	•••		6 6	310 351	238 302	548 653	302 435
1903	•••	•••	7	414 i	356	770	529

Note.—There were also 3 Private Schools, with 127 scholars on the rolls in 1902, and 156 in 1903.

No. 4.—Number of Persons Apprehended or Summoned, Convicted, and Acquitted in each of the Years 1901, 1902, and 1903.

NUMBER OF PERSONS	Appre	HENDED	or Summone	D			$\left\{ ^{1901}_{1902}_{1903}\right.$	69 135 143
				Хумвев с	of Persons C	ONVICTED.		Number of
-		YEARS.	For Prædial Larceny.	For other Offences against Property.	For Offences against the Person.	For other Offences,	Total.	PERSONS ACQUITTED OR DISCHARGED
In Inferior Courts	{	1901 1902 1903	=	7 4 6	16 31 28	31 71 96	54 106 180	14 24 11
In Superior Courte	{	1901 1902 1903	=	- 1 2	=	1 -		1 4

No. 5.—Total Gross Amount of Public Revenue and Expenditure in each of the Years 1901, 1902, and 1903.

	1	1901.	1902.	1903.
REVENUE EXPENDITURE	 	£ 9,030 7,989	£ 8,693	£ 8,679 8,910

No. 6.—Gross Amount of the various Branches of Public Revenue and Expenditure during the Year 1903.

BRANCHES OF REVENUE.	GROSS AMOUNT.	BRANCHES OF EXPENDITURE.	GROSS AMOUNT.
Customs: Import Duties	£ 3,634 2,635 832 261 198 361 312 127 254	Education Public Works, Recurrent	314 538 483 189 545 341 600 513 1,169 540 479 258
Тотац	8,679	Тота <i>р</i>	8,910

Public Debt-1901-2-3-Nil.

No. 7.—Number and Tonnage of British and Foreign Vessels Entered and Cleared in each of the Years 1901, 1902, and 1903.

	ENTERED.								CLEARED.					
Y)	Pars.		Bur	risii.	Fon	eign.	To	ra <i>l</i> i,	Вигт	isit.	Fon	EIGN.	Tor	rai.
			Yensels.	Tons.	Vessels.	Tons,	Vessels.	Tons.	Vessels,	Ton*.	Vessels.	Tons.	Vessels.	Tons.
1901			204	33,575	120	118,168	321	151,743	197	32,720	121	129,553	321	153,273
1902	***	•••	201	39,630	137	131,801	338	174,434	205	40,878	154	135,023	339	173,901
1903	•••	•••	198	42,410	140	121,708	224	167,118	203	42,622	138	125,702	343	168,321

No. S.—NUMBER and TONNAGE of SAILING and STEAM VESSELS, of EACH NATION, ENTERED and GLEARED during the Year 1903.

	* * * * * * * * * * * * * * * * * * *	ENTERED,			CLEARED.	
Nationality op Vessels.	SAILING.	STEAM,	Total.	Sailing,	STEAM.	TOTAL,
	Vessels. Tons	Vessels. Tons.	Vessels. Tons.	Vessels, Tons.	Vessels. Tons.	Vessels, Tons,
British French American (U.S.) flaytian Dominican Republic	169 : 20,04 12	50 101,925	198 42,410 12 1,880 78 121,932 8 188 42 702	176 20,253 12 1,886 23 21,038 8 188 40 663	29 22,369 50 101,925	205 12,622 12 1,886 78 122,963 8 185 40 665
TOTAL	259 42,82	79 124,294	333 167,118	264 44,030	79 124,294	343 168,324

21105-2

No. 9.—Number and Tonnage of British and Foreign Vessels Entered and Cleared from and to each Country, with Cargoes and in Ballast, during the Year 1903.

			PRY, wit			In Ba					AND IN B	ALLAST
COUNTRIES FROM AND TO WHICH ENTERED AND CLEARED,	Вит	usu.	Fori	EIGN.	Brit	ish.	Fore	EIGN.	Brit	ISH.	Fori	EIGN.
AND UDBARED.	Vessels.	Tons.	Vessels.	Tons.	Vessels.	Tons.	Vessels.	Tons.	Vessels.	Tons.	Vessels.	Tons.
						ENTI	ERED.		1			
United Kingdom	_	_	_	_			_	_	_		-	-
British Possessions: Dominion of Canada. Bermuda	2 12	298 8,124	_	_	_	_	_	_	2 12	298 8,124	-	-
Bahamas	5	44	1	30	18	228		_	23	272	1	3
Jamaica	24	13,447	_	_	1	98	i	_	25	13,545	_	_
Barbados	-	_	_		13	10,334	2	1,816	13	10,334	2	1,81
St. Kitts	1	144	_	_	1	278	_	_	2	422	_	_
Trinidad	5	543			6	664	1	499	11	1,207	1	49:
British Guiana	_	_	_	_	2	239	_	_	2	239	_	_
Gold Coast	_	_	_	_	_	_	1	514	_	_	1	51
Foreign Countries : Danish West Indies	1	189	_	_	2	348	_	-	3	537	_	_
French Possessions	-	_	-	-	1	196	19	5,915	1	196	19	5,91
United States	-		25	50,890	1	1,350	10	9,206	1	1,350	35	60,09
Cuba	1	71	1	30			1	467	1	71	2	49
Porto Rico	-1	493	-	_	22	2,733	4	1,937	26	3,226	ji 4	1,93
Hayti	-18	421	5	118	2	46	1	10	50	467	6	12
St. Domingo	13	207	58	. 51,577	11	95	9	160	24	302	67	51,73
South America	1	1,182			1	638	2	1,539	2	1,820	2	1,53
TOTALS OF BRITISH }	117	25,163	90	102,645	81	17,247	50	22,063	198	42,410	110	124,70
TOTAL (Vessels			207			·	131]		338	
Tons		127,	,808			39,	,310			167	,118	
			and the second second and the second			CLEA	ARED.					
United Kingdom	5	6,121	_		_	_	_	-	5	6,121	-	-
British Possessions: Dominion of Canada.	41	4,982	-	_	_	_	-	_	41	4,982	-	-
Bermuda	12	8,124	-	-	_	-	-	-	12	8,124	-	-
Bahamas	7	127	-	-	15	158	-	-	22	285	-	-
Jamaica	21	8,556	1	22	-	-	•-	_	21	8,556	1	2
Foreign Countries : French Possessions	_	<u> </u>	12	1,886	-	_	-	-	-	_	12	1,88
United States	22	13,515	53	72,073	-	_	-	-	22	13,515	53	72,07
Cuba	-	_	1	30	-	-	_	-		-	1	130
Hayti	50	385	5	126	3	50	1	10	53	435	6	
St. Domingo	7	' 160 Ì	: 52	51,363	20	172	13	192	27	332	65	51,55
Central America	1	73	-	-	-	-	1 -	-	1 .	73	-	-
South America			<u> </u>		1	199	<u> </u>		.	199	-]	 -
TOTALS OF BRITISH \ AND OF FOREIGN }	·	42,043	124	125,500	39	579	14	202	205	42,622	"	125,70
TOTAL \ Vessels			290				53			.	343	
Tons	;	167	,543				781			168	3,324	

No. 10.—Number and Tonnage of Vessels Entered and Cleared at each Port, with Cargoes and in Ballast, during the Year 1903.

			ENTI	ERED.				CLEA	RED.			
Ports.	With C	ARGOES.	In Ba	IN BALLAST. TOTAL.		WITH C	ARGOES.	LLAST.	TOTAL.			
	Vessels.	Tons.	Vessels.	Tons.	Vessels.	Tons.	Vessels.	Tons.	Vessels.	Tons.	Vessels.	Tons.
Grand Turk	123	120,377	83	17,464	206	137,841	170	133,337	38	640	208	133,977
Salt Cay	29	514	23	7,944	52	8,458	42	10,432	2	14	44	10,446
Cockburn }	30	673	16	13,853	46	14,526	59	17,574	4	75	63	17,649
West Caicos	25	6,244	9	49	34	6,293	19	6,200	. 9	52	28	6,252
TOTAL	207	127,808	131	39,310	338	167,118	290	167,543	53	781	343	168,324

No. 11.—TOTAL VALUE of the IMPORTS and EXPORTS of MERCHANDISE and of BULLION and Specie in each of the Years 1901, 1902, and 1903.

					Imports.			Exports.	
	YEAF	is.		Merchandise. Bullion and Specie. TOTAL.			Merchandise.	Bullion and Specie.	TOTAL.
1901				£ 30,817	<u>£</u> .	£ 30,817	£ 40,149	£	£ 40,149
1902			•••	31,359	932	32,291	32,553	-	32,553
1903	•••	•••	•••	30,406	550	30,956	32,054	_	32,054

No. 12.—Total Value of Imports and Exports (including Bullion and Specie) from and to Each Country, distinguishing the Exports of Domestic and other Produce, during the Year 1903.

			Exports.	
COUNTRIES.	Imports.	Produce of Turk's and Caicos Islands.	Produce of other Countries.	Total.
United Kingdom	£ 3,948	.€ 1,774	£ 30	£ 1,801
British Possessions: Dominion of Canada Bermuda	3,203 528 13 2 2,515 8 161 2 6,435	2,884 11 — 454 — 3,349 — 5,123	20 20 50	2,904 11 — 454 — 3,369
Foreign Countries: Holland French Possessions United States Hayti St. Domingo Cuba St. Thomas Porto Rico Central America	92 3 19,036 405 872 35 9 31	1,425 21,719 347 212 8 —	9	1,425 24,728 347 212 8 —
Total Foreign Countries Shipped as Stores	20,578	26,755	9	26,764
TOTAL	30,956	31,878	117	32,054

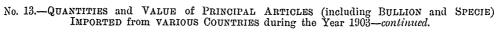
21405—1 U 2

No. 13.—QUANTITIES and VALUE of PRINCIPAL ARTICLES (including Bullion and Specie) Imported from various Countries during the Year 1903.

Articles, and Countries whence Imported.	Quantities.	Value.	ARTICLES, AND COUNTRIES WHENCE IMPORTED.	Quantities,	Value,
Apparel, Wearing: United Kingdom British Possessions Foreign Countries	· -	£ 93 47 44	Confectionery: United Kingdom British Possessions United States	 	£ 11 18 179
Total		184	Total	_	208
Beans and Peas: Dominion of Canada United States		61 363 424	Cordage: British Possessions United States Total		7 274 281
Beer and Ale: United Kingdom British Possessions United States	Gallone. 519 768 157	62 87 27	Cotton Goods: United Kingdom British Possessions United States Hayti and St. Domingo		1,173 91 2,240 2
Total	1,444	176	Total	_	3,506
Boots and Shoes: United Kingdom British Possessions United States Other Foreign Countries	=	134 16 796 1	Fish of all kinds: United Kingdom British Possessions United States	=	15 277 137
Total	-	917	Total		429
Bread and Biscuit: United Kingdom British Possessions United States Total	Lbs. 1,018 11,037 26,538	23 113 314	Flour and Meal: Wheat Flour: British Possessions United States St. Domingo	Barrels, 266 2,365 15	238 1,970 12
10	(a) 38,613	450	Total	2,646	2,220
British Possessions United States St. Domingo Total	Lbs. 7,072 8,955 203	326 391 10 727	Indian Corn Meal: Jamaica United States Total	Barrels, 13 636 649	9 385 394
Total	16,230	121			
Cheese: British Possessions United States Total	J.bs. 2,484 6,741 9,225	67 190 257	Fruit and Vegetables (Fresh): Dominion of Canada Other British Possessions United States Hayti St. Domingo		111 89 169 233 283
Coal and other Fuel: British Possessions Foreign Countries	Tons. 6 3	11 4	Total		885
Total	9	15	Grain: Indian Corn or Maize: United States	_	010
Cocoa and Chocolate: United Kingdom		. 204	Other Foreign Countries		216 118 334
Coffee :	Lhs. 103	3	Oals: British Possessions United States		129 436
Jamaica Cuba Hayti	130 1,425	1 22	Omited Shites		100

(a) Sie in original.

Uз



	i i		es during the fear 1905		
ARTICLES, AND COUNTRIES WHENCE IMPORTED.	Quantities.	Value.	ARTICLES, AND COUNTRIES WHENCE IMPORTED.	Quantities.	Value.
Grain—cont. Rice: United Kingdom British Possessions United States Other Foreign Countries	Lbs. 92,288 7,768 117,712 3,334	£ 361 49 529 20	Milk, Condensed: United Kingdom British Possessions United States Total	=	£ 127 73 535 735
Total	221,102	959			2 111
Haberdashery and			Molasses and Syrup (see under "Sugar").		
Millinery: United Kingdom British Possessions United States	=	121 42 133	Oil: Petroleum and Kerosene: British Possessions United States	Gallons. 2,136 13,349	66 465
Total		296	Total	15,485	531
Hominy and Samp: United States	_	446	Paper and Stationery: United Kingdom British Possessions	<u>-</u>	48 28
Lard: Jamaica United States Hayti	Lbs. 520 53,515 66	10 839 1	United States Total		201
Totāl	54,101	850	Soap: United Kingdom British Possessions	<i>Lbs.</i> 7.3 5,691	4 38
Machinery: British Possessions United States	<u>-</u>	7 343	United States Total	37,182 42,946	327
Total		350	Spirits; Brandy, Gin, Rum, and		
Ment: Bacon, Hamsand Shoulders: United Kingdom British Possessions United States St. Domingo	Lbs. 19 82 31,160	1 1 708	Whiskey: United Kingdom British Possessions Foreign Countries Total	Gallons. 347 2,511 927	107 390 109
Total	31,269	710			
Beef and Pork, Wet, Salted			Sugar: Refined: British Possessions United States	Lbs. 3,010 23,424	23 149
or Cured: Jamaica United States Hayti St. Domingo	Lbs. 1,000 95,805 10 674	1,517 — 7	Total	26,464	172
Total	97,489	1,514	Unrefined :	Lbs.	
Tinned: United Kingdom United States	=	12 854	Dominion of Canada Jamaica Trinidad Hayti and St. Domingo Porto Rico	2,062 70,927 28,346 24,903 2,935	11 468 150 198 21
Total		366	Total	129,173	848
Medicines, Drugs, and Medicinal Prepara- tions: United Kingdom	_	67	Molasses and Syrup :	Gallons.	
British Possessions United States	_ =	47 288 402	Jamaica Hayti and St. Domingo Total	3,768 3,786	202 204
			Total		201

House of Commons Parliamentary Papers Online. Copyright (c) 2006 ProQuest Information and Learning Company. All rights reserved.

21405-1

No. 13.—QUANTITIES and VALUE of PRINCIPAL ARTICLES (including Bullion and Specie) Imported from various Countries during the Year 1903—continued.

ARTICLES, AND COUNTRIES WHENCE IMPORTED.	Quantities.	Value.	ARTICLES, AND COUNTRIES WHENCE IMPORTED.	Quantities.	Value.
Tea: United Kingdom British Possessions United States	Lbs. 1,076 1,144 607	£ 49 66 42	Wood and Timber: Lumber: Dominion of Canada Jamaica Other British Possessions	Fcet. 326,128 38,018 4,085	£ 966 224 15
Total	2,827	157	Foreign Countries Total	383,037	1,282
Tobacco: Unmanufactured: St. Domingo	Lbs. 1,255	14	Woollen and Worsted Goods: United Kingdom British Possessions United States		369 12 13
Manufactured (except Cigars and Cigarettes): United Kingdom British Possessions United States St. Domingo	Lbs. 733 415 8,401	38 62 334	Total Bullion and Specie :		394
Total	9,551	434	Specie: Gold: Bermuda	_	300
Gigars and Cigarettes : British Poesessions Foreign Countries	No. 39,562 575	113	Silver: United States	_	250
Total	40,137	114	TOTAL VALUE OF ALL ARTICLES IMPORTED (INCLUDING BULLION AND SPECIE)	£30	,956

No. 14.—QUANTITIES and VALUE of PRINCIPAL ARTICLES of DOMESTIC PRODUCE EXPORTED to VARIOUS COUNTRIES during the Year 1903.

ARTICLES, AND COUNTRIES TO WHICH EXPORTED.	Quantities.	Value.	ARTICLES, AND COUNTRIES TO WHICH EXPORTED.	Quantities.	Value.
Conches, Dried: Hayti	<i>N</i> ₀ . 26≥,500	£ 268	Sisal Grass: United Kingdom United States	<i>Lbs.</i> 105,200 338,670	£ 1,590 4,898
			Total	443,870	6,488
Cotton, Raw: United Kingdom	Lbs. 315	5	Sisal Tow: United Kingdom	J.bs. 10,323	75
Salt: Dominion of Canada Other British Possessions United States	Bushels, 175,366 36,168 1,483,394	2,854 456 18,602	Sponge: United Kingdom Dominion of Canada United States		47 30 1,176
St. Pierre Other Foreign Countries	85,510 26,256	1,425 311	Total	-	1,253
Total	1,806,691	23,678	TOTAL VALUE OF ALL ARTICLES OF DOMESTIC PRODUCE EXPORTED	£31	,878



No. 15.—RATES and AMOUNT of CUSTOMS DUTIES LEVIED on PRINCIPAL DUTIABLE ARTICLES IMPORTED and EXPORTED during the Year 1903.

			ARTI	CLES.					RATES OF DUTY LEVIED DURING THE YEAR 1903.	AMOUNT RECEIVED
		IM	PORT	DUTIES	5.					£
Boots and Shoes						•••		ad val.	10%	95
Butter	•••	•••	•••	•••	•••	•••	1	per 100 Lbs.	8s. 4d.	68
Cutlery and Hard	ware	•••	•••			•••	1	ad val.	10%	74
Drugs and Medici	nes	•••	•••	•••	•••	•••		,,	10°/°	40
Flour, Wheat	•••	•••	•••	•••	•••	•••		per Barrel	3s. 9d.	496
Grain:		•••		•••		•••	••• 1	,,,,,,,,,,,,,,,,,,,,,,,,,,,,,,,,,,,,,,,		ľ
Rice	•••			•••			1	per 100 Lbs.	1s.	111
Lard	•••	•••	•••	•••	•••	•••			4s. 2d.	113
Lumber-Pitch Pi	ne	•••	•••	•••	•••	•••		ver M. feet	98.	16
Other	•••								Gs.	101
Meat:	•••	•••	••••	•••	•••	•••	•••	"		1
Beef and Pork,	Salter	1		•••			1	er 100 Lbs.	4s, 2d.	203
Tinned		••••					1	ad val.	10%	37
0 1 1		•••	•••	•••			•••		100%	73
Oil. Petroleum an			•••					per Gallon	1 <i>d</i> .°	63
Soap	a recre	,sciic	•••	•••	•••	•••		er 100 Lbs.	35.	64
Spirits:	•••	•••	•••	•••	•••	•••	/	«/ 100 230».	1 ""	1
Brandy, Gin, R	11m o	nd W	hickov					per Gallon	4s, 6d, (a)	738
Sugar, Refined		11u 11	mskej	•••	•	•••	•••	per 100 Lbs.	8s. 4d.	110
Unrefined		•••	•••	•••	•••	•••	_		1s, 2d,	268
	•••	•••	•••	•••	•••	•••	•••	ver Lb.	6d.	71
Tea Textile Fabrics :	•••	•••	•••	•••	•••	•••	•••	per 150.	04.	1
								ad val.	10%	350
Linen, Silk, an	a waa	 11an <i>i</i>	25005	•••	•••	•••			16%	43
Other kinds			avous	•••	•••	•••	•	;;	16°/° 10°/°	134
Other Kinds	•••	•••	•••	•••	•••	•••	•••	12	10%	107
						TY RE	CEIV	ED ON ALL	ARTICLES IMPORTED	3,684 (c)
		Ŀ	XPORT	DUTY	•					
Salt (Royalty)								ad ral.	10°/ _o (b)	2,635 (c)
(,)	•••	•••	•••	•••	•••	•••	•••		10 (")	

(a) Irrespective of strength.
(b) Levied on the value of the salt, which is fixed by Ordinance No. 4 of 1896 at 3½d. per bushel of 35 imperial quarts.
(c) Amount paid into the Treasury.

No. 16.—Amounts Deposited in and Withdrawn from the Government Savings Bank in each of the Years 1901, 1902, and 1903, with the Number of Depositors and Amounts standing to their Credit at the end of each of those Years.

						Amount.	
	YEA	RS.		Number of Depositors	Deposited (including Interest).	Withdrawn.	Standing to credit of Depositors (including Interest credited).
1901		•••		183	£ 600	£ 463	£ 1,188
1902	•••		•••	201	591	361	1,418
1903	•••		•••	211	. 588	391	1,615

No. 17.—Number of Post Offices and Estimated Number of Letters, &c., Received from and Despatched to Places Abroad in each of the Years 1901, 1902, and 1903.

Delivery.	Years.	Number of Post Offices.	LETTERS AND POST CARDS.	PARCELS.	NEWSPAPERS AND OTHER ARTICLES.
(1901	1	No. 29,502	No. 313	No. 24,131
External (from and to Places Abroad)	1902	1	27,400	266	24,140
	1903	1	31,400	389	21,275
		1			

Note.—There was no internal delivery of letters, &c., during the above-mentioned years.

21405-1

No. 18.—Number of Money Order Offices and Amount of Money Order Transactions between the Colony and Places Abroad in each of the Years 1901, 1902, and 1903.

	_				NUMBER OF	İ	AMOUNT OF MONEY ORDERS.			
		YEARS.			Money Order Offices.		Issued,	Paid,		
1901					1	1	£ 2,815	£ 407		
1902				·	1	1	2,698	179		
1903	•••	•••	•••	••• ,	1	;	2,897	141		

TELEGRAPHS.—The Island of Grand Turk is in telegraphic connection with Bermuda and Jamaica by the cables of the Direct West India Cable Company, which opened its Grand Turk station in January, 1898. There is no inland telegraph or telephone service.

No. 19.—AVERAGE PRICES of VARIOUS ARTICLES of USE or CONSUMPTION in each of the Years 1901, 1902, and 1903.

								Average Prices.
		•	ARTIC	LES.				1901, 1902, and 1903
Wheat Flour						Danna	l of 196 Lbs.	£ s. d.
	•••	•••	•••	•••	per		per Lb.	0 0 4
Wheaten Bread	•••	•••	***	•••	•••	•••		5 0 0
Horned Cattle	•••	•••	•••	•••	•••	•••	per Head	15 0 0
Horses	•••	•••	•••	•••	•••	•••	27	0 10 0
Goats	•••	•••	•••	•••	•••	•••	۳,,	
Swine	•••	•••	•••	•••	•••	•••	per Lb.	0 0 6
Milk	•••	•••	•••	•••	•••	•••	per Quart	
Butter, Salt	•••	•••	•••	•••	•••	•••	per Lb.	
Cheese	•••	•••	•••	•••	•••	•••	2)	0 1 0
Beef	•••	•••	***	•••	•••	•••	21	0 0 10
Mutton	•••	•••	•••	•••	•••	•••	27	0 1 0
Pork	•••	•••	•••	***	•••	•••	2	0 0 9
Rice	•••	•••	•••	•••	•••	***	per Quart	0 0 4
Coffee	•••	•••	•••	•••	•••	•••	per Lb.	0 0 9
Tea	•••	•••	•••	•••	•••	•••	•,	0 3 0
Sugar	•••	•••	•••	•••	•••	•••	11	0 0 4
Wine	•••	•••	•••	•••	•••	per	· Doz. Bottles	2 0 0
Brandy	•••	•••	•••		••	•••	::	3 0 0
Beer	•••	•••	•••	•••	•••	•••	**	0 12 0
Tobacco	•••	•••	•••	•••	•••	•••	per Lb.	0 1 0

No. 20.—AVERAGE RATES of WAGES for VARIOUS DESCRIPTIONS of LABOUR in each of the Years 1901, 1902, and 1903.

		RATES OF WAGES.	
DESCRIPTIONS OF LABOUR.	1901.	1902.	1903.
Prædial per Day Domestic (with board) per Annum Carpenters and Masons per Day	2s, to 3s, 6l, to 8l, 5s.	2s. to 3s. 6l. to 8l. 5s.	2s. to 3s. 6l. to 8l. 5s.

No. 21.—Abstract of Meteorological Observations taken at the United States Weather Bureau, Grand Turk (11 feet above sea-level), in each Month of the Years 1902 and 1903.

					TEMPERAT	URE OF TH	e Air in 1	HE SHADE			
M	ONTHS.				1902.			1903.		KAIN	FALL.
				Mean Maximum.	Mean Minimum.	Mean.	Mean Maximum,	Mean Minimum,	Mean.	1902.	1903.
				Deg. Fahr.	Deg. Fahr.	Deg. Fahr.	Deg. Fahr.	Deg. Fahr.	Deg. Fahr.	Inches.	Inches.
January	•••	•••	•••	79	65	72	78:3	71.6	75·0	3.68	2.49
February	,	•••	•••	82 ,	67	74	83.2	72.7	78.0	0.60	0.14
March			•••	83	70	76	81.8	70.0	76·0	1.08	0.85
April		•••	•••	96	73	79	81.8	71-4	78.0	0.67	1.88
Мау		•••	•••	87	72	79	85.0	72:3	78.6	2·17	3.62
June	•••	•••	•••	\$8	76	82	88.8	75.9	77:3	1.48	3.37
July		•••		90	76	83	90.0	78·0	84.0	1.54	0.67
August	•••	•••		91	73	82	91.0	73.6	82.3	1.80	2:33
September	•••	•••	•••	อร	77	84	89-1	77.7	83.4	0.21	1.42
October	•••	•••	•••	90	75	82	87:4	72.0	79-7	3.93	12.14
November		•••	•••	84	72	78	·8 4· 3	72.5	78.4	3.99	4.15
December	•••	•••	•••	82	72	77	70.9	82·1	76.5	6.30	3·17
For	тие Уі	EAR	•••	86	72	79	84.4	74 2	78.2	27:45	36.63

WEST INDIES:—JAMAICA.

No. 1.—Area, and Total Population of each Sex and Colour, according to the Census taken in April 1891, and as estimated on 31st December 1902 and 1903.

					Po	PULATION	•			
AREA.	Years.	WH	ITE.	Coro	URED.	Br.	ACK.		TOTAL.	
		Males.	Females.	Males.	Females.	Males.	Females.	Males.	Females.	TOTAL.
Sq. Miles, 4,207	1891 (Census) 1901 (Estimated)(a) 1903 "	7,824	6,868 Not	60,355 separately	72,197 distinguis	236,225 hed.	252,399	305,948 371,613 386,362	333,543 394,953 409,036	(b)639,491 766,566 795,398

⁽a) There was no census taken in 1901 owing to the need for economy.(b) Including 1,544 males and 2,079 females, colour not stated.

No. 2.—Number of Births, Deaths, and Marriages in each of the Years ended 31st March 1902, 1903, and 1904.

	YEARS E 31ST MA		Births.	DEATHS.	Marriages.
1902 1903 1904		 	31,367 30,708 31,733	16,740 15,405 19,671	3,203 3,598 3,580

No. 3.—Number of East Indian Immigrants during the Years ended 31st December 1901, 1902, and 1903, and the Number of such Immigrants Indentured and Located on Estates in the Colony at the end of each of those Years.

					East I	NDIANS.
YEARS E	NDED	31sT]	DECEM	BER.	Arrived during the Year.	Indentured and Located on Estates.
1901					Nil,	1,174
1902		•••	•••		Nil.	1,163
1903	•••	•••	•••		659	1,721

No. 4.—Number of Schools and of Schools on the Rolls and in Average Attendance, and Total Income of Schools, in each of the Years ended 31st March 1902, 1903, and 1904.

					N	UMBER O	F SCHOLA	RS.		
DESCRIPTION OF SC	1100LS.	YEARS ENDED 31ST MARCH.	Number Of Schools.	On	THE ROL	LS.	In Aver	RAGE ATTI	ENDANCE.	Amount of Income.
				Males.	Females.	Total.	Males.	Females.	Total.	
Primary: Government and vate (Aided). Secondary: Government	{ {	1902 1903 1904 1902 1903	728 717 711	42,756 42,592 44,407 34 37	42,043 42,060 44,067 —	84,799 84,652 88,474 34 37	26,335 27,463 28,321	25,821 26,985 29,953	52,156 54,448 (<i>b</i>)56,274	£ (a) 42,936 (a) 43,738 (a) 46,129 382 396
Endowed	•••{ •••{	1904 1902 1903 1904	1 11 10 10	50 315 374 357	263 262 245	578 636 602	Cor	not be sto	tod.	571 11,707 12,479 11,546
Private	{	1902 1903 1904	19 9 8	317 149 156	465 239 291	782 388 447		inor oe su	iteu.	Cannot be stated.
Training Colleges	{	1902 1903 1904	4 4 4	72 72 66	56 58 76	128 130 142			į	6,207 6,745 6,629

 ⁽a) Total payments by the Government to Elementary Schools and Teachers, excluding building grants. Education in Primary Schools is free.
 (b) Sic in original.



No. 5.—Number of Persons Apprehended or Summoned, Convicted, and Acquitted in each of the Years ended 31st March 1902, 1903, and 1904.

NUMBER OF PERSONS	Apprehended	or Summonei	D			$ \dots \begin{cases} 1901-2 \\ 1902-3 \\ 1903-4 \end{cases} $	27,306 28,094 28,878
	V		Number o	of Persons C	ONVICTED.		Number
	YEARS ENDED 31ST MARCH.	For Prædial Larceny.	For other Offences against Property.	For Offences against the Person	Other Offences.	TOTAL.	OF PERSONS ACQUITTED OR DISCHARGED.
In Inferior Courts	{ 1902 1903 1904		622 519 619	1,904 2,373 2,106	9,824 (a) 9,777 9,005	12,350 12,669 11,730	8,611 9,316 8,739
In Superior Courts	{ 190% 1903 1904	1,137 651 1,359	1,298 1,167 1,328	476 463 448	1,382 1,647 2,245	4,293 3,928 5,380	(b) 2,051 2,147 (c) 2,976

⁽a) Including 2 persons who absconded prior to conviction.

(b) Including 1 person found to be insane.

(c) Including 2 persons found to be insane.

No. 6.—TOTAL GROSS AMOUNT of PUBLIC REVENUE and EXPENDITURE in each of the Years ended 31st March 1902, 1903, and 1904.

 			2.0., 2000,		
			1902.	1903.	1901.
			Ye	ars ended 31st Marc	eh.
REVENUE (a)	•••	•••	£ 916,673	£ 1,008,018	£ (c) 975,631
Expenditure (b)	•••	•••	879,597	889,720	942,034

⁽a) Exclusive of loans raised and Imperial grant in aid of sugar industry.

(b) Exclusive of expenditure from loans on public works, Imperial grant, and Sinking Funds. For amounts see the following Table.

(c) Exclusive of £100,394 transferred to General Revenue from the Widows and Orphans Pension Fund under Law No. 32 of 1903.

No. 7.—Gross Amount of the various Branches of the Public Revenue and Expenditure during the Year ended 31st March 1904.

BRANCHES OF REVENUE.	GROSS AMOUNT.	BRANCHES OF EXPENDITURE.	GROSS AMOUNT.
Customs:	a l	Administrative Departments :	£
Import Duties	398,993	Governor and Staff Legislative and Privy Councils	6,710 300
Port, Harbour, and Lighthouse Dues	5,317	Treasury and Audit Office	8,713
,		Colonial Secretariat	4,861
Excise Duties :	99,623	Public Works Depaytment Government Savings Bank	13,874
n .	1 '104	T 3 15	2,762 2,919
Matches	1 000	Clerks Parochial Boards	,600
Soap	604		•••
Tobacco	2,369	Revenue Departments	39,079
Licences: For Stills Spirit (wholesale and retail) Agricultural Produce Dealers	11,476	Record Office and Registration Titles Department	5,826
Other	0.00	Pensions	25,451
Stamps	17,467	" Widows and Orphans	4,054
Land Sales	2,702	Postal and Telegraph Service	34,559
Holdings Tax	28,392	Parochial Roads and Works	1,693
Quit Rents	865	Judicial	38,585
Postal Revenue (including Commission on Money and Postal Orders)		Hurricane Relief Works	11,006
Telegraph Revenue	5,177	Special Hurricane Expenses	839
Carried forward	607,984	Carried forward	201,831

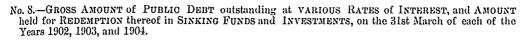
21405-1 U 6

No. 7.—Gross Amount of the various Branches of the Public Revenue and Expenditure during the Year ended 31st March 1904—continued.

Brought forward	ENDITURE	GROSS AMOUNT.
Fees of Court and Office		£ 201,831
House Tax (Kingston) 2,159 Constabulary and Prisons		1,850
Interest—Savings Bank and other 16,871 Reformatories and Industrial Sch Education		52,250
Contribution to Sinking Fund	· · · · · · · · · · · · · · · · · · ·	77,059
Reimbursements: Hospital and Lunatic Asylum Fees Prison and Reformatory Sales Other	strial Schools	3,524
Hospital and Lunatic Asylum Fees 15,118 Prison and Reformatory Sales 5,344 Other		58,909
Prison and Reformatory Sales 0ther	Lighthouses	3,822
Other		13,614
Rents : Warehouse	partment	7,823
Rents: Warehouse 1,584 Other 2,408 Railway Receipts 126,839 Imperial Grant in aid of Agriculture		92,049
Warchouse	expenses	168
Other 2,408 Railway Receipts 126,839 Imperial Grant in aid of Agriculture		[f 10,001
Railway Receipts	ngs (including Spanish Town	78,340
Contribution for Widows and Orphans Fund. Miscellaneous		[,
Contribution for Widows and Orphans Fund. Miscellaneous 4,776 Miscellaneous		185,955
Total General Revenue (b) 825,622 Total General Revenue (b) 825,622 Total General Expenditure Revenue specially appropriated: Kingston Streets Improvement Fund: Rates, Spirits Licences, &c 9,732 Parochial: Road Funds: Horse, Carriage, and Property Tax General Funds 87,415 Total Appropriated Revenue 138,626 Total Expenditure from Appriated Revenues: Second term coolies 9,932 Revenues Law 14 of 1891 9,932 Miscellaneous 251 Total Immigration Revenue 11,383 Total Immigration Revenue 11,383 Total Immigration Expenditure: Departmental Introduction of Immigrants Return Passages Miscellaneous Miscellaneous Total Immigration Expenditure: Departmental Introduction of Immigrants Return Passages Miscellaneous Total Immigration Expenditure in Total Immigration Expenditure: Departmental	nt, &c	13,001 592
Revenue specially appropriated: Kingston Streets Improvement Fund: Road Funds: Horse, Carriage, and Property Tax General Funds		} 1,000 20,000
Revenue specially appropriated: Kingston Streets Improvement Fund: Rates, Spirits Licences, &c Parochial: Road Funds: Horac Carriage, and Property Tax General Funds Total Appropriated Revenue Inmigration Revenue: Second term coolies		250
Revenue specially appropriated: Kingston Streets Improvement Fund: Rates, Spirits Licences, &c		10,883
Kingston Streets Improvement Fund: Rates, Spirits Licences, &c	penditure	782,957
Horse, Carriage, and Property Tax General Funds	nucs: ue Law 31 of	6,678
Immigration Revenue: Second term coolies 1,200 Revenues Law 14 of 1891 251 Miscellaneous 251 Total Immigration Revenue Total Immigration Revenue Total Immigration Revenue Total Immigration Revenue 11,383 Total Immigration Expenditure: Departmental Introduction of Immigrants Return Passages Miscellaneous Total Immigration Expenditure: Total Immigration Expenditure: Total Immigration Expenditure:		45,857 93,806
Second term coolies	e from Appro-	146,241
Total Immigration Exditure (b) 975,631 Total Immigration Exditure Total Total Immigration Exditure 100	grants	846 10,288 526 1,176
Advances from Parochial Funds 3,050 Loan raised (to cover expenses of con- 148 Repayment of Advances to Paroc	•	12,836
Loan raised (to cover expenses of con- 148 Repayment of Advances to Paroc		942,034
version of Debenturea). Funds. Payments from Imperial Grant in of Sugar Industry. Payments to Sinking Funds Redemption of Debt Deposit Loan in Revenue Expenditure from Loans Public Works	l Grant in aid ands osit Loan from	10,000 39,073 } Nil.

⁽c) A subsidy of £40,000 per annum is paid in equal shares by the Imperial Government and the Colony to Messra Elder, Dempster and Company for the carriage of mails and fruit. The contract is for 10 years from February 1901.

(b) Exclusive of £100,394 transferred to General Revenue from the Widows and Orphaus Pension Fund under Law No. 32 of 1903.



	Naturi	or De	BT.		RATES OF		PUBLIC DEBT OF ON 31ST MARCH.	UTSTANDING
					Interest.	1902.	1903.	1904.
Loans for Spec	and Örphans	" " " " " " " " " " " " " " " " " " "	" " " " ergy Funds)	" " " " " Kingston	Per Cent. 27 3 31 32 3 and 4 4 4 41 6 31, and 4	£ 167,196 197,475 1,449,300 100,000 113,620 1,180,320 136,448 138,491 31,263 139,231 213,800	£ 186,943 197,475 1,449,800 100,000 113,020 1,174,220 136,248 143,605 (9,519 138,435 213,400	£ 179,081 197,175 1,452,400 100,000 112,520 1,168,468 136,048 42,621 196,877 213,100
	OTAL AMOUN 31st March		ENT OUTSTAT	(RO DZIGS	_	3,867,144	3,902,665	3,798,593
Capital Amount	of Sinking	Funds			_	228,238	271,607	309,391

No. 9.—NUMBER and TONNAGE of BRITISH and FOREIGN VESSELS ENTERED and CLEARED, with CARGOES and in BALLAST, in each of the Years ended 31st March, 1902, 1903, and 1904.

						ENTE	RED.					CLEA	RED.		
	Years f 31st M			Brit	risii.	Form	eign.	То	ral.	Bar	risii.	Fore	IGN.	To	ral.
				Vessels.	Tons.	Vessels.	Tons.	Vessels.	Tons.	Vessels.	Tons.	Vessels.	Tons.	Vessels.	Tons.
-		-		•			l	;-			•	Ì	1	1	
19	02		•••	179	451,735	691	551,499	1,170	1,003,231	173	1410,447	688	518,419	. 1,161	988,896
19	03			123	112,827	. 818	719,561	1,271	1,132,388	425	434,150	812	707,855	1,267	1,112,005
19	01			433	138,601	617	608,499	1,080	1,017,103	428	412,919	655	611,877	1,083	1,057,790
					l •	i	i i	: 		<u> </u>	,		·	ļ,	

No. 10.—Number and Tonnage of Sailing and Steam Vessels of each Nation Entered and Cleared during the Year ended 31st March, 1904.

			ENTI	ered.					CLEA	RED.		
Nationalaty of Vessels,	SAIL	ING.	STI	AM.	To	rat.	Sail	ING.	STE	:AM.	Тот	ral.
	Vessels.	Tons.	Vessels.	Tons.	Versels.	Tons.	Vessels.	Tons.	Vessels.	Tons.	Vessels.	Tons.
British: United Kingdom British Possessions Russian Swedish Norwegian Danish German Dutch Freuch Lialian Austro-Hungarian Auerican (U.S.)	23 159 4 2 31 2 - 3 - 4 - 2	4,853 9,497 1,159 723 18,776 428 	238 13 12 236 10 . 141 ———————————————————————————————————	415,023 9,201 7,968 149,319 5,880 227,186 	261 1:2 16 2 267 12 141 3 - 6 3 177	119,906 18,698 9,157 723 168,095 6,308 227,186 322 	161 161 3 4 30 2 - 2 1 5	3,697 10,060 904 1,607 18,869 428 ———————————————————————————————————	238 13 12 216 10 147 — 2 3 139 20	419,201 9,961 7,968 157,880 5,880 227,203 	254 174 15 276 12 147 2 147 2 168 20	422,898 20,021 8,872 1,607 176,749 6,303 227,203 140 569 4,783 4,659 178,255
TOTAL	255	46,740		1,000,363	1,080	1,047,103	253	47,851	830	1,009,945	1,083	1,057,79

21405—1 U 7

No. 11.—NUMBER and TONNAGE of BRITISH and FOREIGN VESSELS ENTERED and CLEARED from and to EACH COUNTRY, with CARGOES and in BALLAST, during the Year ended 31st March 1904.

Consumers		WITH (Cargoes.			In Ba	LLAST.		WITH	Cargões	AND IN	Вацьа
COUNTRIES FROM AND TO WHICH ENTERED AND CLEARED.	Bri	TISH.	For	EIGN.	BRIT	risit.	For	EIGN.	BRI	TISH.	For	REIGN.
3	Vessels.		Vessels.	Tons.	Vessels.	Tons.	Vessels.	Tons.	Vessels.	Tons.	Vessels	To
	•	- '		4		ENT	ERED.			**************************************	·	•
United Kingdom	112	231,801	9	7.668	14	29,609 ,	7	4,387	126	261,413	16	12,6
British Possessions : Gibraltar		!		_		_	1	192	_		1	
India South Africa	_1	1,837		_	;			2,226	1	1,837		1 -
Dominion of Canada	14	7,912	5	3,021	_! !	672	1	672	15	8,614	6	1 3
Rermuda West Indies	128	5,568	2	915	1 ' 15	$\frac{6}{1,578}$	12	8,011	1 143	7,146	-	×
Foreign Countries :			,			,				!	1	
Germany Dutch Guiana	1	472	9 3	15,030 322	_		,	395	— ,	472	9 4	15,
France	_				_	_	3	1,308	<u> </u>	,	3	. 1,
Canary Islands Italy	_	. =		_	= 1	= ,	1 2	326 1,218	_	, = ;	1 2	1
United States	40 1	27,615 1,475	311 °	303,661 23,888	29	19,592	119	\$6,010 1,412	69 1	47,237 1,175	430 16	389
Cuba	Ġ	1,062	iğ	8,461	17	1,167	39	21,210	23	5,229	55	32
Other Foreign t West Indies 1	3	1,169	3	5,311	: !	6,712	8	5,109	7	8,181	П	10
Mexico Panama	-11	29815		1,506 5,115	_'	_16	_	i =	11	16 29,815	1 3	, 1, 5,
Republic of (28	65,414	57	81,131	- 3	924	3	1,484	31	66,368	., 60	83,
Colombia (Brazil		i –		_	1	371	5	2,925	1	371	5	2
Other Foreign Countries (a)	1	106		7,286	1	318	3	1,830	2	121	7	9,
TOTALS OF BRITISH AND OF FOREIGN	316	374,639	138	166,454	87	63,965	209	142,015	133	438,604	617	608,
Vessels			784				296			1,	080	
TOTAL Tons		\$41,	093			206,0	010			1,017,	103	
		Lagrer ye, γ	₹°°	'		CLEA	RED.	ا م		·. ·· ••	TA DESTRI	. * %
United Kingdom	60	138,069	5	1,659	1	1,593	-	- –	61	139,662	s	<u> </u>
British Possessions :					1	1,837	_		1	1,837		
India Dominion of Canada	-9	6,093	11	8,652	i	321	_	-	10	6,414	14	8.
Bahamas West Indies	3 113	7,801	-2	-66	30	1,625	=	-	113	199 9,426	- 2	-
Foreign Countries : Russia	_		6	5,115	_ ;		-		_	_	6	3,
Germany Dutch Guiana	_		18	9,267 70	_ !	_ :	_ ₁	70	_		18 2	9,
France	_1	147	7	3,676	_		_	_	_1	447	2 7	3,
Italy United States	71	56,722	382	2,558 338,865	14	18,998	15	9,862	85	75,720	397	315,
Havti Cuba	1 10	1,475 3,294	21 10	31,516 7,723	1 15	632 9,337	2 38	1,924 18,251	2 23	2,107 12,651	23	33,
Other Foreign 1	_	_	1	1,962	1 ;	686	2	2,914	1	686	3	4,
West Indies 1	21	51,267		_			2	2,164	21	51,267	2	2,
Panama Republic of t	9	20,146	-		1	902		70.53	10	21,048	109	
Colombia []	41	90,163	71	119,382	17	26,082	29	30,511	58	116,245	103	149,
Other Foreign { Countries (u) }	5	1,828	5	4,864	2	382	16	13,776	7	5,210	21	18,
TOTALS OF BRITISH AND OF FOREIGN	344	380,504	550	535,375	84	62,415	105	79,502	428	442,919	653	614,
(Vessels			S94			 I	89			······································	,083	
1 1 1 1 1 1 1				1		•				•	,	
TOTAL Tons		915,	879	ı		141,9	117			1,057	796	

⁽a) Further details cannot be given.

No. 12.—Number and Tonnage of Vessels Entered and Cleared at each Port, with Cargoes and in Ballast, during the Year ended 31st March 1904.

				ENTI	ered.					CLEA	RED.		
Ports.		With C	Argoes.	In Ba	LLAST.	Tor	.11	WITH C	ARGOES.	In Bai	LAST.	Тот	TAI.
		Vessels.	Tons.	Vessels.	Tons.	Vessels.	Tons.	Vessels.	Tons.	Vessels.	Tons.	Vessels.	Tons.
Annotto Bay		1	671	9	5,869	10	6,510	9	4,618	1	40	10	1,658
Black River		3	136	6	3,717	9	3,853	14	7,161	1	29	15	7,190
Falmouth			1,011	6	1,830	10	2,871	11	3,113	-	_	11	3,113
Kingston		f52	589,763	55	42,615	507	632,408	371	509,657	90	78,710	461	588,367
Lucea		10	958	4	1,131	14	2,392	12	5,693	ı	275	16	5,968
Milk River			_	1	671	1	671	2	638	a>-	_	2	638
Montego Bay	•••	31	3,201	11	4,058	42	7,259	31	9,628	11	6,511	42	16,142
Morant Bay	•••	3	2,011	2	766	5	2,777	9	5,121	1	199	10	3,320
Pors Antonio	***	229	201,819	151	105,191	383	310,013	237	158,822	61	42,132	301	231,251
Port Maria		15	7,508	4	2,350	19	9,858	45	36,197	2	1,311	47	37,511
Port Morant	•••	22	29,278	18	21,827	40	51,105	100	114,762	6	11,572	106	126,33
St. Ann's Bay		s	992	3	2,608	11	3,600	21	11,879	6	288	30	15,16
Savanna-la-Mar		6	715	23	10,011	29	10,756	29	15,590	3	514	32	16,10
TOTAL		781	\$11,093	296	206,010	1,080	1,017,103	891	915,879	189	111,917	1,083	1,057,79

No. 13.—Number and Tonnage of Vessels Built and Registered in the Colony in each of the Years ended 31st March 1902, 1903, and 1901, and of Vessels remaining on the Register at the end of each of those Years.

	Vessels.	ILT, Tons.	Sai Vessels,	ling. Tons.	Vessels.	am, Tons,	31sr M Vesrels,	Tons.
	Vessels.	Tons.	Vessels.	Tons.	Vessels.	Tons,	Vesrels.	
	·					·		
	ន	31	7	333	_	_	111	9,301
	1	10	4	110		-	146	9,293
;	2	37	2	19	_	_	134	8,849
		1	1 10	1 10 4	1 10 4 110	1 10 4 110 —	1 10 4 140	1 10 4 110 146

No. 14.—TOTAL VALUE of the IMPORTS and EXPORTS of MERCHANDISE and of Bullion and Specie in each of the Years ended 31st March 1902, 1903, and 1904.

						Imports.			Exports.	
	ENDE	YEA D 31s:	RS r Mar	CH.	Merchandise.	Bullion and Specie.	Total.	Merchandise.	Bullion and Specie. (a)	Total.
1992	•••	•••		•••	 £ 1,725,786	£ 30,135	£ 1,755,921	£ 1,862,424	£ 76,718	£ 1,939,142
1903 1904					 1,990,104 2,004,418	• 39,392 10,060	2,029,496 2,014,478	2,233,582 1,496,120	53,754 47,147	2,292,336 1,543,267

(a) These figures relate to gold and silver bullion and specie only.

21405--1

No. 15.—Total Value of Imports and Exports (including Bullion and Specie) from and to Each Country, distinguishing the Exports of Domestic and other Produce, during the Year ended 31st March 1904.

					Exports.	
Countries.			Imports.	Produce of Jamaica,	Produce of other Countries.	Total.
United Kingdom	•••		£ 948,315	£ 278,591	£ 3,821	£ 282,412
British Possessions : India		···	5,117	_	_	
Dominion of Canada			144,877	79,935	973	80,908
Bermuda			82	3,508	247	3,755
West Indies			18,449	14,247	19,805	34,052
British Guiana			29	1,197	137	1,334
TOTAL BRITISH POSSESSI	ons .		168,554	98,887	21,162	120,019
TOTAL BRITISH EMPIRE			1,116,869	377,478	24,983	102,461
Foreign Countries : Russia			_	23,439	118	23,557
Norway			18		-	
Denmark			80	183	-	183
Germany			36,766	47,480	45	47,525
Holland			131	3,255	} -	3,255
Dutch Guiana				8	-	8
Belgium			173	3,982	} - }	3,962
France			د848	99,903	23	99,926
Switzerland			46	_	-	
Spain		<i>.</i>	244	79	-	79
Canary Islands			_	-	25	25
Italy			8 .	14,144	2	14,146
Austria-Hungary			102	10,782	7	10,789
Syria			36	46	-	46
Egypt			15	_	8	8
West Africa			_	188	-	188
United States			856,974	876,842	31,186	908,028
Cuba			436	2,003	169	2,172
Hayti			5	_	-	
7			760	660	5,134	5,794
Brazil			23	_	-	_
Other Foreign Countries (a)			944	13,742	7,373	21,115
TOTAL FOREIGN COUNTR	IES .		897,609	1,096,716	44,090	1,140,806
TOTAL			2,014,478	1,474,194	69,073	1,543,267

(a) Further details cannot be given.

No. 16.—QUANTITIES and VALUE of PRINCIPAL ARTICLES (including Bullion and Specie) Imported from various Countries during the Year ended 31st March 1904.

ARTICLES, AND COUNTRIES WHENCE IMPORTED.	Quantities.	Value.	ARTICLES, AND COUNTRIES WHENCE IMPORTED.	Quantities.	Value.
Agricultural Imple- ments: United Kingdom Dominion of Canada Germany United States		£ 8,597 5 395 2,598	Boots and Shoes of Leather: United Kingdom British Possessions United States Other Foreign Countries	-	£ 23,934 135 35,163 253
Total		11,595	Total		59,485
Apparel and Slops: United Kingdom British Possessions United States Other Foreign Countries Total		57,365 268 10,126 406 68,165	Butter and its Substitutes: United Kingdom Dominion of Canada Germany United States Other Foreign Countries	Lbs. 115,748 182,660 44,490 553,429 1,428	2,887 7,611 1,374 13,015 60
Bacon (see also "Hams"):	Lbs.	****	Total	897,755	24,947
United Kingdom Dominion of Canada United States Other Foreign Countries Total	15,912 302 29,509 10 45,733	597 11 1,107 — 1,715	Carriages and Carts, &c.: United Kingdom Dominion of Canada United States	Ξ	358 90 5,606
Bags and Sacks:	<u> </u>		Total	_	6,054
United Kingdom British Possessions Germany United States Total	=	7,324 401 242 2,795	Cement: United Kingdom Foreign Countries	Barrels. 27,286 1,090	9,550 382
			Total	28,376	9,932
Beef: Wet, Salted: United Kingdom United Ştates	Barrels, 25 5,775	66 15,156	Cheese:	Lbs.	
Total	5,800	15,222	United Kingdom Dominion of Canada Syria	21,125 40,407 290	801 1,347 10
Beer, Ale, and Porter: United Kingdom British Possessions Denmark Germany United States	Gallons, 185,483 18 150 5,287 21,676	33,619 3 27 958 3,929	United States	162,541 227,363	5,418 7,579
Total	212,614	38,536	Coal and Coke: United Kingdom United States	Tons. 70,389 16,057	86,226 19,670
Bicycles, and parts thereof: United Kingdom	_	126	Other Foreign Countries Total	86,466	105,920
British Possessions United States	<u>_</u> _	17 1,674 1,817	Cordage: United Kingdom	_	4,101
Bisouits and Bread :	Lbs.	-7	British West Indies United States	=	533 735 1,766
United Kingdom British Possessions United States	2,246 2,592 3,615,798	14 16 22,599	Other Foreign Countries Total		7,217
Total	3,620,636	22,629			
Books, Printed: United Kingdom British Possessions United States Other Foreign Countries	<u>-</u>	8,454 106 1,698 25	Cotton Manufactures (a): United Kingdom British West Indies Other British Possessions Germany United States Other Foreign Countries	 - - - 	199,116 3,100 107 1,054 48,540
Total ,	_	10,283	Total	-	251,972

⁽a) Consisting of cotton piece goods, cotton hosiery, and other cotton manufactures. Of the total sum of 251,972l. the imports of cotton piece goods amounted to 234,573l.

No. 16.—QUANTITIES and VALUE of PRINCIPAL ARTICLES (including Bullion and Specie) Imported from various Countries during the Year ended 31st March 1904—continued.

ARTICLES, AND COUNTRIES WHENCE IMPORTED.	Quantities.	Value.	ARTICLES, AND COUNTRIES WHENCE IMPORTED.	Quantities.	Value.
Drugs and Medicines:		£	Flour and Meal:	Barrels.	£
United Kingdom Dominion of Canada	_	12,681 996	Flour: United Kingdom	94	91
United States		9,770	British Possessions	394	384 210,938
Other Foreign Countries		289	United States Other Foreign Countries	216,347	210,938
Total	_	23,736	Ů.		
Earthenware and China-			Total	216,836	211,414
ware : United Kingdom	_	5,916			
British Possessions Germany	: 	13 951	Indian Corn Meal: United Kingdom	Barrels. 14	9
Other Foreign Countries	_	643	Dominion of Canada	38	27
Total		7,523	United States	42,616	29,830
Flootnia Tighting and			Total	42,668	29,866
Electric Lighting, and Telegraphic and Tele- phonic Apparatus:				-	
United Kingdom	_	665	Fruit, Dried and Pre- served:	l	
Dominion of Canada Germany	_	$^{19}_{2}$	United Kingdom	_	3,365
United States		11,949	British Possessions	_	27
Total	-	12,635	United States Other Foreign Countries	=	2,099 30
			Total		5,521
Fish:	,,				
Dried or Salted: United Kingdom	Lbs. 10,749	106			
Dominion of Canada	8,334,454	82,303	Furniture (including	ļ	
	4,024,769	39,744	Furniture of Metal) : United Kingdom	_	3,895
Total	12,369,972	122,153	British Possessions	_	45
			United States Other Foreign Countries		4,762 431
Pickled: Alewives:	Barrels,		Total		9,133
Dominion of Canada	11,502	11,502		<u> </u>	-,-,-,-
United States	1,203	1,203			
Total	12,705	12,705	Gle and Manufactures	į	
			l d Kingdom	_	4,472
Herrings :	7)7		Briush West Indies United States	- 1	30 2,106
United Kingdom	Barrels. 3	2	Other Foreign Countries	=	682
Dominion of Canada United States	22,910 3,053	20,619 2,748	Total		7,290
m			10.001		.,200
Total	25,966	23,369			
			Grain and Pulse: Maize or Indian Corn:	Bushels.	
Mackerels: Dominion of Canada	Barrels.	0.513	United Kingdom	4	95 580
United States	$^{1,225}_{46}$	2,511 94	United States	186,104	25,589
Total	1,271	2,605	Total	186,108	25,590
0		==.=			
Preserved, other than by salting:			Oats: United Kingdom	Bushels. 2,844	391
United Kingdom British Possessions	_	8,027 5	Dominion of Canada	3,326	457 6,346
United States		2,672		46,227	
Other Foreign Countries		341	Total	52,397	7,194
Total		11,045			
All other kinds of Fish:			Peas and Beans: United Kingdom	Bushels.	528
United Kingdom	_	532	Dominion of Canada	23	10
Dominion of Canada	_	1,767 438	United States Other Foreign Countries	17,379	7,821
			(D.)		4
Total		2,737	Total	18,585	8,363

No. 16.—QUANTITIES and VALUE of PRINCIPAL ARTICLES (including Bullion and Specie) Imported from various Countries during the Year ended 31st March 1904—continued.

ARTICLES, AND COUNTRIES WHENCE IMPORTED.	Quantities.	Value.	ARTICLES, AND COUNTRIES WHENCE IMPORTED.	Quantities.	Value.
Grain and Pulse—cont. Rice, Dressed:	Lbs,	£	Iron and Steel—cont.		£
United Kingdom	8,156,647	36,705	Wire Fencing and Hoops, Staples and Nails for the		£
India British West Indies	1,051,922 200,400	4,734 902	same: United Kingdom	1 1	1,710
Germany	319,486	1,437	United States		6,098
United States Other Foreign States	2,793,057 224	12,569 1	Total		7,808
Total	12,521,736	56,348	•		<u> </u>
			Leather, Unwrought: United Kingdom		4,288
Haberdashery and Mil-			United States		1,852
linery : United Kingdom	_	43,183	Total		6,140
British Possessions		63			
United States Other Foreign Countries	_	1,810 1,067			
Total		46,153	Linen Manufactures:	ļ .	
***************************************		10,100	United Kingdom United States		3,801 80
			Hayti	_	i
Hams (see also " Bacon ") :	Lhs.		Total		3,882
United Kingdom Dominion of Canada	45,886 713	1,530 24			.,
United States	140,136	4,681			
Other Foreign Countries	63	2	Live Stock:		
Total	187,098	6,237	Turtle: British West Indies	No. 3,019	3,177
			Foreign Countries	5	5
			Total	3,024	3,182
Hardware and Cutlery (see also "Nails, &c."):				r series.	
United Kingdom	-	29,189		1	
British Possessions Germany	_	144 1,261	Machinery:		
United States		14,544	Agricultural (Steam): United Kingdom	_	21,409
Other Foreign Countries		28	United States	-	3,651
Total		45,166	Total		25,060
Hats and Caps (of all				1	
kinds): United Kingdom		23,103	Sewing Machines:	i 1	
British Possessions		27	United Kingdom Germany	! = 1	1,138 697
Foreign Countries		1,173	United States		1,775
Total		21,303	Total		3,610
ron and Steel:	-				
Galvanised Iron for roof- ing:			All other kinds:		
United Kingdom	-	7,840	United Kingdom British West Indies		3,527 3
United States		2,975	Germany	-	1,030
Total	-	10,815	United States		5,016
			Total	_	9,576
Other Galvanised Iron:			Manurage		
United Kingdom United States	_	2,919 942	Manures: United Kingdom	- !	3,808
			Germany	-	82
Total		3,891	United States		350
		,	Total	_	4,240
Tubes and Pipes :					
United Kingdom British Possessions	= 1	3,419 14	Milk, Condensed: United Kingdom	Lhs.	10.00=
Germany	_	5	Dominion of Canada	982,979 123	12,287 2
United States	-	1,959	Germany	1,384,546 166,958	17,307
Total		5,397	m., 1		2,087
Total		0,001	Total	2,534,606	31,683

No. 16.—QUANTITIES and VALUE of PRINCIPAL ARTICLES (including Bullion and Specie) Imported from various Countries during the Year ended 31st March 1904—continued.

ARTICLES, AND COUNTRIES WHENCE IMPORTED.	Quantities.	Value.	ARTICLES, AND COUNTRIES WHENCE IMPORTED.	Quantities.	Value.
Musical Instruments:	i	£	Railway Materials (in-		
United Kingdom	_ i		" cluding Stock) .		£
Dominion of Canada	- i	.,	omitte stingation iii iii	- 1	2,146
Germany		975 $1,195$	Dominion of Canada Germany		5 297
Other Foreign Countries	_ :	59	United States	_	3,850
Total	<u> </u>	3,188	Total	<u>-</u>	6,298
(-			
Nails (except for Wire Fencing), Screws and	1		Saddlery and Harness: United Kingdom	_	7,664
Rivets:	i		Dominion of Canada		22
United Kingdom Dominion of Canada	'	2,549	United States Other Foreign Countries	= 1	1,668 23
Dominion of Canada Germany		12 186	-		
United States		6,181	Total	: -	9,377
Total	-	8,928	ſ		
Oil:			Salt (excluding Rock Salt): United Kingdom	Lbs. 3,719,910	3,255
Cotion Seed :	Gallons.		Dominion of Canada	595,853	522
United Kingdom United States	26 91,229	$\begin{smallmatrix}2\\7,067\end{smallmatrix}$	British West Indies Foreign Countries	6,515,826 397,917	5,701 348
Total	94,255	7,069	Total	11,229,506	9,826
		·			
Petroleum:	Gallons.		Salt, Rock:		
United Kingdom United States	796,841	$\begin{smallmatrix} 4\\26,562\end{smallmatrix}$	United Kingdom United States	=	131 1
Total	796,961	26,566	Total		132
Painters' Colours and Materials:	!		Silk Manufactures of all kinds (wholly or		
United Kingdom Dominion of Canada	-	5,012	partly of silk);	İ	
Dominion of Canada United States		['] 229 2,225	United Kingdom	-	10.224 5
m.i.s	i.		Other Foreign Countries	. = 1	50
Total	_	7,466	Total		10,279
Paper and Stationery:			,		
United Kingdom	-	13,816	Soap:	Lbs.	
United States	= !	583 15,824	United Kingdom United States	3,583,503	26,130
Other Foreign Countries		1,214	United States Other Foreign Countries	230,848 1,128	1,683 8
Total	_	31,467	Total	3,815,479	27,821
Perfumery :			Q	·	
United Kingdom	_ i	5,737	Spirits: Whiskey:	Gallons,	
Dominion of Canada		1	United Kingdom	25,777	9,021
United States Other Foreign Countries	=	$\frac{3,721}{1,256}$	United States	2,456	860
Total		10,715	Total	28,233	9,881
Dialelan and Gen			Stationery (included with "Paper").		
Pickles and Con- fectionery:	i		" Paper ").		
United Kingdom	_ 1	11,197	i :	1	
British Possessions United States	-	53	Sugar, Refined:	Lbs.	
Other Foreign Countries	=	$^{2,138}_{55}$	United Kingdom Germany	161,148	1,351
Total			United States	24,612 128,128	205 1,068
		13,443	Total	(a) 314,888	2,624
Pork:	n				
Wet, Salted, or Cured: United Kingdom	Barrels.	1	Tallow and Animal		
Dominion of Canada	6	19	Grease: United Kingdom	_	174
United States	5,793	17,382	United States	_	636

(a) Sic in original.

No. 16.—QUANTITIES and VALUE of PHINCIPAL ARTICLES (including Bullion and Specie) Imported from various Countries during the Year ended 31st March, 1904—continued.

ÅRTIGLES, AND COUNTRIES WHENCE IMPORTED.	Quantities.	Value.	ARTICLES, AND COUNTRIES WHENCE IMPORTED.	Quantities.	Value.
Tea: United Kingdom British Possessions Foreign Countries	Lbs. 54,333 2,422 1,337	£ 4,075 182 100	Wood and Timber—cont. White Pine (Rough and Dressed): United Kingdom Dominion of Canada	Fcet. 66 1,064,516	£
Total	58,092	4,357	Germany United States	. 19,237 2,461,638	116 14,770
Tin, in Plates or Sheets: United Kingdom Foreign Countries	=	2,593 53	Total	3,545,457	21,273
Total		2,646	Shingles (Cypress): Dominion of Canada	No. 10,000	19
Tobacco: Cigarettes: United Kingdom	<i>Lbs.</i> 68,659	8,582	United States	2,987,461	5,676
Dominion of Canada United States Other Foreign Countries	71 166	9 21	Total	2,997,461	5,695
Total	68,898	8,612	gil.		
All other kinds: United Kingdom Dominion of Canada United States Other Foreign Countries	Lbs. 15,850 121 53,501 7,940	552 6 1,515 152	Shooks: United Kingdom British Possessions Germany United States Total		1,584 12 522 32,602
Total	77,415	2,225			
Vegetables: United Kingdom Dominion of Canada Other Pritish Possessions United States Other Foreign Countries		966 2,403 177 2,854 18	Woollen and Worsted Manufactures of all kinds (wholly or partly of Wool): United Kingdom Foreign Countries	=	39,352 762
Total	_	6,418	D. Wan en l'Onesia		
Wine of all kinds: United Kingdom Dominion of Canada United States Other Foreign Countries	Gallons, 27,399 287 1,567 2,902	6,791 59 460 645	Bullion and Specie: Specie: Gold: Foreign Countries		60
Total	32,155	7,955	Silver: United Kingdom	. – .	10,000
Wood and Timber: Pitch Pino (Rough and Dressed): Dominion of Canada Germany United States	Feet. 101,992 18,365 7,122,964	472 83 32,101	Nickel: United Kingdom		513
Total	7,246,321	32,656	TOTAL VALUE OF ALL AR- TICLES IMPORTED (IN- CLUDING BULLION AND SPECIE)	£2,01	14,478

No. 17.—QUANTITIES and VALUE of PRINCIPAL ARTICLES of DOMESTIC PRODUCE EXPORTED to VARIOUS COUNTRIES during the Year ended 31st March 1904.

				î î	
Articles, and Countries to which Exported.	Quantities.	Value.	ARTICLES, AND COUNTRIES TO WHICH EXPORTED.	Quantities.	Value.
Annatto:(a) United Kingdom British West Indies Foreign Countries	Lbs. 1,280 200 316,647	£ 5 1 1,320	Fruit—cont. Fresh—cont. Oranges: United Kingdom Dominion of Canada	No. 12,160,650 4,515,850	£ 10,641 3,951
Total	318,127	1,326	British West Indies United States Other Foreign Countries	773,650 64,225,690 954,700	677 56,198 835
Bees' Wax : United Kingdom Dominion of Canada Foreign Countries	<i>Lbš.</i> 96,146 3,630 5,162	5,408 204 291	Total	82,630,540	72,302
Total	101,938	5,903	Other fresh fruit: United Kingdom British Possessions United States Other Foreign Countries	=	677 552 1,145 9
Cocon: United Kingdom Dominion of Canada British West Indies	<i>Lbs.</i> 6,744 1,363 18	12,729 2,573 34	Total		2,383
Germany France Italy Austria-Hungary United States	1,114 6,255 63 623 5,829	2,103 \$11,805 118 1,176 11,002	Ginger: United Kingdom Dominion of Canada British West Indies United States Other Foreign Countries	Cwts. 13,285 2,650 92 12,180 103	19,927 3,975 140 18,269 154
Total	22,009	41,540	Total (b)	28,310	42,465
Coconnuts: United Kingdom Dominion of Canada British West Indies United States Other Foreign Countries	No. 3,330,457 1,803,125 11,320 9,364,543 441,800	11,115 6,018 38 31,254 1,475	Hides: United Kingdom Dominion of Canada Germany	Lbs. 32,278 199,899 40,256	538 3,332 503
Total	14,951,245	49,900	Total	272,433	4,373
Coffee, Raw: United Kingdom Dominion of Canada British West Indies Other British Possessions France Italy Austria-Hungary	Cwts. 14,856 769 2,870 139 33,813 3,018 6,154	20,799 1,076 4,018 194 47,338 4,226 8,615	Honey: United Kingdom British Possessions United States Other Foreign Countries Total	### Chots. 12,525 758 9,685 952 23,920	7,828 474 6,053 595 14,950
United States Other Foreign Countries 'Total	18,056 386 80,061	25,279 540 112,085	Lime Juice : United Kingdom Dominion of Canada United States	Gallons, 51,500 20,276 22,788	1,931 760 855
Cotton, Raw: United Kingdom	Lb*. 3,000	40	Total	94,564	3,546
Fruit: Fresh: Bunanas: United Kingdom Dominion of Canade Bermuda United States	Bunches. 276,455 59,297 3,608 7,463,883	20,784 4,447 271 559,791	Live Stock: Thrtle: United Kingdom United States Total	No. 2,024 101 2,125	4,126 199 4,325
Total	7,803,243	585,243	Logwood Extract: United Kingdom	_	11,330
Grape Fruit: United Kingdom British Possessions United States Other Foreign Countries		1,822 231 6,642 3	Dominion of Canada Germany Belgium France Italy United States		1,060 50 3,940 4,075 4,190 22,964
Total		8,698	Total		47,609

⁽a) Λ dye-stuff prepared from the pulp of the seeds of the Bixa orellana. (b) Exclusive of preserved ginger, to the value of £285.

M. 5

No. 17:—QUANTITIES and VALUE of PRINCIPAL ARTICLES of DOMESTIC PRODUCE EXPORTED to VARIOUS COUNTRIES during the Year ended 31st March 1904—continued.

ARTICLES, AND COUNTRIES TO WHICH EXPORTED.	Quantities.	Value	Articles, and Countries to which Exported.	Quantities.	Value.
Pimento: United Kingdom British Possessions Germany France United States Other Foreign Countries	Cwts. 11,418 560 5,942 13,540 38,115 1,503	£ 14,272 700 7,427 16,925 47,644 1,880	Tobacco—cont. Cigarettes: United Kingdom British Possessions Foreign Countries Total	25 526 16,484 17,035	£ 3 90 2,140 2,233
Skins: Gout: United Kingdom Dominion of Canada United States Total	Lbs. 2,199 98 84,788 87,085	165 7 6,359 6,531	Wood and Timber: Fustic: United Kingdom Germany France United States Other Foreign Countries	Tons. 331 449 1,344 605 87	744 1,011 3,024 1,360 196
Spirits: Rum: United Kingdom Dominion of Canada British West Indies Other British Possessions Germany Other Foreign Countries	Gallons. 1,097,880 14,878 23,367 324 122,530 34,737 1,293,716	82,341 1,116 1,753 24 9,190 2,605	Lancewood Spars: United Kingdom Germany Total	No. 15,994 2,398 18,392	3,199 478 3,677
Sugar: Raw: United Kingdom Dominion of Canada British West Indies Other British Possessions United States Other Foreign Countries	Cutx. 60,036 108,426 4,132 12 88,814 3,044 270,494	27,016 48,792 1,859 5 39,980 4,070	Lignum-vitæ: United Kingdom Dominion of Canada Foreign Countries Total	Tons. 577 12 180 769	1,443 31 449 1,923
Molasses: Dominion of Canada	Gallons. 936	36	Logwood: United Kingdom Russia Gormany Holland	Tons. 2,070 8,585 8,795 1,156	5,432 22,536 23,086 3,036
Tobacco: Leaf: United Kingdom British Possessions Foreign Countries	<i>Lbs.</i> 5,408 6,495 206	271 300 11	France Italy United States Total	5,383 2,097 14,173 42,259	14,130 5,505 37,204 110,929
Cigars: United Kingdom Bermuda British West Indies Other British Pessessions	Lbs. 4,292 5,583 7,596 3,538	2,453 2,967 3,221 1,789	All other kinds: United Kingdom British West Indies Foreign Countries	 	3,825 3 1,008
Foreign Countries	13,419 34,428	16,752	TOTAL VALUE OF ALL ARTICLES OF DOMESTIC PRODUCE EXPORTED	£1,47	4,896

No. 18.—RATES and AMCUNT of CUSTOMS DUTIES levied upon PRINCIPAL DUTIABLE ARTICLES IMPORTED during the Year ended 31st March 1904.

PRINCIPA	L DUTI	ABLE .	Articl	ES.			RATES OF DUTY LEVIED DURING THE YEAR ENDED 31ST MARCH, 1904.	AMOUNT RECEIVED
	IMPORT	Duti	ES.					
Apparel and Slops						àd val.	£ s. d.	£ 9.866
Bacon and Hams	•••	•••	•••	•••	•••	per Lb.	163°/ 0 0 2	1,940
Beef, Wet, Salted	•••	•••	•••	pe	r Barrel	of 200 lhs.	0 15 0	4.156
Beer, Ale, and Porter Bread and Biscuits	•••	•••	•••	•••	•••	per Gall. per Lb.	0 0 09	7,951 7,538
Butter and butter substitute		•••			•••	yor 210.	0 0 2	7,435
Cheese Cotton Manufactures	•••	•••	•••	•••	•••	ad ral.	0 0 2	1,895
Drugs and Medicines	•••	•••	•••	•••	•••	na var.	163°/ 163°/ 163°/	38 645 3,400
Earthenware and Chinawar		•••	•••	•••	•••	"	163 %	1,121
Fish: Dried or Salted Alewives, Herrings and N					Barrel e	r 100 <i>J.bs.</i> f 200 <i>J.bs.</i>	0 3 6 0 4 0	21,647 7,988
Preserved, other than by	_	•••		***	Rarrel o	ad ral. f 196 Lbs.	163 /° 0 8 0	1,635 84,223
Furniture	•••	•••	•••	<i>per</i>	Darret o	ad val.	163 %	1,309
Grain:							"	, ,
Maize or Indian Corn	•••	•••	•••	•••	2)	er Bushel	0 0 4	2,910
Oats	•••	•••	•••	•••	•		004	870
Rice, dressed Haberdashery and Millinery	·	•••	•••	•••	pc	r 100 Lbs. ad val.	0 3 0	17,502 6,907
Hardware and Cutlery (incl	uding n	ails, sc			ivets)	"	163 % 163 % 163 % 163 % 163 %	6,519
Hats (Straw, Felt and other	kinds)	•••	•••	•••	•••	**	163 %	3,639
Iron, Galvanized Leather Manufactures, incl	nding l	oots r	and Sh	008.	(Sec	"	163 %	1,756 9,375
also Saddlery, &c.).							1	-
Meal, Corn Milk, Condensed	•••	•••	•••	per 	Barrel of	f 196 Lbs. per Lb.	0 2 0 0 0 0j	4,263 5,219
•						•	•	,
Oil: Cottonseed	•••	•••	•••	•••	•••	per Gall.	0 0 9	3,545
Petroleum	•••	•••	•••	•••	•••	,,	1 0071	21,084
Perfumery Pickles, Sauces, Confections	bo	•••	•••	•••	•••	ad val.	163 % 163 % 0 15 0	1,598 2,019
		•••		 per	Barrel of	200 Lbs.	0 15 0	4,260
Saddlery and Harness	•••	•••	•••	•••	•••	ad ral.	163°/ 0 1 0	1,396
Salt (other than Rock Salt) Rock Salt	•••	•••	•••	•••	per	· 100 Lbs. ad ral.	163.7	5,014 20
Silk Manufactures	•••		•••	•••			163 %	1,557
Soap	•••	•••	•••	•••	pe	· 100 Lbs.	0 5 6	10,706
Spirits:								
Brandy	•••	•••	•••	•••		per Gall.	(a) 0 16 0	2,828
Gin Whiskey	***	•••	•••	•••	•••	"	(a) 0 16 0 (a) 0 16 0	1,214 16,710
Tea	•••		•••	•••	•••	per Lb.	0 1 0	2,853
Tobacco:								0.1124
Unmanufactured	•••	•••	•••	•••	•••	"	0 1 0 (Cigars, 5s, ;)	2,386
Manufactured (including	Cigars a	nd Cig	arettes)		•••	"	Cigarettes (1) or Smuff U	7,482
Wines, in Bulk and in Bottl	e	•••	•.•		•••	per Gall.	1s. 6d.; other, 2s. (c) 0 3 6	5,655
Wood:								
Pitch Pine Lumber White Pine Lumber	•••		per 1	,000	Feet (1 is	nch thick)	Rough, or sawn, 9s. Planed, tongued, &c. }	3,851 1,804
Shingles Cypress, more	than 12	inche	s in len	gth	•••	per 1,000		908
Woollen and Worsted Manus	and all actures	other S	Shingle	8	•••	ad"ral.	0 4 0 } 163 %	6,010
	Тота	ь Амо	ס דאט	г Ім	PORT DU	TY PAID I	NTO THE TREASURY	398,993

Note.—There were no Export duties levied in Jamaica during the year ended 31st March 1904.

⁽a) Per gallon of proof spirits, and provided that in no case shall the duty be less than 13s. 6d. per liquid gallon.
(b) The weight of the eigarettes is to include the paper covering.
(c) And an additional duty of 1s. 6d. per gallon on all wines of a value of 12s. per gallon and upwards. Wines containing more than 40 per cent. of proof spirit are rated as spirits.

No. 19.—AMOUNT DEPOSITED in and WITHDRAWN from the GOVERNMENT SAVINGS BANK in each of the Years ended 31st March 1902, 1903, and 1904, with the NUMBER of DEPOSITORS and TOTAL AMOUNT standing to their CREDIT at the end of each of those Years.

				NUMBER OF	Амоинт.					
	ČEARS BIST M.			DEPOSITORS AT END OF YEAR.	Deposited.	Withdrawn.	Standing to Credit of Depositors at end of Year (including Interest Credited).			
1902		•••		31,537	£ 196,620	£ 232,983	£ 424,648			
1903	•••	•••		32,569	212,556	209,406	435,834			
1904	•••	•••		33,910	221,077	241,169	425,773			

No. 20.—ESTIMATED NUMBER of LETTERS, &c., and TELEGRAMS dealt with in each of the Years ended 31st March 1902, 1903, and 1904.

Delivery.	YEARS ENDED 31ST MARGH.	Letters.	Post Cards.	Newspapers, Parcels, &c.	Telegrams.
Internal	1902 1903 1904 1902 1903 1904	No. 4,177,532 4,208,657 4,219,974 1,094,307 1,197,376 1,334,513	No. 99,169 93,270 95,938 19,052 30,154 44,209	No.	No. 91,898 101,712 97,306 (a) (a) (a)
Тотаь {	1902 1903 1904	5,271,839 5,466,033 5,554,517	118,221 123,424 140,197	=	(a) 91,898 (a) 101,712 (a) 97,306

Note.—There were 154 Post Offices open in the Colony on 31st March, 1902, and 159 on 31st March, 1903 and 1904.

(a) The number of cablegrams dealt with cannot be stated.

No. 21.—NUMBER of MONEY ORDER OFFICES and AMOUNT of MONEY ORDER TRANSACTIONS between the COLONY and PLACES ABROAD in each of the Years ended 31st March 1902 1903, and 1904.

		01	- W		Number of Money	AMOUNT OF MONEY ORDERS.		
YEARS ENDED 31ST MARCH.					ORDER OFFICES.	Issued.	Paid.	
1902					13	£ 30,098	£ 10,326	
1903	•••	•••	•••	•••	13	32,983	10,951	
1904	•••	•••	***		13	35,006	12,063	

No. 22.—Number of Telegraph Offices, and Length of Telegraph and Telephone Lines open at the end of each of the Years ended 31st March 1902, 1903, and 1904.

	Vining	*****	.n. 91	om Ma	nau	Number of	LENGTH	or Line.	
	YEARS ENDED 31ST MARCH.					TELEGRAPH OPPICES.	Telegraph, (a)	Telephone.	
	1902 .			•••		72	Miles. 828	Miles. 154	
•	1903 .					72	828	154	
	1904 .	••		•••		72	868	154	

(a) Including Railway Telegraph lines.

No. 23.—LENGTH of GOVERNMENT RAILWAY open for TRAFFIC, and AMOUNT of RECEIPTS and of WORKING EXPENSES in each of the Years ended 31st March 1902, 1903, and 1904.

YEARS ENDED	LENGTH OF LINE OPEN FOR		REC	EIPTS.		Working
31st March.	TRAFFIC AT END OF YEAR.	Passengers. Goods.		Miscellaneous.	Тотаь.	Expenses.
1902	Miles. 185	£ 39,306	£ 68,101	£ 10,925	£ 118,335	£ 77,909
1903	185	44,711	86,362	11,228	142,301	80,313
1901	185	42,557	84,	282	126,839	92,018

Note.—There is also a private electric tramway (184 miles in length) and a private steam tramway (84 miles in length) in operation in the Colony. The receipts and working expenses of these tramways cannot be stated.

No. 24.—ACREAGE of CROWN LANDS GRANTED or SOLD, and TOTAL AMOUNT REALISED for the same, in each of the Years ended 31st March 1902, 1903, and 1904, together with the TOTAL ACREAGE of LANDS GRANTED and SOLD up to the end of each of those years.

,	YEARS ENDED				LANDS.		AMOUNT	TOTAL EXTENT
3	31st March.			GRANTED.	GRANTED. SOLD. (a) TOTAL.		REALISED.	END OF YEAR.
1902				Acres.	Acres.	Acres.	15 E	Acres. 2,522,142
1903	•••				405	405	208	2,517,271
1904	•••			783	400	1,183	368	2,509,220

⁽a) No Government lauds were sold to parties other than Small Settlers during each Year.(b) Some land reverted to the Crown each year through non-payment of taxes.

No. 25.—AGREAGE under the PRINCIPAL CROPS, and TOTAL AGREAGE under CULTIVATION, in each of the Years ended 31st March 1902, 1903, and 1904.

YEARS ENDED 31ST MARCH.	PRINCIPAL CHOPS.										
	Sugar Canes.	Coffee.	Cocon.	Bananas.	Corn.	Cocoa- nuts.	Cotton.	Tobacco.	Ground Pro- visions.	Guinea Grass and Pasture.	Acreage under Cultiva- tion.
1902	Acres. 27,342	Acres. 31,265	Acres. 3,518	Acres. 32,812	Acres,	Acres. 13,244	_	Acres. 490	Acres. 91,733	Acree. 539,088	Àcres. 740,540
1903	27,797	31,670	2,978	37,513	165	14,396	_	258	132,066	əza,83a	801,298
1901	24,123	21,479	6,532	32,673	86	10,385	(a)	378	109,637	536,494	712,655

Note.—Figures showing quantities produced are not available. For exports of Jamaican produce, see Table No. 17.

(a) It is stated in the report on the Blue Book for 1903-4 that there has been considerable planting of cotton, and the exports for 1901-5 will show an important advance.

No. 26.—ESTIMATED NUMBER of HORSES, HORNED CATTLE, SHEEP, GOATS, and PIGS in July of each of the Years 1901, 1902, and 1903.

Ygars.	Horses.	Horned Cattle.	Sheep.	GOATS.	Pigs.	
1901	 58,000	120,000	17,000	11,000	20,000	
1902	 58,000	120,000	17,000	11,000	20,000	
1903	 52,000	119,000	18,000	12,000	25,000	

No. 27.—AVERAGE PRICES of VARIOUS ARTICLES of PRODUCE in each of the Years ended 31st March 1902, 1903, and 1904.

					Ì	AVERAGE PRICES.					
		Artic	CLES.		-	1902.		1903	3.	1901.	
						Years ended 31st Murch.					
Rum Sugar Coffee Cocoa Annatto Pimento Ginger Cocoa-nuts Pineapples Bananas	 			 	per Gallon per Cut. "" per Lb. per Cut. per 1,000 per Doz. per Bunch	£ s. d 0 1 5 0 S 6 2 2 2 0 0 0 1 1 15 0 3 10 0 0 4 0		£ s. 0 1 0 8 1 4 2 1 0 0 0 16 1 12 2 13 0 5	d. 71 3 3 6 11 0 0 6 7	£ s. d. 0 1 6 0 9 0 1 8 0 1 17 9 0 0 1 1 5 0 1 10 0 3 6 9 0 3 3 £7 10s. per 10c bunches.	

Note,-Average prices of various articles of use or consumption (other than above) cannot be stated.

No. 28.—Average Rates of Wages for various Descriptions of Labour in each of the Years ended 31st March 1902, 1903, and 1904.

									RATES OF WAGES.	
	D.	KSCRIP	TION (of Lai	BOUR.	1902.	1902, 1903,			
								Y	ears ended 31st Mar	ch.
Prædial							per Day	6d, to 1s, 6d.	6d, to 1s, 6d.	6d, to 1s, 6d,
Domestic	•••		•••	•••	•••	•••	per Week	3s. to 12s.	3s. to 12s.	3s. to 12s.
Trades	•••	•••		•••	•••		per Day	2s, 6d, to 6s,	2s. 6d. to 6s.	2s. 6d. to 6s.

No. 29.—Abstract of Meteorological Observations taken at Negril Point Lighthouse (33 feet above sea level) in each of the Years 1901, 1902, and 1903.

			1	Temperati	IRE OF TH	e Air in a	THE SHADE	•	Rainpall.			
Мо	Months.		19	01,	19	02.	19	03.	RAISEALII,			
			Mean Maximum.	Mean Minimum.	Mean Maximum,	Mean Minimum,	Mean Maximum,	Mean Minimum.	1901.	1902.	1903,	
January February March April Ma' June July August September November			Deg. Fah. 84-0 84-3 83-8 84-9 86-6 86-5 87-0 86-8 87-0 85-9	Deg. Fah. 68-9 69-7 70-8 72-3 74-6 71-2 78-6 71-8 74-2 73-6	Deg. Fah. 829 83:3 84:0 86:5 87:0 87:7 87:6 88:1 86:7 86:5	71·2 70·7 70·8 71·5 72·7 74·8 73·2 73·0 78·2 78·2 77·2·8	81.0 85.8 85.1 85.8 86.6 87.6 88.0 87.0 87.5 87.3 85.4	Deg. Fah. 69-5 68-9 71-2 73-8 74-5 73-8 73-6 73-6 73-8	0.97 0.78 2.63 3.42 1.71 9.31 3.16 7.54 15.69 3.44	Inches. 1·32 0·10 4·48 2·74 4·57 3·82 3·99 6·77 7·14 5·58 2·22	1·13 1·22 0·57 0·61 4·40 2·65 6·99 11·25 6·26 4·71 2·46	
FOR THE			85.8	72.7	84·9 ———— 85·9	70.8	85·2 86·3	70·5 	50.42	47:46	42.84	

WEST INDIES :- ST. LUCIA.

No. 1.—Area, and Total Population of each Sex according to the Census taken in each of the Years 1891 and 1901, and as estimated on 31st December, 1903.

		POPULATION.							
Area.	Years,	Males.	Females.	TOTAL.					
Square Miles. 233	1891 (Census) 1901 (,,) 1903 (Estimated)	20,461 23,821 24,826	21,759 26,062 27,055	42,220 49,683 51,881					

No. 2.—NUMBER of BIRTHS, DEATHS, and MARRIAGES in each of the Years 1901, 1902, and 1903.

	Years	•	Birtus.	DEATHS.	Marriages.		
)1)2		1,781 1,676	1,279 1,096	374 288		
190)3	•••	1,911	997	311		

No. 3.—NUMBER of PRIMARY SCHOOLS and of SCHOLARS on the ROLLS and in AVERAGE ATTENDANCE in each of the Years 1901, 1902, and 1903.

Years.	Number of	Scii	Average		
I may	Schools.	Males.	Females.	Total.	ATTENDANCE.
1901 1902 1903	42	3,525 3,365 3,505	3,308 3,300 3,184	6,833 6,665 6,989	3,657 3,714 4,077

Note,-In addition to the above schools, there were two secondary schools with 201 scholars on the rolls in 1901 and 1902 and 214 in 1903.

No. 4.—Number of Persons Apprehended or Summoned, Convicted, and Acquitted in each of the Years 1901, 1902, and 1903.

NUMBER OF PERSONS A	PPREHENDED	or Summonei	»		***	{ 1901 1902 1903	2,843 3,203 2,405		
			Number o	P PERSONS C	ONVICTED.		NUMBER OF		
	YEARS.	For Prædial Offences Offences For other		For other Oftences.	Total.	PERSONS ACQUITTED OR DISCHARGED.			
In Inferior Courts	1901 1902 1903	21 48 28	143 133 77	272 333 255	1,180 1,430 877	1,616 1,944 1,237	1,208 1,229 1,127		
In Superior Courts	1901 1902 1903	=	5 17 11	5 6 13	4 1 1	14 24 25	3 7 10		

No. 5.—TOTAL NET AMOUNT of PUBLIC REVENUE and EXPENDITURE in each of the Years ended 31st March, 1902, 1903, and 1904.

			1902.	1903.	1901.
	 	 		Years ended 31st March	1.
REVENUE EXPENDITURE	 	 	67,365 67,486	£ (a) 69,193 (a) 66,108	£ 66,009 70,692

Note.—The amounts in the above table are inclusive of the sums received from the municipal authorities, &c., on account of the interest and sinking fund of the guaranteed Loans.

(a) Exclusive of the receipt and expenditure of an Imperial grant of £3,000 in aid of the sugar industry.

No. 6.—NET AMOUNT of the VARIOUS BRANCHES of PUBLIC REVENUE and EXPENDITURE during the Year ended 31st March, 1904.

BRANCHES OF REVENUE.	NEW AMOUNT.	BRANCHES OF EXPENDITURE.	NET AMOUNT.
Customs: Import Duties	£ 31,860	Governor and Legislature	£ 2,961
Cargo Dues (a) (except on Coal)	972	Treasury, Audit Office, and Revenue	3,609
Coal Dues	1,210 1,511	Port and Marine	832
Harbour and Shipping Dues	533	Administration of Justice	4,470 4,266
Pilotago Fees Excise Duty on Rum	440 14,130	Gnols	1,271
Licenses—Liquor Other	1,867 617	Education	1,545 4,297
Roud Tax	1,205	Medical	6,085
Stamp Duty	661	Sanitary	289
Rents (warehouses, coal wharf, powder magazine, &c.)	1,375	Public Works, and Survey and Crown Lands Departments	1,759
Fees of Court or Office, &c	2,527	Public Works : Recurrent	5,813
Telephone	1,402 534	Extraordinary	5,449
Interest on investments, &c., and receipts on account of Interest and Sinking Fund of the Guaranteed Loans to the Castries Town Board and Immigration Fund, &c	3,164	Post Office	1,983 909 1,593
Imperial Department of Agriculture, Grant-in-aid	1,683	Charges on account of Public Debt Pensions	14,924 1,439
Miscellaneous	252	Immigration Department	121
		Charitable Allowances	815 6.223
Тотак	66,009	Total	70,692

(a) These consist of dues payable by steamers according to the weight of cargo landed.

No. 7.—Total Amount of Public Debt outstanding on 31st March, 1902, 1903, and 1904, with the Various Rates of Interest payable thereon.

70.		-		Amount of Public Debt outstanding on 31st March.						
RATE	ATES OF INTEREST. 1902.		1903.	1904.						
4 per cent.			 	£ 85,480	£ 85,480	£ 85,480				
4½ per cent.			 	71,500	70,400	69,200				
5 per cent.			 	2,400	2,300	2,200				
6 per cent.			 	14,400	12,700	11,000				
т	OTAL		 	173,780	170,880	167,880				

Note.—The amount of the accumulated Sinking Fund invested in Colonial Government Securities was £5,651 on 31st March, 1902, £6,687 on 31st March, 1903, and £7.971 on 31st March, 1904.

No. 8.—Number and Tonnage of British and Foreign Vessels Entered and Cleared in each of the Years 1901, 1902, and 1903.

					ENTE	ERED.				OLEA	ARED.						
Yr.	ARS.	i	BRITISH		British. Foreig		TOTAL.		British.		Foreign.		TOTAL.				
			Vessels.	Tons.	Vessels.	Tons.	Vessels.	Tons.	Vessels.	Tons.	Vessels.	Tons.	Vessels.	Tons.			
1901	·	··· ;	731	780,077	139	152,748	873	932,825	726	777,898	139	153,997	865	931,893			
1902		}	768	693,879	179	145,109	947	838,988	778	696,276	176	144,819	954	841,095			
1903	•••	;	623	519,565	218	89,603	841	639,168	632	517,786	216	88,955	848	636,741			

No. 9.—NUMBER and TONNAGE of SAILING and STEAM VESSELS of EACH NATION ENTERED and CLEARED during the Year 1903.

					ENTE	RED.					CLEA	RED.	-							
NATION OF VESS	•	•	SAIL	ING.	STE	AM.	Tor	'AI _' .	SAILING. STEAM. T		. Тот									
1 2400			Vessels.	Tons.	Vessels.	Tons.	Vessels.	Tons.	Vessels.	Tons.	Vessels.	Tons.	Vessels.	Tons.						
British			269	7,470	354	542,095	623	549,565	280	7,664	352	540,122	632	547,786						
Norwegian	١		1	361	8	10,826	9	11,190	-	-	. 8	10,826	8	10,826						
Danish			1	228	1	1,397	2	1,625	-		1	1,397	1	1,397						
German			_	-	7	9,218	7	9,218	-	_	7	9,218	7	9,218						
Dutch		•••	31	1,948	·	_	31	1,948	30	1,875	. –	, -	30	1,875						
French			119	2,672	38	15,929	157	18,601	120	2,689	38	15,929	158	18,618						
Italian			_	_	3	5,547	3	5,547	-	_	3	5,547	3	5,547						
American			-	_	9	41,474	9	41,474	-	_	9	41,474	9	41,474						
То	TAL	•••	421	12,682	420	626,486	841	639,168	430	12,228	418	624,513	848	636,741						



No. 10.—Number and Tonnage of British and Foreign Vessels Entered and Cleared from and to each Country, with Cargoes and in Ballast, during the Year 1903.

	I	With (Cargoes.			In Ba	LLAST.		WITH C	Argoes	AND IN I	BALLAST.
COUNTRIES FROM AND TO WHICH ENTERED AND CLEARED.	Brit	rish.	Fori	eign.	Brit	risii.	Fori	EIGN.	Bri	rish.	For	EIGN.
AND OBLANCE.	Vessels.	Tons.	Vessels.	Tons.	Vessels.	Tons.	Vessels.	Tons.	Vessels.	Tons.	Vessels.	Tons.
					-	ENT	ERED.	-			-	
United Kingdom British Possessions :	32	54,036	8	7,252	3	7,204	-	_	35	61,240	8	7,252
Cape Colony Natal	_	_		=	11 1	28,478 2,992		_	11	28,478 2,992	_	_
Canada	27	35,697	-	_	_		-		27	35,697	! - !	_
St. Vincent Barbados	55 93	6,456 50,272	_ ₁	73	22 23	5,100 16,285	- 1	73	77 121	11,556 66,557	- 2	146
Grenada	24	1,668	_	_	8	5,414	-		32	7,082	_	
St. Christopher Dominica	4 15	1,725 1,926	3 2	105 40	1	1,873 1,399	_		5 19	3,598 3,325	3 2	105
Trinidad	14	11,693	ĩ	20	6	7,036	12	5,588	20	18,729	13	5,608
Other British	20	413	4	173	2	908	_		22	1,321	. 4	173
West Indies S British Guiana	4	5,198		_	10	15,113			14	20,311	_ '	
Foreign Countries:											4	
French West Indies French Guiana	63 7	33,584 419	16 6	5,664 430	21 8	1,401 380	122 9	6,093 1,577	87 15	37,985 799	138 15	11,757 2,007
Italy		_	i – I	_	- 1		1	1,620	-"	—	' 1	1,620
United States	_31	53,529	_ 4	5,510	14	26,659	3	$\frac{4,211}{3,716}$	45	80,188	7	9,721
Cuba and Porto !	7	364	1	69	_ 2	- 1	1	3,710	9	1.750	1	3,716 69
Rico S				03	-	1,386	-	_	3	1,750	1	09
West Indies	3	3,954	8	502	3	1,057	2	112	6	5,011	10	614
Chile	-,		-	_	11	21,828	3	17,285	11	21,828	3	17,285
Brazil Uruguay	1	2,259 2,045			32 15	65,599 32,882	7 2	23,533 4,360	33 16	67,858 31,927	7 2	23,533 4,360
Argentine Republic				_	17	35,333	ī	1,567	iř	35,333	ĩ	1,567
TOTALS OF BRITISH AND OF FOREIGN.	406	265,238	54	19,838	217	284,327	164	69,765	623	519,565	218	89,603
1 1					<u> </u>		,		<u></u>		. -	
TOTAL {Vessels Tons		285,				354,				639	11 ,168	
						CLE	EARED.		en angeliere.		-	
United Kingdom British Possessions :	6	7,851		_	1	2,145	_	_	7	9,999	_	
Cape Colony			_		4	8,357	_ '		4	8,357	_	
Canada Bermuda	17	21,592 1,172	_		S	10,983	– ,		25	32,575		_
St. Vincent	52	2,056	_	= 1	35	15,091	= :	_	87	1,172 17,147	_	=
Barbados Grenada	129 24	66,617 1,606	4	1,808 97	30	36,975	1	853	159	103,622	5	2,661
St. Christopher	2	79	1	69	ī	86 42	- 2	89	26 3	1,692 121	1 3	97 158
Dominica Trinidad	10 11	2,997	$\frac{2}{12}$	40	10	10,216	- <u>.</u>		20	13,243	2	40
Other British }	15	2,038	12	5,067	10	17,083	7 1	6 226	21 (23 ¹	27,495	19	11,293
West Indies	1	′ 1	_	- 1		1,388	1 ,	823		3,426	1	853
British Honduras British Guiana	_ 3	4,073		= 1	- 1	52	! = '	_	8 1	1,073 52	=	_
Foreign Countries:	. 1						,	İ	'			
France French West Indies	4 · 70	4,477 41,676	17	4,994	36	36,290	115	1,106	106	$\frac{4,177}{77,966}$	132	9,400
French Guiana	10	460	13	985	4	211	11	1,788	14 '	671	21	2,773
United States Cuba and Porto !		_	- i		90	196,433	19	55,551		196,133	19	55,554
Rico		- :	' I i	73	20	23,931	_	- 1	20	23,931	. 1	73
Other Foreign (West Indies (a)	ı	62	1	61	7	3,131	1	211	8	3,193	5	275
Republic of		_ 1		_	1	2,036			1	2,036		
Colombia S Venezuela		_	_ '	_	1	1,116	_		1 !	1,116		
Brazil	_ !	- 1		_	1	1,592	1	1,290	1	1,592	1	1,290
Uruguay Argentine Republic	_ !	_		_	4 3	8,525 4,872	- 3	1,488	4	8,525 4,872		_
		i				2,012	٠,	1,400	- 	1,572		4,488
TOTALS OF	355	167,201	52	13,197	277	380,585	161	75,758	632	547,786	216	88,955
BRITISH AND OF FOREIGN.	1	407 180,398				441 466,343			848 636,741			

Note.—Castries is the only Port of Entry and Clearance within the Colony.

(a) Including St. Martin's, partly French and partly Dutch.

No. 11.—Total Value of the Imports and Exports of Merchandise and of Bullion and Specie in each of the Years 1901, 1902, and 1903.

		Imports. (a)		Exports. (b)			
Years.	Merchandise.	Bullion and Specie.	TOTAL.	Merchandise.	Bullion and Specie.	Тотаі.	
1901	£	£	£	£	£	£	
	374,332	8,320	382,652	77,511	360	77,871	
1902	325,596	728	326,324	70,034	3,424	73,458	
	314,430	6,656	351,086	102,898	3,085	105,983	

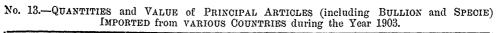
⁽a) Including the value of the Imports of Bunker Coal.
(b) Excluding the value of the Exports of Bunker Coal, amounting to £110,196 in 1901, £84,295 in 1902, and £63,506 in 1903.

No. 12.—TOTAL VALUE of IMPORTS and EXPORTS (including BULLION and SPECIE) from and to EACH COUNTRY, distinguishing the EXPORTS of DOMESTIC and OTHER PRODUCE, during the Year 1903.

			Exports.	
Countries.	Imports.	Produce of St. Lucia.	Produce of other Countries.	Тотал.
United Kingdom	 £ 233,559	£ 36,269	£ 21,280	£ 57,549
British Possessions: Malta Canada Bermuda Jamaica St. Vincent Barbados Grenada	 12 8,153 73 1,767 8,854 11,159 653	58 4 213 1,595 53	— 11 5 16 319 362 941	
Montserrat	 1,079 607 1,190 828 34	5 68 41 19 5	38 304 124 231 204	43 372 165 250 209
TOTAL BRITISH POSSESSIONS TOTAL BRITISH EMPIRE	 267,968	38,330	2,555 	62,165
Foreign Countries: Danish West Indies Germany Holland Dutch Guiana Belgium Franco French West Indies French Guiana Madeira Italy Porto Rico United States San Domingo Republic of Colombia Brazil Uruguay	 1,325 1,440 306 1,562 5,851 1,653 178 46 194 3,293 67,258 — 8	12	42 20 — 1 — 872 2,269 — — — — — — — — — — — — 2 . — — — — — — — — — — — — — — — — — — —	43 20 — 3 34,590 2,761 — — — — — — — — — — — — — — — — — — —
Total Foreign Countries	 83,118	40,610	3,208	43,818
Тотаь	 351,086	78,940	27,043	105,983

Note.—The value of bunker coal is included in the imports, but excluded from the exports, for which see note (b) to the previous Table.

Х



PAMI	okted from	VARIOUS CO	UNTRIES during the Yea	r 1909.	
ARTICLES, AND COUNTRIES WHENCE IMPORTED.	Quantities.	Value.	Articles, and Countries whence Imported.	Quantities.	Value.
Arms and Ammunition: United Kingdom British West Indies Other Countries (a)		£ 16,697 20 19	Coal: United Kingdom Canada United States	Tons. 48,947 1 9,385	£ 63,097 2 7,039
Total		(b) 16,736	Total	58,333	70,138
Bacon and Hams: United Kingdom British Possessions United States Other Countries (a)	Lbs. 3,628 2,702 16,644 642	171 103 478 32	Patent Fuel: United Kingdom	Tons. 2,568	2,450
Total	23,616	784	United Kingdom British West Indies United States Other Countrics (a)	819 61,773 18,912 423	25 1,009 277 8
Beef and Pork: Salted and Pickled: British Possessions United States Other Countries (a)	Lbs. 12,829 221,919 207	168 3,257 5	Total Cotton and Woollen	81,927	1,319
Total	234,955	3,430	Manufactures: United Kingdom British West Indies United States Other Countries (a)	=	23,256 609 924 175
British West Indies United States	=	301 400	Total		24,964
Total		701	Earthenware:		
Beer and Ale: United Kingdom British West Indies United States		2,854 127 179	United Kingdom British West Indies Foreign West Indies Other Countries (a) Total	=	457 97 692 240
Other Countries (a) Total		3,169	Total	_ _	1,486
Boots and Shoes: United Kingdom Dominion of Canada	_	1,927 1,140	Fish, Salted or Dried: Canada British West Indies United States Total	Cwts. 1,942 1,293 7,100	1,970 1,207 6,505
British West Indies United States Other Foreign Countries Total	<u> </u>	12 1,801 237 5,117	Flour, Wheat:	Barrels.	72
Building Materials (see			British West Indies United States	354 17,783	433 18,780
"Lime"): United Kingdom	_	34,998	Total	18,197	19,285
British West Indies Foreign West Indies Total		577	Fruits and Vegetables, Fresh: United Kingdom Dominion of Canada British West Indies Foreign Countries		14 598 1,414 234
Butter and its Sub- stitutes:	Lbs.		Total		2,260
United Kingdom Dominion of Canada British West Indies France United States Other Countries (a)	7,095 18,835 16,862 9,266 111,049 480	306 1,072 158 364 2,448 35	Furniture : United Kingdom British West Indies Foreign Countries	_	1,566 451 330
Total	163,587	4,383	Total		2,347
Cement: United Kingdom British West Indies United States Foreign West Indies	Barrels. 2,460 410 400 252	1,032 232 187 134	Glassware (including Bottles): United Kingdom British West Indies United States Other Countries (u)	= = =	1,030 177 89 231
Total	3,522	1,585	Total	_	1,527
•			1		

(a) Further details as to the Countries of origin cannot be stated.
(b) Of this amount, arms and ammunition to the value of £16,614 were imported for Military purposes.
(c) Of this amount, building materials to the value of £35,474 were imported for Military purposes.

21405-1

No. 13.—QUANTITIES and VALUE of PRINCIPAL ARTICLES (including BULLION and SPECIE) IMPORTED from VARIOUS COUNTRIES during the Year 1903—continued.

ARTICLES, AND COUNTRIES WHENCE IMPORTED.	Quantit	es. Value.	Articles, and Countries whence Imported.	Quantities.	Value.
Canada British West Indies United States	Bushei 60 4,88 2,22 6,38	00 88 29 632 55 326 66 755	Live Stock—cont. Sheep: United Kingdom British West Indies United States Other Countries (a) Total	54 416	£ 162 1,468 9
2000	=		2000		
British West Indies Foreign Countries	Lbs. 186,05 287,05 45,55 518,65	1,519 50 238	Machinery, &c. (b): United Kingdom British West Indies United States Other Countries (a)	=	2,390 134 726 33
			Total		3,283
Dominion of Canada British West Indies France United States Other Countries (a)		16,464 5 318 794 814 301	Manures: United Kingdom British West Indies Foreign Countries Total		5,184 55 113 5,352
Canada British West Indies United States	y = = = = = = = = = = = = = = = = = = =	2,435 47 91 726 65	Medicines: United Kingdom British Possessions Foreign Countries Total	1	1,199 208 344 1,751
m		3,367	Oil: Cotton Seed: British West Indies United States	Gallons. 1,813 32,751	193 3,279
British West Indies .	: = =	2,706 69 37	Total	34,564	8,472
m a s		2,812	Petroleum: British West Indies United States	Gallons. 4,500 68,264	227 2,126
British West Indies .	Ξ Ξ	2,025 107 75	Total	72,764	2,353
Total		2,207	Dane and Dane	no. tot	
Foreign Countries .	i	399 29	Pease and Beans: United Kingdom Dominion of Canada British West Indies United States Other Foreign Countries	Bushels. 75 732 308 1,712	21 267 88 859 8
Total	-	428	Total	2,838	1,243
Live Stock: Horned Cattle: Canada British West Indies	. 52	1 31 7 3,311 5 272	Preserves : United Kingdom British Possessions		1,442 118
United States	28		Foreign Countries	_	319

 ⁽a) Further dotails as to the Countries of origin cannot be stated.
 (b) Including Electrical Apparatus, Agricultural Implements, Sewing Machines, and Machinery and Apparatus for Industrial purposes, and for the manufacture of Sugar.

No. 13.—QUANTITIES and VALUE of PRINCIPAL ARTICLES (including BULLION and SPECIE) IMPORTED from VARIOUS COUNTRIES during the Year 1903—continued.

 				-		
ARTICLES, AND COUNTRIES WHENCE IMPORTED.		Quantities.	Value.	ARTICLES, AND COUNTRIES WHENCE IMPORTED.	Quantities.	Value.
Soap, Common: United Kingdom British Possessions United States		$Lbs. \ 241,162 \ 74,918 \ 22,330$	£ 1,954 594 179	Tobacco: Unmanufactured: United States	Lbs. 54,874	£ 1,697
Total		338,410	2,727	Manufactured (including Cigars, Cigarettes and Suuf):		
Spirits: Whiskey: United Kingdom British Possessions Other Countries(a)	:::	Gallons. 5,579 55 126	2,020 22 43	Snuff): United Kingdom British West Indies United States Other Countries (a) Total	=	1,416 100 281 46 1,813
1	۔ ا	5,760	2,085	Wine: United Kingdom		1,213
All other (including Bitte Cordials, and Liqueu but excluding Methylat Spirits): United Kingdom	rs, cd			British Possessions France United States Other Countries (a)	=	20 1,916 126 321
British West Indies France		=	469 222 327 284	Total	_	3,596
	- 		1,302	Wood and Timber: Pilch Pine: British West Indies Foreign West Indies	Feet. 4,121 7,000	67 31
Stores, Ordnance (for t use of the Government				Total	11,121	98
	:::	=	33,806 379	White Pine:	Feet.	
Total		_	31,185	British West Indies United States Foreign West Indies	11,517 440,008 18,759	2,652 119
British West Indies		$Lbs. \ 1,792 \ 1,102 \ 16,415$	14 11 159	Total ! Woollen Manufactures	470,284	2,815
	-	19,309	181	(see under "Cotton, &c.").		
1 1 1 1 1 1 1 1 1 1 1 1 1 1 1 1 1 1 1		Lbs. 7,337 4,100	338 193	Bullion and Specie: Specie: British West Indies		6,656
Total	-	11,437	531	TOTAL VALUE OF ALL ARTI- CLES IMPORTED (INCLUD- ING BULLION AND SPECIE)	£351,	086

⁽a) Further details as to the Countries of origin cannot be stated.

No. 14.—QUANTITIES and VALUE of PRINCIPAL ARTICLES of DOMESTIC PRODUCE EXPORTED to VARIOUS COUNTRIES during the Year 1903.

ARTICLES, AND COUNTRIES TO WHICH EXPORTED.	Quantities.	Value.	ARTICLES, AND COUNTRIES TO WHICH EXPORTED.	Quantities.	Value.
Cocoa: Unmanufactured: United Kingdom Barbados France	Lbs. 226,400 1,800 1,486,100	£ 5,054 10 33,172	Fruit of all kinds: United Kingdom British Possessions French West Indies Total		£ 11 584 6
Total	1,714,300	38,266	Hides:		
Manufactured: Bermuda			United Kingdom British Possessions France	=	235 61 276
French West Indies		1	Total	_	572
21405—1	, ,			1 [X 2

No 14.—QUANTITIES and VALUE of PRINCIPAL ARTICLES of DOMESTIC PRODUCE EXPORTED to VARIOUS COUNTRIES during the Year 1903—continued.

ARTICLES, AND COUNTRIES TO WHICH EXPORTED.	Quantities.	Value.	ARTIGLES, AND COUNTRIES TO WHICH ENPORTED.	Quantities.	Value.
Spirits: Rum: United Kingdom Dominion of Canada France	Gallons. 13,808 321 2,123	£ 691 16 106	Sugar—cont. Muscovado: United Kingdom	<i>Lbs.</i> 85,200	£ 266
Total	16,252	813	Melhado: United Kingdom	Lhs. 889,056	1,985
Sugar: Usine: United Kingdom British West Indies United States French West Indies	Lhs. 6,217,000 2,600 1,507,600 200	£ 26,366 11 6,394	Molasses: United Kingdom British Possessions France Total	Gallons. 53,400 170 6,000	890 3 100
Total	7,727,100	32,772	TOTAL VALUE OF ALL ARTICLES OF DOMESTIC PRODUCE EXPORTED	£78	,940

No. 15.—RATES and AMOUNT of CUSTOMS DUTIES levied on PRINCIPAL DUTIABLE ARTICLES IMPORTED during the Year 1903.

		PRINC	HAL	Duti	ABLE	Artic	cles.			RATES OF DUTY LEVIED DURING THE YEAR 1903.	AMOUNT RECEIVED.
			I	MPOR	r Dur	ES.				s. d.	£
Alc, Bee	er, and P	orter :-	–In w	ood				•••	per Gallon	17s. per 65 Gallons, Win-	525
			In b	ottle		•••		1	er Doz. Qts.	1 3	171
Bacon a	nd Hams	3	•••	•••	•••	•••	•••		per Lb.	0 2	197
	l Pork, S		ınd Pi	ckled	•••	•••	•••	•••	."	0 1	979
Boots ar	nd Shoes.	•••	•••	•••		•••			ad val.	15°/02	683
	includin	g Mare	garine	and o	ther bu	itter s	ubstit	utes	per Lb.		1,363
oal	•••	•••	•••	•••	•••	•••	•••	•••	per Ton	0 6	1,458
Coffee	•••		•••	•••	•••	•••	•••	•••	per Lb.	15%	$\frac{341}{3.392}$
	and Woo			•••	•••	•••	•••	•••	ad val. per Cwt.	2 '0	1,033
	lted and		•••	•••	•••	•••	•••	•••	per Gat.	1 4 0 1	3,639
Flour, V		•••	•••	•••	•••	•••	•••	•••	per 100 Lbs.	2 0	519
Grain :-			•••	•••	•••	•••	•••	•••	per 100 120%.	(Nails, 2s. per 100 Lbs.;)	
Hardwa	re and C	utlery	(inclu	ding	Nails)		•••	•••	•••	Other, 15% ad val.(b)	426
Tabanda	ahami	•	•	_	-				ad ral,	15%	2,358
Inberda	ton-seed	•••	•••	•••	•••	•••	•••		per Gallon	0 '6	861
	roleum (•••	•••	•••	•••	•••		per diamen	9 21	758
o,, reserve	•	•	•••		•••	•••	•••	•••	ad val.	15%	256
	mmon	•••				•••	•••	•••	per 100 Lhs.	2 '6	423
	-Whisk		•••	•••	•••				roof Gallon	8 0	1,909
. sormą	II III DA	,	•••	•••	•••	•••	•••	<i>Por</i> -	,	Sweetened, 6s. per Liquid Gallon; Cordials and	., .
**	Other ((includ	ling Bi	tters	and Me	thylat	ed Spi	rits)	n	Liqueurs, 25% ad ral.; Bitters, 15% ad ral.; Other, 8s. per Proof Gallon.	1,136
Sugar		•••	•••	•••					per Lb.	Muscovadoor Usine, ½d. per Lb. Lb. Refined, 1d. per Lb. to 31st August, 1903, then 2s. 2d. per Cwt. for Sugar of all kinds.	52
Гел					•••	•••			•,	0 6	286
Cobacco	:-Unm	anufac	tured	•••	:	•••	•••	•••	**	1 0	2,744
**		ıfactuı		•••	•••		•••	•••	**	1 0	1,016
•••	Cigar	rs, Ciga	irettes	, and	Snuff	•••	•••	•••	,,,	Cigarettes, 4s.; Other, 5s.	309
Vine			•••	•••	•••	•••	•••	•••	ad val.	20°/,	496
Nood :-	-Lumber			•••	•••	•••	•••	j	er 1,000 feet	16 0	9
**	"	Whi	te,		•••	•••	•••	•••	**	19 0	235
				T	OTAL A	.uou	ST OF	Dury	RECEIVED	ON ALL ARTICLES IMPORTED	32,925

Note.—There are no export duties levied in St. Lucia.

(a) The importation of petroleum giving off an inflammable vapour at a temperature of less than 95° Fahr. is, under Ordinance No. 4 of 1900, prohibited.

(b) Memorial tablets and railings for graves free from January 16th 1903.



No. 16.—Amount Deposited in and Withdrawn from the Government Savings Banks in each of the Years 1901, 1902 and 1903, with the Number of Depositors and Amounts standing to their Credit at the end of each of those Years.

Ì						Newson	AMOUNT			
		Years,				Number of Depositors.	Deposited. (a)	Withdrawn.	Standing to Credit of Depositors at end of Year. (a)	
	1901		•••	···		 1,467	£ 20,891	£ 22,022	£ 13,287	
	1902			,		 1,590	20,366	17,696	15,957	
	1903	•••	•••		•••	 1,581	18,338	17,084	17,211	

(a) Including accrued interest.

No. 17.—ESTIMATED NUMBER of LETTERS and POST CARDS and NEWSPAPERS, &c., dealt with in each of the Years 1901, 1902 and 1903.

DELIVERY.	YEARS.	LETTERS AND POST CARDS.	NEWSPAPERS, BOOK PACKETS, &c.	PARCELS.
Internal	1901 1902 1903 1901 1902 1903	Av. 58,258 66,139 64,990 253,821 271,079 262,647	No. 12,817 13,421 17,330 76,990 82,311 102,313	.Vo. = 2,861 3,398 4,029
TOTAL }	1901 1902 1903	312,079 331,218 327,637	\$9,807 95,765 119,653	2,861 3,398 4,029

Note.—There were 8 Post Offices open in the Colony in each of the above-mentioned years.

No. 18.—NUMBER of MONEY ORDER OFFICES and AMOUNT of MONEY ORDER TRANSACTIONS between the COLONY and PLACES ABROAD in each of the Years 1901, 1902, and 1903.

	Years.				Number of	AMOUNT OF MONEY ORDERS.			
					Offices.	Issued.	Paid.		
1901			•••		I	£ 8,591	£ 1,745		
1902		••	•••	•••	1	9,656	1,933		
1903	ο.	••	•••	•••	I	9,161	1,573		

No. 19.—Average Prices of various Articles of Use or Consumption in each of the Years 1901, 1902, and 1903.

Beef Bread, Wheaten Butter, Salt Cheese Coffee Flour, Wheaten Live Stook : Goats Horned Cattle Horses, Creole , Half-bred Sheep Swine Milk Mutton Pork Rice Spirits, Brandy Sugar : Muscovado Usine Toa

21405—1 X 3

No. 20.—Average Rates of Wages for various Descriptions of Labour in each of the Years 1901, 1902, and 1903.

,		RATES OF WAGES.	
DESCRIPTION OF LABOUR.	1901,	1902.	1903.
Domestic, with Board per Annum	6l. to 24l.	6l. to 24l.	6l. to 24l.
Prædial (Men per Day	1s. " 1s. 8d.	1s. " 1s. \$d.	1s. " 1s. Sd.
Women "	10d. " 1s.	10d, 1s.	104. ,, 1s.
Trades ,,	2s. 6d. ,, 4s.	2s. 6d. " 4s.	2s. 6d. " 5s.

No. 21.—Abstract of Meteorological Observations taken at the Botanic Garden, Castries (10 feet above sea-level), in each of the Years 1902 and 1903.

	Т	'EMPERATU	RE OF TH	E AIR IN T	HE SHADE.			IDITY ete Satu-	RAIN	FALL.
Монтия.1		1902.			1903.		ration=100).			
	Absolute Maximum.	Absolute Minimum.	Mean.	Absolute Maximum.	Absolute Minimum,	Mean.	1902.	1903,	1902.	1903.
January	Deg. Fah. 85.0	Deg. Fah. 61.0	Deg. Fah. 75.0	Deg. Fah. S6.0	Deg. Fah. 62·5	Deg, Fah. 75:3	Per cent. 80	Per cent.	Inches, 2.58	Inches.
February	86.0	63.0	75:3	84.0	65.0	75.7	80	75	1.46	4.25
March	89.0	62.0	76:5	87:0	59-5	75·3	73	73	2.45	3.32
April	95.5	67.0	80.0	92.0	65.0	79.4	68	72	1.91	3.30
Мау	95.0	70.0	80.6	94.0	68.2	81.3	71	69	9.21	2.32
June	97:0	70·0	80.8	92.0	70.0	82.0	72	71	12.55	4:34
July	93.0	70.0	80.6	92.0	70.0	80.7	72	81	9.35	13.25
August	94.0	69.0	80.6	92.0	68.0	80.3	75	81	12:36	10.87
September	94.0	70.0	79.8	91-0	68.0	79.7	79	83	9.62	6-13
October	88:5	66.2	77-6	50.0	69.0	78:3	81	85	7.87	12.38
November	88.0	67.0	77.5	87:0	66.2	77-2	74	83	12.71	6.20
December	81.0	66.0	75.6	\$4.0	62.0	75.9	74	82	9 36	16:41
For the Year	97.0	61.0	78:3	91:0	59-5	78:4	75	78	91-13	86.84

WEST INDIES:-ST. VINCENT.

No. 1.—Area, and Population of each Colour and Sex, according to the Census taken during the Year 1891, and as Estimated on 7th April, 1901, and 31st March, 1901.

AREA	Years		Colour.		Sex.			
AREA	1 bars	White.	Coloured.	Black.	Males.	Females.	Тотль.	
Square Miles.	1891 (Census) 1901 (Estimated) (a) 1904 ()	2,445	7,55 t	31,055	18,780	22,274 (.	41,054 47,548 48,424	

(a) It is stated in the Report on the Blue Book for 1901 that a no census was taken in 1901 on account of the expense involved, which the Colony was not in a position to afford."

No. 2.—Number of Births, Deaths, and Marriages in each of the Years ended 31st December, 1901 and 1902, and during the 12 months ended 31st March, 1904.

YEARS.	BIRTHS, (a)	DEATHS. (a)	Marriages.
1901	1,751	799	150
1902	1,551	(b) 2 _i 311	226
1903-1	1,518	875	211

(a) Exclusive of still-births.
(b) Inclusive of 1,327 registered deaths from the volcanic cruption of the "Soufrière" on 7th May, 1902.

No. 3.—Number of Primary Schools, of Scholars on the Rolls and in Average Attendance, during the Year ended 31st December, 1901, and in each of the Years ended 31st March, 1903 and 1904, and also Amount of Government Grants in those Years.

Years.	Number	Number of Scholars in Average Attendance. Number of Scholars on						
1 EARS.	SCHOOLS	THE ROLLS.	Males.	Females.	TOTAL.	GRANTS.		
1901 1902-3 1903-4	32	5,804 6,693 5,466	1,331 1,699 1,343	1,185 1,543 1,212	2,516 3,212 2,555	£ 1,519 1,339 1,316		

Note.—The above figures are exclusive of a Grammar School with 24 scholars (10 boys and 14 girls) on the rolls at the end of 1903.

No. 4.-Number of Persons Apprehended or Summoned, Convicted, and Acquitted in each of the Years 1901, 1902, and 1903.

NUMBER OF PERSO	NS AP	PREHENDED	OR SUMMON	ED		.,, .,,	{ 1901 1902 1903	1,195 951 1,008	
				NUMBER OF					
estimates a		Years,	For Prædial Larceny.	For other Offences against Property.	For Offences against the Person.	For other Offences.	Total.	PERSONS ACQUITTED OR DISCHARGED	
In Inferior Courts	{	1901 1902 1903	76 52 67	47 65 71	186 118 142	410 294 350	719 629 630	463 404 868	
In Superior Courts	{	1901 1902 1903	=	111	3 5 5		7 16 6	(a) 11 7	

(a) Including one person found to be insane.

21405-1

No. 5.—TOTAL NET AMOUNT of PUBLIC REVENUE and EXPENDITURE in each of the Years ended 31st March, 1902, 1903, and 1904.

		1902.	1903.	1901.
•		, Y	ear ended 31st Marc	
		£	£	£
Ì	REVENUE (a)	 26,612	29,292	26,516
	Expenditure (b)	 29,572	28,390	28,115
		 	li	

⁽a) Inclusive of sums received for the payment of interest and redemption of the guaranteed loans, and of Imperial Parliamentary Grants-in-Aid.

(b) Inclusive of payments into the sinking fund for redemption of debt, and also expenditure from Imperial Parliamentary Grants.

No. 6 .- NET AMOUNT of the VARIOUS BRANCHES OF PUBLIC REVENUE and EXPENDITURE during the Year ended 31st March, 1904.

BRANCHES OF REVENUE.	NET AMOUNT.	BRANCHES OF EXPENDITURE	NET AMOUNT
Customs:	£	Governor and Legislature	£ 939
Import Duties	11,119	Administration of Justice	1,904
Export "	611	Police, Excise, and Gaols	3,277
Tonnage and Harbour Dues	682	Colonial Secretary, Treasury, and	
Excise Duty on Rum	1,599	Customs	2,245
Licenses, Liquor and Still	455	Audit Department	312
, Other	728	Agricultural Department (from Revenue)	217
Taxes, Income and Land	1,949	Crown Lands and Survey Department	596
Stamp Duties	411	1	950
Fines and Forfeitures of Court	118	Public Works: Departmental Expenses	453
Fees of Office	261	Recurrent	2,068
Post Office	821	Extraordinary	293
Telephones	447	Education	1,581
Reimbursements in Aid	367	Charitable Allowances	1,109
Interest: Receipts from Municipalities, on necount of guaranteed loans;		Hospitals and other Medical and Sanitary Expenses	4,901
For interest	216	Post Office	1,224
For repayment of principal	700	Telephone Department	339
Deposits in Crown Agents' hands	10	Pensions	2,381
Rents of Government Property and \	291	Charges on account of Public Debt	1,342
Sales and Leases of Crown Lands		Miscellaneous	1,113
Miscellaneous	GG		
Total	20,911	Total	26,657
Imperial Parliamentary Grants: For Botanic Station and Agricul-1 tural School 1	1,572	Expenditure from Imperial Parlia- mentary Grants: Agricultural Department	1,458
In aid of Deficit	4,000		
Тотац	26,516	TOTAL	28,115

X 5

No. 7.—Total Amount of Public Debt outstanding on 31st March, 1902, 1903, and 1904, with the Rates of Interest payable thereon.

Риврост	Purpose of Loan.				RATES OF	AMOUNT OF PUBL	IC DEBT OUTSTANDIN	G ON BIST MARCH.
I UNI USE	. UF	HOAM,			INTEREST.	1902.	1903.	1904.
Water Supply : Kingstown (a)					Per cent.	£ 4,700	£ 4,200	£ 3,600
Georgetown (a)		•••		.1.	5	600	550	500
Kingstown Improver	nents	(a)		••• ;	5	550	500	150
Crown Lands Roads		•••		*** 1	4	1,000	1,000	1,000
In aid of Revenue	•••	•••		•••	31	5,000	_	_
Other purposes	•••	•••	•••	*** }	5	1,160	520	200
				То	TAL	13,010	6,770	5,750

⁽a) These loans are guaranteed by the Government. The interest and repayment of principal are a charge upon the rates levied in the towns of Kingstown and Georgetown.

No. 8.—Number and Tonnage of British and Foreign Vessels Entered and Cleared in each of the Years ended 31st December, 1901 and 1902, and during the Fifteen months ended 31st March, 1904.

			ENTF	RED.			CLEARED.						
YEARS.	Bur	tisu.	Foneign.		Total.		British.		FOREIGN.		TOTAL.		
	Vessels.	Tons.	Vessels.	Tons,	Vessels.	Tons.	Vessels.	Tons.	Vessels.	Tons,	Vessels.	Tous.	
1901 (Year ended 31st December).	423	172,893	30	8,292	453	181,185	401	172,193	29	8,089	430	: 180,282	
1902 (Year ended 31st December).	513	185,627	. 20	4,555	533	190,182	510	185,755	17	4,422	527	190,177	
1903-4 (15 months euded 31st March).	578	215,449	, 10	1,673	588	217,122	562	215,516	10	1,673	572	217,189	

No. 9.—Number and Tonnage of Sailing and Steam Vessels of Each Nation Entered and Cleared during the Fifteen months ended 31st March, 1904.

				ENT	ERED.			CLEARED.							
Nationality of Vessels.		SAIL	ANG.	STEAM.		Тот	TOTAL,		SAILING.		STEAM.		`AI.		
		Vessels.	Tons.	Vessels.	Tons.	Vessels.	Tons.	Vessels.	Tons.	Vessels.	Tons.	Vessels.	Tons.		
British		450	9,972	112	205,956	592	215,928	456	10,247	i ii 142	205,956	598	216,20		
German	•••			1	851	1	854			1	854	1	85		
Dutch	•••	5	385	_	_	5	385	5	385	-	-	1 5	38		
United States	•••	3	425			3	425	3	125	-	_	3	42		
Venezuelan	••	1	9	-		1	9	1	9	_	-	1	,		
Total		459	10,791	143	206,810	602	217,601	465	11,066	143	206,810	608	217,87		

Note.—There are discrepancies in the original returns between the Country and Nationality Tables, as regards the number and tonnage of British and Foreign sailing vessels entered and cleared during the above-mentioned period.

House of Commons Parliamentary Papers Online. Copyright (c) 2006 ProQuest Information and Learning Company. All rights reserved.

21405-1

No. 10.—NUMBER and TONNAGE of BRITISH and FOREIGN VESSELS ENTERED and CLEARED from and to EACH COUNTRY, with CARGOES and in BALLAST, during the Fifteen months ended 31st March, 1904.

		WITH C	argoes.			In Ba	LLAST.		With (Cargoes	AND IN B	ALLAST.
COUNTRIES FROM AND TO WHICH ENTERED AND CLEARED,	BRIT	risit,	Fore	ign.	Brit	isii.	Fort	ign.	Barr	rtsii.	Fone	EIGN,
AND GLEARED.	Vessels.	Tons.	Vessels.	Tons.	Vessels.	Tons.	Vessels.	Tons.	Vessels.	Tons,	Vessels.	Tons.
			•			ENTI	ERED.			~	de nudit a gama as ya	***
British North America	-		2	310		_		man .	-	I	2	310
British West Indies	567	215,302	1	1,110	11	117		~	578	215,449	4	1,110
Dutch " "	_	_	3	214	-	-		-	-	_	3	211
Venezuela	_	_	1	9	_ '	<u> </u>		-	-	_	i i	9
OF BRITISH AND OF FOREIGN.	567	215,302	10	1,673	11	147			578	215,449	10	1,673
TOTAL (Vessels			577				11				588	
Tons		216	,975			1	117		}	217	,122	
			.* amitus	-	विक्रिकेटन । प्र	CLE	ARED.			•	~~ ,	***
		i	1			-	·	<u> </u>	i		·,	·
British North America	-	-	2	226	-	-	-	! —	-	-	2	226
British West Indies	521	211,550	2	1,053	38	966	1 -	<u> </u>	562	215,516	2	1,053
Dutch " "	-	-	5	385	-	-	∥ -	-	-	-	5	3\$3
Venezuela	-	-	!	-	-	-	1	9	-	-	1	9
TOTALS OF BRITISH AND OF FOREIGN.	521	214,550	9	1,661	38	966	1	9	562	215,516	10	1,673
TOTAL Vessels			533				39				572	
l Tons		216	i,214				975			217,	159	

Note.—Kingstown, Georgetown and Chateaublair are the Ports of Entry or Clearance within the Colony, but complete particulars of the number and tonnage of vessels entered and cleared at each of those parts during the above mentioned period are not available.

No. 11.—TOTAL VALUE of the IMPORTS and EXPORTS of MERCHANDISE and of BULLION and Specie in each of the Years ended 31st December, 1901 and 1902, and during the Year ended 31st March, 1901.

		lmports			Exports.	
Yeaus.	Merchandise.	Bullion and Specie.	Total.	Merchandise.	Bullion and Specie.	Total.
1901 (Year ended 31st December)	£ 74,920	£	£ 74,920	£ 51,988	£	£ 51,988
1902 , . , 1903-4 (Year ended 31st March)	79,123 77,853	<u> </u>	79,123 77,853	44,094 38,174	- -	44,094 38,174



No. 12.—TOTAL VALUE of IMPORTS and EXPORTS (including BULLION and SPECIE) from and to EACH COUNTRY, distinguishing the EXPORTS of DOMESTIC and other PRODUCE, during the Year ended 31st March, 1904.

						•			EXPORTS.	
	C	OUNT	ries,			,	Imports.	Produce of St. Vincent.	Produce of Other Countries.	Тотаь.
United Kingd	lom		•••				£ 31,116	£ 19,188	£ 16	£ 19,204
British Posse British Nor British We	rth Am		•••				2,215 23,917	583 15,053	834	583 15,887
	OTAL BI		 n Poss		 88		26,162	15,636	831	16,470
To	отав В	RITIS	и Емі	PIRE			57,308	34,824	850	35,674
Foreign Com Germany	itries :		•••		•••	•••	37	_	_	_
Holland		•••	•••	•••			175	_		_
France	•••						126	-	-	-
United Sta	tes	•••			••		19,821	1,576	521	2,097
Foreign W	est Indi	ies		•••	•••	•••	307	385	18	403
Venezuela	•••	•••	•••	•••	•••	•••	76	-	- !	-
	Тота	. For	uncz	Coun	rrtes		20,545	1,961	539	2,500
	TOTAL	·					77,853	36,785	1,389	38,174

No. 13.—QUANTITIES and VALUE of PRINCIPAL ARTICLES (including Bullion and Specie Imported from various Countries during the Year ended 31st March, 1904.

ARTICLES, AND COUNTRIES WHENCE IMPORTED.	:	Quantities.	Value.	ARTICLES, AND COUNTRIES WHENCE IMPORTED,	Quantities.	Value.
under "Textiles"). Beer, Alo, and other M Liquors: United Kingdom British West Indies			£ 257 153	Cement: United Kingdom British West Indies Total		£ 29 133 462
Germany Total			405	Coal: United Kingdom British West Indies	_	4 35
Eoote and Shoes: United Kingdom British West Indies United States			682 11 176	Total		39
Total Bread :	•••	Harrels.	869	Coffee: United Kingdom British Possessions	Дэг. 2,333 5,904	10 82
British West Indies United States	•••	481 1,819	303 1,109	Foreign Countries	20,344	165 287
Total		2,300	1,412 			******
Butter (see also "C margarine"): United Kingdom British Possessions Foreign Countries	 !	Lbs. 21,492 12,245 493	948 599 21	Earthen and Glass Ware: United Kingdom British West Indies Foreign Countries	= =	449 347 67
Total		31,230	1,568	Total		863

No. 13.—QUANTITIES and VALUE of PRINCIPAL ARTICLES (including Bullion and Specie) Imported from various Countries during the Year ended 31st March, 1904—continued.

Furniture: United Kingdom United Kingdom British Possessions United States Total Total Total Ilies: United Kingdom Ilies: United States Total Total Ilies: United Kingdom Ilies: United Kingdom Ilies: United Kingdom Ilies: United Kingdom Ilies: United Kingdom Ilies: United States Ilies: United Kingdom Ilies: United States Ilies: United States Ilies: United States Ilies: United Kingdom Ilies: United Kingdom Ilies: United Kingdom Ilies: United Kingdom Ilies: United Kingdom Ilies: United Kingdom Ilies: United Kingdom Ilies: United Kingdom Ilies: United Kingdom Ilies: United Kingdom Ilies: United Kingdom Ilies: United Kingdom Ilies: United Kingdom Ilies: United Kingdom Ilies: United Kingdom Ilies: United Kingdom Ilies: United States United States United States United States United States United States Ilies: United States United States United States Ilies: United States United States Ilies: United States Ilies: United States Ilies: United States Ilies: United States Ilies: United States Ilies: United States Ilies: United States Ilies: United States Ilies: United States Ilies: United States Ilies: United States Ilies: United States Ilies: United States Ilies: United States Ilies: United States Ilies: United States Ilies: United States Ilies: United States Ilies: United States Ilies: United States Ilies: United States Ilies: Ili	ARTICLES, AND COUNTRIES WHENCE IMPORTED.	Quantities.	Value.	Articles, and Countries whence Imported.	Quantities.	Value.
United States	Pickled: British North America	3	3	ing Machines): United Kingdom	=	£ 579 245
Smoked Dried and Salted Lbs. United Kingdom 746 11 Berj and Pork (Salted or Barrels. British North America 12,141 135 548 United States 16,647 54 United States 16,647 16,647 16,647 16,647 16,647 16,64		202		11 77 1 1 2 - 1		81
United Kingdom	Total	1,182	1,054	Total	-	905
Flour :	United Kingdom British North America British West Indies	746 12,141 396,865 700	135 3,548 5	Beef and Pork (Salted or Cured): British Possessions	187	478 1,851
Proparations of all kinds: Wheeles: Wheeles: Harrels.	Total	410,452	3,699	Total	725	2,329
Dither kinds: Barrelx I	Wheaten: British North America British West Indies United States	161 1,873 6,712	2,066 6,584	Preparations of all kinds: United Kingdom British North America British West Indies United States		460 73 68 120 721
United States	British North America	1		Hardware: United Kingdom British West Indies		1,295 254
Furniture: United Kingdom United Kingdom British Possessions United States Total Total India Total India				United States		100
United Kingdom	Total	571	477	Total		1,649
Grain: River: Lbs. Sarbados Sasa Sasa United States United States United States United States United States United States United States Sasa United States United States United States United States United States United States Sasa United States United States United States United States United States United States Sasa United States United States United States United States United States United States United States United States United States United States Sasa United States Un	United Kingdom British Possessions United States		837 81	United Kingdom British North America British West Indies United States	 - - -	1,486 5 444 806 2,741
Company Comp	10:31		1,110			
Barley, Maize, and Oute: Bushels. United Kingdom British North America British West Indies France United States	Rice: United Kingdom British West Indies	18,966 313,364	1,736	Petroleum: Barbados United States	\$33 35,087	1,079 1,116
Barley, Maize, and Oate: Bushels. British North America British North	Total	342,977	1,866	(14)		
Total 2,782 510 Oilmeal and Cake : 1.bs. Barbados 44,125 United States 37,125 Manufactures "). Live Stock : 70tal 81,250	United Kingdom British West Indies	1,343		United Kingdom British North America British West Indies France United States		262 7 500 54 811
Hardware (see under 'Metal United States 37,125 Manufactures ''). Live Stock :				Total	- !	1,134
Manufactures"). Total 81,250 Live Stook:		- 2,102	010	Barbados	44,125	195
Live Stook:		1		# m. (.)		323
British West Indies 7 189 Oleomargarine : Lhs. United States 7 356 Barbados 3,165 United States 2,300	Horses: British West Indies			Oleomargarine : Barbados	Lbs. 3,168	67 54
Total 14 545 Total 5,468	Total	14	545			121

No. 13.—QUANTITIES and VALUE of PRINCIPAL ARTICLES (including BULLION and SPECIE) IMPORTED from VARIOUS COUNTRIES during the Year ended 31st March, 1904—continued.

ARTICLES, AND COUNTRIES WHENCE IMPORTED.	Quantities.	Value.	ARTICLES, AND COUNTRIES WHENCE IMPORTED.	Quantities.	Value.
Paint and Paint Stuffs: United Kingdom British Possessions United States	Lbs. 25,277 266 656	£ 341 10 11	Textile Manufactures— cont. All other kinds (including Haberdashery): (a)		£
Total	26,199	362	United Kingdom British Possessions United States	Ξ	13,594 758 1,006
Paper and Stationery: United Kingdom British Possessions		392 158 57	Total	J.bs.	15,858
Foreign Countries Total	·	607	Tobacco: United States	31,505	587
Salt: British West Indies Foreign West Indies Total	Barrels, 512 1,133	185 260 445	Manufactured (including Cigars and Cigarettes): United Kingdom British West Indies Foreign Countries	# - m . b c .	239 67 2
Total	1		Total		308
Soap (Common Washing): United Kingdom British West Indies United States		36 915 397	Wine: United Kingdom British Possessions Foreign Countries	=	456 99 26
Total	147,313	1,348	Total		581
Spirits (excluding Liqueurs and Cordials): United Kingdom British West Indies Foreign Countries Total	Gallons. 946 244 995	420 57 209 686	Wood and Timber: Shingles: British West Indies British North America Total	No. 1,233,350 260,000 1,493,350	905 139 1,014
Sugar: Muscorado, Crystallized and Refined: United Kingdom British West Indies United States Total	Lbs. 15,603 83,547 21,927	103 497 138 738	Shooks, Staces, Headings, and Empty Packages: United Kingdom British West Indies United States		115 878 2 995
Ten : United Kingdom British West Indies		129 22	Pitch Pine: British West Indies United States	Fect. 150,935	1,469 843
Total	•	151	Total	310,233	2,312
Textile Manufactures: Rope, Cordage and Sail Cloth: United Kingdon British Possessions		345 192 398	Spruce and White Pine: British North America British West Indies United States	Fret. 235,639 323,028 126,976	1,155 1,678 596
Total		935	Total	685,643	3,129
Wearing Apparel: United Kingdom	;	307 49 2	Bullion and Specie Total Value of all Articles Imported	,	Nil.
Total	·	358	(INCLUDING BULLION (£77	308

⁽a) No further sub-division of the Textile Manufactures can be given.

No. 14.—QUANTITIES and VALUE of PRINCIPAL ARTICLES of DOMESTIC PRODUCE EXPORTED to VARIOUS COUNTRIES during the Year ended 31st March, 1904.

EXPORTED.	Quantities.	Value.	ARTICLES, AND COUNTRIES TO WHICH EXPORTED.	Quantities.	Value.
Arrowroot: United Fingdom British West Indies Other British Possessions Foreign Countries	. 1	£ 15,682 5,395 251		1,980	£ 3 547
Foreign Countries Total	4,332,133	358 21,686	Total	1,992	550
Cocoa : United Kingdom British West Indies United States	Lbs. 42,934 74,332 2,352	764 1,335 56	Spirits: **Rum:** Barbados	Gallons. 317	28
Total	119,618	2,155	Starch, Cassava : Trinidad Other British West Indies	Lbs. 194,628 4,260	901 20
Cotton, Raw: United Kingdom Carriacou	Lbs. 39,360 4,032	744 50	Total	198,888	921
Total	43,392	794			
Firewood: Barbados	Cords. 856	588	Sugar: (a) United Kingdom British Possessions United States Other Foreign Countries	Lbs. 67,200 177,387 335,541 6,305	224 620 1,428 26
Live Stock: **Ilorned Cattle:** British West Indies	No. 291	1,212	Total		2,298
Goats: British West Indies	No. 1.534	457	Syrup: British West Indies	Gallons, 10,421	382
Pigs : British West Indies	.Vo. 1,182	602	Turtle Shell : United Kingdom	Lhs. 563	472
Molasses: British North America	Gallons, 6,639	198	Vegetables and Fruit (Fresh), including Nuts: United Kingdom British West Indies Other British Possessions	_	24
Oil: Whale: United Kingdom British West Indies British Guiana	Gallons, 28,691 1,263 40	1,099 48 3	British West Indies Other British Possessions Total		2,280 6 2,310
Total	29,994	1,150	TOTAL VALUE OF ALL ARTICLES OF DOMESTIC PRODUCE EXPORTED	£36,78	35

⁽a) Only ${\it Muscovado}$ sugar (domestic produce) was exported.





No. 15.—RATES and AMOUNT of CUSTOMS DUTIES LEVIED on PRINCIPAL DUTIABLE ARTICLES [MPORTED, and on all DUTIABLE ARTICLES EXPORTED, during the Year ended 31st March, 1904.

Pa	RINGIPA	r Dû	TIAB	LE ART	loles.		1	RATES OF DUTY LEVIED DURING THE YEAR ENDED 31ST MARCH, 1904 (a).	Amount Received.
	I	MPOR	r Du	TIES.					
Bacon and Hams Beef and Pork, Sale	 ted or C	 ured)	 oer Bar	 ret (no	 t abo	per Lb. re 200 Lbs.)	s. d. 0 1 10 0	£ 36 362
Beer, Ale, and other				•••	`		{}	In bottle, 1s. per doz. qts.; In wood, 15s. per hogshead.	} 59
Bread Butter		•••	 				per Barrel per I.b.	1 0 0 1	115 143
Fish, Smoked, Dried Flour, Wheat Grain: Rice	··· .	••	•••			•••	per 100 Lbs. per Barrel	4 0	205 1,749
		•••	 	•••	•••		per 100 Lbs. per Gallon per Lb.	$\begin{array}{cccc} 1 & 0\frac{1}{4} \\ 0 & 2\frac{1}{4} \\ 0 & 0\frac{1}{4} \end{array}$	179 374 307
Spirits (excluding 1	•					1	per proof Gallon (b)	Brandy and Whisky, 7s. 6d.; Rum, 5s. 6d.; Other, 6s. 6d.	} 757
Sugar: Muscovado,	Crystal	lized a	ınd I	Refined		p	er 100 Lbs.	Muscovado, 1s. 6d.; Crystal- lized, 3s.; Refined, 4s., to 8th August, 1903, then all kinds, 1s. 9d.	105
Textile Fabrics		•••					}	Sail-cloth, Free; Other, 10% ad val.	1,478
Tobacco: Unmanufacture		•••					per Lb.	0 9	1,181
Manufactured Cigars and Cigar		•••	•••	•••	•••	•••	"	Long Cigars, 1s.; Other, 3s.	165 59
Wines Wood and Timber :		•••	•••	•••	•••	•••	{	Champagne, per reputed quart bottle, 1s.; Other, 25% ad val.	} 116
Pitch Pine Spruce and Whi		•••			:::	/	er 1,000 Feet	5 0 Shooks, Hoops, Staves, and	155 167
All Other		•••						Headings, and Empty Barrels, &c., Free; Shingles, 2s. per 1,000; Other, part 12s 6d, per 1,000 feet, and	152
Amount of "Additi	ional Di	uty" ((a)				[12s, 6d. per 1,000 feet, and part 10% ad cal.	1,011
1	OTAL A	Амои	ST 0	г Ост	Y REC	CIVEI	ON ALL AI	cticles Imported	11,119
	an de la composita de	AR	LICPI	×	_3			RATES OF DUTY LEVIED FOR GENERAL PURPOSES.	1
	I	EXPOR	T D	UTIES.					
Arrowroot and all	Starch	es				•••	per 200 lbs.	6d.	ΊÌ
Cocoa	•••	•••		•••		•••	per cwt.	3d.	(c) 611
Cotton	•••	•••	•••		•••	•••	"	3 <i>d</i> .	IJ

(a) With an additional duty of 10% on all dutiable articles imported during the Year ended 31st March, 1904.
 (b) No allowance for under proof.
 (c) Amount paid into the Treasury during the year ended 31st March, 1904.
 (d) The collection of the export duties imposed for "Immigration purposes" has been suspended from March 19th, 1900.

No. 16.—Amount Deposited in and Withdrawn from the Government Savings Bank in each of the Years ended 31st December, 1901 and 1902, and during the Year ended 31st March, 1904, with the Number of Depositors and Total Amount standing to their Credit at the end of those Years.

	Y		AMOUNT	
YEARS.	NUMBER OF DEPOSITORS AT THE END OF THE YEAR.	Deposited.	Withdrawn.	Standing to Credit of Depositors at end of Year (including Interest credited).
1901 (Year ended 31st December)	849	£ 4,706	£ 6,015	£ 9,487
1902 ,, ,,	992	8,781	6,500	11,975
1903-4 (Year ended 31st March)	987	6,587	6,171	12,653

21405 - 1

No. 17.—ESTIMATED NUMBER of LETTERS, &c., DEALT with in each of the Years ended 31st December, 1901 and 1902, and during the Year ended 31st March, 1904.

Delivery.	Years.	LETTERS AND POST CARDS.	PARCELS.	NEWSPAPERS AND OTHER ARTICLES.
Internal	1901 1902 1903-4 1901	No. (a) 28,003 (a) 24,398 (a) 38,227 156,061 174,862	No. 448 374 231 1,633	No. 9,466 7,040 14,459 35,909 46,014
External (from and to places abroad)	1903-4	161,299	1,719	47,242
TOTAL {	1901 1902 1903-4	184,061 199,260 199,526	2,081 2,044 1,950	45,375 53,05 4 61,701

Note.—There were 14 Post Offices open in the Colony in 1901, 15 in 1902, and 14 in 1903-4.

(a) Including packet letters transmitted through the Inland Post.

No. 18.—Number of Money Order Offices and Amount of Money Order Transactions between the Colony and Places Abroad in each of the Years ended 31st December, 1901 and 1902, and during the Year ended 31st March, 1904.

	Number of Money	AMOUNT OF M	IONEY ORDERS
Years.	ORDER OFFICES.	Issued.	PAID,
1901 (Year ended 31st December) 1902 ,, ,, 1903-4 (Year ended 31st March)	5 5 6	£ 4,226 4,171 4,400	£ 3,617 4,527 4,229

No. 19.—Average Prices of Various Articles of Use or Consumption in each of the Years 1901, 1902, and 1903.

			AVERAG	E PRICES.
	ART	IOLES.	1901.	1902 and 1903
Wheaten Flour Wheaten Bread Horned Cattle Horses Sheep Goata Swino Milk Butter, Fresh , Salt Cheese Beef Mutton Pork Rice Coffee Tea Sugar (crushed, Salt (coarse) Wine Brandy Bear Tobacco (ordinar		per Barrel of 196 Lb per Lb Each	ct 0 0 2\\ 5 0 0 0 \\ 100\text{lot} \tag{0.00} \\ 0 12 0 \\ 0 5 0 0 \\ 1 5 0 0 \\ 1 5 0 0 \\ 1 5 0 0 \\ 1 3 \\ 0 0 7 \\ 6d\tag{0.00} \tag{0.00} \\ 0 0 0 \\ 1 \\ 3 \\ 16 \\ 1 \\ 3 \\ 16 \\ 1 \\ 3 \\ 16 \\ 3 \\ 16 \\ 3 \\ 16 \\ 3 \\ 16 \\ 3 \\ 16 \\ 3 \\ 16 \\ 7 \\ 0 \\ 0 \\ 0 \\ 1 \\ 3 \\ 16 \\ 1 \\ 3 \\ 16 \\ 1 \\ 3 \\ 16 \\ 1 \\ 3 \\ 16 \\ 1 \\ 1	### ##################################



WEST INDIES:-ST. VINCENT.

No. 20.—Average Rates of Wages for various Descriptions of Labour in each of the Years 1901, 1902, and 1903.

Descriptions of Labour.	RATES OF WAGES.
DESCRIPTIONS OF IMBOUR.	1901 and 1902. 1903.
Domestic, Ordinary	11. 0s. 10d. to 21. 1s. 8d.
Trades: Carpenters, Masons, Blacksmiths, Coopers, &c per B	

No. 21.—Abstract of Meteorological Observations taken at Botanic Gardens (203 feet above sea-level) in each of the Years 1902 and 1903.

			Тез	IPERATURE C	of the Air	IN THE SHA	ADE AT 9 A.M	M.	Ratu	FALL.
Mont	HS.			1902.			1903.		***************************************	
			Absolute Maximum.	Absolute Minimum,	Mean.	Absolute Maximum.	Absolute Minimum,	Mean.	1902.	1903.
January			Deg. Fah. 81.5	Deg. Fah. 68.5	Deg. Fah. 77·7	Deg. Fah. 83.0	Deg. Fah. 69 [.] 0	Deg. Fah. 78'4	Inches. 4.96	Inches. 8:35
February			82.0	66.2	77:3	82.5	71.0	77:3	2.35	3.97
March			88:5	68.0	78.1	84:5	61.0	78·0	2.02	4.41
April			83.2	72.0	79.6	85.0	- 69•0	79.7	4.30	4.22
May			86.0	72:0	80.2	85.2	72.0	80.7	13-27	3-99
June			81.5	73.5	80·1	S5·5	72.0	80.3	12:30	8:37
July			84.0	73.0	80.1	85.0	69.5	79.7	9-07	14-17
August			86.0	73.0	80.8	85.2	71.0	80.0	12-93	17:88
September	• - •		86.5	72.5	80.7	86.5	70.0	80.2	13-68	5.73
October			85.5	71.0	80.4	85.0	71.0	81.0	9.96	19.81
November			81.2	72.0	80:3	86.0	71.0	80.8	15.78	4.90
December	•••	•••	84.0	71.0	79.0	81.2	70.0	81.0	7 75	5:59
F or тн	e Ye	AR	86.2	66.5	79.5	86.2	64.0	80.0	108:37	101.45

WEST INDIES: -BARBADOS.

No. 1.—Area, and Population of each Colour and Sex, according to the Census taken in the Year 1891, and as estimated on 1st April, 1901, and 31st December, 1903.

				Population	۲.		
AREA.	YEARS.	WHITE.		TOTAL.			
			Coloured.	Males.	Females.	Тотаь.	
Square Miles.	1891 (Census) 1901 (Estimated) (a) 1903 ;	16,050 Not separa	166,817	81,657 88,200 89,829	101,210 107,388 108,963	(b) 182,867 195,588 198,792	

- (a) No Census was taken in 1901, in order to save the expense that would have been incurred.(b) Inclusive of 561 persons on board ships in harbour. Number of aliens and resident strangers not returned.

No. 2.—Number of Births, Burials, and Marriages in each of the Years 1901, 1902, and 1903.

YEAR	s.	Births.	Burials.	Marriages.
1901	'	7,221	5,762	1,043
1902		6,503	5,532	861
1903	,	7,409	3,929	944
Ì			ı	

No. 3.—Number of State-Aided or Endowed Schools of Various Kinds, and Total Number of Scholars on the Rolls and in Average Attendance, in each of the Years 1901, 1902, and 1903.

YEARS.	CLASS	or Sc	HOOLS.			Number of	TOTAL NUMBER OF SCHOLARS ON THE ROLLS AT	AVERAGE ATTENDANCE OF SCHOLARS.			
	1					Schools.	THE END OF THE YEAR.	Males.	Females.	TOTAL	
	Elementary : Church of Eng	gland		•••		134	18,254	5,526	4,988	10,514	
	Wesleyan					19	3,031	900	758	1,658	
	Moravian	•••		•••	1	16	2,375	776	695	1,375	
901	Total			j	:	169	23,660	7,202	6,345	13,547	
	Higher : 2nd Grade					6	231	181	50	231	
	1st Grade and	Colleg	es (a)			3	316	197	119	316	
l	Total					9	547	(b) 378	·(b) 169	(b) 547	

(a) Exclusive of Codrington Theological Training College.
(b) These figures represent the number of scholars on the rolls at the close of the year. The number of scholars in average attendance cannot be given.

No. 3.—NUMBER of STATE-AIDED or ENDOWED SCHOOLS of VARIOUS KINDS, and TOTAL NUMBER OF SCHOLARS on the ROLLS and in AVERAGE ATTENDANCE, in each of the Years 1901, 1902, and 1903—continued.

YEA	rs.	Class of Sc	HOOLS		Number of	TOTAL NUMBER OF SCHOLARS ON THE ROLLS AT	Ave	RAGE ATTEND OF SCHOLARS.	
				1	Schools.	THE END OF THE YEAR.	Males.	Females.	Тотањ
		Elementary : Church of England		 	133	17,782	5,361	4,887	10,248
		Wesleyan		 •••	19	3,046	924	788	1,712
		Moravian	•••	 	16	2,356	749	590	1,339
1902		Total		 	168	23,184	7,034	6,265	13,299
		Higher: 2nd Grade		 	6	247	201	46	247
	ļ	let Grade and Colle	ges (a)	 	3	278	178	100	278
	ł	Total		 	9	525	(b) 379	(b) 146	(b) 525
	ſ	Elementary : Church of England		 	132	19,496	6,154	5,666	11,820
]	1	Wesleyan		 	19	3,055	1,082	708	1,790
	İ	Moravian		 	16	2,317	765	612	1,977
1903	}	Total		 	167	24,868	Š,001	6,986	14,987
		Higher: 2nd Grade	•••	 	6	277	230	47	277
		1st Grade and Colle	ges (a)	 	3	305	188	117	305
	\(Total		 	9	582	(b) 118	(b) 164	(b) 582

No. 4.—Number of Persons Apprehended or Summoned, Convicted, and Acquitted in each of the Years 1901, 1902, and 1903.

Number of Perso	ns Af	PREHENDED	or Summon	ED			$\dots \begin{cases} 1901 \\ 1902 \\ 1903 \end{cases}$	16,351 16,460 14,804
				Number o	of Persons C	ONVICTED.		NUMBER OF
	1	YEARS.	For Prædial Larceny.	For other Offences against Property.	For Offences against the Person.	For Other Offences.	Тотаь.	PERSONS ACQUITTED OR DISCHARGED
		1901	1,298	1,681	3,464	5,397	11,843	4,347
In Inferior Courts	}	1902	1,128	1,550	3,533	5,474	11,685	4,593
	l	1903	955	1,198	3,577	4,386	10,416	4,246
	ſ	1901	_	57	82	14	103	33
In Superior Courts	}	1902	_	71	23	23	117	54
	- {.	1903		56	31	7	94	(a) .46

(a) Including one person found to be insane.

⁽a) Exclusive of Godrington Theological Training College.
(b) These figures represent the number of scholars on the rolls at the close of the year. The number of scholars in average attendance cannot be given.

No. 5.—Total Gross Amount of the Public Revenue and Expenditure in each of the Years ended 31st March, 1902, 1903 and 1904.

	1902.	1903.	1904.
	Ye	ars ended 31st Ma	rch.
REVENUE (a)	£ 179,972 175,350	£ (c) 161,585 (c) 194,346	£ 181,853 176,310

⁽a) Exclusive of Loans raised.
(b) Inclusive of payments into the Sinking Fund.
(c) Exclusive of an Imperial grant of £80,000 in aid of Plantations, and advances therefrom.

No. 6.—Gross Amount of the various Branches of Public Revenue and Expenditure during the Year ended 31st March, 1904.

BRANCHES OF REVENUE.	GROSS AMOUNT.	BRANCHES OF EXPENDITURE.	GROSS AMOUNT
Customs:	£	The Governor	£ 2,960
Import Duties	. 99,165	Colonial Secretary, Treasurer, Auditor- General, and Registration Office	4,972
Tonnage Dues	7,254	Customs (including drawbacks)	7,671
Port and Harbour Dues		Post Office	9,038
Warehouse Rent, &c	. 625	Harbour Master's Department, includ-	1,341
Excise Duty on Rum	. 27,288	ing Lighthouses } Fire Brigade	1,097
Licenses	4,207	Lagislatura	051
Police Tax on Land and Houses	. 3,743	Indiain	
Fees and Fines of Court	1,483	Deline	12,720
Fees of Office	. 1,531		22,027
Post Office	. 6,341	Prisons and Reformatory	7,725
Special Receipts	. 2,286	Ecclesiastical	10,864
Interest	. 3,092	Education	16,488
Waterworks Department	10,452	Medical and Hospitals	17,669
Reimbursements in Aid		Pensions and Allowances	7,802
Market Receipts	. 846	Interest and Sinking Fund (a)	2,737
•		Works and Buildings	4,769
Agricultural grant-in-am	-,	Waterworks Department	25,815
Miscellaneous	606	Subsidies and Grants (Telegraphs,) Military, Agriculture, Roads, &c.)	10,665
	†	Market Expenses	647
		Printing and Stationery	1,139
	1	Chemistry and Agricultural Science	1,696
		Department of Agriculture	1,834
	į	Public Library	514
		Miscellaneous	3,139
		(Pamer	176,310
Тотаг	181,853	10тли	170,010
	(12-12-12-12-12-12-12-12-12-12-12-12-12-1	Payment to Colonial Bank on account a of Temporary Loan	6,000
T. A. Galanti Dani	n	Advances under the "Plantations in Aid "Act	39,192
Loan from Colonial Bank	3,500	Expenditure from Loans	6,595

⁽a) Exclusive of Interest and payments in the Sinking Fund on account of the Waterworks Loan of £375,000, included under "Waterworks Department."

No. 7.—AMOUNT of Public Debt outstanding on 31st March of each of the Years 1902, 1903, and 1904, with the Rates of Interest payable thereon.

Rates	or In	TERES	т.	,	Purposes for v	vii i ci		Amount of Public Debt outstanding on 31st March.			
					Raised.			1902.	1903.	1904.	
31 per cent.				•••	Water Works			£ 375,000	£ 375,000	£ 375,000	
— (a)		•••	•••		Public Works, &c.	•••		8,900	8,900	h	
— (b)		•••	•••	•••	" "	•••	••• ,	2,850	2,850	50,600	
— (c)	•••	•••	•••	!	37 37			11,750	11,750	5 50,600	
4 per cent.	•••	•••	•••	•••)))'	•••	•••	30,100	30,100	[†] .	
					TOTAL		,	128,600	128,600	425,600	

Note.—The nominal value of the Sinking Funds was £53,530 at 31st March, 1902, £60,556 at 31st March, 1903, and £57,978 at 31st March, 1904,

(a) The average rate of interest was £3 13s. 84d.

(b) The average rate of interest was £3 8s. 9d.

(c) The average rate of interest was £3 17s. 114d.

No. 8.—Number and Tonnage of British and Foreign Vessels Entered and Cleared in each of the Years 1901, 1902, and 1903.

		ENT	ered.			CLEARED.							
YEARS.	BRITISH	. For	EIGN.	To	ral.	Bur	risu.	Fon	eign.	Тот	AL.		
	Vessels. To	ons. Vessels.	Tons.	Vessels.	Tons.	Vessels.	Tons.	Vessels.	Tons.	Vessels.	Tons.		
1901	966 663	3,029 119	75,572	1,085	738,601	961	663,810	117	73,755	1,078	737,565		
1902	796 661	,615 71	46,417	\$67	708,062	801	661,449	71	46,821	878	711,273		
1903	830 636	5,711 82	58,120	912	691,831	827	636,891	79	56,681	906	693,572		

No. 9.—Number and Tonnage of Sailing and Steam Vessels of each Nation Entered and Cleared during the Year 1903.

					ENTH	ERED.					CLEA	RED.		
NATION OF VESS		•	SAIL	ING.	STI	AM.	To	ral.	SAIL	ING.	STI	EAM.	Total.	
¥ III			Vessels.	Tons.	Vessels,	Tons.	Vessels.	Tons.	Vessels.	Tons.	Vessels.	Tons.	Vessels.	Tons.
British	•••		494	37,861	336	598,850	\$30	636,711	491	38,041	336	598,850	827	636,891
Ru-sian			4	1,395	-		4	1,395	3 ;	1,136	-	-	3	1,130
Norwegian	•••		1	2,586	15	16,050	19	18,636	3 ;	1,950	15	16,050	18	18,000
Danish	•••		2	397	1	1,552	3	1,949	2 ,	397	1	1,552	3	1,949
German		•••	_		ı	1,822	1	1,822	- 1		1	1,822	1	1,822
Dutch			21	1,757	! _	_	21	1,757	21	1,757	_	- 1	21	1,757
Belgian			-	_	1	1,653	. 1	1,653	-	_ '	1	1,653	1	1,653
French			2	488	_	-	2	188	2	488	-	-	. 2	188
Italian			1	3,728	11	22,428	18	26,156	1	3,728	14	22,128	18	26,156
Austro-Hui	ngaria	n	1	360	_	_	1	360	ı	360		_	ı	360
American ((J.S.)		s	3,259	1	615	9	3,904	7	2,715	1	645	8	3,360
Тотац	•••		543	51,831	369	643,000	912	694,831	537	50,572	369	643,000	906	693,57

No. 10.—Number and Tonnage of British and Foreign Vessels Entered and Cleared from and to each Country, with Cargoes and in Ballast, during the Year 1903.

Communication		WITH C	Argoes.			In Ba	LLAST,		With C	Argoes	and in B.	ALLAST
COUNTRIES FROM AND TO WHICH ENTERED AND CLEARED.	Brit	risii.	Fori	eign.	Brit	ish.	Fori	eign.	BRI	rish.	For	EIGN.
	Vessels.	Tons.	Vessels.	Tons.	Vessels.	Tons.	Verrels.	Tons.	Vessels.	Tons.	Vessels.	Tons
						ENT	ERED.					
United Kingdom	108	223,583	7	2,861	_	_	·		108	223,583	7	2,86
British Possessions: West Africa (a) South Africa (a) St. Helena	=	_	=	<u></u>	1 1	361 199	_ _ 3	2,289	_ i	361 199	- 3 1	2,25 11
British North } America British West Indies British Guiana		42,049 176,403 53,168	1 19 2	279 10,975 2,342	- !!	 8,599 9,758	- - 2	137	65 354 153	42,019 185,002 62,926	1 21 2	27 11.11 2,31
Foreign Countries: Dutch Guiana France French Guiana Madeira Austria-Hungary United States Foreign West Indies Brazil	18 18 18 18 19 19 19 19	256 1,016 — 71,033 1,758 10,513	- - - 1 21 8 2	1,013 495 	- - 2 1 - - - 29	215 199 —		 1,059 863	20 1 17 25 51	256 1,231 199 71,033 1,758 48,114	- 27 - 1 24 9 4	1,01: 49: 36: 26,50: 6,41: 4,33:
TOTALS OF BRITISH AND OF FOREIGN.	771	609,779	74	53,772	56	26,932	8	4,318	830	636,711	82	58,12
TOTAL Vessels		663,	848 551		v ap	31,	61 280			694	912	
;						CLEA	RED.					
United Kingdom	39	97,124	_	_		_	_	_	39	97,124	_	-
British Possessions: British North America British West Indies British Honduras British Guiana	72 385 	31,617 302,245 83,977	 20 9	12,955 10,299	5 -28 -22	4,679 7,328 	- 7 1	4,016 399	77 413 — 165	39,296 309,573 89,254	- 27 1 9	16,971 399 10,299
Foreign Countries: Dutch Guiana France French Guiana Spain United States Foreign West Indies Mexico Brazil	10 2 27 - 12 30 - 3	11,518 2,081 1,539 	- - 10 9		= - 11 -11	= 256 3,103 1,777	s ₉ 1	5,351 3,328 273	10 2 27 1 49 41 ———————————————————————————————	11,518 2,084 1,539 256 75,275 5,363 5,609	18 18 18	29: 20,00: 8,32: 27:
"Whaling" TOTALS OF BRITISH AND OF FOREIGN.	753	611,471	<u>-</u>	43,194	74	22,120	1 27	13,487	- " 827	636,891	79	11 56,68
TOTAL { Vessels Tons		657,	805 665			35	101 ,907		<u> </u>	69:	906 3,572	

Note,—Bridgetown is the only port of entry or clearance within the Colony,

⁽a) So described in the original returns.

No. 11.—TOTAL VALUE of the IMPORTS and EXPORTS of MERCHANDISE and of BULLION and SPECIE in each of the Years 1901, 1902, and 1903.

					Imports.			Exports.	
	YEARS	3.		Merchandise,	Bullion and Specie.	Тотаі.	Merchandise,	Bullion and Specie.	Total.
				£	£	£	£	£	£
1901	•••	•••	··· ,	1,021,680		1,021,680	913,208	36,967	950,175
1902	•••	•••	•••	867,729	4,950	872,679	571,395	18,067	592,165
1903	•••	•••		821,558	60	821,618	543,715	9,176	552,891
							1		

No. 12.—Total Value of Imports and Exports (including Bullion and Specie) from and to Each Country, distinguishing the Exports of Domestic and other Produce, during the Year 1903.

					Exports.	
Countries,			Imports.	Produce of Barbados.	Produce of other Countries.	TOTAL.
United Kingdom			£ 362,250	£ 13,372	£ 13,300	£ 26,672
British Possessions : British South Africa			6	_		
Southern Nigeria Protectorate	•••		. –	250	174	421
St. Helena			1,920	_	! - :	
British North America		•••	. 78,177	135,339	116	135,455
Bermuda			425	_		
British West Indies	•••		43,192	10,829	60,917	71,746
British Guiana	•••	•••	28,355	5,321	32,385	37,706
Total Buitish Possissions	•••		152,131	151,739	93,592	215,331
TOTAL BRITISH EMPIRE	•••		514,384	165,111	106,892	272,003
Foreign Countries:	•••	•••	1	_		
Java			i l			_
Dutch Guiana		•••	817	19	1,415	1,434
France	• • • •	•••	3,430	405	1,368	1,773
French Guiana	•••		1,470	1,209	11,285	15,494
Madeira			282	-		_
Austria-Hungary			136			_
United States	•••	•••	291,459	252,314	2,355	254,669
Foreign West Indies			9,331	782	6,736	7,518
Brazil			104		- !	_
Venezuela	•••		200		-	_
TOTAL FOREIGN COUNTRIES			807,234	254,729	26,159	280,888
TOTAL	•••	•••	821,618	419,840	133,051	552,691

No. 13.—QUANTITIES and VALUE of PRINCIPAL ARTICLES (including BULLION and SPECIE) IMPORTED from VARIOUS COUNTRIES during the Year 1903.

ARTICLES, AND COUNTRIES WHENCE IMPORTED.	Quantities.	Value.	ARTICLES, AND COUNTRIES WHENCE IMPORTED.	Quantities.	Value.
Arrowroot, Tous - les-	,,		Coffee :	Lbs.	£
mois, and all other Starches:	Lhs.	£	United Kingdom British West Indies	231 190,114	6 4,978
United Kingdom	56		Other British Possessions	227	´ 6
British West Indies British Guiana	471,665 26	3,538	United States Other Foreign Countries	72,601 17,341	1,815 433
Foreign Countries	12,202	92			7 020
Total	483,919	3,630	Total	289,514	7,238
Beer (see "Malt Liquor").	Ī		Corn and other Meal (ex- cept Oilmeal):		
Books, Printed (including	,		United Kingdom Lbs. British Posses- Barrels	10,036	63
Maps and Charts):				36	23
United Kingdom British Possessions	=	5,031 332	United States Barrels Lbs.	29,093 23,429	18,183 146
United States		212	1.00.	20,123	
Total		5,578	Total { Barrels Lhs.	29,129 33,165	18,206 209
Boots and Shoes:			Cotton Linen Silk and		~
United Kingdom	- '	5,657	Cotton, Linen, Silk, and Woollen Manufac-		
British Possessions United States	= !	320 3,873	tures : (b) United Kingdom	_	134,630
Other Foreign Countries		2	British Possessions	_	960
Total		9,852	United States Other Foreign Countries,		5,698 25
Bread and Biscuits:	Lbs.	an and an and an an an an an an an an an an an an an	Total	-	111,313
United Kingdom	\$26	5			
British Possessions French Guiana	141,680 1,500	921 10	Drugg and Chemicals		
United States	2,199,895	14,299	Drugs and Chemicals : United Kingdom	_	3,482
Total	2,313,901	15,235	British Possessions	-]	183 3,199
Total	2,515,501	10,233			<u></u>
Butter and its Sub-		•	Total	_	6,866
stitutes : United Kingdom	Lbs.	9,336	Forthonous China		
British Possessions	190,012	599	Earthenware, China, Glass, and Glassware		
United States Other Foreign Countries	199,184 108	4,513 3	(including Bottles of all		
•		.,	kinds): United Kingdom	_	4,591
Total	403,505	14,481	British Possessions	- ;	1,172 919
			United States Other Foreign Countries	_	23
Carriages and Carts:	· · · · · · · · · · · · · · · · · · ·		Total		6,708
United Kingdom British Possessions	' = '	109 185	10001		17,100
United States	_ '	1,190		+	
Foreign West Indies	<u>. </u>	2	Fish: Dried, Salted, or Smoked:	Quintals.	
Total	-	1,486	United Kingdom	6	
	إحب عبسع	-	British North America British West Indies	20,370 268	19,35: 254
Cement:	Barrels.		United States	16,142	15,620
United Kingdom Foreign Countries	6,893 10	2,585 4	Other Foreign Countries	12	
Total	6,903	2,589	Total	37,098	35,214
		-1			
Charcoal: British Guiana	Bags. 80,403	10.001	Pickled :	Barrels.	2,240
Other British Possessions	315	12,061 47	British North America Other British Possessions	2,565 142	120
Total	80,718	12,108	Foreign Countries	1,004	88:
		* · · · · · · · · · · · · · · · · · ·	Total	3,711	3,248
Coal, Coke, and Patent					
Fuel: United Kingdom	Tons. 10,132	15,198	Cured, Tinned, or Canned:	!	
British Possessions	1111	166	United Kingdom	- 1	581
United States Other Foreign Countries	8,903 70	13,354	British Possessions United States		198 1,158
			-		
Total	(a) 19,239	28,858	Total	, ,	1,937

(a) Sia in original.(b) No further sub-division of the Textiles can, it is stated, be given.

No. 13.—QUANTITIES and VALUE of PRINCIPAL ARTICLES (including Bullion and Specie) Imported from various Countries during the Year 1903—continued.

ARTICLES, AND COUNTRIES WHENCE IMPORTED.	Quantities.	Value.	ARTIGLES, AND COUNTRIES WHENCE IMPORTED.	Quantities.	Value.
Flour (Wheat and Rye): United Kingdom	Barrels.	£ 23	Iron Manufactures-cont.		£
British North America	3,217	2,922	Nails, Spikes, Rivets, and Clinches:	Lhs.	
Other British Possessions United States	185 19,206	166 11,286	United Kingdom British Possessions	114,970	1,150
Foreign West Indies		1	United States Foreign West Indies	3,797 193,303 150	1,933 1
Total	52,665	47,398	Total	312,220	3,122
Cruit and Vegetables:					
Fruit and Vegetables: Dried or Preserved:	ł		(See also " Hardware and Cutlery" and "Ma-		
United Kingdom British Possessions	= !	$\frac{3,325}{282}$	Cutlery" and "Ma-	1	
Foreign Countries	- 1	920	emmery.	ì	
Total		4,527		1	
1		3.76.7	Lard and its Compounds:		
			Foreign West Indies United States	Lbs.	
Fresh: United Kingdom	;	1,045		334,102	5,023
British North America	- 1	1,109	Total	334,106	5,023
British West Indies Other British Possessions	= 1	2(065 391		,100	*******
Foreign Countries	- 1	616			~
Total		5,256	Leather, Dressed and Undressed:	j	
		\$	United Kingdom	- 1	6,100
Frain :	•		British Possessions United States	= 1	6 502
Oats:	Lbs.				
United Kingdom	1,898	6 1,011	Total	- 1	6,903
British North America Other British Possessions	311,055 78,190	253	1		-
United States	3,618,372	11,857	Linen Manufactures (ecc	1	
Total	4,039,815	13,129	under "Cotton, &c.").		
			Live Stock:	:	
Rice: United Kingdom	L.h	23,850	British Possessions	No. 72	***
British West Indies	1,336,344 2,228,019	12,254	Foreign West Indies	151	756 4,736
British Guiana	1.160	23 131		523	
Foreign Countries	23,766		Total	020	5,492
Total	6,592,289	36,258			
			Horses: United Kingdom	.Yo. 1	25
			British West Indies	93	1,479
Other: United Kingdom	Lbs. 101,366	100	Other British Possessions United States	77	350
British Possessions	186.831	736	Foreign West Indies	23	1,871 161
United States	1,113,662 260	13,066 1		208	2 686
Other Foreign Countries			Total	208	3,886
Total	4,705,122	14,203	, v .		
		· • : , · • · ·	Mules: United States	No. 206	1,635
Hardware and Cutlery:		10 =00	Foreign West Indies	4	48
United Kingdom British Possessions	= 1	13,782 238	Total	210	4,683
United States Other Foreign Countries	-	3,653 70			
			Machinery:	- +	
Total	- !	17,743	United Kingdom	- (5,702
	i		British Possessions United States		1,770 712
Hats and Bonnets:	į	p + 1 m	m1		
United Kingdom British Possessions	-	6,547 49	10011	-	8,181
Foreign Countries		230			•
Total		6,876	Malt Liquor (including Cider and Perry):	1	
		·	United Kingdom Illids.	1,387	4,161
Iron Manufactures:			British Posses Hhds.	8,258	2,994 13
Hoops, Bars, and Rods:	Lbs.		sions Doz. Qts.	593	215
United Kingdom	515,279	1,675	Foreign Coun- (Illula.	7 235	20 83
British Possessions United States	9,580 3,119	31 10	tries \ Doz. Qla.		·
Total		1,716	Total { Hhds. Doz. Qts.	1,399 9,086	4,196 3,294
n en libba	527,978	1,710	(100. 000	2,000	20 ساران

No. 13.—QUANTITIES and VALUE of PRINCIPAL ARTICLES (including BULLION and SPECIE) IMPORTED from VARIOUS COUNTRIES during the Year 1903—continued.

ARTICLES, AND COUNTRIES WHENCE IMPORTED.	Quantities.	Value.	Articles, and Countries whence Imported.	Quantities.	Value.
Manures and Fertilizers: Cubic Nitro (Nitrate of Soda):	Tons.	£	Pollard and Bran : British Possessions Foreign West Indies	Lbs. 1,760 250	£ 3
United Kingdom United States	49 79	634 1,027	United States	2,399,979	5,400
Total	128	1,661	Total	2,401,989	5,404
Sulphate of Ammonia: United Kingdom British North America Other British Possessions	Tons. 1,794 970 6	26,910 14,550 93	Silk Manufactures (see under "Cotton, &c."). Soap:	Lbs.	10.000
Total	2,770	41,553	United Kingdom British Possessions United States	1,375,560 9,606 252,063	10,030 70 1,838
Other:	Tons.		Total	1,637,229	11,938
United Kingdom British North America Foreign West Indies United States	2,034 64 2,325 180	11,690 353 2,441 988	Spirits: Brandy, Whiskey, Liqueurs, and Cordials:	Gallons,	
Total Meat (Beef, Pork, Bacon,	4,603	(a) 15,472	United Kingdom British Possessions Foreign Countries	14,859 604 551	5,758 234 214
or Hams), Salted or Pickled: United Kingdom	Lbs. 71,129	1,498	Total	16,014	6,206
British North America Other British Possessions United States Other Foreign Countries	85,174 12,061 2,446,582 604	1,631 224 43,508 11	Gin: United Kingdom British West Indies Foreign Countries	Gallons. 7,469 130 156	747 13 16
Total	2,615,550	46,872	Total	7,755	776
Meat, Preserved: United Kingdom British Possessions United States	_	161 26 1,337	Sugar : Refined :	Lbs. 101,545	1,960
Total	_	1,524	United Kingdom British Possessions Foreign Countries	39,382 49,731	1,269 492 622
Oils : Cotton Seed : United States	_	8,768	Total	190,658	2,383
Petroleum: British West Indics United States	Gallons. 50 358.878	7,477	Dry: British Guiana	Lbs. 1,240,980	7,756
Total '	358,928	7,478	m	71.	
Whale: St. Helena	Burrels. 480	1,920	Tea.: United Kingdom British Possessions United States	Lbs. 48,475 529 177	3,030 31 11
Other: United Kingdom British Possessions Foreign West Indics	<u>-</u>	1,928 589 17	Total	(6) 49,151	3,072
United States		1,250 3,784	Tobacco: Leaf and Manufactured, including Snuff: United Kingdom	<i>I.bs.</i> 17,009	708
Oilmeal and Oil Cake: British Guiana	Lbs. 24,600	74	United Kingdom British Possessions United States	15,040 69,147	252 1,425
United States Total	3,124,523	9,300	Total	101,196	2,385
Paper and Stationery: United Kingdom British Possessions United States Foreign West Indies		4,220 137 2,429	Cigars, Cheroots, and Cigarettes: United Kingdom British West Indies Foreign Countries	Lbs. 2,095 1,498 451	1,362 974 293
Total		6,787	Total	4,044	2,629

(a) Exclusive of £9, the value of Bones, Horns, and Dried Blood.
(b) Sic in original.

No. 13.—Quantities and Value of Principal Articles (including Bullion and Specie) Imported from various Countries during the Year 1903—continued.

ARTICLES, AND COUNTRIES WHENCE IMPORTED.	Quantities.	Value.	ARTICLES, AND COUNTRIES WHENCE IMPORTED.	Quantities.	Value.
Wine: United Kingdom British Possessions Foreign Countries	Gallons. 14,089 876 2,850	£ 3,362 170 466	Wood and Timber—cont. Shingles: British North America Other British Possessions	Pieces. 8,779,450 923,950	£ 5,048 531
Total	17,815	3,998	United States	92,200	53
Wood and Timber:	<i>C</i>		Total	9,795,600	5,632
Wood for Eucl: United Kingdom British West Indies British Guiana Other British Possessions Foreign Countries	Cords. 24 3,557 2,388 11 143	24 3,557 2,388 11 143	Staves : British North America United States	Pieces. 561,620 1,253,445	7,863 17,548
Total	6,123	6,123	Total	1,815,065	25,411
Hemtoch, Birch, Beech, White Pine, Pitch Pine, and Spruce Lumber: United Kingdom British North America Other British Possessions United States Other Foreign Countries	Feet. 2,000 4,464,620 .17,325 334,777 4,600	8 17,859 69 1,339 18	Woollen Manufactures (see under "Cotton, &c.").	-	-
Total	4,823,322	19,293	Bullion and Specie Specie : Gold:		
Hoops (Coiled or Straight): United Kingdom British North America	Pieces. 237,240 78,936	988 329	British West Indies	-	60
France Total	1,139,376	4,747	TOTAL VALUE OF ALL ARTICLES IMPORTED (INCLUDING BULLION) AND SPECIE)	£821	618
*					

No. 14.—QUANTITIES and VALUE of PRINCIPAL ARTICLES of DOMESTIC PRODUCE EXPORTED to VARIOUS COUNTRIES during the Year 1903.

ARTICLES, AND COUNTRIES TO WHICH EXPORTED.	Quantities.	Velue.	ARTICLES, AND COUNTRIES TO WHICH EXPORTED.	Quantities.	Value.
Cotton, Raw: United Kingdom	Lhs. 5,050	£ 316	Sugar: Dry: United Kingdom	IIhds.	£ 16
Lime:			British Possessions United States	39 3,412	312 27,296
Building: British West Indies British Guiana Foreign Countries		1,050 458 39	Total	3,453	27,624
Total	_	1,547	Muscovado: United Kingdom British North America	IIhds. 1,245 1,066	8,217 7,036
Manjak (Pitch): United Kingdom British West Indies United States Other Foreign Countries	Tons. 183 25 382 61	1,834 245 3,823 606	British West Indies United States Other Foreign Countries	32,359 47 35,170	2,990 213,569 310 232,122
Total · Molasses:	651 Puncheons.	6,508	Vegetables and Fruit, Fresh: United Kingdom British West Indies British Guiana Foreign Countries	<u>-</u> -	80 2,679 3,335 655
United Kingdom British North America British West Indies United States	193 28,433 50 1,668	869 127,948 225 7,506	Total	_	6,749
Total	30,344	136,548	TOTAL VALUE OF ALL ARTICLES OF DOMESTIC PRODUCE EXPORTED	£419,	,840

No. 15.—RATES and AMOUNT of CUSTOMS DUTIES LEVIED on the PRINCIPAL DUTIABLE ARTICLES IMPORTED during the Year 1903.

Prin	CIPAL D	UTIABLE	ARTIC	Les.		RATES OF DUTY LEVIED DURING THE YEAR 1903. (e)	Amount Received.
Boots and Shoes	•••				ad valores	n 10%	£ 817
Bread and Biscuit	<i></i> .			•••	per 100 Lb.		1,149
Butter (including Margari	ne. &c.) .					Butter, Ss. 4d.; Mar-	1,350
Coal, Coke, &c					,,	(Compounds, 4s. 2d.)	
•			•••	•••	per To		2,164
Coffee			•••	•••	per 100 Lb:	68. 3d.	779
Corn and Grain: Maize, Barley, and Whe Oats			•••		,,	6d. 71d.	659
Rice			•••	•••	,,	18.	1,268 $2,521$
Other	•••		•••	•••	"	9 <i>d</i> .	730
Fish, Dried, Salted, and Sm	oked .		•••		per 112 Lbs		1,914
" Pickled			•••	•••	per Barre	1 Trout or Salmon, 4s. 2d.; Other, 1s. 3d.	196
Flour, Wheat and Rye			•••	per Ba	errel of 196 Lb	4s. 2d.	8,137
Hardware and Cutlery					ad valore	n 10%	1,250
Iron: Hoops, Bars, and Rods					per 100 Lb:	s. 4d.	87
Nails, Rivets, &c	:			•••	,,,	ls.	156
Lard and its compounds				•••	"	4s, 2d,	604
Leather and Manufactures	thereof (except Bo	ots and	Shoes)	ad valoren	Belting for Machinery, 1 Free; Other, 10%	636
Linens, Cottons, Silks and	Woollens.		•••	•••	,,	10%	10,678
Malt Liquor, Cider, and Per	ry .			l per (per Döz, Qt: ask of 64 Gall:	8. 18. 3d.	193 1,154
Manures and Fertilizers (d)					per To	(Of Howard Cottle to)	1,139
Meal (except Oilmeal)				per Ba	errel of 196 Lb	1	1,786
Meat, Salted, Cured, and Pi	ckled .		•••	•••	per 100 Lh	s. 4s. 2d.	3,687
Oil, Petroleum				•••	per Gali	l. 4d.	5,262
Oilmeal and Oilcake				•••	per 100 Lb:	. 7½d.	974
Pollard and Bran			•••	•••	"	7 ½ d.	744
Soap			•••	•••	17	1s. 6d.	870
Spirits : Rum and Gin				per	proof Gall.(a) 58.	1,572
Other (including Lique	urs and C	ordials)			per Gall.(a	' (gisus, sx.; Other, ivs.)	3,196
Sugar, refined					per 100 Lb:	1 (10) to 21ot Assessed 1	143
Ten			•••	•••	per Ll	1	545
Tobacco: Leaf					,,	1s. (b)	3,051
" Cigars, Cheroots, " Snuff	_	rettes	•••		"	58. 1s.	952 162
" Manufactured	:			•••	,,	1s. 6d. (c)	1,118
Wine, Sparkling ,, Other					per Gall. (a " (a		99 1,121
Wood and Timber:	•	•••			,, (w.		-,
Hoops, Coiled or Straigh	ıt				per 1,200 Piece		285
White Pine, Pitch Pine,	and Spre	uce, &c.		•••	{ per 1,000 Fee } l inch thick	t \ 5.	1,206
Shingles Staves					per 1,000 per 1,200 Piere	0 1s. 6d.	735 454
Additional Duty (e)				•••		. _	15,070
To	гаг. Амо	UNT OF	Dury 1	RECEIVED	ON ALL ART	CICLES IMPORTED	90,847

Note.—There are no export duties levied in Barbados.

⁽a) The "old wine gallon," which is about \$\frac{4}{2}\$ths of the imperial gallon.

(b) But if in outer packages of less than 50 lbs. net weight each, 1s. 6d. per lb.

(c) But if in outer packages of less than 80 lbs. net weight each, 2s. per lb.

(d) Bones, Horns and Dried Blood, Free.

(e) An additional charge of 20% on the amount of duty leviable at the rates given was imposed on all dutiable articles (except sugar, from September 1st, 1903) imported during the year 1903.

No. 16.—AMOUNT DEFOSITED in and WITHDRAWN from the GOVERNMENT SAVINGS BANK during the six months ended 31st March, 1902, and in each of the Years ended 31st March, 1903 and 1904, with the NUMBER of DEPOSITORS and the TOTAL AMOUNT standing to their CREDIT in each of those Years.

			AMOUNT	
YEARS.	Number of Depositors.	Deposited.	Withdrawn.	Standing to Credit of Depositors including Interest credited.
		£	£	£
Six Months ended 31st March 1902	13,573	50,897	59,701	197,022
Year ended 31st March 1903	13,566	105,226	104,451	202,486
Year ended 31st March 1904	13,936	113,462	103,608	217,209
			<u> </u>	

No. 17.-Number of Letters. &c., dealt with in each of the Years 1901, 1902, and 1903.

DELIVERY,	Years.	Letters.	Post Cards.	Newspapers.	BOOK PACKETS, SAMPLES, AND CIRCULARS.	Parcels.	REGISTERED ARTICLES.
		No.	No.	No.	No.	No.	No.
l (1901	355,289	20,503	111,093	200,523	135	476
Internal {	1902	335,778	19,172	109,005	153,324	91	387
	1903	331,223	19,506	117,863	163,778	81	342
External (from	1901	987,337	16,806	_	397,434	11,494	18,360
and to places {	1902	929,251	16,682	-	857,667	11,692	18,461
abroad)	1903	910,405	41,801	-	387,477	11,504	19,277
ſ	1901	1,342,626	37,309	111,093	597,957	11,629	18,836
TOTAL	1902	1,265,029	35,854	199,005	510,991	11,783	18,848
	1903	1,271,628	61,307	117,863	551,255	11,585	19,619
					<u> </u>		i

Note.—There were 11 Post Offices open in the Colony in each of the above-mentioned years.

No. 18.—Number of Money Order Offices and Amount of Money Order Transactions between the Colony and Places Abroad in each of the Years 1901, 1902, and 1903.

YEARS.	Number	OF MONEY AMOUNT OF	MONEY ORDERS,
	ORDER	Offices. Issued.	Paid.
-		£	£
1901		1 30,892	31,280
1902		2 25,764	29,385
1903		5 24,697	30,062

No. 19.—LENGTH of GOVERNMENT and PRIVATE TELEPHONE LINES in each of the Years 1901, 1902, and 1903.

				TELEPHONE LINES.			
YEARS.				Government,	Private. (a)		
				Miles of Line,	Miles of Line.		
1901				35	28		
1902		•••		35	28		
1903				35	28		
 <u> </u>							

Note.—There is no inland telegraph service, but cable communication with the outside world is afforded by the West India and Panama Telegraph Company, which receives from the Government of Barbados an annual subsidy of £1,500.

(a) Exclusive of the length of line owned by a private company. The length of line cannot be stated, but the length of wire was about 660 miles.

No. 20.—TOTAL RECEIPTS and EXPENDITURE of the BRIDGETOWN and ST. ANDREW RAILWAY COMPANY in each of the Years 1901, 1902, and 1903, with LENGTH of LINE open for TRAFFIC at the end of each of those Years.

	LENGTH OF LINE OPEN FOR					
YEARS.	TRAFFIG AT THE END OF YEAR,	Passenger Traffic.	Goods Traffic.	Other.	TOTAL.	EXPENDITURE.
1901	Miles.	£ 2,580	£ 2,953	£ 212	£ 5,745	£ 10,251
1902	. 28	2,493	3,144	236	5,873	10,653
1903	28	2,405	2,321	175	4,901	7,991

No. 21.—AGRICULTURE:—There were about 74,000 acres under sugar-cane in 1903, but the quantity of sugar produced cannot be stated. For the quantity of Sugar exported, see Table No. 14, page 667.

No. 22.—Average Prices of various Articles of Use or Consumption in each of the Years 1901, 1902, and 1903.

					AVERAGE PRICE
•		1901-2-3.			
	Bread attle resh (Impor Native	 	per L	Parrel of 196 : per I per 100 per Gai per L	b. 0 0 3 Sl. to 12l. 25l. to 35l. 1 1 3 4 1 1 3 4 1 1 1 1 1 1 1 1 1

36.

WEST INDIES: -- BARBADOS.

No. 23.—Average Rates of Wages for various Descriptions of Labour in each of the Years 1901, 1902, and 1903.

		D	ESCRI	PTION	of La	BOUR.			AVERAGE RATES OF WAGES.					
									1901-2-3,					
Domestic								 per Month	8s. 4d. to 2l.					
Prædial						•••	•••	 per Day	8d.					
Trades : Masons	3				•••			 "	2s. to 2s. 6d.					
Other	•••	•••	•••					 "	2s. to 2s. 6d.					
Labourers ((able-l	odied)						 ,,	Sd. to 1s.					

No. 24.—Abstract of Meteorological Observations taken at the Botanical Station (a) in each of the Years 1902 and 1903.

		T	'EMPERATU	RE OF THE	E AIR IN T	не Ѕнаре		Humi			
Months.			1902.			1903.		Saturatio	plete n = 100).	RAIN	YALL.
		Absolute Maximum.	Absolute Minimum.	Mean.	Absolute Maximum.	Absolute Minimum.	Menn.	1902.	1903.	1902.	1903.
January		Deg. Fan. 85-4	Deg. Fah. 72.0	Deg. Fah. 80.7	Deg. Fah. 85'0	Deg. Fah. 654	Deg. Fah. 78:5	Per cent. 71.7	Per cent. 67.5	Inches.	Inches. 2·11
February		85.6	70∙0	81.9	\$5.2	66.0	78 5	70.4	634	0.83	1.48
March	•••	85.5	68.2	79-4	s6·0	65.0	79.5	67:0	65-6	1.41	3.70
April		87.2	71.2	81.0	87.5	68.9	79-9	62.5	66.4	0.66	1:44
May	•••	88.0	67:3	\$1:3	89-2	70.0	82-1	68.9	59.8	4.21	1.41
June	•••	88.0	73.0	81.4	83.8	70.6	82.3	75.7	64.6	6.14	5.89
July	•••	88.5	72.5	81-6	87:4	71.4	81.0	67:4	69.2	5.65	5.78
August		88-2	70.0	\$2.2	88-2	68.0	80.9	68-1	73-1	8.14	7.56
September		88.2	71.7	82.1	88.0	67.2	79.3	66•4	67.6	2.43	5.90
October	•••	88.5	68.5	80.9	87.0	68.8	78.4	67-1	68.7	3.21	6.85
November		88.2	70.5	80.3	(b)	(4)	(b)	69:7	(4)	6.19	2.47
December		86-1	68.0	78.7	(b)	(6)	(4)	71.3	(4)	5.82	10.18
FOR THE YEA	n }	88.5	67:3	\$1.0				68-9	_	16.67	54.50

⁽a) On 1st July 1902, the meteorological instruments were removed from Dodds to the present site (181 feet above sea level) at the office of the Superintendent of the Botanical Station.
(b) No record was kept as the instruments were broken.

WEST INDIES: -GRENADA.

No. 1.—Area, and Population of each Sex according to the Census taken in each of the Years 1891 and 1901, and as estimated on 31st December, 1903.

77			POPULATION.	
YEARS.	AREA.	Males.	Females.	TOTAL.
The major of the first three three to the second seco	Square Miles.			
1891 (Census)	h (25,535	27,674	53,209
1901 (,,)	133	29,986	33,452	63,438
1903 (Estimated)	!} (31,675	35,087	66,762

Note.—The Area and Population of the Island of Carriacou and other Dependencies are included in the above figures.

No. 2.-Number of Births, Deaths, and Marriages in each of the Years 1901, 1902, and 1903.

YE.	Ars.	BIRTHS.	DEATHS.	Marriages.
1901		. 2,779	1,445	470
1902		. 2,677	1,338	. 330
1903		. 2,851	1,716	309

No. 3.—NUMBER of GOVERNMENT and STATE-AIDED SCHOOLS and of SCHOLARS on the ROLLS and in Average Attendance, and Amount of School Fees and Government Contri-Butions, in each of the Years 1901, 1902, and 1903.

	NUMBER	Schor	as on the	Rolls.		Ам	OUNT OF
DESCRIPTION OF SCHOOLS	SCHOOLS.	Males.	Females.	Тотак.	AVERAGE ATTENDANCE.	School Fees.	Government Contributions.
•				190	01.		
Government State-aided :	. 9	1,121	999	2,120	1,126	105	1,254
Anglican	. ! 7	903	785	1,688	953	108	1,029
Roman Catholic		2,354	2,578	4,932	2,229	103	2,176
Wesleyan		489	373	862	448	52	199
Church of Scotland	. 2	135	100	235	125	5	129
Тотац	40	5,002	4,835	9,837	4,881	373	(a) 5,113
				02.			
Government State-aided :	. 9	1,127	1,017	2,144	1,120	152	1,151
Anglican	. 8	915	819	1,794	1,008	139	950
Roman Catholic		2,252	2,551	4,803	2,415	132	2,345
Wesleyan	. 4	493	401	894	483	60	480
Church of Scotland	$\cdot \mid 2$	137	99	236	126	7	138
TOTAL	. 42	4,954	4,917	9,871	5,152	490	(a) 5,090
				19	903.		
Government	. 9	1,223	1,052	2,275	1,125	£ 123	£ 1,213
State-aided:				2.054	1		1
Anglican Roman Catholic		1,087	967 2,561	2,054 + 4,856	1,088 2,424	138 105	1,140 2,362
777 3		2,295 561	2,561	1,002	576	75	576
Church of Scotland	1 ^	123	102	225	113	1 4	136
TOTAL	. 43	5,289	5,123	10,412	5,326	445	(a) 5,566

(a) Inclusive of £26 in 1901 and in 1902, and £139 in 1903, and described as Miscellaneous Revenue.

No. 4.—Number of Persons Apprehended or Summoned, Convicted, and Acquitted in each of the Years 1901, 1902, and 1903.

NUMBER OF PERSO	ons Ap	PREHENDED	or Summoni	ed			{ 1901 1902 1903	1,711 2,248 2,285	
				NUMBER OF					
		YEARS.	For Prædial Larceny.	For other Offences against Property.	For Offences against the Person.	For other Offences.	Total.	PERSONS ACQUITTED OR DISCHARGED.	
	ſ	1901	70	69	292	491	922	757	
In Inferior Courts	{	1902	66	113	367	766	1,312	888	
	U	1903	63	82	294	940	1,379	847	
		1901	_	6	10		16	10	
In Superior Courts	{;	1902		10	12	4	26	13	
	Ļ	1903	<u>-</u>	25	11		36	16	

No. 5.—TOTAL GROSS AMOUNT of PUBLIC REVENUE and EXPENDITURE in each of the Years ended 31st March, 1902, 1903, and 1904.

	1902.	1903.	1904.
	Y	ears ended 31st Mar	ch.
	£	£	£
REVENUE	70,075	72,803	70,265
EXPENDITURE (a)	65,490	68,669	70,114

(a) Inclusive of sums paid into the Sinking Funds.

No. 6.—Gross Amount of the Various Branches of the Public Revenue and Expenditure during the Year ended 31st March, 1904.

Branches of Revenue,	GROSS AMOUNT.	BRANCHES OF EXPENDITURE.	Gross Amount.
Customs: Import Duties	£ 35,167 27,791 1,749 429 1,315 1,372 208 581 938 553 162	Governor and Legislature Colonial Secretary Treasury, Customs, and Savings Bank Administration of Justice Police and Excise Gaols Ecclesiastical Education Post Office Tolephone Charitable Allowances Medical Hospitals and Asylums Audit Public Works: Departmental Expenses Recurrent Extraordinary Pensions Interest and Sinking Fund of Debt Agricultural Miscellaneous	£ 2,231 1,593 4,557 5,071 4,997 1,181 444 7,449 2,233 1,854 503 4,439 4,524 567 1,053 10,293 1,814 2,208 6,201 1,013 5,859
TOTAL	70,265	Тотац	70,114

No. 7.—Total Amount of Public Debt outstanding on the 31st March in each of the Years 1902, 1903, and 1904, with the Rate of Interest Payable thereon.

RATE OF INTEREST.	AMOUNT OF PUB	LIC DEBT OUTSTANDING	ON 31ST MARCH.
MATE OF INTEREST.	1902.	1903.	1901,
4 per cent,	£ 123,670	£ 123,670	£ 123,670
4 per cent	123,670	123,670,	123,670

Note.—The Sinking Fund amounted to £14,391 on 31st March, 1904.

No. 8.—NUMBER and TONNAGE of BRITISH and FOREIGN VESSELS ENTERED and CLEARED in each of the Years 1901, 1902, and 1903.

ENTERED.									CLEARED.						
Yı	Cars.		BRITISH. FORKION.				To-	TAL.	BRITISH.		Foneign.		TOTAL.		
			Vessels.	Tons.	Vessels.	Tons.	Vessels.	Tons.	Vessels.	Tons.	Vessels.	Tons.	Vessels.	Tons.	
1901			530	263,934	30	4,038	560	267,972	513	272,232	26	3,538	569	275,770	
1902	•••		578	280,742	30	6,258	60S	287,000	585	283,689	33	6,316	618	290,035	
1903			475	268,127	20	12,735	495	280,862	489	275,588	20	12,740	509	288,325	

No. 9.—Number and Tonnage of Sailing and Steam Vessels of each Nation Entered and Cleared during the Year 1903.

			ENT	ERED.					CLE.	ARED.		
Nationality of Vessels.	SALL	ING.	STI	CAM.	Tor	ral.	SAIL	ING.	STEAM.		To	ral.
	Vessels.	Tons.	Vessels.	Tons.	Vessels.	Tons,	Vessels.	Tons.	Vessels.	Tons.	Vessels.	Tons.
British :									•			
United Kingdom	-4	691	179	259,361	183	260,052	-4	691	185	266,745	189	267,436
Colonial	292	8,075	_	-	292	8,075	300	8,152	-	_	300	8,152
German	-	_	2	9,291	2	9,291	_	-	2	9,291	2	9,291
Dutch West Indies	9	698	- '	_	9	698	9	702	<u> </u>	-	9	702
French	-	_	2	2,282	2	2,282	_		2	2,282	2	2,282
American (U.S.)	1	282	_	_	1	282	1	283	-	_	1	283
Venezuela	6	182	_	-	6	182	6	182	_	_	6	182
TOTAL	312	9,928	183	270,934	495	280,862	320	10,010	189	278,318	509	288,328

No. 10.—Number and Tonnage of British and Foreign Vessels Entered and Cleared from and to each Country, with Cargoes and in Ballast, during the Year 1903.

Countries		With C	Argoes.			In Ba	LLAST.		WITH (DARGOES	AND IN B	ALLAST.
FROM AND TO (WHICH ENTERED AND	BRIT	rish.	Fort	HGN.	Brit	risii.	For	EIGN.	BRIT	risii.	Fort	eign.
CLEARED.	Vessels.	Tons.	Vessels.	Tons.	Vessels.	Tons.	Vessels.	Tons.	Vessels.	Tons.	Vessels.	Tons.
		ne a manage		***************************************	ENTERED.							
United Kingdom	3	4,757			_	_	_		3	4,757		
British Possessions :			;									
North America	7	1,127	1 1	130	-	-	. –	_	7	1,427	1	130
West Indies	365	163,238		_	62	51,365	2	9,291	427	217,603	2	9,291
Foreign Countries :		•	:			:			ł			
Portugal	1	1,608	-		-	!	- 1		1	1,608	-	_
United States	27	42,132	1,	282	_	;			27	42,132	1	282
ForeignWest Indies	7	1 213	9	679	3	387	2	2,282	10	600	11	2,961
Venezuela	_	-	4	61	_		1	7	_	_	5	71
TOTALS OF BRITISH AND OF FOREIGN	410	213,375	15	1,105	65	51,752	5	11,580	475	268,127	20	12,735
Vessels			425				70				495	
TOTAL Tons		211	,530			66,	332			280	,862	
					ŀ	CLEA	RED.		5		-	
											,	
United Kingdom	4	5,511	-		-	-	-		4	5,541	-	-
British Possessions : North America	-	_	_	_	1	199	_	_	1	199	_	
West Indies	353	142,050	3	189	90	76,118	4	7,500	443	218,198	7	7,689
Foreign Countries :												
United States	28	46,331	-	_	4	3,181	_	_	32	49,515	-	
Foreign West Indies	2	ss	3	211	6	865	3	4,251	s	953	6	4,462
Venezuela	1	1,182	3	71	-	_	2	518	1	1,182	7	589
TOTALS OF BRITISH AND OF FOREIGN }	388	195,195	11	471	101	80,393	9	12,269	489	275,588	20	12,740
Vessels			399				110		1		509	
TOTAL { Tons		193	,666			92	2,662			28	3,328	

No. 11.—Number and Tonnage of Vessels Entered and Cleared at each Port, with Cargoes and in Ballast, during the Year 1903.

			ENTERED.							CLEARED.				
Ports.		With C	ARGOES,	In Ba	LLAST.	To	ral.	With C	ARGOES.	In Ba	LLAST.	То	ral.	
		Vessels.	Tons.	Vessels.	Tons,	Vessels.	Tons.	Vessels.	Tons.	Vessels.	Tons.	Vessels.	Tons.	
Grenville		25	927	_	_	25	927	36	912	3	74	39	986	
Hillsbro'		65	1,364	7	112	72	1,476	113	2,680	7	152	120	2,832	
St. George's		335	212,239	63	66,220	398	278,459	250	192,074	100	92,436	350	284,510	
Тотаг		425	214,530	70	66,332	495	280,862	399	195,666	110	92,662	509	288,328	

Y 2

No. 12.—Total Value of the Imports and Exports of Merchandise, and of Bullion and Specie, in each of the Years 1901, 1902, and 1903.

						Imports.	:	Exports.			
		YEARS	3.		Merchandise.	Bullion and Specie. (b)	Тотаь. (a)	Merchandise.	Bullion and Specie.	Total.	
1901			•••		£ 210,420	£ 6,000	£ 246,420	£ 303,934	<u>.</u>	£ 303,934	
1902	•••	•••	•••	•••	238,755	_	238,755	307,602	3,000	310,602	
1903	•••	•••	•••	•••	233,635	_	233,635	277,098	6,467	283,565	

 ⁽a) Exclusive of Bank Notes, valued at £117 in 1901, £353 in 1902, and £1,806 in 1903.
 (b) Excluding 'bronze' specie.

No. 13.—TOTAL VALUE of IMPORTS and EXPORTS (including Bullion and Specie) from and to EACH COUNTRY, distinguishing the EXPORTS of DOMESTIC and other PRODUCE, during the Year 1903.

									Exports.	
	Cot	UNTRIES	•				Imports.	Produce of Grenada.	Produce of other Countries.	Total.
United Kingd	om	•••			•••		£ 112,139	£ 201,594	£ 205	£ 201,799
British Posses India	sions:				•••		103	_	_	_
Fiji	•••				•••		-	-	10	10
Dominion	of Cana	da		•••	•••		15,685	. 1	51	52
Barbados	•••		•	•••			13,470	543	278	\$21
St. Lucia	•••		•	•••		•••	1,770	220	206	426
St. Vincen	t			•••			718	226	2,736	2,962
Trinidad a	nd Toba	go .		•••			9,974	2,100	5,730	7,830
Other Brit	ish Wes	t Indies			•••		260	44	7	51
British Gt	iana	***	•	•••		•••	71	92	-	92
	Total	. Briti	118	Posses	\$105\$	•••	(a) 42,054	3,226	9,018	12,244
	TOTAL	BRITE	811	Empir	r:		154,193	201,820	9,223	214,043
Foreign Coun Denmark	tries :						2		_	_
Germany	•••			•••	•••	•••	757	-	-	_
Belgium	•••		••		•••	•••	169	_	-	_
France	•••		••	•••	•••	•••	397	16,808	10	16,818
United St	ates		••	•••	•••	•••	76,763	48,668	3,303	51,971
Mexico			••	•••	•••	•••	5	_	-	_
Foreign V	Vest Ind	lies .	••	•••	•••		1,053	3	59	62
Venezuela			••	•••	•••	•••	296	_	671	671
	TOTAL	Form	an '	Count	RIES		79,442	65,479	4,043	69,522
	TOTAL	• • • •	•••	•••		•••	233,635	270,299	13,266	283,565

⁽a) Exclusive of Bank Notes to the value of £1,806 imported from the "British West Indies."

No. 14.—QUANTITIES and VALUE of PRINCIPAL ARTICLES (including BULLION and SPECIE) IMPORTED from VARIOUS COUNTRIES during the Year 1903.

ARTICLES, AND COUNTRIES WHENCE IMPORTED.	Quantities.	Value.	ARTICLES, AND COUNTRIES WHENCE IMPORTED.	Quantities.	Value.
Beer and Ale in the Wood or in Bottle: United Kingdom British West Indies United States Other Places (a)	Botts. Galls. 1,544 454 454 3,119 630 47 — 59 —	£ 658 1,266 23 22	Earthen and Glassware —cont. Bricks and Tiles: United Kingdom British West Indies United States	=	£ 114 77 2
Total	4,769 1,084	(a) 1,962	Total ,	_	193
Boots and Shoes; United Kingdom British Possessions United States Foreign West Indies Total	=	3,883 168 744 1 4,796	Fish, Dried or Preserved: United Kingdom Dominion of Canada British West Indies Foreign West Indies United States Other Places (a)	Lbs. 7,935 127,935 782,659 21,095 311,551 90	244 815 5,848 145 2,829
Bottles: United Kingdom British West Indies United States	-	53 21 2	Total	1,281,268	9,891
Total		76	Flour, Wheaten: Dominion of Canada British West Indies United States Foreign West Indies	Jiarrels, 1,210 658 28,855 2	1,216 728 27,583 3
Bread of all kinds: United Kingdom British West Indies United States	Lbs. 2,896 16,441	51 127 2,125	Total Furniture:	30,725	29,560
Total	292,076	2,303	United Kingdom Dominion of Canada British West Indies United States	= =	2,731 18 545 222
Butter and its Substluttes: United Kingdom Deminion of Canada British West Indies United States Other Places (a) Total	Lbs, 5,327 14,533 20,660 158,716 2,100	313 682 611 3,681 122 5,572	Grain and Pulse: Outs: United Kingdom Dominion of Canada British West Indies United States	Bushels, 1,909 4,498 1,016 15,623	3,516 375 681 158 1,953
Cement: United Kingdom	_	1,115	Total	23,046	3,167
Cheese: United Kingdom British Possessions United States Total	=	86 82 864 1,032	Rice: United Kingdom Dominion of Canada British West Indies Poreign Countries Total	21,699 72,435 130,101 392	3,888 305 785 3 4,981
Coal: United Kingdom British West Indies Total	265	638 738 1,376	Other (including Dried Pease, Francaul Pollard): United Kingdom Dominion of Canada Biritish West Indies United States Total	- - - -	80 171 495 887
Earthen and Glassware (**xe alia" Bottles "): United Kingdom British West Indies Poreign Countries Other Places (a)	=======================================	1,700 526 354 552	Hardware: United Kingdom Unitish West Indies United States		2,034 308 404
Total	- 1	3,132	Total		2,746

House of Commons Parliamentary Papers Online. Copyright (c) 2006 ProQuest Information and Learning Company. All rights reserved.

No. 14.—QUANTITIES and VALUE of PRINCIPAL ARTICLES (including Bullion and Specie) Imported from Various Countries during the Year 1903—continued.

ARTICLES, AND COUNTRIES WHENCE IMPORTED.	Quantities.	Value.	ARTICLES, AND COUNTRIES WHENCE IMPORTED.	Quantities.	Value.
Jewolry: United Kingdom British West Indies United States Other Places (a)	= =	£ 1,194 180 27 1	Mont (Salted, Preserved, &c.): United Kingdom British Possessions United States Other Places (a)	<i>Lbs.</i> 14,710 28,476 415,982 120	£ 622 436 7,000 2
Total	_	1,402	Total	459,288	8,060
Lard: United Kingdom British West Indies United States	Lbs., 299 2,760 90,645	10 46 1,601	Medicinal Extracts and Preparations: United Kingdom British Possessions United States	American de la companya de la compan	1,858 205 427
Total	93,704	1,657	. Total		2,560
Leather:			Molnsses : British West Indies Foreign West Indies	Gallons, 1,821	
United Kingdom British West Indies United States	=	899 5 5	Total	1,825	57
Total		909	Olls: Petroleum: United States	Gallons, 92,911	3,250
Manufactures (see also "Boots and Shoes"): United Kingdom British West Indies United States	=	2,850 30 77	Cutton Seed : United States	Gallonz, 8,660	1,058
Total		2,957	Olive: United Kingdom British West Indies United States	Gallonz, 5,375 3,555	1,287 852 1
Machinery (except Print- ing Presses and Sewing Machines): United Kingdom United States	_	552 480	Other Places (a)	1,332	221 2361
Total		1,032	Paper and Stationery and Books: United Kingdom	_	2,145
Printing Presses and Printing Accessories; United Kingdom		151	British Possessions Foreign Countries Total		456 295 2,896
British West Indies United States	=	42 13	1		
Total		206	United Kingdom British Possessions United States Other Places (a)	Lbs. 264,889 75,807 128,251	2,110 652 1,066
Sewing Machines: United Kingdom British West Indies United States	=	81 58 135	Total	468,964	3,829
Total		271	Spirits of all kinds (in- cluding Liqueurs and Sweetened Spirits):		
Manures : United Kingdom British West Indies	=	956 398	United Kingdom British Possessions United States Other Places (a)		4,257 852 3 41
United States Foreign West Indies	=	294 680	Total Sugar (see also " Molasses"):		5,213
Total		2,328	Muscorado: British West Indies	Lbs. 544,743	2,653
Meal : United Kingdom British West Indies United States	Lbs. 7,642 3,773 58,972	104 19 511	Ilegined: United Kingdom British West Indies United States	21,007 113,799 254,248	167 754 1,959
Total	100,387	634	Total	389,054	2,880

No. 14.—QUANTITIES and VALUE of PRINCIPAL ARTICLES (including Bullion and Specie) Imported from various Countries during the Year 1903—continued.

Articles, and Countries whence Imported.	Quantities.	Value.	ARTICLES, AND COUNTRIES WHENCE IMPORTED.	Quantities.	Value.
Tea : United Kingdom British West Indies	Lhs. 5,416 329	£ 320 21	Wine : United Kingdom British Possessions	=	£ 659 407
Total	5,745	311	United States Other Places (a)		25 149
Textile Manufactures: Wearing Apparel and Haberdashery: United Kingdom	Control Contro	6,720	Total Wood and Timber:		1,240
British West Indies Foreign Countries		425 122	Timber Sawn and Hewn: United Kingdom Dominion of Canada British West Indies	=	71 10,268 262
Total	-	7,267	British West Indies United States Foreign West Indies	=	3,622 4
Other kinds; (F) United Kingdom Dominion of Canada		15,723 498	Total		14,227
British West Indies United States Foreign West Indies Other Places (a)		1,364 1,962 4 243	Shingles: Dominion of Canada British West Indies United States	No. 679,250 54,250 274,250	325 53 296
Total		49,794	Total	1,007,750	674
Tobacco (other than Cigars and Cigarettes): United Kingdom	f,bs. 7,990 1,285 69,130	1,039 38 1,342	Bullion	i —	Nil,
Total	78,405	2,419	Specie: dold and Silver	_	Nil.
Cigars and Cigarettes: United Kingdon British West Indies Poreign Countries	Lbs. 851 280 197	361 198 54	Hronze: United Kingdom	-	100
Other Places (a) Total	1,335	620	TOTAL VALUE OF ALL ARTICLES IMPORTED (INCLUDING BULLION AND SPECIE)	£23	3,635

⁽a) Further details as to the Countries of origin cannot be stated.
(b) No further details are available.

No. 15.—QUANTITIES and VALUE of PRINCIPAL ARTICLES of DOMESTIC PRODUCE EXPORTED to VARIOUS COUNTRIES during the Year 1903.

ARTICLES, AND COUNTRIES TO WHICH EXPORTED.	Q	unntities.	Value.	ARTICLES, AND COUNTRIES TO WHICH EXPORTED.	Quantities.	Value,
British West Indies France		Cwts. 70,590 40 6,951 14,925	£ 172,264 100 16,808 40,291	Spices: Nutmegs: United Kingdom British West Indies United States French West Indies	Cuts. 4,817 27 2,100	£ 18,550 42 7,505
Total		92,506	229,463	Total	6,945	26,097
Cotton, Raw : United Kingdom		Cwts. 2,683	4,198	Other kinds: United Kingdom British West Indies United States	Cuts. 835 15 165	4,670 25 791
	::	5	7,152	Total	1,015	5,486
Total		2,688	4,205	TOTAL VALUE OF ALL ARTICLES OF DOMESTIC PRODUCE EXPORTED.	£270	,299

No. 16.—RATES and AMOUNT of CUSTOMS DUTIES LEVIED on the PRINCIPAL DUTIABLE ARTICLES IMPORTED, and on all DUTIABLE ARTICLES EXPORTED, during the Year 1903.

		Dt	JTIABL:	e Art	icles.			RATES OF DUTY LEVIED DURING THE YEAR 1903.	Amount Received.
			Impor'	r Dv1	ries.			£ s. d.	£
Beer and Ale	:							2 3. 11.	~
In wood	•••	•••	•••	•••	•••		per Gall.	0 0 6	27
In bottles		••	•••	•••	•••	•••	per Doz. Quarts	0 1 0	238
Boots and She		•••	•••	•••	•••	•••	ad val.	7½%	299
Bread of all k Butter, includ		•••		•••	•••	•••	per 100 Lbs.	$\begin{array}{ccc} 0 & 2 & 0 \\ \text{Butter. } 1d. ; \text{ Other. } \frac{1}{2}d. \end{array}$	292 483
Candles	ing On	eoma.	rgarine,	œ			per Lh. per 100 Lbs		281
Fish, Dried or			•••				per 100 1203	0 1 0	641
Flour, Wheat		•••	•••	•••			per Barrel	0 4 0	6,145
,			*					1	1,
Grain and Pul									
Rice	•••	•••	•••	•••	•••	•••	per 100 Lbs	0 2 0	1,025
Other				•••				Barley, 6d. per 100 lbs.;	697
Lard							nan T1.	Other, 6d. per Bushel.	390
Lard Matches	•••	•••	•••	•••		•••	per Lb. er Gross of Boxes	Large, 2s.; Small, 1s.	390 320
Meal	•••	•••	•••	•••			per 100 Lbs.	0 2 0	100
Meat, Dried or	Prese	rved					-	0 5 0	1.148
Oil, Petroleun	1	•••		•••			per Gall.	0 0 21	968
" Cotton-sec	ed, O	live,	Lard, a	nd ot	her ki	nds us	sed)	0 1 0	1,037
	cooking	Ţ	•••	••	•••	•••	} "	1	
Soap	•••	•••	•••	•••	•••	•••	per 100 Lbs.		469
Spirits				•••			per Proof Gall.	Gin or Rum, 5s.; Other, 6s.	3,982
" Liqueu	23. 8r			•••			per Liquid Gall.		3,302
	10, 100.	•••	••	•••				Refined, 5s.;	
Sugar	•••	•••	•••	•••	•••	•••	per 100 Lbs.	Muscovado, 4s, 2d.	2,108
Tea	•••	•••		•••	•••		$per Lb$.	0 0 6	144
Textile Manuf			ıll kind		luding		ng l ad val.	719	3,412
. Apparel	•••	•••	•••	•••	•••	•••	,	7½°/, Tobacco, 9d.;	0,
Tobacco, Cigar	ha and	Cimo	rotton				per Lb.	Long Cigars, 1s.;	3,213
Tobacco, Oiga	is, and	Oigai	erres	•••	••••	•••	per 110.	other Cigars, 5s.;	5,215
~~~.					,			Cigarettes, 4s.	
Wines	•••	•••	•••	•••	•••	•••	ad val.	25°/ ₀	252
Wood and Tin	her •								
Lumber							per M. Feet	0 10 0	1,145
Shingles	•••		•••	•••	•••		per 1,000	0 3 0	151
ŭ							• '	]	
То	TAL A	MOUN	T OF I	YTU(	RECEI	VED 0	N ALL ARTICLES	IMPORTED	31,981
								1	~
	_	]	Export	Dur	IES.			!	
Domestic Prod							<b>^</b> ·		
Cocoa	•••	•••	•••	•••	•••	•••	per Cwt.	0 0 5	j
Cotton		•••	•••	•••	•••	•••	;,	$ \begin{array}{c ccccccccccccccccccccccccccccccccccc$	N
Cotton Se Logwood		•••	•••	•••	•••	•••	••• 31	0 0 2 }	Not stated.
Spices		•••	•••	•••	•••	•••	*** ,,	0 1 0	
opices	•••	•••	•••	•••	•••	•••	"	1 ,, ,	

No. 17.—Amount Deposited in and Withdrawn from the Government Savings Bank in each of the Years 1901, 1902, and 1903, with the Number of Depositors and Amount standing to their Credit at the end of each of those Years.

					AMOUNT.					
	Years.			Number of Depositors at end of Year.	Deposited.	Withdrawn,	Standing to Credit of Depositors at end of Year, including Interest Credited.			
					£	£	£			
1901			•••	1,355	8,300	8,561	11,211			
1902				1,847	9,184	9,378	11,417			
1903			•••	1,544	7,480	7,674	11,658			

No. 18.—NUMBER of LETTERS, &c., DEALT WITH in each of the Years 1901, 1902, and 1903.

Delivery.	YEARS.	LETTERS AND POST CARDS.	Newspapers, Samples, Book Packets, and Circulars.	Parcels.
Internal	1901	124,576	11.611	434
	1902	230,360	66,375	2,301
	1903	256,679	66,482	4,163
External (from and to Places Abroad)	1901	209,785	87,885	3,518
	1902	210.574	81,253	3,846
	1903	213,494	82,433	4,268
TOTAL {	1901	334,361	99,496	3,952
	1902	440,934	147,628	6,147
	1903	470,173	148,915	8,431

Note.—There were 12 Post Offices open in the Colony in each of the years 1901 and 1902 and 14 in 1903.

No. 19.—Number of Money Order Offices and Amount of Money Orders Issued and Paid in each of the Years 1901, 1902, and 1903.

	37		NUMBER OF MONEY	AMOUNT OF M	ONEY ORDERS.	
	YEARS.		ORDER OFFICES.	Issued.	Paid.	
	,			£	£	
1901		•••	7	14,032	2,556	
1902		•••	7	15,370	5,438	
1903		•••	7	14,815	5,412	

No. 20.—Average Prices of various Articles of Use or Consumption in each of the Years 1901, 1902, and 1903.

			AVERAGE PRICES.	
Ai	RTICLES.	1901.	1902.	1903.
Beef Bread, Wheaten Butter, Fresh , Salt , Salt , Margarine Cheese Coffee Flour, Wheaten Live Stock : Goats Horsed Cattle Sheep Swine Mutton Swine Mutton Swine Swine Spirits, Brandy (three sugar, White Muscovado Tobacco Wine, Sherry and Port	per Barrel of  per reputed Qua  per reputed Pua  per reputed Pua  per reputed Pua	Cach 0 9 0 15l. to 40l. 6l. to 8l. 1 0 0 1 4 0 0 1 4 0 0	# 5. d. 0 0 7 0 0 6 0 0 4 0 2 0 0 1 6 0 1 4 0 1 4 1 5 0 0 1 4 1 5 0 0 15t. to 40t. 6t. to 8t. 1 0 0 0 1 4 0 0 0 3 0 0 0 0 0 2 0 0 1 0 6 0 0 0 2 0 0 1 0 6 0 0 0 3 0 0 3 6	£ s. d. 0 0 6 0 0 4 0 2 9 0 1 6 0 1 4 1 5 0 0 1 5t. to 40t. 6t. to 8t. 1 0 0 0 1 4 0 0 0 0 0 0 0 0 0 0 0 0 0 0 0 0 0 0 0 0 0 0 0 0 0 0 0 0 0 0 0 0 0 0 0 0 0 0 0 0 0 0 0 0 0 0 0 0 0 0 0 0 0 0 0 0 0 0 0 0 0 0 0 0 0 0 0 0 0 0 0 0 0 0 0 0 0 0 0 0 0 0 0 0 0 0 0 0 0 0 0 0 0 0 0 0 0 0 0 0 0 0 0 0 0 0 0 0 0 0 0 0 0 0 0 0 0 0 0 0 0 0 0 0 0 0 0 0 0 0 0 0 0 0 0 0 0 0 0 0 0 0 0 0 0 0 0 0 0 0 0 0 0 0 0 0 0 0 0 0 0 0 0 0 0 0 0 0 0 0 0 0 0 0 0 0 0 0 0 0 0 0 0 0 0 0 0 0 0 0 0 0 0 0 0 0 0 0 0 0 0 0 0 0 0 0 0 0 0 0 0 0 0 0 0 0 0 0 0 0 0 0 0 0 0 0 0 0 0 0 0 0 0 0 0 0 0 0 0 0 0 0 0 0 0 0 0 0 0 0 0 0 0 0 0 0 0 0 0 0 0 0 0 0 0 0 0 0 0 0 0 0 0 0 0 0 0 0 0 0 0 0 0 0 0 0 0 0 0 0 0 0 0 0 0 0 0 0 0 0 0 0 0 0 0 0 0 0 0 0 0 0 0 0 0 0 0 0 0 0 0 0 0 0 0 0 0 0 0 0 0 0 0 0 0 0 0 0 0 0 0 0 0 0 0 0 0 0 0 0 0 0 0 0 0 0 0 0 0 0 0 0 0 0 0 0 0 0 0 0 0 0 0 0 0 0 0 0 0 0 0 0 0 0 0 0 0 0 0 0 0 0 0 0 0 0 0 0 0 0 0 0 0 0 0 0 0 0 0 0 0 0 0 0 0 0 0 0 0 0 0 0 0 0 0 0 0 0 0 0 0 0 0 0 0 0 0 0 0 0 0 0 0 0 0 0 0 0 0 0 0 0 0 0 0 0 0 0 0 0 0 0 0 0 0 0 0 0 0 0 0 0 0 0 0 0 0 0 0 0 0 0 0 0 0 0 0 0 0 0 0 0 0 0 0 0 0 0 0 0 0 0 0 0 0 0 0 0 0 0 0 0 0 0 0 0 0 0 0 0 0 0 0 0 0 0 0 0 0 0 0 0 0 0 0 0 0 0 0 0 0 0 0 0 0 0 0 0 0 0 0 0 0 0 0 0 0 0 0 0 0 0 0 0 0 0 0 0 0 0 0 0 0 0 0 0 0 0 0 0 0 0 0 0 0 0 0 0 0 0 0 0 0 0 0 0 0 0 0 0 0 0 0 0 0 0 0 0 0 0 0 0 0 0 0 0 0 0 0 0 0 0 0 0 0 0 0 0 0 0 0 0 0 0 0 0 0 0 0 0 0 0 0 0 0 0 0 0 0 0 0 0 0 0 0 0 0 0 0 0 0 0 0 0 0 0 0 0 0 0 0 0 0 0 0 0 0 0 0 0 0 0 0 0 0 0 0 0 0 0 0 0 0 0 0 0 0 0 0 0 0 0 0 0 0 0 0 0 0 0 0 0 0 0 0 0 0 0 0 0 0 0 0 0 0 0 0 0 0 0 0 0 0 0 0 0 0 0 0 0 0 0 0 0 0 0 0 0 0 0 0 0 0 0 0 0 0 0 0 0 0 0 0 0 0 0 0 0 0 0 0 0 0 0 0 0 0 0 0 0 0 0 0 0 0 0 0 0 0 0 0 0 0 0 0 0 0 0 0 0 0 0 0 0 0 0 0 0 0 0 0 0 0 0 0 0 0 0 0 0 0 0 0 0 0 0 0 0 0 0 0 0 0 0 0 0 0 0 0 0 0 0 0 0 0 0 0 0 0 0 0 0 0 0 0 0 0 0 0 0 0 0 0 0 0 0 0 0 0 0 0 0 0 0 0 0 0 0 0 0 0 0 0 0 0 0 0 0 0 0 0 0 0 0 0 0 0 0 0 0 0 0 0 0 0 0 0 0 0 0 0 0 0 0 0 0 0 0 0 0 0 0 0 0 0 0 0 0 0 0 0 0 0 0 0 0 0 0 0 0 0 0 0 0 0 0 0 0 0 0 0 0 0 0 0 0 0 0 0 0 0 0 0 0 0 0 0 0 0 0 0 0 0 0 0 0 0 0 0 0 0 0

No. 21.—Average Rates of Wages for various Descriptions of Labour in each of the Years 1901, 1902, and 1903.

		RATES OF WAGES.	· ·
DESCRIPTIONS OF LABOUR.	1901.	1902.	1903.
iDomestic per Annum { Prædial per Day Trades : Carpenters, masons, smiths, wheelwrights, and tailors } Painters and shoemakers , Plumbers ,	Men, 12l. to 30l. Women, 6l. to 15l. Men, 1s.; Women, 10d.  3s. to 3s. 6d.  2s. 6d. to 3s.  4s.	Men, 12l. to 30l.; Women, 6l. to 18l. Men, 1s. 2d.; Women, 10d. 3s. to 3s. 6d. 2s. 6d. to 3s.	Men, 12l. to 30l.; Women, 6l. to 18l. Men, 1s. 2d; Women, 10d. 3s. to 3s. 6d. 2s. 6d. to 3s. 4s.

No. 22.—ABSTRACT of METEOROLOGICAL OBSERVATIONS taken at RICHMOND HILL (506 feet above sea-level) in each of the Years 1902 and 1903.

	Мо	NTHS		Absolute	Absolute	Absolute	Mı Humi	SAN DITY.	Rainfall.		
				19	02.	19	03.	1902.	1903.	1902.	1903.
January February March April May June July August September October November December				 Deg. Fah. \$4.4 \$5.0 \$8.4 \$90.8 \$6.2 \$6.2 \$6.0 \$8.8 \$8.0 \$87.6 \$5.0	Deg. Fah. 69.6 69.0 71.4 71.8 73.0 68.4 69.2 70.0 72.2 71.4 72.0 72.0	Deg. Fah. 86·2 86·2 87·8 92·4 90·2 88·8 85·4 88·2 90·0 87·0 88·6 87·2	Deg. Fah. 70·6 70·6 60·6 71·2 73·0 72·0 71·6 72·0 72·0 72·0 72·0 70·0 72·2 70·8	Per Cent. 72-2 73-4 71-6 71-8 74-7 79-4 79-3 75-9 57-1 76-8 76-1	Per Cent. 72:2 73:4 78:0 69:4 69:6 78:4 80:2 78:2 74:8 77:6 76:8 70.2	Inches. 4:22 1:08 1:33 2:08 2:80 9:18 12:02 12:12 7:08 5:63 7:85 4:80	Inches. 5:09 2:27 2:52 0:65 1:42 8:73 10:00 14:59 9:51 9:11 2:55 12:49
ŀ	or '	тив У	EAR	 90.8	68.4	92.4	69.6	73.7	76.1	70-19	78.93

## WEST INDIES:-LEEWARD ISLANDS.

No. 1.—Area, and Population (of each Sex) of the Several Islands forming the Colony of the Leeward Islands, according to the Census taken in each of the Years 1891 and 1901, and as estimated on 31st December, 1903.

					Popula	rion.		
Islands.	AREA.	C	ensus of 189	01.	c	ensus of 19	As estimated on 31st December 1903.	
	, ,	Males.	Females.	Тотаь.	Males.	Females.	TOTAL.	Total.
Antigua Barbuda St. Christopher Nevis Anguilla Montscrat Redonda Dominica Virgin Islands	Square Miles. 108 62 65 50 35 32 291 57 7004	16,900 224 14,410 5,945 1,653 5,331 118 12,059 2,140 58,780	19,219 356 16,466 7,142 2,016 6,431 2 14,782 2,499 68,943	36,119 580 30,876 13,087 3,699 11,762 120 26,841 4,639	15,558 303 12,977 5,605 4,687 5,580 118 12,870 2,254	18,620 472 16,805 7,169 2,203 6,635 2 16,024 2,654	34,178 775 29,782 12,774 3,890 12,215 120 28,894 4,908	34,901 30,245 13,306 4,026  12,891 29,921 5,115  (a) 130,414

⁽a) Of these, 58,508 were males and 71,906 females.

No. 2.—TOTAL POPULATION (by COLOUR) of the SEVERAL ISLANDS forming the COLONY of the LEEWARD ISLANDS, according to the CENSUS taken in each of the Years 1891 and 1901.

					Popul	LATION.			
Islands.	•			Census of 1891	l <b>.</b>		Census of 1901.		
			White.	Coloured.	TOTAL.	White.	Coloured.	Тотаь	
Antigua Barbuda St. Christopher Nevis Anguilla Montserrat Redonda Dominica Virgin Islands			1,830 3 2,343 182 123 204 18 335 32	34,289 577 28,533 12,905 3,576 11,558 102 26,506 4,607	36,119 580 30,876 13,087 3,699 11,762 120 26,811 4,639	Sot asce	ertained.	34,178 775 29,782 12,774 3,890 12,215 120 28,894 4,908	
TOTAL			5,070	122,653	127,723			127,536	

No. 3.—Number of Births and Deaths of each Sex and number of Marriages in each Presidency in each of the Years 1901, 1902, and 1903.

Donasta	YEARS.	•	BIRTHS.			DEATHS.		Marriages.
Presidency.	I FARS.	Males.	Females.	Тотаь.	Males.	Females.	TOTAL.	(a)
Antigua (including Bar- { buda)	1901	653	615	1,268	531	537	1,068	179
	1902	634	589	1,223	528	577	1,105	188
	1903	579	570	1,149	611	705	1,316	171
St. Christopher-Nevis (in- { cluding Anguilla)	1901	913	883	1,796	682	753	1,435	205
	1902	899	882	1,781	561	589	1,150	263
	1903	932	915	1,847	672	672	1,314	223
Montserrat (excluding { Redonda)	1901	233	225	458	96	113	209	45
	1902	256	227	483	107	96	203	46
	1903	232	247	479	100	100	200	45
Dominica	1901	525	516	1,011	348	328	676	223
	1902	583	590	1,173	322	378	700	117
	1903	560	641	1,201	326	318	644	140
Virgin Islands	1901	87	80	167	47	42	89	30
	1902	95	90	185	43	48	91	34
	1903	98	93	191	39	39	78	21

⁽a) It is stated in the original returns that "in some parishes marriages are seldom registered, as the law is defective, and there are no means of enforcing registration."

Y 6

No. 4.—Number of Government and State-Aided Primary Schools and of Scholars on the Rolls, with the Average number of Scholars in Daily Attendance in each Presidency, in each of the Years 1901, 1902, and 1903.

Presidency.	YEARS.	Number of	Number of	SCHOLARS OF	N THE ROLLS.	Average Number in			
I RESIDENCI.	I EARS.	Schoors.	Males.	Females.	TOTAL.	DAILY ATTENDANCE,			
:		GOVERNMENT AND STATE-AIDED PRIMARY SCHOOLS							
ſ	1901	28	2,752	2,446	5,198	2,686			
Antigua (including Barbuda)	1902	28	2,888	2,657	5,545	2,630			
	1903	28	3,094	2,866	5,960	2,764			
	1901	48	3,322	4,075	7,397	3,506			
St. Christopher-Nevis (including)	1902	48	4,571	4,284	8,855	3,955			
	1903	48	4,739	4,459	9,198	4,062			
ſ	1901	12	1,705	1,583	3,288	1,535			
Montserrat	1902	12	1,721	1,712	3,433	1,598			
Į	1903	12	1,804	1,745	3,549	1,629			
ſ	1901	22	2,286	2,280	4,566	1,919			
Dominica	1902	22	2,374	2,369	4,743	2,096			
l	1903	22	2,446	2,362	4,808	2,101			
	1901	4	231	243	47£	211			
Virgin Islands {	1902	4	256	245	501	196			
	1903	1	216	241	487	231			

Note.—No reliable information can be given for the Private Primary Schools. As regards Secondary education, the following schools were in operation in 1903:—

,		NUMBER OF	SCHOLARS
Presidency.	NUMBER OF SCHOOLS.	On the Rolls.	In Average Attendance.
Antigua: Training College and Grammar and High) Schools Dominica: Grammar School St. Christopher: Grammar School	3 1 1	81 17 35	78 15 33

No. 5.—NUMBER of PERSONS APPREHENDED or SUMMONED, CONVICTED, and ACQUITTED (in the whole of the Colony) in each of the Years 1901, 1902, and 1903.

Number of Pei	Number of Persons Apprehended or Summoned											
			{	Number (	or Persons (	CONVICTED		Number of				
		YEARS.	Larceny. against against t		For Offences against the Person.	For other Offences.	Total.	PERSONS ACQUITTED OR DISCHARGED,				
In Inferior Courts		1901 1902 1903	396 254 410	521 546 519	1,340 1,578 1,774	5,164 4,302 3,947	7,421 6,680 6,650	6,758 6,514 6,157				
In Superior Courts	{	1901 1902	19	24 18	21	8	72 39	(a) 36				
	Ų	1903	1	25	18	6 '	50	19				

(a) Excluding one person who died while awaiting trial.

No. 6.—Total Amount of Public Revenue and Expenditure in each Presidency in each of the Years ended 31st March, 1902, 1903, and 1904.

	F	tevenue. (a)	(c)	Expenditure. (b)			
Presidency.	1902.	1903.	1904.	1902.	1903.	1904.	
	Year	s ended 31st I	farch.	Years ended 31st March.			
Antigua	£ 42,067	£ 46,395	£ 43,812	£ 48,514	£ 48,992	£ 50,209	
St. Christopher-Nevis	43,793	42,773	39,127	44,135	43,713	44,782	
Dominica	29,598	31,045	31,443	28,012	30,419	31,331	
Montserrat	6,196	6,294	7,599	10,312	9,917	9,364	
Virgin Islands	1,796	1,848	2,167	1,921	1,854	2,342	
TOTAL LEEWARD ISLANDS	123,150	128,355	124,148	132,897	134,895	138,028	

								1902.	1903.	1901.		
Presidency.								Years ended 31st March.				
Antigua							[	£ 8,350	£ 25,979	£ 5,880		
St. Christophe	r-Ne	elvis			••			2,066	7,880	8,557		
Dominica								1,720	1,795	1,420		
Montserrat								2,955	7,492	2,250		
Virgin Islands					••			560	871	517		
	Tot	AL L	eewa	RD I	SLANE	s		15.651	41,017	18,651		

No. 7.—Gross Amount of the various Branches of Public Revenue and Expenditure in the Presidency of Antigua during the Year ended 31st March, 1904.

	Anti	GUA.	
Branches of Revenue.	GROSS AMOUNT.	BRANCHES OF EXPENDITURE.	GROSS AMOUNT.
Customs: Import Duties	£ 22,188 1,657 1,257 3,512 621 738 222 709 277 2,869 1,100 157 363 237 1,920 246 714 2,194 726 2,105	Island Secretary Treasury and Customs Port and Marine Federal Contribution Administration of Justice Police and Gaols Education Medical Services, Hospitals, and Charitable Institutions Board of Health Registration and Vaccination Agricultural Department Public Works Post Office, Telegraphs, and Telephones Militia Pensions Charge on account of Public Debt Miscellaneous	£ 178 1,556 2,062 3,082 1,710 6,717 1,866 9,417 2,748 277 1,171 5,928 3,652 334 711 7,271 1,499
Тотаг	43,812	Тотаь ,	50,209
Imperial Grants: Botanical Department In aid of Revenue	880 5,000	Expenditure from Imperial Grants:  Botanical Department	860 128 136 3,366

21405—1

⁽a) Exclusive of Loans raised.
(b) Exclusive of Loans repaid and of Expenditure from Imperial Grants and from Loans on Public Works, but inclusive of sums paid to Sinking Funds.
(c) Exclusive of Imperial, &c., Grants-in-aid, viz. :—

No. 8.—Total Amount of Public Debt in the Presidency of Antigua, outstanding on 31st March of each of the Years 1902, 1903, and 1904, with the Rates of Interest Payable

								A	NTIG	JA.		
			RAT	ES OF	INTER	EST.		AMOUNT OF	PUBLIC DEBT OUT: 31st March,	STANDING ON		
										1902.	1903.	1904.
6 per	cent	;			•-,					£ 5,171	£ 5,171	£ 5,171
5	,,				•••					5,000	5,000	5,000
4 }	,,	•••	•••	•••	•••					1,000	1,000	1,000
4	,,	•••	•••							120,200	120,200	120,200
(a	ı)	•••	•••	•••	•••			•••		5,600	5,300	5,100
	ï	COTAL						•••		136,971	136,671	136,471

No. 9.—Gross Amount of the various Branches of the Public Revenue and Expenditure in the Presidency of St. Christopher-Nevis during the Year ended 31st March, 1904.

St. Christopher-Nevis.													
BRANCHES OF REVENUE.	Gross Amount.	Branches of Expenditure.	GROSS AMOUNT.										
Customs: Import Duties Export Export Export  Tonnage and Package Dues Pier and Jetty Dues Excise Duty on Rum House and Land Taxes Licences—Liquor and Still  Other Stamp Duties  Fees of Court and Office (including f Treasury Fees)  Fines and Forfeitures Post Office and Telegraphs Telephones  Market Fees and Rents Water Rates  Water Rates  Agricultural Fees Reimbursements Parochial Rates  Miscellaneous  Miscellaneous  Total	£ 20,615 216 1,253 1,169 3,645 3,051 1,464 764 222 567 276 2,394 357 361 122 799 230 700 74 818 39,127	Administrator	£ 1,161 1,918 132 2,503 3,327 3,956 8,678 2,429 256 3,131 575 6,627 210 1,481 994 3,726 1,524 2,154										
Imperial Grants : Botanical Department Sugar Cane Industry	947 7,610	Expenditure from Imperial Grants: Botanical Department Repayment of Loans	1,060 700										

Note.—The amount standing to the credit of the Sinking Fund was £21,051 on 31st March, 1902, £26,586 on 31st March, 1903, and £29,524 on 31st March, 1901.

(a) This amount was borrowed from the Savings Bank. Instead of paying a fixed rate of interest, the Treasury defrays the net expenses of the Savings Bank and the balance of interest due to depositors.

No. 10.—TOTAL AMOUNT of PUBLIC DEBT in the PRESIDENCY of ST. CHRISTOPHER-NEVIS outstanding on 31st March of each of the Years 1902, 1903, and 1904, with the RATES of INTEREST PAYABLE thereon.

	St. Christopher-Nevis.													
R	ATES O	r Int	EREST				AMOUNT OF PUBLIC DEBT OUTSTANDING ON 31ST MARCH,							
							1902.	1903.	1901.					
5 per cent							£ 3,900	£ 3,900	£ 3,900					
41 ,,							31,000	31,000	31,000					
4 ,,					•••		37,350	37,350	36,650					
TOTAL			•••				72,250	72,250	71,550					

Note.—The amount standing to the credit of the Sinking Fund was £7,231 on 31st March, 1903, and £9,738 on 31st March, 1904.

No. 11.—Gross Amount of the various Branches of Public Revenue and Expenditure in the Presidency of Dominica during the Year ended 31st March, 1904.

	• Домі	NICA.	
BRANCHES OF REVENUE.	GROSS AMOUNT.	BRANCHES OF EXPENDITURE.	GROSS AMOUNT.
Customs: Import Duties	£ 14,161	Administrator	£ 1,425
Export "	1,415	Treasury and Customs	2,405
Harbour, Tonnage, and Package Dues	676	Port and Marine	274
Pier and Jetty Dues, including Buoy }	1,350	Administration of Justice	1,447
Fees	1 075	Federal Contribution	2,252
Excise Duty on Rum	4,675 499	Police and Gaols	2,703
Income Tax	746	Medical Services, Hospitals, and the Charitable Institutions	4,316
Road Tax	1,892	Education	2,551
Licences, Liquor and Still	1,007	Board of Health	260
" Trade	432	Registration and Vaccination	114
, Other	424	Public Works	4,781
Stamp Duties	112	Post Office	1,569
Fees of Office and Court	656	Telegraphs and Telephones	1,334
Fines and Forfeitures	553	Charge on account of Public Debt	3,375
Post Office	1,731	Pensions	311
Telephones	218	Miscellaneous	2,154
Water Tax and Rates	159		
Botanical Station Receipts	177		
Rents (including Warehouse Rent)	150		
Interest	138		
Miscellaneous	272		
TOTAL	31,443	TOTAL	81,331
Imperial Grants: Botanical Department	1,420	Expenditure from Imperial Grant: Botanical Department	1,713

21405—1 Y 8

No. 12.—TOTAL AMOUNT of PUBLIC DEBT in the PRESIDENCY of DOMINICA outstanding on 31st March of each of the Years 1902, 1903, and 1904, with the RATES of INTEREST PAYABLE thereon.

						Do	MINICA.		
	R	ATES O	F INT	EREST.			AMOUNT OF	Public Debt outs: 31st March,	TANDING ON
	-						1902.	1903.	1904.
6 per c 5 ,, 41 ,,	ent				•••	 	£ 900 5,000 30,000 30,000	£ 5,000 30,000 30,000	£ 5,000 30,000 30,000
	TOTAL	•••	•••	•••	•••	 	65,900	65,000	65,000

Note.—The amount standing to the credit of the Sinking Fund was £6.703 on 31st March, 1902, £8,464 on 31st March, 1903, and £8,940 on 31st March, 1904.

No. 13.—Gross Amount of the various Branches of Public Revenue and Expenditure in the Presidency of Montserrat during the Year ended 31st March, 1901.

	Montserrat.												
BRANCHES OF REVENUE.	GROSS AMOUNT.	Branches of Expenditure.	GROSS AMOUNT.										
Customs: Import Duties	£ 1,714 202 499 41 193 97 158 71 88 64 58 1,176 74 164	Commissioner	£ 627 513 51 562 1,206 1,331 815 421 234 95 1,315 713 600 827 491										
Imperial Grants:  Botanical Department In aid of Revenue	500 1,750	Expenditure from Imperial Grants : Botanical Department Iturricane Relief Sugar-cane Industry	500 225 267										

No. 14.—TOTAL AMOUNT of PUBLIC DEBT in the PRESIDENCY of MONTSERRAT outstanding on 31st March of each of the Years 1902, 1903, and 1904, with the RATES of INTEREST PAYABLE thereon.

						2	Iontserrat.		
	R	TES O	F INT	EREST			ANOUNT OF	Public Debt outs:	TANDING ON
						ļ	1902.	1903.	1904.
5 per cent.					•••	 	.c 100	£ 900	£ 900
4½ "			•••			 	1,100	200	200
41 ,,	•••			•••		 	10,000	10,000	10,000
			Тота	.L	•••	 	11,200	11,100	11,100

Note.—The amount standing to the credit of the Sinking Fund was £1,050 on 31st March, 1902, £1,213 on 31st March, 1903, and £1,377 on 31st March, 1904.

No. 15.—Gross Amount of the various Branches of Public Revenue and Expenditure in the Presidency of the Virgin Islands during the Year ended 31st March, 1904.

	Virgin Islands.													
BRANCHES OF REVENUE.	GROSS AMOUNT.	BRANCHES OF EXPENDITURE.	GROSS AMOUNT.											
Customs: Import Duties Export , Tonnage Dues and Miscellaneous } Receipts Licences: Boat Horse Taxes: House and Land Fees, Fines, and Forfeitures Post Office Interest Miscellaneous	£ 592 411 41 100 75 42 361 231 250 9 52	Commissioner	£ 459 563 134 51 103 176 329 27 81 256 62 93											
Тотац	2,167	Тотаі,	2,312											
Imperial Grants: Botanical Department	517	Expenditure from Imperial Grants : Botanical Department	519											

## PUBLIC DEBT-VIRGIN ISLANDS-Nil.

No. 16.—NUMBER and TONNAGE of BRITISH and FOREIGN VESSELS ENTERED and CLEARED (at all PRESIDENCIES of the COLONY) in each of the Years 1901, 1902; and 1903.

ſ						ENTE	RED.			CLEARED.						
	YEARS.			Вил	usit.	For	Foreign.		ral.	Bur	risii.	Fou	non,	Total.		
			Vessels. Tons.		Vessels.	Tons.	Vessels.	Tons.	Vessels.	Tons.	Vessels.	Tons.	Vessols.	Tons.		
1	001		•••	3,691	814,751	729	53,413	4,123	898,191	3,747	814,791	724	52,780	4,171	897,574	
1	002		•••	3,615	901,686	786	37,606	4,431	912,292	3,706	901,862	792	38,391	4,198	913,236	
1	901	•••	•••	4,152	4,152 904,042		42,113	4,817	946,155	4,121	903,863	662	42,062	1,783	915,625	

Note.—This and the following shipping tables include the "Internal Trade," i.e., trade between the several Presidencies of the Colony. For details, see Table No. 18.

No. 17.—NUMBER and TONNAGE of SAILING and STEAM VESSELS of EACH NATION ENTERED and CLEARED (at all PRESIDENCIES of the COLONY) during the Year 1903.

				ENT	ERED.			GLEARED.						
Nationality of Vessels.		SAII	LING.	Str	. KA	Тот	ral.	SAILI	NG.	ST	EAM.	То	TOTAL.	
	Vessels. Tons.		Tons.	Vessels.	Tons.	Vessels.	Tons.	Vessels. Tons.		Vessels.	Tons.	Vessels.	Tons.	
British		3,524	32,626	628	871,416	4,152	904,012	3,493	32,147	628	871,416	4,121	903,563	
Norwegian		_	-	19	18,590	19	18,590	-	_	19	18,590	19	18,590	
Danish	•••	156	517	_	- 1	156	517	155	498	_	_	155	498	
Dutch		381	3,922	-	_	381	3,922	378	3,826	_	-	378	3,826	
French		85	1,737	5	313	90	2,080	86	1,801	ū	343	91	2,114	
Italian		_		10	15,192	10	15,192	_	_	10	15,192	10	15,192	
American	•••	9	1,812	-	_	9	1,812	9	1,812	-	-	9	1,812	
Total		4,155	40,614	662	905,511	4,817	946,155	4,121	40,084	662	905,511	4,783	915,625	

No. 18.—Number and Tonnage of British and Foreign Vessels Entered and Cleared (at all Presidencies of the Colony) from and to each Country, with Cargoes and in Ballast, during the Year 1903.

_		With C	argoes.			In Ba	LLAST.		WITH C	argoes 1	AND IN BA	LLAST.	
COUNTRIES  FROM AND TO WHICH ENTERED AND CLEARED.	BRIT	risir.	Fore	ign.	Buir	1811.	Fore	ign.	Brit	1811.	Fore	ign,	
AND OBBANIAN	Vessels.	Tons.	Vessels.	Tons.	Vessels.	Tons.	Vessels.	Tons.	Vessels.	Tons.	Vessels.	Tons.	
					~ 10.5	ENTE	ERED.			-			
** ** * ****		2 201		Î					3	3,164		-	
United Kingdom   British Possessions :	3	3,164	_	_	_	_	_	_	"	3,101	_	_	
North America	4	671	-	-	-		-	_	4	671	-	-	
West Indics	120	72,506	9	2,737	30	8,835	2	1,750	150	81,311	11	4,48	
"Internal Trade"	1,213	471,331	19	3,417	213	46,719	11	1,665	1,426	518,050	30	5,05	
Foreign Countries: Danish Ports	1,783	56,218	103	1,795	279	4,201	83	473	2,062	60,600	161	2,26	
Dutch "	63	4,458	253	2,213	33	258	93	904	96	4,746	316	3,11	
French	283	175,937	71	2,867	105	26,217	26	6,924	388	202,184	97	9,79	
Portuguese Ports .	-		5	721	1	249	-	-	1	249	5	72	
United States	20	32,955	14	16,628	-	- ;	-	_	20	32,955	14	16,62	
American West   Indies.	-	-	-		2	173	-	_	2	173	-		
Venezuelan Ports	-	-	-	_	-	-	1	19	_	-	1	1	
Totals of British   And of Forkign	3,489	\$17,270	474	30,378	663	86,772	191	11,735	4,152	901,012	665	42,11	
(Vessels		3	,963				851			4,	,817		
TOTAL Tons		817	,618		İ	98,	507			946	,155		
				199				J		-			
	_	·-		ı		CLE	ARED.						
United Kingdom	2	2,321	_	_	_	_	_	_	2	2,321	-		
British Possessions: North America	8	   1,368	2	407	1	166	_	_	9	1,531	2	, 40	
West Indies	98	68,823	8	7,024	32	18,970	2	1,506	130	87,793	10	8,5:	
" Internal Trade"	1,129	417457	24	2,115	247	50,585	4	2,431	1,376	468,012	28	4,5	
Foreign Countries:			1		233	1,453	12	882	2,023	73,832	163	3,6	
Danish Ports Dutch	1,790	72,379 729	330	2,742 3,013	52	723	21	210	105	1,452	351	3,2:	
	Į.	195,114	sı	9,001	137	57,990	16	7,641	420	253,104	ì	16,6	
Spanish	20	706	3	109	l I			_	20	706	3	1	
Portuguese Ports .	_	_	1	739	1	_	_			_	1	7	
United States	14	13,591	3	2,684	4	347	1	1,494	18	13,938	4	4,1	
American West !	2	178	_	_		407	]_	_	6	585	_		
Indies. I Hayti and San : Domingo. j	5	78	_	-	7	175	1	61	l	253	1	:	
TOTALS OF BRITISH	3,404	772,747	606	27,837	717	130,816	56	14,225	4,121	903,563	662	42,0	
$_{\text{Toral}} \left\{ \begin{matrix} \text{Vessels} \\ \text{Tons} \end{matrix} \right.$						773 145,041				4,783 945,625			

No. 19.—NUMBER and TONNAGE of VESSELS ENTERED and CLEARED at EACH PORT, with CARGOES and IN BALLAST, during the Year 1903.

				ENTE	ERED.					CLEA	RED.		
Ports.	Ports.		argoes.	In Ba	LLAST.	То	ral.	With C	ARGOES.	In Ba	LLAST.	Тотль.	
		Vessels.	Tons.	Vessels.	Tons.	Vessels.	Tons.	Vessela.	Tons.	Vessels.	Tons.	Vessels.	Tens.
Antigua : St. John's		507	232,960	56	21,479	33	257,439	432	190,826	131	66,581	563	257,107
St. Christopher: Basseterre Sandy Point		688 67	233,382 475	201 3	8,461 28	889	211,846 503	851 17	221,923 159	77	16,637 28	928 21	211,560 187
Nevis: Charlestown Anguilla:		61	31,686	10	345	74	35,031	60	35,011	9	512	69	35,553
Road Sandy Hill	•••	40 48	313 214	83 52	915 230	123 100	1,288 444	66 66	777 427	43 56	375 177	109 122	1,152 601
Montserrat: Plymouth Dominica:	•••	376	127,572	66	20,161	442	147,736	360	133,105	86	14,276	416	117,381
Roseau Portsmouth	•••	269 78	210,107 2,405	55 51	42,011 678		252,151 3,083	206 130	207,106 3,210	99 20	41,571 331	305 150	251,677 3,511
Virgin Islands: Road Town West End	···	1,012 811	3,501 2,003	171 103	939 191	1,183	4,440 2,191	1,030 792	2,968 2,012	174 74	1,426 127		1,391 2,169
TOTAL	•••	3,963	817,618	851	98,507	4,817	946,155	4,010	800,581	773	145,011	4,783	915,625

No. 20.—TOTAL VALUE of the IMPORTS (a) and EXPORTS (a) of MERCHANDISE and of BULLION and SPECIE into and from all the PRESIDENCIES of the COLONY in each of the Years 1901, 1902, and 1903.

					IMPORTS. (a)		Exports. (a)				
	Y	eans.		Merchandise.	Bullion and Specie.	TOTAL.	Merchandise.	Bullion and Specie.	TOTAL.		
1901				 £ 371,155	£ 4,669	£ 375,824	£ 315,714	£ 5,649	£ 321,363		
1902				 388,289	9,363	397,652	322,415	20,863	313,308		
1903	•••	•••	•••	 392,779	1,501	394,280	311,903	17,102	329,005		

(a) Including "Internal Trade," i.e., the trade between the several Presidencies of the Colony, for which see Table No. 22.

No. 21.—TOTAL VALUE of IMPORTS (a) and EXPORTS (a) into and from EACH PRESIDENCY of the LEEWARD ISLANDS in each of the Years 1901, 1902, and 1903.

1		Imports. (a)		Exports. (a)			
Prisidencies,	1961.	1902.	1903.	1901,	1902.	1903,	
Antigua	£ 121,347	£ 152,425	£ 136,147	£ 112,508	£ 99,823	£ 110,036	
St. Christopher-Nevis !	149,729	137,735	137,074	127,051	140,916	127,559	
Dominica ;	79,386	88,737	95,149	66,892	80,794	69,381	
Montserrat	22,247	15,596	21,279	11,693	17,718	16,421	
Virgin Islands	3,115	3,159	4,631	3,219	4,027	5,602	
Total Lerward Islands	375,821	397,652	394,280	321,363	343,308	329,005	

(a) Including "Internal Trade," i.e., the trade between the several Presidencies of the Colony; for which see the next table.

No. 22.—Total Value of Imports (a) and Exports (a) (including Bullion and Specie) from and to each Country, distinguishing the Exports of Domestic and other Produce, during the Year 1903.

								Exports. (a)			
(	Countries,						Produce of the Leeward Islands.	Produce of Other Countries.	Total.		
United Kingdom	•••	•••	•••	•••	•••	£ 168,700	£ 60,212	£ 6,936	£ 67,178		
British Possessions: North America West Indies:	:		•••			26,870	139,801	283	110,087		
Barbados Trinidad	•••	•••	•••	•••	•••	9,760 597	1,934 431	199 4,828	2,133 5,262		
Jamaica Demerara Windward Islai	 nds	•••	•••	•••	•••	280 543 1,089	 86 1,037	1,300 120	1,386 1,157		
"Internal Trade" Other British Pos	•••	•••				16,580 12,577	9,681 968	7,852 1,082	17,536 2,050		
To	ral Br	ITISI	Possn	ssions		68,296	153,917	15,661	169,611		
	ral Bu	ITISI	Enti	RK	•••	236,996	214,189	22,600	236,789		
Foreign Countries: Danish Ports Germany	•••	•••	•••	•••		3,212	6,211	592	6,836		
Dutch Ports Belgian "	•••	•••	•••	•••		1,030 1,030 12	739	4,116	4,855		
French ,, Portuguese Por	ts		•••	•••		2,514 16	1,319 —	4,707	6,026		
United States Porto Rico Colon	•••	•••	•••	•••		150,210	60,706 —	13,761 32	71,467 32		
	ral Fo					157,284	69,008	23,208	92,216		
		То	TAL	•••		391,280	283,197	45,808	329,005		

⁽a) Including "Internal Trade," i.e., the trade between the several Presidencies of the Colony.
(b) So described in the original returns.

No. 23.—QUANTITIES and VALUE of PRINCIPAL ARTICLES (including BULLION and Specie) Imported from various Countries (exclusive of "Internal Trade") during the Year 1903.

ARTICLES, AND COUNTRIES WHENCE IMPORTED.	Quantities,	Value.	ARTICLES, AND COUNTRIES WHENCE IMPORTED.	Quantitles.	Value.
Bacon and Hams: United Kingdom British Possessions United States Other Foreign Countries	Lbs, 8,994 1,861 33,929 266	£ 426 73 1,125 14	Boots and Shoes:  United Kingdom British Possessions United States Other Foreign Countries	= =	£ 3,223 683 4,970 5\$
Total	15,050	1,638	Total	-	8,934
Beef (Salted and Dried): United Kingdom British Possessions United States Total	Lbs. 50 5,800 125,890	1 95 1,705 1,804	Bread and Biscuits: British Possessions Danish Ports United States	Barrels, 58 14 14,085 14,157	35 11 8,690 8,739
Beer and Ale: United Kingdom British Possessions Foreign Countries Total Books and Printed		1,282 421 186 1,889	Butter: United Kingdom British North America Barbados Foreign Countries Total	Lbs. 40,883 21,443 1,549 7,088	2,290 1,232 53 292 3,867
Matter (including Maps, Pictures, &c.): United Kingdom Britisl, Possessions Foreign Countries	<u>-</u>	1,391 123 71 1,585	Oleo-margarine: Barksdos French Ports United States Total	Lbs. 8,960 1,100 178,701 188,761	177 24 3,954 4,155

No. 23—QUANTITIES and VALUE of PRINCIPAL ARTICLES (including BULLION and SPECIE)
IMPORTED from VARIOUS COUNTRIES (exclusive of "Internal Trade") during the Year 1903
—continued.

ARTICLES, AND COUNTRIES WHENCE IMPORTED.	Quantitics.	Value.	ARTICLES, AND COUNTRIES WHENCE IMPORTED.	Quantities.	Value.
Cement: United Kingdom British Possessions Foreign Countries	Barrels. 1,802 431 105	£ 1,191 334 68	Flour of Wheat: British Possessions Danish Ports Dutch Ports	Barrels. 818 966 11	£ 869 1,223 14
Total	2,311	1,593	United States Total	49,730 51,525	48,611 50,750
Coul: United Kingdom British Possessions Foreign Countries Total	Tons. 390 146 96	656 378 185	Furniture: United Kingdom British Possessions United States	=   =	372 303 517
1001	632	1,219	Other Foreign Countries  Total		1,365
Coffee: United Kingdom British Pessessions Foreign Countries Total	Lbs. 432 8,790 11,116 20,338	26 141 165 332	Grain: Corn and Wheat: British Possessions United States	Bushela, 434 35,405	
Coston Woollon Zinn	· · · · · · · · · · · · · · · · · · ·	Marine - vis	Other Foreign Countries	15	<u> </u>
Cotton. Woollen, Linen, &c., Manufactures (i.e., all inade material): (a) United Kingdom	=	14,234 1,032 78 1,392 341	Itice: United Kingdom British Postessions Foreign Countries	25,551 Lhs. 1,478,093 55,154 34,219	7,391 311 183
Total	_	47,077	Total	1,567,466	7,915
Drugs, Chemicals, and Surgical Appliances: United Kingdom British Possessions French Ports United States	_ _ _	2,561 247 1 1,465	Government Stores : United Kingdom British Possessions Poreign Countries Total	=	8,048 316 615 8,979
Total		4,274			
Earthen and Glass Wares: United Kingdom British P.esessiona United States Other Foreign Countries Total	_ _ _	1,873 59 818 529 3,279	Inberdushery and Millinery (i.e., made Glothing, Hats, Gloves, &c.): United Kingdom British Possessions United States Other Foreign Countries Total	=	25,917 794 918 300
-					
Fancy Goods, Toys, &c.: United Kingdom British Possessions Foreign Countries	-	1,835 59 861 2,755	Hardware: United Kingdom United Kingdom United States Other Foreign Countries	=	11,293 450 2,674 162
].			Total	-	14,579
Fish:  Dried: United Kingdom British North America British Sorth America Trinidad United States Other Foreign Countries	Cwts, 27 14,391 1,299 4 873	12,768 1,227 3 921 16	Lard: United Kingdom British Possessions Danish Ports United States	1.bs. 43 3,000 999 122,380	1 60 24 2,127
Total	16,609	14,979	Total	126,422	2,212
Pickled Herrings: British North America Other British Possessions United States	Barrels, 3,224 27 11	2,981 31 12	Leather and Saddlery: United Kingdom British Possessions Foreign Countries	=	1,867 93 479
Total	3,262	3,024	Total	~	2,439

No. 23.—QUANTITIES and VALUE of PRINCIPAL ARTICLES (including BULLION and SPECIE) IMPORTED from VARIOUS COUNTRIES (exclusive of "Internal Trade") during the Year 1903—continued.

ÀRTICLES, AND COUNTRIES WHENCE	Quantities.	Value.	ARTICLES, AND COUNTRIES WHENCE	Quantities.	Value
Imported.			IMPORTED.		
Machinery for Manufacture of Sugar:		£	Soap:	Lbs.	£
facture of Sugar : United Kingdom		9,868	United Kingdom British North America	408,566	3,669
Barbados	• —	48	Other British Possessions	95,298 18,026	899 176
Foreign Countries	_	77	United States	31,645	287
Total	_	9,993	Other Foreign Countries	3,610	38
			Total	557,145	5,069
Manures:		5 000	Spirits:		
United Kingdom British North America	:	7,626 $1,130$	Brandy, Gin, Rum, and Whiskey:	Proof Gallons.	
Barbados	- 1	151	United Kingdom	8,279	2,849
Foreign Countries		59	British Possessions	3,773	578
Total	. –	8,966	Foreign Countries  Total	2,888	4,199
			Total	14,540	4,10.
Meal (Corn). (including Maize Flour) :	Barrels.		Sugar : Muscovado :	Lbs.	
British Possessions United States	239 19,697	$211 \\ 15,406$	Barbados	4.940	23
Other Foreign Countries	102	15,406 97	Danish Ports	17,474	13
Total	20,038	15,714	Total	22,414	160
			Other:	Lbs.	
Oil:	I		United Kingdom British Possessions	98,023 39,780	781 261
Kerosine:	· Cases.		Foreign Countries	19,308	170
British Possessions Danish Ports	96 146	36 55			
United States	16,989	5,110	Total	157,111	1,22
Total	17,222	5,201			
		<del></del>	Tea: United Kingdom	Lbs. 13,178	787
,,,,,,,,,,,,,,,,,,,,,,,,,,,,,,,,,,,,,,,			British Possessions	211	12
Whale: (a) British Possessions	. Gallons. 135,007	11,638	Foreign Countries	113	
	200,001	11,000	Total	13,502	807
Dilmeal and Oil Cake:	Lbs.		- Tobacco :		
United Kingdom	328	2	Unmanufactured:	Lbs.	
British Possessions United States	5,825 1,486,066	$\frac{25}{5,326}$	United Kingdom Danish Ports	599	(
ŀ	1,100,000		Danish Ports United States	2,646 98 440	55 1,980
Total	1,492,219	5,353	Total	101,685	2,041
)					
Paper and Stationery: United Kingdom	' _	1,303	Manufactured (including     ('igars and Cigarettes) :		
British Possessions	-	134	United Kingdom	_	745
United States Other Foreign Countries	=	998 12	British Possessions Foreign Countries	· <u> </u>	161 270
· ·			_		
Total	_	2,447	Total		1,17
Pork, Pickled or Salted:	Lbs.		Wine:		
British Possessions	14,600	263	United Kingdom	_ [	1,709
Danish Ports	457	10	British Possessions	-	167
United States	519,040	10,754	French Ports Other Foreign Countries	=	51 80
Total	534,097	11,027	Total		2,470
Rope, Cordage and Naval Stores :			Wood and Timber: Shooks:	Dynalla.	
United Kingdom		1,561	United Kingdom	Bundles, 380	255
British North America	-	535	British Possessions	1,425	509
Foreign Countries		762	United States	9,506	3,057
Total	-	2,858	Total	11,311	3,818

No. 23.—QUANTITIES and VALUE of PRINCIPAL ARTICLES (including BULLION and SPECIE) IMPORTED from VARIOUS COUNTRIES (exclusive of "Internal Trade") during the Year 1903—continued.

ARTICLES, AND COUNTRIES WHENCE IMPORTED.	Quantities.	Value.	ARTICLES, AND COUNTRIES WHENCE IMPORTED.	Quantities.	Value.
Wood and Timber—cont.  Hoops, Shingles, Cypress and Wallaba: United Kingdom British North America Other British Possessions Foreign Countries  Total	= = = = = = = = = = = = = = = = = = = =	£ 493 713 403 165 1,772	Wood and Timber—cont. White Pine and Spruce: British North America Other British Possessions United States Danish Ports Total	Feet. 647,755 23,679 636,996 21,419	£ 2,532 177 3,924 190 6,823
Pitch Pinc: British Possessions United States Danish Ports Total	Feet. 61,744 246,445 2,400 310,589	696 1,549 29 2,274	Bullion and Specie; United Kingdom  TOTAL VALUE OF ALL ARTICLES IMPORTED (INCLUDING BULLION AND SPECIE)	£377,	1,300 700 (a)

⁽a) Exclusive of "Internal Trade," i.e., trade between the several Presidencies of the Colony, for which see Table No. 22.

No. 24.—QUANTITIES and VALUE of PRINCIPAL ARTICLES of DOMESTIC PRODUCE EXPORTED to VARIOUS COUNTRIES (exclusive of "Internal Trade") during the Year 1903.

ARTICLES, AND COUNTRIES TO WHICH EXPORTED.	Quantities.	Value.	ARTICLES, AND COUNTRIES TO WHICH EXPORTED.	Quantities.	Value.
Bay Leaves: United States	_	£ 783	Limes and Lime Juice · United Kingdom British North America Other British Possessions	_	£ 14,624 1,055 212
Coal : Danish Ports	Tons.	9	French Ports United States Total		8,713 24,608
Cocoa: United Kingdom Barbados Other British Possessions Foreign Countries	Lbs. 871,768 46,933 51,082 954	18,617 1,002 1,091 20	Live Stock:  Cattle: British Possessions Danish Ports Other Foreign Countries  Total	No. 120 1,099 46 1,265	456 2,614 161 3,231
Total Cotton, Raw: United Kingdom	270,732 Lbs. (a) 59,391	2,672	Molasses: United Kingdom British North America Bermuda United States Other Foreign Countries		999 21,787 63 9,270 328
Essential Oils and Essences: United Kingdom United States Total	Gallons. 2,976 187	1,582 114 1,696	Total  Spirits:  **Rhum:* United Kingdom  British Possessions	Proof Galls. 12,177	32,447 451
Fruit and Vegetables, Fresh:		2,786	Foreign Countries  Total	2,230 2,028 16,435	83 77 611
United Kingdom British Possessions Other Foreign Countries Total	=	1,297 949 5,032	Sugar: United Kingdom British North America	Tons. 2,103 16,948	15,158 115,266
Hides and Skins: British Possessions United States Other Foreign Countries	=	266 935 38	Windward Islands United States Other Foreign Countries Total	5,791 177 25,020	39,027 (b) 1,242 (b) 170,695
Total	_	1,239	TOTAL VALUE OF ALL ARTICLES OF DOMESTIC PRODUCE EXPORTED.	£273,5	13 (o)

⁽a) Stated to be approximate only.
(b) Including £8, the value of a quantity for which the weight was not stated.
(c) Exclusive of "Internal Trade," i.e., trade between the several Presidencies of the Colony, for which see Table No 22.

No. 25.—Rates and Amount of Customs Duties levied on Principal Dutiable Articles Imported into each Presidency during the Year 1903.

	Rat		ORT DUTY 1 E YEAR 19		RING	
PRINCIPAL DUTIABLE ARTICLES.	Antigua. (e)	St. Kitts- Nevis. (a)	Dominica.	Mont- serrat. (a)	Virgin Islands.	AMOUNT RECEIVED.
IMPORT DUTIES.						
Butter per 100 Lbs.	s. d. 11 0	s. d. 8 4	s. d. 10 0	s. d. 8 4	s. d. 5 0	. <b>£</b> 358
Cottons, Woollens, and Linens ad val.	13} %	10 %	121 %	10 °/。	10 %	5,136
Fish, Dried per Cwt.	2 0	1 6	2 6	16	per 100 lbs. 2 1	} 1,680
Flour, Wheaten per Barrel	6 8	(a)6 0	6 0	5 0	3 6	14,161
Grain: Rice per 100 Lbs.	2 9	1 01	2 6	2 1	3 0	1,312
Haberdashery and Millinery ad val.	131 %	10 %	12½ %	10 °/。	10 %	3,063
Hardware "	131 %	10 %	12} %	10 %	10 %	1,389
Meal (Cornmeal and Maize Flour) per Barrel	2 8	2 1	3 0	2 0	2 0	2,303
Oil, Kerosene or Petroleum { per Imperial } Gallon,	0 3	(a)0 3	(1)0 33	0 21	0 21	1,803
Pork per 100 Lbs.	5 6	4 2	4 2	4 2	4 2	1,267
Soap : Scented and fancy ad ral. Other per 100 Lbs.	263°/ ₅	20 °/ ₆ 4 2	20 °/, 4 2	20 °/。 4 2	10 °/. 4 2 }	1,178
Spirits: Brandy per Gall.	10 0	(a)8 0	5 0	5 0	2 0	336
Gin "	10 0	(c) 4 2	4 2	4 2	1 3	2,243
Rum ,,	4 4	(c) 4 0	4 2	3 3	1 3	2,859
Whiskey "	10 0	(a) 6 6	4 6	4 6	2 0	2,957
Tobacco: Unmanufactured: If in packages containing not less than 500 lbs	1 0 2 8 "Long	(a)0 11 2 0	0 9 2 0	0 9 2 0	0 3 }	5,098
Cigars ,, {	Toms," 3s. 4d.; 1 Other, 3s. 4d. and 10 % ad val.	"Long Toms," 2s. 6d.; Other,5s.	" Long Toms," 1s. 6d.; Other, 5s.	" Long Toms," 2s. 6d.; Other, 5s.	"Long Toms," 9d; Other, 1s.	} 118
Cigarettes "	3 4	2 6	2 6	2 6	1 0	438
Manufactured "	3 4	(a)2 11	2 6	2 6	1 0	387
Wine ad ral.	33} %	(0) 25 %	(d)25 %	25 °/。	10 %	548
Wood and Timber:	8 4	6 3	8 4	6 3	6 3	539
TOTAL AMOU	nt of Dui	ry Receiv	ED ON ALL	ARTICLES	IMPORTED	62,826

Note.—Goods (other than Rum) being the growth, produce, or manufacture of, or raised in, any of the Leeward Islands were admitted into any other of the islands, duty free.

(a) In Montserrat the rates given in the table were increased by 33½°/_o; and in St. Kitts-Nevis by 10°/_o (except as regards flour, petroleum, brandy, whiskey, and tobacco unmanufactured, in packages containing not less than 500 lbs.) during the year 1903.

(b) When imported in cases; otherwise 4d. per gallon.

(c) With an additional charge of 20°/_o on the above rates of duty.

(d) Claret in wood, or other packages containing more than one quart, the declared value of which does not exceed £5 for 45 gallons, is rated at 6d. per gallon.

(e) The revised tariff for Antigua came into force on January 8th, 1903.

No. 26.—RATES and AMOUNT of CUSTOMS DUTIES levied on all DUTIABLE ARTICLES EXPORTED from the Presidencies of St. Christopher-Nevis, Dominica, and the Virgin Islands during the Year 1903.

Presidency.	Articles.	RATES OF EXPORT DUTY LEVIED DURING THE YEAR 1903.	AMOUNT RECEIVED AND PAID INTO THE TREASURY.
	EXPORT DUTIES.  Sugar: On every Hogshead not exceeding 42 inches truss Tierce not exceeding 30 inches truss	s. d. 4 8 3 2	£
St. Christopher- Nevis (a)	, Barrel	0 61 4 8	216
	Rum per 100 Gallons	3 6	
	Bay Leaves per 100 Lbs.	1 3	5
	Canoe Shells Each	1 0	
	700 73	1 0	
	0.0.	1 6	
ł	Essential Oils :	'	}
	Bay per Gallon	6 0	
	Other (if expressed or equelled) ,, ,, (if otherwise extracted) ,,	3 0 1 0	1
	Farine Manioc per Bushel	0 3	
	Fruit, Fresh:		
	Bananas per 100 Bunches   Limes per Barrel	2 1 0 1	
	,,	0 01 0 3	
]	" per Box (b)	0 11	
Dominica	Fruit, Preserved: Limes, Pickled per Barrel	0 6	1,415
	Tamarinds ,,	1 0	
	Fruit-jams and Fruit-jellies per 100 Lbs.	4 2	
	Ginger per Barrel	0 6	
	Hides and Skins: Cattle Each	0 3	
	Other per Dozen	0 3	
	Lime Juice : Concentrated per Gallon	0 11	
	Raw per 10 Gallons	0 14	}
1	Live Stock, Horned Cattle per Head	6 0	
	Starches per 100 Lbs.	1 0	
	Turtle Shell per Lb.	0 6	
	Wood: Firewood per Cord	1 0	
l	Logwood ,,	2 0	J
ſ	Building Lime per Barrel	0 2	h
	Charcoal ,,	0 1	
	Live Stock : Asses per Head	2 0	
	Bulls, Cows, or Oxen	8 0	ł
Virgin Islands {	Calves (not more than 9 months' old) ,,	4 0	} 411
1	Goats or Kids ,, Hogs and Pigs (other than sucking) ,,	1 0	}
1	Horses, Mules, or foals of either sex ,,	6 0	1
	Pigs (sucking), Sheep or Lambs ,,	0 6	
	Sweet Potatoes, Yams, and Tanniers per 100 Lbs.	0 6	1
l l	Wrecked Goods ad val.	10°/ ₀	j

Note.—No Export Duties were levied in the Presidencies of Antigua and Montserrut.

(a) The export duties imposed on Sugar and Rum in St. Kitts-Nevis under Ordinance No. 1 of 1898 were suspended by Ordinance No. 7 of 1902 to 30th September, 1903, and then continued by Ordinance No. 10 of 1902.

(b) Not exceeding half a barrel.

No. 27.—Amount Deposited in and Withdrawn from the Government Savings Banks of the several Presidencies in each of the Years 1901, 1902, and 1903, with the Number of Depositors and Amounts standing to their Credit at the end of each of those Years.

						•	Amount.		
	Pre	SIDEN	ov.		NUMBER OF DEPOSITORS AT END OF YEAR.	Deposited. (a)	Withdrawn.	Standing to credit of Depositors at end of Year, including Interest credited.	
	-			•		in the second of the second of the second of the second of the second of the second of the second of the second of the second of the second of the second of the second of the second of the second of the second of the second of the second of the second of the second of the second of the second of the second of the second of the second of the second of the second of the second of the second of the second of the second of the second of the second of the second of the second of the second of the second of the second of the second of the second of the second of the second of the second of the second of the second of the second of the second of the second of the second of the second of the second of the second of the second of the second of the second of the second of the second of the second of the second of the second of the second of the second of the second of the second of the second of the second of the second of the second of the second of the second of the second of the second of the second of the second of the second of the second of the second of the second of the second of the second of the second of the second of the second of the second of the second of the second of the second of the second of the second of the second of the second of the second of the second of the second of the second of the second of the second of the second of the second of the second of the second of the second of the second of the second of the second of the second of the second of the second of the second of the second of the second of the second of the second of the second of the second of the second of the second of the second of the second of the second of the second of the second of the second of the second of the second of the second of the second of the second of the second of the second of the second of the second of the second of the second of the second of the second of the second of the second of the second of the second of the second of the second of the second of the second of the second of the second of the second of	1901.		
Antigua	•••	•••			 1,520	£ 13,060	£ 10,546	£ 44,237	
St. Christoph	er-Ne	vis			 438	4,274	5,010	10,559	
Montserrat				•••	 169	3,563	3,800	3,136	
Dominica		•••	•••	•••	 389	(b) 2,772	1,974	7,637	
					1902.				
Antigua					 1,773	£ ,9,861	£ 12,875	£ 41,225	
St. Christoph	er-Ne	vis			 493	5,636	4,415	11,730	
Montserrat					 161	3,173	2,729	3,581	
Dominica		•••			 432	2,887	2,700	7,824	
						]	903.	·	
Antigua				•••	 1,633	£ 10,577	£ 11,769	£ 40,032	
St. Christophe	er-Nev	is	•••		 468	5,315	5,162	11,932	
Montserrat					 190	2,424	2,215	3,790	
Dominica		•••			 440	3,419	3,320	7,923	

Note.—There is no Savings Bank in the Virgin Islands. The rate of interest allowed in each Presidency is 3 per cent., except in Montserrat, where it was reduced to 2½ per cent. on 1st April, 1902.

No. 28.—ESTIMATED NUMBER of LETTERS, &c., RECEIVED from and DESPATCHED to PLACES ABROAD, distinguishing each PRESIDENCY, in each of the Years 1901, 1902, and 1903.

Presidency,			AND POST	Parc	DELS.	NEWSPAPERS AND OTHER ARTICLES.		
			Received.	Despatched.	Received.	Despatched.	Received.	Despatched
			1901.					
Antigua		•••	No. 86,075	No. 81,416	No. 2,277	No. 458	No. 51,537	No. 13,100
St. Christopher-Nevis			116,735	116,064	2,084	336	52,662	11,186
Dominica	•••	•••	55,030	58,773	1,614	267	28,301	6,435
Montserrat	• .•		26,863	24,342	551	103	8,200	1,821
Virgin Islands	• •		3,140	3,876	89	32	1,874	99
TOTAL			287,643	284,471	6,615	1,196	142,574	32,641

⁽a) Including accrued interest.

⁽b) Excluding accrued interest.

713

No. 28.—ESTIMATED NUMBER of LETTERS, &c., RECEIVED from and DESPATCHED to PLACES ABROAD, distinguishing each Presidency, in each of the Years 1901, 1902, and 1903—continued.

Presidenc	ΣΥ				AND POST	PAR	cels.	NEWSPAPERS AND OTHER ARTICLES.	
				Received.	Despatched.	Received.	Despatched.	Received.	Despatched.
		and the boundary of the				19	002.		•
Antigua				No. 93,727	No. 96,225	No. 2,795	No. 643	No. 50,174	No. 13,631
St. Christopher-Nevis				112,833	124,221	2,224	447	50,128	9,602
Dominioa				59,514	51,545	1,671	248	31,590	6,054
Montserrat				41,931	27,149	491	85	8,672	1,868
Virgin Islands				2,574	4,042	79	24	1,628	100
TOTAL				310,579	303,182	7,260	1,447	112,192	31,255
			:		·	19	003.		
Antigua				No. 91,126	No. 91,100	No. 2,703	No. 583	No. 50,204	No. 12,164
St. Christopher-Nevis				136,621	112,688	2,423	425	63,834	8,508
Dominica		•••		64,831	55,224	1,898	326	38,064	8,827
Montserrat				27,763	20,006	480	75	11,088	1,719
Virgin Islands				2,429	2,785	67	18	1,918	341
Total				322,770	281,803	7,571	1,427	165,108	31,559

Note.—There were 33 Post Offices open in the Colony at the end of 1903.

No. 29.—Amount of Money Orders Issued and Paid in each Presidency of the Colony in each of the Years 1901, 1902, and 1903.

					Mon	EY ORDERS,		
		•	Antigua.	St.Christopher- Novis.	Dominica.	Montserrat.	Virgin Islands.	TOTAL.
					19	001.	-	
Issued	•••	•••	 £ 5,778	£ 5,015	£ 4,641	£ 7,210	£ 423	£ 23,067
Paid			 4,005	11,182	1,615	1,728	206	18,736
					19	02.		ı
Issued	•••		 £ 6,297	£ 5,145	£ 4,744	£ 5,689	£ 569	£ 22,444
Paid	•••	•••	 1,285	10,300	1,660	5,611	215	22,101
			• •	1	19	03.		
Issued			 £ 5,950	£ 5,142	£ 4,868	£ 5,285	£ 1,375	£ 22,620
Paid	•••	•••	 4,524	11,109	1,538	5,097	167	22,435

Note.—There were 6 Money Order Offices open in the Colony at the end of 1903.

RAILWAYS.—There are no railways in the Colony of the Leeward Islands.

TELEGRAPHS.—There is telegraphic communication between the Leeward Islands (exclusive of Montserrat and the Virgin Islands) and Europe and the United States by means of the West India and Panama Telegraph Company's line. There are seven miles of line open both in the Presidencies of Antigua and St. Kitts.

No. 30.—LENGTH of GOVERNMENT TELEPHONE LINES open at the end of each of the Years 1901, 1902, and 1903.

Danasa		TELEPHONE LINES.						
Presidencies,	1901.	1902.	1903.					
and the second second second second second second second second second second second second second second second second second second second second second second second second second second second second second second second second second second second second second second second second second second second second second second second second second second second second second second second second second second second second second second second second second second second second second second second second second second second second second second second second second second second second second second second second second second second second second second second second second second second second second second second second second second second second second second second second second second second second second second second second second second second second second second second second second second second second second second second second second second second second second second second second second second second second second second second second second second second second second second second second second second second second second second second second second second second second second second second second second second second second second second second second second second second second second second second second second second second second second second second second second second second second second second second second second second second second second second second second second second second second second second second second second second second second second second second second second second second second second second second second second second second second second second second second second second second second second second second second second second second second second second second second second second second second second second second second second second second second second second second second second second second second second second second second second second second s	Miles.	Miles.	Miles.					
Antigua	90	90	90					
St. Christopher	51	51	51					
Dominica	_	42	45					

Note.—There are no telephone lines in Montserrat and the Virgin Islands.

No. 31.—AVERAGE PRIOES of VARIOUS ARTICLES of USE or CONSUMPTION in each of the Years 1901, 1902, and 1903.

										Avera	GE PRICES.
			A	RTICLE	SS.					1901, 19	02, and 1903
Beef				•••		•••			per Lb.	<b>£</b> 0	s. d. 0 6
Beer	•••				•••				per Pint	0	0 6
Butter, Salt	•••	•••					•••	•••	per Tin	0	1 6
Cheese	•••	•••							per Lb.	0	0 10
Coffee		•••		•••		•••		•••	"	0	1 6
Eggs		•••		•••	•••		•••	•••	per 100	υ	6 5
Flour, Wheaten				•••	•••	•••	per I	arrel	of 196. Lbs.	1	5 0
Live Stock:											
Goats	•••	•••	•••	•••	•••	•••	•••	•••	Each	41.	to 8s.
Horned Cat	tle	•••			•••	•••	•••	•••	"	3 <i>l</i> .	to 10 <i>l</i> .
Horses	•••	•••	•••	•••			•••		"	87.	to 201.
Sheep	•••	•••		•••	•••	•••	•••	•••	"	Gs.	to 15s.
Swine			•••	•••			•••	•••	,,	4s.	to 11.
Milk	•••	•••	•••	•••	•••	•••	•••	•••	per Gallon	1s. 1	o 1s. 3d.
Mutton	•••	•••	•••	•••	•••	•••	•••	•••	per Lb.	0	0 7
Pork	•••	•••	•••	•••	•••			•••	11	0	0 5
Rice	•••	•••	•••	•••	•••	•••	•••	•••	"	0	0 11
Salt	•••	•••	•••	•••	•••	•••	•••	•••	"	0	0 1
Spirits, Brandy	•••	•••	•••	•••	•••	•••	•••	•••	per Bottle	0	6 6
Sugar	•••	•••	•••	•••		•••	•••	•••	per Lb.	0	0 21
Тев	•••	•••		•••	•••	•••	•••	***	n	0	2 6
Tobacco, Leaf	•••	•••	•••	•••	•••	•••	•••	•••	,,	0	1 8



#### WEST INDIES:-LEEWARD ISLANDS.

No. 32.—AVERAGE RATES of WAGES for VARIOUS DESCRIPTIONS of LABOUR in each of the Years 1901, 1902, and 1903.

		RATES OF WAGES.	
DESCRIPTIONS OF LABOUR.	1901.	1902.	1903.
Prædial: Men Per Day Women " " Children ander 16 " "	8d. to 10d. 3d. to 4d. 3d.	8d. to 10d. 3d. to 4d. 3d.	8d. to 10d. 3d. to 4d. 3d.
Domestic: Men Per Annum Women , ,	10 <i>l</i> . to 24 <i>l</i> . 4 <i>l</i> . to 15 <i>l</i> .	10l. to 24l. 4l. to 15l.	10 <i>l</i> . to 24 <i>l</i> . 4 <i>l</i> . to 15 <i>l</i> .
Trades:  Blacksmiths Per Day Coopers , ,, Carpenters , ,, Masons , , ,	1s. 6d. to 2s. ls. 6d. to 2s. ls. 6d. to 2s. 2s. to 2s. 6d.	1s. 6d. to 2s. 1s. 6d. to 2s. 1s. 6d. to 2s. 2s. to 2s. 6d.	1s. 6d. to 2s. 1s. 6d. to 2s. 1s. 6d. to 2s. 6d. 2s. to 2s. 6d.

Note.—In Dominica, the maximum rates of wages for "Trades and Prædial" were about 25 per cent. higher than those given above.

No. 33.—Abstract of Meteorological Observations taken at the undermentioned places in the Leeward Islands in each of the Years 1902 and 1903.

		Ċ	Antigua (1 10 feet abov	St. John's) 'e sea level)		ST. C	HRISTOPHE 60 feet abov	R (BASSETE ve sea level)	RRE)
_	Months.	19	02.	196	03.	1902. 190			03.
		Absolute Maximum.	Absolute Minimum	Absolute Maximum.	Absolute Minimum.	Absolute Maximum.	Absolute Minimum	Absolute Maximum.	Absolute Minimum.
TEMPERATURE OF THE AIR IN THE SHADE.	January February March April May June July July August September Soptember November December	Deg. Fah.  88 87 88 87 88 87 88 89 90 89 89 89	Deg. Fah. 68 61 61 69 70 71 69 72 71 71 69 67	Deg. Fah.  86 85 85 85 87 87 86 86 86 86 86 86	Deg. Fah. 68 68 64 65 62 69 70 70 69 69 68 65	Deg. Fah.  \$3  \$4  \$3  \$4  \$6  \$7  \$7  \$8  \$8  \$8  \$6  \$6  \$6	Deg. Fab. 67 66 68 70 68 72 71 71 72 69 68		Deg. Fah.
	Укав	90	61	87	62	88	66	_	-
		ANTI (ST. Jo (40 feet 1	HN's) bove sea	ST. CHRIS (BASSET (60 feet a love	ERRE) bove sea		SERBAT ERTON).		NICAL
		1902.	1903.	1902.	1903.	1902.	1903.	1902.	1903.
Rainpall	January February March April May June July August September October November December	Inches. 2:55 0:33 2:11 6:59 5:98 7:55 3:88 3:88 2:65 4:01 10:68 6:65	Inches. 1.08 0.80 1.49 4.49 1.28 5.26 3.09 6.60 9.69 5.97 11.52 6.46	Inches. 1.64 0.34 3:30 2.93 10:27 3:95 3:53 4:29 3:43 2:46 6:61 3:30	Inches. 1·0 1·3 1·8 2·1 1·1 2·4 2·2 4·2 7·5 3·8 4·5	Inches. 2:36 0:74 2:28 5:74 5:34 4:93 3:74 4:57 5:31 2:95 10:62 3:81	Inches. 3:16 2:43 2:91 0:68 1:43 4:41 3:61 11:28 6:19 6:93 5:82	Inches. 2*01 0*43 2*69 2*80 6*86 12*79 9*74 7*41 8*62 5*75 11*20 7*16	Inches. 3:10 5:01 2:44 0:57 2:44 9:02 8:91 18:41 9:69 12:73 4:17 14:23
	TOTAL	56-86	57:73	46.05	36·1	52:39	54.50	77:46	90.72

# WEST INDIES: TRINIDAD AND TOBAGO.

No. 1.—Area, and Population of Eacii Sex, of Trinidad and Tobago, according to the Census taken in each of the Years 1891 and 1901, and as estimated on 31st March, 1904.

	Area.	YEARS.	Population,					
<del></del>	ARSA.	I EARS.	Males.	Females.	Тотаь.			
Trinidad	Square Mile 1,754·5	1891 (census) 1901 1904 (estimated)	108,420 135,820 151,012	91,608 119,328 130,108	200,028 255,148 281,120			
Tobago	114	{   1891 (census)   1901 ;   1904 (estimated)	\$,640 \$,671 \$,750	9,713 10,980 10,130	18,353 18,751 18,880			

Note.—Tobago became a Ward of Trinidad on 1st January, 1899.

No. 2.—TOTAL NUMBER of BIRTHS, DEATHS, and MARRIAGES in each of the Years 1901, 1902, and 1903.

			YEARS.	-	Births.	Deaths.	Marriages.
19	901		•••		 9,770	7,112	1,141
19	902			•••	 10,068	6,752	1,127
11	003	•••	•••	•••	 10,290	7,300	1,194

No. 3.—Total Number of Indian Immigrants (Coolies) introduced into and sent away from Trinidad at the Public Expense in each of the Years ended the 31st March, 1902, 1903, and 1904.

Y	ears e	NDED	ì			INDIAN IM	MIGRANTS.			Indian
3	IST MA	RCII.		Men.	Women.	Boys.	Girls.	Infants.	TOTAL.	EMIGRANTS.
1902				1,592	806	74	37	44	2,553	735
1903	•••			1,600	661	35	33	19	2,348	750
1901	•••	•••		1,661	676		121		2,158	721

No. 4.—NUMBER of GOVERNMENT and STATE-AIDED SCHOOLS, and of SCHOLARS on the ROLLS and in AVERAGE ATTENDANCE, together with the REVENUE from SCHOOL FEES. GOVERNMENT and VOLUNTARY CONTRIBUTIONS, in each of the Years ended 31st December, 1901 and 1902, and the Year ended 31st March, 1904.

Description			Schol	ars on the	Rolls.	AVERAGE	Reve	NUE.
or Schools.	YEARS.	Schools.	Males.	Females.	emales. Total.		Government Contributions.	Voluntary Contributions
_		No.	No.	No.	No.	No.	£	£
Government {	1901 1902 1903-4	56 51 50	4,456 4,852 4,772	3,490 3,879 3,835	7,946 8,731 8,607	4,711 4,856 4,920	9,999 10,076 10,085	=
State-aided	1901 1902 1903-4	189 190 192	14,230 15,820 16,370	11,696 12,941 13,333	25,926 28,761 29,703	14,848 15,925 16,833	24,112 23,272 23,504	3,136 (b) 3,645
TOTAL {	1901 1902 1903-4	245 241 242	18,686 20,672 21,142	15,186 16,820 17,168	33,872 37,492 38,310	19,562 20,781 21,753	34,111 33,348 35,589	5,136 (b) 3,615

(a) Exclusive of Colleges for Secondary Education supported wholly or partially by the Government.
(b) The returns respecting the voluntary contributions for state-aided schools in 1902 were incomplete, the records having been destroyed by fire on March 23rd, 1903.

No. 5.—Number of Persons Apprehended or Summoned, Convicted, and Acquitted in each of the Years ended 31st March, 1902, 1903, and 1904.

NUMBER OF PERSONS AP	PREHENDED (	e Summoned				{ 1901-2 1902-3 1903-4	21,172 19,919 19,628
			Number o	F Persons Co	ONVICTED.		NUMBER OF
	YEARS ENDED 31ST MARCH.	For Prædial Larceny.	For other Offences against Property.	For Offences against the Person.	For other Offences.	Total.	PERSONS ACQUITTED OR DISCHARGED.
In Inferior Courts {	1902 1903 1904	185 133 111	1,013 946 989	1.752 1,738 1,829	11,018 9,767 9,056	13,998 12,584 11,985	7,005 7,121 7,115
In Superior Courts {	1902 1903 1901	- -	33 Records	destroyed by	17 fire on March 17	84 23rd, 1903. 108	(a) 31

⁽a) Including one person found insane.

No. 6 .- TOTAL GROSS AMOUNT of the PUBLIC REVENUE and EXPENDITURE in each of the Years ended 31st March, 1902, 1903, and 1901.

					1902.	1903.	1901.
	-			İ	Ye	ars ended 31st Mar	ch.
REVENUE EXPENDITURE (a)	 	 	 	 	£ 712,394 731,160	£ 788,404 737,046	£ 801,440 \$18.860

⁽a) Exclusive of the amount spent from loans on public works, but inclusive of sums paid into the Sinking Fund.

No. 7.—Gross Amount of the various Branches of the Public Revenue and Expenditure during the Year ended 31st March, 1904.

BRANCHES OF REVENUE.	GROSS AMOUNT.	BRANCHES OF EXPENDITURE.	GROSS AMOUNT.
	£		£
Customs Duties (inclusive of Export)	000.004	Governor and Legislature	6,618
Duty on Asphalt paid into the	320,031	Colonial Secretary and Auditor-General Receiver-General's Department	8,747 10,599
Treasury) (a)		Registrar-General's Department	8,355
Receipts paid into the Immigration		Customs Department	8,276
Fund:		Pensions	20,927
		Administration of Justice:	
Export Duties (d)	1 41,002	Legal Department	12,829
Fees on Indentures, &c	11,002	Magistracy	11,975
<u> </u>		Police Department	49,661
Wharf, port, harbour, &c., dues	10,900	Gaols, Reformatories, and Industrial	13,177
Mariana Partir and Yearnest December	000.000	Schools	10.523
Licenses, Excise, and Internal Revenue	226,677	111	10,323 49,351
Fees of Court and Office, and Reim-1		Medical Department	81,233
bursements in Aid	51,937	Immigration (b)	73,421
, ,	Ī	Post Office and Telegraph Cable Subsidy	31,509
Post Office	9,103	Railway Working Expenses (c)	59,280
	1	Port and Marine Department	9,237
Railway, Tramroads, and Telegraph	85,113	Fire Brigades	3,031
Receipts	1 05,.,	Charges on Account of Public Debt	618,03
n	0.000	Public Works	177,011
Rent	2,837	Wardens and Supervisors	16,019 6,913
Interest	14,237	Printing and Stationery Department Botanical and Agricultural	10,498
interest	11,501		13,150
Land Sales, Royalties, &c	35,451	Savings Bank	10,283
	]	Military	6,173
Miscellaneous	4,149	Miscellaneous	55,712
TOTAL	801,440	TOTAL	818,800

⁽a) The amount received by the Customs Authorities from the export duty on asphalt was £49,540 during the year ended 31st March, 1904.
(b) Inclusive of the Expenditure (3rds.) charged to the Immigration Fund.
(c) Inclusive of £3,111 spent on railway works.
(d) For amount of export duties collected during the year ended 30th September, 1904, see Table No. 17.

House of Commons Parliamentary Papers Online. Copyright (c) 2006 ProQuest Information and Learning Company. All rights reserved.

No. 8.—Total Amount of Public Debt outstanding on the 31st March in each of the Years 1902, 1903, and 1904, with the Rates of Interest payable thereon.

					AMOUNT OF PUBLIC DEBT OUTSTANDING ON 31ST MARCH.						
KATE	s of I	NTERI	ST.		1902.	1903.	1904.				
3 per cent.			•••		£ 534,689	£ 600,000	£ 600,000				
4 "		•••			441,693	441,593	441,493				
5 "					67,720	62,440	57,420				
т	OTAL			•••	1,014,102	1,101,033	1,098,913				

Note.—The Sinking Funds amounted to £75,292 on 31st March, 1904.

No. 9.—'TOTAL NUMBER and TONNAGE of BRITISH and FOREIGN VESSELS ENTERED and CLEARED in each of the Years ended 31st March, 1902, 1903, and 1904.

			ENTI	ERED.		CLEARED.						
YEARS ENDED 31ST MARCH.	British.		Founds.		TOTAL.		British,		Foreign.		TOTAL.	
	Vessels.	Tons.	Vessels.	Tons.	Versels.	Tons.	Vessels.	Tons.	Vessels.	Tons.	Vessels.	Tons.
	<b>500</b>											
1902		391,800 555,080		255,317 212,075		650,147 797,155	736 922	413,821 516,782	1,826	262,116 219,660		796,112
1904	697	621,021	'	316,605	, ,	937,629		638,085	2,728	321,968		
]			ļ			]					•	•

Note.—The number and tonnage of vessels trading between Trinidad and Tobago are not included in the figures given in the table, trade between the Islands being treated as "Coasting" Trade.

No. 10.—Number and Tonnage of Sailing and Steam Vessels of each Nation Entered and Cleared during the Year ended 31st March, 1901.

		ENTERED.							CLEARED.					
Nationality of Vessels.	SAILING.		Stram.		TOTAL.		Sail	SAILING.		STEAM.		TAL		
	Vessels.	Tons.	Vessela.	Tons.	Vessels.	Tons.	Vessels.	Tons.	Vessels.	Tons.	Vessels.	Tons.		
British	351 7 2 9 5 22 15 2 4 6 9 7 29 2,171	25,853 2,210 1,003 6,160 1,384 6,309 929 46 863 1,762 6,919 19,171 13,087 816	346 	595,171 	697 7 2 52 5 5 37 6 47 4 6 45 12 73 2,203	621,024 2,210 1,003 28,582 1,384 29,904 54,687 60,970 863 1,762 68,684 19,182 31,493 15,065 816	364 8 8 10 4 21 15 2 5 5 8 - 31 2,364	34,714 2,461 1,440 7,285 1,104 4,935 1,029 46 1,362 1,263 6,028 — 19,591 14,514 816	350 	603,371 — 21,367 23,593 57,451 65,170 — 63,002 17,401 12,792 2,315	714 8 33 4 36 63 63 49 5 5 45 11 72 2,393	635,053 2,464 1,440 28,652 1,104 28,523 58,450 65,216 1,362 1,263 69,030 17,401 32,353 16,539 816		
TOTAL	2,633	86,512	601	851,117	3,234	937,629	2,841	96,591	601	866,462	3,412	963,633		

Note.—The figures are exclusive of the number and tonnage of vessels trading between Trinidad and Tobago.

z

No. 11.—Number and Tonnage of British and Foreign Vessels Entered and Cleared from and to each Country, with Cargoes and in Ballast, during the Year ended 31st March, 1904.

Countries		WITH C	argoes.			In B	ALLAST.		WITH (	Cargoes .	AND IN B.	ALLAST.	
FROM AND TO WHICH ENTERED AND CLEARED.	BRI	risii.	For	EIGN.	Вигт	ısıı.	Fori	eign.	Bri	risii.	For	eign.	
OBARRED.	Vessels.	Tons.	Vessels.	Tons.	Vessels.	Tons.	Vessels.	Tons.	Vessels.	Tons.	Vessels.	Tons.	
		·	··		··	ENTE	RED.		<u>'</u>		· · · · · · · · · · · · · · · · · · ·		
United Kingdom British Possessions :	34	73,172	9	3,381	- 1	-	1	686	31	73,172	10	4,067	
East Indies North America West Indies Guiana	4 32 417 41	6,247 13,313 331,099 53,758	1 1 38 39	685 1.902 27,703 43,198	_ 19 8	12,306 10,081	- 14 7	13,099 4,676	4 32 436 49	6,217 13,313 313,405 63,812	1 1 52 46	685 1,902 40,802 47,874	
Foreign Countries: Norway Danish West Indies Germany Dutch West Indies Dutch Guiana France French West Indies French Guiana		183 ————————————————————————————————————	1 12 2 1 5 2 20 1	660 17,117 1,900 19 8,100 1,124 34,553 136	- 4 - 2 - 2 - 2	1,071 53 1,878 114		2,127 2,966	- 4 - 4 - 2 - 2	1,074 236 1,878 114	1 12 2 1 7 2 21	660 17,117 1,900 19 10,227 1,124 37,519 136	
Portugal and Portugueso Colonies	1	149	4	2,206	1	1,088	1	803	2	1,237	5	3,009	
Spain and Spanish { Colonies Colonies Austria - Hungary Africa (a) United States Cuba Venezuela Other parts of { South America } Other Countries (a)	- - - 46 - - 71 5		5 5 1 12 - 1 2,016	11,124 10,812 7,744 565 8,599 1,618 78,523 1,791	- - - 2 - 1 2		2 - 9 8 1 - 262 8 -	1,282 		64,052 	10 5 5 10 20 1 1 2,308 12	12,406 10,842 7,744 7,886 17,903 1,641 1,518 83,799 6,225	
TOTALS OF BRITISH AND OF FOREIGN	654	586,798	2,218	263,990 (b)	43	31,226	319	52,615	697	621,924	2,537	316,605 (b)	
TOTAL (Vessels Tons		s50,	872 788			362 \$6,\$11				3,234 937,629			
				نوست سد ه	*	CLEA	RED.	-	ing a conservation of				
United Kingdom British Possessions:	6	7,903	9	3,258	-	_	-	_	6	7,903	9	3,258	
last Indies North America West Indies Guiana Foreign Countries:	1 13 391 56	1,581 10,693 279,263 82,769	- 4 20 37	2,223 13,657 35,342	- 3 26 2	1,058 13,373 1,315	- 1 3 1	271 544 1,272	1 16 417 58	1,581 11,751 292,636 \$1,081	5 23 38	2,494 14,201 36,614	
Norway Danish West Indies Germany Holland Dutch West Indies Dutch Guiana France French West Indies Portugal and )	2 1 1 1 2 12	3,131 1,088 62 5,244 2,630 3,717	1 2 9 - 4 13 4 17	321 144 5,512 2,065 20,311 4,502 30,341	= 3 = 1	- - - - - - - - - - - - - - - - - - -		294 368	- 2 1 4 4 2 13	3,131 1,088 717 6,241 2,630 3,774	3 9 5 13 4 17	321 438 5,512 2,433 20,311 4,502 30,311	
Portuguese Colonies	-	-	3	592	-	-	-	-	-	-	3	592	
Spain and Spanish   Colonies   Italy Austria - Hungary United States Cuba Porto Rico Ilayti Other parts of   South America   Other Countries(a)	53 2 105 2	77,641 1,573 — 129,803 1,445 7,110	2 1 2 46 3 2 2,252	2,378 2,235 2,338 45,049 1,352 683 129,238	- - 1 - 1 14	3,700 99 - 378 1,797	7 - - 1 278	3,610 3,712 	60 3 -1 119 2	81,341 1,672 378 131,600 1,445 7,110	53 7 2 1 2,530	2,378 2,235 2,338 48,659 5,064 583 574 142,120	
TOTALS OF BRITISH AND OF FOREIGN	656		2,431	301,441	68	22,432	297	23,527		638,085	2,728	324,968	
TOTAL { Vessels Tons		3, 917,	087 094			355 45,959					442 053		

Note.—Exclusive of the number and tonnage of vessels trading between Trinidad and Tobago.

(a) So described in the original returns.

(b) Sic in original.

Nc. 12.—NUMBER and TONNAGE of VESSELS ENTERED and CLEARED at each PORT, with GARGOES and in BALLAST, during the Year ended 31st March, 1904.

			Enti	ERED.		Cleared.						
Ports.	WITH CARGOES.		In Ballast.		Total.		WITH CARGOES.		In Ballast.		TOTAL.	
	Vessels.	Tons.	Vessels.	Tons.	Vessels.	Tons.	Vessels.	Tons.	Vessels.	Tons.	Vessels.	Tons.
Trinidad: Port of Spain San Fernando La Brea and Cedros Tabago: Scarborough	2,690 81 48	771,874 1,610 20,746 56,525	322 13 26	54,756 121 31,959	3,012 97 71	826,630 1,761 52,705	2,947 48 40 52	813,592 784 47,421 55,297	335 11 8	44,814 1,117 22	3,282 59 48 53	858,406 1,901 47,413 55,303
Тотаі		850,788	362	86,811	3,231	937,629		917,091	355	45,959		963,053

Note.—Exclusive of the number and tonnage of vessels trading between Trinidad and Tobago.

No. 13.—Value of Merchandise and of Bullion and Specie Imported for Home Consumption and for Transhipment, with the Value of Merchandise and of Bullion and Specie Exported and Transhipped in each of the Years ended 31st March, 1902, 1903, and 1901.

YEARS ENDED 31ST MARCH.					ı.		r Home Consur r Thanshipmen		Exports (including Transhipments).				
						Merchandise.	Rullion and Specie.	Total.	Merchandise. Bullion and Specie. TOTAL				
1902 1903 1901				•••		£ 2,559,039 2,610,766 2,459,559	£ 92,561 31,321 66,891	£ 2,651,600 2,672,087 2,526,150	£ 2,372,150 2,437,843 2,241,690	£ 73,501 31,338 33,651	£ 2,445,651 2,472,181 2,275,341		

Note.—Exclusive of the value of the trade between Trinidad and Tobago, which is treated as "Coasting" Trade. For the value of the Transhipments, see the next Table.

No. 14.—Value of Merchandise and of Bullion and Specie Imported for Home Consumption and for Transhipment, with the Value of Merchandise and of Bullion and Specie Exported and Transhipped from and to each Country during the Year ended 31st March, 1904.

		Імгонтя.		Exports.					
Countries.	For Home Consump- tion.	For Tranship- ment,	TOTAL.	Produce of Trinidad and Tobago.	Prostice of Other Countries.	Tranship- ments.	Total.		
United Kingdom	£ 922,699	£ 22,105	944,804	£ 529,211	£ 53,990	£ 20,780	£ 603,9\$1		
British Possessions: British East Indies	\$3,002 119,186 69,498 2,364 1,558	25 4,609 3,985	83,027 119,186 74,107 6,349 1,558	31,829 3,163 763 1,172	11,281 9,192 5,147 1	3,751 506	43,110 16,105 6,406 1,173		
TOTAL BRITISH POSSESSIONS	275,608	8,619	251,227	36,917	25,621	4,257	66,793		
TOTAL BRITISH EMPIRE	1,193,307	30,724	1,229,031	566,128	79,611	25,037	670,776		
Foreign Countries:  Denmark  Germany  Holland  Dutch Guiana  Belgium  France  French Guiana  Switzerland  Portugal  Spain  Italy  Austria-Hungary  United States  Foreign West Indies  Venezuela  Other Foreign Countries (a)	54 49,866 10,952 1,339 79,523 2,716 12,933 12,577 2,319 2,447 662,534 2,501 317,165 5,730 524	129 1,341 — 1,670 — 1,666 — 95 13,235 310 116,622	64 49,993 12,293 81,193 81,193 4 2,716 12,093 14,243 2,319 2,542 676,769 2,811 433,787 6,780 624	34,511 31,909 17 251,513 — 1,276 86 268 3,365 751,564 456 3,628 3,628 3,628	7,858 4,262 722 60,405 1,031 4 2,665 9,666 163,764 9,330	9,711 19,228 10,569 10,569 10,569 10 10 48,033 48,033 10	52,080 55,399 739 322,787 1,216 672 3,367 945,289 10,170 200,423 10,180		
TOTAL FOREIGN COUNTRIES	1,162,351	135,068	1,297,419	1,061,101	402,709	140,755	1,604,563		
TOTAL	2,360,658	165,792	2,526,450	1,627,229	482,320	165,792	2,275,311		

Note.—Exclusive of the value of the trade between Trinidad and Tobago, which is treated as "Coasting" Trade.

(a) Further details cannot be given.

No. 15.—QUANTITIES and VALUE of PRINCIPAL ARTICLES (including BULLION and SPECIE) IMPORTED for Home Consumption, and for Transhipment, from Various Countries during the Year ended 31st March, 1904.

ARTICLES, AND COUNTRIES WHENCE IMPORTED.	Quantities.	Value.	ARTICLES, AND COUNTRIES WHENCE IMPORTED.	Quantities.	Value.
Balata Gum : Venezuela	Lbs. 281,608	£ 21,159	Butter, &c.—cont. For Transhipment: United Kingdom United States	Lbs. 308 5,500	£ 18 178
For Transhipment: Venezuela	-	37,773	Total	5,808	196
Beer and Ale:  In the Wood: United Kingdom British West Indies United States  Total	Gallonz, 36,804 1,334 951	2,393 150 101 2,617	Ghee: United Kingdom British East Indies Total	79,267	2,609 2,726
In the Bottle: United Kingdom Germany Holland United States Total	Gallonz, 167,764 18,845 192 38,521 225,122	35,214 2,896 25 6,627 44,662	Oleomargarine: United Kingdom British West Indies United States Total	10,000 14,388 161,706	181 183 3,494 3,858
Berr of all Ainds: For Transhipment: United Kingdom Foreign Countries Total		285 162 447	Candles: United Kingdom Holland Other Foreign Countries Total	2,bs. 363,593 121,625 20,502 505,720	6,959 2,374 402 9,735
Bicycles: United Kingdom Foreign Countries Total		862 491 1,353	Coment: United Kingdom British West Indies Germany Other Foreign Countries	Harrels. 40,651 21 6,205 170 47,050	16,698 26 1,799 76
Books, Printed: United Kingdom British Possessions United States Total	=	4,519 287 1,449 6,255	For Transhipment ; United Kingdom	liarrels.	50
Boots and Shoes (see under "Leather").  Bread: United Kingdom 3ritish North America Other British Possessions United States Other Foreign Countries	Harrels, 1,710 1,746 67 6,451	2,815 1,638 21 3,159 242	Cheese:	Lta. 35,096 26,961 204,883 24,752 291,692	1,200 760 5,904 860 8,724
Total  For Transhipment:	10,144  Darrels.	7,875	"Patent Fuel"): United Kingdom British Possessions United States Total	Tons. 5,823 346 17,018	6,557 338 15,244 22,139
Butter, &c.:  Butter: United Kingdom British North America British West Indies France United States Other Foreign Countries	28,723 1,268 427,089 43,703	6,676 1,660 48 15,703 1,736 349	Cocoa, Raw: British West Indies Vonezuela  Total  For Transhipment:	Lbs. 73,256 7,477,470 7,550,726	1,478 192,884 194,827
Total	654,242	26,172	Venezuela	331,720	8,293

ŧ

No. 15.—QUANTITIES and VALUE of PRINCIPAL ARTICLES (including Bullion and Specie) IMPORTED for Home Consumption, and for Transhipment, from various Countries during the Year ended 31st March, 1904—continued.

ARTICLES, AND COUNTRIES WHENCE IMPORTED.	Quantities.	Value.	ARTICLES, AND COUNTRIES WHENCE IMPORTED.	Quantities.	Value.
Coffee: British West Indies United States Venezuela	Lbs. 44,224 2,600 1,090,107	£ 705 44 16,544	Furniture: United Kingdom British Possessions Germany United States	=	£ 9,273 136 3,781 4,800
Total	1,136,931	17,293	Other Foreign Countries  Total		18,679
For Transhipment : Venezuela	£bs. 29,188	414	Grain:  Maice: British West Indies United States	Bushels. 4 29,499	4,189
Confectionery: United Kingdom British North America	=	4,239	South America Total	2,039 31,542	4.408
Foreign Countries Total		5,060	Oats:	Bushels.	
Cordage and Twine: United Kingdom British North America United States		4,234 2,697 3,420	United Kingdom British North America British West Indies Foreign Countries Total	194,236 285 6,944 201,525	13 19,923 34 712 20,682
Other Foreign Countries  Total		10,996	Rice: United Kingdom British East Indies	Lbs. 9,139,389 10,858,675	45,525 59,019
Dholl: (a) United Kingdom British East Indies	Lbs. 1,012,730 1,485,844	4,334 5,980	Other British Possessions Germany Other Foreign Countries	32,673 445,819 17,240	2,289 86
Total	2,498,574	10,314	Total	20,493,796	107,101
Earthenware and Glass- ware : United Kingdom		9,504	For Transhipment: British Possessions Germany	Bags. 225 80	230 80
British West Indies Germany United States Other Foreign Countries		11 10,065 3,445 1,379	Total  Hardware, Cutlery, and	305	310
Total	_	24,404	Iron for Building (in- eluding Tools and Imple- ments): United Kingdom	_	88,257
Fish of all kinds: (b) United Kingdom British North America West Indies Other British Possessions United States Other Foreign Countries	<i>Lbs.</i> 289,998 6,500,593 310,297 83,188 620,064 111,360	5,494 60,971 3,154 1,021 6,061 1,087	British East Indies Other British Possessions Germany France United States Other Foreign Countries Total		1,667 599 3,203 1,159 24,818 599
Total	7,915,500	77,788	For Transhipment :		<del></del>
Flour: United Kingdom British North America Other British Possessions United States	Barrels. 4 5,264 289 225,537	4,791 253 198,648	United Kingdom British West Indies Foreign Countries Total	=	1,263 58 385 1,706
Other Foreign Countries  Total	231,169	203,807	Hides: British West Indies Venezuela	No. 2,560 30,604	1,140 11,189
For Thoughing on t	7		Total	33,164	12,329
For Transhipment: Spain United States	Barrels, 54 471	54 504	For Transhipment :	No.	
Total	525	558	Venezuela	74,099	53,352

(a) A kind of pea (Cytisus Cajan).(b) Transhipments of fish are included under "Meats."



No. 15.—QUANTITIES and VALUE of PRINCIPAL ARTICLES (including Bullion and Specie) Imported for Home Consumption, and for Transhipment, from various Countries during the Year ended 31st March, 1904—continued.

ARTICLES, AND COUNTRIES WHENCE IMPORTED.	Quantities.	Value.	ARTICLES, AND COUNTRIES WHENCE IMPORTED.	Quantities.	Value.
Jewellery, Clocks, Watches, &c.: United Kingdom British Possessions	_	£ 9,885 686	Manure : United Kingdom British Possessions Foreign Countries	Tons. 2,698 112 8	£ 23,899 648 34
United States Other Foreign Countries	=	2,280 456	Total	2,818	24,581
Total		13,307	Meal (not Wheaten): United Kingdom	Burrels. 277	576
ard: United Kingdom British West Indies United States Venezuela	Lbs. 326 200 1,983,622 300	6 5 33,098 6	United Kingdom British Possessions United States	9,920	7,161
Total	1,984,448	33,115	Meat of all kinds : United Kingdom	Lbs. 218,552	5,256
Leather, wrought or unwrought: Boots and Shoes:		NR 477	British Possessions United States South America Other Foreign Countries	115,435 6,918,289 316,870 7,462	1,162 86,233 3,256 276
United Kingdom British North America Other British Possessions	=	27,475 1,069 140	Total	7,576,608	96,183
France Switzerland United States Venezuela Other Foreign Countries	_ _ _ _	1,542 2,601 21,135 4,622 1,153	Meat of all kinds (including "Fish"): For Transhipment: British Possessions Foreign Countries	=	130 432
Total		59,737	Total		562
Saddlery: United Kingdom British West Indies Foreign Countries	_	4,615 6 319	Medicines: United Kingdom British Possessions France	<u> </u>	10,971 509 1,053
Total	_	4,940	United States Other Foreign Countries	=	5,168 885
Other kinds: United Kingdom British North America United States	111	4,776 1,417 1,938	Total Milk, Condensed :		19,586
Other Foreign Countries  Total		8,406	United Kingdom Germany Holland Other Foreign Countries	_ _ _	24,718 1,449 1,020 500
Live Stock:  Horned Cattle:  United Kingdom	No. 2	. 60	Total	_	27,687
British Possessions Venezuela Other Foreign Countries	6,970 7	38,364 150	Oil Meal: United States	Lbs. 4,849,020	12,968
Total  Mules, Horses, and Asses: United Kingdom	7,033 	39,020	Oil:  Kerosene: United States	Gallons. 526,881	19,884
British West Indies Other British Possessions United States Vene_uela Other Parts of South   America }	474 5 271 548 80	3,607 480 8,934 3,928 1,600	Olive, and other edible Oils: United Kingdom British East Indies France United States	Gallons. 1,011 28 37,107 9,670	459 3 10,444 1,262
Total	1,379	18,599	Other Foreign Countries  Total	48,056	12,217
Machinery: United Kingdom British Possessions Germany United States Other Foreign Countries	- - - -	37,706 402 1,519 7,923 1,708	Edible Oils.  For Transhipment: United Kingdom British West Indies France Spain	Gallons. 100 750 1,035 40	£ 21 242 370 5
Total	_	49,258	Total	1,945	638

No. 15.—QUANTITIES and VALUE of PRINCIPAL ARTICLES (including Bullion and Specie) IMPORTED for HOME CONSUMPTION, and for TRANSHIPMENT, from VARIOUS COUNTRIES during the Year ended 31st March, 1904—continued.

ARTICLES, AND COUNTRIES WHENCE IMPORTED.	Quantities.	Value.	Articles, and Countries whence Imported.	Quantities.	Value.
Opium and Ganja : United Kingdom British East Indies	<i>Lbs.</i> 5,009 4,129	£ 2,294 1,740	Spirits—cont. All hinds of Spirits: For Transhipment:	Gallons,	£
Total	9,138	4,034	United Kingdom British Guiana Foreign Countries	734 5,000 195	443 400 209
Painters' Colours and Materials:		- 4 . 0	Total	5,929	1,052
United Kingdom British Possessions United States Other Foreign Countries	=	5,149 488 1,248 98	Starch : United Kingdom British West Indies	-	109 2,869
Total		6,983	Foreign Countries Total		1,306
Paper and Stationery: United Kingdom British Possessions Germany France United States Other Foreign Countries		12,913 331 1,347 4,661 2,128 202	Sugar: United Kingdom British Possessions Germany Other Foreign Countries	Lhs. 150,653 82,296 294,250 84,865	1;001 509 1,780 634 3,924
Total	<b>- `</b>	21,582			
Patent Fuel: United Kingdom	Tons. 7,350	9,934	Tea: United Kingdom British Possessions Foreign Countries	Lbs. 75,144 7,524 5,719	3,204 326 185
Peas:			Total	88,387	3,715
United Kingdom British Possessions United States Other Foreign Countries	<u>-</u>	327 1,004 9,257 1,535	Textile Manufactures:  Wearing Apparel and  Haberdashery:		<del></del>
Total	_	12,123	United Kingdom British West Indies Other British Possessions	=	70,733 5,305 601
Rails and Railway Materials: United Kingdom Germany Holland United States Total	<u> </u>	7,981 867 1,072 4,260	Germany France Austria-Hungary United States Other Foreign Countries	- - - -	4,623 5,536 1,071 5,963 1,193 95,028
_		14,180	Hats: United Kingdom British West Indies	_	16,264 16
Rubber, Raw: Venezuela	Lbs. 1,349	100	France Italy United States Other Foreign Countries	1	2,151 1,000 1,465 1,185
For Transhipment: Venezuela	_	295	Total		22,081
Soap: United Kingdom British Possessions United States Other Foreign Countries  Total	Lbs. 3,346,024 5,142 494,180 32,112 3,877,458	28,321 57 4,065 366 32,809	Empty Bags: United Kingdom British East Indies British West Indies Foreign Countries		11,275 10,677 247 1,494 23,693
Spirits: Brandy, Gin, Rum, and Whiskey: United Kingdom British Possessions Holland France Other Foreign Countries	Gallons. 30,096 144 9,070 5,632 3,142	12,748 41 2,097 3,013 1,120	Other: (a) United Kingdom British Possessions Germany France United States Other Foreign Countries		233,898 521 2,119 3,903 23,284 929
Total	48,084	19,019	Total		264,65

(a) No further details are available.

## WEST INDIES: TRINIDAD AND TOBAGO.

No. 15.—QUANTITIES and VALUE of PRINCIPAL ARTICLES (including BULLION and SPECIE) IMPORTED for Home Consumption and for Transhipment from various Countries during the Year ended 31st March, 1904—continued.

			<u></u>			
ARTICLES, AND COUNTRIES WHENCE IMPORTED.	Quantities.	Value.	ARTICLES, AND COUNTRIES WHENCE IMPORTED.	Quantities.	Value.	
Textile Manufactures— cont. All kinds of Textiles: For Transhipment: United Kingdom	_	£ 5,908	Wine of all kinds: United Kingdom British Possessions France Spain	Gallons. 5,458 510 127,726 59,767	£ 2,988 79 16,611 7,337	
British Possessions Foreign Countries	-	530 781	Other Foreign Countries	198,200	1,297	
Total		7,219	2000. 11.			
Tobacco: Unmanufactured: United Kingdom British West Indies United States Other Foreign Countries	Lbs. 9,925 2,866 570,291 665	274 75 10,294 27	For Transhipment: United Kingdom British West Indies Foreign Countries Total	Gallons. 2,560 420 7,191	420 98 1,221 1,739	
Total	583,747	10,670				
Cigars and Cigarettes: United Kingdom British East Indies British West Indies United States Other Foreign Countries	Lbs. 4,434 13 2,279 10,282 409	1,151 4 1,159 2,035 183	Wood and Timber:  Lumber: United Kingdom British North America Other British Possessions Germany United States Venezuela	Feet. 41,775 1,807,321 23,929 135,552 9,982,363 8,661	311 7,463 270 1,207 51,236 54	
Total Other Manufactured	17,417	4,532	Total	11,999,601	60,541	
Thisacco: United Kingdom British Possessions Foreign Countries Total	Lbs. 63,242 456 1,217	6,155 25 113 6,293	Bullion and Specie : Bullion : Gold : Venezuela	_	14,325	
All kinds of Tobacco: For Transhipment: United Kingdom British West Indies United States Venezuela	Lbs. 300 339 3,147 3,897	20 99 228 80	Gold: For Transhipment: Venezuela Specie: Gold:	<b></b>	5,920	
Total	7,683	427	British West Indies Venezuela	= .	1,463 4,835	
Tonca Beans: Venezuela	_	372	Total	_	6,298	
Vegetables, Fresh: Potatics (English): United Kingdom British North America	——————————————————————————————————————	437 8,369	For Transhipment: Venezuela	_	948	
Portugal	=	3,004 1,032	Silver: United Kingdom British West Indies	=	800 30,025	
Total		12,842	United States Venezuela	=	8,100 475	
Other: United Kingdom British West Indies Other British Possessions Portugal Spain South America Other Foreign Countries		501 6,390 230 7,455 1,723 1,869 1,168	Total  Total Value of all Auticles Imported for Home Consumption (Including Bullion and Specie)	£2,36	39,400	
Total		19,336	For Transhipment	165,792		
			Total	£2,52	6,450	

Note.—The figures in the table are exclusive of the trade between Trinidad and Tobago.

21405—1

No. 16.—QUANTITIES and VALUE of PRINCIPAL ARTICLES of DOMESTIC PRODUCE EXPORTED to VARIOUS COUNTRIES during the Year ended 31st March, 1904.

Articles, and Countries to which Exported.	Quantities.	Value.	ARTICLES, AND COUNTRIES TO WHICH EXPORTED.	Quantities.	Value.
Asphalt: United Kingdom British Possessions Germany Holland France Austria-Hungary United States	Tons. 29,069 1,198 14,418 419 4,437 1,700 140,980	£ 32,561 1,234 20,677 872 4,881 1,700 142,201	Molasses: United Kingdom British Possessions Portugal Other Foreign Countries	Gallons 183,831 59,400 61,294 23,827	3,957 1,273 1,276 495 7,001
Total	192,221	201,126	Spirits : Bitters :	Gallons,	
Cocoa: United Kingdom British North America British West Indies Germany Holland France Austria-Hungary United States Other Foreign Countries.	Cwts. 82,366 1,816 4 2,630 9,376 89,290 600 136,643	228,286 5,127 13 7,341 26,310 244,095 1,665 383,697 499	United Kingdom British Possessions Germany France United States South America Other Foreign Countries Ships' Stores	9,336 1,483 2,775 1,478 11,178 11,178 1,371 479 30 28,130	9,336 1,483 2,775 1,478 11,178 11,178 1,371 479 30
Total	322,804	897,033	Rum: United Kingdom Foreign Countries Ships' Stores	Gallons. 109,332 17,467 269	5,467 874 14
Coccanuts: United Kingdom British Possessions United States Other Foreign Countries	No. 5,251,375 243,022 4,245,530 245,280	10,363 474 8,646 558	Total Sugar:	127,068	6,355
Total	. 9,985,207	20,011	United Kingdom British North America , West Indies United States	423,065 51,469 631 330,591	229,657 25,483 255 179,624
Copra: United Kingdom Germany Holland France	Lbs. 1,313,201 192,265 614,410 198,647	5,795 914 2,826 993	Other Foreign Countries Ships' Stores Total	974 957 807,687	426 486 435,931
Other Foreign Countries  Total	43,280 2,361,803	193	TOTAL VALUE OF ALL ARTICLES OF DOMESTIC PRODUCE EXPORTED	£1,6	27,229

Note.—The figures in the table are exclusive of the trade between Trinidad and Tobago.

No. 17.—RATES and AMOUNT of CUSTOMS DUTIES LEVIED on PRINCIPAL DUTIABLE ARTICLES IMPORTED, and on all DUTIABLE ARTICLES EXPORTED, during the Year ended 31st March, 1904.

			Princi	PAL I	UTIAE	RATES OF IMPORT DUTY LEVIED DURING THE YEAR ENDED 31ST MARCH, 1904.	Amount Received.				
				IM							
Bread			•••			•••			per Barrel	l <i>s</i> .	£ 507
Butter and	d Butte	r Sı	ıbstitut	es		•••		•••	per Lb. {	Butter and Ghee, 1d. Oleomargarine, \( \frac{1}{d} \).	3,444
Cement	•••		•••	•••		•••	•••	•••	per Barrel	6d.	1,154
Cheese	•••	•••	•••	•••	•••	•••	•••	•••	per Lb. per Barrel of \	1d.	1,215
Flour, Wh	ıeaten	•••	•••	•••	•••	•••	•••	{	per Barrel of \\ 196 Lbs.	3s. 4d.	38,528
Grain:								•			
Maize a Rice		-	•••	•••	•••	•••	•••	•••	per Bushel	4d.	3,884
Mice	•••	•••	•••	•••	•••	•••	•••	•••	per 100 Lbs.	2s, 2d,	22,202
Hardware	, Cutle	ry, a	nd Iron	monge	ry	•••		•••	ad ral.	5°/。	4,429
Lard		•••	•••		•••	•••	•••		per 100 Lbs.	4s. 2d.	4,134
Leather of	f all ki	nds	(includi	ing Bo	ots and	Shoes)			ud val.	5°/ ₀	3,136



No. 17.—RATES and AMOUNT of CUSTOMS DUTIES LEVIED on PRINCIPAL DUTIABLE ARTICLES IMPORTED, and on all DUTIABLE ARTICLES EXPORTED, during the Year ended 31st March, 1904—continued.

			Prin	CIPAL	Dutia	BLE A	ARTICLE	s.		DUTY DURING ENDED 31	ES OF LEVIED THE YEAR ST MARCH, 904.	AMOUNT RECEIVED
			Im	PORT	DUTIES	-con	tinued.					
Live Sto	ck, Oxe	en							Each	1	0s.	£ 3,515
Malt Liq									ſ		Fallon of	1
In the	Wood	•••	•••	•••	•••	•••	•••	•••	{	1,0	l gravity 50°.	1,153
In the	Bottle				•••				{	standare	Gallon of digravity	8,556
Matches			••>		•••				per Gross Boxes	1,0	50°. . 6 <i>d</i> .	3,220
Oil, Kere			•••	•••	•••	•••	•••	•••	per Gallon	9	d.	19,758
" Oliv	er (exc	ont O	rengate	O118	•••	•••	•••	•••	"		3d. 3d.	3,004 2,483
Opium a	nd Gan	ja.			•••		•••		per"Lb.	1.	58.	6,854
Soap	•••	•••	•••	•••	•••	•••	•••	•••	per 100 Lbs.	2s.	1d.	4,037
Spirits:										1		l
Brand		•••	•••	•••	•••	•••	•••	•••	per Gallon	!)	( )	5,181
Gin Rum	•••	•••	•••	•••	•••	•••	••	•••	**	(a) 10s.	6d.	6,651 144
Whisk	ey	•••	•••	•••	•••	•••	•••	•••	27 23	11	- 1	13,269
Perfur	ned	•••	•••		•••	•••	•••		17	11. 1	153.	1.117
Sugar		•••		•••		•••	•••	•••	per 100 Lbs. {	10s, to 14	th August,	} 1,793
Tea					•••		•••		per Lb.		en 1s. 8d.	2,210
			***	••••	•••	•••	•••	•••	pr. 250.		<b>.</b>	1
Textile I	Manufa 1g App								-77	١,	,	2,901
Other				•••	•••	•••	•••	•••	ad val.	{} 0	9. }	14,547
Tobacco,	Unmai	nufa	ctured	•••		•••	•••		per"Lb.	1.8.	34.	36,484
11	Manuf				•••	•••	•••	•••	17		s.	9,737
11	Cigara	ana	Cigare	ttes	•••	•••	•••	•••	11	5.	х.	4,354
If co 2 3	3 degre	ng le es of	ss than- spirit			•••	 		per Gallon	18.	3d, 9d, 3d,	6,791 6,289 42
	Bottle kling			•••	•••	•••	•••	•••	**	68.	0 <i>d</i> .	637
Othe	r:									1		
		ining	less th	an 42	degrees	of sp	irit (b)	•••	"	38.	34.	2,412
Wood an	d Timb	er:								İ		
Lumbe		•	• ••	• •	• •••		•••	{	per 1,000 super. } Freet.	88.	4d.	5,000
			Тота	L Amo	OUNT O	e Dvi	ry Reci	EIVED	ON ALL ARTICLE	es Importi	sD	270,300
				Ext	PORT D	UTIES				1		
					Teneral .					8	. d.	£
Apphalt	Dave					-		u Man	or per 240 Galls,	5		,
Asphalt,	Boiled	•••	•••	•••	•••		7/6	r 10n	per Ton	7		49,540
										YEARS 31ST DE	ENDED CEMBER,	AMOUNT PAID INTO THE IMMIGRATION FUND DURING THE YEAR ENDED 30TH SEPTEMBER,
										1903.	1904.	1904.
			***			. n						
			Fo	r Imn	igratio	ı Purj	10368.			s. d.	s. d.	£
Cocoanut	в	•••	•••	•••	•••		•••		per 1,000 er 100 <i>Lbs.</i>	0 7	0 6}	257
Cocoa	•••	•••	•••	•••	•••	•••	•••	p	r 100 Lbs.	0 7	0 61	11,664
Coffee Copra	•••	•••	•••	•••	•••	•••	•••	41,0	r 1,000 Lbs.	0 7 1 10	0 61	17 202
		•••	•••	•••	••	•••	•••	per per	100 Galls.	2 10	2 10	428
Molasses												
			•••	•••	•••	•••	•••		· 1,000 Lbs.	8 6 3 6	8 6	240 17,350

⁽a) If not exceeding proof; and 1d. per gallon in addition for every degree of strength above proof.
(b) With an additional duty of 3d. per gallon for every degree of strength beyond 42 degrees.

21405-1

No. 18.—Amount Deposited in and Withdrawn from the Government Savings Banks in each of the Years ended 31st December, 1901, 1902, and 1903, with the Number of Depositors and Amount standing to their Credit at the end of those Years.

					Amount.						
	Yел	RS.		NUMBER OF DEPOSITORS AT END OF YEAR,	Deposited (including Interest).	Withdrawn.	Standing to Credit of Depositors at end of Year (including Interest Credited).				
1901	•••	•••	•••	14,231	£ 244,110	£ 230,417	£ 291,452				
1902	•••	•••		14,531	252,872	230,552	513,772				
1903				15,190	238,610	243,214	309,198				
<u> </u>											

No. 19.—Number of Letters, &c., Dealt with in each of the Years ended 31st March, 1902, 1903, and 1904.

Delivery.	YEARS ENDED 31ST MARCH.	LETTERS AND POST CARDS.	Newspapers, Bookpackets, &c.	Parcels.
Internal {  External (from and to places abroad) {	1902 1903 1904 1902 1903 1901	No. 678,444 633,480 772,656 1,014,804 1,124,488 1,271,110	No. 173,796 174,216 280,752 359,993 454,525 485,725	No. 8,183 9,626 10,030 14,188 15,515 17,113
Тотаь {	1902 1903 1904	(a) 1,773,188 1,757,968 2,013,766	(a) 583,789 628,741 766,177	22,371 25,171 (a) 28,143

Note.—There were 62 Post Offices in the Colony in each of the years 1901-2 and 1902-3 and 66 in 1903-4. There were 167 miles of telegraph lines in operation on 31st March of each of the above mentioned years.

(a) Sio in original.

No. 20.—Number of Money Order Offices and Amount of Money Order Transactions between the Colony and Places Abroad in each of the Years ended 31st March, 1902, 1903, and 1904.

17.			01 3	· · · · · ·		NUMBER OF MONEY ORDER	Amount of Money Orders,			
Y I	YEARS ENDED 31ST MARCH.					OPFIOES,	Issued.	Paid.		
1902						16	£ 50,659	£ 7,164		
1903			•••			16	46,959	7,854		
1901	•••					17	46,515	8,007		

No. 21.—TOTAL RECEIPTS and WORKING EXPENSES of the TRINIDAD GOVERNMENT RAILWAY in each of the Years ended 31st March, 1902, 1903, and 1904, with LENGTH of LINE open for TRAFFIC and COST of CONSTRUCTION at the end of those Years.

YEARS ENDED	LENGTH OF LINE OPEN			RECEIPTS.			Working Expenses.	COST OF CONSTRUCTION	
31st March.	FOR TRAFFIC AT THE END OF THE YEAR,	Passengers.	sengers. Parcels. Goods.		Other. (a)	TOTAL.	(b)	AT THE END OF THE YEAR,	
1902	Miles, 81	£ 50,030	£ 4,771	£ 25,270	£ 2,176	£ 82,250	£ 54,135	£ 881,570	
1903	81	52,850	5,097	27,779	1,745	87,471	54,155	890,848	
1904	81	52 790	5,042	25,095	1,688	81,615	53,133	894,462	

(a) Including receipts from Telegraphs and Telephones, and also the Rent (£230) of the San Fernando Tramway (7½ miles in length), leased to the Cipero Commissioners.
(b) Including Working Expenditure of Telegraphs and Telephones,

No. 22.—EXTENT of LAND GRANTED or SOLD in TRINIDAD in each of the Years ended 31st March, 1902, 1903, and 1904, together with the TOTAL EXTENT GRANTED or SOLD and the TOTAL EXTENT remaining UNALIENATED at the end of those Years.

Years]	ENDEC	31sr	Marc	н.	Land Granted and Sold. (a)	TOTAL EXTENT OF LAND GRANTED OR SOLD AT END OF YEAR. (a)	EXTENT OF LAND REMAINING UNALIENATED AT END OF YEAR.
					Acres.	Acres.	Acres.
1902	•••		•••		11,509	490,919	629,081
1903 (b)	•••				9,882	500,901	619,096
1904			•••	•••	12,407	513,320	606,680

No. 23.—APPROXIMATE EXTENT of LAND under VARIOUS KINDS of CROPS and PRODUCE thereof in each of the Years 1901, 1902, and 1903.

	Ap	PROXI	мате Ехті	ENT.		r	roduce.		
Cro	or,		1901.	1902.	1903.	Crop.	1901.	1902.	1903.
Sugar Cane	•••	•••	Acres. 52,000	Acres. 52,000	Acres. 58,560	Sugar: Vacuum Pan Centrifugal Muscovado Total	Tons, 58,796 790 1,291 60,880	Tons. 57,069 380 375	Tons. 47,000 778
Cocoa Coffee Cocoanuts Rice		 	190,000 4,000 14,000 7,500	196,000 4,000 11,000 7,500	190,000 4,700 12,000 12,000	(For quantity of Cocoa	tion not kn and Gocc o. 16, page	anuts cry	ported, see

Note.—It is stated in the original returns for 1903-4 that "cotton growing is being started as a minor industry," and that the "cultivation of bananas and oranges (for export) is being extended."

No. 24.—Average Prices of Various Articles of Use or Consumption in each of the Years 1901, 1902, and 1903.

								PRICES.	
		Aı	TICLE	s.			1901.	1902.	1903.
Hor	ned Cattles p (Imported	•••			             	per Bottle. ner Lb.  " " " of 196 Lbs Each " " per Quart per Lb. " per Bottle. per Lb. " per Bottle.	## #. d.  0 0 10  0 0 6  0 0 2  0 1 3  1., 4d, to 2x.  0 1 3  0 1 0  8x. to 12x.  10 0 0  20t. to 50t. 2 0 0  2t. to 2t, 10x. 0 0 5  0 1 3  6d. to 7½d. 0 0 2  2x. to 3x. 0 1 8  0 4 0	£ s. d. 0 0 10 6d. to 10d. 0 0 2 1s. to 1s. 3d. 1s. 4d. to 2s. 0 1 3 0 1 0 8s. to 12s. 8d. to 10l. 20l. to 50. 2 0 0 2l to 3l. 0 0 5 1s. to 1s. 3d. 6d. to 7\frac{1}{2}d. 5s. to 6s. 2d. to 3d. 2s. to 3s. 0 1 8 1s. to 3s. 0 1 8 1s. to 4s.	£ s. d. 0 0 10 6d. to 10d. 0 0 2 1s. to 1s. 3d. 1s. 4d. to 2s 0 1 3 0 1 0 8s. to 12s. 8l. to 10l. 20l. to 50l. 2 0 0 2l. to 3l. 0 0 5 1s. to 1s. 3d. 6d. to 7ld. 1ld. to 2d. 0 0 0 0 5, to 6s. 2d. to 3d. 2s. to 3s. 0 1 8s. 1s. to 4s.

21405-1

⁽a) Exclusive of village lots sold.

(b) It is stated in the original returns that, owing to the destruction of the records, the figures for the year 1902-3 are only approximate.

No. 25 —AVERAGE RATES of WAGES for VARIOUS DESCRIPTIONS of LABOUR during each of the Years 1901, 1902, and 1903.

	_			_		1		RATES OF WAGES.	
	Desc	RIPTI	ONS O	F LABO	our.	i i	1901.	1902.	1903.
Domestic:									
Cook (F	emale)					per Annum	15l. to 20l.	15 <i>l</i> . to 20 <i>l</i> .	15 <i>l</i> . to 20 <i>l</i> .
Butler (	Male)	•••				,,	207.	20 <i>l</i> .	20 <i>t</i> .
Nurse		•••		•••		,,	15 <i>l</i> , to 20 <i>l</i> ,	15 <i>l</i> . to 20 <i>l</i> .	15 <i>l</i> . to 20 <i>l</i> .
Prædial		•••	•••	•••		per Day	10d. to 2s. 6d.	10d. to 2s. 6d.	10d. to 2s. 6d.
Trades:						l			
Carpente	ers, Mas	ons a	nd Por	ters		,,	2s. 6d.	2s. 6d.	2s. 6d.
Mechan	ics on I	Estates		•••		.,	1s. Sd. to 3s. 4d.	1s. 8d. to 3s. 4d.	1s. 8d. to 3s. 4d.
Boatmer	n	•••	•••	•••	•••	.,	4s. 2d.	4s. 2d.	4s. 2d.

No. 26.—Abstract of Meteorological Observations taken at the Royal Botanic Gardens, Trinidad (130 feet above sca-level), in each of the Years 1902, and 1903.

		Темрекаті	URE OF TH	8 AIR IN T	HE SHADE.		Humidit	y (Com- Satura-	Dire	FALL.
Months.		1902.			1903.			=100).	IVALS	FA1,1,.
	Mean Maximum.	Mean Minimum.	Mean.	Mean Maximum.	Mean Minimum.	Mean.	1902.	1903.	1902.	1903.
January	Deg. Fah. 84.7	Deg. Fah. 67:8	Deg. Fah. 65-9	Deg. Fah. 86.9	Deg. Fah. 67:5	Deg. Fah. 62.7	Per Cent. 80	Per Cent. 78	Inches, 2·56	Inches.
February	87:3	67:4	61.0	SS:0	67-1	62.0	68	77	0.21	0.68
March	88-1	67-1	62-1	89-9	66-6	63-2	77	65	1.18	1:54
April	85.7	69-6	67-1	91:3	66.2	61.2	73	75	1.78	2.17
May	91.7	66.7	66-1	93:3	68.6	67:5	69	71	2.14	0.95
June	87.6	71.6	68.7	90·1	70 1	68.2	84	79	10.05	5.42
July	86.8	71.8	67:3	88.6	69-4	68.3	82	<b>\$</b> 3	5.20	9.40
August	86.9	72-2	68.7	87.7	70.7	69-0	93	89	11.67	9.45
September	88-1	70%	69-0	89.5	67:2	68.7	89	85	7.22	11:11
October	87.9	70:3	67.6	89.2	707	70.6	92	82	7.40	2.12
November	88.9	71-1	68:3	89.7	70.1	67:5	88	72	2.74	2.59
December	87.5	69.5	64.4	87•7	70.6	60.0	92	83	2.89	4.20
FOR THE   YEAR	87.6	69.6	66.3	S9·2	68.7	66.4	82	78	55:31	5144

No. 1.—Area, and Population of each Sex and Colour, according to the Census taken in each of the Years 1891 and 1901, and as estimated on December 31st, 1903.

1				(Exc	clusive of	POPULATION Naval and I		rces.)		
AREA.	Years.	1	WHITE.			Colourer	) <b>.</b>		Total.	
		Males.	Females.	Total.	Males.	Females.	Total.	Males.	Females.	Total.
Square Milcs		2,739 3,149 3,329	2,951 3,231 3,364	5,690 6,383 6,693	4,297 5,457 6,523	5,026 5,695 6,239	9,323 11,152 12,762	7,036 8,606 9,852	7,977 8,929 9,603	15,013 17,535 19,455

No. 2.—Number of Births, Deaths, and Marriages in each of the Years 1901, 1902, and 1903.

		Years		Births.	DEATHS.	Marriages.
1901		•••		 703	452	175
1902		•••	•••	 756	504	190
1903	•••			 789	513	186

No. 3.—Number of State-Aided Primary and Secondary Schools and of School fees, in each of the Years 1901, 1902, and 1903.

	i	Schola	RS ON THE REC	DISTERS.	Ruce	IPTS.	
DESCRIPTION OF SCHOOL.	STATE-AIDED SCHOOLS.	Males.	Fomales.	Тотаі.	Government Grants-in-aid.	School Fees.	
C 1901	No. 22	No. 655	No. 611	No. 1,266	£ 1,061	£ 499	
Primary { 1902	22	670	629	1,299	1,146	556	
1903	26	760	731	1,491	676	517	
[ 1901	3	71	43	114	110	337	
Secondary { 1902	3	73	37	110	148	378	
1903	1	20	11	34	25	37	

Note,—In addition, there were 34 private primary and secondary schools in 1901, 35 in 1902, and 29 in 1903.

z :

No. 4.—Number of Persons Apprehended or Summoned, Convicted, and Acquitted in each of the Years 1901, 1902, and 1903.

Number of P	ersons App	REHENDED OR S	SUMMONED			{ 1901 1902 1903	304 464 663
			Number	of Persons Co.	NVICTED.		Number of
	YEARS.	For Prædial Larceny.	For other Offences against Property.	For Offences against the Person.	Other Offences.	TOTAL.	PERSONS ACQUITTED OR DISCHARGED.
ſ	1901	4	11	63	139	217	72
In Inferior Courts	1902	1	29	85	260	375	71
Ų	1903	9 ;	41	90	381	521	108
ſ	1901	-	3	6	1	10	11
In Superior )	1902	-	11	6	5	22	3
Ų	1903		12	15	_	27	8

No 5.—Total Gross Amount of the Public Revenue and Expenditure in each of the Years 1901, 1902, and 1903.

!	1901.	1902,	1903.
REVENUE	<b>£</b> 49,436	£ 56,666	<b>£</b> 57,170
Expenditure (a)	36,911	48,308	(b) 53,104

Note.—The figures in the above table are exclusive of an annual grant of £2,200 from the Imperial Government in part payment of the Governor's salary.

(a) Exclusive of Loans repaid and of payments into the Sinking Fund.

(b) Exclusive of £1,000 advanced to the Savings Bank.

No. 6.—Gross Amount of the various Branches of Public Revenue and Expenditure during the Year 1903.

BRANCHES OF REVENUE.	GROSS AMOUNT.	BRANCHES OF EXPENDITURE.	GROSS AMOUNT.
Customs:	£	Governor	£ (a) 700
Impect Duties	43,988	Legislature Colonial Secretary Receiver-General	1,771 673 2,620
Landing Tax on Spirits	7	Colonial Surveyor's Department	13,033 2,898
Lighthouse Tolls	1,314	Police and Gaols	5,335 730
Auction Duty	166	Education	2,155 1,346
Fees of Office	. 138	Public Health Registration of Births, &c	1996 337
Fines of Court	. 271	Library, Public Lighthouses	308 710
Postal Revenue	6,335	Pilotage	151 103
Reimbursements	2,034	Post Office	4,913 449
Immigration	. 90	Savinga Bank, Management Annuities, Gratuities, &c	1,742 1,137
Miscellaneous	827	Refunds of Duty	1,919 1,965 2,565 55 4,462
TOTAL (a)	57,170	Тотац (а)	53,104
		Advance to Savings Bank Payments to Sinking Funds and Reddemption of Debt	1,000 1,400

Note.—The Military and Naval establishments are maintained by the Imperial Government.

(a) Exclusive of an annual Grant of £2,200 from the Imperial Government in part payment of the Governor's Salary.



No. 7.-TOTAL AMOUNT of PUBLIC DEBT outstanding at the end of each of the Years 1901, 1902, and 1903, with the various RATES of INTEREST payable thereon.

RATES OF INTER	va <b>m</b>			T OF PUBLIC UTSTANDING	
MALES OF INTERES	D-31,		1901.	1902.	1903.
4 per Cent		 •••	£ 5,500	£ 5,500	£ 5,500
41 ,,		 	40,000	40,000	40,000
Various rates from 314 to 44 (average	c ( )	 •••	3,700	1,100	1,000
Тотац		 •••	49,200	46,600	46,500

No. S.-Number and Tonnage of British and Foreign Vessels Entered and Cleared in each of the Years 1901, 1902, and 1903.

Years.	BRIT	risit.									CLEARED.				
	ı		Fort	eign.	TOTAL.		British.		Foreign.		TOTAL.				
	Vossels.	Tons.	Vessels.	Tons.	Vessels.	Tons.	Vessels.	Tons.	Vessels.	Tons.	Vessels.	Tons.			
1901	 237	355,166	101	113,430	311	468,596	232	354,629	101	110,613	333	465,212			
1902	 196	288,517	64	73,006	260	361,523	194	285,970	62	68,921	256	351,894			
1903	 180	238,885	32	32,911	212	271,796	179	212,200	31	36,493	210	278,693			

No. 9.-Number and Tonnage of Sailing and Steam Vessels of each Nation Entered and Cleared during the Year 1903.

			ENTI	ERED.					CLEA	CLEARED.						
NATIONALITY OF Versels,	SAILING.		Str	STEAM. TOT		TAL, SAILING.		STI	AM.	TOTAL.						
112511100.	Vessels.	Tons.	Vessels.	Tons,	Vessels.	Tons.	Vessels.	Tons.	Vessels.	Tons.	Versels.	Tons.				
British	19	9,163	161	229,722	180	238,885	17	8,454	162	233,746	179	242,200				
Norwegian	3	1,395	2	2,653	5	4,018	4	1,962	2	2,653	6	4,615				
German	;		3	4,527	• 3	4,527	-		3	4,527	3	4,527				
Duich			. 2	2,625	2	2,625	-	- ;	2	2,623	2	2,625				
Portuguese		-	1	1,509	1	1,509	-	- :	1	1,509	1	1,509				
Italian		_	5	10,566	5	10,566	_	- 1	5	10,566	5	10,566				
Austro-Hungarian	- !	_	2	3,922	. 2	3,922	-	_	2	3,922	2	5,922				
American	13	5,588	1	126	14	5,714	10	4,743	2	3,986	12	8,729				
Тотац	35	16,146	177	255,650	212	271,796	31	15,159	179	263,534	210	278,693				

21405-1

No. 10.—Number and Tonnage of British and Foreign Vessels Entered and Cleared from and to Each Country, with Cargoes and in Ballast, during the Year 1903.

		WITH C	argoes.			In Ba	LLAST.		With (	Cargoes	AND IN B	ALLAST.
COUNTRIES FROM AND TO WHICH ENTERED AND CLEARED.	Brit	nsn.	For	EIGN.	BRIT	rish.	Fori	EIGN.	Brit	risii.	Fori	EIGN,
	Vessels.	Tons.	Vessels.	Tons.	Vessels.	Tons.	Vessels.	Tons.	Vessels.	Tons.	Vessels.	Tons.
					ENTERED.							
United Kingdom  British Possessions  Foreign Countries: Sweden Dutch Possessions Portugal Portuguese Possessions  Spain Italy Austria-Hungary Turkey Egypt Africa (a) United States Guba Porto Rico South America	24 777	28,799 86,950 	3 1 1 1 1 1 1 1 1 1 1 1 1 1 1 1 1 1 1 1	2,680 165 251 1,981 1,509	3 2	9,935 5,024 ————————————————————————————————————			27 79 — 1 — 1 3 1 — 1 3 58 — 1		3 1 1 1 1 1 1 1 1 1 1 1 1 1 1 1 1 1 1 1	2,650 165 251 1,981 1,509 
TOTALS OF BRITISH AND OF FOREIGN	170	170 215,339 28 29,591			10	23,546	1	3,320	180	238,885	32	32,911
TOTAL Vescels Tons		214,	198 930		14 26 ₈ 866					271	212 ,796	
					CLEARED.							
United Kingdom British Possessions Foreign Countries: Danish Possessions Germany Holland France French Possessions Portuguese Possessions Portuguese Possessions Italy Japan United States Cuba Hayti South America TOTALS OF BRITISH AND OF FOREIGN	3 73 - 1 - 1 - 1 1 1 1 1 1 28	5,217 85,080 	1 2 1 1 1 1 1 1 1 1 1 1 1 1 1 1 1 1 1 1	732 2,061 426 1,365 1,260 1,620 	17	26,034 352 	- 1 - 1 - 10 - 1 1 12	672 	1 - 1 - 1 - 76 3 1 1 2 2 - 1	. 99	1 3 1 1 1 1 1 1 1 1 1 1 1 1 1 1 1 1 1 1	732 2,733 426 1,365 1,260 1,620 1,838 26,268 251
TOTAL { Vessels Tons		147 202,563			63 76,130			210 278,693				

(a) So described in the original returns.



No. 11.—Number and Tonnage of Vessels Entered and Cleared at each Port, with Cargoes and in Ballast, during the Year 1903.

			ENTE	RED.			CLEARED.					
Ports.	WITH C	ARGOES.	In Ba	LLAST.	ST. TOTAL.		COTAL. WITH CARGOES.		In Ballast.		TOTAL.	
	Vessels.	Tons.	Vessels.	Tons.	Vessels.	Tons.	Vessels.	Tons.	Vessels.	Tons.	Vessels.	Tons.
Hamilton	161	200,956	7	21,446	168	222,402	115	152,865	49	67,900	164	220,765
St. George	37	43,971	7	5,420	14	49,394	32	49,698	14	8,230	46	57,928
TOTAL	198	214,930	14	26,866	212	271,796	147	202,563	63	76,130	210	278,693

No. 12.—TOTAL VALUE of the IMPORTS and EXPORTS of MERCHANDISE and of BULLION and Specie in each of the Years 1901, 1902, and 1903.

				Imports.		Exports.			
Y	(BARS.	Merchandise.		Merchandise. Bullion and Specie. Total.			Bullion and Specie.	Total.	
1901			£ 714,432	£ 25,650	£ 770,082	£ 92,327	£ 6,152	£ 98,479	
1902 1903			761,168 764,392	40,021 30,000	801,189 791,392	111,135 125,313	8,177 6,973	119,612 132,316	

No. 13.—TOTAL VALUE of IMPORTS and EXPORTS (including BULLION and SPECIE) from and to EACH COUNTRY, distinguishing the EXPORTS of DOMESTIC and other PRODUCE, during the Year 1903.

									Exports.	
	Co	UNTRIES.					Імгокта,	Produce of Bermuda,	Produce of other Countries.	Total.
Jnited Kingdom		•••			•••		£ 425,617	£ 2,882	£ 924	£ 3,806
British Possessions :										
Multa		***	•••	• • •	***	•••	19		- 1	_
India	•••	•••	•••	•••	•••	•••	58		-	
Dominion of Canad	la	•••	•••	•••	***	•••	65,693	2,088	3,069	5,157
Barbados	•••	•••	•••	•••	•••	•••	1,189	502	580	1,082
Jamaica	•••	•••	•••	•••	•••	•••	5,018	134	432	`566
Demerara	•••	•••	•••	***	***	***	1,208	525	692	1,217 28
Dominica			•••	•••	•••	***	1,129	<b>!</b> —	28	28
Turk's and Caicos	Islar	ıds	•••	•••	•••	***	70	47	1,616	1,663
Other British Wes	Ind	ia Island	š	•••	•••	•••	667			
TOTAL BRI	rish	Possess	azoi	•••	•••	•••	75,031	3,296	6,417	9,713
TOTAL BRI	rish	Empire	•••	•••	•••	•••	500,698	6,178	7,341	13,519
Foreign Countries										AND COMMENTS
Sweden	•••	•••		***		•	484	] - '	_	_
St. Thomas	•••	•••	•••	•••	•••	***	9	-	-	
Germany	•••	•••	•••	•••	***	***	166	-	_	-
llolland	•••	***	•••	•••	•••	•••	212	-	-	
Austria-Hungary	•••	***	•••	•••	***	•••	83	-	_	
Egypt	***	•••	•••	***	***	***	99			
Teneriffe	•••	***	•••	***	***	•••	2,034			110.565
United States	••	***	•••	•••	***	***	290,587	101,058	17,739	118,797
TOTAL FOR	EIGS	Counti	HES	***		***	293,694	101,058	17,739	118,797
TOTAL	•••	•••	•••	•••	•••		794,392	107,256	25,080	132,316

No. 14.—QUANTITIES and VALUE of PRINCIPAL ARTICLES (including Bullion and Specie) Imported from various Countries during the Year 1903.

ARTICLES, AND COUNTRIES WHENCE IMPORTED.	Quantities.	Value.	Artioles, and Countries whence Imported.	Quantities.	Value.
Beer and Ale: United Kingdom Germany	_	£ 29,366 24	Coke :	Ni	il.
Germany United States		893	Cotton Goods:		£
Total	_	30,283	United Kingdom Dominion of Canada	_	17,363 196
Bicycles and Acces-			Germany United States	_	23 10,415
sories : United Kingdom	_	124	Total		27,997
British Possessions United States	_	119 3,048	1000		
m		<u></u>	Drugs:		
Total	_	3,291	United Kingdom Dominion of Canada	_	2,112 330
Box Material :			United States		5,539
Dominion of Canada	-	3,695 432	Total	_	7,981
		·			
Total	_	4,127	Earthen and GlassWare: United Kingdom	_	3,173
Bran :			Dominion of Canada	_	$\frac{25}{1,745}$
Dominion of Canada	_	2,531	<b> </b>		
United States		2,925	Total	_	4,943
Total	_	5,456	Fancy Goods:		
D			United Kingdom British Possessions	_	4,391
Bread: United Kingdom		1,337	· United States	=	239 2,369
Dominion of Canada United States	=	617 2,152	Total		6,999
m-, 1		<del> </del>			
Total		4.106	Fertilizers.		
			United Kingdom Dominica	_	429 5
Building Materials: United Kingdom	į	3 773	United States	_	7,297
Dominion of Canada	=	8,772 117	Total	_	7,731
United States		4,721			
Total	-	13,610	Fish, Preserved: United Kingdom		507
D			Dominion of Canada	=	4,220
Butter: Dominion of Canada	Chut*. 2,015	11,230	United States		1,426
United States	1,450	7,549	Total		6,153
Total	3,465	18,779	Tileum and Mani		
~.		1	Flour and Meal: United Kingdom	<u>'</u> –	577
Cheese: United Kingdom	Chots.	8	Dominion of Canada United States		3,776 19,256
Dominion of Canada United States	1,162 729	3,384 2,197	Total	<del></del>	23,609
m-4-1	1,892				,
10111	1,002	5,589	Fruit:	i t	١.
Clothing:			Dried: United Kingdom		15
United Kingdom	_	16,304 658	Dominion of Canada	_	259 2,213
United States	=	4,571	m.,		<u> </u>
Total		21,533	Total		2,487
		<u> </u>	Fresh:		
Coal: (a) United Kingdom	Tons.	15.000	Dominion of Canada	_	642
Dominion of Canada	3	17,073 4	Jamaica Other British West Indies	=	2,303 770
United States	6,873	5,654	United States	<del>-</del>	3,015
Total	24,728	22,731	Total	· —	6,730

⁽a) Inclusive of coal imported from the United Kingdom for the use of the Government, amounting to 17,852 tons and valued at £17,073.

723

No. 14.—QUANTITIES and VALUE of PRINCIPAL ARTICLES (including Bullion and Specie) Imported from various Countries during the Year 1903—continued.

	<del>,</del>	<del></del> ,			
ARTICLES, AND COUNTRIES WHENCE IMPORTED.	Quantities.	Value.	ARTICLES, AND COUNTRIES WHENCE IMPORTED.	Quantities.	Value.
Furniture: United Kingdom Dominion of Canada Other British Possessions United States Total	1111	£ 916 690 23 3,500  5,129	Live Stock—cent. Sheep: Dominion of Canada United States Total	No. 22 3,349 3,371	£ 30 4,042 4,072
Government Stores (see also "Coal"): United Kingdom Dominion of Canada United States Total	  	206,227 56 1,348 207,631	Lumber: Dominion of Canada United States Total	Feet 139,785 2,104,202 2,243,987	591 8,813 9,404
Grain: Corn: Dominion of Canada United States Total	Bushels. 21 44,806 44,830	3 5,464 5,467	Machinery: United Kingdom Dominion of Canada United States Total	= = =	4,616 88 2,386 7,090
Oats: Dominion of Canada United States Total	Bushels. 106,546 39,734 146,280	8,320 2,669 11,059	Meat:  Becf: United States	Cwts. 8,245	14,568
Groceries: United Kingdom British Possessions United States Total		94 671 9,787 10,552	Metal Manufactures (see also "Hardware" and "Machinery"): United Kingdom British Possessions Austria-Hungary United States	= = = =	7,246 361 83 5,229
Hardware and Cutlery: United Kingdom Dominion of Canada United States Total	- - - -	2,546 116 5,593 8,255	Oil: Kerosine: United States	Gallons 348,399	8,490
Hay: Dominion of Canada United States Total	-	3,819 950 4,769	Other oil and Paints: United Kingdom Dominion of Canada United States		1,491 342 1,702
Jewellery: United Kingdom British Possessions United States Total	=	5,220 801 1,247 7,271	Total  Oilmen's Stores (excluding Groceries, Oils and Paints): United Kingdom		3,535
Leather, Manufactured: United Kingdom Dominion of Canada United States		3,027 1,130 13,270	United States Total	<u> </u>	333 14,945
Total  Live Stock:  Horses:  Dominion of Canada  British West Indies  United States	No. 44 13 125	17,427 1,242 133 3,967	Paper and Stationery: United Kingdom Dominion of Canada United States Total	=	1,514 959 2,198 4,671
Total  Oxen and Cows: Dominion of Canada	No. 5	5,342 5,342 65 26,823	Potatoes :     United Kingdom     Dominion of Canada     British West Indies     United States		39 4,624 258 1,679
United States Total	1,809	26,888	Total		6,600

No. 14.—QUANTITIES and VALUE of PRINCIPAL ARTICLES (including BULLION and SPECIE) IMPORTED from VARIOUS COUNTRIES during the Year 1903—continued.

Quantities.	Value.	ARTICLES, AND COUNTRIES WHENCE IMPORTED.	Quantities.	Value.
= =	£ 2,070 2,871 61 32,989	Tea: United Kingdom Dominion of Canada United States	Cwts. 405 330 254	£ 1,490 1,413 1,122
	-	Total	989	4,025
::: <u>=</u>	1,955 29 469 2,453	Tobacco (including Cigars and Cigarettes): United Kingdom Jamaica Other British Possessions United States Other Foreign Countries	- - - - -	5,335 2,176 360 5,813 360
<del></del>		Total		14,044
:::	1,612 356 2,672	Wine: United Kingdom Dominion of Canada United States	<u> </u>	4,005 92 214
		Total		4,311
Gallons 19,948 1,151 18,292 73 4,532	6,841 303 947 7 1,124 8,722	Woollen Goods: United Kingdom Dominion of Canada United States Total	= = = = = = = = = = = = = = = = = = = =	10,140 114 560 10,814
1,377 ns 865 252 11,271	2,340 711 531 56 6,269	Bullion and Specie:  Specie: United Kingdom  TOTAL VALUE OF ALL AR- TICLES IMPORTED (IN- GLUDING BULLON AND		30,000
•		— £ 2,070 — 2,871 — 32,989 — 37,991 — 1,955 — 29 — 469 — 2,453 — 1,612 — 356 — 2,672 — 4,640 or- or- Gallors 1,151 303 1,151 303 1,151 303 1,151 303 1,151 303 1,151 303 1,151 303 1,151 303 1,151 303 1,151 303 1,151 303 1,151 303 1,151 303 1,151 303 1,151 303 1,151 303 1,151 303 1,151 303 1,151 303 1,151 303 1,151 303 1,151 303 1,151 303 1,151 303 1,151 303 1,151 303 1,151 303 1,151 303 1,151 303 1,151 303 1,151 303 1,151 303 1,151 303 1,151 303 1,151 303 1,151 303 1,151 303 1,151 303 1,151 303 1,151 303 1,151 303 1,151 303 1,151 303 1,151 303 1,151 303 1,151 303 1,151 303 1,151 303 1,151 303 1,151 303 1,151 303 1,151 303 1,151 303 1,151 303 1,151 303 1,151 303 1,151 303 1,151 303 1,151 303 1,151 303 1,151 303 1,151 303 1,151 303 1,151 303 1,151 303 1,151 303 1,151 303 1,151 303 1,151 303 1,151 303 1,151 303 1,151 303 1,151 303 1,151 303 1,151 303 1,151 303 1,151 303 1,151 303 1,151 303 1,151 303 1,151 303 1,151 303 1,151 303 1,151 303 1,151 303 1,151 303 1,151 303 1,151 303 1,151 303 1,151 303 1,151 303 1,151 303 1,151 303 1,151 303 1,151 303 1,151 303 1,151 303 1,151 303 1,151 303 1,151 303 1,151 303 1,151 303 1,151 303 1,151 303 1,151 303 1,151 303 1,151 303 1,151 303 1,151 303 1,151 303 1,151 303 1,151 303 1,151 303 1,151 303 1,151 303 1,151 303 1,151 303 1,151 303 1,151 303 1,151 303 1,151 303 1,151 303 1,151 303 1,151 303 1,151 303 1,151 303 1,151 303 1,151 303 1,151 303 1,151 303 1,151 303 1,151 303 1,151 303 1,151 303 1,151 303	Quantities.	Quantities   Value   COUNTRIES WIENGE   Quantities

⁽a) Including canned fruits and meats, and preserves.

No. 15,—QUANTITIES and VALUE of PRINCIPAL ARTICLES of DOMESTIC PRODUCE EXPORTED to VARIOUS COUNTRIES during the Year 1903.

ARTICLES, AND COUNTRIES TO WHICH EXPORTED.	Quantities.	Value.	ARTICLES, AND COUNTRIES TO WHICH EXPORTED.	Quantities.	Value.
Arrowroot: United Kingdom British Possessions United States Total	13	1,184 35 81 1,300	Vegetables: Onions: Dominion of Canada British West Indies United States Total	= -	£ 1,375 280 58,965 55,620
Bulbs (Lily): United Kingdom Dominion of Canada United States Total	=	466 126 8,000 8,592	Potatoes: United Kingdom British Possessions United States Total	. =	14 620 33,945 34,579
Hides: United Kingdom Dominion of Canada United States	-	793 97 829	Other: British Possessions United States Total		30 2,943 2,973
Total		1,719	TOTAL VALUE OF ALL AR- TICLES OF DOMESTIC PRODUCE EXPORTED	£10	7,236

No. 16.—RATES and AMOUNT of CUSTOMS DUTIES levied on PRINCIPAL DUTIABLE ARTICLES IMPORTED during the Year 1903.

Principal Dutiable Articles.	RATES OF DUTY LEVIED DURING THE YEAR 1903.	AMOUNT PAID INTO THE TREASURY.
IMPORT DUTIES.  Malt Liquor { per III.d. } per Doz. Quart Bottles Bicycles, with wheels at least 18-in. in diameter Live Stock: Oxen and Cows per Head Spirits of all kinds per Gallon Tobacco:	£ s. d. 1 0 0 0 1 0 0 5 0 0 4 0 0 5 0(a) 0 15 0(b) 0 1 6 0 0 6 20%	\$,360 126 363 9,586 3,002 1,282 749 21,461
TOTAL AMOUNT OF IMPORT DUTY PAID INTO T	HE TREASURY	45,988

Note.-There are no export duties levied in the Colony.

No. 17.—Amount Deposited in, and Withdrawn from, the Government Savings Bank in each of the Years 1901, 1902, and 1903, with the Number of Depositors and Amount standing to their credit at the end of each of those Years.

							Amount.	
	Yı	ears.			Number of Depositors at end of the Year.	Deposited,	Withdrawn,	Standing to Credit of Depositors at end of Year, including Interest credited.
						£	£	£
1901	•••	•••		•••	1,655	14,057	12,162	38,023
1902	•••	•••	•••	•••	1,803	16,376	14,726	40,464
1903	•••	•••	•••	•••	1,892	17,232	17,432	40,916

No. 18.—ESTIMATED NUMBER of LETTERS, NEWSPAPERS, POST CARDS, &c., dealt with in each of the Years 1901, 1902, and 1903.

Delivery.	YEARS.	Letters.	Post Cards.	Newspapers.	BOOK PACKETS, SAMPLES, AND CIRCULARS.	Parcels.
	T 1901	No. 235,608	No. 7,275	No. 57,758	No. 17,628	No.
Internal	1902	262,208	12,321	92,976	9,981	-
	1903	227,896	8,060	38,428	21,840	
P-4 1 (C	1901	671,650	9,461	226,156	57,550	8,112
External (from and to Places	1902	1,010,500	62,700	250,500	63,509	9,637
Abroad)	1903	985,972	35,724	434,980	90,376	11,631
	1901	907,258	16,736	283,914	75,178	8,112
Total	1902	1,272,708	75,021	343,476	73,493	9,637
	1903	1,213,868	(a) 43,780	473,408	112,216	11,631

Note.—There were 20 Post Offices open in the Colony in each of the above mentioned years.

(a) Sic in original.

⁽a) In addition to the duty of 5s. per gallon on spirits, there was a landing tax of 3d. per cask or other package.

(b) Or 1s. 6d. per lb., at the option of the Importer.

No. 19.—Number of Money Order Offices and Amount of Money Order Transactions between the Colony and Places Abroad in each of the Years 1901, 1902, and 1903.

	YEARS.		NUMBER OF	AMOUNT OF M	ONEY ORDERS.
	ΥEA	ARS.	MONEY ORDER, OFFICES,	Issued.	Paid.
*			No.	£	£
1901			 3	18,005	2,953
1902	•••		 3	22,609	5,262
1903			 3	22,183	3,480

No. 20.—Average Prices of various Articles of Use or Consumption in each of the Years 1901, 1902, and 1903.

		AVERAGE PRICES.					
		ARTIC	LES.			1901 and 1902.	1903.
Wheaten Flour Wheaten Bread Horned Cattle Horses Swine Swine Butter, Fresh Salt Cheese Beef Mutton Pork Rice Tea Coffee Sugar Sugar Salt Wine Brandy Beer				p	 rrel of 196 Lbs. per Lb. Each " " per Quart per Lb. " " " " " " " " " " " " " " " " " " "	£ s. d. 1 0 0 0 0 0 2 12 0 0 0 10 0 0 0 1 0 0 0 2 0 0 0 0 0 6 0 2 0 0 1 4 0 0 10 0 0 0 0 0 0 0 0 1 0 0 0 0 1 4 0 0 2 0 2 0 0 1 4 0 0 2 0 2 0 0 1 5 0 0 15 0 0 15 0 0 15 0	£ s. d. 1 0 0 0 0 0 2 12 0 0 10 0 0 2 0 0 0 0 2 0 0 0 1 0 0 0 0 4 0 0 10 0 1 0 0 0 2 0 0 1 0 0 1 0 0 1 0 0 1 0 0 1 0 0 1 0 0 1 0 0 1 1 0 0 1 1 0 0 1 1 0 0 1 1 1 0 0 1 1 0 0 1 1 1 1

No. 21.—Average Rates of Wages for various Descriptions of Labour in each of the Years 1901, 1902, and 1903.

	DESCRIPT		Average Rates of Wages. 1901-2-3.				
Gardeners, Women, with Cooks Housemaids Prædial: Men (victual	ling themsel employers) ualling then lling themse	Lodging:		pe	Annum " " " " " " Annum " " Annum er Day " " " " " " " " "	301. 361. 181. 151. 3s. 6d. 361. 2s. 2s. 6s. 6s. 6s. 6s. 6s.	

No. 22.—Abstract of Meteorological Observations taken at Hamilton (30 feet above sea-level) in each of the Years 1901, 1902, and 1903.

	Months.						EMPERATURE N THE SHADI		Rainfall,		
						1901.	1902.	1903.	1901.	1902.	1903.
January						Deg. Fah. 66'4	Deg. Fah. 65·7	Deg. Fah. 67:9	Inches. 9:44	Inches. 3.73	Inches. 3:37
February		•••		•••		62.9	63.0	67:2	4.87	7:41	1.79
March		•••	•••	•••		65.2	65-4	69-2	7.82	3.73	3.35
April		•••	•••	•••		67:0	68.5	69.0	6.45	12.65	4.54
May			•••	•••		73.5	72.0	71:3	1.33	2.95	3.88
June	•••	•••	•••	•••	•••	78.9	76.8	74.9	1.63	6.80	4:35
July		•••	•••	•••		83-4	81.4	80.4	2.08	1.71	2.05
August		•••		•••		85-1	81.1	S3·7	1.62	16.54	2.96
September					•••	84.1	81.5	82·1	1.37	2.05	7.80
October	•••					78·1	78·S	76.1	9.85	10.01	6.26
November				•••		70.2	74-1	73.2	7.04	3.16	3.87
December		•••				69·1	69-6	69.0	2.09	5-69	6.32
	For	тне `	YEAR	•••	•••	73:7	73-2	73.6	55.59	76.43	50.54

⁽a) The Mean Temperatures were obtained from observations taken at 10, 12, and 3 hours, respectively.

## BRITISH HONDURAS.

No. 1.—Area, and Population of each Sex, according to the Census taken in each of the Years 1891 and 1901, and as estimated on 31st December, 1903.

District.			POPULATION.									
		AREA.	Census of 1891.			Census of 1901.			Estimated on 31st December, 1903.			
			Males.	Females.	Тотаь.	Males.	Females.	TOTAL.	Males.	Females.	TOTAL,	
Belize		Sq. Miles. 1,732	5,489	5,863	11,352	6,671	7,100	13,771	6,967	7,116	14,383	
Cayo		800	1,458	1,209	2,667	1,531	1,327	2,858	1,560	1,351	2,911	
Corosal		697	2,930	2,614	5,544	3,068	2,896	5,961	3,118	2,944	6,062	
Orange Walk	•••	1,433	2,696	2,247	4,913	3,646	2,904	6,550	3,882	3,096	6,978	
Stann Creek	•••	2,000	1,978	1,769	3,747	1,937	2,122	4,059	1,972	2,160	4,132	
Toledo		900	1,717	1,501	3,218	2,287	1,990	.4,277	2,415	2,100	4,515	
TOTAI,	•••	7,562	16,268	15,203	31,471	19,140	18,339	37,479	19,914	19,067	38,981	

No. 2.—Number of Births, Deaths, and Marriages registered in each of the Years 1901, 1902, and 1903.

YEARS.			Births.	Deaths.	Marriages.
1901			1,489	1,069	312
1902	•••		1,467	1,058	339
1903	•••		1,513	1,043	351

No. 3.—NUMBER of STATE-AIDED PRIMARY SCHOOLS and of SCHOLARS on the ROLLS, and in AVERAGE ATTENDANCE, and AMOUNT of GOVERNMENT GRANTS, of FEES and VOLUNTARY CONTRIBUTIONS received, in each of the Years 1901, 1902, and 1903.

YEARS. NUMBER	Number	Numbi	R OF SCHOL THE ROLLS.	ARS ON	Average Number in	AMOUNT OF			
I MARS.	Schools.	Males.	Females.	TOTAL.	DAILY ATTENDANCE.	Government Grants.	Fees.	Voluntary Contributions	
1901	36	1,860	1,563	3,423	2,328	Dollars. 12,030	Dollars. 2,156	Dollars. 8,471	
1902	39	1,967	1,679	3,616	2,560	12,030	2,269	7,517	
1903	37	1,862	1,582	3,144	2,517	12,531	2,551	8,262	

Note.—There were also in 1902 1 private primary school with 51 scholars on the rolls, and in 1903 7 such schools with 140 scholars on the rolls.

No. 4.—Number of Persons Apprehended or Summoned, Convicted, and Acquitted in each of the Years 1901, 1902, and 1903.

Number of Persons Apprehended or Summoned										
				Number of						
		YEARS.	For Prædial Larceny.	For other Offences against Property.	For Offences against the Person,	For other Offences.	Total.	Persons Acquitted or Discharged.		
In Inferior Courts	{	1901 1902 1903	5 4 3	62 60 51	132 120 130	748 691 725	947 875 909	378 268 260		
In Superior Courts	{	1901 1902 1903	=	10 8 21	24 6 25	3 8 1	37 22 47	(a) 23 12 (b) 14		

(a) Excluding 2 persons found insane.
(b) ", 1 person ", ",

No. 5.—Total Gross Amount of Public Revenue and Expenditure in each of the Years ended 31st March, 1901, 1902, and 1903.

	1901.	1902.	1903.		
	Years ended 31st March.				
REVENUE { Dollars &	292,689	272,143	259,600		
	60,164	55,940	53,362		
EXPENDITURE (a) { Dollars £	249,186	256,911	252,212		
	51,221	52,809	51,850		

Note.—Conversions into £ sterling have been made at the rate of 4. 11d. per dollar.

(a) Including payments into the Sinking Fund for the redemption of the debt.

No. 6.—Gross Amount of the various Branches of Public Revenue and Expenditure during the Year ended 31st March, 1903.

BRANCHES OF REVENUE.	GROSS AMOUNT.	BRANCHES OF EXPENDITURE.	GROSS AMOUNT.
Customs:  Import Duties Export Duties Light Dues Wharf Dues Wharf Dues Wharf Dues Wharf Dues Wharf Dues Wharf Dues Wharf Dues Wharf Dues Wharf Dues Wharf Dues Wharf Dues Wharf Dues Wharf Dues Wharf Dues Wharf Dues Wharf Dues Wharf Storage Other (except Land) Land and Property Tax: Mahogany and Loowood Works Other Court Fines and Fees Mahogany and Loowood Works Other Wharf Wharf Wharf Wharf Wharf Wharf Wharf Wharf Wharf Wharf Wharf Wharf Wharf Wharf Wharf Wharf Wharf Wharf Wharf Wharf Wharf Wharf Wharf Wharf Wharf Wharf Wharf Wharf Wharf Wharf Wharf Wharf Wharf Wharf Wharf Wharf Wharf Wharf Wharf Wharf Wharf Wharf Wharf Wharf Wharf Wharf Wharf Wharf Wharf Wharf Wharf Wharf Wharf Wharf Wharf Wharf Wharf Wharf Wharf Wharf Wharf Wharf Wharf Wharf Wharf Wharf Wharf Wharf Wharf Wharf Wharf Wharf Wharf Wharf Wharf Wharf Wharf Wharf Wharf Wharf Wharf Wharf Wharf Wharf Wharf Wharf Wharf Wharf Wharf Wharf Wharf Wharf Wharf Wharf Wharf Wharf Wharf Wharf Wharf Wharf Wharf Wharf Wharf Wharf Wharf Wharf Wharf Wharf Wharf Wharf Wharf Wharf Wharf Wharf Wharf Wharf Wharf Wharf Wharf Wharf Wharf Wharf Wharf Wharf Wharf Wharf Wharf Wharf Wharf Wharf Wharf Wharf Wharf Wharf Wharf Wharf Wharf Wharf Wharf Wharf Wharf Wharf Wharf Wharf Wharf Wharf Wharf Wharf Wharf Wharf Wharf Wharf Wharf Wharf Wharf Wharf Wharf Wharf Wharf Wharf Wharf Wharf Wharf Wharf Wharf Wharf Wharf Wharf Wharf Wharf Wharf Wharf Wharf Wharf Wharf Wharf Wharf Wharf Wharf Wharf Wharf Wharf Wharf Wharf Wharf Wharf Wharf Wharf Wharf Wharf Wharf Wharf Wharf Wharf Wharf Wharf Wharf Wharf Wharf Wharf Wharf Wharf Wharf Wharf Wharf Wharf Wharf Wharf Wharf Wharf Wharf Wharf Wharf Wharf Wharf Wharf Wharf Wharf Wharf Wharf Wharf Wharf Wharf Wharf Wharf Wharf Wharf Wharf Wharf Wharf Wharf Wharf Wharf Wharf Wharf Wharf Wharf Wharf Wharf Wharf Wharf Wharf Wharf Wharf Wharf Wharf Wharf Wharf Wharf Wharf Wharf Wharf Wharf Wharf Wharf Wharf Wharf Wharf Wharf Wharf Wharf Wharf Wharf Wharf Wharf Wharf Wharf Wharf Wharf Wharf Wharf Wharf Wharf Wharf Wharf Wharf Wharf Wharf	Dollars. 129,507 8,613 6,414 332 4,060 1,039 40,491 800 9,623 1,900 10,350 1,705 21,998 3,889 10,246 375 3,364 1,359 520	Governor Colonial Secretary's Department Treasury and Customs House Audit Department Administration of Justice (including ) District Commissioners) Police Gaols Ecclesiastical Education Public Health and Hospitals Light Houses, &c Surveyor General's Department Post Office Colonial Engineer's Department Public Works : Recurrent Extraordinary Interest and Sinking Fund, Public Debt Volunteer Force (Belize) Botanic Station Pensions Miscellaueous	Dollars. 10,770 8,762 11,635 2,185 20,955 40,491 11,422 169 14,734 26,690 4,788 6,823 24,177 3,465 13,387 8,932 10,818 3,278 2,394 7,825
repayment of loan	259,600 53,362	Total {Dollars.	6,712 252,242 51 850

Note.—Conversions into £ sterling have been made at the rate of 4s,  $1\frac{1}{3}d$ , per dollar.

No. 7.—Amount of Public Debt outstanding on 31st March of each of the Years 1901, 1902, and 1903, with the RATES of Interest payable thereon.

RATES OF INTEREST.	Amount of Public Debt outstanding on 31st March.			
·	1901.	1902,	1903.	
	£	£	£	
41 per cent. (sterling loan)	29,000	29,000	29,000	
5 ,, (a)	5,736	5,736	5,736	
Тотат,	34,736	34,736	34,736	

Note.—The amount standing to the credit of the Sinking Fund was £12,193 on 31st March, 1903.

(a) Conversion into £ sterling of the 5 % loan has been made by the Colonial Government at the rate of \$4.86 to the £.

No. 8.—Number and Tonnage of British and Foreign Vessels Entered and Cleared in each of the Years 1901, 1902, and 1903.

YEARS, BRITISH, FOREIGN, TOTAL, BRITISH, FOREIGN,	TOTAL.
	II.
Vessels. Tons. Vessels. Tons. Vessels. Tons. Vessels. Tons.	Vessels. Tons.
1901 233 81,605 462 125,317 695 206,922 232 81,052 472 126,821	704 207,873
1902 392 103,919 394 101,196 786 208,115 400 101,800 373 106,503	'
1903 501 125,332 104 126,727 908 252,059 483 124,382 396 126,300	879 250,560

No. 9.—Number and Tonnage of Sailing and Steam Vessels of each Nation Entered and Cleared during the Year 1903.

			ENTE	ERED.			CLEARED.								
Nationality of Vessels.	SAIL	ING.	STE	AM.	To	ral.	SAII	ING.	STEAM.		TOTAL				
1200000	Vessels.	Tons.	Vessels.	Tons.	Vessels.	Tons.	Vessels. Tons.		Vessels.	Tons.	Vessels.	Tons.			
British	 398	7,974	106	117,358	504	125,332	379	8,391	104	115,991	483	124,389			
Norwegian	 10	3,722	125	75,855	135	79,577	12	4,512	121	76,940	136	81,455			
German	 -	_	2	30	2	30	_ :	_	1	15	1	15			
American	 36	968	80	43,199	116	44,167	22	822	76	40,948	98	41,770			
Mexican	 16	150	1	294	17	444	21	253	1	294	22	547			
Honduranean	 121	2,354	_		121	2,354	115	2,307	_	-	115	2,307			
Guatemalan	 8	88	3	31	11	119	21	164	1	15	22	179			
Nicaraguan	 2	36	_	_	2	36	2	36	_	-	2	36			
Total	 591	15,292	317	236,767	908	252,059	572	16,485	307	234,203	879	250,688			
				'	1	<del>1</del>	l								

No. 10.—Number and Tonnage of British and Foreign Vessels Entered and Cleared, from and to each Country, with Cargoes and in Ballast, during the Year 1903.

		WITH C	ARGOES.			In Ba	LLAST.		With C	ARGOES A	AND IN B.	ALLAST.
COUNTRIES FROM AND TO WHICH ENTERED AND CLEARED.	Brit	1911.	Fori	HGN.	Вкіт	isii.	Fori	eign.	Brit	risii.	For	EIGN.
	Vessels.	Tons.	Vessels.	Tons.	Vessels.	Tons.	Vessels.	Tons.	Vessels.	Tons.	Vessels.	Tons.
						ENTE	RED.					
United Kingdom	14	33,668	_	_	3	5,208		_	17	38,876	_	_
British Possessions: South Africa (a)	_	_	_	_	-	_	1	389	-	_	I	389
Bermuda	-	-	_	-	1	1,168	-	_	1	1,168	_	-
West Indies	1	1,608	-	-	3	4,340	2	852	4	5,918	2	852
Foreign Countries:	-	-	_	-	-	-	1	316	_	_	1	316
. Cape Verde Islands	-	-	-	_	-		1	442	-	_	1	412
United States	34	31,179	86	54,659	1	4,865	10	6,805	35	36,011	96	61,461
Mexico	144	2,599	10	154	103	4,463	30	2,991	247	7,062	40	3,145
Cuba Honduras, Repub-	87	6,638	75	9,798	1 36	1,349 14,428	63	6,194	1 123	1,349 21,066	138	15,992
Guatemala	32	8,420	38	14,836	43	5,389	78	27,127	75	13,809	116	11,963
Nicaragua	1	10	3	56	-	_	1	385	1	10	4	441
Brazil	_	-	_	-	-	_	4	1,411	-	_	1	1,411
Venezuela	_		_				1	312			1	312
TOTALS OF BRITISH AND OF FOREIGN	313	84,122	212	79,503	191	41,210	192	47,224	104	125,332	404	126,727
( Vessels			525		,		383				908	
TOTAL Tons		163,					431				,059	
( 10					J			······································	١			
						CLEA	RED.					
United Kingdom	7	10,018	7	3,384				909	7	10,018	9	4,293
British Possessions: Jamaica	3	68	_	_	_	-	_	_	3	68	-	-
Foreign Countries : Russia	_	_	2	779	_		_	_	_	_	2	779
Germany	_ ;	_	1	409	_	_	_	_	_	_	1	409
France	- ;	_	5	1,764	_	_	_	_	_	_	ō	1,761
United States	37	47,453	93	60,978	_	_	2	1,101	37	47,458	95	62,082
Mexico	187	11,565	28	305	39	21,774	6	545	226	33,339	34	850
Cuba Honduras, Repub- !	-	_	-	-	1	111	_	¦	1	111	-	-
lic of	63	10,684	81	12,361	74	6,681	44	7,434	137 68	17,365	.1	19,795
Guatemala Nicaragua	24 2	7,535	19	7,184	44	8,378	85	28,814	2	10,913	104	35,998 46
Columbia, Repub- }	2	69 46	3 15	46 241	-	_	3	49	2	46	.i	290
TOTALS OF BRITISH AND OF FOREIGN	325	87,438	254	87,451	158	36,944	142	38,855	483	124,382	396	126,306
( Vessels			679		300				879			
TOTAL Tons		174,					799				,688	

(a) So described in the original zeturns.

No. 11.—Number and Tonnage of Vessels Entered and Cleared at each Port, with Cargoes and in Ballast, during the Year 1903.

			ENTI	ERED.			CLEARED.								
Ports.	With C	VITH CARGOES. IN BALLAST.		LLAST.	Тотаь.		With Cargoes.		In Ba	LLAST.	TOTAL.				
	Vessels.	Tons.	Vessels.	Tons.	Vessels.	Tons.	Vessels.	Tons.	Vessels.	Tons.	Vessels.	Tons.			
Belize	465	162,572	292	86,691	757	249,263	553	174,418	217	74,705	770	249,123			
Corosal	15	389	14	684	29	1,073	13	216	9	201	22	417			
Stann Creek	14	208	16	308	30	516	5	74	7	70	12	144			
Punta Gorda	31	456	61	751	92	1,207	8	181	67	823	75	1,004			
TOTAL	525	163,625	383	88,434	908	252,059	579	174,889	300	75,799	879	250,688			

No. 12.—TOTAL VALUE of the IMPORTS and EXPORTS of MERCHANDISE and of BULLION and SPECIE in each of the Years 1901, 1902, and 1903.

				Imports.		Exports.				
	YEAR	5.	Merchandise.	Bullion and Specie.	Total.	Merchandise.	Bullion and Specie.	TOTAL.		
1901			 Dollars. 1,197,096	Dollars. 30,106	Dollars. 1,227,202	Dollars. 1,072,690	Dollars. 314,908	Dollars. 1,387,598		
1902 1903			 1,020,285 1,522,438	207,518 250,538	1,227,803 1,772,976	971,642 1,380,307	390,568 472,874	1,362,210 1,853,181		

No. 13.—TOTAL VALUE of IMPORTS and EXPORTS (including BULLION and SPECIE) from and to EACH COUNTRY, distinguishing the EXPORTS of DOMESTIC and other PRODUCE during the Year 1903.

			Exports.	
Countries.	Imports.	Produce of British Honduras.	Produce of Other Countries.	TOTAL.
United Kingdom	Dollars. 463,915	Dollars. 330,171	Dollars. 9,122	Dollars. 339,293
British l'ossessions ; Dominion of Canada British West Indies	2,565 27	=	=	=
TOTAL BRITISH POSSESSIONS	2,592			
TOTAL BRITISH EMPIRE	466,507	330,171	9,122	339,293
Foreign Countries: Russia Norway St. Thomas Germany Holland Belgium France Switzerland Portugal Spain Italy Austria-Hungary United States Mexico Costa Rica Central American States Guatemala Honduras, Republic of Nicaragua		16,397 — 7,200 — 26,282 — — — 659,406 7,427 — — — — 142 6,650 270	20,042 	16,397  — 7,200  — 46,324  — 1,116,597 105,347  — 10,168 206,444 5,411
TOTAL FOREIGN COUNTRIES	1,306,469	723,774 1,053,945	790,114 799,236	1,513,888
TOTAL   Dollars	364,445	216,644	799,236 164,287	380,931

Note.—Conversions into £ sterling have been made at the rate of 4s. 14d. per dollar.

No. 14.—QUANTITIES and VALUE of PRINCIPAL ARTICLES (including BULLION and SPECIE) IMPORTED from VARIOUS COUNTRIES during the Year 1903.

Articles, and Countries whence Imported.	Quantities.	Value.	Articles, and Countries whence Imported.	Quantities.	Value.
Bacon and Hams : United Kingdom United States	=	Dollars, 307 20,131	Coffee : United States Mexico	<i>Lbs.</i> 69,578 345	Dollars. 4,493 35
Total	_	20,438	Guatemala IIonduras, Republic of	21,698 42,577	1,604 3,700
Beef and Pork : United Kingdem	Barrels.	17	Total	137,198	9,832
United States	5,433	85,247	Confectionery:	•	
Total	5,435	85,261	United Kingdom United States	=	5,583 798
Beer, Porter, Cider, and Perry: United Kingdom	Gallons.		Mexico		1
United Kingdom United States Other Foreign Countries	7,351 10,880 301	5,795 8,174 246	Total	-	6,382
Total	18,532	14,215	Cotton Goods: United Kingdom Germany	=	133,555 3,094
Books and Stationery: United Kingdom		6,091	France United States	=	2,756 148,549
United States Other Foreign Countries	=	5,654 125	Other Foreign Countries  Total		210
Total	_	11,873			288,164
Boots and Shoes: United Kingdom Germany United States	=	1,038 923	Drugs and Chemicals: United Kingdom United States Other Foreign Countries	=	3,153 19,914 635
United States Other Foreign Countries	=	69,571 877	Total		23,702
Total	-	72,409	Earthenware and Glass-		
Sutter: United Kingdom Dominion of Canada Franco United States Total		3,311 574 27 20,413 24,325	ware: United Kingdom Germany United States Other Foreign Countries  Total	-	5,946 2,752 2,622 647 11,967
Candles of all kinds: United Kingdom United States Other Foreign Countries Total	Lbs. 12,613 38,205 8,735	1,125 7,561 841	Electrical Apparatus (see under "Railways, &c."). Firearms : Guns, Pistols, Revolvers, and Rijles :		
		9,527	United Kingdom Belgium	=	1,911 546
United Kingdom United States Other Foreign Countries	=	3,000 9,357 379	United States Total		2,960 5,420
Total	_	12,736	Fish, Salted: Dominion of Canada United States		919
Dothing: United Kingdom		00.014	Other Foreign Countries		4,840 502
Dominion of Canada United States	$\equiv$	20,914 1 9,362	Total		6,261
Other Foreign Countries Total		30,812	Flour: United States	-	83,980
Coal and Coke : United Kingdom Portugal United States	Tons. 296 1 1,191	1,483 5 6,820	Government Stores : United Fingdom Jamaica United States	Ξ	9,591 21 1,392
Total	1,488	8,308	Total		11,004

No. 14.—QUANTITIES and VALUE of PRINCIPAL ARTICLES (including BULLION and Specie) IMPORTED from VARIOUS COUNTRIES during the Year 1903—continued.

ARTICLES, AND COUNTRIES WHENCE IMPORTED.	Quantities.	Value.	ARTICLES, AND COUNTRIES WHENCE IMPORTED.	Quantities.	Value.
Grain: Indian Corn: United States Mexico		Dollars. 4,451 199	Malt Liquors (*cc "Beer, &c.").	Gallons.	Dollars,
Total		4,650	Oils, Mineral : United States Mexico	162,903 32	26,111 8
		•	Total	162,935	26,119
Rice: United Kingdom United States	=	28,694 3	Paints :		
Total	_	28,697	United Kingdom United States	=	8,486 1,548
Gum, Sapodilla : Mexico	Lbs. 47,438	9,400	Total	<b>-</b>	- 2
Hardware and Cutlery (including Lamps and Lampware):			Porfumory: United Kingdom United States Other Foreign Countries	=	3,326 4,635 1,021
United Kingdom United States Other Foreign Countries	=	25,123 46,204 653	Total		8,982
Total	_	72,280	Provisions:		8d 0.36
Hats: United Kingdom United States Honduras, Republic of	<u>-</u>	7,789 4,971 4,307	United Kingdom Demarara Germany United States Other Foreign Countries	= = = =	62,286 3 4,773 86,781 1,793
Guatemala Other Foreign Countries		2,537 456	10		
Total		20,060	Railway and Tramway Plant (including Plant for Electric Lighting,		
Hay and Oats: United States	_	6,845	Telegraphs, or Tele- phones): United Kingdom United States	=	6.518 5,568
Iron Roofing : United Kingdom	_	6,387	Total		12,086
Lard: United States	·	11,162	Rope and Twine : United Kingdom United States	=	4,466 12,070
Live Stock:  Cattle:  Mexico	No. 42	1,470	Total	_	16,536
Honduras, Republic of Nicaragua Other Foreign Countries	2,763 52 43	73,549 1,110 1,176	Rubber: Mexico Other Foreign Countries	_	1,198 82:
Total	2,900	77,305	Total		2,020
Horses and Mules: United States Mexico Honduras, Republic of Guatemala	No. 14 43 32 69	2,085 2,235 2,150 2,770	Salt: United Kingdom United States		1,814
Total	158	9,210	Total	-	1,885
Machinery (including Sewing Machines): United Kingdom United States	_	4,507 11,796	Soap: United Kingdom Germany United States		26,749 4,111
Total		16,303	Total		30,86

No. 14.—QUANTITIES and VALUE of PRINCIPAL ARTICLES (including Bullion and Specie) Imported from various Countries during the Year 1903—continued.

ARTICLES, AND COUNTRIES WHENCE IMPORTED.	Quantities.	Value.	ARTICLES, AND COUNTRIES WHENGE IMPORTED.	Quantities.	Value.
Spirits :	Gallons.	Dollars.	Vegetables:		Dollars.
Brandy: United Kingdom Foreign Countries	\$28 715	2,100 1,179	United Kingdom United States Other Foreign Countries	=	1,662 6,748 71
Total	1,543	3,279	Total	_	8,481
Cin: United Kingdom Foreign Countries	Gallons, 1,651 815	1,268 432	Wines: United Kingdom Germany France United States	711 2,833	7,188 2,935 2,185 1,985
Total	2,199	1,700	Other Foreign Countries Total	12,151	259 14,552
Whisky: United Kingdom Dominion of Canada United States	Gallons. 3,398 398 7,029	6,031 1,071 7,861	Wood and Timber:  Lumber, rough: United States Guatemala	Feet. 1,078,744 4,331	16,752 100
Total	10,825	14,966	Total	1,083,075	16,852
Sugar: Refined: United Kingdom United States Mexico	<i>Els.</i> 14,144 122,366 654	408 4,221 20	Lumber, dressed: United States Guatemala Total	Fret. 609,218 1,356	11,678 56
Total	137,161	4,652	Logwood: Mexico	Tona. 611	14,290
Ten : United Kingdom United States	Lbs. 36,590 255	7,390 83	Mahogany : Mexico		5,000
Total	36,815	7,473	Woollen Goods: United Kingdom Foreign Countries		11,102
Tobacco:  Manufactured and Un- manufactured: United Kingdom United States	7,bs. 950	530	Total		11,617
Guatemala	3	11,574	Bullion and Specie: United States Mexico Gnatemala Honduras, Republic of	=	64,650 154,596 689
Cigars and Cigarettes:		T .	Total		250,538
United Kingdom United States Mexico Other Foreign Countries	=	924 2,271 7,406 \$4	TOTAL VALUE OF ALL ARTICLES IMPORTED Dollars	1,77	2,976
Total	,	10,685	(INGLUDING E BULLION AND SPECIE)	36	4,445

. Note,—Conversions into £ sterling have been made at the rate of 4s, 1]d, per dollar,

No. 15.—QUANTITIES and VALUE of PRINCIPAL ARTICLES of DOMESTIC PRODUCE EXPORTED to VARIOUS COUNTRIES during the Year 1903.

Quantities.	Value.	ARTICLES, AND COUNTRIES TO WHICH EXPORTED.	Quantities.   Value.
Bunches. 524,500 311	Dollars. 158,899 14	Sugar, Raw: Mexico Honduras, Republic of	Lbs. Dollars. 97,034 3,575 91,040 3,669 110 5
524,811	158,913	Total	188,184 7,249
No. 49,864 3,668,200 20,200	548 47,072 202	Tortoise Shell: United Kingdom	Lbs. 2,534 13,695
3,738,264	47,822	Cedar: United Kingdom United States	Feet. 29,201 1,483 607,886 30,550
Lbs. 4,293 238,988 243,281	694 44,247 44,941	Logwood: United Kingdom Russia Germany	70ns. 10,071 196,782 983 16,337 480 7,200 1,356 26,282
No. 2,204,450 38,900 2,243,350	17,656 229 17,885	Total  Mahogany: United Kingdom United States Mexico	12,890 246,661  Feet. 1,877,386 111,116 6,796,402 347,192 1,500 72
Lbs. 1,512 16,781 18,293	756 9,776 10,532	Total  Total Value of ALL ARTICLES OF DOMESTIC PRODUCE EX- £	8,675,288 458,380 1,053,945 216,644
	### Punches, 524,500 311    524,811    **No. 49,864 3,668,200 20,200    3,738,264    **Lbs. 4,293 238,988    243,281    **No. 2,204,450 38,900    2,243,350    **Lbs. 1,512 16,781	### Dollars.   524,500	Dunches.   Dollars.   Sugar, Raw :   Mexico   Honduras, Republic of   Guatemala   Guatemala   Honduras, Republic of   Guatemala   Guatemala   Guatemala   Total   Total   Los.   4,293   238,988   44,247   243,281   44,941   Logwood :   United Kingdom   Germany   Germany   France   Total   Total   Total   Total   Total   Total   Total   Total   Total   Total   Total   Total   Total   Total   Total   Total   Total   Total   Total   Total   Total   Total   Total   Total   Total   Total   Total   Total   Total   Total   Total   Total   Total   Total   Total   Total   Total   Total   Total   Total   Total   Total   Total   Total   Total   Total   Total   Total   Total   Total   Total   Total   Total   Total   Total   Total   Total   Total   Total   Total   Total   Total   Total   Total   Total   Total   Total   Total   Total   Total   Total   Total   Total   Total   Total   Total   Total   Total   Total   Total   Total   Total   Total   Total   Total   Total   Total   Total   Total   Total   Total   Total   Total   Total   Total   Total   Total   Total   Total   Total   Total   Total   Total   Total   Total   Total   Total   Total   Total   Total   Total   Total   Total   Total   Total   Total

Note.—Conversions into £ sterling have been made at the rate of  $4s.1\frac{1}{3}d$ , per dollar.

No. 16.—RATES and AMOUNT of CUSTOMS DUTIES levied on PRINCIPAL DUTIABLE ARTICLES IMPORTED, and on all DUTIABLE ARTICLES EXPORTED during the Year 1903.

	F	RINCIPA	L Doi	TIABLE	ARTI	DLES.				RATES OF DUTY LEVIED DUBING THE YEAR 1903.	AMOUNT RECEIVE
		Impor	r Dur	iks.						Dollars. Cts.	Dollars.
Bacon and Hams	·	•••	•••	•••	•••	•••	•••		ad ral.	10°/ ₀₀	1,816
Beef and Pork (	Wet S	alted)	•••	•••	•••	per	·barr	el of 2	200 Lbs.	1 00	5,302
Beer, Porter, Cid	er, an	d Perry	•••	•••	•••	•••	•••		Gallon.	0 25	3,233
Boots and Shoes			••	•••	•••	•••	•••	••	ad ral.	10°/	6,542 2,301 3,054
Butter			•••	•••	•••	•••	•••	•••	27	100%	2,301
Clothing	••		•••	•••	•••	•••	•••	•••		10°/0	3,054
Coffee	••		•••	•••	•••	•••	•••	•••	per Lb.	0 02	2,658 22,871
Cotton Goods				•••	•••	•••	•••	•••	ad ral.	10%	
Flour			•••	•••	•••	•••	•••	•••	1)	10%	7,546
Grain:									•	100/	462
Indian Co	rn		•••	•••	•••	•••	•••	•••	. ,,	10%	
Rice			•••	•••		٠.	•••	•••	, ,,	10%	2,547 6,218
Hardware and C	utler	y (includ	ling La	ımps ar	ad Lan	ipware)	•••	•••	• •	10%	965
Lard			•••	•••	•••	•••	•••	•••		10°/ 0 03 (a)	4,455
Oils, Mineral	••	• •••	•••	•••	•••	•••	•••	per		100 (2)	14,233
Provisions	••	• •••	•••	•••	•••	•••	•••	•••	ad val.	10°/ ₀	2,514
Soap	••		•••	•••	•••	•••	•••	•••	, ,,	10%	2,514
Spirits:								n	0.11	2 50 (b)	2,145
Brandy	•••	•••	•••	•••	•••	•••	per	rrooj	Gallon	$\begin{array}{cccc} 2 & 50 & (b) \\ 2 & 50 & (b) \end{array}$	3,450
Gin	•••	•••	•••	•••	•••	•••	,	,	"	2 50 (b) 2 50 (b)	11,657
Whisky	•••	•••	•••	•••	•••	•••	,	,	"	1 2 30 (8)	11,000

 ⁽a) If below 130° flash test, 6 cts. per gallon.
 (b) No allowance for under proof, but the duty was increased in proportion to the increase of strength over proof.

75

No. 16.—Rates and Amount of Customs Duties levied on Principal Dutiable Articles Imported, and on all Dutiable Articles Exported during the Year 1903—continued.

	P	'rincii	ar Di	JTIABL	e Ar	ricles.				LEVIE	DDU	F DUTY PRING THE 1903.	AMOUNT RECEIVE
Sugar, Refined		Iмро 	rt Du	TIES-	contin	ued.		•••	per Lb.	Dol	lars 0	Cts. 03 05	<i>Dollars,</i> 1,898 1,786
Tobacco: Leaf Cigars Cigarettes Other (ex Wines, Sparklin, Still Woollen Goods	cept ci g 	··· ···	 				RTIGL	 pe	" per 1,000 per Lb. r Gallon ad val.	s and	0 4 per 25% 1 0	08 1,000 1 ad val. } 50 50 50 50 6/c  { Dollars }	8,630 3,153 3,088 641 280 4,523 1,102 154,608 31,781
		Exr	ort D	UTIES						1			
Logwood	•••	•••	•••		•••	•••	••	•••	per Ton	1	0	25	4,137
Mahogany							per	1,000	Sup, Feet		0	75	1,476
TOTAL AM	IOUNT	or Ex	PORT I	צייט(	AID I	NTO ТН	E TRE	ASUR	r	•	•••	Dollars	8,613 1,770

Note.—Conversions into £ Sterling have been made at the rate of 4s,  $1\frac{1}{3}d$ , per dollar.

No. 17.—Amount Deposited in, and withdrawn from, the Government Savings Bank in each of the Years 1901, 1902, and 1903, with the Number of Depositors and Amounts standing to their Credit at the end of each of those Years.

				Number		AMOUNT	•
	•	Years.		OF DEPOSITORS.	Deposited (including Interest credited).	Withdrawn.	Standing to Credit of Depositors at end of Year (including Interest credited).
1901	•••			 428	Dollars. 20,059	Dollars. 12,515	Dollars. 46,470
1902	•••	•••	•••	 449	19,691	18,909	47,252
1903	•••	•••		 496	29,814	16,764	60,301

No. 18 .- NUMBER of LETTERS, &c., DEALT WITH in each of the Years 1901, 1902, and 1903.

Delivery.	YEARS.	Letters,	Post Cards.	NEWSPAPERS, BOOK PACKETS, SAMPLES AND CIRCULARS.	PARCELS.
Internal {	1901	61,842	1,281	9,438	264
	1902	62,965	1,100	8,344	311
	1903	69,193	980	10,486	337
External (from and to places abroad).	1901	147,291	4,591	91,748	2,064
	1902	144,731	4,186	88,655	2,825
	1903	151,124	7,775	94,777	2,862
TOTAL {	1901	209,133	5,872	101,186	2,328
	1902	207,696	5,286	96,999	3,136
	1903	220,317	8,755	105,263	3,199

Note.—There were 11 Post Offices open in the Colony in each of the years 1901 and 1902 and 15 in 1903.

21405-1

No. 19.—Number of Money Order Offices and Amount of Money Order Transactions between the Colony and Places abroad in each of the Years 1901, 1902, and 1903.

			Амоикт ог М	ONEY ORDERS.		
Number of Money Order Offices.		Issued.			Paid.	
	1901.	1902.	1903.	1901.	1902.	1903.
1 {	£1,503 and \$3,065	£1,495 and \$3.731	£1,096 and \$3,817	£216 and \$831	£405 and \$1,671	£248 and \$331

No. 20.—TRAMWAYS.—There are two tramways in the Stann Creek and Toledo Districts open for public traffic, having a total length of 9 miles in 1902 and 1903, which principally convey bananas from the interior to the coast for shipment. There is also another tramway at Salt Creek, 4½ miles in length, used for hauling mahogany, but not open for public traffic.

No. 21.—Average Prices of various Articles of Use or Consumption in each of the Years 1901, 1902, and 1903.

			Averagi	PRICES.		
ARTICLES.	19	01.	19	02.	19	03.
	Belize.	Districts. (a)	Belize.	Districts (a)	Belize,	Districts. (a)
Wheaten	Dollars Cts.	Dollars Cts. 6.00 to 8.00	Dollars Cts. 5.50 to 6.50	Dollars Cts. 6.00 to 8.00	Dollars Cts. 5.50 to 6.50	Dollars Cts. 6.00 to 8.00
Wheaten Bread per Lb.	0.06	0.06	0.06	0.06	0.06	0.06 to 0.10
Horned Cattle Each	25.00 to 40.00	30.00 to 40.00	25.00 to 40.00	30·00 to 40·00	25.00 to 40.00	30.00 to 50.00
Horses "	30.00 to 60.00	50.00 to 100.00	40.00 to 80.00	50·00 to 100·00	40·00 to 100·00	50.00 to 100.00
Sheep "	4.00 to 8.00	10.00	4:00 to 5:00	8.00	4.00 to 5.00	8.00
Goats "	2.00 to 4.00	3.00 to 5.00	4.00 to 5.00	3.00 to 5.00	4.00 to 5.00	3.00 to 5.00
Swine "	2.00 to 8.00	2·00 to 10·00	2·00 to 8·00	2.00 to 8.00	2·00 to 8·00	2·00 to 10·00
Butter, Salt per Lb.	0.35 to 0.45	0·40 to 0·60	0·35 to 0·45	0·40 to 0·60	0·35 to 0·45	0·40 to 0·60
" Fresh "	0.45	0.40 to 0.50	0.45 to 0.50	0·45 to 0·50	0.15 to 0.20	0.45 to 0.50
Cheese "	0.25 to 0.35	0.25 to 0.40	0.25 to 0.35	0·25 to 0·40	0.25 to 0.35	0.25 to 0.40
Beef ,,	0.10 to 0.15	0·10 to 0·15	0·10 to 0·15	0·10 to 0·15	0·12 to 0·15	0·12 to 0·15
Mutton "	0.20	0.20 to 0.25	0.20	0.20 to 0.25	0.20	0·20 to 0·25
Pork "	0·12 to 0·15	0·12 to 0·15	0·12 to 0·15	0·12 to 0·15	0·12 to 0·15	0·12 to 0·15
Rice per Quart	0.00	0.06 to 0.12	0.06	0.06 to 0.10	0.06	0.06 to 0.10
Coffee per Lb.	0.15	0·15 to 0·25	0.15	0·15 to 0·25	0.12	0·15 to 0·25
Tea ,,	0.35 to 0.80	0.50 to 0.90	0.35 to 0.80	0.20 to 0.30	0.35 to 0.80	0.50 to 0.90
Sugar "	0.4 to 0.10	0.05 to 0.10	0.04 to 0.10	0.02 to 0.10	0.01 to 0.10	0.05 to 0.12
Salt per Quart	0.02 to 0.01	0.03 to 0.02	0.02 to 0.01	0.03 to 0.02	0.02 to 0.04	0.03 to 0.03
Wine per Bottle	0.40 to 1.00	1.00 to 2.25	0.50 to 1.00	1.00 to 1.50	0.20 to 1.00	1.00 to 1.50
Brandy "	1.00 to 1.75	1.75 to 3.00	1.00 to 2.00	1.25 to 2.50	1.00 to 2.00	1.25 to 2.50
Beer ,,	0.25	0.25	0.25	0.25	0.25	0.25
Tobacco, Leaf per Lb.	0.25	0.25 to 0.30	0.25	0.25 to 0.30	0.25	0·25 to 0·30

⁽a) It is stated in the original returns that prices in the Cayo District are generally higher than those in the other Districts.

No. 22.—AVERAGE RATES of WAGES for VARIOUS DESCRIPTIONS of LABOUR in each of the Years 1901, 1902, and 1903.

				AVERAGE RATES	of Wages		
DESCRIPTIONS OF I	JABOUR.	1901.		1902.		1903.	
Domestic : Female ,	per Month.	\$5.00 to \$8.00,		\$5.00 to \$8.00, a	and found.	\$5.00 to \$8.00, a	nd found.
Male	**	\$10.00 to \$15.00	"	\$10.00 to \$15.00	11	\$10.00 to \$15.00	11
Plantation Labour	**	\$6.00 to \$12.00	) With	\$6.00 to \$8.00	) With	\$7.00 to \$10.00	) With
Wood Cutting	**	\$10.00 to \$12.00	rations.	\$10.00 to \$12.00	rations.	\$10.00 to \$12.00	rations.
Trades: Blacksmiths	per Day	\$2·50		\$2.50		\$2.50	
Carpenters	33	\$1.20		\$1.50		\$1.50	
Masons	"	\$2.00		\$2.00		\$2.00	
Casual Labour in Town	"	\$0.75 to \$1.00	{ Without rations.	\$0.75 to \$1.00	Without rations.	\$0.20 to \$1.00	( Without ) rations

Note.—The scale for rations is 7 lbs. of flour and 4 lbs. of pork per week, or its equivalent in cash of \$1.

No. 23.—Abstract of Meteorological Observations taken at the Public Hospital, Belize (2 feet above sea-level) in each of the Years 1902 and 1903.

					Темре	RATURE OF THE	E AIR IN THE	Shade.	n	FALL.
	Mon	THS.			190	02.	19	03,	KAIN	FALL,
					Absolute Maximum.	Absolute Minimum.	Absolute Maximum.	Absolute Minimum,	1902.	1903,
			-		Deg. Fah.	Deg. Fah.	Deg. Fah.	Deg. Fah.	Inches.	Inches.
January		•••			84.6	55.0	87.0	57.0	0.00	3.00
February					89.0	59.0	87:8	63.0	0.02	2.02
March				;	89.5	57.0	90.9	62.0	0.02	1.22
April				··· į	91.2	64.0	94.0	69.0	1.70	2.30
May		•••	•••		91.0	74.0	93.8	71.0	2.46	3.78
June			•••		91.0	70.0	91.0	62.0	17-14	5.12
July	•••		•••	•••	90.2	70.0	92·4	69.0	10.15	14.08
August		•••	•••	}	91.0	70.0	91.5	68.0	4.28	12.83
September					92.0	71.0	91.0	68.0	5:40	12.43
October	•••			•••	92.0	69.0	90.0	59.0	10.07	6.08
November				··· ]	91-1	63.0	87.0	52.0	10.71	3:35
December				•••	90.0	66.0	88.0	58.0	3:43	4.16
F	OR TH	E YEA	AR	i	92.0	55.0	94.0	52.0	65:43	70.90

## BRITISH GUIANA.

No. 1.—ESTIMATED AREA, and POPULATION of EACH SEX according to the CENSUS taken in 1891, and as estimated on 31st December, 1901 and 1903.

		Population	(EXCLUDING AI	origines).
ESTIMATED AREA.	YEARS.	Males.	Females.	TOTAL.
Square Miles.	1891 (Census)	No. 147,842	No. 123,023	No. 270,865
90,277	1901 (Estimated) (a)	156,697	137,261	293,958
	1903 ( " )	156,574	139,274	295,848

⁽a) It is stated in the Report on the Blue Book for 1991-2 that "there was no Census taken in 1901, it being considered inadvisable to incur the expense."

No. 2.—Number of Births, Deaths and Marriages Registered in each of the Years 1901, 1902, and 1903.

	Y	EARS.				Births.	DEATHS.	Marriages.
1901	 		•••	•••		10,792	7,096	Cannot be stated.
1902	 •••				•••	10,087	8,494	Cannot be stated.
1903	 			•••	•••	8,786	8,772	821

No. 3.—Number of Immigrants and Emigrants of Each Sex from and to India, and Amount of Savings taken away by Coolie Emigrants, in each of the Years 1901, 1902, and 1903.

		I:	MMIGRAN	rs.	E	MIGRANT	s.	SAVINGS OF	EMIGRANTS.
PORTS OF ARRIVAL AND DEPARTURE.	YEARS.	Males.	Females.	Total.	Males.	Females.	Тотаь.	Remitted through Government.	Estimated Value of Jewellery taken away.
Calcutta }	1901 1902 1903 1901 1902 1903	2,887 1,333 1,976	1,341 605 956 —	4,228 1,938 2,932 —	751 1,136 1,203 28 27 29	358 504 556 13 17	1,109 1,640 1,759 41 44 43	£ Not se	£ parately guished.
Тотаь{	1901 1902 1903	2,887 1,333 1,976	1,341 605 956	4,228 1,938 2,932	779 1,163 1,232	371 521 570	1,150 1,684 1,802	8,247 13,019 13,213	1,458 2,167 2,204

⁽a) Exclusive of 17 Immigrants brought from India at their own expense in 1901, 9 in 1902, and 35 in 1903.

No. 4.—Number of State-Aided Primary Schools, and of Scholars on the Rolls and in Average Attendance, in each of the Years 1901, 1902, and 1903.

	17		Name of Carross	Number	of Scholars.
	ΥE	ARS.	Number of Schools.	On the Rolls,	In Average Attendance.
1901			 213	26,684	16,401
1902		•••	 211	28,310	17,059
1903			 209	28,799	17,323

Nutc.—Secondary Education is provided for by the Government Institution known as Queen's College, and by a few private schools. The total average attendance of scholars receiving secondary education was about 300 in each of the above-mentioned years.

No. 5.—Number of Persons Apprehended or Summoned, Convicted and Acquitted in each of the Years ended 31st March, 1902, 1903, and 1904.

NUMBER OF PERSO	ons A	.PPREHENDED	or Summon	ED			{ 1901-2 1902-3 1903-4	19,171 20,576 20,684
				Number (	F Persons C	ONVICTED.		Number of
		YEARS ENDED 31ST MARCH.	For Prædial Larceny.	For other Offences against Property.	For Offences against the Person.	For other Offences.	Total.	PERSONS ACQUITTED OR DISCHARGED.
In Inferior Courts	{	1902 1903 1901	148 185 212	1,016 912 813	1,827 1,942 2,174	6,930 7,481 6,875	9,921 10,520 10,101	9,102 9,979 10,447
In Superior Courts	{	1902 1903 1904	=======================================	50 51 32	34 22 56	13 5	84 86 93	37 47 65

No. 6.—Total Gross Amount of Public Revenue and Expenditure in each of the Years ended 31st March, 1902, 1903, and 1904.

	1902.	1903.	1904.
	Yea	irs ended 31st Mar	ch.
Revenue (a)	£ 523,510	£ 549,585	£ 547,117
Expenditure (b)	522,631	501,704	530,225

⁽a) Exclusive of Loans raised and advances repaid.

2 A 3

No. 7.—Amount of the various Branches of Public Revenue and Expenditure during the Year ended 31st March, 1904.

Branches of Revenue.	Gross Amount.	BRANCHES OF EXPENDITURE.	Gnoss Amount.
Customs:  Import Duties Beacon and Tonnage Dues Storage, &c Excise Duty on Rum  " " Matches  " " Bitters  Licences: Spirit  Other (except for Gold mining)  Stamps (Revenue), including Death   Duties  Fees and Taxes  Government Lands, Houses, and   Establishments  Post Office, Telegraph, and Telephone   Receipts  Crown Lands : Royalties  Licences of Occupancy, &c. (Acrelage Tax)  Sales of Crown Lands  Sales of Crown Lands  Mining (Gold) Fees, Licences, and   Royalties  Interest on Savings Bank and other   funds  Fines and Seizures	398 52,074 23,845 7,257 11,791 14,894	Governor Secretariat and Registrar's Department Auditor-General's Department Receiver-General's Department Engineer's, Crown Lands, and Harbours Department Pilotage Customs Department Judicial Police Fire Brigade Fire Brigade Prisons Education Ecclesiastical Poor Relief Medical Department and Laboratory Hospitals and Asylums Board of Health Vaccination Roard of Agriculture Militia Post Office and Local Telegraph and Telephone Service Botanic Gardens Public Works Roads Pensions and Allowances Pensions and Allowances Immigration (a) Publio Debt (including Sinking Fund) Interest Municipal Minscellaneous	£ 5,177 11,751 3,808 14,602 22,776 3,902 11,678 26,050 44,375 2,970 12,488 32,188 21,155 12,854 31,390 36,894 31,390 36,894 5,753 7,337 2,544 5,153 21,665 2,963 29,609 18,556 31,462 8,335 40,721 1,915 11,084 5,1038
TOTAL	547,117	Тотаь	530,225
Repayment of Loans and Advances Loans raised	8,737 · Nil.	Expenditure from Loans on Public   Works }	1,247

⁽a) Contribution from the General Revenue to the expenditure borne by the Immigration Fund, in connection with the introduction of plantation labour, being one-third of such expenditure.

21405 - 1

⁽b) Inclusive of payments to the Sinking Fund.

No. 8.—Total Amount of Public Debt, at various Rates of Interest, outstanding on the 31st March 1902, 1903, and 1904, with the Amount of the Sinking Fund in Hand on those Dates.

	RATES OF	Amount of Public Debt outstanding on 31st March.				
	INTEREST.	1902.	1903.	1904.		
Loans for Public Works and General Purposes }  Loan raised for Immigration purposes guaranteed by General Revenue (a)	Per cent.  4 31 3, 31 3, 32, and 33 3 and 34	£ 243,500 265,000 283,620 200,000	£ 242,700 265,000 283,620	£ 242,000 265,000 283,620 200,000		
TOTAL AMOUNT OF DEBT OUTSTANDING ON	_	992,120	991,320	990,620		
Amount of Sinking Fund	_	107,915	126,991	145,606		

⁽a) The capital and interest are payable out of moneys received (as indenture fees, &c.) from planters, which are not included in the Colonial Revenue statements.

No. 9.—Number and Tonnage of British and Foreign Vessels Entered and Cleared in each of the Years ended 31st March, 1902, 1903, and 1904.

			ENTERED.						CLEARED.						
Years,		British.		Foreign.		TOTAL.		British.		Foreign.		TOTAL.			
			Vessels.	Tons.	Vessels.	Tons.	Vessels.	Tons.	Vessels.	Tons.	Vessels.	Tons.	Vessels.	Tons.	
1901-2			540	242,730	421	122,417	961	365,147	550	242,513	427	118,177	977	360,720	
1902-3	•••		550	247,996	760	117,150	1,310	365,146	554	250,805	731	113,580	1,285	364,385	
1903-4	•••	•••	459	285,473	734	110,687	1,193	396,160	462	286,669	728	110,703	1,190	397,372	

No. 10.—NUMBER and TONNAGE of SAILING and STEAM VESSELS of each NATION ENTERED and CLEARED during the Year ended 31st March, 1901.

			CLEARED,										
NATIONALITY OF VESSELS,		SAILING.		STEAM.		Total.		SAILING.		STEAM.		Тотац.	
		Vessels.	Tons.	Vessels.	Tons.	Vessels.	Tons.	Vessels.	Tons,	Vessels.	Tons.	Vessels.	Tons.
British		260	27,717	199	257,756	459	285,473	264	27,762	198	258,907	462	286,669
Russian	•••	20	6,331	_	<u></u>	20	6,331	17	5,478	_	_	17	5,478
Swedish		1	295	2	1,785	3	2,080	1	295	2	1,785	3	2,080
Norwegian	•••	3	1,152	23	22,069	26	23,221	3	1,152	23	23,049	26	21,201
Danieh	•••	-		1	1,552	1	1,552	-	_	1	1,552	1	1,552
Dutch	•••	160	635	62	41,255	222	41,890	161	560	60	41,657	221	42,217
French	•••	_	_	35	14,042	35	14,042	-	_	35	14,012	35	14,042
Portuguese	•••	8	2,350	-	_	8	2,350	8	2,350	<u> </u>	. –	8	2,350
Italian	•••	_		8	12,176	8	12,176	-	_	8	12,176	8	12,176
American	•••	11	6,553	_	_	11	6,553	9	6,115	_		9	6,115
Venezuelan	•••	400	492	_	–	400	492	400	492	_	 	400	492
Total	•••	863	45,525	330	350,635	1,193	396,160	863	44,204	327	353,168	1,190	397,372

No. 11.—NUMBER and TONNAGE of BRITISH and FOREIGN VESSELS ENTERED and CLEARED from and to each Country, with Cargoes and in Ballast, during the Year ended 31st March, 1904.

G		WITH C	argoes.			In Ba	LLAST.		Witii (	Cargoes .	and in B	AĻLAST.
COUNTRIES FROM AND TO WHICH ENTERED AND CLEARED.	Brr	risn.	For	EIGN.	Brr	risit.	For	eign.	But	risii.	For	EIGN.
AND GLEARED.	Vessels,	Tons.	Vessels.	Tons.	Vessels.	Tons.	Vessels.	Tons.	Vessels	Tons.	Vessels.	Tons.
			· • • • • • • • • • • • • • • • • • • •			ENTI	ered.					
United Kingdom	19	19,970	18	7,950	2	3,377	1	478	21	23,347	19	8,428
British Possessions : East Indies	6	9,360	_		_		_		6	9,360	_	-
North America	13	1,918	_	_		_	_	_	13	1,918	_	_
West Indies	221	164,801	29	23,574	13	10,526	7	7,426	234	175,327	36	31,000
Foreign Countries : Dutch Possessions	76	41,192	44	37,415	S0	7,790	192	12,351	156	48,982	236	49,766
French "	7	3,535	12	6,015	1	62	5	1,866	8	3,597	17.	7,881
Portugal (a)	4	4,490	8	2,350	_	_	_	_	-1	4,490	8	2,350
United States	15	14,682	14	9,519	_	_	_		15	14,682	14	9,519
Venezuela		_	401	813	_		_	_	_	_	401	813
Brazil		-	-	-	2	3,740	3	930	2	3,740	3	930
Totals of British ( and of Foreign )	361	259,978	526	87,636	98	25,495	208	23,051	459	285,473	734	110,687
TOTAL ( Vessels	\$87					306			1,	193		
Tons		317,	,614			48,516				396,	160	
		-			*	CLE	ARED.					
United Kingdom	12	13,721	19	8,032	_		1	818	12	13,724	20	8,880
British Possessions : East Indies	1	1,556	_	_	2	3,877			3	4,933		_
North America	7	9,537	_	_	1	119	ı	1,552	s	9,686	. 1	1,559
West Indies	217	140,598	40	38,953	29	29,898	25	18,261	246	170,496		57,211
Foreign Countries :		_	2	784	_	_	_	_		_	2	78
Dutch Possessions	52	10,615	62	9,695	91	18,839	143	11,782	143	29,188	205	21,477
French "	7	3,382	11	2,222	3	2,618	2	1,169	10	6,000	13	3,391
Portugal (a)	_	_	5		_		1	120		_	6	1,778
United States	22	33,997	10	12,381	12	13,602	. 4	1,908	31	47,599	14	11,289
American West }	_	_	_	_	2	2,331	_	_	2			
Venezuela	2	1,191	400	492	2	1,221	2	846	4	2,412	402	1,338
TOTALS OF BRITISH }	320	214,631	519	74,217	142	72,035	179	36,486	462	286,669	728	110,70
TOTAL { Vessels			869			321			1,190			
Tons		288	3,851			103,	521			397,	372	

(a) Including Portuguese Possessions.

No. 12.—NUMBER and TONNAGE of VESSELS ENTERED and CLEARED at each Port, with CARGOES and in Ballast, during the Year ended 31st March, 1904.

			ENTE	RED.			GLEARED.						
Ports.	WITH C	ARGOES.	In Ba	LLAST.	To	Γ <b>Α</b> Ι.	With C	ARGOES.	In Ba	LLAST.	To	TAL.	
	Vessels.	Tons.	Vessels.	Tons.	Vessels.	Tons.	Vessels.	Tons.	Vessels.	Tons.	Vessels.	Tons.	
Georgetown, Deme-	454	316,652	81	47,212	535	393,864	401	287,798	131	107,455	532	395,253	
New Amsterdam, Berbice.	7	259	3	91	10	353	7	223	2	361	9	584	
North West District (Morawhanna).	400	492	-	_	400	492	400	492	-		400	492	
Springlands	26	211	222	1,210	218	1,451	61	338	188	705	249	1,043	
TOTAL	887	317,614	306	48,546	1,193	396,160	869	288,851	321	108,521	1,190	397,372	

No. 13.—Total Value of the Imports and Exports of Merchandise and of Bullion and Specie in each of the Years ended 31st March, 1902, 1903, and 1904.

Years					Imports.		Exports.			
ENDI	ENDED 31ST MARCH.		Merchandise.	Bullion and Specie.	Тотаь.	Merchandise.	Bullion and Specie.	Total.		
1902	•••			£ 1,408,236	£ 6,533	£ 1,414,769	£ 1,458,780	£ 374,814	£ 1,833,621	
1903	•••		•••	1,429,527	14,557	1,444,084	1,445,028	384,721	1,829,749	
1901	•••			1,683,774	22,250	1,656,024	1,476,597	333,441	1,810,038	

Notes.—The value of dutiable articles "warehoused for exportation, and transhipped" is included in the figures given in the above table. For amount, see the next table. Conversions into £ sterling have been made by the British Guiana Government at the rate of 4s. 2d. per dollar.

No. 14.—TOTAL VALUE of IMPORTS and EXPORTS (including BULLION and SPECIE) from and to EACH COUNTRY, distinguishing the EXPORTS of DOMESTIC and OTHER PRODUCE, during the Year ended 31st March, 1904.

						Ī			Exports.			
Countries,					1	Imports.	Produce of British Guiana.	Produce of Other Countries.	Total.			
United Kingdom		•••					£ 868,763	£ 638,624	£ 35,320	£ 673,944		
British Possessions :						•						
West Africa	•••	•••	•••	***	•••	•••	***	6		6		
East Indies	•••	•••	•••	•••	•••	•••	35,470	605,960	1,003	606,963		
North America Bermuda	•••	•••	•••	•••	•••	•••	107,021 499	413	1,000	419		
Bermuda West Indies	•••	•••	•••	•••	•••	•••	49,223	13,001	2,540	15,541		
west muies	•••	•••	•••	•••	•••	•••	10,200	10,001	2,010	10,011		
	Тот	L Bri	tisii I	osses	SIONS		192,213	619,380	3,549	622,929		
	Tor	ъ Br	TISH	Емрів	æ		1,060,976	1,258,004	38,869	1,296,873		
Foreign Counties:						•	***************************************					
Germany							661	400	110	810		
liolland							21,653	2,785	15	2,800		
Dutch Guiana	•••	•••	•••				512	1,737	8,451	10,191		
France	•••	•••		•••	•••	•••	7,311	296		296		
French Guiana			•••	•••	•••	•••	1,610	1,939	14,644	16,583		
Portuguese Posse	ssions	•••	•••	,	•••		11,861	5,478	43	5,521		
United States		•••	•••		•••	***	476,444	401,389	5,694	410,083		
Foreign West In	dies	•••	•••	•••	•••	•••	195	3,178	63	3,241		
Venezuela	•••	•••		••	•••	•••	18,402	189	2,021	2,210		
Other Foreign Co	ountrie	s (a)	•••	•••	•••	•••	166	1 -	5,227	5,227		
	Тот.	L Fo	REIGN	Coun	TRIES	•••	538,845	420,391	36,571	456,962		
Transit Trade (i.e., a exportation only a	goods l	iable shipp	to dut ed).	y ware	ehouse	l for	56,203	_	56,203	56,203		
	Тота	A T.					1,656,021	1,678,395	131,613	1,810,038		

Note.—Conversions into £ sterling have been made by the British Guiana Government at the rate of 4s. 2d. per dollar.

(a) Further details cannot be given.

No 15.—QUANTITIES and VALUE of PRINCIPAL ARTICLES (including BULLION and SPECIE) IMPORTED from VARIOUS COUNTRIES during the Year ended 31st March, 1904.

ARTICLES, AND COUNTRIES WHENCE IMPORTED.	Quantities.	Value.	ARTICLES, AND COUNTRIES WHENCE IMPORTED.	Quantities.	Value.
Agricultural Implements: United Kingdom United States		Dollars, 26,955 1,628	Building Materials (see also "Lime"): United Kingdom Dutch Guiana United States	Ξ	Dollars. 5,687 18 4,287
Total		28,583	Total		9,992
Bags and Sacks: United Kingdom British East Indies British West Indies	No. 1,075,444 295,150 750	103,130 26,232 61	Butter (sccalso "Ghee," &c.): United Kingdom British North America British West Indies	302,373 31,438 608	57,707 8,714 214
Total	1,371,344	129,473	France Other Foreign Countries	141,758 21,705	23,715 5,845
Beef, Pickled: United Kingdom British Possessions United States	Barrels. 34 7 7,335	1,123 67 90,103	Total  Cabinetware and Uphol-	497,882	96,195
Dutch Guiana  Total	7,389	91,477	stery: United Kingdom British Possessions United States Other Foreign Countries	=======================================	5,303 527 4,432 805
Beer, Ale and all Malt			. Total	_	11,067
Liquors: United Kingdom British West Indies Foreign Countries	=	99,677 463 1,021	Cement: United Kingdom	Barrels of 400 lbs. 11,560	24,491
Total		101,161	United States	3,031	6,115 30,606
Bioyoles and Trioyoles (including parts): United Kingdom British Possessions United States Dutch Guiana Total	= =	7,387 132 7,599 252 15,370	Cheeso: United Kingdom British Possessions Holland Other Foreign Countries	Lbs. 25,391 12,036 184,492 6,218	4,056 1,773 23,345 879
Books, Printed: United Kingdom British Possessions United States		19,274 1,069	Total Clothing, Ready-made : United Kingdom	228,137	26,513
United States Total		21,567	British Possessions Foreign Countries		202 153
Boots and Shoes: United Kingdom British Possessions United States		56,028 1,629 40,497	Total  Coal, Patent Fuel, and Coke: United Kingdom	Tons. 29,056	26,868 
Other Foreign Countries  Total		98,299	United States Total	4,255 33,311	17,260
Bread, Biscuits, and Crackers: United Kingdon British Possessions United States Other Foreign Countries	<i>Lbs.</i> 72,205 12,166 346,647	9,194 1,461 14,519 1	Cocoa, Raw: British West Indies Dutch Guiana Total	Lbs. 16 21 37	2 1 3
Total	431,016	25,175	Coffee (including Chicory and all substitutes for Coffee):	Lbs.	_
Bricks : United Kingdom Portuguese Possessions	<i>No.</i> 1,181,707 80,000	35,714 1,584	United Kingdom British West Indies United States Other Foreign Countries	22,660 6,778 199,267 9,989	1,663 396 12,178 662
Total	1,261,707	37,298	Total	238,694	14,899
21405—1					2 A 5

No. 15.—QUANTITIES and VALUE of PRINCIPAL ARTICLES (including Bullion and Specie) Imported from various Countries during the Year ended 31st March, 1904—continued.

ARTICLES, AND COUNTRIES WHENCE IMPORTED.	Quantities.	Value.	ARTICLES, AND COUNTRIES WHENCE IMPORTED.	Quantities.	Value.
Confectionery: United Kingdom British Possessions Foreign Countries	Lbs. 86,269 1,659 1,714	Dollars. 13,895 230 333	Flour: United Kingdom British East Indies British North America United States	Barrels. 293 1,044 12,791 196,642	Dollars. 1,466 4,741 53,726 818,742
Total	89,642	14,458	Dutch Guiana Total	210,813	878,919
Cordage: United Kingdom British Possessions Foreign Countries  Total	Cwts. 1,552 405 245	17,665 3,819 2,468 23,952	Fruit and Vogotables:  Dried and Preserved: United Kingdom British Possessions United States		10,911 401 2,620
Tout	=======================================		Other Foreign Countries  Total		3,133 17,065
Cornmeal and Oatmeal: United Kingdom British Possessions United States	Lbs. 42,064 39,300 1,488,272	2,867 932 28,015	Ganja (see under "Opium").		
Total	1,569,636	31,814	Ghee and Oleomargarine: United Kingdom British Possessions United States	<i>Lhs.</i> 76,617 28,176 131,034	11,625 3,324 15,006
Cotton Manufactures (see under "Linen, &c.").			Total	235,827	29,955
Drugs, Chemicals, and Apothecaries Wares: (a) United Kingdom	= =	48,689 2,355 12,481 1,594	Government and Naval Stores: United Kingdom British Possessions United States Total		59,406 535 3,357 63,298
Total Earthenware and Glass-		65,119	Grain and Pulse:  Indian Corn: British North America United States	Lbs. 21,600 701,181	416 10,571
ware: United Kingdom British Possessions United States Other Foreign Countries	=	42,755 292 3,612 3,863	Other Foreign Countries  Total	736,888	11,128
Total		80,552	Outs: United Kingdom British North America	<i>Lbs.</i> 114,968 909,532	1,706 18,029
Fish: Dried: United Kingdom British North America British West Indies United States	Civts. 279 46,520 1,629 4,090	1,665 217,292 7,780 19,956	British West Indies United States Other Foreign Countries Total	51,520 1,925,676 53,860 3,055,556	802 27,427 1,006 48,970
Other Foreign Countries  Total	52,537	246,889	Ilice: United Kingdom British East Indies	<i>Lbs.</i> 8,842,967 6,945,563	195,995 156,343
			British West Indies Broreign Countries	3,970,927 29,041	90,039 836
Pickled: United Kingdom British North America British West Indies Foreign Countries	Barrels. 21 3,469 332 164	226 19,576 1,423 1,439	Total Other Grain and Pulse:	19,768,498	443,213
Total	3,986	22,664	United Kingdom British East Indies British North America	=	61,823 6,939 16,471
Preserved and Smoked: United Kingdom British North America British West Indies United States Other Foreign Countries	<i>Lbs.</i> 165,155 53,918 2,456 175,406 16,022	21,887 3,838 270 18,415 2,590	British West Indies Holland United States Other Foreign Countries Total Ground Provisions:	-	4,801 5,007 41,014 5,017 141,072
Total	402,957	47,000	British West Indies	-	42,221

⁽a) Including acids, calcium carbide, chloroform, chloral hydrate, collodion, ethyl, ether, saltpetre, sarsaparilla.

### BRITISH GUIANA.

No. 15.—QUANTITIES and VALUE of PRINCIPAL ARTICLES (including Bullion and Specie) Imported from various Countries during the Year ended 31st March, 1904—continued.

ARTICLES, AND COUNTRIES WHENCE IMPORTED.	Quantities.	Value.	ARTICLES, AND COUNTRIES WHENCE IMPORTED.	Quantities.	Value.
Gums: United Kingdom Venezuela Other Foreign Countries	Lbs. 1,872 259,712 14,214	Dollars. 326 87,492 4,127	Iron—cont. Noils and Spikes: United Kingdom British North America Holland	Lhs. 208,092 952 117,660	Dollars. 10,103 90 2,739
Total	275,828	91,945	United States	461,264	3,346 16,278
Haberdashery and Millinery: United Kingdom British Possessions	=	103,740 3,542	Total  Lard : United Kingdom British Possessions	Lbs. 231 2,000	39 179
Foreign Countries		1,492	United States	296,700	29,938
Total	<del>-</del>	108,774	Total	298,931	30,186
Hams: United Kingdom British Possessions United States Total	Lbs. 29,870 4,349 179,807	5,984 638 26,176 32,798	Leather, including Manufactures (see alse "Boots and Shoes" and "Saddlery"): United Kingdom British North America Foreign Countries	=======================================	18,175 904 2,296 21,375
Hardware and Cutlery: United Kingdom British Possessions United States Other Foreign Countries	1111	107,860 379 20,989 1,535	Lime, Building and Temper: United Kingdom British West Indies Danish West Indies	-	31,035 4,085 74
Total		130,763	Total Linen, Cotton, and	-	35,192
Hats and Caps of all kinds: United Kingdom British West Indies Foreign Countries Total	=	· 60,976 73 943 61,992	Woollen Manufactures (See also "Haberdashery, &c."): (a) United Kingdom British Possessions United States Other Foreign Countries Total	- - -	729,701 520 79,431 1,092
India Rubber and Gutta Percha Goods: United Kingdom British Possessions Foreign Countries	=	13,99) 922 2,340	Livo Stock:  Mulcs: United States	No. 302	48,959
Total	-	17,253	Sheep: United Kingdom British North America United States	No. 1 99 733	7,469
Iron:  Black bars, rods, sheets, or plates: United Kingdom Foreign Countries	Cucts, 5,074 17	9,757 430	Total Machinery : (b)	833	8,583 392,345
Total	5,091	10,187	United Kingdom British Possessions United States	Ξ	494 42,263
Galvanized bars, rods, sheets,			Other Foreign Countries  Total		6,494
or corrugated: United Kingdom British West Indies	Cwts. 12,513 30	46,318 167	Sewing Machines: United Kingdom Holland United States	-	3,919 93 4,372
Total	12,543	46,485	Total		8,354
Hoops: United Kingdom British West Indies	Cwts. 8,025 204	16,461 417	Manures : United Kingdom British Possessions Holland	=	655,451 6,583 3,819
Total	8,229	16,878	Total	_	665,855

(a) No further details respecting the class of textiles imported are available.
 (b) Including materials for electric lighting.

2 A 6

No. 15.—QUANTITIES and VALUE of PRINCIPAL ARTICLES (including BULLION and SPECIE) IMPORTED from VARIOUS COUNTRIES during the Year ended 31st March, 1904—continued.

ARTICLES, AND COUNTRIES WHENCE IMPORTED.	Quantities.	Value,	ARTICLES, AND COUNTRIES WHENCE IMPORTED.	Quantities.	Value.
Medicines, Patent: (a) United Kingdom British Possessions United States Other Foreign Countries	=	Dollars. 13,445 1.469 11,086 1,192	Pork, Pickled: British Possessions United States Dutch Guiana Total	Barrels. 75 14,967 — 15,012	Dollars. 1,153 238,768 1
Total	_	27,192	Total	10,012	200,022
Milk, Preserved: United Kingdom British West Indies Foreign Countries Total	Lbs. 456,431 432 3,277	37,580 49 274 37,903	Potatoes: United Kingdom British North America Other British Possessions Portuguese Possessions Other Foreign Countries Total		10,059 82,451 2,793 13,411 4,861
	-	-			,
Oils: Cotton Seed: United Kingdom United States Total	Gallons. 6,301 84,402	3,134 46,818 50,252	Railway Materials : United Kingdom United States Total	=	31,601 4,967 36,568
			2000	-	
Petroleum : United States (b)	Gallons. 451,811	76,971	Rubber: French Guiana	Lbs. 16,816	11,621
Other: United Kingdom British Possessions United States	Gallons, 57,469 4,695 26,382	34,419 3,270 16,546	Saddlery: United Kingdom United States Total	<u> </u>	6,799 453 7,252
Other Foreign Countries Total	1,477	1,315			<del></del>
Onions : United Kingdom British Possessions Portuguese Possessions	90,023 Lbs. 26,816 75,510	55,550 1,053 1,596	Salt: United Kingdom British Possessions Foreign Countries Total	1.bs. 3,348,160 167,947 56,200 3,572,307	15,480 968 207
Other Foreign Countries	1,302,172 34,006	19,612 768	Sills and Satin Mann		
Total Opium and Extract of	1,438,564	23,029	Silk and Satin Manu- factures: United Kingdom British Possessions Foreign Countries		12,870 332 179
Opium : United Kingdom	Lbs. 2,690	9,000	Total		13,381
Dutch Guiana Total	2,700	9,032			
Cannabis Indica : (c) United Kingdom	Lbs. 6,136	12,017	Soap, including Soap Powder: United Kingdom British Possessions United States Other Foreign Countries	: 1111	65,965 1,401 11,740 72
Paints: United Kingdom British Possessions United States	Crets. 3,476 406 22	22,880 2,818 240	Total	_	79,178
Total	3,904	27,938	Spirits:  **Trandy:** United Kingdom  British West Indies	Gallons. 2,457 8	7,933 22
Paper (including Manufac- tures): United Kingdom British Possessions	-	24,371 1,952	Foreign Countries Total	1,451 3,916	12,042
Holland Other Foreign Countries  Total	=	22,184 1,195 49,702	Gin: Holland	<i>Gallons.</i> 11 <b>,</b> 999	11,907

⁽a) Including medicinal preparations containing spirits.
(b) Exclusive of 947 gallons of crude petroleum valued at \$249.
(c) The flower tops of the Indian hemp, better known as "ganja."

No. 15.—QUANTITIES and VALUE of PRINCIPAL ARTICLES (including Bullion and Specie) Imported from various Countries during the Year ended 31st March, 1904—continued.

ARTICLES, AND COUNTRIES WHENCE IMPORTED.	Quantities.	Value.	ARTICLES, AND COUNTRIES WHENCE IMPORTED.	Quantities.	Value.
Spirits—cont.  Whiskey: United Kingdom British Possessions Foreign Countries	Gallons, 14,642 75 73	Dollars. 36,740 223 230	Wines of all kinds: United Kingdom British Possessions France Other Foreign Countries	= =	Dollars. 17,525 503 5,853 5,136
Total	14,790	37,193	Total		29,017
Other (including Liqueurs and Cordials and Sweet- ened and Perfumed Spirits); United Kingdom British Possessions Dutch Guiana Other Foreign Countries	-	8,585 2,639 3,682 5,110	Wood and Timber: Lumber: United Kingdom British North America Bermuda United States Total	Feet. 2,010 2,128,119 100 4,889,836 7,020,395	287 52,461 17 144,784 197,552
Stationery: United Kingdom British Possessions Foreign Countries Total		40,505 898 2,739 44,112	Shooks: United Kingdom British West Indies United States Total	Packs. 9,129 50 4,805	28,214 91 19,548 47,856
Sugar: United Kingdom British West Indies United States	Tons. 10 2,841 5	803 1 161,643 324	Starce: British Possessions United States Total	No. 47,100 510,177 557,277	2,907 36,537 39,444
Ten: United Kingdom British Possessions	2,856 Lbs. 59,753 3,193	162,771 	Woollen Manufactures (ace under "Linen, &c.").  Bullion and Specie: Bullion:		
United States Total	63,446	115	Gold: British West Indies Dutch and French Guiana	<i>Oza.</i> 64 559	1,045 8,054
Textile Manufactures	·		Total	623	9,099
(see under "Linen, &c." and "Silk").  Tobacco:			Silrer: United Kingdom United States Total	Ozs. 7,018 2,485	4,212 1,810
Leaf: United Kingdom British Possessions Holland United States	Lbs. 1,185 277 458 552,700	328 51 227 49,816	Specie : Gold :	3,000	6,022 4,641
Total	554,620	50,452	British West Indies United States	Ξ	306 102
Cigars and Cigarettes: United Kingdom British Possessions Foreign Countries	Lbs. 2,106 600 391	6,791 1,912 1,606	Total Silver :	~	5,049
Total	3,097	9,209	United Kingdom British West Indies United States	=	31,504 37,228 17,898
Other Manufactured (including Snuff): United Kingdom British North America Foreign Countries	Lbs. 78,083 728 70	44,085 309 33	Total TOTAL VALUE OF ALL ARTICLES IMPORTED	D.H # 014	86,630
Total	78,881	44,427	(INCLUDING TRAN-) SHIPMENTS AND BUL- LION AND SPECIE)	Dollars 7,948 £1,63	

Note.-See the notes to Table No. 13.

No. 16.—QUANTITIES and VALUE of PRINCIPAL ARTICLES of DOMESTIC PRODUCE (including Bullion) Exported to various Countries during the Year ended 31st March, 1904.

	<u> </u>	1	· · · · · ·	<del></del>	
ARTICLES, AND COUNTRIES TO WHICH EXPORTED.	Quantities.	Value.	ARTICLES, AND COUNTRIES TO WHICH EXPORTED.	Quantities.	Value.
Balata (Gum): United Kingdom	Lbs. 531,399	Dollars. 216,895	Spirits :	Proof Gallons.	Dollars.
	<del></del>		United Kingdom British North America	3,671,188 108,790	454,943 13,456
			Other British Possessions	56,975	7,052
Cattle Food: United Kingdom	Tons 2,747	59,717	Danish West Indies Dutch West Indies	32,016 55,549	3,894 6,769
British Possessions	32	668	Other Foreign Countries	25,368	3,105
Dutch West Indies	1	18	Total	3.949,886	489,219
Total	2,780	60,403			
Charcoal: United Kingdom Bermuda Total	Bags. 74,644 1,050 75,694	37,498 545 38,043	Sugar: Raw: United Kingdom British North America Other British Poseesions United States Other Foreign Countries	Tons. 11,452 68,328 15 45,887 267	543,949 2,886,882 638 1,938,731 11,285
			Total	105.040	= 901 A0=
Cocoa :	71.		Total	125,949	5,381,485
United Kingdom	Lbs. 122,622	14,714			
British North America	459	- 58	Molasses:	Gallons,	
Total	123,081	14,772	United Kingdom British North America	102,521 6,461	15,378 969
			Holland	62,600 2,696	9,390
Coffee :	7,		Portuguese Possessions	117,229	405 17,584
United Kingdom British West Indies	Lbs. 11,510 182	463 23	Total	291,507	43,726
Total	11,692	486	Wood and Timber: Shingles:	No.	
Cotton, Raw: United, Kingdom	Lbx. 62	11	United Kingdom British Possessions Foreign Countries	12,000 1,131,750 693,300	48 4,231 2,740
			Total	1,837,050	7,019
Diamonds:	Carats.				
United Kingdom	10,533 204	88,433	//n 1	a	
m		1,596	Timber: United Kingdom	Cubic Fect. 237,809	82,437
Total	10,737	90,029	British Possessions Holland	12,007 16,570	1,656 3,977
		amental and a second	Other Foreign Countries	7,156	2,885
Hides:	No.				
United Kingdom British North America	4,326 148	6,792 286	Total	273,542	93,955
France	325	286 430			
Total	4,799	7,508	Dullian .		
			Bullion:	Ozs.	
Live Stock:			United Kingdom	90,207	1,572,130
Cattle: Dutch Guiana	∆v. 161	9 000			
French Guinna	205	2,828 5,745	TOTAL VALUE OF ALL		
Total	369	8,573	ARTICLES OF DOMESTIC   PRODUCE EXPORTED	Dollars 8,05 £1,67	6,295 8,395
1			(INCLUDING BULLION)		
l					

Note.—Conversion into £ sterling has been made by the British Guiana Government at the rate of 4s, 2d, per dollar.

No. 17.—RATES and AMOUNT of CUSTOMS DUTIES levied upon PRINCIPAL DUTIABLE ARTICLES IMPORTED during the Year ended 31st March, 1904.

PRINCIPAL DUTIA	ABLE ARTIOLES.	RATES OF DUTY LEVIED DURING THE YEAR ENDED 31ST MARCH, 1904. (a).	AMOUNT RECEIVED.
Bags and Sacks (excluding p	aper bags) per 100	\$ ets. 1 25	Dollars. 16,842
Beef, Fickled	per Barrel of 200 Lbs.	2 00	14,653
Bread, Biscuits and Crackers		Biscuits, sweetened, sugared, or fancy, 5 cts. per Lb.: Other, in tins, 75 cts. per 100 Lbs.; not in tins, 50 cts. per	4,526
Butter and Ghee Oleomargarine		\$2 ner 100 Lbs. \$2 ner 100 Lbs. 2 cts. per Lb.	14,670
Cement	per Barrel of 400 Lhs.	0 25	3,648
Cheese	per 100 Lbs.	2 00	4,563
Coals (including the package	s) per llhd.	0 32	)
, Coke and Patent Fuel,	loose per Ton	0 50	16,530
Coffee	per Lb.	0 041	10,735
Confectionery	per Rep. Lb. or Pint	0 06	5,331
- 	100 71.	0 25	3,727
Oatmeal	per 100 Los per Lb.	ŏ 501	197
Fish, Dried	per 112 Lbs.	0 50	25,288
" Tinred or Canned	per Lb,	0 02	7,018
Flour	per Barrel of 196 Lbs.	1 00	210,226
Grain and Pulse : Outs Rice	per Lb per 100 Lbs.	0 00 <u>1</u> 0 35	7,639 65,036
Other Grain and Pulse	per Lb.	0 001	17,018
Hams	,,	0 02	4,273
Hardware and Cutlery	ad val.,		16,399
Haberdashery and Millinery	,,		14,568
Hats and Caps	,,	15%	7,880
Linen, Cotton, and Woollen I	fanufactures "	]	113,361
Leather, Manufactured (incl and Shoes, but excluding S	luding Boots (		16,184
Malt Liquor in the Wood (b)	per Gallon	o 16	9,495
" in the Bottle (b)		0 40 (0)	19,057
Oils, giving off an inflammal a temperature of less than	ole vapour at per Gallon	3 00	·
Oils, Crude Petroleum	*** *** 57	0 01	157,549
" Other (except Essentia and Perfumed)		0 25 (e)	
Onions (d)	per Lb.	O Ou?	7,081
Opium	*** *** ***	Extract of Opium, \$12; Other, \$6	16,201
Cannahis Indica	,,	6 00	35,818
Pork, Pickled	per Barrel of 200 Lbs.	2 00	30,069
Salt	per 200 Lbs.	Fine, \$1 50 cts.; Coarse, in bulk, 75 cts.	26,125
Soap and Soap Powders, Fe 6 cents per lb, and over)	ancy and Toilet (costing )	6 cts. per Lb. to March 8th, 1904, then 15% ad ral.	20,120
Soap costing less than 6 of 4 cents per lb,	ents and not less than	2 cts. per Lb. to March 8th, 1904, then 15% ad val.	11,899
Soap, Other		} ct. per Lb. to March 8th, 1904, then } 15% ad val.	

⁽a) There was also an additional duty of 5% payable until March 8th, 1904, on all dutiable goods unported.
(b) If containing more than 20%, of proof spirit, to be rated as spirit.
(c) Subject to a maximum allowance of 5% for breakage.
(d) Subject to an illiowance of 124% for deterioration on voyage in lieu of any allowance for survey.
(e) A drawback of 24 cts. per gallon was allowed on duty-paid oil used as fuel for driving machinery.

21405---1

No. 17.—RATES and AMOUNT of CUSTOMS DUTIES levied upon PRINCIPAL DUTIABLE ARTICLES IMPORTED during the Year ended 31st March, 1904—continued.

PRINCIPAL DUTIABLE ARTICLES.	RATES OF DUTY LEVIED DURING THE YEAR ENDED 31ST MARCH, 1904. (a)	Amount Received
Spirits of all kinds (except Perfumed)   per Proof and Liqueurs (b) Gallon.	\$ cts. 3 50	Dollars. 109,716
Tea per Lb.	0 16	10,151
Tobacco: Leaf: If in packages of not less than 800 lbs.:— Containing 10 lbs. or more of moisture in every 100 lbs per Lb. Containing less than 10 lbs. of moisture in every 100 lbs	U 50 O 60	} 270,309
If in packages of less than 800 lbs.:— Containing 10 lbs. or more of moisture in every 100 lbs	0 60 0 80	902
Cigars and Cigarettes,	1 50	4,646
Other, manufactured (except Snuff) "	1 69	78,624
Wine (c):  If the declared value (including the cost of packing, bottling, and casing) does not exceed \$2 per gallon and the wine contains less than 26%, of proof spirit:—  In the Wood per Gallon	0 55	1
In the Bottle per Doz. Rep. Qts.  All other Wines: In the Wood per Gallon In the Bottle per Doz. Rep. Qts.	1 20 1 00 3 00	17,067
Wood and Timber: Lumber per 1,000 Feet, board measure	Grooved or tongued, \$5; Other, \$3 (d)	22,029
Amount of "Surtax" (a)		1,602,816 74,603
TOTAL AMOUNT OF IMPORTED	DUTY RECEIVED ON ALL ARTICLES   \$	1,676,919 349,358

No. 18.—Amount deposited in, and withdrawn from, the Government and Post Office Savings Banks in each of the Years ended 31st December, 1901, 1902, and 1903, with the Number of Depositors and Amounts standing to their Credit at the end of each of these Years those Years.

		Number	AMOUNT, '			
DESCRIPTION OF SAVINGS BANKS.	YEARS ENDED 31ST DECEMBER,	OF DEPOSITORS AT END OF YEAR.	Deposited.	Withdrawn.	Standing to credit of Depositors at end of Year (including interest credited).	
ſ	1901	12,964	£ 139,676	£ 145,152	£ 240,153	
Government	1902	13,779	161,672	159,026	248,458	
Ĺ	1903	13,990	162,477	163,744	252,610	
ſ	1901	8,262	37,594	36,167	48,974	
Post Office	1902	8,678	43,941	40,135	53,807	
Į.	1903	9,189	39,703	40,430	54,147	

Notes.—There are no export duties levied in British Guiana.

Conversion into £ sterling has been made by the British Guiana Government at the rate of 4s. 2d. per dollar.

(a) There was also an additional duty of 5', payable until 8th March, 1904, on all dutiable goods imported.

(b) If the strength of liqueurs, sweetened spirits, bitters and cordials is not to be tested, \$4 50 cents per gallon.

(c) If containing more than 42', of spirit, to be rated as spirit.

(d) Spruce and white pine lumber, not grooved, tongued, or dressed, is subject to a deduction of 5', for splits.

753

No. 19.—Number of Post Offices, and Number of Letters, &c., Posted in the Colony, in each of the Years ended 31st March, 1902, 1903, and 1904.

	8 ENDE March	Post Offices.	Letters.	Post Cards.	PRINTED PAPERS.	Total.
		No.	No.	No.	No.	No.
1902	•••	 73	1,922,099	42,146	300,110	2,264,355
1903		 71	2,078,473	46,657	275,819	2,400,949
1904	•••	 69	2,250,358	55,900	290,212	2,596,470
					1	

No. 20.—Money Order Transactions (Inland and Foreign) in each of the Years ended 31st March, 1902, 1903, and 1904.

Vain	YEARS ENDED		Inl	AND MONEY ORDE	ers.	Foreign Money Orders.		
	MARCH		Number Issued.	Amount.	Commission Received.	Issued.	Paid.	
				£	£	£	£	
1902	•••		36,462	47,230	454	42,785	5,977	
1903	•••		44,458	62,897	568	37,127	6,536	
1904	•••		49,096	67,856	626	34,587	6,651	

Note.—There were 41 Money Order Offices open in the Colony in each of the Years ending 31st March, 1902 and 1903, and 42 in 1904.

No. 21.—TELEGRAPH and TELEPHONE STATISTICS in each of the Years ended 31st March, 1902, 1903, and 1904.

YEARS ENDED 31ST	Telegraph	LENGTH	of Lines.	TELEGRAPH AND TELEPHONE	Number of Telegrams	GROSS REVENUE
MARCH.	Offices.	Telegraph.	Telephone.	CABLE LINES.	DEALT WITH.	TELEPHONE).
		Miles.	Miles.	Miles.		£
1902	46	311	25	831	60,209	3,565
1903	43	313	28	49	49,123	3,140
1904	43	324	35	27	49,545	3,431
1						

No. 22.—Total Receipts and Working Expenses of the Demerara Railway Company in each of the Years ended 31st December, 1901, 1902, and 1903, Cost of Construction, and Length of Line open for Traffic at the end of each of those Years.

ENDI	ARS ED 31s		LENGTH OF LINE OPEN FOR TRAFFIC AT THE END OF THE YEAR.	Cost of Construction to date.	Receipts.	Working Expenses.
			Miles.	£	£	£
1901	•••	•••	76	658,114	42,225	38,233
1902	•••	•••	76	659,313	45,808	<b>39,4</b> 83
1903			76	659,766	45 611	41,400
				_		

Note.—There are no Government railways in the Colony.

The figures given are exclusive of a private line in the interior of the Colony, 18½ miles in length, for which no particulars as to receipts and working expenses are available.

AGRICULTURAL STATISTICS:—Complete particulars as to production are not available. For exports of British Guiana products, see Table No. 16, page 750.

No. 23.-MINERAL STATISTICS for each of the Years ended 31st March, 1902, 1903, and 1904.

			QUANTITY PRODUCEI	).		
MINERAL.	DISTRICT WHENCE OBTAINED.	1902.	1903.	1904.		
			Years ended 31st March.			
	Barima	Ozs. 16,200	Ozs. 24,079	Ozs. 22,280		
	Barama	7,700	10,370	7,663.		
	Cuyuni	22,457	21,802	16,867		
	Græte Creek	2,558	1,650	1,153		
Gold	Puruni	15,534	9,987	8,911		
	Mazaruni	1,712	3,124	2,297		
	Essequebo	9,757	12,481	12,379		
	Potaro	25,403	20,991	. 18,542		
•	Demerara	11	42	244		
	Тотаь	101,332	104,526	90,336		
Diamonds	Mazaruni	Carats. 8,227	Carats, 10,381	Carat*. 10,317		
Dimitoring 1.	Potaro	147	66	425		
	Тотаь	8,874	10,447	10,742		

Note.—It is stated that some blue and white sapphires were also obtained in each of the above-mentioned years.

No. 24.—Average Prices of various Articles of Produce in the Colony (except otherwise stated) in each of the Years ended 31st March, 1902, 1903, and 1904.

	Average Prices.						
Articles.	1902.	1903.	1904.				
	——————————————————————————————————————	Years ended 31st March.					
Sugar, Vacuum Pan per Ton	91. 9s. 7d. in George- town. 131. 2s. 6d. in London.	8l. 12s. 11d. in George- town. 8l. 17s. 1d. in London.	8l. 16s. in Georgetown 9l. 17s. 11d. in London				
Rum per Proof Gallon	91d. in United Kingdom.	{ Per Liquid Gallon. 103d, in United Kingdom.	Per Liquid Gallon. 83d. in United Kingdom				
Molasses, Vacuum Pan per Puncheon	3l, 10s, 10d.	3l, 6s. 8d.	3l. 1s. 8d.				
Timber, Greenheart per Cub. Ft.	$1s. \ 2\frac{1}{2}d.$	1x. 8d.	1s. 8d.				
Shingles, Wallaba per 1,000	13s. 7d	16s. 8d.	16s. 8d.				
Charcoal per Bag	2s. 2d.	2s. 2d.	2s. 2d.				
Cocoa per Lb.	$6\frac{1}{2}d$ .	6 <i>d</i> .	6 <i>d</i> .				

755

# BRITISH GUIANA.

No. 25.—Average Prices of Various Articles of Use or Consumption in each of the Years ended 31st March, 1902, 1903, and 1904.

				Average Prices.
Arr	ricles.			1902. 1903. 1904.
		_		Years ended 31st March.
Beef, Fresh			per Lb.	£ x. d. £ x. d. 0 0 5 to 0 0 7 E s. d. £ x. d. 0 0 5 to 0 0 7 E s. d. £ s. d. 0 0 5 to 0 0 7
., Salt			.,	0 0 5 , 0 0 6   0 0 6 , 0 0 7   0 0 6 , 0 0 7
Beer			per Dozen	8s. 4d. and upwards. 8s. 4d. and upwards. 8s. 4d. and upwards.
Bread, Wheaten	•••	2	er Lb. Loaf	0 0 3 to 0 0 4   0 0 3 to 0 0 4   0 0 3 to 0 0 4
Butter, Fresh			per Lb.	0 1 8 ,, 0 2 0   0 1 8 ,, 0 2 0   -
Salt		•••	.,	0 1 2 ,, 0 1 4   0 1 2 ,, 0 1 4   0 1 2 to 0 1 4
Cheese	- • •		"	010.,014   010.,014   010.,014
Coffee			,,	0 0 7 , 0 0 8   0 0 5 , 0 0 8   0 0 5 , 0 0 8
Flour, Wheaten			"	0 0 1 , 0 0 2   0 0 1 , 0 0 2   0 0 1 , 0 0 2
Fowls			per Dozen	11. 5s. 11. 5s. 11. 5s.
Live Stock : Goats Horned Cattle, In Sheep, American Swine (alive)		d	Each ,, ,, per Lb.	$ \begin{array}{c ccccccccccccccccccccccccccccccccccc$
Milk	•••	•••	per Pint	$ \begin{array}{ c c c c c c c c c c c c c c c c c c c$
Mutton	•••	•••	per Lh.	0 0 8 to 0 1 2 0 0 10 ., 0 1 2 0 0 10 ., 0 1 2
Pork, Fresh	•••	•••	"	0 0 5 , 0 0 7   0 0 6 , 0 0 7   0 0 6 , 0 0 7
" Salt	•••		,,	0 0 6 , 0 0 7   0 0 7 , 0 0 8   0 0 7 , 0 0 8
Potatoes, Irish	•••		*1	0 0 1 , 0 0 1 1 0 0 1 ., 0 0 1 1 0 0 1 ,, 0 0 1 1
., Sweet	•••		,,	0 0 07, 0 0 1   0 0 07, 0 0 1   0 0 07, 0 0 1
Rice	•••	•••	"	0 0 1½ to 0 0 2 0 0 1½,, 0 0 2 0 0 1½,, 0 0 2
Salt	•••	•••	,,	1d. 1d. 1d.
Spirits : Brandy		•••	per Dozen	2l. 1s. 8d. and upwards. 2l. 1s. 8d. and upwards. 2l. 1s. 8d. and upwards
Sugar	•••		per Lb.	$ \begin{array}{c ccccccccccccccccccccccccccccccccccc$
Теа	•••	•••	٠,	0 1 8 , 0 4 2   0 1 8 , 0 4 2   0 1 8 , 0 4 2
Tobacco	•••		"	3s. 4d. and upwards. 3s. 4d. and upwards. 3s. 4d. and upwards.
Wine	•••	•••	per Dozen	16s. and upwards. 16s. and upwards. 16s. and upwards.

Note.—The prices quoted were, for the most part, those prevailing at the Stabrock Market, Georgetown.

No. 26.—Average Rates of Wages for various Descriptions of Labour in each of the Years ended 31st March, 1902, 1903, and 1904.

			RATES OF WAGES.					
	DE		Years ended 31st March, 1902 to 1904.					
Prædial							per Day	10d, to 3s, 6d,
	( Male			•••	•••		per Annum	201. to 301.
Domestic	{ Female	•••	•••				27	10% to 20%.
Trades							per Day	4s. 2d. to 6s. 8d.

 $\it Note.$ —The above are country rates, the town rates were said to be generally 20 to 25 per cent. higher,

No. 27.—ABSTRACT of METEOROLOGICAL OBSERVATIONS taken at GEORGETOWN (4 feet above sea level) in each of the Years 1901, 1902, and 1903.

				,	TEMPERATI	URE OF TH	e Air in 1	HE SHADE	•		D	
M	окти	ıs.		19	01.	19	02.	19	03.	,	Rainfali	<b>.</b> .
				Absolute Maximum.	Absolute Minimum.	Absolute Maximum.	Absolute Minimum.	Absolute Maximum.	Absolute Minimum.	1901.	1902.	1903.
January				Deg. Fah. 88	Deg. Fah. 74	Deg. Fah. 85	Deg. Fah. 73	Deg. Fah. 86	Deg. Fah.	Inches. 0.92	Inches. 12.53	Inches, 5.24
February	•••	•••	•••	85	73	85	74	85	74	1.12	6.62	2.76
March	•••	•••		86	75	85	71	85	74	4.64	17:67	8.06
April	•••	•••	•••	86	75	84	76	86	75	3.13	6.95	10.17
May	•••	•••	•••	87	73	88	75	85	75	11.25	6.76	16.94
June	•••	•••		88	75	88	75	87	75	12.15	10.44	22.05
July	•••	•••		88	75	88	75	88	75	7-24	9.58	7.83
August	•••	•••	•••	88	75	88	75	87	75	10.23	6.00	5.48
September		•••	•••	88	74	88	74	87	74	7·18	3.71	7.56
October	•••	•••		87	74	88	74	87	76	3.48	2.29	0.02
November		•••	•••	87	75	87	76	87	75	6.74	6.65	4.18
December	•••	•••	•••	86	73	86	75	87	73	14.27	5.16	14-14
For T	не Ү	EAR	•••	88	73	88	71	88	73	82:38	94.36	104-43

# GIBRALTAR.

No. 1.—Area, and Population according to the Census taken in each of the Years 1891 and 1901, and as estimated on 31st December, 1903.

		Population.							
Area.	YEAR.		Civil.		35	Persons on	m		
<u> </u>		Males.	Females.	TOTAL.	MILITARY.	VESSELS IN HARBOUR,	TOTAL.		
Sq. Miles.	1891 (Census) 1901 ( ,, )	8,680 9,403	10,420	19,100 20,355	5,896 6,475	759 630	25,755 27,460		
	[ 1903 (Estimated)	9,072	9,960	19,032	6,660	_	25,692		

No. 2.—NUMBER of BIRTHS, DEATHS, and MARRIAGES in each of the Years 1901, 1902, and 1903.

YEARS.				Births.	DEATHS.	Marriages.
1901				681	461	214
1902	•••			623	567	220
1903		•••		642	445	196

No. 3.—Number of Scholars on the Rolls and in Average Attendance at the Aided Private Primary Schools in the Year ended 30th April, 1901, and in each of the Years ended 31st March, 1902 and 1903.

			1901.				1902.				1903.		
	YEA	R END	ер 30т	H APRIL.	YEARS ENDED 31ST MARCH.								
Description of Schools,					Nt	JMBER	or Sci	IOLARS.	*		***************************************		
	0 א 7	гик R	olis.	In	On	тне R	OLLS.	In	0ห	THE R	OLLS.	In	
	Males	Females.	TOTAL.	AVERAGE ATTEND- ANOE,	Nales.	Females.	TOTAL.	AVERAGE ATTEND- ANOE.	Males.	Females.	TOTAL.	AVERAGE ATTEND- ANCE.	
Public	_	187	187	132	-	207	207	141	_	237	237	172	
Roman Catholic	984	511	1,495	1,234	992	524	1,516	1,253	999	505	1,504	1,286	
Hebrew School	75	74	149	145	63	63	126	117	65	62	127	97	
Infaut and Industrial School (mixed School)	}-	162	162	130	-	185	185	137	-	162	162	129	
TOTAL	1,059	934	1,993	1,641	1,055	979	2,034	1,648	1,064	966	2,030	1,684	

Notes.—In addition to the above, there were 447 scholars in attendance at various private primary schools in 1901, 663 in 1902, and 640 in 1903. There were 13 schools of this description in 1903.

At a boys' school for secondary education there were 150 scholars in average attendance in 1903.

No. 4.—Number of Persons Apprehended or Summoned, Convicted, and Acquitted in each of the Years 1901, 1902, and 1903.

NUMBER OF PERSONS APPRE	EHENDED (	or Sum	IONE	D			$$ $\begin{cases} 1901 \\ 1902 \\ 1903 \end{cases}$	855 1,034 695
				Nun	ABER OF PER	sons Convio	TED.	Number of
<del></del> .		YEARS.		For Offences against Property.	For Offences against the Person.	For other Offences.	Total.	PERSONS ACQUITTED OR DISCHARGED.
	ſ	1901		38	44	450	532	(a) 151
In Inferior Courts	{	1902		42	55	607	701	(a) 166
	Ų	1903		40	35	379	454	(a) 144
	ſ	1901			3	2	5	_
In Superior Courts	{	1902		2	2	_	4	(b) 16
	Ų	1903		3	4	-	7	3

 ⁽a) Exclusive of 169 persons "discharged with a caution" in 1901, 144 in 1902, and 87 in 1903.
 (b) Including 1 person found insane.

No. 5.—Total Gross Amount of Public Revenue and Expenditure in each of the Years 1901, 1902, and 1903.

_		 1901.	1902.	1903.	
REVENUE EXPENDITURE (a)	 	 £ 71,107 63,112	£ 80,399 58,241	£ 77,065 65,469	

⁽a) Exclusive of expenditure from loans.

No 6.—Gross amount of the various Branches of Public Revenue and Expenditure during the Year 1903.

BRANCHES OF REVENUE.	GROSS AMOUNT.	BRANCHES OF EXPENDITURE.	GROSS AMOUNT.
Import Duty on Wines	£ 2,693 7,242 1,772 21,181 5,821 704 2,837 1,020 1,938 233 1,966 6,070 3,287 187 1,875 1,525 11,911 300 1,589 2,362 444 158	Governor Colonial Secretary's Department Treasury and Audit Department Port Department	£ 4,500 2,672 4,151 4,944 4,892 6,501 1,000 1,783 5,069 1,365 1,035 1,183 2,478 10,916 7,164 220 1,923 630 36 625 518 594 1,270
TOTAL	77,065	, TOTAL	65,469
Sale of Grown Properties	14,375	· · · · · · · · · · · · · · · · · · ·	· · · · · · · · · · · · · · · · · · ·

No. 7.—Total Amount of Public Debt outstanding at the end of each of the Years 1901, 1902, and 1903. with the Rate of Interest payable thereon.

RATE OF INTEREST.	PURPOSE OF LOAN.	AMOUNT OF PUBLIC DEBT OUTSTAND- ING AT THE END OF				
	·	1901.	1902.	1903.	!	
2½ per cent	To complete Electric Light installation	£ 18,780	Nil.	Nil.		

No. S.—Number and Tonnage of British and Foreign Vessels Entered and Cleared in each of the Years 1901, 1902, and 1903.

							ENT	ERED.			CLEARED.							
	3	ľears.			British.		For	EIGN.	То	TOTAL.		British.		Foreign.		TOTAL.		
					Vessels.	Tons.	Vessels.	Tons.	Vessels.	Tons.	Vessels.	Tons.	Vessels.	Tons.	Vessels.	Tons.		
1901			,		2,154	2,879,881	1,661	1,291,469	3,815	4,171,350	2,143	2,886,303	1,550	1,272,969	3,693	4,159,272		
1902				•••	,	2,953,481		1,412,673		4,366,154		2,941,708	'	1,378,912	'	4,320,620		
1903	3	•••	,	1	1,977	2,627,713	1,620	1,268,910	3,597	3,896,623	1,944	2,626,004	1,443	1,246,442	3,387	3,872,446		

No. 9.—Number and Tonnage of Sailing and Steam Vessels of each Nation Entered and Cleared during the Year 1903.

			ENT	ERED.			CLEARED.							
Nationality of Vessels.	SAII	LING.	ST	EAM.	То	TAI.	SAU	LING.	ST	EAM.	То	TAL.		
	Vessels.	Tons.	Vessels.	Tons.	Vessels.	Tons.	Vessels.	Tons.	Vessels.	Tons.	Vessels.	Ton∢.		
British: United Kingdom Colonial	104 49	11,971 3,958	1,468 356	2,555,776 56,008	1,572 405	2,567,717 59,966	121 27	14,803 602	1,472 321	2,555,471 55,128	1,596 348	2,570,274 55,730		
Russian	21	4,088	19	15,286	40	19,374	20	3,950	17	16,054	37	20,004		
Swedish and Norwegian }	14	2,790	138	89,169	152	91,959	10	2,181	138	90,154	148	92,335		
Danish	15	2,286	62	42,730	77	45,016	11	1,659	63	40,733	74	42,392		
German	5	2,485	268	597,864	273	600,349	4	775	261	598,452	265	599,227		
Dutch	3	552	68	46,302	71	16,854	3	623	67	45,665	70	46,288		
Belgian	_	_	11	12,675	11	12,675		_	12	13,867	12	13,867		
French	9	2,698	123	113,190	132	115,888	12	2,855	123	112,045	135	114,900		
Portuguese	41	2,229	_	_	41	2,229	14	1,308			14	1,308		
Spanish	320	10,019	311	125,009	661	135,028	219	8,403	314	114,349	533	122,752		
Italian	13	10,214	49	60,267	62	70,481	9	5,390	51	63,221	60	68,611		
Austro-Hungarian	_	_	40	43,165	40	43,165	_	-	38	41,730	38	41,730		
Greek	_		51	74,048	51	74,048	_	_	49	72,352	49	72,352		
Bulgarian	_	_	2	2,328	2	2,328	-	-	1	1,164	1	1,164		
Roumanian	_		4	5,733	-1	5,733	_	_	4	5,729	4	5,729		
Uruguavan	_	_	3	3,783	3	3,783	_	_	3	3,783	3	3,783		
TOTAL	594	53,290	3,003	3,843,333	3,597	3,896,623	453	42,549	2,934	3,829,897	3,387	3,872,446		

760 GIBRALTAR.

No. 10.—Number and Tonnage of British and Foreign Vessels Entered and Cleared from and to Each Country, with Cargoes and in Ballast, during the Year 1903.

		WITH C				•	LLAST.			CARGOES .	AND IN I	Ballast.		
COUNTRIES FROM AND TO WHICH ENTERED AND CLEARED.	Brr	TISH.	For	EIGN.	BRIT	risit.	For	EIGN.	BRI	TISH.	For	EIGN.		
	Vessels.	Tons.	Vessels.	Tons.	Vessels.	Tons.	Vessels.	Tons.	Vessels.	Tons.	Vessels.	Tons.		
,						ENT	ERED.							
United Kingdom	561	841,589	102	60,246	10	6,404	6	6,467	571	847,993	108	66,713		
British Possessions : Malta	10	14,267	1	2,387		! <b>–</b>	ļ _	_	10	14,267	1	2,397		
West Const of Africa	1	3,705	3	2,847		l –	l _	_	4	3,705	3	2,847		
Mauritius	1	2,378	_	_	_	! ! —	_	_	,	2,378	_			
India	90	284,798	2	2,912	_	_	_	_	90	284,798	2	2,942		
Australian Com- } monwealth	57	201,883	<u> </u>	_	_	l _	_	_	57	201,883	_	_		
Christmas Island	1	2,303		_	_	_	_	_	1	2,303	_	_		
Dominion of t	_	_	1	535	_	_	_		_	_	1	535		
Newfoundland	53	6,918	14	2,192	_	_	_	_	53	6,918	14	2,192		
Trinidad	1	1,966	_	-	_	_	_	_	1	1,966	_	_		
Foreign Countries : Russia	291	423,254	03	65,180			1	237	291	423,254	51	65,417		
Sweden and Norway			14	9,621		_	1	231		120,201	15	9,643		
Denmark		_	3	1,061	_		2	418			5	1,482		
Germany	_	_	50	130,897					l _	_	50	130,897		
Holland	1	4,802	16	13,582			2	61	1	4,802	18	13,613		
Belgium	2	806	13	13,262				_	2	806	13	13,262		
17	15	20,581	98	86,788	_	674	3	200	17	21,255	101	86,988		
Portugal	8	7,395	30	4,742			3	2,763	8	7,395	33	7,505		
Spain	105	81,779	624	192,683	39	16,829	160	16,936	114	98,608	784	209,619		
Italy	52	84,055	98	156,710	8	2,947	. 6	7,671	60	87,002	104	164,381		
Austria - Hungary	10	20,742	21	20,407	1	2,321	_		11	23,063	21	20,407		
Greece	19	25,130	13	9,920	2	208	2	2,414	21	25,338	15	12,334		
Bulgaria	2	3,227		5,520	~	_	_ "		2	3,227		_		
Roumania	139	197,172	39	56,501				_	139	197,172	39	56,501		
Turkey	26	34,561	6	5,174	_	_	_	_	28	34,561	6	5,174		
Egypt	31	69,785	6	8,365	_	_	_	_	31	69,785	6	8,363		
Tripoli	12	12,343	5	4,504	_	_		_	12	12,343	5	4,504		
Tunis	8	8,276	2	1,732	_	_	_	_	8	8,276	2	1,732		
Morocco	320	60,331	125	75,164	33	2,350	8	3,223	353	62,681	133	78,387		
"Persian Gulf"	2	3,394				_,	_ `	_,	2	3,394	_	_		
Japan	2	8,362	26	120,849		_	_		2	8,362	26	120,849		
United States	56	163,286	53	170,160	_	_	3	4,512	56	163,286	56	174,672		
Mexico	_		1	338		_	_	_	_	_	1	358		
Brazil	_	_	5	1,742	_	_		_		_	5	1,742		
Ohili	1	2,256	2	3,450	_	_	_	_	1	2,256	2	3,450		
Argentine Republic	2	4,636	_	_	_	_	_	_	2	4,636	_	_		
TOTALS OF BRITISH   AND OF FOREIGN		2,595,980	1,423	1,223,984	95	31,733	197	44,926		2,627,713	1,620	1,268,910		
( Vessels	·		,305	اــــــــــــــــــــــــــــــــــــ			292				3,697			
TOTAL { Tons		3,819					,659				6,623			
,			,				, <u>.</u>			-,••	<u>'</u>			

•

GIBRALTAR.

Yo. 10.—Number and Tonnage of British and Foreign Vessels Entered and Cleared from and to each Country, with Cargoes and in Ballast, during the Year 1903—continued.

		WITH CA	ARGOES.			In Ba	LLAST.		With	Cargoes*.	AND IN B	ALLAST
COUNTRIES FROM AND TO WHICH ENTERED AND CLEARED.	Bri	TISH.	Fore	IGN.	BRIT	usu.	Fore	ign.	Bri	TISH,	For	eign.
AND CHARLES	Vessels.	Tons.	Vessels.	Tons.	Vessels.	Tons.	Vessels.	Tons.	Vessels.	Tons.	Vessels.	Tons.
			·	,	,	CLE	ARED.			···	"'	
United Kingdom	699	1,198,581	151	160,989	10	12,638	3	3,119	709	1,211,219	157	161,138
British Possessions :			.01	ĺ		12,000	"					101,100
Malta	22	31,429	ı,	761	-	<b>-</b> i	1	3,014	22	31,429	2	3,778
Cyprus West Coast of Africa	1	901	_	_	_	_	_		1	901	_	_
Aden	1 2	1,788 3,589	_ `			_	_	_	2	1,788 3,589		_
India	40	148,334	_	_	1	369		_	11	148,703		_
Straits Settlements	1	2,750	_	_	^	_		_	1	2,750	_	_
Hong Kong	2	2,699	_		_	_	_	_	2	2,699	_	_
Australian Com-   monwealth	51	190,851	_		1	112	_ !	-	52	190,963	-	_
New Zealand Dominion of !	2	1,789	-	_	1	184	-	-	3	1,973	-	
Canada } Newfoundland	3 3	3,450 365	_ '	1,183	- 1	82	- 1	- 80	3	3,450 417	1	1,183 80
St. Vincent	_	_			1	2,110	_	_	1	2,110	_	
Foreign Countries :			,			·						
Russia Sweden and l	1 10	1,815 15,725	13	5,791 11,434	2	3,881 466	6	5,938	3 11	5,696 16,191	10 13	11,729 11,434
Norway ( Denmark	2	2,611	18	12,182	_ '	-	_	_	2	2,641	18	12,182
Germany	31	19,315	18	107,268	_	_	1	2,258	31	49,315	49	109,526
Holland	33	51,221	47	40,726	_	_	2	71	33	54,221	19	40,797
Belgium	31	55,315	37	61,734	_	_	-	_	31	55,315	37	61,734
France	41	55,722	101	83,406	7	9,101	12	10,503	48	64,823	113	93,909
Portugal	14	12,263	37	26,029	14	13,197	18	5,327	28	25,460	55	31,356
Spain	\$2	48,328	391	131,816	145	80,743	211	16,562	227	129,071	603	178,408
Italy	91	161,373	83	175,699	5	7,703	9	5,735	99	169,076	92	181,434
Austria-Hungary	7	21,556	6	1,518	_	_	-		7	21,556	6	4,518
Greece	8	7,071	1	1,619	3	2,900	1	278	11	9,971	5	1,897
Roumania	, 1	1,107	- '	_	-	-	-		1	1,107	_	_
Turkey	26	33,292	2	3,479	3	3,178	-		29	36,470	2	3,479
Egypt	73	134,534	-		-	-	1	209	73	134,534	1	209
Morocco	368	109,200	118	68,464	42	7,297	27	3,036	410	116,197	115	71,500
China	2	2,700	_ `	_		-	-	-	2	2,700	_	-
Japan	1	2,616	24	110,002	-	-	1	24	1	2,616	25	110,026
United States	47	118,196	38	117,209	-	-	5	9,167	47	118,196	43	126,376
Haiti	-	_	-	-	_	_	1	192	-	_	1	192
Mexico	-		1	391	-	_	1	266	-	_	2	657
Uruguay	! -		1 1	1,240	-	-	-	_	-	i –	1	1,210
Argentine Republic	1	1,763	10	24,660	-	-	-	_	1	1,763	10	21,660
"To Sea "	7	3,758		_	<u>  -</u> .				7	3,758		
TOTALS OF BRITISH (	1,707	2,482,013	1,142	1,150,633	237	143,961	301	95,809	1,914	2,626,001	1,443	1,246,442
Vessels		9	1849				538		3,387			
TOTAL Tons		3,632	,676			239	,770		3,872,446			

762 GIBRALTÀR.

No. 11.—QUANTITIES of WINE, SPIRITS, MALT LIQUORS, and TOBACCO IMPORTED and EXPORTED during the Year 1903.

			Artici	LES.		IMPORTS.	EXPORTS.		
Wine							(ialls,	179,489	17,479
Spirits : Rum Gin Brandy Cordials	···	•••					Galls.	5,965 20,947 58,864 1,090	1,799 11,044 38,197 456
	Тот	ΛL			•••	•••	17	86,866	51,496
Malt Lique	ors	•••	•••	•••	•••		Galls,	812,800	Not stated.
Tobacco						•••	Llız.	3,126,022	2,512,721

Note.-No further official returns relating to Imports and Exports at Gibraltar are available.

No. 12.—RATES and AMOUNT of CUSTOMS DUTIES LEVIED on DUTIABLE ARTICLES IMPORTED during the Year 1903.

ARTICLES.	RATES OF DUTY AMOUNT PAID LEVIES DURING THE YEAR 1903. THE TREASURY.
IMPORT DUTIES. Wine:	z, d, £
	$Doz. \qquad \begin{array}{c c} x. & d. \\ 1 & 0 \\ \end{array} \qquad \begin{array}{c c} \mathcal{L} \\ 2,693 \\ \end{array}$
Other per	Gall. 0 4
Spirits per Proof	Gall, 4 0
Liqueurs and Cordials $\dots \dots per$	Fall. 4 0
Malt Liquors per	Fall. 0 01 1,772
Tobacco pe	· Lb. 0 2 21,180
TOTAL AMOUNT O INTO THE TREA	· IMPORT DUTIES PAID   32,887

No. 13.—Amount Deposited in and withdrawn from the Government Savings Bank in each of the Years 1901, 1902, and 1903, with the Number of Depositors and Amount standing to their Credit at the end of those Years.

				AMOUNT.									
	YEARS.		Number of Depositors at END OF YEAR,	Deposited.	Withdrawn.	Standing to Credit of Depositors at end of Year, including Interest credited.							
1901		•	3,578	£ 28,484	Pesetus 458,612	Pesetus 2,333,078							
1902			3,496	30,940	Pesetas 440,613	Pesetas 1,937,584 £ 51,342							
1903			3,683	35,698	Pesetas 3\$0,333	Pesetas 1,594,347							

Note.—Under the Currency Order in Council, 1898, British sterling became legal tender in Gibraltar from 1st October, 1898, and the Savings Bank was closed to further deposits in Spanish currency.

### GIBRALTAR.

No. 14.—ESTIMATED NUMBER of LETTERS, &c., dealt with in each of the Years 1901, 1902, and 1903.

Delivery,	YEARS.	LETTERS, POST CARDS, AND REGISTERED ARTICLES.	Newspapers.	BOOK PACKETS AND SAMPLES.	Parcels.	Telegrams.
Internal {	1901 1902 1903	No. 89,882 112,914 83,382	No. 5,421 3,666 1,152	No.	No. 	No
External (from and to places abroad)	1901 1902 1903	2,022,577 2,200,140 1,817,184	606,463 626,028 566,879	116,727 83,668 69,498	28,405 28,385 30,239	6,950 (a)
Тотаь {	1901 1902 1903	2,112,459 2,313,081 1,900,566	611,881 629,694 568,031	116,727 83,668 69,498	28,405 28,385 30,239	6,950 (a)

Note.—There were 2 Post Offices open in Gibraltar, having 9 agencies in Morocco, in each of the above-mentioned years.

(a) The working of the Government Telegraphs was undertaken by the Eastern Telegraph Company as from January 1st, 1902.

TELEGRAPHS.—The "Eastern Telegraph Company" connects Gibraltar, with Cadiz, Lisbon, Malta, Tangier, and Porthearne (England).

No. 15.—NUMBER of MONEY ORDER OFFICES, and AMOUNT of MONEY and POSTAL ORDER TRANSACTIONS between the COLONY and PLACES ABROAD, in each of the Years 1901, 1902, and 1903.

,	NUMBER OF MONEY ORDER OFFICES	AMOUNT OF MONEY	AND POSTAL ORDERS.
YEARS.	(INCLUDING AGENCY AT TANGIER).	Issued.	Paid.
1901	3	£ 32,957	£ 10,116
1902	3	33,666	8,920
1903	3	36,778	10,216

No. 16.—Average Prices of various Articles of Use or Consumption in each of the Years 1902 and 1903.

				Α	VE	RAG)	Pat	CES			1			4	\VI:	RAG	r Pri	CF2	3.
	ARTI	CLES	•	1	902			190:	١.		Anti	сыз	• '		190:	2.		190:	3.
Wheaten 1	Flour	•••		} per		0 rrel	per		0 k of	Cheese			per Lb.			d. 9	£	0	d. 9
				( of	196	lbs.	14	0 11	18.	Beef	•••	•••	,,	0	0	8	0	0	7
Wheat			{   per   }	٥	9		٥	a	6	Mutton	•••	•••	*** 17	ø	0	6	0	0	6
и пеас	•••	•••	Bushei (	۱ "	Ü	Ü	ľ	3	Ü	Pork		•••	,,	0	0	10	0	0	9
Wheaten	Bread		per Lb.	0	0	13	0	0	13	Rice			,,	0	0	1 1	0	0	1
Horned C	attle		Each	8	0	0	9	0	0	Coffee	•••		,,	0	1	Q	0	ì	0
llorses			,,	14	0	O	15	0	Ų	Tea		•••	,	0	1	4	0	1	3
Sheep	•••		,,	U	18	0	1	0	0	Sugar			,,	0	U	2	0	0	2
Goats			,,	1	o	U	1	5	0	Salt			,,	0	0	1	0	0	1
Swine		•••	,,	2	10	0	2	17	0	Wine (Cor	untry)	•••	per Gall.	0	1	G	0	1	G
Milk	•••		per Quart	0	0	6	. 0	0	5	Brandy	•••	•••	per Bottle	0	4	6	0	4	6
Butter:							1			Beer			per Quart	0	0	6	0	0	6
Fresh Salt		•••	per Lb. "	0	1	8 0	0	1	8	Tobacco		•••	par Cwt.	2	17	0	2	16	0

Note.—There are no returns for the year 1901.

No. 17.—AVERAGE RATES of WAGES PAID for VARIOUS DESCRIPTIONS of LABOUR in each of the Years 1901, 1902, and 1903.

		Dre	(DIDM)	ions o	n Lun	OMB			Avei	RAGE RATES OF W	AGES.
		DES	ORIFI	IONS O	r IJAB	oon.			1901.	1902.	1903.
									Pesetas.	Pesetas.	Pesetas.
Prædial	•••	•••		•••						l No Prædial Labour	
Domestic		•••	•••	•••				per Annum	756	756	756
Trades		•••					•••	per Day	5	5	5

Note.—The rate of exchange varied from 32.7 to 33.9 pesetas to the £ sterling in 1903.

No. 18.—Abstract of Meteorological Observations taken at Gibraltar (53 feet above sea level) in each of the Years 1902 and 1903.

			Temperat	URE OF TH	E AIR IN T	he Sh <b>ade</b> .			IDITY		
Months,			1902.			1903.		Saturatio	nplete = 100).	RAIN	FALL.
		Absolute Maximum.	Absolute Minimum.	Mean.	Absolute Maximum.	Absolute Minimum.	Mean.	1902.	1903.	1902.	1903.
January	•••	Deg. Fah.	Deg. Fah. 40	Deg. Fah. 563	Deg. Fah. 67	Deg. Fah. 40	Deg. Fah. 55'6	Per Cent. 74	Per Cent.	Inches. 0.03	Inches. 5.65
February	•••	71	34	57.0	71	42	57.3	77	73	10.54	0.02
March	•••	74	55	60.2	73	44	59.8	70	72	4.61	2.25
April	•••	75	51	64·1	74	46	62.1	76	69	4.07	1.94
Мау	•••	77	49	66•6	77	49	65.2	64	69	2.10	1.27
June	•••	84	50	71.8	85	51	70.6	61	59	0.67	0.46
July	•••	88	- 58	76.8	90	58	78.0	64	65	0.60	0.00
August	•••	96	60	79·1	90	61	77·S	62	67	0.42	0.00
September		86	59	73.0	86	56	72.9	69	70	0.98	0.24
October	•••	78	51	66.4	82	48	68-6	71	70	2.55	1.72
November		75	46	61.0	77	44	61.5 .	80	78	7.85	4.01
December	•••	67	43	56.8	69	39	53.4	79	81	4.65	8.84
FOR THE YE	AR	96	34	65.8	90	39	65.8	71	70	39.07	26:40

⁽a) The figures given represent the mean of observations taken at 9 a.m. and 3 p.m.

(INCLUDING GOZO AND COMINO).

No. 1.—AREA, and POPULATION of each SEX according to the Census taken in each of the Years 1891 and 1901.

AREA.	Civil: Maltese			Males.	Females.	TOTAL.	Males.	Females.	TOTAL.
					1 1			2 0.220.00.	LULAIL
Sq. Miles. Malta 91-56 Gozo and Comino 25-80 TOTAL 117-36	Mei	gn sh and	of-War(	-	81,180 1,764 777 83,721 813 4 — — 84,538	159,960 3,354 1,723 165,037 9,336 2,576 — 508	1,173 91,994 } C	91,558 1,190 92,748 annot be given	182,379 2,363 184,742 ven.

Note.—The estimated civil population (including families of persons in military employment) on 31st March, 1904, was 197,070 persons (98,672 males, 98,398 females).

(a) Including 104 in 1891 on board Maltese vessels in the harbour of Valetta.

(b) Garrison only, the local troops being included in the civil population.

(c) Including the staff employed at the Naval Hospital.

(d) Exclusive of Military and Shipping population.

No. 2.—Number of Births, Deaths, and Marriages during the Year ended 31st December, 1901, and in each of the Years ended 31st March, 1903 and 1904.

Vuina		Births.			DEATHS.		Managana
YEARS.	Males.	Females.	TOTAL.	Males.	Females.	Total.	Marriages.
1901 1902–3 1903–4	 3,984 3,948		7,140 7,480 7,425	 2,488 2,470		4,677 4,840 4,819	1,226 1,536 1,408

Note.—These figures include families of persons in military employment.

No. 3.—Number of Public Primary, Secondary and Night and Private Schools, and Number of Scholars on the Rolls of such Schools in each of the Years 1901, 1902, and 1903.

							Numb	ER OF	Schor	ARS ON	тне R	olls.		
Years.		ABER O	F SCHO	ols.		PRIMA Schools			SECONI		t Night Schools (Males).		PRIVA SCHOOLS	
	Primary.	Secondary	Night.	Private.	Males.	Females.	TOTAL.	Males.	Females.	TOTAL.	At Night (Mal	Males.	Females.	Total.
1901	115	2	32	127	7,009	7,432	14,441	29	140	169	1,813	2,004	1,902	3,906
1902	118	2 2	33 33	115	7,107 7,950	7,179	14,286 15,889	48 46	167 173	215 219	1,797 2,017	1,973 2,197	1,846 2,145	3,819 4,342

Note.-There is also an University, a Lyceum (for intermediate instruction), and a Technical and Manual School in the Colony.

No. 4.—Number of Persons Apprehended or Summoned, Convicted, and Acquitted during the Year ended 31st December, 1901, and in each of the Years ended 31st March, 1903 and 1904.

NUMBER OF PERSO	ons Ai	PREHE	NDED	or Summon	ŒD			$\dots \begin{cases} 1901 \\ 1902 - 3 \\ 1903 - 4 \end{cases}$	11,536 15,722 17,523
			-		Nu	MBER OF PER	sons Convic	TED.	Number
	-			YEARS.	For Offences against Property.	For Offences against the Person.	For other Offences.	TOTAL.	OF PERSONS ACQUITTED OR DISCHARGED
In Inferior Courts	•••		{	1901 1902-3 1903-4	607 210 368	904 619 804	9,045 13,629 14,842	10,556 14,458 16,014	792 1,078 1,288
In Superior Courts	•••	•••	{	1901 1902–3 1903–4	32 32 30	59 69 59	41 35 45	132 136 134	56 50 87

No. 5.—Total Gross Amount of the Public Revenue and Expenditure during the Year ended 31st December, 1901, and in each of the Years ended 31st March, 1903 and 1904.

						1901.	1903.	1904.
						Year ended 31st December.		ided 31st
REVENUE			•••			£ 385,698	£ 445,065	£ 464,591
Expenditure (a)	•••	•••	•••	•••	•••	394,122	439,080	411,358

Note.—The financial year was changed from December to March in 1902.

(a) Exclusive of expenditure on public works from the Government Immovable Property Account Fund (see Note (d) to Table, No. 6), amounting to £387 in 1901, £482 in 1902-3, and £1,192 in 1903-4.

No. 6.—Gross Amount of the various Branches of the Public Revenue and Expenditure during the Year ended 31st March, 1904.

Branches of Revenue.	Gross Amount.	BRANCHES OF EXPENDITURE.	GROSS AMOUNT.
Customs :	£	From General Revenue.	£
Import Duties	274,252	The Governor and Legislature	5,174
Tonnage Dues	6,610	Lieutenant - Governor, Receiver	•
Store Rents	1,790	General, Audit	9,977
Sale of Revenue Stamps	4,467	Customs	11 770
Quarantine Dues	1,224	Port and Marine	11,573
Water Supply	17,676	Railway	8,956
Electric Lighting	17,121	Judicial	21,238
Land Revenue	13,035	Police	45,489
Rents (exclusive of Lands) Licences:	28,165	Prisons	4,251
Win 2 Suitate	3.882	Ecclesiastical	818
041	3,862 880	Education (including Public Libraries)	34,598
Dook Office	19,624	Post Office	16,277
Railway Receipts	9,273	Hospitals and Charitable Institutions	57,507
Fines and Forfeitures	3,076	Public Health Department	13,276
Profit on Savings Bank transactions	5,702	Pensions	17,649
Interest on Advances and Invest-	•	Public Works: Superintendent of Works Depart-	
ments	24,671	• • •	7,084
Rent derived from property of the		Water Works and Electric Lighting	32,255
Monte di Pietà and various Pious }	(a) 4,100	Annually Recurrent Works	57,299
Foundations )	• • •	Other extraordinary expenditure (b)	7090
Fees and Reimbursements:		Burthens on Property (a)	
Charitable Institutions (Hospital)	3,606	Interest and Reserve Funds	20,839
and Asylum expenses, &c.)	•	Printing	1,336
Savings Bank (refunds and rent)	452	Contribution to Military Expenditure	
Monte di Pietà (refunds)	1,497	Expenditure chargeable to Malta	•
Court Fees	5,008	Revenue and General Purposes	5,237
Public Health Department Other Miscellaneous receipts	4,882	Order in Council, 1901 J	
Other Miscellaneous receipts	13,598	Miscellaneous (e)	28,435
TOTAL	464,591	TOTAL	411,358
101AL	******	).	***,0
		From Government Immorable Property	<del></del>
1		Account Fund. (d)	
		Railway and other Public Works	1,192

Note.—There are, it is stated, no Government taxes in Malta.

(a) Mainly charges on property belonging to the Jesuits and St. Paul's Grotto, and also sundry allowances to officiating priests at Government chapels and to convents.

(b) Inclusive of Expenditure on public works chargeable to the general Reserve Fund.

(c) No further details are available.

(d) A Fund created under Ordinance V. of 1891 from the proceeds of the sale of public buildings. The amounts realised were to be invested in the British 3% Consols. The Ordinance authorises the sale of the stock for the purpose of providing funds for the erection of schools, police stations, &c., provided the works would, if rented, yield a larger profit than the rate of interest on the money so invested in Consols.

No. 7.—TOTAL AMOUNT of PUBLIC DEBT outstanding at the end of the Year 1901, and on 31st March in each of the Years 1903 and 1904, with the RATE of INTEREST payable thereon.

1		AMOUNT OF	F PUBLIC DEBT OUTS	STANDING.		
	RATE OF INTEREST.	On 31st December.	On 31st	st March.		
		1901.	1903.	1904.		
	Per Cent.	£	£	£		
1	$2\frac{1}{2}$	79,168	79,168	79,168		

No. 8.—NUMBER and TONNAGE of BRITISH and FOREIGN VESSELS ENTERED and CLEARED during the Year ended 31st December, 1901, and in each of the Years ended 31st March, 1903 and 1904.

				ENT	ERED.					CLE.	ARED.		
YEARS.		Brr	тізн.	For	EIGN.	То	TAL.	Bri	TISH.	For	EIGN.	To	TAL,
		Vessels.	Tons.	Vessels.	Tons.	Vessels.	Tons.	Vessels.	Tons.	Vessels.	Tons.	Vessels.	Tons.
1901		1,542	2,455,617	2,368	1,078,086	3,910	3,533,703	1,546	2,458,127	2,384	1,084,525	3,930	3,542,652
1902-3		1,401	2,399,210	2,296	1,130,993	3,697	3,530,208	1,397	2,401,421	2,305	1,128,685	3,702	3,530,106
1903-4		1,371	2,469,823	2,254	1,124,151	3,625	3,594,274	1,370	2,467,318	2,237	1,123,676	3,607	3,590,994

No. 9.—Number and Tonnage of Sailing and Steam Vessels of each Nation Entered and Cleared during the Year ended 31st March, 1904.

					ENTI	ERED.					CLEA	RED.		
NATIONA OF VESS	LITY ELS.		SAIL	ING.	STI	EAM.	To	ral.	SAII	JNG.	ST	EAM.	То	TAL,
			Vessels.	Tons.	Vessels.	Tons.	Vessels.	Tons.	Vessels.	Tons.	Vessels.	Tons.	Vessels.	Tons.
British : United Kir Maltese	ngdo:	m	2 31	\$04 4,555	1,299 36	2,446,683 17,781	1,301 70	2,447,487 22,336	2 34	801 4,555	1,297 37	2,143,361 18,595	1,299 71	2,444,168 23,150
Russian .	•••		1	201	, 3	4,030	4	4,231	1	201	3	4,030	4	4,231
Swedish .	•••		_	_	3	4,611	3	4,611	_	_	3	4,611	3	4,611
Norwegian .			-	-	36	59,098	36	59,098	_	_	35	57,922	35	57,922
Danish .	•••		_		5	5,572	5	5,572	_	_	5	5,572	5	5,572
German .			_	- ;	228	311,917	228	311,917	-	_	228	311,917	228	311,917
Dutch .			_	_ :	38	34,381	38	34,381		_	37	33,338	37	33,338
Belgian			_	-	21	26,605	21	26,605	-	-	22	27,932	22	27,932
French .			_	_	58	45,495	58	45,495	_	- 1	58	45,495	58	45,495
Spanish .			3	252	6	5,169	9	5,421	5	390	7	6,402	12	6,792
Italian .			944	42,229	171	173,018	1,115	215,217	932	40,237	172	174,249	1,104	214,486
Austro-Hung	garia	n			476	324,279	476	321,279	_	_	476	324,279	476	324,279
Greek			146	11,989	23	29,203	169	41,192	133	10,976	23	29,203	156	40,179
Bulgarian.			-	_	1	1,164	1	1,164		_	1	1,164	1	1,164
Montenegrin	1		-10-	1,542	-		10	1,542	9	1,412	<b> </b>	-	9	1,412
Roumanian .			_		1	1,452	1	1,452	_	-	1	1,452	1	1,452
Turkish			56	5,034	8	2,601	64	7,638	62	5,680	8	2,608	70	8,288
Tunisian .			15	784	_	_	15	784	15	784	_	-	15	784
Japanese .			_		1	3,822	1	3,822		-	1	3,822	1	3,822
Тотя	AL.		1,211	67,390	2,414	3,526,984	3,625	3,594,274	1,193	65,039	2,414	3,525,955	3,607	3,590,994

No. 10.—Number and Tonnage of British and Foreign Vessels Entered and Cleared from and to each Country, with Cargoes and in Ballast, during the Year ended 31st March, 1904.

		WITH C	ARGOES.			In Ba	LLAST.		WITH	Cargoes	AND IN	BALLAS
COUNTRIES FROM AND TO WHICH ENTERED	Bri	тіѕн.	For	EIGN.	Bri	rish.	For	EIGN.	Bri	TISH.	For	REIGN.
AND CLEARED.	Vessels.	Tons.	Vessels.	Tons.	Vessels.	Tons.	Vessels.	Tons.	Vessels.	Tons.	Vessels.	Tons
						ENTE	ERED.					-
United Kingdom	487	866 174	44	66,525	5	3,589	4	419	492	869,763	48	66,9
British Possessions :												
India, viâ Suez } Canal }	223	592,660	1	1,757	-	_	_	_	223	592,660	1	1,78
Australia, viâ }	4	9,058	_	-			_	_	4	9,058	_	_
Other (a)	14	19,446	1	929	4	909	1	24	18	20,355	2	95
Foreign Countries:			i									
Russia	209	417,682	63	79,166	-		1	237	209	417,682	64	79,40
Norway	_	<u> </u>	4	6,269		_	_	_	_	_		6,26
Germany	2	3,641	32	47,521	_		_		2	3,641	32	47,55
Holland		_	31	27,526	_			_	_	_	31	27,55
Java, viâ Suez Canal	1	2,502	_	_	_	_	_	_	1	2,502		
Belgium	3	3,211	31	42,852	_	_		_	3	3,211	31	1
France	1	1,193	16	14,165	2	4,175	5	3,803	3	5,368	21	12,83
Algeria	6	9,485	25	21,516	1	2,107	2	9,211	7	11,592	27	17,96
Portugal	1	1,220	2	2,647	1	1,220		-,	2	2,440	21	30,75
Spain	4	2,230	8	4,108	_		2	1,601	4	2,230	10	2,61
Italy	23	9,798	1,371	360,625	9	4,306	18	10,953	32	14,104	1,389	5,70
Austria-Ilungary	3	1,310	26	15,470	1	2,838	1	2,183	4	4,148	27	371,57
Greeco	26	27,936	152	68,715	9	7,586	12	662	35	35,522	164	17,65
Danube	54	81,307	17	25,327	_			_	54	\$4,307	104	69,37
Turkey	121	159,692	130	80,226	3	1,243	1 :	1,560	124	160,935	131	25,32
Egypt	89	139,270	25	31,496	1	1,966	_ !		90	141,236	25	81,18 31,19
Barbary (includ-) ing Tunis and Morceco)	31	32,588	198	154,965	2	210	11	1,958	33	32,748	209	156,923
China	4	8,358	_	_	_	_			4	8,358		_
Japan, viâ Suez }	1	2,100	_	_	_	_	_ :	_	1	2,100	_	_
Manila	_	_	1	2,104	_	_	_ '	_	_	_	1	2,104
United States	26	45,863	18	37,931	-	_	-	_	26	45,863	18	2,101 37,931
TOTALS OF BRITISH } AND OF FOREIGN	1,333	2,439,674	2,196	1,691,840	38	30,149	58	32,611	1,371		2,254	1,124,451
TOTAL { Vessels { Tons		3,531	,529 ,514			62,7	96 760		<u></u>	3,694,2	525 274	<del></del>

⁽a) Further details cannot be given.



No. 10.—Number and Tonnage of British and Foreign Vessels Entered and Cleared from and to Each Country, with Cargoes and in Ballast, during the Year ended 31st March, 1904—continued.

		WITH C	ARGOES.			In Ba	LLAST.		With	CARGOES A	AND IN B	ALLAST.
COUNTRIES FROM AND TO WHICH ENTERED	Bri	rish.	For	EIGN.	BRIT	rish,	For	eign.	Bri	rish.	For	EIGN.
AND CLEARED.	Vessels.	Tons.	Vessels.	Tons.	Vessels.	Tons.	Vessels.	Tons.	Vessels.	Tons.	Vessels.	Tons.
-						. CLEA	RED.			,		
United Kingdom	469	981,694	23	35,836	14	13,162	_		483	994,856	23	35,836
British Possessions:												
India, viâ Suez ( Canal )	87	229,860	5	14,113	2	1,473		-	89	230,833	5	14,113
Australia, viâ l Suez Canal	-		_	_	1	184	_	_	1	184	_	-
Other (a)	33	43,444	6	5,904	1	554	_	-	34	43,998	6	5,904
Foreign Countries :							<u>.</u>			,	]	
Russia	12	20,055	5	9,519	32	54,251	17	16,513	44	71,309	22	26,032
Sweden	1	1,090	<u>.</u> —	_	_	_	-		1	1,090	!	-
Norway	11	18,163	5	8,006	_	-	-	-	. 11	18,163	5	8,006
Denmark	8	13,038	2	2,874	_	_	: - '	_	8	13,038	2	2,874
Germany	21	44,092	51	74,223	- 1	_	-		21	44,092	51	74,223
Holland	32	63,519	-12	59,917	-	-	-		32	63,519	42	59,917
Belgium	62	109,967	23	33,805	- 1	_			62	109,967	23	33,805
France	47	102,876	11	11,298	3	2,280	-		50	105,156	11	11,298
Algeria	5	8,784	6	6,007	-		2	150	5	8,781	8	6,157
Portugal	4	4,798	1	1,203	-				4	4,798	1	1,203
Spain	7	9,914	9	9,967	11	12,892	4	289	18	22,806	13	10,256
Italy	24	31,063	716	337,121	26	9,720	722	38,587	50	43,783	1,438	375,708
Austria-Hungary	2	2,327	4	4,672	5	1,876	. 1	95	7	4,203	5	4,767
Greece	70	91,166	106	115,323	-13	7,701	70	19,204	83	98,867	176	134,527
Danube	-	_	. 1	1,752	8	11,666	3	4,793	s	11,666	4	6,545
Turkey	25	27,114	. 69	76,917	104	133,202	63	18,286	129	160,316	132	95,203
Egypt	170	294,619	25	34,250	6	3,601	2	6,569	176	298,220	27	40,819
Barbary (including Tunis and Morocco)	1	3,501	202	134,718	9	5,680	22	3,319	13	9,181	224	138,037
China	26	72,321	10	20,811	_		,	_	26	72,321	10	20,814
Japan (viâ Suez }	4	9,323	1	1,926	_	_	1	24	4	9,323	2	1,950
Manila (via Suez ) Canal)	2	4,927	3	7,973	-	_	ľ –	_	2	4,927	3	7,973
United States	7	16,410	2	3,072	2	2,503	2	4,637	9	15,918	4	7,709
TOTALS OF BRITISH AND OF FOREIGN	1,133	2,206,565	1,328	1,011,210	237	260,753	909	112,466	1,370	2,467,318	2,237	1,123,676
Total { Vessels Tons			2,461 7,775	,			,146 ,219		3,607 3,590,994			

Note:—Valetta is the only Port of Entry and Clearance within the Colony.

(a) Further details cannot be given.

2 B

21405---1

No. 11.—VALUE of IMPORTS of ARTICLES subject to IMPORT DUTIES, and of the RE-EXPORTS of such ARTICLES, during the Year ended 31st December, 1901, and in each of the Years ended 31st March, 1903 and 1904.

-		٠	1901.	1903.		1904.
			Year ended 31st December.	Years en	ded :	31st March.
	-Imports-of Dutiable Articles		£ 1,299,309	£ 1,261,650	;	£ 1,318,430
	REEXPORTS		81,153	120,233		123,776

Note.—The figures given in this and the following table for Imports and Exports refer to articles subject to Import duty, imported and actually landed in the island, and to re-exports of such articles. No returns are available showing exports of the domestic produce or manufactures of Malta, but potatoes, onions, cumin seed, and oranges constitute the chief articles of such produce.

No. 12.—VALUE of IMPORTS of ARTICLES subject to IMPORT DUTIES and of RE-EXPORTS of such ARTICLES from and to EACH COUNTRY during the Year ended 31st March, 1904.

Co	UNTRIE	۶.				IMPORTS OF DUTIABLE ARTICLES.	RE-EXPORTS.
United Kingdom						£ 292,483	£ 514
British Possessions : Gibraltar						21	134
Cape Colony					·	8	_
India			•••			218	198
Australia					'	35,527	-
Cyprus						10	182
H.M. Ships					•••	457	18,990
TOTAL BI	RITISH	Posse	:88101	NS.	;	36,211	19,501
TOTAL BI	RITISH	Емрі	кE			328,721	20,018
					1		
Foreign Countries : Russia			. <b></b> ·	•••		238,452	785
Germany			•••	•••		9,737	405
Holland and Belg	gium .		•••			10,688	824
France						19,984	11,723
Algiers				•••		1,076	_
Spain		••	•••	•••		17,700	6
Italy				•••		157,483	3,102
Austria-Hungary	·					111,275	253
Greece				•••	•••	56,676	1,180
Turkey						147,170	4,219
Roumania						10,671	112
Egypt	•••	•••				468	9,019
Barbary						99,364	64,466
Tunis	•••					35,227	7,511
America	•••					73,735	153
TOTAL E	OREIGN	Cov	NTRI	ES		989,706	103,758
TOTAL			•••		•••	1,318,430	123,776

Note.—No returns exist relating to the Imports of duty-free articles, nor are any figures available showing the Export of articles of "Domestic Produce.

MAETA.

No. 13.—QUANTITIES and VALUE of the SEVERAL DUTIABLE ARTICLES IMPORTED and QUANTITIES and VALUE of such Articles RE-EXPORTED during the Year ended 31st March, 1904.

DUTIABLE ARTICLES.	IMPOR DUTIABLE		Ŗe-exp	orts.
DUTIABLE ARTIONS.	Quantities.	Value.	Quantities.	Value.
:		£		£
Beef and Mutton (fresh, preserved, and Cwts.	15,978	35,819	364	814
Beer Galls.	1,829,823	120,359	94,302	5,892
Grain: Wheat	121,774	191,405	31	54
Manufactured Cuts. Other	247,237	137,124 11,550	18,608	10,420 104
Live Stock : Bullocks	23,189	214,533	- :	
. Other	-	11,211	-	981
Oils: Olive Galls,	345,285	55,310	87,615	13,630
Petroleum ,,	306,186 1,213,508	34,016 35,392	3,111 80,500	349 2,317
Potatoes Cwts.	146,764	27,189	11,912	2,096
Pulse Qrs.	56,217	90,395	766	1,148
Saggina (Broom-corn) "	11,117	11,475	-	-
Seeds Cwts.	151,281	32,043	8	2
Spirits	252,026	32,971	56,781	5,378
Sugar Cwts.	179,023	106,167	70,185	56,388
Pobacco:	]		]	
Unmanufactured ,, Cigars and Cigarettes	9,650 1,180	18,612 18,792	2,935 581	4,694 11,200
Other Manufactured (including Snuff) ,,	1,180 1,625	18,792	700	4,806
Vinegar Galls.	. 15,095	475	123	1
Wine ,,	2,823,723	118,731	77,613	3,472
Тотав	_	1,318,430		123,776

Note.—No returns exist relating to the Imports of duty-free articles, nor are any figures available showing the Export of articles of "Domestic Produce."

No. 14.—RATES and AMOUNT of CUSTOMS DUTIES LEVIED on PRINCIPAL DUTIABLE ARTICLES IMPORTED during the Year ended 31st March, 1904.

PRINCIPAL DUTIABLE ARTICLES,	RATES OF DUTY LEVIED DURING THE YEAR ENDED 31ST MARCH, 1904.	Amount Received.
IMPORT DUTIES.	s. d.	£
Beef and Mutton (fresh, preserved, or frozen) per Cantar	10 0 (4)	5,112
Beer: Containing 1% or over of proof spirit per Gallon not more than 1% of proof spirit "	0 41 0 1	32,364
Grain: Wheat per Salm Manufactured per Cantar	10 0 6 0	52,516 41,383
Live Stook : Bullocke	4 0 (b) 1 0 20 0	} 15,940 746
Oils: Cotton Seed or mixture containing Cotton Seed oil per Caffico Petroleum per Gallon Other per Caffico	1 0 0 1 0 6 (c)	2,349 5,943
Potatoes per Cantar	0 10	3,512
Pulse per Salm	2 0	5,590
Seeds per Cantar	0 6	2,566

(a) Meat preserved by sait only, Free.
(b) And so in proportion for every fraction of a cantar, not inferior to one pound of 16 ounces.
(c) Linseed oil, oils used as medicine, and any oils, which being unfit for food, are intended for industrial purposes, Free.

21405 - 12 B 2

No. 14.—RATES and AMOUNT of Customs Duties Levied on Principal Dutiable Articles Imported during the Year ended 31st March, 1904—continued.

		Pri	NCIPA	ı Dur	IABI	е Ант	ICLES.			RATES OF DUTY LEVIED DURING THE YEAR ENDED 51ST MARCH, 1904.	AMOUNT RECEIVED.
	•'•		IMI	PORT D	UTIE	scont	!.			s. d.	£
Spirits	•••	•••		•••	•••	•••			per Barrel	47 6 (a)	36,373
Wine	•••		•••	•••	•••	•••	•••		11	From 3s. for wine not exceeding 261%, strength to 42s. 6d. not exceeding 401%, strength. Wine above 42% rated as spirits.	48,963
Wine in Spar Still	kling	:		• •		•••			per Gallon	3 0 1 0	
Sugar (	refined	)			•••	•••			per Rotolo	0 0.25	6,607
" (1	raw)		•••		•••			•••	7	0 0.06	_
Tobacco	, Unma	mufac	tured					•••		0 31	5,706
21	Manui Ciga Cave Snu	rs and endish ff	Cigar	ettes grohend 					per Lb. per Rotolo	lud.  Containing more than 13 lbs. of moisture, 1s. 04d.; not containing more than 13 lbs. of moisture, 1s. 34d. in 190 lbs. weight thereof.	2,978
	Cum	-	•••				A MO			EIVED ON ALL ARTICLES	274,249

No. 15.—AMOUNT DEPOSITED in and WITHDRAWN from the GOVERNMENT SAVINGS BANK in each of the Years ended 31st December, 1901 and 1902, and during the 15 months ended 31st March, 1904, with the NUMBER of DEPOSITORS and AMOUNT standing to their CREDIT at the end of each of those Periods.

	•					AMOUNT.	
	ATION (	or	YEARS.	NUMBER OF DEPOSITORS AT END OF YEAR.	Deposited.	Withdrawn,	Standing to Credit of Depositors at end of Year, including Interest credited.
Malta		J	1901 1902	6,379 6,672	£ 110,796 116,252	£ 109,213 106,300	1 £ 489,580 506,982
mana	•••	"	1903-4 / (15 months) 1	7,216	169,075	156,367	529,331
Gozo		\	1901 1902	798 889	9,313 13,094	8,016 6,598	56,913 64,470
		l l	1903-4   (15 months)	931	12,697	11,958	66,566

No. 16.—Number of Letters, Postcards, &c. dealt with during the Year ended 31st December, 1901, and in each of the Years ended 31st March, 1903 and 1904.

YE.	ARS.			_			LETTERS.	!	Post Cards.	PRINTED MATTER.	PARCELS POST
1901			Receive	l and	Despatel	ied	No. 3,575,013	,	No. 218,452	No. 2,054,689	No. 62,739
1902-3	•••	•••	"	٠,	,,	••• ;	3,278,000	•	314,860	1,199,085	73,494
1903-4	•••	•••	, )1	,,	.,		3,150,200		512,369	1,307,756	74,844

Note.—A Maltose Barrel == 93 Imperial gallons.
... Caffiso == 43
... Cantar == 175 lbs. English.
... Salm == 1 Imperial quarter.
... Rotolo == 13 lb.
(a) Fer barrel of proof spirit; no allowance for underproof.

No. 17—TELEGRAPHS AND TELEPHONES.—The telegraph system in the Island belongs to the military authorities, and is not open to the public.

The foreign cables are the exclusive property of the Eastern Telegraph Company.

The telephone service is a private enterprise; there were 611 miles of wire in use on 31st March, 1904.

No. 18.—REVENUE and WORKING EXPENSES of the GOVERNMENT RAILWAY during the Year ended 31st December, 1901, and in each of the Years ended 31st March, 1903 and 1904, with the LENGTH of LINE OPEN for TRAFFIC at the end of each of those Years.

YEARS.		LENGTH OF LINE OPEN AT THE END OF THE YEAR.	Revenue.	Working Expenses		
1901	;	Miles.	£ 8,227	£ 5,923		
1902-3		s	9,020	6,105		
1003-4		<u> </u>	9,272	6,013		
)	į		1	i		

Note.-There are no private railways in Marta.

No. 19.—EXTENT of LAND under VARIOUS KINDS of CROPS during the Year ended 31st December, 1901, and in each of the Years ended 31st March, 1903 and 1904.

-	Years.	WHEAT.	BARLEY.	Beans and other Pulse.	Potatoes.	Onions.	OTHER VEGE- TABLES.	Forage.	COTTON.	CUMIN.
MALTA {	1901 1902-3 1903-4	Acres. 7,592 7,696 7,741	Acres. 2,012 1,983 2,153	Acres. 771 981 903	Acres. 3,765 4,037 4,501	Acres. 377 367 529	Acres. 1,283 1,448 1,642	Acres. 7.489 7,693 6,910	Acres. 207 161 225	Acres. 1,491 1,082 770
Gozo {	1901	2,135	1,619	672	62	7	80	2,426	530	5
	1902-3	2,153	1,587	680	63	7	84	2,437	538	5
	1903-4	1,999	1,617	555	87	9	146	2,491	654	6
TOTAL	1901	9,727	3,661	1,443	3,827	384	1,363	9,915	737	1,496
	1902-3	9,849	3,570	1,664	4,100	374	1,532	10,130	699	1,087
	1903-4	9,740	3,770	1,458	4,591	538	1,788	9,401	879	776

Note.—No particulars of Agriculture in Comino can be given.

(a) A plant grown for its aromatic seeds yielding a yellow essential oil.

No. 20.—QUANTITIES of VARIOUS KINDS of PRODUCE raised during the Year ended 31st December, 1901, and in each of the Years ended 31st March, 1903 and 1904.

_	Years,	WHEAT.	BARLEY.	Beans.	POTATOES.	Onions.	OTHER VEGE- TABLES.	Forage.	COTTON.	CUMIN.
		Quarters.	Quarters.	Quarters.	Tons.	Tons.	Cwts.	Load of 10 Bundles,	Cwts.	Cwts.
MALTA {	1901	16,645	7,161	1,565	6,962	1.171	78,018	239,715	668	6,755
	1902-3	22,515	6,724	2,413	9,534	1,088	76,972	294,579	815	4,092
	1903-4	22,235	6,895	1,719	16,514	2,005	76,600	278,902	956	2,151
Gozo {	1901	6,526	5,873	2,003	99	6	4,319	58,287	2,460	25
	1902-8	6,426	5,634	2,010	158	17	4,773	57,104	2,527	25
	1903-4	5,723	5,149	1,122	314	23	5,062	85,667	2,755	14
TOTAL	1901	23,171	13,034	3,568	7,061	1,177	82,337	298,002	3,128	6,780
	1902-3	28,941	12,358	4,423	(b) 9,682	1,105	(b) 81,545	351,683	3,342	4,117
	1903-4	27,958	12,044	2,841	16,828	2,028	81,662	364,569	3,721	2,165

Note.—No particulars of Agriculture in Comino can be given.

(a) A plant grown for its aromatic seeds yielding a yellow essential oil.

(b) Sic in original.

2 B 3

No. 21.—NUMBER of VARIOUS KINDS of LIVE STOCK in MALTA and Gozo during the Year ended 31st December, 1901, and in each of the Years ended 31st March, 1903 and 1904.

YEARS.	Horses, Mules, And Asses.	Horned Cattle,	Ѕнеер.	GOATS.	Pigs,
	No.	No."	No.	No.	No.
1901	10,206	6,456	15,084	11,432	3,590
1902-3	10,018	7,778	16,080	16,026	4,945
1903-4	9,948	8,285	17,181	15,754	4,828

No. 22.—PRICES of VARIOUS ARTICLES of PRODUCE during the Year ended 31st December, 1901. and in each of the Years ended 31st March, 1903 and 1904.

													Pı	HCE	3 (	) F	Pĸ	opt	JCK.						
	Апт	icles	or Pr	opuc	r.				190	1.					1	903	3.	-				1	201		
						-			r e Dec		ed ber		Γ			7	ca	rs e	nded	318	t M	arci			<del></del>
Wheat					per Quarter		13					d. 2	£	z. 13	d. 4	to			d. 2	£	z. 15				s. d. 8 9
Barley			•••	•••	,,	0	16	8	17	1	0	0	0	16	s	17	1	5	0	0	17	0	,,	0 1	9 0
Beans			•••		,,	1	12	0	11	ı	13	4	1	16	0	1)	1	15	0	1	10	0	,,	1 1	5 0
Fornge				{	per Load of 1	0	2	6	17	0	3	4	0	1	1	"	0	3	4	0	1	3	,,	0	3 6
Cotton	•••			•••	per Cut.	1	ı	6	**	1	19	0	1	1	6	"	1	19	0	2	4	0	,,	2 ì	2 0
Vegetables Potatoes)		than	Onion	and	,,	0	1	s	"	0	2	G	0	1	s	"	0	2	6	0	1	8	**	0	2 6
Onions	٠	• •	•••	•••	per Ton.	0	16	8	11	I	11	3	1	5	0	,,	4	2	0	1	15	0	,,	4	5 0
Potatoes		•••	•••		,,	2	16	3	"	4	3	8	3	4	0	,,	7	10	0	4	5	0	,,	G 1	5 0
Cumin (a)		•••			per Civi.	1	0	0	17	1	5	0	1	0	0	**	1	2	G	0	18	0	"	1	1 0

⁽a) A plant grown for its aromatic seeds yielding a yellow essential oil.

No. 23.—AVERAGE PRICES of VARIOUS ARTICLES of USE or CONSUMPTION during the Year ended 31st December 1901, and in each of the Years ended 31st March, 1903 and 1904.

	PRICES OF A	Anticles or Use on Co	ONSUMPTION.
ARTICLES OF USE OR CONSUMPTION.	1901.	1903.	1904.
	Year ended 31st December.	Years ended	31st March.
Wheaten Bread	E s. d. £ s. d.  1	E s. d. E s. d.  11d.  E1 2 0  7 12 0 to 7 13 0  8 0 0 0, 8 12 0  1 6 0, 1 10 0  1 13 6, 1 19 0  2 10 0, 2 17 0  0 0 114, 0 1 2  0 1 5, 0 1 7  1 1, 1d.  0 0 10 to 0 0 11  0 0 74, 0 0 84  5d.  6d.  1s.  1d.  1d.  1d.  1d.  1d.  1d.  1	£ x. d. £ x. d.  11d.  £1 1 6 7 12 0 to 7 13 0 8 0 0 0 8 12 0 1 6 0 11 10 0 1 15 6 11 19 0 2 10 0 12 7 7 0 0 11½ 0 1 2 0 1 5 0 0 1 7 1. 1d. 0 0 10 to 0 0 0 1 0 0 7½ 0 0 8 0 0 7 0 0 0 6 0 0 6 0 0 6 0 0 6 0 0 6 0 0 6 0 0 6 1 dd. 1d. 1d. 1d. 1d. 1d. 1d. 1d. 1d. 1d.

No. 24.—AVERAGE RATES of WAGES for VARIOUS DESCRIPTIONS of LABOUR during the Year ended 31st December, 1901, and in each of the Years ended 31st March, 1903 and 1904.

							RATES OF WAGES.						
	DESC	RIPTIC	ons of	LABO	UR.		1901.	1903.	1901.				
							Year ended 31st December.	Years ended	l 31st March.				
Domestic	•••	•••	•••	•••		per Day	2d. to 2s.	2d. to 2s.	4d. to 1s. 8d.				
Prædial		•••	•••	•••	•••	",	8d. to 2s. 6d.	10d, to 2s, 6d,	1s. to 2s. 6d.				
Trades			•••	•••	•••	,,	1s. 6d. to 4s. 6d.	1s. 8d. to 4s. 4d.	2s. 4d. to 4s. 6d.				
1 rades	•••	•••	•••	•••	•••	11	1s. 6d. to 4s. 6d.	1s. 8d. to 4s. 4d.	28. 44				

No. 25.—Abstract of Meteorological Observations taken at the Valetta University (150 feet above sea level) in each of the Years 1902 and 1903.

Montus,		1	Cemperatu 1902.	RE OF TH	E AIR IN 1	THE SHADE		(Con	UMIDITY upleto n == 100).	RAIN	FALL.
Months,		Mean Maximum.	Mean Minimum.	Mean.	Mean Maximum.	Mean Minimum.	Mean.	1902.	1903.	1902.	1903.
		Deg. Fah.	Deg. Fah.	Deg. Fah.	Deg. Fah.	Deg. Fah.	Deg. Fah.	Per Cent.	Per Cent.	Inches.	Inches.
January		66.3	17.8	55.9	65.3	49.3	56-1	80	81	0.89	3-23
February		66.7	43.5	57.8	61.0	44.6	51.8	86	87	2-21	1.61
March		71.4	55+4	57.2	64.9	46.8	67.3	85	83	0.75	0.76
April	•••	77.5	53-1	62.6	69-1	80.8	58.5	ss	78	1-20	0.91
May	•••	72.5	53-2	63.3	79-5	55.0	66-5	75	79	0.61	0.04
June		85.1	63.5	72-1	84.9	62.6	70-9	77	77	0.00	0.00
July	•••	98-4	72:3	58-1	90.7	65.0	74.9	71	73	0.00	0.00
August		97.5	69-1	81-4	61.3	68.0	77.6	76	76	0.00	0.00
September		88.0	63.3	78 · 1	93.7	64.0	74.5	74	80	2.43	1.13
October		81.3	57-4	71.9	81.3	59-5	69.9	78	75	2.91	0.25
November		72.5	52·9	62.9	74.5	53-0	61.7	78	71	6.40	3-13
December	•••	66-9	45-1	a-9a	68-2	45.3	57-5	74	81	3.27	3.22
FOR THE YEAR	: }	78-7	56-4	67.3	77.7	55-3	65.0	79	79	23.67	11.70

# APPENDIX.

# FEDERATED MALAY STATES:-PERAK.

No. 1.—Approximate Area, and Population of each Sex, according to the Census taken in each of the Years 1891 and 1901, and as estimated on 31st December, 1903.

	Агриохіматк	Years.		Population.					
	AREA.	I FARS.	Males.	Females.	TOTAL.				
	Square Miles.	[ 1891 (Census)	156,408	57,846	(a) 214,254				
	6,550	1901 ,	239,556	96,109	329,665				
•		[ 1903 (Estimated)	Not dist	inguished.	381,500				

Note.—The principal town of Perak is Taiping, which had a population, at the Census of 1901, of 13,331 persons.

(a) The census of 1891 was stated to be incomplete owing to the difficulty of obtaining a complete enumeration of certain uncivilized tribes.

No. 2.—Number of Births and Deaths of each Sex Registered in each of the Years 1901, 1902, and 1903.

		Bintus.		Deatus.					
YEARS.	Males.	Females.	TOTAL.	Males.	Females.	TOTAL.			
1901	3,153	2,801	5,934	10,452	2,249	12,701			
1902	3,391	3,138	6,529	8,902	2,328	11,230			
1903	S,711	3,315	7,026	9,882	2,208	12,090			

No. 3.—Number of Immigrants and Emigrants of each Sex in each of the Years 1901, 1902, and 1903.

Nationalities,	1	Immigrants.			Exignants.	
NATIONALITIES.	Males.	Females.	TOTAL.	Males.	Females.	Total.
			1:	001.	· · · · · · · · · · · · · · · · · · ·	
Chinese	74,947	8,256	83,233	51,241	6,478	67,719
Other Nationalities	, 47,781	15,519	63,303	42,669	12,292	54,961
Total	122,731	23,803	146,536	93,910	18,770	112,680
	1		19	02.		
Chinese	. 159,742	17,545	177,287	136,712	15,298	152,010
Other Nationalities	. 73,449	27,747	101,196	72,173	23,804	95,977
TOTAL .	233,191	45,292	278,483	208,885	39,102	247,987
			19	03.		
Chinese	. 175,846	17,759	193,605	154,561	16,215	170,776
Other Nationalities	. 78,272	21,558	94,830	71,359	21,015	92,404
TOTAL	. 249,118	39,317	288,435	225,920	37,260	263,180

No. 4.—Number of Government and State-Aided Schools and Number of Scholars on the Rolls and in Average Attendance in each of the Years 1901, 1902, and 1903.

	V	NUMBER OF SCHOLARS.					
YEARS.	 Number of Schools.	ON THE ROLLS.	In Average Attendance,				
1901	 126	5,921	3,786				
1902	 134	6,125	1,703				
1903	 140	7,210	5,631				

No. 5.—Total Amount of the Public Revenue and Expenditure in each of the Years 1901, 1902, and 1903.

			1901.	1902.	1903.	Pro-
REVENUE	 		Dollars. 8,532,594	Dollars, 10,320,771	Dollars, 11,667,323	
Expenditure	 	,	8,882,579	8,040,698	8,082,582	

Vote.—The Straits Settlements silver dollar was made the standard coin of the Federated Malay States in 1903, British and Mexican dollars were treated as its equivalent to 31st August, 1904, when they ceased to be legal tender. Prior to 1903 British and Mexican dollars were current, as in the Straits Settlements.

No. 6.—Amount of the various Branches of the Public Revenue and Expenditure during the Year 1903.

BRANCHES OF REVENUE.	GROSS AMOUNT.	BRANCHES OF EXPENDITURE.	GROSS AMOUNT.
Customs :	Dollars,	Establishments :	Dollars,
Import duties	1,111,160	Personal Emoluments	1,079,279
Export	5,105,906	Other Charges	811,915
Other receipts	13,167	Salaries and Allowances to Native	254.994
Port and Harbour Dues	5,001		
Licences	1,616,604	Pensions and Retired Allowances	117,043
Land Sales	71,605	Land purchased	2,015
Other Land Revenue	356,196	Public Works : Annual Expenditure : Works and Buildings	132,498
Rents, exclusive of Land	1,099	D 11 Co	•
Pines, Forfeitures, and Fees of Court	123,387	Roads, Streets, and Bridges	522,025
Fees of Office	29,187	Special Expenditure: Works and Buildings	510,687
Posts, Telegraphs, and Stamps	145,240	Roads, Streets, and Bridges	175,795
Interest	139,997	Re-votes, Works and Roads	146,615
Municipal (Sanitary Boards)	283,243	Interest	28,898
Reimbursements	36,717	Federal Charges (a)	4,233,321
Federal Receipts (a)	2,561,715	Special Payments	9,054
Miscellaneous	10,999	Preservation of cocos-nut trees	3,346
		Miscellaneous	55,967
Total	11,667,323	Тотац	8,032,682

(a) The railway receipts and expenses are included with Federal receipts and charges.

Public Debt.—Nil.

21405-1

2 B 5

No. 7.—Number and Tonnage of Vessels (exclusive of Native Craft) Entered and Cleared at the Ports of Perak in each of the Years 1901, 1902, and 1903.

YEARS.		Ente	RED.	CLEA	RED.	TOTAL ENTERED AND CLEARED.		
1 EAR	s.	Number.	Tons.	Number.	Tons.	Number.	Tons.	
1901 1902		1,408 1,322	157,409 173,299	1,406 1,323	157,387 173,390	2,814 2,645	314,796 346,689	
1903		922	187,695	922	187,653	1,844	375,348	

No. 8.—Total Value of the Imports and Exports of Merchandise and of Specie in each of the Years 1901, 1902, and 1903.

	YEARS.					Imports.		Exports.			
		1 EARS.			Merchandise.	Specie.	Total.	Merchandise.	Specie.	TOTAL.	
1901					Dollars. 15,669,931	Dollars. 549,260	Dollars. 16,219,191	Dollars. 27,723,858	Dollars. 540,726	Dollars. 28,264,584	
1902					16,615,908	490,651	17,106,559	34,696,797	599,152	35,295,949	
1903					19,411,442	1,759,135	21,170,577	39,628,132	415,670	40,043,802	

No. 9.—QUANTITIES and VALUE of the PRINCIPAL ARTICLES (including BULLION and SPECIE) IMPORTED in each of the Years 1901, 1902, and 1903.

				ARTICLES.						1	Imports.			
		PRI	NCIPAL								1901.	1902.	1903.	
Beer and Stout									\$		80,252	82,985	127,910	
Candles											154,777	160,231	147,807	
Cement											155.821	113,521	98,15	
Coal									,,		298	2,333	8,92	
Cotton Piece G	oods										787,099	513,223	901,13	
Crackers (Fire									"		123,306	144,452	91,58	
Earthenware,											55,882	38,174	65,980	
Eggs	/LOOMOI	<i></i>							27		79,503	59,245	84,200	
Firewood	•••							•••	;;		5,586	10,809	127,589	
	•••	•••	•••	•••	•••	•••	•••	i Ke		!	1,535,368	1,719,753	1.984,05	
Fish, Salted	•••				•••			1 24	S		146,127	171.012	234,276	
Fresh								ŧ			68,281	77,187	81,486	
	•••	•••	•••	•••	•••	•••	•••		••					
Flour	•••	•••	•••	•••	•••	•••	•••	•••	"	ĺ	226,459	286,772	470,858	
Fruits	•••	•••	•••	•••	•••	•••	•••	•••	••		79,216	47,632	49,900	
Furniture	•••	••	•••	•••	•••	•••	•••	***	"	ı	72,892	36,739	57,158	
Ginger	•••	•••	•••	• • •	•••		•••	•••	••	1	110,284	63,639	63,270	
Grain and Puls	e:													
Paddy	•••	•••	•••		•••	•••	•••	•••	,,		24,915	26,613	39,800	
Peas	•••	•••	•••	•••	•••			•••	22		438,365	460,971	637,37	
Rice	•••	•••		•••	•••			•••	,,		3,940,618	4,306,525	4,673,545	
Rice dust, gr	am, bra	an, an	d crush	ed fo	od	•••	•••	•••	,,		108,399	144,234	153,29	
Hardware	•••		•••	•••	•••	•••	•••	•••	22	i	177,509	185,566	284,10	
Hats	•••	•••		•••	•••	•••		•••	,,		33,400	31,876	29,70	
Joss Paper and	Sticks	•••			•••				•,	l	167,236	178,777	77,818	
Lard									,.		290,391	338,635	421,800	
Live Stock :									•		•		· ·	
Horned Cattl	e (incli	ading	Buffalo	es)					,,	ļ	206,203	275,058	372,00	
Horses and F	onies								;;		72,020	101,140	45,570	
Pigs									••		874,966	1,095,475	1,379,06	
Poultry							•••		,,		219,441	234,882	271,251	
Sheep and G									"	1	21,481	16,003	17,15	
Machinery		•••									288,420	385,809	406,76	
Matches				•••		•••	•••		"	ļ	60,269	81,470	88,31	
Oil:	•••		•••	•••	•••	•••	•••	•••	٥.	l	00,200	02,2.0	35,011	
Kerosene										١	289,295	284,371	373,091	
Cocoanut			•••		•••	•••	•••	•••	12	1	•	688,851	411.118	
Other kinds				•••	•••	•••	•••	•••	**	1 }	427,667	142,108	138,14	
Onions		•••	•••	•••	•••	••	•••	•••	"	,	59,064	62,787	81,81	
•	•••	•••	•••	•••	•••	•••	•••	("	,,,	1	2,175	2,435	2,25	
Opium-Raw	•••			•••	•••	•••		{ Che		1			2,338.74	
•					***			l	\$	1	1,988,178	2,158,188	2,555,74	

Note.—The Kati =  $1\frac{1}{3}$  lbs.

No. 9.—QUANTITIES and VALUE of the PRINCIPAL ARTICLES (including Bullion and Specie) Imported in each of the Years 1901, 1902, and 1903—continued.

			_									Imports—cont.	
			PRI	INCIPAI	ARTI	CLES.					1901.	1902.	1903.
Railway Salt Spirits :	Mater	rials 								\$	803,254 86,348	398,534 89,255	30,755 90,930
	k and	Samsu,	&c. (	native	spirit)			•••		,,	158,425 29,758	$^{194,173}_{27,275}$	$251,704 \\ 34,347$
Whisk	ey	•••				•••		•••		",	64,185	48,972	77,369
Brand; Rum	y	•••	•••	•••	•••	•••	•••	•••	•••	" ነ	34,716 3,682	41,370 786	58,368 9,597
Sugar	•••	•••	•••	•••			•••	•••	•••	",	414,043	401,219	419,379
Candy Tea	and M	Iolasse	· · ·	•••	•••	•••	•••	•••	•••	-,,	5,043	7,252	13,879
rea Tobacco	of all	 kinds (	inclu	ding Ci	rars)			···	•••	",	184,218 452,213	186,858 549,011	187,963 614,074
Vegetabl	es, Sa	lted `	•••			••		•••	•••	,,	95,707	133,755	179,997
Wines Bullion :	and St	oecie :	•••	•••	•••	•,••	•••	••	•••	۰, [	10,762	15,937	16,528
Specie		•••		•••		•••		•••		.,	549,260	490,651	1,759,135
				OF AL			Impor 	TED (		D- }	\$16,219,191	\$17,106,559	\$21,170,577

Note.—The Countries whence the articles were imported cannot be stated. practically the whole of the trade passes through Singapore and Penang. The Federal Authorities state that

No. 10.—QUANTITIES and VALUE of the PRINCIPAL ARTICLES (including Bullion and Specie) Exported in each of the Years 1901, 1902, and 1903.

		<b></b>									Exports.	
		PRIN	CIPAL .	ARTIC	LES.					1901.	1902.	1903.
Ataps (a) Betelnuts									\$	139,865 26,984	148,726 40,874	369,366 51,471
Coffee	•••		•••					j Ka		380,619	502,039	517,397
Copra						•••		1	\$ :	70,090 41,649	93,613 68,231	97,943 71,451
Firewood									"	15,314	14,880	67,222
Fish, Blachan			•••	•••					,,	83,478	59,690	51,846
" Salted		•••	•••	•••	•••	•••	•••		,,	22,525	23,086	41,083
" Prawns,	•	•••	•••	•••	•••	•••	•••	•••	,,	8,423	24,252	34,671
Frain, Paddy Rice	•••	•••	•••	•••	•	•••	•••	•••	"	176,443 33,044	266,905 23,268	26,993 7,498
N."	•••	•••	•••	•••	•••	•••	•••	•••	"	1,449	3,051	1,224
Hides. Buffalo			•••	•••	•••	•••	•••		;;	18,635	28,714	59,167
Indigo	•••		•••	•••					"	10,281	14,168	19,901
Live Stock, Por		•••		•••	•••	•••	•••		"	9,932	3,664	6,470
., Cat					•••	•••		•••	,,	16,486	3,053	2,836
" Pig	gs .		•••	•••	•••	•••	•••		٠,		17,556	21,395
Manure, Fish	•••	•••	•••	•••	•••	•••	•••	• • • •	"	16,733	39,012	15,073
Pepper	•••	•••	•••	•••	•••	•••	•••	•••	"	11,447	16,921	19,393
Rattans and Ca		•••	•••	•••	•••	•••	•••	•••	"	15,498 14,100	9,665 8,900	7,894 6,280
Spirits	•••	•••	•••	•••	•••	•••	•••	1 Piku	,;;	289,799	363,698	344,145
Sugar, Brown	•••		•••	•••	•••	•••	•••	} Fina	ŝ	1.158,425	1,334,800	1,450,554
								Piku		54,083	58,182	47.443
., White	•••	•••	•••	•••	•••	•••	•••	}	s	341,346	369,954	299,941
Tapioca Flour					•••	•••		`	,,	60,956	59,053	38,884
l'in								\ Kat	is	20,331,390	17,949,743	16,355,059
	•••	•••	•••	•••	•••	•••	•••	ł	S	13,687,092	14,241,325	13,636,162
Tin ore								Ka		18,109,653 (b) 11,648,128	22,741,174 (b) 17,701,728	27,134,300 ( 22,970,250
Bullion and Sp								1	\$	11,040,120	17,701,720	, ,
Gold Dust	•••	•••		•••		•••	•••	•••	,,	_	- 1	246
Specie	•••	•••	•••		•••	•••	•••	•••	"	540,726	599,152	415,424
To	TAL V	ALUE	OF ALI	ARTI	CLES	EXPOR	TED (	INCLUE	- 1	\$28,264,584	\$35,295,949	\$40,043,802

2 B 6 21405-1

The Kati = 1½ lbs.; the Pikul = 133½ lbs.

Note.—The Countries to which the articles were exported cannot be stated.

(a) Leaves of a plant mostly used for thatching.

(b) The weight of metallic tin, the ore being reduced to 68% of the gross weight. The export duty is collected on the net weight.

No. 11.—RATES of CUSTOMS DUTIES LEVIED upon all DUTIABLE ARTICLES IMPORTED and Exported at the end of the Year 1903.

[Under Notification No. 943 of 1903, which came into force on 6th November, 1903.]

•						Artici					-	RATES OF DUTY LEVIED AT THE END OF 1903.
						DUTIES		-				The server of the server of the server of the server of the server of the server of the server of the server of the server of the server of the server of the server of the server of the server of the server of the server of the server of the server of the server of the server of the server of the server of the server of the server of the server of the server of the server of the server of the server of the server of the server of the server of the server of the server of the server of the server of the server of the server of the server of the server of the server of the server of the server of the server of the server of the server of the server of the server of the server of the server of the server of the server of the server of the server of the server of the server of the server of the server of the server of the server of the server of the server of the server of the server of the server of the server of the server of the server of the server of the server of the server of the server of the server of the server of the server of the server of the server of the server of the server of the server of the server of the server of the server of the server of the server of the server of the server of the server of the server of the server of the server of the server of the server of the server of the server of the server of the server of the server of the server of the server of the server of the server of the server of the server of the server of the server of the server of the server of the server of the server of the server of the server of the server of the server of the server of the server of the server of the server of the server of the server of the server of the server of the server of the server of the server of the server of the server of the server of the server of the server of the server of the server of the server of the server of the server of the server of the server of the server of the server of the server of the server of the server of the server of the server of the server of the server of th
Opium : Indian					•••	٠,		per	Chest c	ontain	ing 40 Balls	Dollars. Cents. 560 00
Other kind	s		•••	•••		•••		per p	acket r	veighi.	ng 120 Katis	560 00
Spirituous Lie Vermouth	quors :							p	er Gal	l. or 6	reputed Qts.	00 50
Toddy				•••					٠,		,,	00 12
Gin ("A V	н," "(	Geneva	Key 1	Brand'	' and s	imilar					of 15 Bottles	3 00
Other kinds						•••			-		reputed Qts.	1 00
			MOUN			DUTIE		-			· ' '_	\$1,144,160
				. 01		1,01112	.5 1 2011	11.10	11111	. KEAS		51,111,100
				Exi	ort I	OUTIES.						- 11
Cocoanuts				•••							ad ral.	"Not exceeding 12%,"
Coffee: $(a)$ When the S	ingapor	e price	was l	oelow \$	22 per	Pikul				•••	_	Free.
**			.,	\$22 and	l not a	bove \$2	4 per .	Pikul	•••	•••	ad ral.	1%,
••			,. :	above \$	24 and	l not al	ove \$2	6 per .	Pikul		.,	110/0
			,,	\$	26	٠,	\$2	s ,	ı		,	29/
,.	.,			8	2S per	Pikul						210.
Copra											.,	"Not exceeding 11 /2"
Elephants' tus	sks, ivo	ry, hor	ns and	l hides							.	10%
Sish : Blachan	•										per Pikul	50 ets.
Fish maws,	fish raf	nea ibe									ad val.	
			Ü			•		•••	•••		aa car.	10%
Salted and o		` `		•••	•••	•••	•••	•••	•••	•••	,,	10%
fambier		•••		•••	•••		•••	•••	•••		",	21./,
ungle Produc If exported consumpt	to any			e of ti			for be	nâ fid	e use	or )	_	Free.
Gutta perch producing Payena, co Getah T	trees ommonl aban, N	belong: ly knov ferah	ing to	any sp								
"	I	Sutra Baik	•••	•••	•••				•••	}	ad val.	80°/°
*,		Puteh Chaier		•••			•••					
Getah S	undek empor				•••			•••		-	ſ	
c.		or any	m tre	es grov 1 such	vn on trees	aliena to the	ted lar	nd the	e hold	er f	13	2 <u>}</u> ° _{/o}
	e obtain	ve cul		•••	•••							
" S Any Gutta p which are whereof s	obtain hall ha 	ve cul  ling ti	 mher.	firewo	nd. me	norove	bark, getahs	dama: )	r, ghar 	u, }	,.	10°/2
" S Any Gutta p which are whereof s Resident Other kinds rattan, ata	obtain hall ha 	ve cul  ling ti	 mher.	firewo	nd. me	norove	bark, getahs	dama:	r, ghar 	u, } s	,.	10°/ ₅ 5°/ ₀
" S  Any Gutta p which are whereof s Resident  Other kinds rattan, ata  linerals:	obtain hall ha 	ve cul  ling ti	 mher.	firewo	nd. me	norove	bark, getahs	dama:	r, ghar 	u, }		

Notes.—The Kati = 1½ lbs.; the Pikul = 133½ lbs. avoirdupois; the Bhara = 3 Pikuls.

For all articles, except tin and tin ore, in respect of which the duty is assessed on an ad val. basis, the value of the article is taken at the average market price at Penang from the 16th of one month to the 15th of the next month, with a deduction of 25 cts. per Pikul for freight and charges on exportation.

(a) The duty on "parchment" coffee is calculated on 3rds of the gross weight, and on "dry cherry," on 3rd of the gross weight. Parchment coffee is the bean with the cherry removed, but with the parchment-like inner covering dried on the bean. If this inner covering is removed, the bean is said to be "cleaned."

(b) The duty on salted and dried fish may be commuted for a monthly payment of 30 cts. in respect of each person employed in fishing, or \$1.40 cts. for each Pukat Lengkong or "seine net".

No. 11.—RATES of CUSTOMS DUTIES LEVIED upon all DUTIABLE ARTICLES IMPORTED and EXPORTED at the end of the Year 1903—continued.

				DUTIA	BLE A	ARTICL	ES.				i	RATES OF DUTY LEVIED AT THE END OF 1903,
Minerals—cont Tin (a): Alluvial t	-			Expor	r Dv2	cies—c	ont.					
Exporte Other— to \$32	d fron When	the Per	nang p	rice of	tin ex	ceeded	\$31 p			(	per Bhara	3rds of current rates. \$10 50 cts.(c)
Lode tin	e duty 	,	e recko 	ned on	the p	rice tele	egraph 	ed dail 	y from	Pena:	ng. j —	Alluvial, with a minimum duty of 5% ad val.
Manufactu Tin Ore (a Exporte	): d und	er sucl		 antee a lony of					 re that	 it }	_	Same as for Tin.  68% of the Duty on Tin.
Exporte				•							_	68% of the Duty on Tin, with an additional Duty of \$30 per Pikul.
Wolfram (a) Other miner	als			•••						···	per Pikul ad val.	\$1 5°%
Oil, cocoanut	•••	•••	•••	•••	··· ·	•••	•••	•••	•••	•••	"	"Not exceeding 11%"
Pepper	•••	•••	•••	•••	•••	•••	•••	•••	•••	•••	11	2½%
Rubber, cultiv	ated	•••	•••	•••	•••	•••	•••	•••	•••	•••	"	"Not exceeding 11%"
Sugar (b)	•••	••	•••	•••	•••	•••	•••	•••	•••	•••	"	1%
Sugar Cane	•••	•••		•••	•••	•••		•••			per Pikul	1 ct.
Tapioca			•••		•••			•••			ad val.	23°!°
	T	OTAL A	MOUN	r of Ex	PORT	DUTIE	S PAII	D INTO	тне Т	REAST	JRY	\$5,105,906 (d)

No. 12.-Number and Amount of Money Orders (Inland and Foreign) Issued and Paid in each of the Years 1901, 1902, and 1903.

	ν.	EARS.		Orders	Issued.	Orders	PAID.
	11	SARS.		Number.	Amount.	Number.	Amount.
1901 1902 1903			 	19,850 17,789 18,460	Dollars. 635,626 610,574 648,681	6,490 6,309 6,207	Dollars. 217,264 232,021 211,005

No. 13.—Telegraphs and Telephones.—There were 773 miles of wire open at the end of 1903.

21405-1

Note.—See Notes on preceding page.

(a) A Fee of 3 cts. per Pikul was charged for weighing tin, tin ore and wolfram.

(b) In cases where the year's crop is sold by contract the duty on sugar may be calculated on the contract price.

(c) For each rise of \$1 per Pikul in the price of tin above \$32 and up to \$38 per Pikul the duty increased 25 cts.

yer Bhara, and when above \$38 per Pikul the duty increased by 50 cts. per Bhara for each rise in price of \$1 per Pikul. For tin exported from the District of Batang Padang, as ay from time to time be certified in writing by the Warden of Mines to be gold-producing mines, an additional duty of 50 cts. per Pikul was charged.

(d) Of this sum, \$5,067,413 was collected on tin and tin ore. Details for the other articles cannot be stated.

No. 14 —STATISTICS of the GOVERNMENT RAILWAYS in the FEDERATED MALAY STATES and PROVINCE WELLESLEY (Straits Settlements) in each of the Years 1901, 1902, and 1903.

	LENGTH OF LINE		Recei	rs.		1	Working	Expendi	rure.	
Years.	OPEN FOR TRAFFIC AT END OF YEAR.	Coaching.	Goods, including Live Stock.	Other.	TOTAL.	Traffic Expenses.	Main- tenance of Ways and Works.	Loco- motive Power.	Other.	Тотаь.
1901 (a) 1902 (a) 1903 (b)	Miles, 149 170 340	Dollars. 649,859 831,675	Dollars. 492,078 645,121 3,737	37,336	Dollars. 1,173,050 1,514,132 3,685,834	239,392	Dollars. 176,038 199,265 Cannot be	Dollars. 245,882 294,797 e stated.	Dollars. 42,076 55,737	Dollars. 670,499 789,191 1,804,149

⁽a) In Perak and Province Wellesley only. For returns of the Selangor Government railway, see Table No. 14, p. 788.
(b) The Government railways in the Malay States and Province Wellesley were federated at the commencement of 1903. Of the total length of 310 miles open at the end of the year, 190 miles were open in Perak, 108 in Selangor, 19 in Negri Sembilan, and 23 in Province Wellesley. The only private railway is in Sunjei Ujong, for which see Table No. 14, p. 795.

No. 15.—METEOROLOGICAL OBSERVATIONS.—AMOUNT of RAINFALL at TAIPING in each of the Years 1901, 1902, and 1903.

			_						RAINFALL.	
		7	Іохтн	s.			İ	1901.	1902.	1903.
January								Inches. 10°98	Inches. 9:46	Inches.
February	•••	•••	•••	•••	•••	•••		4.21	9.46	11.80
March	•••	•••	•••	•••		•••		13.35	14.98	12.03
April	•••	•••	•••	•••	•••	•••		22.50	27.42	16.80
Iny	•••	•••	•••	•••	•••	•••	]	11.16	9.86	14.89
Tune	•••	•••	•••	•••	•••	•••		7.61	ნ∙60	5.66
July	•••	•••	•••			•••		10.03	4.31	1.24
August	•••	•••	•••	•••	•••	•••		6.76	13.32	16.11
September	•••		•••	•••	•••	•••		6.24	12-14	4.62
October	•••	•••	•••	•••	•••	•••		9.38	44-45	18.74
Novembor	•••	•••	•••	•••	•••	•••		23.37	31.85	10.38
December	•••	•••	•,•	•••	•••	•••		6.32	9.29	17.44
Тот	AL FOR	THE	YEAR					132-21	192-17	146.55

Note.—The Maximum, Minimum, and Mean Temperatures at Taiping for each of the Years 1901, 1902, and 1903 were as follows:—

	Тем	PERATI	JRE.	i	1901.	1902.	1903.
Maximum Minimum Mean				 	Deg. Fah. 89·7 73·3 79·9	Deg. Fah. 89·5 73·0 79·7	Deg. Fah. 89:4 73:2 79:8

## FEDERATED MALAY STATES: -SELANGOR.

No. 1.—APPROXIMATE AREA, and POPULATION of each SEX according to the CENSUS taken in each of the Years 1891 and 1901, and as estimated on 31st December, 1903.

Annanya an Anna	W-1-0		Population.	
APPROXIMATE AREA.	YEARS.	Males.	Females.	TOTAL.
Square Miles 3,200	1891 (Census) 1901 ( ,, )	67,051 136,823	14,541 31,966	(a) 81,592 168,789
0,200	1903 (estimated)		stated.	216,920

(a) The population of 1891 is reported to be under-stated.

No. 2.—NUMBER of BIRTHS and DEATES REGISTERED in each of the Years 1901, 1902, and 1903.

		BIRTHS.			DEATHS.	
YEARS.	Males.	Females.	Тотль.	Males.	Females.	Total.
1901 1902 1903	984 1,023 1,152	925 896 1,050	1,909 1,919 2,202	6,790 5,031 5,770	1,217 876 919	8,007 5,907 6,689

No. 3.—Number of Immigrants and Emigrants of each Sex in each of the Years 1901, 1902, and 1903.

				IMMIGRANTS	3.		EMIGRANTS.	
NATIONALITY	•		Males.	Females.	TOTAL.	Males.	Females.	TOTAL.
					19	01.	<del> </del>	
Chinese			39,079	4,160	43,239	28,648	3,291	31,942
Other Nationalities	•••		22,267	4,663	26,930	18,829	3,803	22,632
TOTAL	•••		61,346	8,823	70,169	47,477	7,097	54,574
					19	02.		,
Chinese			40,861	3,741	44,602	25,992	2,750	28,742
Other Nationalities			21,405	4,252	25,657	18,851	3,547	22,398
TOTAL	•••		62,266	7,993	70,259	44,843	6,297	51,140
			and the second second second second second second second second second second second second second second second second second second second second second second second second second second second second second second second second second second second second second second second second second second second second second second second second second second second second second second second second second second second second second second second second second second second second second second second second second second second second second second second second second second second second second second second second second second second second second second second second second second second second second second second second second second second second second second second second second second second second second second second second second second second second second second second second second second second second second second second second second second second second second second second second second second second second second second second second second second second second second second second second second second second second second second second second second second second second second second second second second second second second second second second second second second second second second second second second second second second second second second second second second second second second second second second second second second second second second second second second second second second second second second second second second second second second second second second second second second second second second second second second second second second second second second second second second second second second second second second second second second second second second second second second second second second second second second second second second second second second second second second second second second second second second second second second second second second s		19	03.		
Chinese			)	را	50,815	h	را	32,031
Other Nationalities			Not a	tated.	25,983	Not s	stated.	20,354
TOTAL			J	l li	76,798	[]		52,385

21405 - 1

No. 4. -Number of Government and State-Aided Schools, and Number of Scholars on the Rolls and in Average Attendance in each of the Years 1901, 1902, and 1903.

l 		Number of	Number of	SOHOLARS.
	YEARS.	Schools.	On the Rolls.	In Average Attendance.
1901		 41	1,726	1,418
1902	•••	 42	1,888	1,563
1903		 46	2,118	1,792

Note.—In addition to the above schools, there is also the Victorian Institution with 458 scholars on the rolls in 1901, 532 in 1902, and 535 in 1903.

No. 5.—TOTAL AMOUNT of the PUBLIC REVENUE and EXPENDITURE in each of the Years 1901, 1902, and 1903.

Dollars. Dollars. Dollars.  Revenue 6,544,796 7,978,736 8,457,622  Expenditure 6,060,780 5,573,549 5,849,070		1901.	1902.	1903.
	REVENUE			
	,,			

Note.—The Straits Settlements silver dollar was made the standard coin of the Federated Malay States in 1903. British and Mexican dollars were treated as its equivalent to 31st August, 1904, when they ceased to be legal tender. Prior to 1903 British and Mexican dollars were current, as in the Straits Settlements.

No. 6.—Amount of the various Branches of the Public Revenue and Expenditure during the Year 1903.

BRANCHES OF REVENUE.	GROSS AMOUNT.	BRANCHES OF EXPENDITURE.	GROSS AMOUNT
Customs : Import Duties	Dollars. (a) 815,838	Establishments: Personal Emoluments	Dollars. 805,775
Export Duties	3,386,457	Other Charges	612,454
Other	15,613	Allowances to Native Chiefs	73,829
Port and Harbour Dues	9,062	Pensions, Retired Allowances, and } Gratuities	50,515
Licenses	1,512,911	Transport	5,749
Land Sales	85,951	Land purchased	39,282
Other Land Revenue Rents, exclusive of Land	191,156 1,735	Public Works (annually recurrent and special):	·
Fines, Forfeitures, and Fees of Court	100,380	Works and Buildings	514,148
Fees of Office	16,910	Roads, Streets, and Bridges	496,141
Post, Telegraph and Stamps	98,047	Works and Roads (re-votes)	160,765
Telephone Receipts	3,140	Municipal Expenditure	276,913
Municipal Receipts	244,811	Volunteer Enactment Expenses	4,983
Interest	269,616	Interest	10,092
Reimbursements	138,954	Special Expenditure	43,944
Federal Receipts (b)	1,564,449	Federal Charges (b)	2,697,885
Miscellaneous	2,592	Miscellaneous	56,595
TOTAL	8,457,622	TOTAL	5,849,070

(a) Inclusive of the Import duties collected in Selangor on account of Pahang.(b) The railway receipts and expenses are included with Federal receipts and charges.

PUBLIC DEBT.-Nil.



No. 7.—Number and Tonnage of Vessels (exclusive of Native Craft) Entered and Cleared at the Ports of Selangor in each of the Years 1901, 1902. and 1903.

Years.	Enti	ered.	CLEA	RED.	TOTAL ENTERED AND CLEARE			
I BARS.	Vessels.	Tons.	Vessels.	Tons.	Vessels.	Tons.		
1901 1902 1903	348 1,001 1,310	211,113 307,523 430,006	849 1,005 1,310	211,253 308,183 430,445	1,697 2,009 2,620	422,366 615,706 860,451		

No. 8.—Total Value of the Imports and Exports of Merchandise, and of Bullion and Specie, in each of the Years 1901, 1902, and 1903.

						Imports.			Exports.				
		YEARS			Merchandise.	Bullion and Specie.	TOTAL.	Mcrchandisc.	Bullion and Specie.	Total.			
1901		,			Dollars. 12,388,988	Dollars. 3,321,847	Dollars. 15,710,835	Dollars. 24,026,211	Dollars. 494,114	Dollars, 24,520,625			
1902		•••			15,681,422	3,419,657	19,101,079	21,416,637	608,976	25,025,618			
1903	•••	•••	•••	•••	16,178,010	3,777,757	19,955,767	27,251,896	705,158	27,960,054			

No. 9.—QUANTITIES and VALUE of PRINCIPAL ARTICLES (including BULLION and SPECIE) IMPORTED in each of the Years 1902 and 1903.

	19	02.	19	93.
PRINCIPAL ARTICLES,	QUANTITIES.	VALUE.	QUANTITIES.	Value.
Aërated Waters	1,152 2,064 395 8,123 1,130 4,945 4,381,410 21,396 75,010 33,998 708,337 17,325 16,065 112,454	Dollars. 28,956 307,066 22,001 14,189 182,857 26,439 46,317 870 48,672 16,854 526,783 31,744 129,623 34,995 68,217 201,236 156,588 102,043 27,505 37,756 196,762 3,547,754 56,586 41,855 413,611 20,645 9,101 130,060 294,004 115,469	93,801	Dollars, 33,651 868,606 81,757 15,258 295,176 23,690 47,001 4,529 65,241 14,797 873,920 86,480 137,733 29,495 89,713 308,142 295,134 29,414 29,612 47,635 334,754 4,737,183 40,415 49,242 292,996 28,826 11,685 152,411 313,328 55,035
Bullocks and Buffaloes No. Horses and Ponies Yo. Yigs Yillock Yalue Sheep Yalue	3,562 106 21,679 1,755	218,852 13,580 454,905 174,204 16,367	2,991 201 21,269 1,275	169,479 26,591 442,787 166,853 11,083

Note.—The pikul = 133 lbs. avoirdupois.

No. 9.—QUANTITIES and VALUE of PRINCIPAL ARTICLES (including Bullion and Specie) Imported in each of the Years 1902 and 1903—continued.

	Dos	NCIPAL	A pm	tot ve				19	02.	19	03,
	I KI	NUIPAL	ART	iches.				QUANTITIES.	Value,	QUANTITIES.	Value.
Machinery: Mining Engir Malt Liquors Mat Liquors Matches Medicines Oils: Kachang Kerosene Other Onions Opium Potatoes Railway and Te Ropes Salt Sauerges Silk Goods Spirits: Arrack Brandy, Gin, Stationery Sugar: Candy Other kinds	    legrap   and \	  Vhiskey 					No. Value " " Value " " Pikuls Value Pikuls Value Pikuls " " " " "	9 — — — — 8,734 3,508 990 31,901 —	Dollars. 27,950 98,056 49,058 119,738 174,725 182,862 339,743 46,970 1,386,672 18,641 589,545 13,341 40,510 18,952 7,488 95,556 212,380 46,283 6,221 282,908	24 ————————————————————————————————————	Dollars, 44,778 61,373 56,908 121,116 290,326 326,962 209,460 80,118 1,574,860 26,555 269,628 25,738 38,106 18,431 31,378 84,997 190,320 104,678 7,794 358,498
Tohacco Tobacco Cigars Vegetables, Salt Vermicelli Wines Bullion and Spe Bullion : Gold Specie : Silver							Chests Value	6,977 ———————————————————————————————————	282,908 84,581 278,357 11,655 78,380 21,461 6,213 31,800 3,387,857	9.503   	368,438 113,026 390,438 20,457 75,125 38,649 1,701 31,385
TOTAL VALUE CLUDING B		ALL . N AND			Імгокт	ED 	(12-)	\$19,101	,079	\$19,95	5,767

The  $Pikul = 133\frac{1}{2}$  lbs, avoirdupois. Note.—The Countries whence the articles were imported cannot be stated.

No. 10.—QUANTITIES and VALUE of PRINCIPAL ARTICLES (including BULLION and Specie) Exported in each of the Years 1902 and 1903.

		<b>7</b> 3							190	02,	190	03.
		PRI	NCIPA	LL ART	rioles.	•			QUANTITIES.	VALUE.	QUANTITIES.	VALUE,
Gambier Gutta (i Pepper Tin Tin Ore Yams Bullion	d  achan lt and ncludi and Sı		•••	   roha an	    ad rubl	    		Value Pikuls Value Pikuls "" "" ""	48,907 17,468 8,774 7,964 163 3,913 126,289 251,876 (a)	Dollars, 15,694 146,065 869,565 17,677 106,013 38,804 81,527 9,016 96,161 9,792,950 18,016,269 49,919	49,177 15,107 6,001 7,997 139 2,619 155,177 249,238 (a)	Dollars, 12,963 131,386 791,650 82,760 29,351 85,485 12,948 72,443 11,859,335 13,825,879 29,787
Bulli Go Speci	ld (Pa	hang) 	•••	•••	···	•••	•••	"	=	486,336 122,640	=	633,143 72,015
Тот		arne B					ORTEI	) (IN- {	\$25,02	5,613	\$27,96	0,054

The  $Pikul = 133\frac{1}{2}$  lbs.avoirdupois.

Note.—The Countries to which the articles were exported cannot be stated.

(a) Gross weight. Export duties are only collected on 68 per cent. of the gross weight.

ì

No. 11.-RATES of CUSTOMS DUTIES levied upon ALL DUTIABLE ARTICLES IMPORTED and EXPORTED at the end of the Year 1903.

[Under Notification No. 672 of 1903, which came into force on 1st November, 1903.]

				DUTIA	ABLE A	Articl	es.				•	RATES OF DUTY LEVIED AT THE END OF 1903.
		•		Імі	ort I	OUTLES.						and and the second second second second second second second second second second second second second second second second second second second second second second second second second second second second second second second second second second second second second second second second second second second second second second second second second second second second second second second second second second second second second second second second second second second second second second second second second second second second second second second second second second second second second second second second second second second second second second second second second second second second second second second second second second second second second second second second second second second second second second second second second second second second second second second second second second second second second second second second second second second second second second second second second second second second second second second second second second second second second second second second second second second second second second second second second second second second second second second second second second second second second second second second second second second second second second second second second second second second second second second second second second second second second second second second second second second second second second second second second second second second second second second second second second second second second second second second second second second second second second second second second second second second second second second second second second second second second second second second second second second second second second second second second second second second second second second second second second second second second second second second second second second second second second second second second second seco
Opium : Indian Other kinds											ng 40 Balls g 120 Katis	Dollars. Cents. 560 00 560 00
Spirituous Liq Vermouth Toddy Gin ("A. V.	· . H.," "	 Geneva	 a Key	  Brand,	 " and :	 similar	variet	ics "	per	Case o	nted Quarts	0 50 0 12 3 00
Other kinds	•••	•••	•••	 UST OF	•••	 гт Dut					sury	\$15,838(a)
				Exi	окт І	OUTIES.	•					
Cocoanuts	•••	•••	•••	•••	•••	•••	•••	•••	•••	•••	ad ral.	"Not exceeding 11%"
offee : (b) When the S		e price	was	below \$				 Pibul	•••		ad rol.	Free.
"	"		"	above \$	\$24 and	l not al	bovo \$	26 per	Pikul	•••	,,,	1% 136,
**	**		"		26	· Pikul	\$2	8	**	•••	"	23/0 21 %
**	**		••	,, ,	, ao per	2 1,000	•••	•••	•••	•••	"	<del>-</del>
opra	•••	•••	•••	•••	•••	•••	•••	•••	•••	•••	,,	"Not exceeding 14%"
lephants' Tu 'ish : Blachan Fish Maws, Salted and l	Fish R	efuse,		•••		Dried P	rawns				per Pikul. ad val.	10°/ ₀ 50 cts. 10°/ ₋ 10°/ ₀
lambier (c)	•••	•••		•••	•••	•••	•••	•••			,,	23%1
Jungle produc If exporter consumpt Gutta perch producing or Payent Getah	l to a lon the la, and la trees la, comm	rein leaves belong ionly l Merah Sutra Baik	and b ging know: 	ark, and to any	 l any o	ther pa	 irt of a	ii. Il gut	 ta perel	ha]	ad val.	Free. 80°/ _a
Getah's	Sundek Sempor	•••	r	  	  	   k or of	 	 	  	اً ا		
which ar whereof Resident	e obtair shall h	ned frave cu	om t	ted suc	wing h trees	on alies to th	nated l e sati	land, t	he hold n of t	ler ( he (	,,	23%.
Other kind Gharu, II (not cult	attan, .	Ataps,	Kaja 	ng, Sar 	rewood uier, V	vood 0	grove ils an 	d othe	er Geta	hs}	,,	10%
Minerals: Gold						•••	•••	***			"	5*/.
	Tin.											
Tin: (d) Alluvial	the Sing up to \$3	apore	price	(telegr	aphed	daily) e	xceede	ed \$31	per Pik	:111	per Bhara	\$10 50 cts. (e)

Notes.—The Kati = 1\frac{1}{3} lbs.; the Pikul = 133\frac{1}{4} lbs. avoirdupois; the Bhara = 3 Pikuls.

For all articles, except Tin and Tin Ore, in respect of which the duty is assessed on an ad ral, basis, the value of the article is taken at the average market price at Singapore from the 16th of one month to the 15th of the next month, with a deduction of 50 cts. per Pikul for freight and charges on exportation.

(a) Inclusive of the import duties collected in Selangor on account of Pahang.

(b) The duty on "Parchment" Coffee was calculated on two-thirds of the gross weight, and on "Dry Cherry" on one-third of the gross weight. Parchment Coffee is the bean with the outer husk of the cherry removed, but with the parchment-like inner covering dried on the bean. If the inner covering is removed the bean is said to be "cleaned."

(c) Gambier grown on lands held under Special Regulations dated 1st August, 1884, paid an Export Duty at the rate of 15 cts. per Pikul throughout the year.

(d) A fee of 4 cts. per Pikul was charged for weighing Tin, Tin Ore, and Wolfram.

(e) For each rise of \( \frac{3}{4} \) per Pikul in the price of Tin above \( \frac{3}{4} \) and up to \( \frac{3}{4} \) per Pikul the duty increased 25 cts. per Bhara and when above \( \frac{3}{4} \) per Pikul the duty increased by 50 cts. per Bhara for each rise in price of \( \frac{3}{4} \) per Pikul.

No. 11.—Rates of Customs Duties levied upon all Dutiable Articles Imported and Exported at the end of the Year 1903—continued.

	-••		Dutia	nle	ARTICL	rs.					RATES OF DUTY LEVIED AT THE END OF 1903.
Minerals-cont.			Expor	т Du	TIESc	ont.			-		
Tin (b)—cont.  Manufactured T  Tin Ore: (b)	in				•••		•••		•••		Same as for Tin.
Exported und	er suc Ited in	h guara	ntees n lony of	s the	Reside	nt may	y requi	re that	it }	_	68% of the Duty on Tin.
Exported with			-						•••	-	68% of the Duty on Tin, with an additional duty
Wolfram (b) Other Minerals							•••			per Pikul ad cal.	of \$30 per Pikul. \$1 (c)
Oil, Coconnut (the d	uty is	 suspend	 led unt							19	"Not exceeding 110,"
Pepper (d)	· 	· 					•••			,,	2}*/。
Rubber, cultivated			•••			•••		•••		,,	"Not exceeding 14%"
Sugar		•••	•••			•••		•••		"	1%.
Sugar Cane			•••		•••			•••		per Pikul.	l ct.
Tapioca					•••		•••			ad val.	210/2
	Тот	al An	OUNT O	r Ex	rout D	PILTU	PAID I	NTO TI	ee Tr	EASURY	\$3,386,457 (a)

No. 12.-Number and Amount of Money Orders Issued and Paid in each of the Years 1901, 1902, and 1903.

			ĺ	Onduns	Issued.	ORDERS PAID.				
	YEA	ns.	ľ	Number.	Amount.	Number.	Amount.			
1901				10,241	Dollars, 301,923	_	Dollars. 47,375			
1902		•••		8,611	261,068	2,389	56,966			
1903	•••			10,717	345,783	3,283	84,309			

No. 13.—Telegraphs and Telephones:—There were 698 miles of wire open in Selangor at the end of 1903.

No. 14.—STATISTICS of the GOVERNMENT RAILWAY in SELANGOR in each of the Years 1901 and 1902. (a)

LENGTH OF LINE				Itren	PTS.		WORKING EXPENDITURE.					
YEARS.	OPEN FOR	TRAIN MILEAGE.	Coach- ing.	Goods, includ- ing Live Stock.	Other.	Total.	Mainten- ance of Way and Works.	motive	Traffic Ex- penses.	General Manage- ment,	Other.	Total.
1901 1902	Miles. 97 <del>1</del> 1041	.Viles. 398,262 470,053	578,939	Dollars. 551,494 578,629	37,337	Dollars. 1,167,776 1,360,131	167,242	Dollars. 181,401 229,256	Dollars. 189,728 225,519	Dollars. 36,394 64,204	Dollars. 16,439 19,890	Dollars. 591,204 736,049

Note.—There are no private railways in Selangor.

(a) The Government railways in the Malay States were federated at the commencement of 1903. For details for that year, see under Perak, Table No. 14, p. 782.

Note.—See notes on preceding page.

(a) Of this sum, \$3,361,300 was collected on Tin and Tin Ore. Details for the other articles cannot be stated.

(b) See Note (d) on preceding page.

(c) Subject to a rebate of the amount of any difference between the duty so paid on any Wolfram and See of the actual price realised by sale thereof in the Colony.

(d) Pepper grown on lands held under Special Regulations dated 1st August, 1884, paid an Export Duty at the rate of 30 cts. per Pikul throughout the year.

No. 15.—METEOROLOGICAL OBSERVATIONS.—AMOUNT OF RAINFALL at KUALA LUMPUR (177 feet above sea level) in each of the Years 1901, 1902, and 1903.

							!		RAINFALL.	
		Ν	IONTH	8.			;	1901.	1902.	1903.
January								Inches. 2:95	Inches.	Inches.
February				•••			;	5:18	10.24	3.06
March		•••			•••			3:57	9-65	11.73
April					•••			8.27	11.36	9-22
May			•••		•••			14.40	11.28	10.82
Juno				•••				3.51	4.55	6.03
July		•••	•••			•••		6.86	2.98	0.50
August				•••		•••	'	4:58	4-91	9.58
September		•••						8.83	8.60	5.24
October		•••		•••		•••	··· ,	9.18	20:89	9.79
November	•••		•••			•••	!	18:18	18.07	5:91
December				•••	•••			8.21	10-10	13.60
	Тота	FOR T	run Y	KAR				94:35	116.40	89.89

Note.—The mean maximum, mean minimum and mean temperatures at Kuala Lumpur in each of the years 1901, 1902, and 1903 were as follows:—

Temperature.				-	1901.	1902,	1903.
Mean Maximum	•	•••	•••		Deg. Fah. 904	Deg. Fah. 89-6	Deg. Fah. 89·6
Mean Minimum					71·8	71.3	70-1
Mean			•••		81.1	80.2	79·S

## FEDERATED MALAY STATES:-NEGRI SEMBILAN.

No. 1.—Approximate Area, and Population of each Sex according to the Census taken in each of the Years 1891 and 1901, and as estimated on 31st December, 1903.

Approximate			POPULATION.	
Area.	YEARS.	Males.	Females.	Total.
	( 1891 (Census)	10,561	21,658	65,219
Square Miles 2,600	1891 (Census) 1901 ( ,, ) 1903 (Estimated)	64,565	31,463	96,028
,	( 1903 (Estimated)	Not:	stated.	117,820

Note.—The figures given above refer to the States of Sungei Ujong, Jelebu, and Negri Sembilan, which were federated in 1895 under the title of Negri Sembilan.

No. 2.—Number of Births and Deaths Registered in each of the Years 1901, 1902, and 1903.

YEARS.	Віктиз.	DEATHS.		
1901	No. 2,126	No. 3,594		
1902	2,435	3,239		
1903	2,702	3,171		

No. 3.—Number of immigrants and Emigrants (so far as recorded) in each of the Years 1901, 1902, and 1903.

NATIONAL	ITIIS.			Immigrants.	EMIGRANTS.
				1	901.
Chinese		•••		8,016	, 3,579
Other Nationalities	•••			5,115	2,553
TOTAL	•••	••		13,131	(a) 6,072
				19	02.
Chinese				11,578	2,941
Other Nationalities		•••	•••	5,498	2,183
Total	•••	•••		17,076	5,124
				. 11	903.
Chinese	•••			10,182	4,377
Other Nationalities	•••	•••	!	4,053	2,098
TOTAL	•••	•••		14,235	6,475

(a) Sie in original,

No. 4.—Number of Schools and Number of Scholars on the Rolls and in Average Attendance in each of the Years 1901, 1902, and 1903.

	Number of	Number of	SCHOLARS.
YEARS.	Schools.	On the Rolis.	In Average Attendance
1901	27	1,372	1,151
1902	28	1,455	1,212
1903	31	1,928	1,637

No. 5.—TOTAL AMOUNT of the PUBLIC REVENUE and EXPENDITURE in each of the Years 1901, 1902, and 1903.

	 	1901.	1902.	1903.
REVENUE EXPENDITURE	 	Dollars, 1,669,353 1,562,958 (a)	Dollars. 1,832,722 1,769,757	Dollars. 2,130,707

Note.—The Straits Settlements silver dollar was made the standard coin of the Federated Malay States in 1903, British and Mexican dollars were treated as its equivalent to 31st August 1901, when they ceased to be legal tender Prior to 1903, British and Mexican dollars were current, as in the Straits Settlements.

(a) Exclusive of Loans repaid, amounting to \$70,000.

No. 6.—Amount of the various Branches of the Public Revenue and Expenditure during the Year 1903.

BRANCHES OF REVENUE.	Gnoss Amount.	BRANCHES OF EXPENDITURE.	GROSS AMOUNT.
Customs: Import Duties	Dollars, 277,810 1,021,661 2,713 6,277 420,681 35,619 126,784 313 61,764 32,554 8,816 20,533 12,622 18,062 18,062 7,344 67,142 9,957	Establishments: Personal Emoluments Other Charges Salaries and Allowances to Native Chiefs. Pensions and Retired Allowances Purchase of Land Public Works Interest Special Payments Federal Charges Miscellaneous	Dollars. 332,746 231,446 83,988 30,058 1,236 681,659 1,710 9,498 216,694 25,176
TOTAL	2,130,707	Тотац	1,647,211

(a) The Government share (half of excess over 6 %) of the profits of the Sunjei Ujong Railway Company.

PUBLIC DEBT .- Nil.

No. 7.—NUMBER and TONNAGE of VESSELS (exclusive of NATIVE CRAFT) ENTERED and CLEARED at PORT DICKSON in each of the Years 1901, 1902, and 1903.

		 Enti	ened.	RED. CLEARED.			ENTERED AND CLEARED.		
YEA	is.	Number,	Tonnage.	Number,	Tonnage.	Number.	Tonnage.		
1901 1902 1903		 618 621 838	158,935 214,236 265,692	618 621 838	158,935 214,236 265,692	1,286 1,242 1,676	317,870 428,472 531,384		

No. 8 —Total Value of the Imports and Exports of Merchandise and of Bullion and Specie, so far as recorded, in each of the Years 1901, 1902, and 1903.

				IMPORTS.		Exports.				
	YEAR	S.	Merchandise.	Bullion and Specie.	TOTAL.	Merchandise.	Bullion and Specie.	TOTAL.		
1901			 Dollars. 3,561,616	Dollars. 284,054	Dollars. 3,845,670	Dollars. 7,610,100	Dollars. 25,269	Dollars. 7,665,369		
1902		•••	 5,782,094	78,820	5,860,914	7,997,714	7,714	8,005,428		
1903		•••	 4,883,387	645,819(a)	5,529,206	8,815,305	98,100	8,913,405		

Note.—It is stated in the Administration Report for 1903 that the imports and exports "refer to the trade of the State through the coast ports and Tampin, but not to goods coming and going over the failway line or by road to and from Seremban and Selangor. Whilst the bulk of the latter is Inter-State trade, some proportion is certainly through trade to and from places outside the Federated Malay States."

(a) Including copper coin.

No. 9.—Value of the Principal Articles Imported (including Bullion and Specie) in each of the Years 1901, 1902, and 1903.

Princi	PAL A	RTICLI	es.			!			
							1901.	1902.	1903.
							Dollars.	Dollars.	Dollars.
							16,840	55,063	66,153
se .							71,385	138,069	76,092
							26,111	13,505	15,215
							54,295	131.676	47,849
									74,820
			•••	•••		1			48,240
·	•• •		•••	•••	•••	i			18,049
			•••	•••	•••	i			145,566
aan .			••	•••	•••				62,439
•••	•• •			•••	•••				10.196
				•••	•••	1			
				•••	•••				1,443,497
;			••	•••	•••	•••			141,328
ks .			••	•••	•••				34,728
			••	•••	•••		51,333	98,413	66,376
_	_					1			
and po	ultry			•••	•••		46,948	104,863	141,638
							1	i	
				•••	•••	;	132,110		38,419
						i	19,644	52,424	47,937
							97,104	156,290	73,189
Mineral							170,872	224,767	211,195
							460,460	478,800	556,910
									73,020
				•••		- 1			16,836
	00111110		• •	•••					110,925
	•• •		••						744
			••	•••	•••				91,231
•			••	•••	•••	- 1			25,089
Gianana)			••	•••	•••	1			
	•		••	•••	•••				368,638
			••		•••	•••			(a) 40,867
			••	•••	•••	•••	6,816	0,900	6,267
:							1	222	
			••	•••	•••	•••			
			••	•••	•••		284,054	78,020	643,819
				•••	•••		- 1	-	2,000
	han	ks	ks	ks	ks	ks	se	16,840   71,385   71,385   26,111   54,295   65,443   65,443   65,443   62,601   70,808   124,671   16,935   13,955   995,301   50,870   ks   24,983   51,333   51,333   53 and poultry   46,948   132,110   19,644   170,872   460,460   114,132   203,272   46,407   1,55   5   41,638   27,219   105,029   21,608   6,816   1   1,55   105,029   21,608   105,029   21,608   105,029   21,608   105,029   21,608   105,029   21,608   105,029   21,608   105,029   21,608   105,029   21,608   105,029   21,608   105,029   21,608   105,029   21,608   105,029   21,608   105,029   21,608   105,029   21,608   105,029   21,608   105,029   21,608   105,029   21,608   105,029   21,608   105,029   21,608   105,029   21,608   105,029   21,608   105,029   21,608   105,029   21,608   105,029   21,608   105,029   21,608   105,029   21,608   105,029   21,608   105,029   21,608   105,029   21,608   105,029   21,608   105,029   21,608   105,029   21,608   105,029   21,608   105,029   21,608   105,029   21,608   105,029   21,608   105,029   21,608   105,029   21,608   105,029   21,608   105,029   21,608   105,029   21,608   105,029   21,608   105,029   21,608   105,029   21,608   105,029   21,608   105,029   21,608   105,029   21,608   105,029   21,608   105,029   21,608   105,029   21,608   105,029   21,608   105,029   21,608   105,029   21,608   105,029   21,608   105,029   21,608   105,029   21,608   105,029   21,608   105,029   21,608   105,029   21,608   105,029   21,608   105,029   21,608   105,029   21,608   105,029   21,608   105,029   21,608   105,029   21,608   105,029   21,608   105,029   21,608   105,029   21,608   105,029   21,608   105,029   21,608   105,029   21,608   105,029   21,608   105,029   21,608   105,029   21,608   105,029   21,608   105,029   21,608   105,029   21,608   105,029   21,608   105,029   21,608   105,029   21,608   105,029   21,608   105,029   21,608   105,029   21,608   105,029   21,608   105,029   21,608   105,029   21,608   105,029   21,608   105,029   21,608   105,029   21,608   105,029   21,608   105,	16,840   55,063

Note.—The Countries whence the articles were imported cannot be stated.

(a) Including fresh vegetables.

No. 10.-QUANTITIES and VALUE of the PRINCIPAL ARTICLES EXPORTED (INCLUDING BULLION and SPECIE) in each of the Years 1901, 1902, and 1903.

	19	01.	190	)2.	190	)3.
PRINCIPAL ARTICLES.	Quantities.	Value.	Quantities.	Value.	Quantities.	Value.
Coffee	9,769 27,019 3,897 7,520 176,797(a) 31,833 43,422(b) }	Dollars. 173,048 238,992 58,455 220,885 1,255,259(a) 93,001 5,073,090 {	8,655 22,792 2,428 10,521 209,928 33,942 39,569 (b)	Dollars. 150,328 330,471 41,727 365,249 1,125,014 79,034(a) } 5,837,604	9,354 19,749 2,328 6,882 173,957 43,009 47,489(b)	Dollars. 170,232 301,188 42,857 42,857 814,968 102,618  } 7,079,738
TOTAL VALUE OF ALL ARTICLES EXPORTED (INCLUDING BUL- LION AND SPECIE)	\$7,66	55,369	\$8,00	)5,428	\$8,91	3,405

The  $Pikul = 133\frac{1}{3}$  lbs. avoirdupois.

No. 11.—RATES of CUSTOMS DUTIES levied upon ALL DUTIABLE ARTICLES IMPORTED and EXPORTED at the end of the Year 1903.

[Under Notification No. 463 of 1903, which came into force on November 6th, 1903.]

	RATES OF DUTY LEVIED AT THE END OF THE YEAR 1903.			
Opium : Indian Other kinds		IMPORT I	UTIES per Chest containing 40 Balls per Chest, or Packet, weighing 120 Katis	
Spirituous Liquors: Vermouth Gin ("A.V.H.," "( Toddy Other kinds	Geneva Key	Brand," and si	per Gallon or 6 reputed Quarts milar varieties) per Case of 15 Bottles per Gallon or 6 reputed Quarts " " " "	3 00
	TOTAL AM	OUNT OF IMPO	RT DUTIES PAID INTO THE TREASURY	\$277,840
Cocoanuts			ad val	"Not exceeding 1½ %,
Coffee (b):  When the Singapo  """  Copra ""  Elephants' Tusks, Ive  Gambier	was was	\$22 s abo7e \$24 ,, \$26 ,, \$28	Pikul            " and not above \$2! per Pikul       ad val         " " " \$26       " "         " " " \$28       " "	Free. 1°/ ₉ 1½' ₉ 2½' ₉ 2½' ₉ "Not exceeding 1½' ₉ " 2½' ₉ (a)
Jungle Produce : Exported to any consumption th		e of the Fede	ration for bona fide use or }	Free.

Notes.—The Kati = 13 lbs.; the Pikul = 133 lbs. avoirdupois. The Bhara = 3 Pikuls.

For all articles, except Tin and Tin Ore, in respect of which the duty is assessed on an ad val. basis, the value of the article is taken at the average market price at Singapore from the 16th of one month to the 15th of the next month, with a deduction of 50 cts. per Pikul for freight and charges on exportation.

(a) This rate does not apply in cases in which a different rate is specially stipulated in the title for the land.

(b) The duty on "Parchment" Coffee is calculated on two-thirds of the gross weight, and on "Dry cherry" on one-third of the gross weight. Parchment Coffee is the bean with the outer husk of the cherry removed, but with the parchment-like inner covering dried on the bean. If the inner covering is removed the bean is said to be cleaned.

The Pikut = 13% lbs. avoirdupois.

Note.—The Countries to which the articles were exported cannot be stated.

(a) Revised figures.

(b) The weight of metallic tin, the ore being reduced to 68% of the gross weight. The export duty is collected on the net weight.

No. 11.—RATES of CUSTOMS DUTIES levied upon ALL DUTIABLE ARTICLES IMPORTED and EXPORTED at the end of the Year 1903—continued.

				]	DUTIA	вье А	RTICLE	s.	•				RATES OF DUTY LEVIED AT THE END OF THE YEAR 1903.
-				E	XPORT	Duti	ES-co1	ıt.					
Jungle Pr	rodnos-	_cant											
Gutta	Percha	and	leaves	and	bark, a	ınd ar	y part	of a	ll gutt	a-perc	ha-]		
prod	ucing t	rees b	elong	ing to	any sp	ecies o	f Dich	opsis	(Palaq	uiūm)	or		
	ena, con				-								·
	etah Tal	σ.		•••	•••	•••	•••	•••	•••	•••	,		
	•, ,,	D.		•••	•••	•••	•••	•••	•••	•••	}	ad ral.	80°/ ₀
	" "	D.	teh	•••	•••	•••	•••	•••	•••	•••	- 1		
	" "	O.	aier	•••	•••	•••	•••	•••	•••	•••	- 1		
	" 5"	ndek	1161	•••	•••	•••	•••	•••	• • •	•••	- !		
:		npor		•••			•••	•••	•1.	•••	- 1		
are o shall Other	Percha obtained I have c jungle jar, Gh	or any l from ultivat produ	such trees ed su ce, ir	growii ch tree icludin	, bark ng on s to th g Tin	aliena e satis aber,	ted land sfaction Firewo	l, the of th od, A	holder 1e Resi Iangro	where ident ve Ba	eof } .rk, }	,	2½°/°,
	hs (not				, Kaja	ng, sa	imier, v	roou	Ons, a	na ou	uer (	,,	10 /0
Minerals : Gold Tin (b)	•••											"	5%
W:	hen the	Singa			elegraj 	phed d	aily) ez	zceede	ed \$31 <u>/</u>	per Pi	$^{kul}\}$	per Bhara	\$10 50 cts. (b) (c)
Lode	Tin		•								-		{ Half of current rates for
			•••	•••	•••	•••	•••	•••	•••	•••	•••		Alluvial Tin (d)
	Manufa		•••	• · •	•••	•••	•••	•••	•••	•••	•••		Same as for Tin.
Ex	Ore (b) cported will be	under								re that	tit}		68% of the duty on Tin
					•								$(68^{\circ})_{o}$ of the duty on Ti
Ex	sported	withou	ıt suc	h guar	antee	•••	•••	•••	•••		•••	_	with an additional du
*** **	411											7117	of \$30 per Pikul.
Wolfra		•••	•••	•••	•••	•••	•••	•••	•••	•••	•••	per Pikul	\$1 (e)
Other l	Mineral	s	•••	•••	•••	•••	•••	•••	•••	•••	•••	ad val.	50%
Oil, Cocoa	nut			•••					•••	•••		"	"Not exceeding 1½%"
Pepper	•••		•••	•••	•••	•••	•••	•••	•••		•••	"	2½% (f)
Rubber, cı	ultivate	d	•••	•••		•••		•••				ad val.	"Not exceeding 1½%"
Sugar		•••		•••	•••	•••	•••					"	1%
., Can	ıe			•••		•••						per Pikul	l ct.
Tapioca									•••			ad val.	2½°/, (f)
		Тота	r. Am	GUNT	of Ex	PORT I	DUTIES	PAID	INTO	THE '	TREAS	ory	\$1,021,661 (a)

No. 12.—AMOUNT of MONEY ORDERS ISSUED and PAID in each of the Years 1901, 1902, and 1903.

_		YEARS		Amount of Money Orders				
		J. EAR	٠.	Issued	Paid.			
	1901	•••		 Dollars. 94,720	Dollars. 23,284			
	1902	•••		 111,078	22,811			
	1903		•••	 126,585	26,301			

No. 13.—TELEGRAPHS AND TELEPHONES:—There were 259 miles of Line open at the end of 1903.

Note.—See Notes on preceding page.

(a) Of this sum, \$987,082 was collected on Tin and Tin Ore. Details for the other articles cannot be stated.

(b) A fee of 3 cts. per Pikul was charged for weighing Tin, Tin Ore, and Wolfram.

(c) For each rise of \$1 per Pikul in the price of Tin above \$32, and up to \$38 per Pikul, the duty was increased 25 cts. per Bhara; and when above \$38 per Pikul the duty increased by 50 cts. per Bhara for each rise in price of \$1 per Pikul.

(d) Subject to a minimum rate of 5% ad ral., except in the case of the Rin Lode at Jelebu, where the export duty was fixed at \$ per cent. ad val.

(e) Subject to a rebate of the amount of any difference between the duty so paid on any Wolfram, and 8% of the actual price realised by sale thereof in the Colony.

(f) This rate does not apply in cases in which a different rate is specially stipulated in the title for the land.

No. 14.—Statistics of the Private Railway in Sunjei Ujong in each of the Years 1901, 1902, and 1903.

				LENGTH			Reci	HPTS.		Working Expenses.					
	Year	s.		OF LINE OPEN AT THE END OF THE YEAR.	TRAIN MILEAGE.	Coach- ing.	Goods, includ- ing Live Stock.	Other.	TOTAL.	Traffic Expen- ses.	Mainten- ance of Ways and Works.	Loco- motive Power.	Other.	Тотаь.	
1901				Miles. 25	Miles. 64,272		Dollars. 142,494	Dollars. 4,057	Dollars. 187,126	Dollars. 43,560	Dollars. 21,210	Dollars. 24,858	Dollars. 7,492	Dollars. 97,120	
1902	•••	•••		25	60,388	43,144	138,931	4,239	186,314	41,828	20,832	25,914	5,208	93,812	
1903	•••	•••	•••	25	63,931	49,669	135,588	3,629	188,886	47,567	21,337	30,604	6,903	106,411	
											-				

Note.—The Government railway from Sclangor to Scremban was opened for traffic on April 2nd, 1903. The Government railways in the Malay States were federated at the commencement of 1903. For details, see under Perak, Table No. 14, p. 782.

No. 15.—Abstract of Meteorological Observations taken at Seremban in each of the Years 1901, 1902, and 1903.

						т	EMPERATU	TEMPERATURE OF THE AIR IN THE SHADE.							
		Mon	rns.				1901.			1903.					
				·		Mean Maximum.	Mean Minimum.	Mean.	Mean Maximum.	Mean Minimum.	Mean.	1901.	1902.	1903.	
January						Deg. Fah. 86*6	Deg. Fah. 75·3	Deg. Fah. 78'8	Deg. Fah.	Deg. Fah.	Deg. Fah.	Inches. Nil.	Inches. 4.77	Inches.	
February	,			•••		87:6	73 <b>·7</b>	79:3				4.14	5.03	3.83	
March				•••		88.7	74.6	80.8	<u> </u>	Not stated.	1	6.73	4.95	2.92	
April		•••				88.8	75.3	81.3			l	17:91	8.25	5.98	
May						89.1	75.8	82.0	90	70	) (	6.13	9.92	6.02	
June			•••			88.7	76.1	82.2	88	69		8.03	2.99	5.46	
July			•••	•••		87-9	75.0	81.2	88	70		5.28	5.13	4.99	
August						88-3	75·5	81.6	88	69	Not stated.	9.59	4.50	6.67	
Septembe	er		•••			88.3	75-6	81.2	91	69	ts {	2.42	5.11	3.98	
October						88-4	75.6	81.2	92	68	×	5.54	10.73	6.71	
Novembe	er			•••	•••	86.2	74.0	79.0	90	67		12.72	11.15	7.50	
Decembe	r					87:3	75.5	79-9	92	70	J	4.11	8.69	5.81	
	For	тне Ү	EAR	•••		87.9	74.8	80.7				82.90	81.23	64.50	

Note.—Owing to "most of the instruments at Scremban having become largely inaccurate," no records were kept of the meteorological observations, other than rainfall, during the year 1902 and part of 1903.

House of Commons Parliamentary Papers Online. Copyright (c) 2006 ProQuest Information and Learning Company. All rights reserved.

# FEDERATED MALAY STATES:-PAHANG.

No. 1.—Approximate Area, and Population of each Sex, according to the Census taken in each of the Years 1891 and 1901, and as estimated on 31st December, 1903.

Approximate							Population.		
AREA.		YEARS	•		;	Males.	ales. Females.		
	(† 1891 (Census)					_	_	(a) 57,462	
Square Miles. 14,000	{ 1901 ( ,, )		•••	•••		46,746	35,970	(b) 84,113	
	1903 (Estimated)			•••	••• :	Not s	tated.	85,000	

⁽a) It is stated that the enumeration of the population in 1891 was far from being complete.(b) Inclusive of 1,397 Malays, sex not stated.

No. 2.—Number of Births and Deaths Registered in each of the Years 1901, 1902, and 1903.

	Years.						Віктия	3.	Deaths.			
} :	Y EARS,				Males.	Females.	TOTAL.	Males.	Females.	TOTAL.		
1901						848	878	1,726	1,521	668	2,189	
1902			***			958	889	1,847	1,424	770	2,194	
1903						901	914	1,815	1,593	. 693	2,286	

No. 3 .- TOTAL AMOUNT of the PUBLIC REVENUE and EXPENDITURE in each of the Years 1901, 1902, and 1903.

	_	_		1901.	1902.	1903.		
REVENUE (a)	'		 		Dollars. 438,558	Dollars. 418,311	Dollars. 416,916	
Ex.PENDITURE	•••		 •••	•••	(b) 591,508	602,244	641,009	

Note.—The Straits Settlements silver dollar was made the standard coin of the Federated Malay States in 1903. British and Mexican dollars were treated as its equivalent to 31st August 1901, when they ceased to be legal tender. Prior to 1903 British and Mexican dollars were current, as in the Straits Settlements.

(a) Exclusive of loans raised.

(b) Exclusive of interest on loans. The amounts due each year were added to the debts owing to the Governments of Perak and Selangor. At the end of 1901 the total amount of interest owing (§356,206) was remitted by those States.

No. 4 .- Amount of the various Branches of the Public Revenue and Expenditure during the Year 1903.

BRANCHES OF REVENUE.	Gross Amount.	BRANCHES OF EXPENDITURE.	GROSS AMOUNT.
Customs (Export Duties (a)) Port and Harbour Dues Licenses Other Land Revenue Rents, exclusive of Land Fries, Forfeitures, and Fees of Court Fees of Office Posts, Telegraphs, and Stamps Reimbursements Reimbursements Municipal Miscellaneous Miscellaneous	Dollars. 196,830 3,856 102,851 931 47,168 293 12,305 5,872 11,754 521 13,657 7,983 12,034 861	Establishments: Personal Emoluments Other Charges Salaries and Allowances to Nativo Chiefs Pensions and Retired Allowances Public Works Interest Federal Charges Special Expenditure Miscellaneous	Dollars.  174,186 120,952 81,954 2,389 195,211 4.576 35,977 14,020 13,764
Loans raised	200,000		

⁽a) The Import duties for Pahang are collected in Selangor and included in the figures given for that State.

No. 5.—Amount of Public Debt outstanding at the end of each of the Years 1901, 1902, and 1903.

T.,	AMOUNT OF PUB	LIC DEBT OUTSTAN	DING AT END OF
То wном Due.	1901.	1902.	1903.
To Selangor Government	\$ 3,141,568 349,135	\$ } 3,691,003	\$ 3,891,003
TOTAL	3,491,003	3,691,003	3,891,003

Note.-The above loans are free of interest.

No. 6.—Total Value of the Imports and Exports of Merchandise and of Bullion and Specie (a) in each of the Years 1901, 1902, and 1903.

		Imports.		Exports.				
Years.	Merchandise.	Bullion and Specie.	TOTAL.	Merchandise.	Bullion and Specie.	TOTAL.		
1901 1902 1903	Dollars. 834,736 754,279 954,447	Dollars. 122,170 106,600 180,061	Dollars. 956,906 860,879 1,134,508	Dollars. 1,870,096 2,237,858 2,771,316	Dollars. 786,503 735,012 565,366	Dollars. 2,656,599 2,972,900 3,336,682		

(a) The returns of imports and exports, by sea, are for the principal ports only. Overland imports of opium and exports of gold and tin only are included.

No. 7.—VALUE of the PRINCIPAL ARTIGLES (including BULLION and SPECIE) IMPORTED in each of the Years 1901, 1902, and 1903.

			VALUE OF	Imports.		
PRINCIPAL ARTICLES.	190	01	190	)2.	1903.	
	Quantities.	Value.	Quantities.	Value.	Quantities.	Value.
Coal	ns Bags 273	Dollars. 34,785	56	Dollars. 1,140 26,072	572	Dollars. 14,750 39,891
Grain :		277,570 10,425	32,209	223,088 897	39,770	232,735 38,535
Machinery and Railway and ! Telegraph Materials ! Malt Liquors ,		83,549 7,349		83,219 3,917	-	103,118 3,724
Oils:       Kerosone	944 sts 139 lue — uls 12,192 lue — uls 1,177	24,488 6,415 126,490 29,904 9,858 19,783 12,141 27,914	7,434 461 155 16,156 1,152	24,789 4,841 139,500 26,241 21,723 11,497 9,368 24,781	9,269 1,561 156 15,780 1,903	26,250 10,332 158,730 15,303 7,629 14,648 14,934 36,163
Bullion and Specie :  Bullion : Gold		1,535 120,635	= 1	106,600	=	180,061
TOTAL VALUE OF ALL ARTICLE IMPORTED (INCLUDING BULLIO AND SPECIE)	ES	56,906	\$860	),879	\$1,13	4,508

A pikul=133 lbs. (Avoirdupois).

Notes.—The returns of imports and exports, by sea, are for the principal ports only. Overland imports for opium only are included.

The Countries whence the articles were imported cannot be stated.

No. 8.—QUANTITIES AND VALUE of the PRINCIPAL ARTICLES (including Bullion and Specie, Exported in each of the Years 1901, 1902, and 1903.

D	19	01.	19	02.	19	03.
PRINCIPAL ARTICLES.	Quantities.	Value.	Quantities.	Value.	Quantities.	Value.
Fish, Salt	10,273 76 1,006  1,655 22,339 (a) 415 23,948	Dollars. 41,820 6,144 131,029 81,973 8,875 65,840 1,507,882 5,287 786,503	4,500 78 339  4,668  23,114 (a) 80	Dollars. 31,500 8,553 34,549 125,155 21,443 123,400 1,531,237 5,706 735,042	6,685 101 478 9,391 25,275 (a) 44 12,441	Dollars, 97,103 10,615 53,191 160,524 34,482 255,362 2,111,726 611 565,366
TOTAL VALUE OF ALL ARTICLES EXPORTED (INCLUDING BULLION AND SPECIE)	\$2,65	6,599	\$2,97	2,900	\$3,33	6,682

The  $Pihul = 133\frac{1}{3} \ lbs$ , avoirdupois.

-See note (a) to Table No. 6.

The Countries to which the articles were exported cannot be stated.

No. 9.—RATES OF CUSTOMS DUTIES levied on all DUTIABLE ARTICLES IMPORTED AND EXPORTED on 1st January, 1904.

[Under Notification No. 12 of 1904, which came into force on January 1st, 1904.]

		. D	UTIABL	e Art	ICLES	•					RATES OF DUTY ON JANUARY 1ST, 1904.
Onium—			Impor	т Дит	TES.						
Indian Other-than Indian Spirituous Liquors Vermouth Toddy Tobacco (all varieties of Asiatic tobaccos)	   f Chine	     se, Jap		•••	[*] 		or		weighi  	ning 40 Balls ng 120 Katis per Gallon ", ", per Pikul	\$440 \$440 50 cts. 25 " 12 ", \$10
			Export	Dur:	ies.						
Agricultural Products— Tapioca, gambier, pep Cocoanuts, copra, coco	per and					on alie	nate	d lands		ad ral.	2½°/. Not exceeding 1½°/.
lotfee : (a)										"	5 - 2 /6
When the price is belo	per Pik	cul up	to \$24 i		 ve					",	Nil.
When the price is belo " \$22 When above \$24 per P " " \$26 "	per Pik Pikul up	to \$20 \$20 \$20	to \$24 i 5	nclusi 	•••					"	Nil.
When the price is belo " \$22 When above \$24 per P " " \$26 " " " \$28 Sugar	per Pik Pikul up 	to \$20 \$20 	to \$24 i	nclusi	 					" " " " " " " " " " " " " " " " " " " "	Nil. 17, 11,000 20,000 21,800 10,000
When the price is belo \$22 When above \$24 per P \$24 per P \$26 per P \$28 per P \$28 per P \$28 per P \$28 per P \$30 per P \$40 per P \$40 per P \$40 per P \$40 per P \$40 per P \$40 per P \$40 per P \$40 per P \$40 per P \$40 per P \$40 per P \$40 per P \$40 per P \$40 per P \$40 per P \$40 per P \$40 per P \$40 per P \$40 per P \$40 per P \$40 per P \$40 per P \$40 per P \$40 per P \$40 per P \$40 per P \$40 per P \$40 per P \$40 per P \$40 per P \$40 per P \$40 per P \$40 per P \$40 per P \$40 per P \$40 per P \$40 per P \$40 per P \$40 per P \$40 per P \$40 per P \$40 per P \$40 per P \$40 per P \$40 per P \$40 per P \$40 per P \$40 per P \$40 per P \$40 per P \$40 per P \$40 per P \$40 per P \$40 per P \$40 per P \$40 per P \$40 per P \$40 per P \$40 per P \$40 per P \$40 per P \$40 per P \$40 per P \$40 per P \$40 per P \$40 per P \$40 per P \$40 per P \$40 per P \$40 per P \$40 per P \$40 per P \$40 per P \$40 per P \$40 per P \$40 per P \$40 per P \$40 per P \$40 per P \$40 per P \$40 per P \$40 per P \$40 per P \$40 per P \$40 per P \$40 per P \$40 per P \$40 per P \$40 per P \$40 per P \$40 per P \$40 per P \$40 per P \$40 per P \$40 per P \$40 per P \$40 per P \$40 per P \$40 per P \$40 per P \$40 per P \$40 per P \$40 per P \$40 per P \$40 per P \$40 per P \$40 per P \$40 per P \$40 per P \$40 per P \$40 per P \$40 per P \$40 per P \$40 per P \$40 per P \$40 per P \$40 per P \$40 per P \$40 per P \$40 per P \$40 per P \$40 per P \$40 per P \$40 per P \$40 per P \$40 per P \$40 per P \$40 per P \$40 per P \$40 per P \$40 per P \$40 per P \$40 per P \$40 per P \$40 per P \$40 per P \$40 per P \$40 per P \$40 per P \$40 per P \$40 per P \$40 per P \$40 per P \$40 per P \$40 per P \$40 per P \$40 per P \$40 per P \$40 per P \$40 per P \$40 per P \$40 per P \$40 per P \$40 per P \$40 per P \$40 per P \$40 per P \$40 per P \$40 per P \$40 per P \$40 per P \$40 per P \$40 per P \$40 per P \$40 per P \$40 per P \$40 per P \$40 per P \$40 per P \$40 per P \$40 per P \$40 per P \$40 per P \$40 per P \$40	per Pik Pikul up	cul up to \$20 	to \$24 i	nclusi	•••	 				per Pikul ud val.	Nil. 178 148 257 257 257 218 107 1 cent. 107
When the price is below \$22 per P \$22 per P \$24 per P \$25 per P \$25 per P \$25 per P \$25 per P \$25 per P \$25 per P \$25 per P \$25 per P \$25 per P \$25 per P \$25 per P \$25 per P \$25 per P \$25 per P \$25 per P \$25 per P \$25 per P \$25 per P \$25 per P \$25 per P \$25 per P \$25 per P \$25 per P \$25 per P \$25 per P \$25 per P \$25 per P \$25 per P \$25 per P \$25 per P \$25 per P \$25 per P \$25 per P \$25 per P \$25 per P \$25 per P \$25 per P \$25 per P \$25 per P \$25 per P \$25 per P \$25 per P \$25 per P \$25 per P \$25 per P \$25 per P \$25 per P \$25 per P \$25 per P \$25 per P \$25 per P \$25 per P \$25 per P \$25 per P \$25 per P \$25 per P \$25 per P \$25 per P \$25 per P \$25 per P \$25 per P \$25 per P \$25 per P \$25 per P \$25 per P \$25 per P \$25 per P \$25 per P \$25 per P \$25 per P \$25 per P \$25 per P \$25 per P \$25 per P \$25 per P \$25 per P \$25 per P \$25 per P \$25 per P \$25 per P \$25 per P \$25 per P \$25 per P \$25 per P \$25 per P \$25 per P \$25 per P \$25 per P \$25 per P \$25 per P \$25 per P \$25 per P \$25 per P \$25 per P \$25 per P \$25 per P \$25 per P \$25 per P \$25 per P \$25 per P \$25 per P \$25 per P \$25 per P \$25 per P \$25 per P \$25 per P \$25 per P \$25 per P \$25 per P \$25 per P \$25 per P \$25 per P \$25 per P \$25 per P \$25 per P \$25 per P \$25 per P \$25 per P \$25 per P \$25 per P \$25 per P \$25 per P \$25 per P \$25 per P \$25 per P \$25 per P \$25 per P \$25 per P \$25 per P \$25 per P \$25 per P \$25 per P \$25 per P \$25 per P \$25 per P \$25 per P \$25 per P \$25 per P \$25 per P \$25 per P \$25 per P \$25 per P \$25 per P \$25 per P \$25 per P \$25 per P \$25 per P \$25 per P \$25 per P \$25 per P \$25 per P \$25 per P \$25 per P \$25 per P \$25 per P \$25 per P \$25 per P \$25 per P \$25 per P \$25 per P \$25 per P \$25 per P \$25 per P \$25 per P \$25 per P \$25 per P \$25 per P \$25 per P \$25 per P \$25 per P \$25 per P \$25 per P \$25 per P \$25 per P \$25 per P \$25 per P \$25 per P \$25 per P \$25 per P \$25 per P \$25 per P \$25 per P \$25 per P \$25 per P \$25 per P \$25 per P \$25 per P \$25 per P \$25 per P \$25 per P \$25 per P \$25 per P \$25 per P \$25 per P \$25 per P \$25 per P \$25 per P \$25 per P \$25 per P \$2	per Pik Pikul up	cul up to \$26 \$25	to \$24 i	nclusi						" " " " per Pikul	Nil. 17/8 11/8 25/16 25/16 21/8 10/7 1001 81.50
When the price is belowed by the work of the work of the work of the work of the work of the work of the work of the work of the work of the work of the work of the work of the work of the work of the work of the work of the work of the work of the work of the work of the work of the work of the work of the work of the work of the work of the work of the work of the work of the work of the work of the work of the work of the work of the work of the work of the work of the work of the work of the work of the work of the work of the work of the work of the work of the work of the work of the work of the work of the work of the work of the work of the work of the work of the work of the work of the work of the work of the work of the work of the work of the work of the work of the work of the work of the work of the work of the work of the work of the work of the work of the work of the work of the work of the work of the work of the work of the work of the work of the work of the work of the work of the work of the work of the work of the work of the work of the work of the work of the work of the work of the work of the work of the work of the work of the work of the work of the work of the work of the work of the work of the work of the work of the work of the work of the work of the work of the work of the work of the work of the work of the work of the work of the work of the work of the work of the work of the work of the work of the work of the work of the work of the work of the work of the work of the work of the work of the work of the work of the work of the work of the work of the work of the work of the work of the work of the work of the work of the work of the work of the work of the work of the work of the work of the work of the work of the work of the work of the work of the work of the work of the work of the work of the work of the work of the work of the work of the work of the work of the work of the work of the work of the work of the work of the work of the work of the work of the work of t	per Pikul up	to \$20 \$20 	to \$24 i	nclusi	    r, Bil	   eh, Bav				per Pikul ad val. " per Pikul	Nil. 17/8 14/8 22/7 21/8 11/9 1 cent. 10/1 10/1 81.50 80.75 \$0.60
When the price is belo  " \$22  When above \$24 per P  " \$26  " \$28  ugar	per Pik Pikul up " " " " " " " " " " " " " " " " " " "	tul up to \$20 \$20 Ierah, Purch	to \$24 i	nclusi	   r, Bil	    eh, Bav	   wal,	Talam		per Pikul ud val.  per Pikul	Nil. 17/ 11/ 24/ 24/ 24/ 24/ 24/ 10/ 1 cent. 10// 10/ 81.50 80.75 80.60 \$0.50 \$0.40
When above \$24 per P  "	per Pik ikul up Ikan M, Selor ng (inel Layor P	cul up to \$24 \$25 lerah, Purch Selaya uding 'ari, D	to \$24 i	nclusi	    r, Bil	   eh, Bav	wal,	Talam		per Pikul ad val. per Pikul	Nil. 17's 14's 24's 25's 25's 16'/s 1 cent. 10'7, 10's \$1.50 \$0.75 \$0.60 \$0.50

⁽a) The duty on parchment coffee is calculated on two-hirds of the gross weight, and on dry cherry on one-third of the gross weight. Parchment coffee is the bean with the outer husk of the cherry removed but with the parchment-like inner covering on the bean. If the inner covering is removed the bean is said to be cleaned.

(b) Trade name for a mixed variety of small fish. Includes Butir Nakar, Anak Bakor, Anak Bawal, Anak Khékheh, Belalah Mata, &c.

House of Commons Parliamentary Papers Online.

Copyright (c) 2006 ProQuest Information and Learning Company. All rights reserved.

⁽a) The weight of metallic tin—the ore being reduced to 68% of gross weight. The export duty is collected on the net weight.

No. 9.—Rates of Customs Duties levied on all Dutiable Articles Imported and Exported on 1st January, 1904—continued.

DUTIABLE ARTICLES.	RATES OF DUTY ON JANUARY 1ST, 1904.
EXPORT DUTIES—continued.	1
Jungle Produce, exclusive of timber, rubber, and getahs— Jungle produce exported to any other State of the Federation for bona fide	Free.
use or consumption therein	1
Timber, rubber, and getahs (not cultivated) other than those specified below— Timber, rubber, and getahs exported to any other State of the Federation	/"
for bona fide use or consumption therein	Free.
Other timber, rubber, and getahs (not cultivated) ad val. Gutta Percha and leaves and bark and any other part of all Gutta Percha-)	10°/,
producing trees belonging to any species of Dichopsis (Palaquium) or Payena, commonly known as:	
Getah Taban Merah	
, , Sutra	80°/ ₀
,, ,, l'uteh	
., " Chaier	
" Sempor	
[Exemptions: Any Gutta Percha or any such leaves, bark, or other part as aforesaid which are obtained from trees growing on alienated land, the holder whereof shall have cultivated such trees to the satisfaction of the Resident, on all which an export duty of $2\frac{1}{2}O_0^2$ , ad ralorem is	
hereby imposed.]	
Minerals— Gold	[5%], of the value of the export calculated at the rate of 4l. sterling per oz., subject to a robate of the amount, if any, whereby the duty as paid on any gold exceeds 5%, of the value of such gold as declared in a written certificate from such bank or other authority as the
[Exemption: Gold won by persons who have paid a commutation fee in lieu of export duty under section 115 of the Mining Enactment, 1899, or under any similar provision of law.]	Resident may approve.
Tin (a)	10 per cent.
ad ralorem duty has been, or may hereafter be, specially granted.]  Tin ore exported under such guarantees as the Resident may require that it will be smelted in the Colony of the Straits Settlements (a) }  [Exemption: Tin ore exported by certain companies, leaseholders, and others to whom has been, or may hereafter be specially granted the privilege of exporting tin ore on payment of a duty of 10%, ad valorem on 65%, or a duty of 8%, ad valorem on 65% of the gross weight.]	10% ad valorem on 68% of the gross weight.
Tin ore exported without such guarantees (a)	Duty as above plus an additional duty of \$30 per Pikul.
Manufactured tin	Same as tin.
in the Colony.]  Minerals not specified ad ral.  [Exemption: Minerals exported by certain companies, leaseholders, and others to whom privileges have been, or may hereafter be, granted.]	,η <b>"]</b> ₀
TOTAL AMOUNT OF EXPORT DUTIES PAID INTO THE TREASURY DURING 1903	\$196,830 (b)

Notes.—A Pikul = 133\frac{1}{2} lbs.; a Kati, 1\frac{1}{4} lbs.

In the case of all articles in respect of which export duty is assessed on an ad ratorem basis, the value of the article will be taken at a rate to be fixed from time to time by the Government, which rate will be based on the latest ascertained market price in Singapore less the cost of freight and charges on exportation.

(a) For weighing tin, tin ore, and wolfram a fee of 3 cents per pikul, and for weighing opium a fee of \$1.60 per chest is charged.

(b) Of this sum \$171,023 was collected on tin and tin ore.

Details for other articles cannot be stated.

No. 10.—Number of Letters, Post Cards, Parcels, &c., Received and Despatched in each of the Years 1901, 1902, and 1903.

	YEARS.	Letters.	Post Cards.	Parcels.	PRINTED PAPERS AND PATTERNS.
Received	1901 1902 1903	No. 64,060 75,023 107,147	No. 1,143 1,746 2,452	No. 2,817 3,283 4,046	No. 32,694 33,237 39,545
Despatched	1901 . 1902 1903	63,693 71,941 105,959	994 1,162 2,273	$^{1,535}_{1,690}_{2,505}$	5,544 6,573 13,338

No 11.—AMOUNT of MONEY ORDERS ISSUED and PAID in each of the Years 1901, 1902, and 1903.

				AMOUNT OF M	JONEY ORDERS.
	YEA	RS.		Issued.	Pard,
			Ī	Dollars.	Dollars.
1901				34,358	6,244
1902	•••	•••		53,691	4,363
1903	•••		!	105,672	9,241
! •					

Note,-There were 1,138 Money Orders issued and paid in 1901, 1,566 in 1902, and 2,650 in 1903.

TELEGRAPHS AND TELEPHONES.--There were 61 miles of line open in Pahang at the end of 1903.

No. 12.—METEOROLOGICAL OBSERVATIONS.—AMOUNT of RAINFALL at PEKAN in each of the Years 1901, 1902, and 1903.

									RAINFALL.	
		<b>M</b> 10	ONTHS.					1901,	1902.	1903.
						-		Inches.	Inches.	Inches.
January	•••	•••		•••		•••	•••	13.21	2	14.80
February		•••		•••	•••	•••	•••	6.79	Details cannot be given.	17.25
March		•••	•••	•••	•••	• • • •	•••	5.60	*	1:31
April				•••	•••	•••	•••	S:30	5.0	8.75
May					•••		•••	5.49	ž	. 5.60
June	•••	•••					•••	8.72	<del>2</del>	\$.09
July			•••	•••	•••		•••	2.93	Ě	3.21
August						•••	•••	5.20	ä	7.06
September	•••			•••			•••	10.11	×	6.24
October	•••	•••	•••					10.64	4	18:39
November		• •		•••		•••	•••	10.91	摄	16.88
December	•••	•••	•••	•••	•••		•••	24.46	ă	26·72
	•••	•••	•••	•••	•••	•••				-
Тот	AL FOI	THE	YEAR	•••	•••			112.66	99.78	134.30

Note.—The Mean Maximum, Mean Minimum, and Mean Temperatures at Pekan for the Years 1901, 1902, and 1903 were as follows:—

Tes	MPERATU	RE.			1901.	1902.	1903.
Mean Maximum	•••				Deg. Fah. 92·1	Deg. Fah. 90-2	Deg. Fah. 94.0
Mean Minimum		•••	•••	•••	70.6	71.0	70.0
Mean	•••	•••	•••	•••	81.3	80∙0	80.0

# TERRITORY ADMINISTERED BY THE BRITISH NORTH BORNEO COMPANY.

[Incorporated by Royal Charter, dated November 1st, 1881.]

No. 1.—Area and Population of the Territory of British North Borneo (including Balambangan, Banguey, Mallewalli, and numerous Islands) according to the Census of 1901, and as Estimated in 1905.

YEARS.	Area.	Population.
1901 (Census) 1905 (Estimated)	Sq. Miles. 31,106 {	104,527 160,000

No. 2.—Statistics as to Revenue and Expenditure, Trade and Shipping for each of the Years 1901, 1902, and 1903.

[The Returns have been supplied by the British North Borneo Company.]

Y	ČEARS.		Fı	nance.		Tra	DE.		Shipi (Figures for Sand	or the Port
			Revenue.	Expenditure. $(b)$	Total Imports.	Total Exports.	Imports of Treasure.	Exports of Treasure.	Entered.	Cleared.
1901		•••	Dollars. 658,930	Dollars. 431,219	Dollars. 3,262,763	Dollars. 3,382,387	Dollars. 254,610	Dollars. 137,548	Tons. 108,882	Tons. 109,358
1902			830,157 918,059	541,980 609,927	3,807,621 3,229,310	3,671,004 4,212,151	476,725 331.477	106,695 179,225	Cannot 1	oo stated.

Note.—Mexican and British dollars were current in British North Borneo in the above-mentioned years—the Straits Settlements dollar not having been made the standard coin until 1905.

(a) Inclusive of sums realised by land sales.
(b) Exclusive of sums expended on Railway and Telegraph Construction, Public Works, Government Vessels, &c., amounting to \$1,337,159 in 1901, \$1,070,215 in 1902, and \$1,196,336 in 1903.

No. 3.—QUANTITIES and VALUE of PRINCIPAL ARTICLES (including TREASURE) IMPORTED and EXPORTED during the Year 1903.

Principal Articles.	1		PRINCIPAL ARTICLES.	_	orts.
	Quantities.	Value.		Quantities.	Value.
Aërated waters — Bailding materials — Cloth — Coal Tons Damar Pikuls Fruit and vegetables — Grain, including rice and flour Pikuls Gutta-percha and india- rubber	21,695 3,005 21,592 56,550 1,935	Dollars, 42,697 32,688 419,332 9,176 23,062 32,104 847,159 24,167 77,712 76,520 70,262 42,971 119,170 27,380 208,288 93,425 125,599 92,837 19,885 123,299 38,211 334,477	Birds' nests	866 9 711 17,729 12,900 2,429 764 928 67,834 47,341 915,628 13,053 743 628	Dollars. 90,126 26,242 143,235 54,772 66,817 13,352 100,631 90,657 188,546 82,388 436,616 2,312,750 43,224 16,980 179,225
TOTAL VALUE OF ARTICLES IMPORTED (including TREASURE)	_	\$3,229,810	TOTAL VALUE OF ARTICLES EXPORTED (including TREASURE)	_	\$4,212,151

Note.—The Countries whence the articles were imported and to which exported cannot be stated. The pikul =  $133\frac{1}{2}$  lbs.

21405-- !

2 C

No. 4.—RATES of CUSTOMS DUTIES LEVIED on PRINCIPAL DUTIABLE ARTICLES IMPORTED, and on ALL DUTIABLE ARTICLES EXPORTED, during the Year 1903.

		Pı	RINCIP	AL AR	TICLE	s.					RATES OF DUTY LEVIE DURING 1903.
			Імро	кт От	TIES.						Dollars cents.
Beer and porter, in bot	le	•••			•••					uart Bottles	0 50
Beer and porter, in both	ժ	•••	•••	•••	•••	•••		•••		per Gallon	0 25
onl and coke Coffee	•••	•••		•••	•••	•••	•••	•••	•••	per Ton	0 50 0 03
	and po			•••				•	•••	per Kati	0 Vo
Jars. Gusi. Tajan. &c.	old									Each	5 00
ish, salt	new,	and im	itation	is of al	bove	•••	•••	•••	•••	\	0 50
Sish, salt Slassware	•••			•••	•••	•••	•••	•••	•••	per Pikul ad val.	0 25 5%
Inhawlashawu inaladin	a all w	 vadv-m	ada al	athina	hoote	and a	hoor '	nats, ca	*** 1		1001
or bonnets, artificial eather and paper, and	flowers.	feathe	rs and	l umbr	ellas	•••	•••		1	"	10°/ ₆ 5°/ ₀
letals:		•		•							,,
Brassware, copperwa Gongs, plates, gade	re, and	white	metal :	: l ornan	nantal	hrnaat	vo <b>ro</b>			per Kati	1 00
Trays, bowls, and	orasswa	re				V116341		•••	•••	′ "	0 72
Trays, bowls, and Hinges, locks, and	nails	•••		•••	•••	•••	•••	•••		ad"val.	10%
Machines, labour sav	ing, not	work	ed by s	steam j	power	•••	••	•••	•••	,.	10% Free.
Other machinery Metals, raw and man	 nfactur	ed. if	for m	rnogoa	of ne	 ricultr	re. mi	ning "	 nd 1	_	
shipbuilding	***		pu	. 1.0208			,	6, 11	``` }	-	Free.
Other Metals:									,		A.
Manufactured Unmanufactured	•••	•••	•••	•••	•••	•••		•••	•••	ad val.	10°/。 3°/•
Unmanufactured	•••	•••	•••	•••	•••	•••	•••	•••	•••	.,	·>-1,
ils:										Laura 07 71	0 25
Kerosene Other oils used for be	 irning	•••	•••	•••	•••	•••			e of a	bout 65 Lbs.	0 20
Cocoanut, kachang, o	r benn	•••	•••			•••		••	"	per Kati	0 02
For painting purpose	4	•••	•••	•••	•••		•••	•••	•••	ad val.	10°/° 10°/° 0 50
lailway, telegraph, and	l tramw	ay ma	terials		•••	•••	•••	•••	•••	1	100/2
alt	•••	•••	•••	•••	•••	•••	•••	•••	•••	per Pikul	0 50
pirits :											
European Australian	, or An	erican	brand	lies, wl	hiskies	, gin ₃ ,	&c. :				
In bottles In casks Gin	•••			•••	•••	•••	per do	zen rep	uted G	Duart Bottles	3 00 1 50
In casks Gin	•••	•••	•••	•••	•••	•••	•••	***	Care	of 15 Flashs	7 50
Liqueurs, absinthe.	ordials.	or oth	ier spi	rituou	s liqu	ors. ì		per	1.2 1	lumed Doda's	4 00
Liqueurs, absinthe, o	rs of al	l kinds	conta	ining	apirita	11	er ao:	еп тери	ira Q	mart Doutes	4 00
ugar, raw or brown	•••		•••	•••	•••	•••	•	•••	•••	per Kati.	$\begin{array}{ccc} 0 & 01 \\ 0 & 02 \end{array}$
beverages, or bitte ugar, raw or brown Manufactured Sweets and confectio	nery in	cludin	g anv	mixtn	re of f	lour n	id sno	ar	***	per Lb.	0 02
en			,					•••	•••	,	0 03
										İ	
lobacco : Chinese :											
In packages of 6 tr 8 Java, Sumatra, Paler Oigars (European, Ar Other Talances	hils eac	sh						per Ca.	ic of 2	00 Packages	15 00
. 8	" -		•••			•••	•••		Ĩ	40 ,,	14 00
Tana Cum-4 D 1-	. [ ]	less t	han a (	Case, 2	O CLH.	per Ka	ti.j			20.a2	0 70
Cigars (European A	uoung, : nerican	ana oti Phili	uer ary ppine	or Ind	e lian) a	nd Cie	arette	* *	•••	per Katt per Lb.	0 80
					***			•	• • •	,,,,,,,,	0 80
Other Tobacco											
Other romaded in									.42. 17	uart Bottles	4 00
Vina .		gne,	Hock,	Мов	elle,	and t	er do:	en repu	ura y		
Vine: Sparkling Wines, Burgundy Other:	Champs 		Hock,	Мове	elle,	and   /	er do:	си тери	ura y		
Vine: Sparkling Wines, Burgundy	Champs 		Hock,		elle,	and ( )	er do:	cn repu	ura y		2 00
Vine: Sparkling Wines, Burgundy Other: Over \$8 per dozen In bottle ln cask	Champs  in valu 	e: 	Hock,				er doz 	си тери "		per Gallon	
Vine: Sparkling Wines, Burgundy Other: Over \$\$ per dozen In bottle In cask Under \$\$ por dozen	Champs  in valu  in val	6 :  ue ;						"	<b>"</b>	per Gallon	2 00 1 00
Vine: Sparkling Wines, Burgundy Other: Over \$8 per dozen In bottle ln cask	Champs  in valu 	e: 	Hock,					"	 ited Q		2 00
Vine: Sparkling Wines, Burgundy Other: Over \$8 per dozen In bottle In cask Under \$8 per dozen In bottle	Champr  in valu  in val	e:  ue:		 				" ten rept	 ited Q	per Gällon Duart Bottles	2 00 1 00 1 00
Vine: Sparkling Wines, Burgundy Other: Over \$8 per dozen In bottle In cask Under \$8 per dozen In bottle	Champr  in valu  in val	e:  ue:	::: :::					" ten rept	 ited Q	per Gällon Duart Bottles	2 00 1 00 1 00
Vine: Sparkling Wines, Burgundy Other: Over \$8 per dozen In bottle In cask Under \$8 per dozen In bottle In cask	Champs  in valu  in val	e:  ue:	::: :::					" ten rept	 ited Q	per Gällon Duart Bottles	2 00 1 00 1 00 0 50
Vine: Sparkling Wines, Burgundy Other: Over \$8 per dozen In bottle In cask Under \$8 per dozen In bottle In cask  Lin cask  Lin cask  Lin cask  Lin cask  Lin cask	Champr  in valu  a in val	6:  ue:  Expor	   at Dur	   tirs,			 per do: 	" sen rept 	" sted Q 	per Gallon Quart Hottles per Gallon ad val.	2 00 1 00 1 00 0 50
Vine: Sparkling Wines, Burgundy Other: Over \$8 per dozen In bottle In cask Under \$8 per dozen In bottle In cask  Lin cask  Lin cask  Lin cask  Lin cask  Lin cask	Champs  in valu  in val	6:  ue:   Expor	   at Dur	   ties,			 per do: 	" sen rept 	" sted Q 	per Gallon Juart Hottles per Gallon	2 00 1 00 1 00 0 00
Vine: Sparkling Wines, Burgundy Other: Over \$8 per dozen In bottle In cask Under \$8 per dozen In bottle In cask  Sirks and Roots Birds' nests:	Champs in valu in valu in val	e:  ue:  Expon	   at Dur	   tirs,			 per do: 	" sen rept 	" sted Q 	per Gallon Quart Hottles per Gallon ad cal, per Pikul	2 00 1 00 1 00 0 50 10°/ _e 25' _o 4 50
Vine: Sparkling Wines, Burgundy Other: Over \$8 per dozen In bottle In cask Under \$8 per dozen In bottle In cask In cask  Sirds' nests: White and red, Nos.	Champs in valu in val in val	e:  ue:  Expon	   at Dur	   tirs,			 per do: 	" sen rept 	 ated Q 	per Gallon Quart Hottles per Gallon ad val.	2 00 1 00 1 00 0 50 
Vine: Sparkling Wines, Burgundy Other: Over \$8 per dozen In bottle In cask Under \$8 per dozen In bottle In cask  Under \$8 per dozen In bottle In cask  Straps, Nebongs, Kadjr Barks and Roots Beeswax  Sirds' nests: White and red, Nos. Black, Nos. 1, 2, and	Champs in valu in val in val	6: Export	  er Dur	   			 per du  	" ten rept	 ated Q	per Gallon  Duart Hottles per Gallon  ad val.  per Pikul  per Kati "	2 00 1 00 1 00 0 50 10°/e 25°/e 4 50
Vine: Sparkling Wines, Burgundy Other: Over \$8 per dozen In bottle In cask Under \$8 per dozen In bottle In cask  Stranger of the control of the control of the control of the control of the control of the control of the control of the control of the control of the control of the control of the control of the control of the control of the control of the control of the control of the control of the control of the control of the control of the control of the control of the control of the control of the control of the control of the control of the control of the control of the control of the control of the control of the control of the control of the control of the control of the control of the control of the control of the control of the control of the control of the control of the control of the control of the control of the control of the control of the control of the control of the control of the control of the control of the control of the control of the control of the control of the control of the control of the control of the control of the control of the control of the control of the control of the control of the control of the control of the control of the control of the control of the control of the control of the control of the control of the control of the control of the control of the control of the control of the control of the control of the control of the control of the control of the control of the control of the control of the control of the control of the control of the control of the control of the control of the control of the control of the control of the control of the control of the control of the control of the control of the control of the control of the control of the control of the control of the control of the control of the control of the control of the control of the control of the control of the control of the control of the control of the control of the control of the control of the control of the control of the control of the control of the control of the control	Champs in valu in valu in val 2, and 3 2, and 3	6: Export	  er Dor	  TIES. 			per do:	" sen rept	  	per Gallon  Quart Hottles per Gallon  ad cal, per Pikul  per Kati	2 00 1 00 1 00 0 50 
Vine: Sparkling Wines, Burgundy Other: Over \$8 per dozen In bottle In cask Under \$8 per dozen In bottle In cask  Attaps, Nebongs, Kadjrarks and Roots deeswax Black, Nos. 1, 2, and Silam, white, Nos. 1, , black, Nos. 1,	Champs in valu in valu in val 2, and 3 2, and 3	6: Export	  er Dur	   			 per du  	" ten rept	 ated Q	per Gallon  Duart Hottles per Gallon  ad val.  per Pikul  per Kati  per Pikul	2 00 1 00 1 00 0 50 10"/e 25"/e 4 50 1 00 0 15 2 00 0 30 0 50
Vine:  Sparkling Wines, Burgundy Other: Over \$8 per dozen In bottle In cask Under \$8 per dozen In bottle In cask  Stataps, Nebongs, Kadje Barks and Roots Black, Nos. 1, 2, and Silam, white, Nos. 1, Blachan  Amphor	in valu	e:	   	   			per do:	" sen rept	 ded Q	per Gallon  buart Hottles per Gallon  ad val.  per Pikul  per Kati  per Fikul  per Kati	2 00 1 00 0 50 1 00 0 50 10°/ _e 25°/ _e 4 50 1 00 0 15 2 00 0 30 0 50 4 00
Nine: Sparkling Wines, Burgundy Other: Over \$8 per dozen In bottle In cask Under \$8 per dozen In bottle In cask Attaps, Nebongs, Kadjr sarks and Roots Beeswax White and red, Nos. Black, Nos. 1, 2, and Silam, white, Nos. 1, black, Nos. 1, camphor	champs in valu in val in val in val 2, and 2, and	EXPOR	   	    			per do;	" ten rept	 	per Gallon  Duart Hottles per Gallon  ad val.  per Pikul  per Kati  per Pikul	2 00 1 00 1 00 0 50 10°/e 25°/e 4 50 1 00 0 15 2 00 0 30 0 50 4 00 0 15
Vine:  Sparkling Wines, Burgundy Other: Over \$8 per dozen In bottle In cask Under \$8 per dozen In bottle In cask  Stataps, Nebongs, Kadje Barks and Roots Black, Nos. 1, 2, and Silam, white, Nos. 1, Blachan  Amphor	in values in values in values in values in values in values in values in values in values in values in values in values in values in values in values in values in values in values in values in values in values in values in values in values in values in values in values in values in values in values in values in values in values in values in values in values in values in values in values in values in values in values in values in values in values in values in values in values in values in values in values in values in values in values in values in values in values in values in values in values in values in values in values in values in values in values in values in values in values in values in values in values in values in values in values in values in values in values in values in values in values in values in values in values in values in values in values in values in values in values in values in values in values in values in values in values in values in values in values in values in values in values in values in values in values in values in values in values in values in values in values in values in values in values in values in values in values in values in values in values in values in values in values in values in values in values in values in values in values in values in values in values in values in values in values in values in values in values in values in values in values in values in values in values in values in values in values in values in values in values in values in values in values in values in values in values in values in values in values in values in values in values in values in values in values in values in values in values in values in values in values in values in values in values in values in values in values in values in values in values in values in values in values in values in values in values in values in values in values in values in values in values in values in values in values in values in values in values in values in values in values in values in values in values in val	e: ue: Expos	   	    			per do	 sen repr 		per Gallon  buart Hottles per Gallon  ad val.  per Pikul  per Kati  per Fikul  per Kati	2 00 1 00 0 50 1 00 0 50 10°/ _e 25°/ _e 4 50 1 00 0 15 2 00 0 30 0 50 4 00

Notes—The Pikul = 133\forall lbs.; the Kati = 1\forall lbs.; the Tuhil or Hasing = \gamma_2\text{th} of a Kati.

All goods (not being contraband) the produce of other countries, imported for export, through bond, to other countries or other districts in North Borneo, are exempt both from import and export duties.

No. 4.—RATES of CUSTOMS DUTIES LEVIED on PRINCIPAL DUTIABLE ARTICLES IMPORTED, and on ALL DUTIABLE ARTICLES EXPORTED, during the Year 1903—continued.

					PRINC	DIPAL A	RTICL	es.		_			RATES OF DUTY LEVIE DURING 1903.
_				Ex	PORT	Duties	iconti	nned.					Dollars cents.
Damar:													
Batu	. ::-	•••	•••	•••	•••	•••	•••	•••		•••	•••	per Pikul	0 10
Other k		•••	•••	•••	•••	•••	•••	•••	•••	•••		,,	0 50
Firewood	•••	•••	•••	•••	•••	••	•••	•••	•••	•••	per	1,000 Billets	0 50
Fish, salt		. ;	•••	•••	•••	•••	•••	•••	•••	•••	•••		Free.
Fruit and		bles	•••	•••	•••	•••	•••	••	•••	•••	•••	<b>-</b>	Free.
Gambier	•••	•••	•••	•••	•••	•••	•••	•••	•••	••	•••	ad val.	$2\frac{1}{9}$ (a) (b)
Gutta Perc													
Red		٠.	•••	•••	•••			•••	•••	•••		11	10°;
White		•••	•••	•••		•••	•••	•••	•••	•••		"	10%
lides and		•••	•••			•••	•••	•••	•••	•••		,,	10 //
ndia-rubb	er	•••	•••	•••		•••	•••	•••	•••	•••		per Pikul	10 00
vory	•••	•••	•••		•••		•••					per Kati	0 50
fars, old	•••	•••	•••	•••		•••	•••	•••		•••		Each	5 00
Pigs Gcats Poultry Padi Pearls ,, (see 'epper lattans									per	  r Manda  	an of    	Each " 10 Gautangs nd val. per Basing ad val. " "	1 00 0 50 0 05 0 10 10°. 1 00 21° o (b) 10°/ ₀
ago ; Raw													
Flour	•••	•••	•••	•••	•••	•••	•••	•••	•••	•••	•••	per Pikul	0 16
hpioca	•••	•••	•••	•••	•••	•••	•••	•••	•••	•••	•••	ad val.	0 10
•		•••	•••	***	•••	•••	•••	•••	•••	•••	•••	aa ral.	21°/,
limber : (4 Bilian	•												
				••	•••	•••	•••	•••	•••	per To.	n of 40	Cubic Fret	2 00
Other, th				•••	•••	•••	•••	***	•••		•1		1 50
,, th	at float	L III	water	•••	•••	••	•••	•••	•••		91	·	0 75
'obacco :													
	rown	•••			••						per	English Lb.	0 01
Estate gr	ta- a	ort (	out of Si	tate)		•••	•••	•••	•••	•••	, pe	r 1,000 rolls	1 00
Native (	OF CXD												
Native (	rom on	e di	strict to	nnoth	er)							1	0 50
Native (	rom on	e di:	strict to roduce (	nnoth includ	er) ing T	ortoise-	hell)			•••		" ad ral.	0 50 10%

Notes.—The Pikul = 1331 lbs.; the Kati = 11 lbs.; Tabil or Basing = 12th of a Kati; Gantang = Gallon All goods (not being contraband) the produce of other countries, imported for export, through bond, to other countries or other districts in North Borneo, are exempt from import and export duties.

(a) Or as may be arranged under agreement.
(b) The export duties on Gambier and Pepper were cancelled in February, 1905.
(c) Sawn timber at 3rds the above rates. Timber exported to Labuan for consumption therein, as well as for house building, by the Labuan and Borneo Coal Co., Free.

No. 5.—LENGTH of GOVERNMENT (Chartered Company's) RAILWAY open for TRAFFIC at the end of each of the Years 1901, 1902, and 1903.

		Years	•		LENGTH OF LINE OPEN FOR TRAFFIC AT END OF YEAR.	Receipts.	Working Expinses,
					Miles.		
1901	•••		••	•••	90		ailable. The revenue
1902	•••		*•	•••	100	Account and the	credited to Capital expenditure charged
1903					105	to Construction	Account.

#### TERRITORY OF SARAWAK.

[Under British Protection by Agreement from June 14th, 1888.]

No. 1.—ESTIMATED AREA and POPULATION of the Territory of SARAWAK in the Year 1902

ESTIMATED AREA.	ESTIMATED POPULATION.
Square Miles. 41,000	500,000

Note.—No Census of the population has been taken, and no further information is available.

No. 2.—Total Amount of the Public Revenue and Expenditure in each of the Years 1901, 1902, and 1903.

	-		1901.	1902.	1903.
REVENUE		 	Dollars. 1,061,318	Dollars. 1,192,039	Dollars, 1,391,613
Expenditure		 	953,818	1,139,287	1,277,559

Note.—Mexican and British dollars were current in Sarawak in each of the above mentioned years—the Straits Settlements dollar not having been made the standard coin until 1901.

No. 3.—Gross Amount of the various Branches of Public Revenue and Expenditure during the Year 1903.

BRANCHES OF REVENUE.	GROSS AMOUNT.	ERANCHES OF EXPENDITURE,	GROSS AMOUNT.
Customs: Import Duties Export Farmed revenues: Opium Arrack Gambling Pawnshops Dyak, &c. Revenue (Door Tax, &c.) Exemption Tax Mining Rovalties (Gold and Antimony) Buoy and Light Dues Post and Shipping Office Land Revenue Stamps Assessment on Shops, &c. Courts of Justice—Fees, Fines, &c. Re-simbursements Miscellaneous	7,058 43,607 32,421 118,613 3,945 8,007 22,639 14,185 12,150 63,225 159,137	Civil List Naval Department Military Public Works and Surveys Lighthouses Cession Money (Annual Payment to the grant of Brunei) Museum Collection of Revenue (Customs, &c.) Immigration Brooketon Colliery (a) Sadong Buang Tawar (a) Buang Tawar (a) Brantations Land Property Miscellaneous	Dollars, 446,907 190,667 86,264 162,891 2,739 15,500 6,184 14,817 1,142 198,748 48,953 3,701 21,146 25,874 97,102 54,924
Тотац	1,391,613	TOTAL	1,277,559

(a) The net loss on the year's working.

No. 4.—Total Amount of the Public Debt outstanding on 31st December of each of the Years 1901, 1902, and 1903.

		Yra	RS.		AMOUNT OF PUBLIC DEBT OUTSTANDING AT THE END OF THE YEAR.
190	•••	•••		 	Dollars. 91,000
190	·			 •••	20,000
190		•••		 •••	25,000

No. 5.—Total Tonnage of Vessels Entered and Cleared in the Foreign Trade in each of the Years 1901, 1902, and 1903.

		3	ZEARS.		Entered.	CLEARED.		
1901							Tons. 36,158	Tons. 39,376
1902				•••			55,190	56,786
1903	•••	•••	•••	•••	•••		46,912	48,269
1								

No. G.—Total Value of the Imports and Exports of Merchandise and of Treasure in each of the Years 1901, 1902, and 1903.

				Imports.			Exports.	
	Years	•	Merchandise.	Treasure.	TOTAL.	Merchandise.	Treasure.	TOTAL.
1901	 		 Dollars. 3,916,728	Dollars. 487,916	Dollars. 4,101,614	Dollars. 4,506,920	Dollars. 1,391,005	Dollars. 5,900,925
1902	 		 4,276,451	683,269	4,959,720	5,177,465	1,619,123	6,796,588
1903	 •••	•••	 5,219,286	630,313	5,849,629	5,620,031	1,892,109	7,512,440

No. 7.—Total Value of Imports and Exports (including Treasure) from and to each Country in each of the Years 1902 and 1903.

	0						IMPORTS (INCLUI	oing Treasure).	EXPORTS (INCLU	ding Treasure)
	Co	UST	ntes.				1902.	1903.	1902,	1903.
United Kingdo	m (a)		•••	•••	•••		Dollars,	Dollars,	Dollars.	Dollars.
British Possess Singapore Hong Kong Labuan	•••			 		 	4,596,971 75,036 60,857	5,495,302 39,797 75,997	6,360,568 162,189 85,728	7,175,665 41,832 73,224
То	TAL I	niti:	su Po:	ssessio	ons		4,732,864	5,602,096	6,608,485	7,290,721
Foreign Count China Brooketon ( Saigon Sambas Pontianak Natunas Petain Tringannul Palembang Siam Brunei	 b)	онки	   	    			72,757 24,583 7,851 25,805 3,768 53,523 2,753 800 35,016	22,052 23,016 20,095 50,289 9,667 59,428 3,250 5,749 665 2,100 53,351	2,392 40,167 3,417 19,373 7,668 45,630 5,945 911 4,877 57,723	2,761 63,826 1,771 39,019 6,561 43,479 10,600 7,166 46,433
To	TAL		•••		•••	•••	4,959,720	5,849,629	6,796,588	7,512,440

⁽a) It is stated in the Report for 1902 that "there is no direct trade with the United Kingdom."
(b) Brooketon is in Sarawak, but the Protectorate Authorities state that the figures given represent the trade at Brooketon with various Foreign Countries, and is classified, as above, for the sake of convenience.

No. 8.—QUANTITIES and VALUE of PRINCIPAL ARTICLES (including TREASURE) IMPORTED into SARAWAK in each of the Years 1902 and 1903.

	Parvor	PAL AR	DYOY 20			19	02.	19	03.
	FRINCI	PAD AR	TICLES	•		Quantities.	Value.	Quantities.	Value.
Aërated Waters Brass Wares Cloth Copra Cyanide Earthen and Chi Fish (including "Prawns" Grain : Rice Gunnies Gutta Percha an Ironware Live Stock Machinery Matches Other Opium Prawns, dried, is Salt Sugar Tobacco of all k Wine, Beer, Spir Treasure : Gold Other Treasur	ina Wareg Fins  d Indiaru	and Ma		See	Value n Piculs Piculs Bales Value n n n n n n n n n n n n n n n n value n value n value n value n value	3,803 	Dollars. 27,898 44,924 499,278 33,885 94,557 35,069 63,355 816,029 40,412 2,554 124,085 81,180 80,715 30,553 128,975 121,106 184,852 127,705 32,092 101,403 228,175 99,720 849 682,420		Dollars. 30,790 44,923 746,104 41,425 86,933 43,067 90,564 1,041,065 42,014 755 808 31,006 172,725 128,448 284,130 172,451 29,662 134,643 256,008 111,824 4,400 625,943
TOTAL V (INCLUD	ALUE O		ARTI	CLES	IMPORTED }	\$4,9	59,720	\$5,84	9,629

 $\label{eq:Note-The Countries} The\ Picul = 133\cite{1}{1} \ lbs.$  Note.—The Countries whence the articles were imported cannot be stated.

No. 9.—QUANTITIES and VALUE of PRINCIPAL ARTICLES (including TREASURE) EXPORTED from SARAWAK in each of the Years 1902 and 1903.

	D						190	02.	190	03,
	PRI	NCIPA	L ART	CICLES.			Quantities.	Value.	Quantities.	Value.
Antimony Beeswax Betel Nuts Betel Nuts Birds' Nests Camphor Coal Copra Damar Gambier Gambier Gutta Percha Jelutong India Rubber Pepper Rattans Sago Flour Timber Treasure: Gold Other					     	Tons Piculs Piculs Ins Tons Piculs Tons Piculs Piculs Piculs " " " " " " " " " Value Ozs Value	13 262 5,018 289 58 2,216 3,797 21,166 23,948 2,915 56,389 1,755 47,422 35,470 174,560 36,735	Dollars. 5,250 18,048 26,365 47,525 3,209 15,524 35,030 28,186 297,291 450,250 339,425 174,909 2,205,762 361,653 644,020 185,055	30 278 5,249 245 72 2,116 6,429 3,657 23,681 1,284 82,766 1,663 59,343 31,853 189,979 —	Dollars. 7,500 18,483 20,402 49,309 2,940 14,935 30,032 311,568 179,441 582,544 209,903 2,733,301 186,819 766,463 53,664 1,784,600 107,809
TOTAL V				Artic	LES	EXPORTED }	- \$6,79	6,588	\$7,51	2,440

The Picul = 133 $\S$  lbs. Note.—The Countries to which the articles were exported cannot be stated.

No. 10.—Rates and Amount of Customs Duties levied on Principal Dutiable Articles Imported and Exported during the Year 1903.

]	PRINCIPAL A	RTICLES.		RATES OF IMPORED BUTY LEVIED BUING THE YEAR 190	R. MUUNI IAID INT
	IMPORT D	UTIES.		Dollars cents.	Dollars.
Beer, Cider, &c			per Doz. (	Quarts 0 25	
Wine: Champagne			per Doz.	Quarts 1 0	1,153
Marsala, Madeira, Port, S	Sherry, Clare	t, Hock, &c.	"	0 50	)
Firearms, Muskets (a)			per	Barrel 2 0	1,250
far Gusi				Each 5 0	14,156
Oil, Kerosene		per Case o	f 8 Imperial Galle	ons (b) 0 12	6,597
Salt			per	Coyan 20 0	12,854
Spirits, Liqueurs, and Cordi Brandy, Whisky, and Lid	als: queurs		per Doz.	Quarts 1 0	)
Cherry Cordial			per Two Do	z. Case 0 30	
Gin			per Case of 15		
			•	Large 2 0	21,680
"Geneva			., 12	"   Small 1 0	
" Old Tom …			per Doz.	Quarts 1 0	
Rum [Spirits of an inferdoz. qts.]	rior quality a 	re charged \$	2 per }}	, 1 0	
Tobacco: Chinese (c)			p	er Case 6 0	15,543
Java (c)			per	Basket 4 0	66,621
Palembang and other ki	nds (c)		per Picul (13	31 lbs.) 20 0	}
In Tins, and Cigars and	Cigarettes		;	per Lb. 0 16	8,218
TOTAL AMOUNT OF	IMPORT DU	JTIES PAID	INTO THE TREAS	RATES OF EXPO DUTY LEVIED DO ING THE YEAR IS	JR-
	Export I	אותוגיי			
Billian and other Timber			j	per Ton Dollars cents	28,439
Pepper: Black			per Picul (13	3\frac{1}{2} \langle lbs.) 1 50	6,772
White	***		,,	,, 3 0	169,426
Gambier			,,	, 0 25	5,734
Sago :			,,	, 0 10	1,224
Flour				ad val. 21 %	1)
Pearl				,, 10 /0	19,765
Jungle Produce : Gutta Percha	•••		*** *** ***	10.9/	10,572
Talutana				10.0/	51,004
India Rubber				10.91	17,651
				******	

⁽a) Firearms may only be imported when a written permission is obtained from the Officer administering the Sarawak Government.
(b) The equivalent to be paid if imported in casks, drums, &c.
(c) If for agricultural purposes, Free.

No. 11.—Average Rates of Wages for various descriptions of Labour during the Year 1900.

NAT	TIONAL	ITY.	DESCRIPTION OF LABOUR.	RATES OF WAGES.
Dyaks	•••	••	 Farming Paddy and collecting Jungle Produce, chiefly Gutta Percha	30 cts. (7 <i>d</i> .)
Malays			 Sailors, Carpenters, Boat Builders, Timber \ Cutters, Fishermen, Laef Mat Makers, &c ' "	30 to 40 cts. (7d. to 9\d.)
Chinese		··•	 Agricultural Labourers, Miners, Artizans, &c ,,	50 to 60 cts. (1s. to 1s. $4\frac{1}{2}d$ .)

Note .- Later information is not available.

No. 12.—QUANTITY of COAL Produced in SARAWAK in each of the Years 1901, 1902, and 1903.

	YE	ARS.	Ат Вноокетом.	AT SADONG.	Тотаь.	
1901			 Tons. 20,839	Tons. 15,113	Tons. 35,952	
1902			 20,810	12.468	33,278	
1903			 15,412	15,547	30,959	

# BRITISH SOLOMON ISLANDS PROTECTORATE.

[The Protectorate was proclaimed British Territory in 1893.]

No. 1.—POPULATION of each SEX on 31ST MARCH of each of the Years 1902 and 1903.

					POPULATION.							
		 -			1902.			1903.				
		 		Males.	Females.	TOTAL.	Males.	Females.	TOTAL.			
Foreigners		 		 71	12	(a) 83	78	13	(a) 91			
Natives	•••	 •••	•••			Not s	stated.	1	1			

(a) Inclusive of 50 British in 1902 and 61 in 1903.

No. 2.—Statistics as to Revenue, Expenditure, and Trade in each of the Years ended 31st March, 1901, 1902, and 1903.

	37			10m 35		Fina	NCE.	TR	ADE.
	I EA	.RS EN	DED 3	ist M.	arcii.	Revenue.	Expenditure.	Imports.	Exports, (b)
1901			•••			 £ 1,904	£ (a) 1,927	Cannot be	£ 28,260
1902	•••	•••	•••		•••	 1,907	2,179	} stated. {	32,076
1903	•••		•••		•••	 1,759	2,181	(0)	32,203

(a) Including Expenditure from Imperial Grants, amounting to £500.
(b) The estimated value only is given. Copra, pearl and turtle shells, and beche-de-mer are the chief articles of export.
(c) In the report for 1902-3 it is stated that, at the instance of the Commonwealth Government of Australia, an attempt was made to tabulate the imports. It was, however, only found possible to give a return showing the quantities of various articles imported from Port Sydney.

CUSTOMS DUTIES.—There is no Customs House, and no customs duties are imposed upon articles imported into the Protectorate.

No. 3.—METEOROLOGICAL OBSERVATIONS.—RAINFALL at TULAGI during the Years 1901, 1902, and 1903.

		Mor	THS.			1901.	1902.	1903.
January February March April Mny June July August September October November	     	   		 	 	Inches. 10:93 12:46 10:83 6:75 17:59 10:69 5:53 13:24 10:35 15:60 7:97 11:91	Inches. 18:31 27:76 22:39 8:53 4:55 7:85 9:02 14:70 6:25 6:63 9:86	Inches. 3'96 14'12 10'73 5'68 3'84 7'99 7'79 14'28 10'03 10'39 10'69 16'76

21405-1

## GILBERT AND ELLICE ISLANDS PROTECTORATES.

No. 1.—ESTIMATED POPULATION in 1900.

		-		No.	
Foreigners	 		 	 300	
Natives	 		 •••	 35,000	

Note.—Later information is not available.

No. 2.—Total Amount of Revenue and Expenditure in each of the Years 1898, 1899, and 1900.

			•	REVENUE.			Expenditure.				
	_		1898.	1899.	1900.	1898.	1899.	1900.			
Gilbert Group		 	 £ 2,405	£ 2,502	£ 2,400	£ 1,338	£ 2,024	£ 2,009			
Ellice "		 	 248	309	265	218	218	221			
Total	•••	 	 2,653	2,811	2,665	1,556	2,242	2,230			

Note.-Later information is not available.

No. 3.—TOTAL VALUE of the IMPORTS and EXPORTS in each of the Years 1898, 1899, and 1900.

				IMPORTS.			Exports	
			1898.	1899.	1900.	1898.	1899.	1900.
Gilbert Group Ellice "	 	 	£ 18,269 1,846	£ 22,615 2,872	£ 18,012 2,347	£ } 33,356	£ 26,711	£ 21,582
Total	 		20,115	25,487	20,359	33,356	26,711	21,582

Note.-Later information is not available.

No. 4.—QUANTITIES and VALUE of ARTICLES EXPORTED from the Protectorates in each of the Years 1898, 1899, and 1900.

	189	8.	189	9.	1900.		
Articles.	Quantities.	Value.	Quantities.	Value.	Quantities.	Value.	
Copra Shark Fins	Lbs. 7,857,355 13,454	£ 32,739 617	Lbs. 6,271,317 12,657	£ 26,131 580	Lbs. 5,079,543 9,106	£ 21,165 417	
TOTAL VALUE OF ARTICLES EXPORTED	£33,	356	£26,	711	£21,582		

Note.-Later information is not available.

#### ZANZIBAR PROTECTORATE.

[Declared a British Protectorate, November 4th, 1890.]

No. 1.—AREA and ESTIMATED POPULATION of ZANZIBAR and PEMBA ISLANDS.

		 		AREA.	ESTIMATED POPULATION IN 1903.
Zanzibar Island	 	 	 	Square Miles. 640 380	200,000

Note.—No census of the population has ever been taken, and the figures given are stated to be only a rough estimate.

No. 2.—Total Amount of Revenue, Expenditure, and Public Debt in each of the Years 1901, 1902, and 1903.

						REVENUE.				Public Debt	
	YEARS.				Customs Re	ceipts from		Total	EXPENDI-	OUTSTAND.	
				Import Duties.	Export Duties.	Other Sources.	Totai Customs.	Revenue (excluding Loans).	TURE.	ING AT END OF YEAR.	
1901				£ 23,490	£ 40,007	£ 11,528	£ 75,025	£ 123,328	£ 121,581	£ 96,000	
1902	•••			22,916	36,614	10,869	70,399	148,112	140,119	100,000	
1903				24,592	40,418	9,062	74,072	148,590	121,429	95,333	
								1			

No. 3.—Number and Tonnage of British and Foreign Ocean-going Sailing and Steam Vessels Entered at the Port of Zanzibar in each of the Years 1901, 1902, and 1903.

							OCEA	N-GOING V	essels—ent	TERED.	
	_		-			BRI	risn.	For	EIGN.	To	TAL.
*						Vessels.	Tons.	Vessels.	Tons.	Vessels.	Tons.
								11	001.		
Sailing Steam	•••	•••				2 53	2,584 89,920	5 108	4,172 201,064	7 161	6,756 290,984
	TOTAL		•••			55	92,504	113	205,236	168	297,740
								19	002.		<u> </u>
Sailing Steam					:	1 69	1,582 121,693	5 118	6,909 222,721	6 187	8,491 344,411
	TOTAL					70	123,275	123	229,630	193	352,905
								19	003.		·
Sailing Steam (a)						1 82	1,319 161,147	7 136	5,955 272,295	8 218	7,274 433,412
	TOTAL	•••		•••		83	162,466	143	278,250	226	440,716

21405--1

Note.—All the above ocean-going vessels cleared from the Port of Zanzibar during the same year.

(a) It is stated in the Report on the trade of Zanzibar for 1903 that "the large increase in both the number of vessels and of the tomage which entered the harbour during 1903 was owing partly to a rearrangement of the traffic both by the British India and the Deutsche Ost-Afrika Linic Companies, by which their ships pay more frequent visits to the port, and partly also to the inauguration of a service between Trieste and Durban by the Austrian Lloyd Company, calling at Zanzibar."

No. 4.—Number and Tonnage of Ocean-Going and Coasting Vessels of each Nation Entered at the Port of Zanzibar during the Year 1903.

V					OCEAN-GOI	NG VESSELS.	Coasting	VESSELS.	
NATIONALITY	OF VE	SSELS.	•		Vessels.	Tons.	Vessels.	Tons.	
British Norwegian and Swedish German French Austro-Hungarian Zanzibaree Other Nationalities					83 6 100 24 12 1	162,466 4,259 196,602 49,349 26,344	16 115 — 33	2,144 22,277 — 7,722	
TOTAL		•••	•••		226	440,716	164	32,143	

Note.—All the above vessels cleared from the Port of Zanzibar during the same year.

No. 5.—TOTAL VALUE of IMPORTS and EXPORTS of MERCHANDISE and of BULLION and SPECIE into and from the Port of Zanzibar (a) in each of the Years 1901, 1902, and 1903.

	YEARS.				**	Imports.		Exports.				
		1 EAR	3.		Merchandise.	Bullion and Specie.	TOTAL.	Merchandise.	Bullion and Specie.	TOTAL.		
1901	···				£ 1,030,783	£ 166,048	£ 1,196,831	£ 1,019,163	£ 149,355	£ 1,168,518		
1902					1,058,041	48,206	1,106,247	972,029	108,248	1,080,277		
1903	••	•••	•••	•••	943,534	89,601	1,033,135	965,697	89,149	1,054,846		

Note.—The current coin is the Rupee. Conversions into £ sterling have been made at the rate of 1s. 4d. per Rupee.

(a) The following statement shows the trade (exclusive of Specie) of Pemba during 1903:—

Countri	es.		IMPORTS INTO PEMBA.	EXPORTS FROM PEMBA.	
Zanzibar British East Africa Foreign Countries			 £ 96,527 262 1,826	£ 116,395 —	
TOTAL	•••	•••	 98,615	116,395	

No. 6.—Total Value of Imports and Exports (including Bullion and Specie) at the Port of Zanzibar from and to each Country in each of the Years 1902 and 1903.

0		Імро	PRTS.	Exports.		
Countries,			1902.	1903.	1592.	1903.
Inited Kingdom			£ 156,503	£ 114,088	£ 90,852	£ 88,777
British Possessions:					<del></del>	
British India			301,806	379,924	120,238	159,563
British East Africa			78,423	73,327	153,367	82,567
Other British Possessions			30,388	20.792	13,918	16,138
TOTAL BRITISH POS	SESSIONS		410,617	474,043	287,523	258,268
TOTAL BRITISH EM	PIRE		567,120	588,131	378,375	347,045
Foreign Countries:				<del></del>	<del></del>	
Germany		1	75,158	57,891	63,672	56,879
German East Africa			202,797	176,796	295,516	332,929
Holland	*** ***		59,617	39,023	33,168	10,450
France	***		17,724	15,050	132,929	117,446
Austria-Hungary		` I	6,704	5,240	700	5,631
Arabia	•••		17,959	18,168	9,079	2,162
Benadir Coast			39,513	36,725	46,869	37,758
Southern Ports (Madagascar, Mauritiu	•	moro }	21,673	16,286	53,586	54,108
United States		, ,	80,480	48,993	59,680	67,643
Other Foreign Countries	•••	:::	17,502	30,832	6,703	22,795
TOTAL FOREIGN CO	UNTRIES		539,197	445,004	701,902	707,801
TOTAL			1,106,247	1,033,135	1,080,277	1,054,846

No. 7.—QUANTITIES and VALUE of PRINCIPAL ARTICLES (including Bullion and Specie) Imported at the Port of Zanzibar in each of the Years 1902 and 1903.

	190	)2.	1903.		
PRINCIPAL ARTICLES.		Quantities.	Value.	Quantities.	Value.
Beer and Ale Building Materials Coal Crockery and Glassware Fish, Dried Flour Grain (Wheat, Mtama, &o.) Groceries (see also Sugar) Ghee Gum Copal Hardware Hidea and Skins Live Stock Petroleum Piece Goods: American Blankets Grey Shirting Kaniki Kangas Prints White Shitting Other kinds Rice Rubber Soap Spirits Sugar Tobacco Vegetables Wine Bullion and Specie Specie	Value Yalue Tons Value Yalue Lbs Value Jbs Value Jbs Value yalue yalue yalue yalue yalue yalue yalue yalue yalue yalue yalue yalue yalue yalue yalue yalue yalue	23,837 	£ 6,103 2,013 17,974 57,219 8,036 11,821 12,246 20,207 46,967 15,721 16,481 14,820 23,566 96,529 24,177 15,278 79,460 2,641 6,951 41,862 62,064 1,058 15,244 100,517 118.521 31,057 14,704 12,132 17,616 12,440 7,118 4,163 48,206	19,892 	£ 5,054 2,372 16,601 40,870 5,174 11,887 13,866 23,758 42,768 20,137 10,818 16,207 26,892 70,729 22,175 7,952 66,741 1,853 25,402 19,993 56,611 741 7,320 72,176 123,420 34,461 9,571 8,916 18,845 16,111 6,932 4,240 89,601
TOTAL VALUE OF ALL AN IMPORTED (INCLUDING B AND SPECIE)		£1,i0	06,247	£1,03	3,135

Note.—The countries whence the articles were imported in 1903 cannot be stated. For countries whence the articles were imported in 1902, see the previous issue of this volume.

No. 8.—QUANTITIES and VALUE of PRINCIPAL ARTICLES (including BULLION and SPECIE) EXPORTED from the PORT of ZANZIBAR in each of the Years 1902 and 1903.

	190	2.	1903.		
PRINCIPAL ARTIOLES.	Quantities.	Value.	Quantities.	Value.	
Bends	564,238 90,141 179,793 387,016 1,231 702 246,532 305,105 6,614	£ 7,811 7,633 137,172 7,126 125,120 49,658 49,962 24,262 30,812 105,564 261,953 32,510 4,088 108,248	516,428 107,965 211,291 293,793 1,285,089 174,751 293,498 6,536	£ 5,247 7,116 186,399 10,605 121,328 55,109 59,285 15,074 39,496 77,754 225,579 35,612 4,833 89,149	
TOTAL VALUE OF ALL ARTICLES EXPORTED (INCLUDING BULLION AND SPECIE)	£1,080,277 £1,054,8:			4,846	

Note.—The countries to which the articles were exported in 1903 cannot be stated. For countries to which the articles were exported in 1902, see the previous issue of this volume.

No. 9.—RATES of CUSTOMS DUTIES LEVIED upon ALL ARTICLES IMPORTED into and EXPORTED from the ZANZIBAR PROTECTORATE during the Year 1903.

Articles,									RATES OF DUTY LEVIED AT THE END OF THE YEAR 1903.		
			Імро	ort Du	TIES.						
Bees-wax, Coal, Coins, Hippopotamus Teet and Tortoise Shell	h, Ivor										Free.
Distilled Liquors										•••	2 rupees per gallon (a)
All other goods from Fermented Liquors		cour	itries 	(inclu	ling	Wine,	Beer, ar	nd otl	ier }	ad ral.	5%
TOTAL A	KNOUN	т оғ	Імро	rt Dv	TIES	PAID I	кто ти	E TR	EASUR	x	£24,592
Export Duties,											
Cloves, Stems and Mother	r of Clo	ves								ad ral.	25°/0
l'obacco	•:•.	•••	•••	•••	•••	•••	••	•••	•••	"	
lvory, Copal, and India-r	ubber	•••	•••	•••	•••	•••	•••	•••	•••	"	15 %
Fround Nuts and Sim-sir			•:•	~. :::.	*::.		. •••	•::-	•••	17	12%
Borities (Zanzibar Poles	and	Raite	ers),	Chillies	,	ies, Ri	inocero	8 110	rn, ţ	,,	10%
Hippopotamus Teet	n, and				•••	•••	•••	•••	,	"	5 %
Cowrie Shells and Ebony Orchilla Weed	•••	•••	•••	•••	•••	••	•••	•••	•••	11	10 %
ndian Corn, Caffre Cori	Man	olo I.	ontile		11			inc a	nd 1	ver Gisla	(b) Dollars cts.
legumes	.,	ere, m	GII OI IS,	and a			810		"" }	(360 Lbs.)	0 35
Rice in Husks			•••	•••	•••		•••	•••	,		0 25
Chiroko (a kind of bean)	•••		•••				•••	•••		"	i 10
Live Stock :			•••	•••	•••	•••	•••	•••		"	1
Camels			•••	•••			•••			Each	2 00
Horses	•••		•••	•••	•••	•••	•••	•••	•••	11	10 00
Cattle and Donkeys	•••			•••	•••			•••		"	1 00
Sheep and Goats	•••	•••	•••	•••	•••	•••	•••		•••	"	0 25
TOTAL A	MOUN	т оғ	Expo	RT DU	TIES	PAID I	NTO TH	ie Tr	EASUR	x	£10,418

Note.—The importation for consumption of Distilled or Alcoholic Liquors is only allowed for the use of non-native population, and to a limited extent. Arms, Ammunition, and Gunpowder, if imported, must be deposited in a public warehouse, and may only be withdrawn therefrom by written permit of the Collector of Customs, countersigned by His Majesty's Diplomatic Agent and Consul-General.

(a) At 50° of the Gay Lussac alcohometer at the temperature of 15° C.

(b) The Maria-Theresa dollar.

### BRITISH EAST AFRICA PROTECTORATE.

[The Protectorate was proclaimed on 1st July, 1895.]

No. 1.—ESTIMATED AREA, and POPULATION at the end of 1903.

			ESTIMATED P	OPULATION. (c)	•
Provinces.	ESTIMATED AREA.	W	hite.	a	
		Males.	Females.	Coloured.	Тотлі.
Seyidieh	23,237 31,000 21,900 20,000 6,956 32,718	226 18 6 229 166 39 15	51 8 -95 17 11 5	250,000 63,000 40,000 180,000 1,000,000 100,000 235,000 Cannot	250,277 63,026 40,006 180,324 1,000,183 100,050 235,020 be stated.
Тотаі,	189,838	699	187		

(a) These Provinces were transferred from the Uganda Protectorate on April 1st, 1902.
(b) Included in the limits of the Protectorate from August 1st, 1901, under an Order-in-Council, dated August 21th, 1901.
(c) The total population has been estimated to number 4 millions.

No. 2.—Number of Persons Apprehended or Summoned, Convicted, and Acquitted in each of the Years 1901, 1902, and 1903.

NUMBER of PERSONS API	PREHENDEI	OR SUMMONE	:D			$$ $\left\{ \begin{array}{l} 1901 \\ 1902 \\ 1903 \end{array} \right.$	1,395 2,892 3,315
			Number of	of Persons Co	ONVICTED,		Number or Persons
	YEARS.	For Praedial Larceny.	For other Offences against Property.	For Offences against the Person.	For other Offences.	Total.	Acquitted or Dis-
d	1901	-	818	372	797	1,987	1,181
In Inferior Courts	1902	1 1	559	250	860	1,670	1,208
L)	1903	18	262	567	1.821	2,698	594
:	1991	_	1	14	1	16	35
In Superior Courts	1902	-	-	9	_	9	5
Ų	1903	-	2	12	4	18	5

No. 3 —TOTAL AMOUNT of the PUBLIC REVENUE and EXPENDITURE in each of the Years ended 31st March, 1902, 1903, and 1904.

		1902.	1903.	1904,
	<u>†</u>		Years ended 31st March.	
Revenue (a)	 	£ 68,453	£ 95,284	£ 108,857
Expenditure (b) (c)	 	278,152	311,469	118,877

(a) Exclusive of the contributions from the Imperial Government amounting to £93,000 in 1901-2, £313,600 in 1902-3, and £256,000 in 1903-4.

(b) Including the payment of £17,000 in each year, as rent and interest, to the Sultan of Zanzibar

(c) In 1902-3 only half year's loss on the working of the Uganda Railway was charged to the Protectorate Funds. Further arrears amounting to £33,400 were paid by the Protectorate Authorities during 1903-4.

No. 4.—Gross Amount of the various Branches of the Public Revenue and Expenditure during the Year ended 31st March, 1904.

Branches of Revenue.	GROSS AMOUNT.	BRANCHES OF EXPENDITURE,	Gross Amount
Customs: Import Duties Export " Other Receipts Harbour Dues Licenses and Taxes Fees of Court, Fines, &c Receipts from Government Property Post and Telegraphs Sale of Lands and Houses Miscellaneous	£ 23,158 10,001 965 4,128 40,339 4,859 2,600 10,756	Administration	£ 29,633 31,106 1,407 5,680 6,269 61,960 45,470 1,556 18,082 7,589 4,933 35,447 74,400 26,783
		Rent and Interest to H.H. the Sultan of Zanzibar	17,000 12,873 19,100
Тотац	105,857	Miscellaneous	16,572
TOTAL		TOTAL	418,877

⁽a) In 1902-3 only half year's loss on the working of the Uganda Railway was charged to Protectorate Funds. Further arrears amounting to £33,400 were paid by the Protectorate authorities during 1903-1.

No. 5.—NUMBER and TONNAGE of BRITISH and FOREIGN VESSELS ENTERED and CLEARED in the FOREIGN and COASTING TRADES in each of the Years ended 31st March, 1902, 1903, and 1904.

			ENTE	RED.			CLEARED.							
YEARS ENDED 31ST MARCH.	BRI	Винтіви,		BRITISH, FOREIGS.			TOTAL.		Britisu,		Fon	EIGN.	TOTAL.	
	Vessels.	Tons.	Vessels.	Tons.	Vessels.	Tons.	Vessels.	Tons.	Vessels.	Tons.	Vessels.	Tons.		
1992	91	197,964	82	161,164	173	, 359,128	91	197,964	82	161,164	173	359,12s		
1903	207	320,625	149	273,076	356	293,695	206	320,119	149	273,070	355	593,189		
1904	176	353,982	217	465,253	423	819,235	176	349,251	246	464,923	422	814,174		

Note—Dhows are excluded from the figures given above. The Number and Tonnage of such Vessels entered and cleared during the year ended 31st March, 1904, were as follows:—

		Вигт	ISH.	Fort	IGN.	Тот	`AL.	
	<u>-</u>	Vessels.	Tons.	Vessels.	Tons.	Vessels.	Tons.	
Entered		 497	8,274	1,913	48,151	2,410	56,425	
Cleared		 510	8,119	1,978	47,853	2,488	55,972	

No. 6.—Number and Tonnage of Sailing and Steam Vessels of each Nation Entered and Cleared in the Foreign and Coasting Trades during the Year ended 31st March, 1901.

			ENT	ERED.			CLEARED.							
Nationality of Vessels.	SAILING.		Steam.		Тотац		SAILING.		STEAM.		TOTAL			
	Vessels.	Tons.	Vessels.	Tons	Vessels.	Tons.	Vessels.	Tons.	Vessels.	Tons.	Vessels.	Tons.		
British	1	1,125	175	352,857	176	353,982	1	1,125	175	348,126	176	319,251		
Zanzibaree	-	_	96	<b>~1,68</b> 0	96	31,680	_	_	95	31,350	95	31,350		
Norwegian	3	1,653	-	-	3	1,653	3	1,653	_		3	1,653		
German	-	-	134	371,014	124	371,014	-		134	371,011	131	371,011		
Austro-Hungarian	-	-	14	60,906	14	60,906			14	60,906	14	60,906		
Тотав	-4	2,778	419	816,157	423	819 235	4	2,778	418	811,396	422	814,174		

Vote.—Dhows are excluded. For Number and Tonnage of these Vessels, see note to the previous table.

No. 7.—NUMBER and TONNAGE of BRITISH and FOREIGN VESSELS engaged in the FOREIGN and COASTING TRADES ENTERED and CLEARED from and to EACH COUNTRY, with CARGOES and in BALLAST, during the Year ended 31st March, 1904.

		With C	Angoes.			In Ba	LLAST.		W'TH (	Cargoes .	AND IN B	ALLAST			
COUNTRIES FROM AND TO WHICH ENTERED AND CLEARED,	មិយា	risii.	Fort	mgn.	Вил	тви,	Fore	ags.	Bur	TISH.	Fourier.				
	Vessels.	Tons.	Vessels.	Tons.	Vessels.	Tons.	Vessels.	Tons.	Vessels	Tons.	Vessels.	Tons			
		- +-			•	ENT	ERED.								
United Kingdom	13	17,451		<del>!</del> –	-	-	-		13	47,451		ĺ			
British Possessions :							;								
Zanzibar	63	144,459	124	228,850	-		! -	-	63	144,459	124	228,88			
East Africa Pro 1	58	29,348	20	6,600		_	-	_	58	29,318	20	6,60			
India	29	95,214	46	101,752	-	••••	-	-	29	95,214	46	101,73			
Foreign Countries:												•			
Sweden		_	2	1,078	_	-	-	_	_		3	1,0			
Norway	-	-	1	575	-		1 – 1		_	-	1	51			
Germany	_	_	25	88,485	-	-	-	-	_	-	25	88.48			
German East Africa			1	115		_ ;	_	_	_	-	1	1			
Italian East Africa	- ;	_	21	6,930	-	-	-	_	_	-	21	6,9:			
Austria - Hungary	-	_	7	30,868	_	-	i – I	-	_	-	7	30,80			
Arabia	12	36,385	_	-	_	_	-	_	12	36,385	_	_			
United States	ι	1,125	_	_	-	- 1	-	-	1	1,125	-				
TOTALS OF BRITISH AND OF FOREIGN	176	353,982	217	465,253	-				176	353,982	247	465,23			
TOTAL { Vessels	423								123						
Tons		819,	235			-	_				819,235				

(a) Coasting vessels.

No. 7.—Number and Tonnage of British and Foreign Vessels Engaged in the Foreign and Coasting Trades Entered and Cleared from and to each each Country, with Cargoes and in Ballast, during the Year ended 31st March, 1904—continued.

		With C	ARGOES.			In Ba	LLAST.		WITH	CARGOES	AND IN B	ALLAST.
COUNTRIES FROM AND TO WHICH ENTERED AND CLEARED.	Brit	rish.	Fort	GIGN,	BRIT	1811.	Four	igs.	BRIT	risii.	For	EIGN.
	Vessels.	Tons.	Vessels.	Tons.	Vessels.	Tons.	Vossels.	Tons.	Vessels.	Tons.	Vessels.	Tons.
						CLE	ARED.					<del></del>
United Kingdom	_	-	_			_	-		-		í –	_
British Possessions : Zanzibar	60	157,911	128	237,605	_		_		60	157,911	128	237,605
East Africa Pro-	65	32,890	16	5,280	_	_	_		65	32,890	16	5,280
India ,	17	51,511	35	77,938	,	16,851	_		21	68,362	35	77,938
Ceylon	1		-	_	1	5,381	_		1	5,381		_
Australia	:	_			_	_	1	591	_	:	. 1	591
British West Indies	-		_		1	1.125	i - 1		1	1,125	_	_
Foreign Countries:	_		25	102,491	_	_	_	_	_	_	25	102,494
German East   Africa	_		3	345	_ !	-	_		_	_	3	313
Java	_	_	_	_	_	_	1	573	_	-	1	i 573
Italian East Africa		_	29	9,370	_		-	_			29	9,570
Austria - Hungary	_		7	30,038	-		' _ !		_		7	30,038
Arabia	26	79,386	_	_	1	1,391		_	27	80,777		_
Persia	-	_	_	_	1	2,805	!	-	1	2,805		
Siam	_	<u> </u>		_	-	****	1	487		<b>-</b> -	1	187
TOTALS OF BRITISH AND OF FOREIGN	168	321,698	213	463,270	s	27,553	3	1,653	176	349,251	246	464,923
$ ext{Total} \left\{ egin{array}{l}  ext{Vessels} \  ext{Tons} \end{array}  ight.$	-	411 781,968				29,	11 206		422 814,174			

Note.—Dhows are excluded. For number and tonnage of these vessels, see note to Table No. 5.

(a) Coasting vessels.

No. 8.—Number and Tonnage of Vessels Engaged in the Foreign and Coasting Trades Entered and Cleared at each Port, with Cargoes and in Ballast, during the Year ended 31st March, 1904.

			ENTE	RED.		CLEARED.								
Porrs.	WITH CARGOIS, IN BALLAST.		To	rai.	- With C	Argors,	In Ba	LLAST.	Total					
,	Vessels.	Tons.	Vessels.	Tons.	Vessels.	Tons,	Vessels.	Tons.	Vessels.	Tons.	Vessels.	Tons,		
Kilifi	12	5,368	_	term	12	5,368	12	5,368	_	_	12	5,368		
Kismayu	37	27,791	_		37	27,791	37	27,791	·	_	37	27,791		
Lamu	83	122,086	_		83	122,086	83	122,086	_	_	83	122,080		
Malindi	25	11,066	· _	_	25	11,066	25	11,066	_	_	25	11,060		
Mombasa and Kilin-	254	647,908	ı <u> </u>		254	647,908	242	613,641	11	29,206	253	612,847		
dini. Wasin	12	5,016	· -	_	12	5,016	12	5,016			12	5 016		
Total	423	819,235			423	819,235	411	781,968	11	29,206	122	514,17		

Note -- Dhows are excluded. For number and tounage of these vessels, we note to Table No 5

No. 9 —TOTAL VALUE of the IMPORTS and EXPORTS of MERCHANDISE by SEA in each of the Years ended 31st March, 1902, 1903, and 1904.

	YEARS ENDED 31ST MARCH.						Imports. (a)	Exports.		
1902				•••			£ 421,260	£ 113,214		
1903	•••	•••		•••			443,032	148,060		
1904		•••					436,947	159,815		

(a) Exclusive of merchandise and specie as follows:-

						1902.		1903,	1904.
		Years ended 31st Ma							
Importations	on behalf of the East Africa A. Uganda for the construction and mai Railway.		•••	•••	  anda	£ 16,500 30,000 320,000		£ 63,000 12,500 102,128	£ 14,940 13,000 12,000
**	of specie (Indian rupees) of goods in transit					155,000 —		80,000	79,000 18,480
-	Тотаь	•••	···			521,500		237,628	167,420

No. 10.—Value of Imports and Exports of Merchandise by Sea from and to each Country during the Year ended 31st March, 1901.

			EXPORTS BY SEA.	
COUNTRIES.	IMPORTS BY SEA.	Produce of British Past African Protectorate,	Produce of other Countries.	Тотац,
United Kingdom	£ 123,006	£ 10,859	£ 6,415	£ 17,274
British Possessions: South African Colonies Zanzibar British East African Ports Aden India	=	1,928 18,102 25,556 15,186 1,705	30 15,884 101 9,270 717	1,958 33,986 25 657 24,756 2,422
Total British Possessions	123,765	62,777	26,002	55,779
Total British Empire	246,771	73,636	32,417	106,053
Foreign Countries: Russia		- 6,730	2,564	9,294
German East Africa	23,537 6,422	1,065	2,125	1,065
France Italy	4,931 4,610	9,909 - 7,436	2,125	12,034
Miscellaneous Ports of Europe	5,357 28,068	10,335	9,453	19,788
TOTAL POREIGN COUNTRIES		35,475	18,287	53,762
Тотац	436,947	109,111	30 704	159,815

Note.—The figures given above are exclusive of transit trade and of the value of merchandise and specie imported for the British East Africa and Uganda Administrations, &c. For total amounts, ecc note (a) to the previous table,

(a) Classed as "Foreign" in the original returns.

No. 11.—Value of Principal articles imported by Sea from various Countries during the Year ended 31st March, 1904.

ARTICLES, AND COUN IMPORTE		WHE	NCE	Value.	ARTICLES, AND COUNTRIES WHENCE IMPORTED.	Value.
Arms and Ammunit	ion:			£	Oil, Kerosene :	£
United Kingdom			•••	6,416	Russia	3,708
Foreign Countries	•••	•••	•••	1,397	United States	2,539
Total				7,813	Total	6,247
2000		•••	•••			
Beads:					Piece Goods:	-
Germany				4,720	Cotton:	
Italy	•••		•••	4,303	United Kingdom	35,611
					India	26,754
Total	••	•••	•••	9,023	Arabian and African Ports	3,099
					Holland	10,151 10,518
Quildina Wataniala					Belgium	4,181
Building Materials United Kingdom	:			7,649	Switzerland	1,000
India	•••		•••	2,904	United States	27,225
India Norway and Sweden	•••		•••	4,400	m  -	
Germany	•••			1.254	Total	118,539
		•••	•••	700	l	
African and Arabian	rorts	•••	•••	29	Woollen:	
Total	•••		•••	19,936	United Kingdom	5,586
					India	208
					Holland	4,604
Coal: (a)					Austria-Hungary	2,064
United Kingdom	•••		•••	4,075	Other Foreign Countries	2,302
India	•••	••	•••	7,768	Total	14,764
Total				11,843		,,,,,
101111	•••	•••	•••	11.040	-	
					Brazisiana .	
Drugs and Chemica	ls:				Provisions: United Kingdom	15,704
United Kingdom		•••	•••	2,518	India	9,416
India Germany	•••	•••	•••	620 438	Germany	6,384
ocimany	•••	•••	•••	400	Germany	1,897
Total				3,576	Switzerland	2,800
				· ·	Austria-Hungary	5,598
					African and Arabian Ports Other Foreign Countries	5,876 1,300
Furniture, Tents, & United Kingdom	c:				Other Foreign Countries	1,000
United Kingdom		•••		4,544	Total	48,975
India Foreign Countries	•••	•••	•••	908		
r oreign countries	•••	•••	•••	1,355		
Total	•••	•••	•••	6,807	Spices, Onions, Fruits, &c.:	
Grain, &c. :					Îndia	5,175
Rice:						
India	•••		•••	29,255		
					Tobacco:	•
041 0					United Kingdom	3,527
Other Grain and Flour India				00.0*0	India	1,705
<b>T</b>	•••	•••	:::	23,258 472	Holland Other Foreign Countries	4,387
Austria-Hungary	•••	•••		1,212	Other Foreign Countries	1,785
African and Arabian	Ports	•••		3,607	Total	11,404
Total		•••	]	28,549	Total	11,101
2 *****				20,015	_	And the second
Tonderone Oleman			1		Wines, Spirits, &c.	
Iardware, Glasswar			1	, ,,,,,	Wines, Spirits, &c.: United Kingdom	6,782
	•••	•••		4,835 2,723	Germany	2,063
•	•••	•••	:::	3,001	Holland	2,074
Belgium				1.121	France	3,079
Other Foreign Countr	ies	•••		1,325	Other Foreign Countries	1,784
Total				13,005	Total	15 700
routi	•••	•••		10,000	Total	15,782
					-	
ive Stock :			1	<u>, (</u>	William (Years) Change and San	
United Kingdom India	•••	•••	•••	954	Wire (Iron, Copper, and Brass):	0011
African and Arabian	Ports	•••	:::	670 6,301	Germany	8,311
			***			
			- 1	7,925		
Total	•••	•••	•••	1,520	TOTAL VALUE OF ALL ARTICLES )	436.947

Notes.—The figures given above are exclusive of transit trade and of the value of merchandise and specie imported for the British East Africa and Uganda Administrations, &c. For total amounts, see note (a) to Table No. 9.

The quantities of the articles enumerated above cannot be stated.

(a) Imported principally for the use of the Navy.

No. 12.—QUANTITIES and VALUE of PRINCIPAL ARTICLES of DOMESTIC PRODUCE EXPORTED by SEA to VARIOUS COUNTRIES during the Year ended 31st March, 1904.

ARTICLES, AND COUNTRIES TO WHICH EXPORTED.	Quantities.	Value.	ARTICLES, AND COUNTRIES TO WHICH EXPORTED.	Quantities.	Value.	
Borithies (Rafters): Zanzibar "East Africa Protectorate Ports"		£ 78 3,708	Ivory: United Kingdom Zanzibar India Germany	Lbs. 11,250 44,333 2,775 1,500	£ 4.500 13,300 740 500	
Total	-	3,786	United States	12,500	5,000	
Copra: Zanzibar France	Cwts. 2,400 17.952	1,200 8,976	Total	72,358	24,040	
Other Foreign Countries  Total	22,168	11,084	Live Stock:  "East Africa Protectorate Ports"	-	2,972	
Grain: United Kingdom Zanzibar "East Africa Protectorate {     Ports "     Aden South African Colonies	Cwts. 1,288 2,736 59,272 12,504 1,560	322 684 14,818 3,126 390	Mangrove Bark: Germany	_	1,155	
Foreign Countries  Total	5,024 82,384	1,256 20,596	Rubber: United Kingdom Zanzibar Germany	Lbs. 50,229 5,571 37,998	5,581 619 4,222	
Gum Copal: United Kingdom Zanzibar India	<i>Lbs.</i> 2,160 37,845 17,330	48 841 385	Germany Other Foreign Countries  Total	3,150 	10,772	
Total Hides, Horns, &c.:	57,335	1,274	Tobacco :	Lbs.		
United Kingdom Aden Other British Possessions		340 12,360 1,002	"East Africa Protectorate } Ports"	20,070	223	
Austria-Hungary Unitad States Other Foreign Countries Total		5,632 5,335 960 25,629	TOTAL VALUE OF ALL ( ARTICLES OF DO- MESTIC PRODUCE ( EXPORTED BY SEA (	£109,111		

No. 13.—RATES and AMOUNT of CUSTOMS DUTIES LEVIED upon PRINCIPAL DUTIABLE ARTICLES IMPORTED, and on all DUTIABLE ARTICLES EXPORTED, during the Year ended 31st March, 1904.

Artic	CLES.				RATES OF DUTY LEVIED DURING THE YEAR ENDED 31ST MARCH, 1904.	Amount Receiver.	
Import	Dutiks					£ 310	
Furniture, tents, &c  Grain: Rice Other Grain and Flour Hardware, Glassware, &c Live Stock Piece Goods (cotton and wooll Provisions Distilled and Spirituous Liquo	 en)  ors (b)		•••		Government stores, agricultural machines and implements, and railway, road, and tramway materials, Free; Other $5^{\circ}l_{o}$ ad val. (a)  2 rupees per gallon (c)	1,463 1,428 650 396 6,6-5 2,449 2,331	
Wine, Beer, and Fermented Li Tobacco Total As	•••	 or Duti	•••	ARD ON	2 rupees per gallon (c) 5° , ad val. (a) 5° , ad val. (a)	22,769	

⁽a) A new tariff came into operation on 1st April, 1904, raising the general rates of duty from 5% to 10% and ral. and providing for the free importation of plants, seeds, live-stock, agricultural implements, books, coal, and railway (b) The importation for consumption of distilled or alcoholic liquors is only allowed for the use of the non-native population, and to a limited extent.

(c) At 50 degrees of the Gay Lussac alcohometer at a temperature of 15 degrees centigrade.

No. 13.—RATES and AMOUNT of CUSTOMS DUTIES LEVIED upon PRINCIPAL DUTIABLE ARTICLES IMPORTED, and on all DUTIABLE ARTICLES EXPORTED, during the Year ended 31st March, 1904—continued.

		,	ART	CLES.						RATES OF DUTY LEVIED DURING THE AMO YEAR ENDED 31ST MARCH, 1904. RECE	
Grain		E:	KPORT	Dutie 	s. (a) 				{	Rice in husks, 25 cts. per gisla; other grain, 35 cts. per gisla.	}
Gum Copa Ivory			•••		•••	•••			j	15 per cent. ad val	
Live Stock Camels Cattle Horses	···									2 dollars each	
Sheep ar Rubber Tobacco, N	d Goat					•••				15 per cent. ad val	
Hides, Rhi Tortoise-sh Borithies (	nocero cell	s Hor		popota	•••	eth,	•••			10 per cent. ad val } 10, 10°, ad val	001
Chillies Chiroko (a		٠	•••			•••				, a 3 10	
Cowries an	d Ebor	ıy	·	 						5 per cent. ad val	
Ground Nu Gum Clove Orchilla W	s (wit					 gin)				30 ", ",	
From th		ricts clude	betwe	en Kis	mayu 	and 	Warshe	ikh,	1	5 ,, ,,	
From all	other	distri	icts	•••		•••	•••			10 " "	
		Тот	AL AM	OUNT (	of Ex	PORT	DUTIES	PAII	D I	INTO THE TREASURY 10,	001

Notes.—The gisla = about 360 lbs. The rupes = (s, 4d) The dollar is the Maria Theresa dollar. (a) From ports in the Dominions of His Highness the Sultan of Zanzibar.

No. 14.—Statistics of the Mombasa-Victoria (Uganda) Government Railway in the undermentioned Periods of each of the Years 1901 to 1904.

	YEAR ENDED 31ST DECEMBER, 1901.	FIFTEEN MONTHS ENDED 31ST MARCH, 1903.	YEAR ENDED 31st March, 1904.
Length of line open at end of year Miles Total number of passengers carried No. Total Train Milesge (including Construction Miles	99,466	584 72,802 1,436,122	584 Not stated.
RECEIPTS: Public Account: Covehing and Goods Traffic	27,635 25,255	1,644,993 62,242 22,472 1,729,707	1,601,364 17,125 112,664 1,781,153
TOTAL PUBLIC RECEIPTS	80,799	(c) 2,222,213	242,352
Total Receipts $\left\{egin{array}{ll} Rupees & \pounds (b) \end{array} ight.$	6,041,552 402,770	3,951,920 253,461	1,973,505 131,567
WORKING EXPENSES:  Maintenance of Way, Works, and Stations Locomotives	1,106,432 3,129,514 183,887 678,543 584,993	1,519,773 1,789,551 224,630 617,062 732,594	984,474 789,924 237,877 863,242
Total Working Expenses $\begin{cases} Rupee \\ \pounds(b) \end{cases}$	5,683,369 378,891	4,883,610 325,574	2,875,017 191,668
NET up EXPENDITURE to 31st March, 1904, out ) of money provided under the Uganda Railway ( Acts of 1896 and 1902	_	_	5,340,071

Note.—The railway, which during its construction had been administered by the Uganda Railway Committee, was transferred to the East Africa Protectorate administration on October 1st, 1903. The financial year was changed from December to March in 1902.

(a) The line from Mombasa to Victoria (584 miles) was completed on December 20th, 1901.

(b) Conversions into £ sterling have been made at the rate of 1s. 4d. per rupee.

(c) The reduced revenue was due to a reduction in the rates.

No. 15.—LENGTH of GOVERNMENT TELEGRAPH and TELEPHONE LINES open in each of the Years 1901, 1902, and 1903.

				LENGTH OF	LINE OPEN.				
	Yea	RS.	Gove	GOVERNMENT TELEGRAPHS.					
			Railway Lines.	Other Lines.	TOTAL.	TELEPHONES.			
1901			 Miles. Not stated	Miles. 202	Miles.	Miles.			
1902			 (a) 830	202	1,032	23			
1903			 (a) 830	210	1,040	25			
 <u> </u>									

⁽a) Inclusive of the length (90 miles in British East Africa and 156 miles in Uganda) of a semi-permanent line as an advanced temporary line from Port Florence to Entebbe, but exclusive of 18 miles of an "uninsulated" temporary line. All of these lines were constructed by the Uganda Railway authorities, but are now owned and worked by the Protectorate Government.

No. 16.—Abstract of Meteorological Observations taken at Mombasa (60 feet above sea level) in each of the Years 1902 and 1903.

					TEMPER	ATURE OF TH	E AIR IN THE	Shade,				
	Mon	тив.			19	02.	19	03.	RAIN	RAINFALL.		
					Maximum.	Minimum.	Maximum.	Minimum.	1902,	1903,		
January					Deg. Fah. 86	Deg. Fah.	Deg. Fah. 90	Deg. Fah. 74	Inches, 0.00	Inches.		
February					88	78	90	75	0.80	0.89		
March	•••				90	82	93	75	0.73	2.74		
April	•••				92	75	90	77	5.38	3.85		
May			•••		88	73	88	72	7.80	6.81		
June		•••			85	71	85	73	3.09	1.92		
July					86	71	84	72	6.42	3.19		
August	•••				85	70	85	71	2.89	5.16		
September	•••			•••	86	73	85	71	1.99	2.35		
October	•••				87	73	87	73	9-96	0.81		
November	•••				88	73	88	73	5.79	3.45		
December	•••				90	74	89	74	2:53	1.48		
Fo	OR THE	YEAR			92	70	93	71	47:38	33.84		

### SOMALILAND PROTECTORATE.

[Proclaimed a British Protectorate in 1887.]

No. 1.—ESTIMATED AREA and POPULATION on 31st December 1903.

		ESTIMATED POPULATION.						
	ESTIMATED AREA.		WHITE.					
		Males.	Females.	· TOTAL.	Coloured.			
i	Square Miles. 50,000	21	2	23	300,000			

Note.—No Census has ever been taken, and no reliable data are consequently available.

No. 2.—Total Amount of the Public Revenue and Expenditure in each of the Years ended 31st March, 1902, 1903, and 1904.

	1902.	1903.	1904.			
	Years ended 31st March.					
Revenue (a)	£ 28,878	£ 24,968	£ 44,041			
Expenditure(b)	59,253	47,458	62,503			

Note.—Conversions into £ sterling have been made at the rate of 1s. 4d. per rupes (a) Exclusive of contributions from the Imperial Government.
(b) Inclusive of extraordinary expenditure incurred on account of local disturbances. See Table No. 3.

No. 3.—Gross Amount of the Various Branches of the Public Revenue and Expenditure in each of the Years ended 31st March, 1903 and 1904.

	GRoss.	Амоинт.		Gross A	AMOUNT.
BRANCHES OF REVENUE.	1903.	1904.	BRANCHES OF EXPENDITURE.	1903.	1904.
	Years ended	l 31st March.		Years ended	l 31st March.
Customs: Import duties Export duties Other receipts Port Dues Licenses and Taxes Fines, Fees, and Forfeitures of Court Miscellaneous	£ 14,873 5,893 2,840 175 89 630 468	£ 22,958 5,468 } 15,615	Administration (other than Native). Treasury	£ 4,443 771 2,083 28,589 1,760 411 981 106 2,077 282 755 993 1,407 274	62,503
TOTAL	24,968	44,041	TOTAL	47,458	62,503

Note .- Exclusive of contributions from the Imperial Government.

No. 4.—Number and Tonnage of British and Foreign Mercantile Vessels Entered and Cleared at Berbera, Bulhar, and Zeyla in each of the Years ended 31st March, 1902, 1903, and 1904.

YEARS END	ED		Day				BRI	rish.	For	EIGN.	тот	AL.
31ST MARC	ж.		Por	ets.			Vessels.	Tons.	Vessels.	Tons.	Vessels.	Tons.
									ENTE	ERED.		
	ſ	Berbera					428	21,037	663	18,899	1,691	42,936
1902		Bulhar			•••		.465	9,143	457	5,874	922	15,017
1902		Zeyla		•••	•••		110	5,845	718	9,303	828	15,148
	Į		Тотаг				1,003	39,025	1,838	34,076	2,841	73,101
	ſ	Berbera					277	27,763	477	11,053	754	38,816
		Bulhar				•••	234	7,256	319	5,066	583	12,322
1903		Zeyla					90	5,796	724	5,544	811	11,340
	Ų		TOTAL				601	40,815	1,550	21,663	2,151	62,478
	ſ	Berbera					} 630	51,305	1,296	26,889	1,926	78,191
1004		Bulhar		•••	•••	•••	) """	01,000	1,200	20,000	1,020	10,7.0.1
1904		Zeyla	•••	•••	•••	•••	101	(a)	952	(a)	1,053	14,870
	l		Тотаь		<i>.</i>		731	_	2,248	_	2,979	93,064
									CLEA	RED.		
	ſ	Berbera					425	23,998	645	17,707	1,070	41,705
		Bulhar	•••	•••			461	9,138	419	5,831	913	11,969
1902	- {	Zeyla	•••				110	5,815	718	9,303	828	15,148
	- [		Тотаь				999	38,981	1,812	32,841	2,811	71,822
	ſ	Berbera					279	27,624	141	10,603	720	38,227
		Bulhar					234	7,256	349	5,066	583	12,322
1903		Zeyla	•••				90	5,796	721	5,544	811	11,310
			TOTAL	•••			603	40,676	1,514	21,213	2,117	61,889
		Berbera		•••			608	51,042	1,315	26,635	1,923	77,677
1904	$\left\  \cdot \right\ $	Bulhar Zeyla	•••	•••			101	(a)	952	(a)	1,053	14,870
		•	TOTAL		•••	•••	709		2,267		2,076	92,547

Note.—The figures in the above table include the number and tonnage of vessels engaged both in the coasting and foreign trade, They are exclusive of transports and warships.

(a) Cannot be stated.

House of Commons Parliamentary Papers Online. Copyright (c) 2006 ProQuest Information and Learning Company. All rights reserved.

No. 5.—NUMBER and TONNAGE of MERCANTILE SAILING and STEAM VESSELS of each NATION ENTERED and CLEARED at BERBERA, BULHAR, and ZEYLA during the Year ended 31st March, 1904.

				ENTE	RED.					CLEA	RED.		
OF VES	ONALITY SSELS AND F ARRIVAL PARTURE.	SAIL	ING.	STE	AM.	Тот	AL.	SAIL	ING.	STE	AM.	Тот	PAL.
- OK DE		Vessels.	Tons.	Vessels	Tons.	Vessels.	Tons.	Vessels.	Tons.	Vessels.	Tons.	Vessels.	Tons.
British	Berbera Bulhar	} 433	6,021	197	45,281	630	51,305	412	5,874	196	45,168	608	51,042
	Zeyla	43	(a)	58	5,760	101	(a)	43	(a)	58	5,760	101	(4)
French	Berbera Bulhar	} 8	685		-	8	685	8	685	_	_	8	685
	Zeyla	s	(a)	_	_	8	(a)	s	(a)	_	_	8	(a)
Italian	Berbera Bulhar	} 82	1,600	_		52	1,600	88	1,727	_	_	\$8	1,727
	Zeyla	30	(a)	_	- ;	30	(a)	30	(a)	_	_	30	(a)
Turkish	Berbera Bulhar	69	1,984	2	2,401	71	4,388	76	2,088		2,201	78	4,192
İ	Zeyla	_	_	_	-	_		_		_	-	_	_
Arabian	Berbera Bulhar	} 1,130	18,985	! —	_	1.130	18,985	1,139	19,101	_	_	1,139	19,101
	Zeyla	911	(a)	_	-	914	(a)	914	(a)	-	_	914	(a)
Persian	Berbera Bulhar	] j	1,231	_	-	5	1,231	2	630	_	_	2	630
	Zeyla	-	_	-	_	_	_	_	_	-	_	_	-
Total	Berbera Bulhar	1,727	30,509	199	47,685	1,926	78,194	1,725	30,105	198	47,572	1,923	77,677
	Zeyla	995	9,110	58	5,760	1,053	14,870	995	9,110	58	5,760	1,053	14,870
Тотл	ı	2,722	39,619	257	53,445	2,979	93,061	2,720	39,215	256	53,332	2,976	92,547

Note.—The figures in the above table include the number and tonnage of vessels engaged both in coasting and foreign trade. They are exclusive of transports and warships. Most of the trade is carried on with British Indian and local ports.

(a) Cannot be stated.

No. 6.—Total Value of the Imports and Exports of Merchandise and of Bullion and Specie in each of the Years ended 31st March, 1902, 1903, and 1904.

						IMPORTS.		Exports.				
Y	EARS E	NDED 3	31st M	ARCH.	Merchandise.	Bullion and Specie.	TOTAL.	Merchandise.	Bullion and Specie.	Total.		
1902			•••		 £ 307,136	£ 48,039	£ 355,175	£ 294,483	£ 54,437	£ 318,920		
1903					 261,779	44,534	306,313	228,808	48,030	276,838		
1904	•••	•••	•••		 374,787	56,489	431,276	193,127	159,136	352,263		

Note:—The returns for 1901-2 are for the Customs ports of Berbera, Bulhar, and Zeyla only. In later years they are inclusive of the Customs ports of Hais and Karam. The total imports into the ports of Hais and Karam amounted to £11,423 in 1902-3 and £14,201 in 1903-4, and the total exports to £7,951 in 1902-3 and £7,606 in 1903-4.

No. 7.—Total Value of Imports and Exports (including Bullion and Specie) from and to each Country in each of the Years ended 31st March, 1902, 1903, and 1904.

		Imports.		Exports.			
Countries.	1902.	1903	1904.	1902.	1903.	1904.	
			Years ended	31st March.		·	
British Possessions:	£ 293,837	£ 249,301	£ 369,990	£ 327,815	£ 260,585	£ 340,664	
India: Karachi Calcutta Bombay Other British Possessions	39,738 800 132	34,521 2,030 238	1,522 30,190 1,554 369	- - - 725	985		
TOTAL BRITISH POSSESSIONS	334,507	286,093	403,625	328,570	261,570	241,357	
Foreign Countries : Djibouti Bassruh Mokha Assab Other Foreign Countries	7,564 10,691 1,199 593 621	5 918 13,188 122 348 614	9,292 16,694 485 564 616	19,513 16 70 10 711	14,182 43 8 735	9,807 	
TOTAL FOREIGN COUNTRIES	20,668	20,220	27,651	20,350	15,268	10,906	
TOTAL	355,175	306,313	431,276	348,920	276,838	352,263	

Note.—The above figures are exclusive of the trade at the Customs ports of Hais and Karam in 1901-2, but inclusive of the trade at those ports in later years.

No. 8.—QUANTITIES and VALUE of PRINCIPAL ARTICLES (including BULLION and SPECIE) IMPORTED from VARIOUS COUNTRIES during the Year ended 31st March, 1901.

ARTICLES, AND COUNTRIES WHENCE IMPORTED.	Quantities.	Value.	ARTICLES, AND COUNTRIES WHENCE IMPORTED,	Quantities.	Value.
Dates: Aden Other British Possessions Bassrah Mokha Mohammerah	Cwts, 100,213 3,675 51,816 645 579	Rupces. 483,737 17,640 248,938 3,114 2,778	Grain—cont. All other kinds: Aden British India Djibouti	Cuts. 1,207 87 7	Rupees. 7,313 666 52 8,061
Total	156,958	756,207		e	-
Flour: Aden British India Djibouti	Cwts. 10,285 1,058 8	\$1,449 8,456 60	Oil, Kerosene :  Aden   Galls, Cases Djibouti ,  Total   Galls, Cases	37,332 1,335 55 37,332 1,390	\begin{cases} 26,206 \\ 220 \\ \\ \\ \\ \\ \\ \\ \\ \\ \\ \\ \\ \\
Total	11,351	89,965	Sugar :	Crots.	
Grain: Jowaree: Aden British India Djibouti Total	Cwts. 61,490 917 15	288,661 3,971 70 292,705	Aden Djibouti  Total  Textiles:  American Grey Shirtings: Aden	20,064 10 20,074	181,785 120 181,905 1,158,567
Rice: Aden British India Total	('wts. 175,206 74,567	1,174,860 463,953 1,638,813	Country Cloths: Aden Djibouti Total		58,872 12 58,884

(a) Sic in original.

No. 8.—QUANTITIES and VALUE of PRINCIPAL ARTICLES (including Bullion and Specie) Imported from various Countries during the Year ended 31st March, 1904—continued.

ARTICLES, AND COUNTRIES WHENCE IMPORTED.	Quantities.	Value.	ARTICLES, AND COUNTRIES WHENCE IMPORTED.	Quantities.	Value,
Textiles—cont. European White Long Cloth: Aden Djibouti	=	Rupces. 270,189 1,744	Tobacco: Aden Djibouti	Ξ	Rupecs. 40,109 40
Total	_	271,933	i e		40,149
Turkcy Red Cloth: Aden	Yards. 9,460	1,392	Bullion and Specie: Specie: Aden Perim' Djibouti		757,410 700 89,218
Other Piece Goods: Aden British India Foreign Countries	=	351,303 14 4,395	Total	<b>–</b>	847,328
Total	_	358,712	TOTAL VALUE OF ALL ARTI- CLES IMPORTED (INCLUD- ING BULLION AND SPECIE)	Tupees o	,469,145 431,276

⁽a) Conversions into £ sterling have been made at the rate of 1s. 4d. per rupee.

No. 9.—QUANTITIES and VALUE of PRINCIPAL ARTICLES (including BULLION and Specie) EXPORTED to VARIOUS COUNTRIES during the Year ended 31st March, 1904.

ARTICLES, AND COUNTRIES TO WHICH EXPORTED.	Quantities.	Value.	ARTICLES, AND COUNTRIES TO WHICH EXPORTED.	Quantities.	Value.
Bees-wax :	Cuts. 1,293	Rupres, 62,136	Fenthers:	Lbs. 2,205	Rupces. 50,040
Coffee : Aden	Curts, 1,655	76,500	Shells (Mother-of-Pearl): Aden	Cwts. 1,163	51,167
Ghee: Aden Perim Djibouti Other Foreign Countries	Cretx, 356 45 512 11	19,143 2,617 28,577 667	Skins: Aden Djibouti		2,015,084 10,515
Total	927	51,034	Total	. –	2,055,599
Gums and Resins:	Cuts. 3,812	61,931	Bullion and Specie: Bullion: Gold:	Tolas. (a)	
Ivory: Aden	Lbs. 88	669	Aden Djibouti	100	95,961 2,624
Live Stock:  Cattle: Aden  Perim	No. 2,114 10	62,600 200	Total	4,481	98,588
Total	2,121	62,800	Specie : Aden Djibouti		2,199,464 88,996
Sheep and Goats: Aden Perim Djibouti Other Foreign Countries	No. 68,260 1,207 528 169	311,300 6,035 2,619 845	Total		2,288,460
Total	70,161	350,820	TOTAL VALUE OF ALL ARTI CLES EXPORTED (INCLUD ING BULLION AND SPECIE	·   tupees:	5,283,943 C352,2C3

⁽a) A Tola = 180 grains, (b) Conversions into £ sterling have been made at the rate of 1s. 4d. per rupee.

No. 10.—RATES and AMOUNT of CUSTOMS DUTIES levied upon all ARTICLES IMPORTED into and EXPORTED from the undermentioned PORTS of the SOMALILAND PROTECTORATE during the Year ended 31st March, 1904.

Articles.		ED DURING THE YEAR MARCH, 1904.
	At Zeyla.	At Berbera and Bulhar.
IMPORT DUTIES.		
Earthen and Glass Ware	16	j)
Turkey Redcloth, and other Cotton Piece Goods, including Twist, Dyed and Woollen Goods ; Live stock:	2 %	Wine and Alcoholic Liquors: 2 Rs. per
Horses, Mules, Camels and Donkeys ,,	Free.	Gallon at 50° C. Horses, Mulcs, Camels,
Silk Goods and mixtures of the same, Velvets, and Tanned (Skins	1 %	Donkeys 7°, ad val.
Specie	Free. 2 Rs. per Gallon at 50° C.	On all other Goods,
the sanction of the Consul-General) / " All other Goods ,"	2 %	
TOTAL AMOUNT OF IMPORT DUTIES PAID INTO THE TREASURY	£22	,958
Export Duties. (b)	1	
Horses and Mules per head Camels and Bullocks	Rupees, annas, 8 0 4 0	Rupees, annas, 8 0 4 0
Goats and Sheep	0 4	0 4
All Goods ad val.	, ,	3 %
TOTAL AMOUNT OF EXPORT DUTIES PAID INTO THE TREASURY	£	5,168

Note.—The importation for consumption of alcoholic liquors is only allowed at the Ports of Zeyla, Berbera, and Bulhar by the express permission of the Consul-Gener.], and then only for the use of the non-native population, and to a limited extent.

Firearms, ammunition, and explosives can only be imported at Zeyla or Berbera with the sanction of the Consul-General, and must be deposited in a public warehouse. They can only be withdrawn by permit in writing signed by a Consular Officer.

(a) The Report on the Trade of the Protectorate for 1902-3 states that "the tariff prevailing at Berbera, Bulhar, and Karam applies to the port of Hais, with the only difference that skins and hides, being inferior in quality than elsewhere, are assessed at 6 rupees and 20 rupees a score lower than at the other ports, where the valuation is 21 rupees and 60 rupees respectively a score."

(b) The following export duties are also levied by Regulation No. 1 of 1900 on all minerals, &c., removed from the Protectorate by persons holding prospecting, &c., licenses or not: Coal, 1 % ad ral.; Metals and Oil, 4 % ad ral.; Gold and Silver, 4 % ad ral.; and precious Stones, 15 % ad ral.

No. 11.—POSTAL and TELEGRAPH SERVICES.—The postal service of the Protectorate is part of the Indian Postal system, the local post offices at Berbera and Zeyla being branch offices of

There are no telegraph offices in the Protectorate. Telegrams are sent by post between the Protectorate and Aden.

### UGANDA PROTECTORATE.

[Proclaimed a British Protectorate on June 19th, 1894.]

No. 1 .- APPROXIMATE AREA and POPULATION during the Year ended 31st March, 1904.

				ESTIMATED POPULATION.								
-				v	Vhite.	Colo	Coloured.		Torus			
				Males.	Females.	Males.	Females.	RESIDENT STRANGERS.	TOTAL			
Uganda Kingdom		Square Miles 19,600		115	35	315,433	402,042	450	718,105			
Toro District		6,000		9	4	47,000	49,000	300	96,313			
Busoga District	•••	1	ı.	11	3	100,000	200,000	_	300,014			
Bukedi "	•••	31,080	ί,	4	1	200,000	356,000	_	556,003			
Unyoro "	•••	3,720		10	5	10:	3,510	2	103,527			
Gondokoro District		7,000	;	6	_	22,000	60,000	500	82,506			
Nimulo "		6,000		6	1	20,000	60,000	000	80,507			
Wndelai "		6,000	;	2	i	20,000	60,000	150	80,152			
Ankole "		10,000	1	5	1 4	120,000	150,000	60	270,072			
Тотаі		89, too	 	201	53	2.28	4,985	1,962	2,287,201 (a)			

Vote.-No Census has ever been taken in the Protectorate.

No. 2.—Number of Persons Apprehended or Summoned, Convicted, and Acquitted in each of the Years 1901, 1902, and 1903.

Number of Persons App	REHUNDED OR	Summoned			{ 1901   1902   1903	913 684 511
		,	UMBER OF PER	sons Convicte	D.	Numer of
	YEARS,	For Offences against Property.	For Offences against the Person.	For other Offences. TOTAL.		PERSONS ACQUITTED OR DISCHARGED
	1901	193	97	368	6, <i>1</i>	149
In Inferior Courts	1902	173	133	239	545	130
	1903	125	68	223	416	114
1	1901	2	28	67	97	9
In Superior Courts	1902	1	6	1	8	1
Į	1903	3	7	1	11	3

No. 3.—Total Gross Amount of the Public Revenue and Expenditure in each of the Years ended 31st March, 1902, 1903, and 1904.

		1	1902.	1903.	İ	1904.	
		,	Y	ears ended 31st M	arch.		
REVENUE (a)	 		£ 73,999	£ 44,158	İ	£ 51,474	
Expenditure	 		228,680	203,733		186,800	

⁽a) Exclusive of contributions from the Imperial Government amounting to £339,000 in 1901-2, £204,400 in 1902-3, and £130,000 in 1903-4.

⁽a) From information received in September, 1905, the population was stated to be between three and four millions at the end of 1904, but details are not available.

No. 4.-Gross Amount of the various Branches of Public Revenue and Expenditure during the Year ended 31st March, 1904.

Branches of Revenue.	AMOUNT.	BRANCHES OF EXPENDITURE.	AMOUNT.
Customs: Import Duties Export Duties	£ 658 6338	A-iministration	£ 11,001
Fees and Fines :		Treasury	3,486
Contraband, War Captures, and Indemnities	2,678	Medical Department (a)	18,508
Other Fees and Fines	1,150	Gaols and Police	11,100
Native Revenue :	21 758	Military	62,390
Gun Tax Other Native Revenue	306 292	Marine	4,271
Land Revenue	1,606	Judicial	1,149
Licences, Dues, &c. :	1,000	Native Staff	8,150
Game Licences Trade Licences	1,539 805	Transport and Passages	16,263
Liquor Licences Road, Wharfage, and Transit Dues	245 1.794	Public Works and Survey	20,227
Registration of Porters Other Licences and Market Dues	982 727	Postal and Telegraph Service	4,976
Telegraph Revenue	801	Scientific and Forestry	1,134
Marine Freights	337	Local Audit	1,095
Municipal Receipts	20	Bombay Agency	518
Profit on Purchase of Cow and Imma-		London .,	150
ture Ivory	1,454	Exchange	721
Unclaim-d Deposits	533	Printing, Stationery, and Postage	1,234
Miscellaneous	1,448	Non-effective Services	9,013
		Miscell neous	8,108
TOTAL	51,471	Тотаь	186,800
Contributions from the Imperial Government	130,000		

Note.—By an agreement between the British East Africa and Uganda Protectorates, all Import Duties collected at Mombasa on Uganda Imports are credited to East Africa, Uganda retaining her Export Duties on goods entering the British East Africa Protectorate.

(a) Inclusive of £1,508 spent by the Medical Department in 1992-3, but not brought to account until 1993-4.

No. 5.—Value of Imports and Exports (including Bullion and Specie) in each of the Years ended 31st March, 1903 and 1904.

YEAR ENDED SIST MARCH.					Імгоктя		Exports.			
YRAR ENDED 31ST MARCH.		Merchandise.	Bullion and Specie.	Total.	Merchandise.	Bullion and Specie.	TOTAL.			
1902-3			•••	£ 62,427	£ 118	£ 62,540	£ 32,212	<u>a</u>	£ 32,212	
1903-4	•••	•••	•••	122,931	267	123,198	52,794	54	52,848	

Note.—There are no complete trade returns prior to 1902-3.

No. 6.—VALUE of IMPORTS (including BULLION and SPECIE) from VARIOUS COUNTRIES in each of the Years ended 31st March, 1903 and 1904.

										IMPO	ORTS.
	Cou	NTRIES	wite	NCE I	MPORTE	D.				Years ended	31st March.
										1903.	1904.
United Kingdom						•••				£ 27,975	£ 52,572
British Possessions British East Afr British India								 		1,570 6,400	3,417 12,739
	Тотль	BRITIS	зи Роз	58E381	ons					7,970	16,186
	Тотаь	BRITIS	ы Ем	PIRE				•••	إ	35,915	68,758
Foreign Countries											
Germany	•••			•••		•••	•••	•••	;	6,720	14,093
German East Af	rica	•••		•••		•••	•••	•••		895	1,782
Holland	•••	•••	•••	•••			•••	•••		1,735	399
France	•••	•••	•••		•••	•••		•••	•••	1,215	3,087
Italy	•••	•••	•••	•••	•••	•••	•••	•••		1,835	2,405
Other European	Ports	•••	•••	•••	•••	•••	•••	•••	•••	905	1,734
Fgypt	•••	•••	•••	•••	•••	•••	•••	•••	•••	1,265	698
Congo Free Stat	٠ نا	•••	•••	•••	•••	•••	•••	•••	••• !	435	8,469
"African Ports"	•••	•••	•••	•••	•••	•••	•••	•••		65	319
Arabia	•••	•••	•••	•••	•••	•••	•••	•••	(	1,185	96
"Asian Ports"	•••	•••	•••	•••	•••	•••	•••	•••		815	2,156
United States	••	•••	•••	•••	••	•••	•••	•••	•••	9,465	19,203
			Тот	ral F	oreign	Coun	TRIES			26,595	51,110
			Tor	ral.						62,510	123,198

Note,—All Exports are sent via the British East Africa Protectorate—no details of the ultimate destinations of the goods being given.

No. 7.—VALUE of PRINCIPAL ARTICLES IMPORTED (including BULLION and SPECIE) from VARIOUS COUNTRIES during the Year ended 31st March, 1904.

ARTICLES, AND WHENCE IM				Value.	ARTICLES, AND COUNT WHENCE IMPORTED			Value.
lends:				£	Furniture and Tents:		i	£
United Kingdom	•••	•••	•••	596	United Kingdom	•••		1,401
British East Africa	•••	•••	•••	221	British Possessions	•••	••• ;	248
Germany	••	•••	•••	1,144	Foreign Countries	•••		GS
Italy		•••	•••	1,499			1.1	
Other Foreign Conn	tries	•••	•••	289	Total	•••		1,720
Total				3,749	i _t		-	
					Groceries:			
					United Kingdom	***	[	8,033
				Į	British East Africa	•••	[	57
eer, Ale, and Sto	ut:			1	British India	•••		1,329
United Kingdom	•••	•••		150	tiermany	•••		533
British East Africa	•••	•••	•••	1	Egypt	•••		115
Germany	•••	•••	•••	462	Other Foreign Countries	•••	]	547
Other Foreign Coun	tries	•••	•••	26	_		]_	
Total		•••		639	Total	•••		10,614
				ā-				
					Hardware (including Tools	):		
lour:					United Kingdom	•••		1,348
United Kingdom	•••	•••		68	British Possessions	•••	•••	1,395
British India	•••	•••	•••	1,753	Germany	***		839
British East Africa	•••	•••	•••	5	France	•••		207
Foreign Countries	•••	•••	•••	158	Other Foreign Countries	•••		129
Total	•••	•••	•••	1,984	Total	•••		3,918

No. 7.—VALUE of PRINCIPAL ARTICLES IMPORTED (including BULLION and SPECIE) from VARIOUS COUNTRIES during the Year ended 31st March, 1901—continued.

ARTICLES, AND C				Value,	ARTICLES, AND COUNTRIES WHENC : IMPORTED.	Value.
Inon Communited:				£	Diago Coods	-
Iron, Corrugated :					Piece Goods-cont.	£
United Kingdom	•••	•••	•••	2,337	Other Cotton Frece Goods:	
Germany	•••	•••	***	1,022	United Kingdom	
Holland	•••		•••	123	British East Africa	
					British India	. 2,619
					Germany	
Total				3,482	Arabia	1 100
				, -	Other Fereign Countries	
					Total	. 19,165
vory:						
Congo Free State				8,111	4	
German East Africa	•••		•••	20	Rice:	1
German Dase Arrica	•••	•••	•••	20		1 ,-
					United Kingdom	
					British East Africa	. 100
Total	•••	•••	•••	8,161	British India	
					German East Africa	
					Other Foreign Countries	. 35
Machinery :					Total	. 2,181
United Kingdom				983	1,	1.
British Possessions			•••	85		· ·
Foreign Countries				366	h	1
Torong Countries	•••	•••	•••		Spirits:	1
					"Ifniend binnedam	2,507
Total				1 101	H Datetal David Adulum	1 ' 0
10(3)	•••	•••	•••	1,134	British East Africa	
				* * **********************************	France	
				2 22 May 2 May 2	Other Foreign Countries	. ] 9
					Total	
Piece Goods:					Total	. 2,851
" Americani"; (a)					11	1
United Kingdom	•••		•••	2,701	1	1
British Possessions			•••	939	1)	1
Germany				80	Sugar:	1
United States				17,036	ll l'adead b'insadean	. 712
Officer blaces	•••	•••	•••	17,050	H Defet 1 10	1
					1 12 stan Osmalar	` }
77-43				00.570	Foreign Countries	. 161
Total	•••	•••	•••	20,759		
				-	Total	. 1,508
						1
European Long Cloth :				†	Tobacco (including Cigars and	1 ]
United Kingdom	•••			6,614	Cigarettes):	1
British Possessions	•••			118	United Kingdom	. 353
Foreign Countries	•••	•••	•••	899	British Possessions	1 4-
				1	Germany	
					Holland	` 1
Total				7,631	11 Oak 12 1 12	1 100
10141	•••	•••	•••	, s 41945 <b>4</b>	Other Foreign Countries	·
					Total	1,357
				1	4	
Drilling:				*.**	1	
United Kingdom	•••	•••	•••	581	3 Tille on a	
British Possessions	•••	•••	•••	' 13	Wines:	1
Germany	•••	•••	•••	80	United Kingdom	. 779
					- Germany	
Total	•••	•••	•••	677	France	. 603
					Other Foreign Countries	
					Total	1,713
Fancy:						1
United Kingdom		•••		901	1	1
British East Africa				20	1	
DITTURE PARE ATTICL		•••	•••		Charle .	;
	•••	••	•••	645	Specie:	13.05
British India	•••	•••	•••	2,361	British East Africa	. 267
Germany			•••	95	•	i
Germany Arabia	•••					
Germany		•••	•••	141		1
Germany Arabia				4,163	TOTAL VALUE OF ALL ARTICLES IMPORTED (INCLUDING BUL-	123,198

Note.—The quantities of the Articles Imported are not shown in the original retures (u) So described in the original returns.

21405—1 2 D

No. 8.—VALUE of PRINCIPAL ARTICLES EXPORTED in each of the Years ended 31st March, 1903 and 1904.

											YEARS E	NDED 31:	ST MARCH
					ARTIC	LES.				-	1903.		1904.
Cattle Coffee Cotton Hides Skins	 Raw 								 	  )	£ 4,484 910 2 3,663	}	£ 7,958 348 6 1,066 13,752
Ivory : Eleph Hippo Rubber Specie	potam					  	: 		 		17.325 508 3,430		22.452 309 2,795 54
	Т	)TAL	VALUE	OF	ALL AR	TICLES	Exp	ORTED	 		32,212		52,848

Note.—All Exports are sent via the British East Africa Protectorate—no details of the ultimate destinations of the goods can be given.

No. 9.—RATES of CUSTOMS DUTIES levied on ARTICLES IMPORTED and EXPORTED during the Year ended 31st March, 1904.

earing apparel at the time in the use of the importer  11 goods imported by land from the East Africa Protectorate in respect of which the importer shall produce at the frontier Customs post a receipt showing that the import duty has been paid at Mombasa  12 aravan equipment in use, firearms and ammunition excepted  13 ad valorer  14 ad valorer	d
service of the Administration, inclusive of railway and telegraph plant, material, and stores	Free.
stores	Free.  5 %
etters and newspapers, and books by post under the value of 30 rupees  ins current in the Protectorate  earing appared at the time in the use of the importer  Il goods imported by land from the East Africa Protectorate in respect of which th importer shall produce at the frontier Customs post a receipt showing that the import duty has been paid at Mombasa  arravan equipment in use, firearms and ammunition excepted  ad valorer  all other goods	Pree
carring appared at the time in the use of the importer	Pree
earing apparel at the time in the use of the importer  11 goods imported by land from the East Africa Protectorate in respect of which the importer shall produce at the frontier Customs post a receipt showing that the import duty has been paid at Mombasa  12 customs post a receipt showing that the import duty has been paid at Mombasa  13 customs and ammunition excepted  14 customs ad calorer	5°/.
Il goods imported by land from the East Africa Protectorate in respect of which the importer shall produce at the frontier Customs post a receipt showing that the imported duty has been paid at Mombasa	rt
duty has been paid at Mombasa	::     5%.
arayan equipment in use, firearms and ammunition excepted	
ll other goods ad calores	
m	
TOTAL AMOUNT OF IMPORT DUTIES PAID INTO THE TREASURY	£658 (a)
EXPORT DUTIES.	
very (to be valued at 44 rupees per lb.), copal, and india-rubber ad value	15 °/
tory (to be furned to 12 rapes per ray) or party and a second ray	m 15 % 12 %
hinoceros horn and hippopotamus teeth (to be valued at 2 rupees per 1b.), hides	12 10
and chillies	10 %
ative tobacco	10 %
ndian corn, caffre corn, mawele, lentils, and all other similar grains and	Annas pies.
legumes	
tice in husks ,, ,,	8 0
hiroko	Rs. 2·3;
attle and donkeys Each	Rs. 2
heep and goats	8 annas.
in the state of the state of the state of the state of the state of the state of the state of the state of the state of the state of the state of the state of the state of the state of the state of the state of the state of the state of the state of the state of the state of the state of the state of the state of the state of the state of the state of the state of the state of the state of the state of the state of the state of the state of the state of the state of the state of the state of the state of the state of the state of the state of the state of the state of the state of the state of the state of the state of the state of the state of the state of the state of the state of the state of the state of the state of the state of the state of the state of the state of the state of the state of the state of the state of the state of the state of the state of the state of the state of the state of the state of the state of the state of the state of the state of the state of the state of the state of the state of the state of the state of the state of the state of the state of the state of the state of the state of the state of the state of the state of the state of the state of the state of the state of the state of the state of the state of the state of the state of the state of the state of the state of the state of the state of the state of the state of the state of the state of the state of the state of the state of the state of the state of the state of the state of the state of the state of the state of the state of the state of the state of the state of the state of the state of the state of the state of the state of the state of the state of the state of the state of the state of the state of the state of the state of the state of the state of the state of the state of the state of the state of the state of the state of the state of the state of the state of the state of the state of the state of the state of the state of the state of the state of the state of the state of the state of the state of th	
34 skins	} 10 %
	11
outon	} 5%
astor oil	8%
11	/

Note.—The importation for consumption of distilled or alcoholic liquors is only allowed for the use of the non-native population, and to a limited extent. The importation of arms and ammunition is also restricted.

(a) For particulars respecting the collection of duties on goods passing in transit through the British East Africa Protectorate, see note to Table No. 4, page 831.

RAILWAY. - See British East Africa Protectorate Table, No. 14, page 822.

No. 10.—Abstract of Meteorological Observations taken at Entebbe (3,906 feet above sea level) in each of the Years 1902 and 1903.

					TEMPERAT	URE OF TH	E AIR IN TI	IE SHADE.			
Мо	энтиз	i.			1902.		-	1903.		RAIN	FALL.
				Alsolute Maximum.	Absolute Minimum.	Mean.	Absolute Maximum.	Absolute Minimum.	Mean.	1902.	1903.
January				Deg. Fah.	Deg. Fah.	Deg. Fah.	Deg. Fah. 84	Deg. Fah.	Deg. Fah.	Inches. 2.96	Inches. 6:53
February				86	61	73	85	59	74	7:35	. 0 70
March			•••	88	62	74	85	61	72	3.65	7:10
April				85	62	72	83	63	71	5.78	8.69
May			•••	82	63	72	80	62	70	4.12	6.90
June				82	60	71	78	60	70	1.09	10.26
July				81	59	70	79	59	69	2.35	4.23
August				83	59	70	so	58	70	2.85	1.18
September				84	60	71	80	60	69	5.61	4.15
October				82	61	71	81	62	70	4.98	3.63
November				83	61	70	85	60	70	7.76	3.74
December			•••	82	61	70	82	61	70	3.77	5.47
For	тне	YEAR		88	59	71	85	58	70	52.30	62.88

⁽a) Mean of observations taken at 7. 2, and 9 hours.

### BRITISH CENTRAL AFRICA PROTECTORATE.

[Proclaimed a British Protectorate on May 14th, 1891.]

No. 1.—Area and Estimated Population of each District in March, 1904.

					ESTIMATE	POPULATION.	
District.		AREA.		White.		Coloured.	
			Males.	Females.	TOTAL.	Males and Females.	TOTAL.
Marimba	 	Sq. Miles. 5,167	9	5	11	60,590	60,604
South Nyasa	 	3,712	31	3	31	50,184	50,218
Central N'goniland	 	6,818	31	18	49	230,000	230,019
Lower Shiré	 	671	19	, 1	20	23,000	23,020
West Shiré	 	1,791	7	1	8	13,196	13,204
Blantyre	 	1,635	123	35	158	73,350	73,508
Upper Shiré	 	3,050	19	4	23	68,000	68,023
Ruo	 	1,772	42	1	46	18,725	18,771
M'Lanje	 	1,674	11	4	lõ	41,000	41,015
Zomba	 	1,975	58	13	71	10,681	40,752
West Nyasa	 	8,081	10	2	12	150,000 (b)	150,012
North Nyasa	 	4,331	22	9	31	21,000	24,031
TOTAL	 	10,980	382	99	481	792,726 (b)	793,207

No. 2.—NUMBER of PERSONS APPREHENDED or SUMMONED, CONVICTED, and ACQUITTED in each of the Years ended 31st March, 1902, 1903, and 1904.

Number of Persons A	PREHENI	DED OR SUMMON	ED			{ 1901-2 1902-3 1903-4	1,423 2,873 2,337
			N	UMBER OF PERS	sons Convic	TED.	Number of
		YEARS ENDED 31ST MARCH.	For Offences against Property.	For Offences, against the Person.	For other Offences.	Total.	PERSONS ACQUITTEI OR DIS- CHARGED.
	ſ	1902	253	. 233	339	825	316
nferior Courts	{	1903	465	525	1,196	2,186	686
	-	1904	461	617	760	1.838	437

Note.—The particulars for 1901-2 are exclusive of Central N'goniland.

⁽a) According to the survey taken during 1903.
(b) Exclusive of the population of that portion of West Nyasa District known as "Mombera's Angoniland," for which no reliable returns have been available. A rough estimate, however, places the number at 200,000.

No. 3.—Total Amount of Public Revenue and Expenditure in each of the Years ended 31st March, 1902, 1903, and 1904.

	1902.	1903.	1904.
	Y	ears ended 31st Marc	ch.
	£	£	£
REVENUE (a)	53,794	70,147	75,896
EXPENDITURE	107,439	107,257	102,526

⁽a) Exclusive of contributions from the Imperial Government, amounting to £50,000 in 1901-2 and 1902-3 and £48,000 in 1903-4.

No. 4.—Amount of the various Branches of Public Revenue and Expenditure during the Year ended 31st March, 1904.

BRANCHES OF REVENUE.	AMOUNT.	Branches of Expenditure.	AMOUNT.
Customs:	£		£
Import Duties	18,505	Salaries of Administrative Staff	17,123
Export Duties	141	" Treasury	2,192
Road and River Dues	3,997	Audit	906
Wharfage and Bondage	1,283	Naval Service	7,125
Transit Guarding Fees	1,183	Non-effective Charges	1,870
Other Receipts	268	Scientific Service and Forestry	999
Rents, &c., at Chinde	1,770	Medical Service	4,641
Stamp Duties, Licenses, &c	3,042	Judicial	1,477
Native Hut Tax	26,276	Postal and Telegraph Service	5,157
Crown Lands:		Agencies (London and Bombay)	725
Sales	707	Military and Civil Police	33,228
Rent	467	Transport, Passages, and Travelling	8,863
Post Office	2,987	Stationery and Printing	1,631
Contributions by British South Africa Co.:		Public Works and Survey	14,887
Towards Mail Service	435	Subsidies and Presents	191
" General Purposes	10,000	Rent to Portuguese Government	200
Judicial Fees and Fines	632	Miscellaneous	. 1,311
Sale of Timber, &c	462		
Survey Fees	500		
Miscellaneous	3,241		
TOTAL	75,896	TOTAL	102,526
Contributions from the Imperial } Government }	48,000		

Public	DEBT,	1903-4.—·Nil.	

No. 5.—Total Value of Imports and Exports (including Bullion and Specie) in each of the Years ended 31st March, 1902, 1903, and 1904.

7	Y EAR	S ENI	ED 31	вт Ма	RCH.	Imports.	Exports
1902						 # 137,842	£ 21,739
1903	•••			•••	•••	 153,990	34,765
1904						 207,685	27,409

Note.—Exclusive of transit trade, for which, see the next Table.

No. 6.—Total Value of Imports and Exports (including Bullion and Specie) from and to each Country, distinguishing the Exports of Domestic and other Produce, during the Year ended 31st March, 1904.

		IMPORTS.			Exports.	
COUNTRIES.	Total (excluding Transit Trade).	In Transit.	Total (including Transit Trade).	Produce of the British Central Africa Protectorate.	Produce of other Countries (in Transit).	Total.
United Kingdom	£ 174,815	£ 18,415	£ 193,260	£ 21,880	£ 7,450	£ 29 330
British Possessions : British India	8,755	_	8,755	14	_	14
Natal	1,350	257	1,607	574	10	584
Cape Colony	118	48	166	512	_	512
Transvaal	289		289	174	_	174
Northern Rhodesia	47	247	291	5	_	5
Australia	37		37	_	_	_
Other British Possessions	86	_	86	61	-	61
TOTAL BRITISH POSSESSIONS	10,682	552	11,234	1,340	10	1,350
TOTAL BRITISH EMPIRE	185.527	18,967	204,494	23,220	7,460	30,680
Foreign Countries . Germany	13,635	5,825	19,460	1,936	2,093	1,029
German East Africa	615	30	645	_	_	_
Holland	2,400	54	2,454	-	-	_
Belgium	415	2,823	3,239	_	-	-
France	856	215	1,071	502	. –	502
Portugal	444	24	468	_	-	_
Portuguese East Africa	599	_	599	1,751	666	2,417
Italy	683	_	683	-	-	
United States	313	72	385		-	-
Other Foreign Countries	2,198	77	2,275		_	
TOTAL FOREIGN COUNTRIES	22,158	9,120	31,278	4,189	2,759	6,948
TOTAL	207,685	28,087	235,772	27,409	10,219	37,628

No. 7.—VALUE of PRINCIPAL ARTICLES (including BULLION and SPECIE) IMPORTED (or in Transit) from Various Countries during the Year ended 31st March, 1904.

				<del></del>
ARTICLES, AND COUNTRIES WHENCE IMPORTED.		Value.	ARTICLES, AND COUNTRIES WHENCE IMPORTED.	Value.
Arms and Ammunition: United Kingdom British Possessions Foreign Countries Total		3,895 101 253 4,249	Soft Goods: (a) United Kingdom British India Other British Possessions Germany Holland	£ 83,965 5.807 485 9,797 1,916
All Countries, in transit		1,436	Other Foreign Countries Total	102,650
Hardware: United Kingdom British Possessions		20,255	All Countries, in transit	12,083
Germany Italy Other Foreign Countries Total		1,298 433 676 23,139	Spirits of all kinds: United Kingdom British Possessions Foreign Countries	2,086 85 322
All Countries, in transit		4,360	Total	2,493
Provisions (including Wine Beer): United Kingdom	and	20,829	All Countries, in transit	1,140
British India Other British Possessions Germany		2,117 110	Bullion and Specie:	
Holland France		1,156 265 424	United Kingdom	1,000
Portugal Portuguese East Africa Other Foreign Countries	•••	423 368 1.257	Germany, in transit	733
Total	•••	26,949	m V	
All Countries, in transit		5,792	TOTAL VALUE OF ALL ARTICLES IMPORTED (INCLUDING BULLION AND SPECIE) OF WHICH IN TRANSIT	£ 235,772 28,087

⁽a) Includes cotton piece goods, calico, coloured handkerchiefs, clothing, native cloths, and Manchester goods generally.

No. 8.—QUANTITIES and VALUE of PRINCIPAL ARTICLES of DOMESTIC PRODUCE EXPORTED to VARIOUS COUNTRIES during the Year ended 31st March, 1904.

ARTICLES, AND COUNTRIES TO WHICH EXPORTED.	Quantities.	Vålue.	ARTICLES, AND COUNTRIES TO WHICH EXPORTED.	Quantities.	Value.
Bees-wax: United Kingdom Foreign Countries Total	Lbs 17,413 \$2,666 50,079	£ 871 1,634 2,505	Rubber: United Kingdom Germany Portuguese East Africa	Lbx. 3,210 649 513	# 310 65 51
10uit	80,079	2,505	Total	4,372	426
Coffee: United Kingdom Cape Colony Natal Other British Possessions Germany Portuguese East Africa		15,952 461 439 51 687 279	Seeds, Oil: United Kingdom Germany France Portugu e East Africa Total		208 200 200 39 647
Total	(a) 714,743	17,869	Stropanthus: United Kingdom Germany	=	430 363
Cotton, Raw: United Kingdom British India	Lbs. 56,577 320	1,768 10	Total		798
Total	== -= -	1,778	Tobacco: United Kingdom British Possessions Portuguese East Africa	Lbs 980 11,775 15,999	18 197 266
Ivory: United Kingdom British Possessions	Lbs. 970 24	296 5	Total	28,754	481
Foreign Countries	812	262	TOTAL VALUE OF ALL ARTICLES OF DOMES-		
Total	1,806	563	TIC PRODUCE EX-	£27	<b>7,409</b>

(a) Sic in original.

21405-1

No. 9.—RATES and AMOUNT of CUSTOMS DUTIES LEVIED on PRINCIPAL ARTICLES IMPORTED, and on all ARTICLES EXPORTED, during the Year ended 31st March, 1904.

Articles.	RATES OF DUTY LEVIED DURING THE YEAR ENDED 318T MARCH, 1904.	AMOUNT Collected.
IMPORT DUTIES.	10 per cent. 12s. (b) 10 per cent.	201 2,817 2,622 1,579 9,905
TOTAL AMOUNT OF DUTIES RECEIVED ON ALL ART	ricles Imported	18,177
Export Duties.		Amount Paid into the Theasury.
Gold	1s. 1d. 9ć. 4d.	£141

No. 10.—LENGTH of TELEGRAPH LINES open at the end of each of the Years ended 31st March, 1902, 1903, and 1904.

	YE	ARS	ENDED	3167	MARCH	ι,	LENGTH OF LINE OPEN.
1902							 Miles. 667
1903			•••				 667
1904	•••						 778

⁽a) Exclusive of 128 miles of line connecting Domira Bay with Fort Jameson in North-Eastern Rhedesia.

RAILWAY.—The Report on the "Trade and General Condition of the British Central Africa Protectorate" for 1903-4 states that a railway from Chiromo to Blantyre was in course of construction by the Shiré Highlands Railway (Nyasaland) Co., Limited.

No. 11.—AGRICULTURAL STATISTICS: APPROXIMATE ACREAGE and PRODUCTION of the under-mentioned Crops owned by Europeans (a) in each of the Years ended 31st March, 1903 and 1904.

					C	ROPS OW	NED BY E	UROPKAN	S.					
	COFFER			COTTON.			Onillies			Товассо.			TEA.	
Aere	enge.	Pro-	Aere	enge.	Pro-	Acre	enge.	Pro-	l <u>-</u>	age.	Pro-		eage.	Pro-
Planted.	In bearing.	duction.	Planted.	In bearing.		Planted.	In bearing.	duction.		In bearing.		Planted.	In bearing.	duction.
Acres.	Acres	Tons.	Acres.	Acres.	Cwts.	Acres.	Acres.	Cwts.	Acres.	Acres.	Cwts.	Acres.	Acres.	Lbs.
11,287	7,741	364	580	573	1,206	920	918	477	441	425	2,077	127	11	15
10,950	8,234	450	7,000	7,000	-	725	631	884	944	715	2,406	260	107	700
	Planted. Acres. 11,287	Acreage.  Planted In bearing.  Acres. Acres 11,287 7,741	Production.   Production.	Aereage.         Pro-duction.         Aereage.           Planted.         In bearing.         Planted.           Acres.         Acres.         Tons.         Acres.           11,287         7,741         364         580	Acreage.         Proplanted.         Proplanted.         In bearing.         Acres.         Acres.         Acres.         Acres.         Acres.         Acres.         Acres.         Acres.         Acres.         Acres.         Acres.         Acres.         Acres.         Acres.         Acres.         Acres.         Acres.         Acres.         Acres.         Acres.         Acres.         Acres.         Acres.         Acres.         Acres.         Acres.         Acres.         Acres.         Acres.         Acres.         Acres.         Acres.         Acres.         Acres.         Acres.         Acres.         Acres.         Acres.         Acres.         Acres.         Acres.         Acres.         Acres.         Acres.         Acres.         Acres.         Acres.         Acres.         Acres.         Acres.         Acres.         Acres.         Acres.         Acres.         Acres.         Acres.         Acres.         Acres.         Acres.         Acres.         Acres.         Acres.         Acres.         Acres.         Acres.         Acres.         Acres.         Acres.         Acres.         Acres.         Acres.         Acres.         Acres.         Acres.         Acres.         Acres.         Acres.         Acres.         Acres.         Acres.		COFFEE.   COTTON.	COFFEE.     COTTON.     CHILLES       Acreage.     Properation.     Acreage.     Properation.     Properation.     Properation.     Planted.     In bearing.     Properation.     Planted.     In bearing.       Acres.     Acres.     Acres.     Acres.     Acres.     Acres.     Acres.     Acres.     Acres.     Acres.     Acres.     Acres.     Acres.       11,287     7,741     364     580     573     1,206     920     918	COFFEE.         COTTON. (b)         CHILLES.           Acreage.         Proplanted.         Acreage.         Production.           Planted.         In bearing.         In bearing.         Production.           Acres.         Acres.         Acres.         Acres.         Cwts.         Acres.         Acres.         Cwts.           11,287         7,741         384         580         573         1,206         920         918         477	Acreage.         Proplanted.         Acres.         Proplanted.         In bearing.         Acres.         Acres.         Acres.         Acres.         Acres.         Acres.         Acres.         Acres.         Acres.         Acres.         Acres.         Acres.         Acres.         Acres.         Acres.         Acres.         Acres.         Acres.         Acres.         Acres.         Acres.         Acres.         Acres.         Acres.         Acres.         Acres.         Acres.         Acres.         Acres.         Acres.         Acres.         Acres.         Acres.         Acres.         Acres.         Acres.         Acres.         Acres.         Acres.         Acres.         Acres.         Acres.         Acres.         Acres.         Acres.         Acres.         Acres.         Acres.         Acres.         Acres.         Acres.         Acres.         Acres.         Acres.         Acres.         Acres.         Acres.         Acres.         Acres.         Acres.         Acres.         Acres.         Acres.         Acres.         Acres.         Acres.         Acres.         Acres.         Acres.         Acres.         Acres.         Acres.         Acres.         Acres.         Acres.         Acres.         Acres.         Acres.         Acres.	COFFEE.         COTTON. (b)         CHILLIES.         TOBACCO.           Acreage.         Pro-Planted.   In bearing.         Acreage.   Pro-Duction.   Planted.   In bearing.   Planted.   In bearing.   Planted.   In bearing.   Planted.   In bearing.   Planted.   In bearing.   Planted.   In bearing.   Planted.   In bearing.   Planted.   In bearing.   Planted.   In bearing.   Planted.   In bearing.   Planted.   In bearing.   Planted.   In bearing.   Planted.   In bearing.   Planted.   In bearing.   Planted.   In bearing.   Planted.   In bearing.   Planted.   In bearing.   Planted.   In bearing.   Planted.   In bearing.   Planted.   In bearing.   Planted.   In bearing.   Planted.   In bearing.   Planted.   In bearing.   Planted.   In bearing.   Planted.   In bearing.   Planted.   In bearing.   Planted.   In bearing.   Planted.   Planted.   Planted.   Planted.   Planted.   Planted.   Planted.   Planted.   Planted.   Planted.   Planted.   Planted.   Planted.   Planted.   Planted.   Planted.   Planted.   Planted.   Planted.   Planted.   Planted.   Planted.   Planted.   Planted.   Planted.   Planted.   Planted.   Planted.   Planted.   Planted.   Planted.   Planted.   Planted.   Planted.   Planted.   Planted.   Planted.   Planted.   Planted.   Planted.   Planted.   Planted.   Planted.   Planted.   Planted.   Planted.   Planted.   Planted.   Planted.   Planted.   Planted.   Planted.   Planted.   Planted.   Planted.   Planted.   Planted.   Planted.   Planted.   Planted.   Planted.   Planted.   Planted.   Planted.   Planted.   Planted.   Planted.   Planted.   Planted.   Planted.   Planted.   Planted.   Planted.   Planted.   Planted.   Planted.   Planted.   Planted.   Planted.   Planted.   Planted.   Planted.   Planted.   Planted.   Planted.   Planted.   Planted.   Planted.   Planted.   Planted.   Planted.   Planted.   Planted.   Planted.   Planted.   Planted.   Planted.   Planted.   Planted.   Planted.   Planted.   Planted.   Plan	COFFEE.   COTTON.   Chi   Cotton.   Chi   Cotton.   Chi   Cotton.   Chi   Cotton.   Chi   Cotton.   Chi   Cotton.   Chi   Cotton.   Chi   Cotton.   Chi   Cotton.   Chi   Cotton.   Chi   Cotton.   Chi   Cotton.   Chi   Cotton.   Chi   Cotton.   Chi   Cotton.   Chi   Cotton.   Chi   Cotton.   Cotton.   Cotton.   Cotton.   Cotton.   Cotton.   Cotton.   Cotton.   Cotton.   Cotton.   Cotton.   Cotton.   Cotton.   Cotton.   Cotton.   Cotton.   Cotton.   Cotton.   Cotton.   Cotton.   Cotton.   Cotton.   Cotton.   Cotton.   Cotton.   Cotton.   Cotton.   Cotton.   Cotton.   Cotton.   Cotton.   Cotton.   Cotton.   Cotton.   Cotton.   Cotton.   Cotton.   Cotton.   Cotton.   Cotton.   Cotton.   Cotton.   Cotton.   Cotton.   Cotton.   Cotton.   Cotton.   Cotton.   Cotton.   Cotton.   Cotton.   Cotton.   Cotton.   Cotton.   Cotton.   Cotton.   Cotton.   Cotton.   Cotton.   Cotton.   Cotton.   Cotton.   Cotton.   Cotton.   Cotton.   Cotton.   Cotton.   Cotton.   Cotton.   Cotton.   Cotton.   Cotton.   Cotton.   Cotton.   Cotton.   Cotton.   Cotton.   Cotton.   Cotton.   Cotton.   Cotton.   Cotton.   Cotton.   Cotton.   Cotton.   Cotton.   Cotton.   Cotton.   Cotton.   Cotton.   Cotton.   Cotton.   Cotton.   Cotton.   Cotton.   Cotton.   Cotton.   Cotton.   Cotton.   Cotton.   Cotton.   Cotton.   Cotton.   Cotton.   Cotton.   Cotton.   Cotton.   Cotton.   Cotton.   Cotton.   Cotton.   Cotton.   Cotton.   Cotton.   Cotton.   Cotton.   Cotton.   Cotton.   Cotton.   Cotton.   Cotton.   Cotton.   Cotton.   Cotton.   Cotton.   Cotton.   Cotton.   Cotton.   Cotton.   Cotton.   Cotton.   Cotton.   Cotton.   Cotton.   Cotton.   Cotton.   Cotton.   Cotton.   Cotton.   Cotton.   Cotton.   Cotton.   Cotton.   Cotton.   Cotton.   Cotton.   Cotton.   Cotton.   Cotton.   Cotton.   Cotton.   Cotton.   Cotton.   Cotton.   Cotton.   Cotton.   Cotton.   Cotton.   Cotton.   Cotton.   Cotton.   Cotton.   Cotton.   Cotton.   Cotton.   Cotton.   Cotton.   Cotton.   Cotton.   Cotton.   Cotton.   Cotton.   Cotton.   Cotton.   Cotton.   Cotton.   Co	COFFEE   COTTON	$ \begin{array}{c ccccccccccccccccccccccccccccccccccc$

⁽a) The native crop cannot be given.(b) It is stated in the original returns that "the acreage and crop are estimated in the absence of reliable details."

Note.—A transit duty of 3 per cent. ad val. is imposed on all goods passing in transit to any place outside the Protectorate.

(a) A licence costing 2s. 6d. for each separate importation is required to import firearms, ammunition, and alcoholic liquors.

(b) With an additional duty of 1s. per gallon for every degree or part of a degree over proof. No allowance for underproof.

(c) Under the Game Regulations, No. 1. of 1902, it is provided that no person must be in possession of any elephant's tusk weighing less than 11 lbs., or any ivory being part of an elephant's tusk which would have weighed less than 11 lbs.

(d) If collected from cultivated trees and plants, free of duty.

No. 12.—Number of each kind of Live Stock owned by Europeans and Natives in each of the Years ended 31st March, 1903 and 1904.

Owned by		Horses and Donkeys.	HORNED CATTLE,	Ѕнеер.	GOATS.	Pigs.
				1902-3.		
Europeans Natives TOTAL	  	No. 108 —	No. 3,556 4,667 8,223	No. 983 1,900 2,883	No. 852 24,248 25,100	Not stated.
			' <u> </u>	1903-4.		<u> </u>
Europeans	 	171	5,395	1,316	1,571	82
Natives	 		13,465	2,350	24,684	563
TOTAL	 	171	18,860	3,696	26,258	645

No. 13.—Average Prices of various Articles of Use or Consumption in each of the Years ended 31st March, 1902 and 1903.

Wheaten Flour         Per Lb.           "Bread         "Each           Horned Cattle         Each           Horses         "Sheep (African)           Goats         "Goats           "Goats         "Goats           "Goats         "Per Quart           "Goats         "Per Tin           Bulk (when obtainable)         "Per Tin           Butter, salt         "Per Lb.           Cheese (when obtainable)         "           Beef         "           Mutton         "	Years ended  5 s. d. 0 0 6 0 0 10 2l. to 5l. 0l. to 60l. 0 4 6	0 0 10 4 <i>l</i> . to 10 <i>l</i> .
Wheaten Flour         Per Lb.           , Bread         "           Horned Cattle         Each           Horses         "           Sheep (African)         "           Goats         "           Milk (when obtainable)         Per Quart           , condensed         Per Tin           Butter, salt         Per Lb.           Cheese (when obtainable)         "           Beef         "           Mutton         "	S s. d. 0 0 6 0 0 10 2l. to 5l. 0l. to 60l.	7s, 3d, per tin of 14 lbs. 0 0 10 4l, to 10l.
Wheaten Flour	0 0 6 0 0 10 2 <i>l</i> . to 5 <i>l</i> . 0 <i>l</i> . to 60 <i>l</i> .	7s. 3d. per tin of 14 lbs. 0 0 10 4l. to 10l.
Coffee	0 4 0 0 0 2 0 0 10 0 2 4 0 1 0 0 2 4 0 1 0 0 0 3 0 0 10 0 0 3 0 0 10 0 0 3 0 0 10 0 0 3 0 0 10 0 0 3 0 0 10 0 0 3 0 0 0 10 0 0 0 3 0 0 0 10 0 0 0 3 0 0 0 10 0 0 0 3 0 0 0 10 0 0 0 3 0 0 0 10 0 0 0 0 0 0 0 0 0 0 0 0 0 0 0 0 0 0 0	40l. to 60l. 0 4 6 0 2 5 0 0 3

No. 14.—Average Rates of Wages for various Descriptions of Labour in each of the Years ended 31st March, 1902 and 1903.

	Average Rat	es of Wages.
DESCRIPTIONS OF LABOUR.	1902.	1903,
	Years ended	31st March.
Praedial: Native unskilled labourers on coffee, &c., plantations for thoeing and weeding	Per Month. 3s, with food.	Per Month.  3s. with food, hut and blanket.
Domestic: House Boys	3s. and upwards.	3s. to 1l. and upwards.
Trades (Natives)	3s, to $3l$ , according to skill.	3s. to 3l. according to skill

2 D 5

No. 15.—Abstract of Meteorological Observations taken at Zomba (2,948 feet above sea-level) in each of the Years 1902 and 1903.

				TEMPERAT	URE OF THE	E AIR IN TH	IE SHADE.		RAINI	)
Monti	HS.			1902.			1903.		Itaini	Abu.
			Absolute Maximum.	Absolute Minimum.	Mean.	Absolute Maximum,	Absolute Minimum.	Mean.	1902.	1903.
			Deg. Fah.	Deg. Fah.	Deg. Fah.	Deg. Fah.	Deg. Fah.	Deg. Fah.	Inches.	Inches.
January		•••	90	61	72.2	89	59	j	18:0	16.5
February		•••	86	62	71.1	91	56		11.2	6.9
March	•••		82	55	69-6	85	55	1	9-1	4.4
April	•••		86	56	70-1	86	54		0.4	1.9
Мау	•••	•••	84	49	65•0	85	52		0.4	0.3
June	•••		85	48	63.7	81	47		0.0	0.0
July			79	49	63.0	79	45	Not stated.	0.5	0.2
August			89	50	66.8	87	46		0.3	0.0
September	•••		92	52	72.8	88	46		0.0	0.5
October	•••	•••	95	46	73.4	92	53		0.3	1.0
November	•••		95	61	76.0	95	61		4.2	4.5
December	•		93	57	74.0	88	59	:	4·1	13.2
For T	не Ү	EAR	95	46	69.8	95	45	]	48.5	49.4

8.1

# TERRITORY ADMINISTERED BY THE BRITISH SOUTH AFRICA COMPANY.

[The Company was incorporated by Charter granted on October 29th, 1889.]

[Compiled from information supplied by the British South Africa Company.]

No. 1.—ESTIMATED AREA and POPULATION OF RHODESIA in each of the Years 1901 and 1904.

						Popula	non.		
	ESTIMATED AREA.	Years,		European		:	Colonial Satives an Asiatics.	d	Native.
			Males.	Females.	TOTAL.	Males.	Females.	TOTAL.	
Southorn Rhodesia : Mashonaland Mataboleland	Sq. Miles.	1901	3,030 5,080	991 1,931	4.021 7,011	851 2,482	165 1,323	1,016 3,805	(b) 327,900 (b) 159,312
Total—Southern   Rhodesia	143,830		8,110	2,922	11,032 (a)	3,333	1,188	4,821 (a)	(b) 487,212
,, ,,	j (	1904	-	_	12,623	-	-	1,944	561,086
North-Eastern Rhodesia (c) North - Western Rhodesia (Barotseland) (c) }  TOTAL	\begin{cases} 606,170 \\ \ \ \ \ \ \ \ \ \ \ \ \ \ \ \ \ \	1904 1901			250 600		-		(b) 346,000 400,000

 ⁽a) According to an informal census taken on 31st May, 1901.
 (b) Estimated.
 (c) The limits of North-Eastern and North-Western Rhodesia were defined by Orders in Council promulgated on 31st May, 1900, and 18th September, 1900, respectively.

No. 2—TOTAL VALUE of IMPORTS for CONSUMPTION (including SPECIE) into SOUTHERN RHODESIA (MASHONALAND and MATABELELAND) in each of the Years ended 31st March, 1902, 1903, and 1904.

YEARS ENDED	17	IPORTS FOR CONSUMPTION.				
31st March.	Mashonaland.	Matabeleland.	TOTAL.			
1902	£ 506,406	£ 936,617	£ 1,443.053			
1903	Connet	be stated.	1,858,569			
1904	f. Cannot	ne suited.	1,576,619			

Notes.—The above figures include the value of goods imported via the Cape and East Coast routes.

No. 3.—QUARTITIES AND VALUE of PRINCIPAL ARTICLES IMPORTED for CONSUMPTION (including SPECIE) into SOUTHERN RHODESIA during the Year ended 31st March, 1901.

PRINCIPAL ARTICLES.	QUANTITIES.	VALUE.	PRINCIPAL ARTICLES.	QUANTITIES.	VALUE.
Agricultural Implements Ale and Beer Gallons Apparel and Slops Batter, including   Lbs. Margarine   Lbs. Candles   Carriages. Carts, and other   wheeled vehicles   Lbs. Coal Coke, and   Tims of   Patent Fuel   2,000 lbs.   Coffee Lbs. Corn and Meal: Flour   Maize   Cotton Manufactures Dynamite, Blasting Com- pounds and Powder	70,867 299,911 740,289 3,556,782 7,664 195,149 5 581,319 9,190,373 1,877,826 8,573,598 1,034,909	28,361 31,516 11,877 77,326 16,285 13,350 24,648 4,538 13,166 5,847 28,361 31,611 7,596 39,380 4,744 54,744 54,145	Furniture and Cabinetware Haberdashery and Millinery Hardware and Cutlery Lron: Corrugatedand Galvanized Machinery Meat: Fresh or Frozen Spirits of all kinds Gallons Tobacco: Cigars Cigars Tobacco: Libs Other kinds Wood, unmanufactured, and planed or grooved Woollon Manufactures Specie TOTAL VALUE OF ALL ARTICLES IMPONTED POR CONSUMPTION (including SPECIE)	586,071 1,556,531 88,272 8,900 229,855	£ 15,977 26,184 46,470 14,888 114,555 10,395 40,966 47,102 3,010 26,296 44,193 13,168 57,078

Note.—A statement showing the quantities and value of articles exported cannot be given.

21405-1

No. 4.—RATES of CUSTOMS DUTIES levied on PRINCIPAL ARTICLES IMPORTED into SOUTHERN RHODESIA during the Year ended 31st March, 1904.

į	RATES OF DUTY	Levied
Principal Articles.	From 1st April, 1903, to 14th August, 1903.	From 15th August, 1903, to 31st March, 1904. (a)
IMPORT DUTIES.	£ s. d.	£ s. d.
Ale, Beer and Cider: In vessels of not greater content than one imperial quart per Impl. Gall. In other vessels, bulk or wood " [Not exceeding 2 per cent. of proof spirit to the 14th August, 1903,	0 1 6 0 1 3	0 1 6 (0)
then 3 per cent.]  Beads, known as "Kafir Beads"	0 0 3	0 0 6
preserved ginger or chow-chow, and all other kinds com- pounded made or preserved with sugar, but not including purely medicinal preparations properly classed as apothe	0 18 9	2d, per lb.
cary ware	0 18 9 0 0 6 (b)	2d, per lb. 0 0 6 (c)
Guns and Gun Barrels, Firearms—	1 0 0 (b) 0 15 0 (b) 0 5 0	1 0 0 (c) 0 15 0 (c) 0 5 0 (c)
Spirits— Perfumed per Impl. Gall. Liqueurs and cordials exceeding 2 per cent. (3 per cent.)	1 0 0	1 0 0 (c)
from 15th August, 1903) of proof spirit, and methylated spirits	0 15 0	0 15 0 (c)
by Sykes' Hydrometer, and so in proportion for any greater strength	0 15 0	0 15 0 (c)
Oigars and Cigarillos	0 6 0 (b) 0 6 0	0 6 0 (c)
Snuff	0 4 0 0 4 0 0 3 6 0 3 0 0 2 6 0 2 0	0 4 0 0 4 0 (c) 0 3 6 0 3 0 0 2 6 0 2 0
Wine: Claret, not exceeding 20 per cent. of proof spirit per Impl. Gall.	0 6 0 (d)	0 4 0 (c)
Other, exceeding 20 per cent., but not more than 50 } per cent., of proof spirit ""	0 9 0 (d)	Sparkling, 12s. 6d. (c) Other, 8s. (c)
[Note,Wine exceeding 50 per cent, of proof spirit to be classed as Spirits.]		
Blankets and sheets or rugs, cotton or woollen, or manufactures of cotton or wool, commonly used as cotton or woollen blankets or rugs, the single article, in pairs or in the piece, and coats, jackets, or other apparel made of blanketing or baize	• 20°/ ₇	25 /.
Shawls	20 /	25°/c
in the piece or otherwise	71%	10%
including both shoes and slippers	7 <u>3</u> °/ ₆	10%
conveyance of persons or goods, including finished or fashioned parts thereof, not being metal parts not usually made in the South African Customs Union, but required in the manufacture of wheeled vehicles therein, but not including bath chairs, perambulators, toy carts, store trucks or barrows	20°/ ₀	124 /
Medicines, patent or proprietary ,,	20 /6	25 /0
Perfumery, cosmetics, dyes, powders, and soap, or other; preparations for toilet use, and soap powders and extracts; "Furniture, including brushware, cabinetware, carpets,	20°/,	25%
glassware, household utensils, lampware, and musical , , instruments	71/2	10°/ _c
Haberdashery, drapery, and millinery ,,  Machinery and agricultural implements	71/o Free	Agricultural Free; Other
Jewellery, plate, clocks, and watches ,,	75%	22°/ ud val.

⁽a) The South African Customs Union Tariff came into force in Southern Rhedesia on August 15th, 1903. By Article 3 of the Convention it is provided that a rebate of Customs duties shall be granted on any goods and articles the growth, produce, or manufacture of the United Kingdom and of the Dominion of Canada (from 1st July, 1904) imported into Southern Rhodesia, as tollows:—On goods subject to a duty of 2½°, all cal. a rebate of the whole duty and on goods subject to other all cal. rates (but none other) a rebate of 25°, of the duty.

(b) With an additional duty of 7½°, all cal.

(c)

(c)

""

10°, all cal.

(d)

""

7½°, all cal.

(a)

""

7½°, all cal.

(a)

""

7½°, all cal.

(a)

No. 5.—APPROXIMATE NUMBER of LETTERS, &c., POSTED and RECEIVED for DELIVERY in RHODESIA during each of the Years ended 31st March, 1900, 1901, and 1902.

					Number of	Number of Letters, &c.			
YEARS	ENDED	31sT	MARO	II.	POST OFFICES.	Posted.	Received for Delivery.		
1900	•••				50	1,072,179	1,474,895		
1901	•••				57	1,202,037	1,706,052		
1902	•••				52	1,545,333	1,743,274		

Note.—It is stated in the "Director's Report" for 1902-3 that letters increased 11% and post-cards 138% in 1902-3 and 26% and 96% in 1903-4 respectively.

No. 6.—NUMBER and AMOUNT of MONEY ORDER TRANSACTIONS between RHODESIA and PLACES ELSEWHERE in each of the Years ended 31st March, 1902, 1903, and 1904.

								Mone	Y Ori	ders.		
YEAR	S ENDE	n 31s	т Мак	CII.	•	]	SSUE	),	Ī		PAID.	
	·• · · · · · · ·					Number.		Amount.		Number.	1	Amount.
1902			•••			13,058	;	£ 58,612		1,278		£ 4,899
1903	•••				1	Not stated.	(,	70,831	1	Not stated.	}	6,996
1901	•••	••		•••	Ĭ	Not stited.	Ì	91,576	13	Not stated.	ì	9,503

No. 7.—LENGTH of the TELEGRAPH and TELEPHONE LINES under the control of the RHODESIAN ADMINISTRATION in operation on 31st March of each of the Years 1902, 1903, and 1904.

	_			1	LE	NOTH OF LIN	ee.	T::	NGTH OF WI	RE.
	LINE	8,		ſ	1902.	1903.	1901.	1902.	1903.	1904.
Telegraph (a)					Miles. 1,771	Miles, 2,675	Miles. 2,728	Miles. 3,826	Miles, 5,298	Miles 5,777
Telephone : Police		•••			403	381	156	403	381	150
Private			•••		co	66	83	268	285	308

(a) Part of these lines are in British Bechuanaland and in the Bechuanaland Protectorate. The length of the African Trans-Continental Telegraph Company's lines (in Rhodesia, Portuguese East Africa, and British Central Africa Protectorate) is not included in the above table. The latter line was completed to Ujiji on 21st January, 1903, and had a total mileage of 1,634 miles.

21405-1

2 D 7

No. 8.—RAILWAY STATISTICS for each of the Years 1901 to 1904.

Years.	LENGTH OF LINE OPEN AT THE END OF THE YEAR.	Revenue.	Working Expenditure.	NET EARNINGS.
		RHODESIA RAIL	WAYS, LIMITED.	
1902—ended 31st October	Miles. 586	£ 438,545	£ 236,433	£ 202,112
1903   ended 31st March }	887	526,560	322,771	263,786
1901)	1,208	573,289	431,759	139,530
	"	IASHONALAND RAH	WAY COMPANY. (a)	
1901]	[]	278,270	280,524	27,746
1902 ended 30th September	381	310,859	224,022	86,837
1903 j	Ц	315,713	190,212	155,503

Note.—The whole of the railways in Rhodesia (with the exception of the branch line from Salisbury to Ayrshire, which is of 2 feet gauge) are of the standard South African gauge of 3 ft. 6 in.

(a) The Mashonaland Railway Company opened its own line of 170 miles from Umtali to Salisbury on May 23rd, 1899, but from 1st August, 1900, the Company also worked the Beira and Beira Junction Railways (Beira to Umtali). The figures given above are inclusive of the particulars given for all these lines.

No. 9.—QUANTITY of GOLD and COAL PRODUCED in SOUTHERN RHODESIA in each of the Years 1901, 1902, and 1903.

						1901.	1902.	1903.
G	iold (a)				Ozs,	172,061	191,169	231,872
C	Coal (b)	•••	•••	•••	Tons	_	_	46,870

(a) It is stated in the original returns for 1903 that the greater portion of the gold (i.e., gold produced by millings and pannings) was valued at £3 12s. 6d. per oz.

(b) Wankie Colliery.

No. 10.—Maximum and Minimum Prices of Various Articles of Produce at Buluwayo, during the Year ended 31st March, 1902.

**				:		Pa	CES.				
P	PRINCIPAL ARTICLES,							Minimum.			
Carrots		•••	Per 3 bunche.	£	  	d. 7	£	s. 0	d. 2		
Turnips			11 11	U	0	9	O	U	2		
Peas, green	•••	•••	Per row of about 4 lbs	0	8	o	0	1	0		
Butter, fresh, local		•••	Per lb	0	4	0	U	2	6		
., Colonial			,,	0	3	3	U	1	6		
Eggs, local, guarant	eed from	h	Per dozei	0	8	C	U	4	0		
" Celonial	•••	•••	,,	U	4	U	0	2	0		
Cabbages	•••		Each	0	2	6	U	O	6		
Potatoes, local	•••	•••	Per bag of 150 lbs	6	U	U	U	15	U		
" Colonial	•••		,,	3	U	Ú	U	15	U		
Onts	•••		Per bag (150 lbs, net)	2	10	U	1	5	0		
Mealies	•••	•••	Per bay (203 lbs.)	2	5	U	0	19	u		
" Meal	•••	•••	,, (183 lbs.)	2	7	6	1	5	0		
Kaflir Corn		•••	, (203 lbs.)	1	10	0	0	14	0		
" Meal	•••	•••	" (183 lbs.)	1	12	6	1	O	0		
Apples			Per lox of about 200	1	2	U	U	G	U		

No. 11.—Average Rates of Wages paid to Europeans for various descriptions of Labour in Buluwayo and Salisbury during the Year 1902.

(From the "Reports on the Administration" of Rhodesia, 1900-2.)

Des	CRIPTION	s or L	AROUR		Aver	age I	RATES OF EUROPEA		S PA	то то
2.22					Bu	luwa	yo.	Sa	lisbu	ry.
Carpenters and Domestic serva Male Female				Per day " " Per month	35 <i>l</i> , p	10 5 0 0	0 0 0 (a) 0 (a)	£ 2 1 1	2. 0 15 10	d. 0 0 0
Masons Miners Painters Tinsmiths and	Plumbers		•••	Per day " " "	1 1 1 1	12 5 5 5	6 0 0	1	15	0

(a) With board and lodging.

No. 12.—METEOROLOGICAL OBSERVATIONS taken at Salisbury (4,700 feet above sea-level) in each of the Years 1901 and 1902 (so far as can be stated).

				1	Temperatur	E OF THE AIR AT	r 9 A.M. IN	Rai	NFALL.
	Mo	хтиз.		İ		1901.			
					Absolute Maximum.	Absolute Minimum,	Menn,	1901.	1902.
_					Deg. Fahr.	Deg. Fahr.	Deg. Fahr.	Inches.	Inches.
	•••	•••	•••	••• ;	84	56	68.6	6.71	9.70
February .	•••	•••	•••	••• '	81	51	68.4	12.70	3·72 7·78
	•••	•••	•••	•••	82	54	68.8	5.77	1.18
	•••	•••	•••	•• !	81	48	64.9	0.94	l!
	•••	•••	•••	••• !	80	38	61.5	0.01	11
	•••	•••	•••	••• '	75		55 1	0.07	11
	•••	•••	•••	***	75	37	55.3	0.00	11
	•••	•••	•••	•••	80	39	59.8	0.00	Not stated.
September		•••	•••	•••	82	47	64.2	3.08	11
October		•••	•••	;	85	47	66.8	0.94	11
November		•••	•••		88	52	69.7	2 99	11
December		•••	•••		85	55	68.3	7.71	IJ
	For	THE	YEAR		88	35	61.2	40-92	

#### BECHUANALAND PROTECTORATE.

[Proclaimed a British Protectorate in 1885.]

The limits of the Protectorate were defined by Order-in-Council dated May 9th, 1891, and the Protectorate has been governed as a separate territory from November 15th, 1895.

No. 1.-AREA and POPULATION of EACH SEX according to the CENSUS of 17th April, 1904.

		· · · · · · · · · · · · · · · · · · ·	Population.		
AREA. (a)	Wn	ITE.	Cor	OURED.	m
	Males.	Females.	Males.	Females.	TOTAL.
Square Miles. 386,200	657	347	58,917	60,855	120,776

No. 2.—TOTAL AMOUNT OF REVENUE and EXPENDITURE in each of the Years ended 31st March, 1902, 1903, and 1904.

	YEAR	5		Rev	Expenditure. (b)		
ENDE	31st	MARCI	ι,	FROM CUSTOMS.			
1902				£ 9,758	£ 27,570	£ 86,000	
1903	•••			12,399	30,931	78,590	
1904	•••	•••		13,355	32,444	82,938	

⁽a) Exclusive of contributions from the Imperial Government amounting to £68,000 in each of the years 1901-2 and 1902-3 and £44,000 in 1903-4.

Trade.—It is stated in the Report for 1903-4 that "no records are kept of the trade in articles grown, produced, or manufactured within the Colonies and States comprised in the South African Customs Union, and there are no records of exports from the Bechuanaland Protectorate."

"The value of duliable goods imported during the year 1902-3 was approximately £70,000 and during 1903-4 £80,000."

Customs Tariff:—The Bechuanaland Protectorate is comprised within the South African Customs Union, and the rates of Customs Duty levied on various articles imported are the same as those in force in the Cape of Good Hope. For the rates levied on principal articles in 1903, see Cape of Good Hope, Table No. 27, p 418.

There are no Export duties levied in the Protectorate.

No. 3.—POSTAL STATISTICS for each of the Years ended 31st March, 1901 to 1904.

	YEARS ENDED NUMBER OF (i.e., Rec.		PONDENCE DEAL EIVED AND DESI		Revenue.	Expenditure.			
	31sr I	MARCH.		Post Offices.	Letters and Cards.	Newspapers and Circulars.	Parcels.	REVENUE.	EXPENDITURE.
1901				13	93,964	18,967	390	£ 5,121	£ 4,188
1902			•••	12	146,124	29,965	835	4,684	3,667
1903		•••		13	153,816	27,339	1,274	3,533	2,624
1901			•••	12	252,317	37,531	1,781	3,833	2,613
<u> </u>					-				

Note.—The telegraphs in the Protectorate are owned by the British South Africa Co., and are worked as part of the Rhodesian system.

, 3 ·

⁽b) Inclusive of the annual payment of a railway subsidy of £20,000.

## PROTECTORATE OF SOUTHERN NIGERIA.

[On 1st January, 1900, the name of the Niger Coast Protectorate was changed to that of the Protectorate of Southern Nigeria, a portion of the territories (from the Coast to Idda) formerly administered by the Royal Niger Company, under charter dated July 10th, 1886, being added to the Protectorate at the same time.]

No. 1.—Approximate Area, and White Population of Each Sex, according to the Census of 1901, and as estimated on 31st December, 1902 and 1903.

	77		WHITE POPULATION.			
ΔPPROXIMATE AREA.	YEAR.	Males.	Males. Females. To			
	[ 1901 (Census)	258	32	290		
Square Miles. 49,704	1902 (Estimated)	377	27	404		
10,101	1903 "	423	37	460		

Note.—The number of the coloured population is unknown.

BIRTHS AND DEATHS.—No reliable information is available.

No. 2.—Total Amount of Public Revenue and Expenditure in each of the Years ended 31st March, 1901, 1902, and 1903.

	1901.	1902.	1903.
	Ye	ars ended 31st Ma	rch.
REVENUE	£ 380,894	£ 361,815	£ 440,809
EXPENDITURE	306,193	331,397	455,294

No. 3.—Amount of the various Branches of Public Revenue and Expenditure during the Year ended 31st March, 1903.

BRANCHES OF REVENUE.	AMOUNT.	BRANCHES OF EXPENDITURE.	AMOUNT.
Customs: Import Duties	£ 410,041 1,857	High Commissioner Political and Administrative	£ 4,450 29,248
Other Fees (Court and Marriage)	807	Treasury	4,137
Royalties	1,068	Secretary's Department	3,579
Sale of Government Property	3,575	Audit Department	1,165
Sale of Presents, Condomned Stores,	528	Pensions and Gratuities	1,163
and Seized Property.		Customs Department	9,019
Receipts for work executed by Marine	912	Judicial "	2,966
Department.	400	Legal and Registration	1,158
Niger Transport Tolls	433	Prisons Department	6,932
Iospital Receipts	316	Civil Police	5,172
Native Court Receipts	1,167	Medical Department	16,969
Fovernment Wharves	920	Sanitary "	1,384
Refunds from Government Yacht" Ivy"	573	Forestry and Botanical Department	3,646
icenses	2,419	Survey Department	2,070
'ines	870	Marine "	75,406
ost Office	4,944	Post Office	4,534
nterest	3,320	Education Department	1,919
liscellaneous	7,059	Transport	19,440
į –		Aborigines	2,092
		Rations for Native Staff and Kroo Boys	11,302
		Southern Nigeria Protectorate Force (3rd Eatt. West African).	69,508
: 		Printing and Stationery Public Works:	4,547
ł		Departmental Expenses	3,245
ì		Recorrent	8,018
		Extraordinary	69,309
		Share of Contribution to the Govern- ment of Northern Nigeria.	34,214
		Expenses of Expeditionary Works	37,111
ŧ		Subsidies	8,920
1		Special Grant to Crown Agents	500
\$		Commission, &c	1,283
1		Cost of Establishment in Territories opened up by Expedition.	1,697
		Miscollancous	4,191
Тотаь	440,809	TOTAL	±55,294

PUBLIC DEBT .- Nil.

No. 4.—Number and Tonnage of British and Foreign Vessels Entered and Cleared in each of the Years 1901, 1902, and 1903.

			ENTE	RED.		CLEARED.						
YEARS.	BRIT	ISH.	Foreign.		TOTAL.		British,		Foreign.		TOTAL.	
	Vessels.	Tons.	Vessels.	Tons.	Vessels.	Tons.	Vessels.	Tons.	Vessels.	Tons.	Vessels.	Tons.
1901 1902 1903	264	250,197 305,640 375,663	29 49 78	35,399 58,271 76,014	255 313 379	285,596 363,911 451,677	218 257 295	247,567 297,561 369,289	31 48 77	40,865 56,838 75,868	249 305 372	288,432 354,399 445,157

No. 5.—Number and Tonnage of Sailing and Steam Vessels of each Nation Entered and Cleared during the Year 1903.

					ENTE	ERED.			CLEARED.					
NATIONALITY OF VESSELS.		SAILING.		STEAM.		TOTAL.		SAILING.		STEAM.		TOTAL.		
			Vessels.	Tons.	Vessels.	Tons.	Vessels.	Tons.	Vessels.	Tons	Vessels.	Tons.	Vessels.	Tons.
British .			3	797	298	374,866	301	375,663	3	797	292	368,492	295	369,289
Norwegian .			_	- '	3	2,340	3	2,340	-	-	3	2,340	3	2,340
German .		•••	_	_	71	68,946	71	68,946	-	_	70	68,800	70	68,800
Dutch .	·. <b>.</b>		_	_	. 1	11	1	11	_		1	11	1	11
French .	•••		-	_ ;	3	4,717	3	4,717	-		3	4,717	3	4,717
TOTAL			3	797	376	450,880	379	451,677	3	797	369	411,360	372	445,157

No. 6.—NUMBER and TONNAGE of BRITISH and FOREIGN VESSELS ENTERED and CLEARED from and to each Country, with Cargoes and in Ballast, during the Year 1903.

		WITH C	ARGOES.			In B	ALLAST.		WITH CARGOES AND IN BALLAST				
COUNTRIES PROM AND TO WHICH ENTERED AND CLEARED.  United Kingdom	Brit	risu.	Foreign.		British.		Foreign.		British.		Foreign.		
OBERRED.	Vessels.	Tons.	Vessels.	Tons.	Vessels.	Tons.	Vessels.	Tons.	Vessels.	Tons.	Vessels.	Tons.	
	ENTERED.												
United Kingdom	110	219,974	6	5,045	2	236	1	11	112	220,210	7	5,050	
British Possessions : Lagos	108	43,391	1	134	23	8,430	24	3,898	131	51,821	25	4,032	
Foreign Countries: Germany Cameroons France French West Africa Portuguese West Africa Spanish Possessions United States	26 25 — 1 2 3	40,229 54,493 — 2,015 4,455 797	31 4 3 6 — 1	45,784 5,211 4,717 8,368 — 1,430	1		- - - -	1,416 — — — —	26 25 — — 2 2 3	40,229 54,493 — 3,658 4,455 797	31 5 3 6 —	45,78- 6,62: 4,71: 8,368	
TOTALS OF BRITISH }	275	365,354	52	70,689	26	10,309	26	5,325	301	375,663	78	76,01	
$Total$ $\begin{cases} Vessels \\ Tons \end{cases}$	327 436,043					52 15,634				379 451,677			

No. 6.—Number and Tonnage of British and Foreign Vessels Entered and Cleared from and to each Country, with Cargoes and in Ballast, during the Year 1903—continued.

		With C	Jargoes.			In Ba	LLAST.		WITH C	ARGOES	AND IN I	Ballast.
COUNTRIES FROM AND TO WHICH ENTERED AND CLEARED.	Bri	rish.	Fore	IGN.	Brit	usii.	Fore	GIGN.	BRI	rish.	Fori	EIGN.
<b>V.D.</b>	Vessels.	Tons.	Vessels.	Tons.	Vessels.	Tons.	Vessels.	Tons.	Vessels.	Tons.	Vessels	Tons.
						CLEA	RED.					
United Kingdom	106	212,724	5	4,136	_	_	_	_	106	212,721	5	4,136
British Possessions: Lagos Barbados	80	36,885	26 —	7,354	:7 1	11,620 249	=	=	127 1	48,505 249	26 —	7,354
Foreign Countries: Germany Cameroons French West Africa Portuguese West	30 21 —	44,680 44,731	24 3 10	34,668 3,653 14,771	=	Ξ.	_	=	30 21 —	44,680 44,731	24 3 10	31,668 3,653 11,771
Africa Spanish Posses-	_	<i>-</i>	4	5,678	_	-			-	-	4	5,678
sions } United States Argentine Re- } public	7 2 —	16,051 548 —	-	5,597 — —	_ _ 1	 1,801	_	11 — —	7 2 1	16,051 548 1,801	5 — —	5,608 — —
TOTALS OF BRITISH (	246	355,619	76	75,857	49	13,670	1	11	295	369,289	77	75,868
TOTAL Vessels Tons		431,	322 476			13,6	50 81			445,	872 157	

No. 7.—Number and Tonnage of Vessels Entered and Cleared at Each Port, with Cargoes and in Ballast, during the Year 1903.

			ENTE	RED.					CLEA	RED.		
Ports.	With C	ARGOES.	In Bai	LAST.	To	rai.	With C	ARGOES.	In Ba	LLAST.	To	TAL.
	Vessels.	Tons.	Vessels.	Tons.	Vessels.	Tons.	Vessels.	Tons.	Vessels.	Tons.	Vessels.	Tons.
Old Calabar Opobo Bonny and New ! Calabar ! Brass Akassa Forcados	143 78 151 72 37 276	252,726 120,707 271,791 114,698 63,014 336,799	1 2 2 2 46 53	1,557 3,059 1,834 236 12,482		254,283 123,766 273,625 114,934 63,011 319,281	76 153 70 36 276	248,658, 120,022, 275,519, 61,457, 335,130, 1,153,661		1,806 1,777 1,834 110 13,391 18,918	142 79 155 71 36 322 805	250,464 121,799 277,353 112,985 61,457 348,521 1,172,579

Note.—This table shows all vessels entered and cleared at each port, including vessels entered or cleared from or to other ports within the Protectorate.

No. 8.—TOTAL VALUE of the IMPORTS and EXPORTS of MERCHANDISE, and of BULLION and SPECIE in each of the Years 1901, 1902, and 1903.

					Imports.			Exports.	
	Y	EARS.		Merchandise.	Bullion and Specie.	TOTAL.	Merchandise.	Bullion and Specie.	Тотац
1901	 		 	 £ 1,087,293	209,823	f 1,297,116	£ 1,220,744	£ 32,962	£ 1,253,706
1902	 		 	 1,082,392	164,089	1,246,481	1,252,696	2,000	1,254,696
1903	 	•••	 •••	 1,264,669	228,079	1,492,748	1,431,825	159	1,431,984

No. 9.—TOTAL VALUE of IMPORTS and EXPORTS (including BULLION and SPECIE) from and to EACH COUNTRY, distinguishing the EXPORTS of DOMESTIC and other PRODUCE, during the Year ended 31st December, 1903.

	į			EXPORTS.	
Countries,		Imports.	Produce of the Protectorate of Southern Nigeria.	Produce of other Countries.	Total.
United Kingdom		£ 1,228,959	£ 824,086	£ 98,572	£ 922,658
British Possessions: Gambia Sierra Leone Gold Coast Lagos Other British Possessions	:: :: ::	654 492 12,444 1,329 20		2.7 30 	
TOTAL BRITISH POSSESSIONS		14,939	23	240	263
TOTAL BRITISH EMPIRE		1,243,898	824,109	98,812	922,921
Foreign Countries: Germany German West Africa Holland France Gaboon Portuguese Possessions Spanish Possessions Congo Free State Liberia United States		123,284 4,979 111,788 2 1 206 3,684 3,684 3,4903	441,879 3 10,034 30,680 — 10 3,434	15,029 1,821 1 5,423 — — 2 1 — 746	456,908 1,824 10,035 36,103 — — — — — — — — — — — — — — — — — 4,180
TOTAL FOREIGN COUNTRIES	•••	248,850	486,040	23,023	509,063
TOTAL		1,492,748	1,310,149	121,835	1,431,984

No. 10.—QUANTITIES and VALUE of PRINCIPAL ARTICLES (including Bullion and Specie) Imported from various Countries during the Year ended 31st December, 1903.

ARTICLES, AND COUNTRIES WHENCE IMPORTED.	QUANTITIES.	VALUE.	Articles, and Countries whence Imported.	QUANTITIES.	VALUE.
Acrated Waters: United Kingdom Lagos Germany Other Foreign Countries Total	Doz. Bottles. 17,861 4 11,591 616 30,072	£ 2,751 1 1,325 79 4,156	Bags and Saoks: United Kingdom Germany Cameroons Total		£ 9,850 1,073 8 10,931
Ammunition (see also "Cartridges"): United Kingdom	_	2,448	Beads (see also "Cowries"): United Kingdom Lagos Germany Other Foreign Countries	= = =	4,175 30 2,055 197
Apparel: Uniform and Accoutrements: United Kingdom	_	15,806	Total		6,457
Other Wearing Apparel: United Kingdom British Possessions Germany Other Foreign Countries	_ _ _	27,332 25 2,475 415	Beef and Pork: United Kingdom Lagos Germany	=	8,792 3 503
Total	_	30,247	Total	_	9,298

No. 10.—QUANTITIES and VALUE of PRINCIPAL ARTICLES (including BULLION and SPECIE) IMPORTED from VARIOUS COUNTRIES during the Year ended 31st December, 1903—continued.

	1	1	11	<del>,</del> -	
ARTICLES, AND COUNTRIES WHENCE IMPORTED.	QUANTITIES.	Value.	ARTICLES, AND COUNTRIES WHENCE IMPORTED.	QUANTITIES.	Value.
Beer, Ale, Porter, and Cider: United Kingdom	_	£ 2,603 1,404	Cotton Goods: United Kingdom British Possessions	=	£ 285,771 183
Germany Other Foreign Countries		26	Germany Other Foreign Countries	=	8,880 647
Total	_	4,033	Total		295,481
Brass and Copper Wares: United Kingdom Foreign Countries	=	2,626 245	Cowries (see also "Beads"): United Kingdom Foreign Countries	Cwts. 2,209 98	2,846 29
Total		2,871	Total	2,307	2,875
Bread and Biscuits: United Kingdom Germany Total	Lbs. 1,301,740 1,699 1,306,439	6,070	Earthenware: United Kingdom British Possessions Germany Other Foreign Countries	= =	5,927 1 566 275
	<del></del>		Total	_	6,769
Building and Roofing Materials: United Kingdom British Possessions Germany Other Foreign Countries		74,132 33 1,814 644	Flour : United Kingdom Lagos		2,104 6
Total		76,623	Germany		238
			Total	-	2,348
Cartridges (loaded) (see also "Ammunition"): United Kingdom British Possessions Foreign Countries	.Vo. 1,392,100 137,500 2,900 	5,107 653 13 	Furniture: United Kingdom British Possessions Germany Other Foreign Countries	_ _ _ _	5,745 23 1,004 139
2000.00			Total	_	6,911
Chemicals and Drugs: United Kingdom British Possessions Germany Total		6,888 3 90 6,981	Grain:  Rice: United Kingdom British Possessions Germany Cameroons	Crots. 40,617 51 4,514 38	18,502 15 1,54 t 20
Coal: United Kingdom Foreign Countries	Tons. 13,953 373	16,281 243	Total	45,223	20,078
Total	14,326	16,527	Guns, Revolvers, and		
Coopers' Stores: United Kingdom Germany Holland Total		79,095 712 3,414 83,221	Pistols: United Kingdom British Possessions Germany Cameroons Holland Total	_ _ _	11,223 516 41 224 331
Cordage and Twine: United Kingdom British Possessions Germany		3,860 6 118	Gunpowder: United Kingdom Germany	Lbs. 162,225 64,565	2,151 752
Total		3,984	Total	226,790	2,903

No. 10.—QUANTITIES and VALUE of PRINCIPAL ARTICLES (including Bullion and Specie) Imported from various Countries during the Year ended 31st December, 1903—continued.

				<u> </u>	
ARTICLES, AND COUNTRIES WHENCE IMPORTED.	Quantities.	Value.	ARTICLES, AND COUNTRIES WHENCE IMPORTED.	Quantities.	Value.
Haberdashery: United Kingdom Foreign Countries	=	£ 1,066 58	Soap: United Kingdom British Possessions Foreign Countries	.   -	£ 11,178 2 185
Total	_	1,124	Total		11,365
Hardware and Cutlery (including Machinery): United Kingdom	= = = = = = = = = = = = = = = = = = = =	46,416 46 11,562 4,113 98	Spirits: Brandy: United Kingdom Foreign Countries Total	191	956 72 1,028
Total		62,235	Gin and Genera: United Kingdom Germany Holland	502,326	2,162 46,016 86,093
United Kingdom British Possessions Foreign Countries		3,824 7 112	Total		134,271
Total Oil, Kerosenc and other		3,943	Rum: United Kingdom Germany Other Foreign Countries	135,385	2,556 5,870 566
Lamp: United Kingdom Lagos	Gallons. 21,438 22	965 1	Total	201,896	8,992
Germany	45,176 51,482 173,031 89	1,626 1,824 4,157 4	Whiskey: United Kingdom Foreign Countries		7,691 16
Total	291,238	•	Total		7,710
Provisions (except Fresh Provisions): United Kingdom British Possessions Germany Holland Other Foreign Countries		36,298 148 2,558 921 569	Stationery: United Kingdom British Poseessions Foreign Countries Total		5,461 6 153 5,620
Total  Eresh Provisions: United Kingdom		1,067	Sugar: United Kingdom British Possessions Germany	$\frac{2}{2}$	3,370 1 80
British Possessions Foreign Countries	= '	62 633	Total	3,590	3,451
Total	_	1,762	1		
Salt: United Kingdom	Tons. 21,236	32,255	Tea: United Kingdom Foreign Countries	Lbs. 16,105 313	1,223
Foreign Countries		167	Total	16,418	1,244
Total	21,367	32 422	Telegraph and Telephone Materials: United Kingdom	-	21,822
Silk Goods: United Kingdom British Possessions Germany Other Foreign Countries	=	8,782 3 2,101 58	Tobacco:  Unanufactured: Un'ted Kingdom Germany	112,580	68,029 2,489 62
Total		10,944	Total	3,001,486	70,580



No. 10.—QUANTITIES and VALUE of PRINCIPAL ARTICLES (including Bullion and Specie) Imported from various Countries during the Year ended 31st December, 1903—continued.

ARTICLES, AND COUNTRIES WHENCE IMPORTED.	Quantities.	Value.	ARTICLES, AND COUNTRIES WHENCE IMPORTED.	Quantities.	Value.
Tobacco—cont.  Manufactured, including Cigars and Cigarettes: United Kingdom Lagos Germany		£ 3,178 1 364	Wines: United Kingdom Sierra Leone Germany Other Foreign Countries	Imp. Gallons. 8,067 4 2,996 277	£ 5,204 5 698 90
Other Foreign Countries	=	365	Total	11,344	5,997
Total	_	3,908	Woollen Goods:		-
Umbrellas: United Kingdom Foreign Countries		5,483 347	United Kingdom British Possessions Foreign Countries	=	9,031 3 515
Total	_	5,830	Total	- :	9,549
Vessels (including Boats, Canoes, and Steam Launches): United Kingdom British Possessions Germany Other Foreign Countries	=	18,798 36 503 8	Bullion and Specie:  Specie: United Kingdom Gold Coast Lagos Germany Cameroons	-	216,120 9,327 900 1,000 732
Total		19,345	Total	_	228,079
Wearing Apparel (see "Apparel").			TOTAL VALUE OF ALL ARTICLES IMPORTED (INCLUDING BULLION AND SPECIE)	£1,49:	2,748

No. 11.—QUANTITIES and VALUE of PRINCIPAL ARTICLES of DOMESTIC PRODUCE EXPORTED to VARIOUS COUNTRIES during the Year ended 31st December, 1903.

ARTICLES, AND COUNTRIES TO WHICH EXPORTED.	Quantities.	Value.	ARTICLES, AND COUNTRIES TO WHICH EXPORTED.	Quantities.	Value.
Cocoa: United Kingdom Germany Holland Total	159,195	£ 1,627 2,022 4 3,653	Palm Oil: United Kingdom Germany France United States	Gallons. 10,892,844 412,244 638,550 74,437	£ 574,079 21,894 30,363 3,373 629,709
Cotton, Raw: United Kingdom	Lbs. 123	1	Rubber, Raw : United Kingdom Germany	Lbs. 1,144,404 33,399	60,611 1,205
Gum Copal: United Kingdom Germany	1 1 7 7 0	6,415 28	Total	1,177,803	61,816
Total	671,100 Lbs.	6,443	Wood and Timber:  Ebony: United Kingdom Germany Other Foreign Countries	Tons. 289 741 18	988 2,693 62
United Kingdom Germany	1 1000	5,448 287	Total	1,048	3,743
Total		5,735	Lumber: United Kingdom Germany	Sup. Feet. 424,954 35,492	27,319 4,709
Palm Kernels: United Kingdom Germany Holland	52,558	109,780 406,928 10,030	Total	460,446	32,028
Total	68,330	526,738	TOTAL VALUE OF ALL ARTICLES OF DOMESTIC PRODUCE EXPORTED	£1,310	,149

No. 12.—RATES and AMOUNT of CUSTOMS DUTIES LEVIED upon PRINCIPAL DUTIABLE ARTICLES IMPORTED during the Year ended 31st December, 1903.

Pr	lincipal	L DUTL	ABLE A	RTICI	ÆS.		RATES OF DUTY LEVIED DURING THE YEAR 1903.	Amount Received.
	Is	PORT J	DUTIES					£
Apparel, wearing Beads and Cowrie Beer, Ale, and Poi Beef and Pork Building and Roo Chemicals and Dr Coal Grain—Rice Cotton Goods (b) Guns, Pistols, and Gunpowder Hardware and Cu Oil, Kerosene, and Provisions Salt Silk Goods (b)	rter fing Mat ugs I Revolv atlery (in d all lan	ers	       	     nery)		ad val per gallon ad val ad val ad val. per lb. ad val. per gallon ad val. per ton ad val.	Uniforms, Free (a); other, 10%, Beads, 10%, ; Cowries, 1s. per cwt.  41d. 10%, Part, Free; Part, 10%, ad val.  2s. 6d. 6d. Mining and Sawing Machinery, Also Hardware and Cutlery, 10%, 10%, 2d. 10%, 20s.	2,820 783 505 570 967 562 643 1,599 29,513 961 5,670 4,901 2,269 4,069 21,259
Soap Spirits: (c) Brandy Gin and Genev Liqueurs Rum Whiskey Other kinds Tobacco, unmanu , manufae	factured				;;;;   per	na val.  "  "  "  "  "  "  "  "  "  "  "  "  "	3s. (d)  3s. (d)  { Cigars, 10s. per 1,000; Cigarettes, 1s. per 1,000; Other manufactured, 8d. per 1b. 10% Claret, 1s.; Sparkling, 3s.; Other, 2s.	1,077  164  226,327  266  30,334  2,750  345  50,155  471  573  1,064  914
	Тота	ь Амог	INT OF	Dur	r Rec	EIVED ON AI	L ARTICLES IMPORTED	400,146

Notes.—Arms and ammunition cannot be imported, except by licence from the Commissioner for the purposes of sport or personal protection.

The importation of spirituous liquors into the inland regions of the Protectorate is restricted.

(a) Under the "Uniforms Proclamation" (No. 16 of 1903), dated May 30th, 1903, the importation into the Protectorate of uniforms for sale is prohibited. The importation of "Fezzes" was, however, temporarily allowed to 31st December, 1904.

(b) No folded woven goods (except silks, silk velvets, tweeds, handkerchiefs, broad cloth and worsted cloth, Indian bafts, cashmere sages, alpaca, selicia, linen drills, cotton drills, khaki drills, tabourettes, gold and silver cloths, thusel woven cloths, damasks, and fiannels) may be imported unless the same is folded in folds of not less than 36 inches in length, and each piece marked with the number of yards and inches (if any) contained therein.

(c) From 1st January, 1903, no person, other than the holder of a general or wholesale licence, may import spirits into the Protectorate (Proclamation 17 of 1902).

(d) No allowance for underproof.

No. 13.—ESTIMATED NUMBER of LETTERS, POST CARDS, NEWSPAPERS, &c., DEALT WITH in each of the Years 1901, 1902, and 1903.

	Years.	LETTERS AND POST CARDS.	NEWSPAPERS, BOOK PACKETS, SAMPLES, AND CIRCULARS.	Parcels.
ſ	1901	No. 197,774	No. 25,367	No. 3,907
Internal	1902	239,108	28,140	5,065
	1903	304,853	38,106	6,091
ſ	1901	198,847	72,337	5,407
External (from and to places abroad)	1902	232,932	74,086	6,053
	1903	306,152	92,923	7,627
ſ	1901	396,621	97,701	9,314
TOTAL {	1902	472,040	102,226	11,118
	1903	611,005	131,029	13,718

No. 14.—Amount of Money Order Transactions within the Protectorate and between the Protectorate and Places abroad in each of the Years 1901, 1902, and 1903.

YEARS.		MONEY ORDERS.								
I EARS.	Issued.	Paid.	Issued.	Paid.						
	Inte	RNAL.	BETWEEN THE AND PLACE							
1901	£ 1,077	£ 1,055	£ 20,011	£ 1,069						
1902	1,507	1,488	21,441	1,739						
1903	2,027	2,050	27,012	1,109						

Note.—There were 12 Post Offices in the Protectorate in the year 1903.

RAILWAYS AND TELEGRAPHS .- Nil.

No. 15.—Average Prices of various Articles in each of the Years 1901, 1902, and 1903.

		Ì	AVERAGE PRIOES.					
•	ARTICLES.		. 1901.	1902.	1903.			
Beef Bread, Wheaten Butter, Salt Fresh Cheese Coffee Flour, Wheaten Live Stock Horned Cattle Sheep Milk, Condensed Mutton Pork Salt Spirits, Brandy Spirits, Brandy Sugar Tea Tobacco : Unmanufactured Manufactured Manufactured Wine	per Barrel	per Lb. per Bottle per Lb. "" of 196 Lbs. each "" per Tin per Lb. per Cuot. 7 of 90 Lbs. per Quart per Lb. "" per Quart	£ s. d. 0 1 0 0 1 0 0 1 0 0 0 4 0 2 0 0 1 9 0 2 0	£ s. d. 0 1 0  0 2 0  6d. to 1s.  0 12 0 5l. to 6l. 0 12 0 0 0 6 0 12 0 0 3 6 0 12 0 0 3 6 4s. per tin of 7 Lbs	£ s. d. 0 1 0 0 1 0 0 1 0 0 1 3 3s. 6d. per luaf 0 1 15 0 0 12 0 5 0 0 0 12 0 0 0 6 0 1 0 0 1 6 0 1 6 0 1 6 0 1 6 0 1 6 0 1 6 0 1 6 0 1 6 0 1 6 0 1 6			

No. 16.—Average Rates of Wages paid for various Descriptions of Labour in each of the Years 1901, 1902, and 1903.

		<b></b>			_					AVERAGE RATES OF WAGES.			
		DES	ORIP	TION (	OF LA	BOUR.				1901.	1902.	1903.	
Prædial (a): Overseers Labourers								1	er Annum	£ 24 to 36 18	£ 24 to 36 12 ,, 18	£	
Domestic: Cooks (wit House-boy Caretakers Stewards (	s (with	rations		 		•••			"	24 to 48 12	24 ,, 50 12	48 12 to 36	
	(lads)		•••			•••	•••		"	_	1	4 ,, 12	
Carpenters Coopers Masons Painters Smiths Labourers Carriers (b)		•••	•••						, , , , , , , , , , , , , , , , , , ,	48  36 36 	48 — — 36 36 — —	42 ,, 54 30 ,, 36 42 ,, 54 18 ,, 48 30 ,, 48 12s. ,, 15s 9d.	

 ⁽a) The labour on the farms belonging to the natives is generally performed by domestic slaves.
 (b) When work is performed at a distance from the carrier's fixed residence he receives rations or 3d, per day subsistence allowance in lieu thereof in addition to his ordinary pay.

No. 17.—Abstract of Meteorological Observations taken at Old Calabar (158 feet above sea-level) in each of the Years 1902 and 1903.

						TEMPERAT	URE OF TH	e Air in t	HE SHADE		RAIN	FALL.
	Mont	cus.				1902.						
					Absolute Maximum.	Absolute Minimum.	Mean.	Absolute Maximum.	Absolute Minimum.	Mean.	1902.	1903.
January					Deg. Fahr. 91	Deg. Fahr. 71	Deg. Fahr. 80·5	Deg. Fahr. 89	Deg. Fahr. 65	Deg. Fahr. 80·9	Inches.	Inches
February		•••		•••	97	71	83.5	92	60	82.4	2.2	3.5
March		•••			94	70	82.7	92	70	85.5	15.3	0.9
April		•••		•••	93	70	83.3	94	70	84.5	14.6	10-1
May		•••			93	66	83-1	94	70	83.0	18.6	8.9
June		•••			90	70	80.9	91	69	79.6	21.9	21.5
July					89	69	78-1	87	67	77.1	20.2	34.3
August					86	68	78.5	84	67	77.5	22.5	27.3
September		•••			88	69	. 79-4	87	67	78-1	10.8	11.8
October		•••			89	68	80.2	89	66	80.7	17.7	10.0
November					90	70	82.5	90	65	82.0	5.2	9.6
December					92	64	82.9	90	69	82.2	7.2	1.4
	Fo	R THE	YEAR		97	64	81.3	94	60	81 · 1	156.2	140.8

## PROTECTORATE OF NORTHERN NIGERIA.

[On 1st January, 1900, the territories administered by the Royal Niger Company, under Charter dated July 10th, 1886, were transferred to H.M. Government. A portion of these territories (from the Coast to Idda) was at the same time incorporated in the "Protectorate of Southern Nigeria," and the remainder being named the "Protectorate of Northern Nigeria."]

No. 1.—ESTIMATED AREA and POPULATION at the end of 1903.

Year.	ESTIMATED AREA.	ESTIMATED POPULATION.		
 1903	Square Miles. 255,700	8 to 10 millions (a)		

⁽a) There were 417 Europeans (231 civil and 186 military) in the service of the Government during the year ended 31st March, 1904.

No. 2.—TOTAL GROSS AMOUNT of the PUBLIC REVENUE and EXPENDITURE in each of the Years ended 31st March, 1901, 1902, and 1903,

	1901.	1902,	1903.			
	Years ended 31st March.					
1	£	£	£			
1	335,730	318,121	357,009			
	211,857	298,519	389,391			
	İ	£ 335,730	£ £ £ 335,730 318,121			

(a) Including contributions from the Imperial Government and from Southern Nigeria as follows:-

	1901.	1902.	1903.1			
	Years ended 31st March.					
Contributions from the Imperial Government	£ 288,800	£ 280,000	£ 290,000			
" " Southern Nigeria	14,750	31,000	31,000			
		-				

No. 3.—Gross Amount of the various Branches of the Public Revenue and Expenditure during the Year ended 31st March, 1903.

BRANCHES OF REVENUE.	GROSS AMOUNT.	BRANCHES OF EXPENDITURE,	GROSS AMOUNT
Licences, Excise, &c	£ 7,826	High Commissioner's Office	£
Licences, Pacise, &c	1,020	0	4,298 2,145
Fees of Court, &c	2,580	Political (and Freed Slaves' Home)	24,264 2,562
Post Office and Telegraphs	2,051	Treasury	5,745 6,201
Interest	36	Telegraph Construction	6,544 20,323
Bents of Government Property	255	Printing	1,105 859
Miscellaneous	3,567	Police and Prisons Stores and Transport	5,423 4,278
Total	16,315	West African Frontier Force Public Works Extraordinary	142,416 12,647 78,666
Contributions from the Imperial Govern- ment.	290,000	", ", Burutu (Wharf, &c.) Marine and Workshops	6,407 23,897
Contributions from Southern Nigeria (a)	34,000	Railway Survey	11,606
Deferred Pay and Reward Fund (West African Frontier Force).	16,694		1,000
TOTAL	357,009	Тотаь	389,391

⁽a) In lieu of Custome duties collected by the Southern Nigerian Government.

No. 4.—TOTAL VALUE of the IMPORTS and EXPORTS of MERCHANDISE and of BULLION and Specie, in each of the Years 1901, 1902, and 1903.

	Varian					Імроктв.		Exports.			
	YEARS.				Merchandise. Bullion and Specie.		Total.	Merchandise.	Bullion and Specie.	Тотаі.	
1901 .			•••		£ 112,405	£ 95,460	£ 207,865	£ 73,273	£	£ 73,273	
1902					81,684	156,426	238,110	68,442	_	68,442	
1903	••	•••			79,697	185,000	264,697	103,863	_	103,863	

Note.—The above figures include only the portion of the value of Merchandise carried by the Niger Co. Ltd. It is stated in the Report on the Protectorate for 1903 that the general figures of the Import and Export trade of the Protectorate passing through Southern Nigeria and Lagos are included in the returns issued by the Government of the latter, but are not given separately.

No. 5.—QUANTITIES and VALUE of PRINCIPAL ARTICLES (including BULLION and SPECIE) IMPORTED in each of the Years 1901 and 1902.

	190	01.	1902		
PRINCIPAL ARTICLES.	Quantities.	Value.	Quantities.	Value.	
Coal		£ 290 75,277 1,176 5,241 5,835 8,602 1,123 3,000 90,000 350 2,110	15:)   5,136	£ 225 46,091 1,414 1,707 1,410 12,840 1,882	
TOTAL VALUE OF ALL ARTICLES   IMPORTED (INCLUDING BULLION   AND SPECIE)	£207	,865	£238	,110	

Note.—Later details are not available. See note to the previous table.

No. 6.—QUANTITIES and VALUE of PRINCIPAL ARTICLES EXPORTED by the NIGER Co., Ltd., in each of the Years 1901 and 1902.

••			190	l.	190	2,	
PRINCIPA	L ARTICLI	ES. ,	Quantities.	Value,	Quantities.	Value.	
Ground Nuts Gum Arabic Ivory Palm Kernels Rubber Shea Butter Nuts Wool Oil		Tons Cuts Tons Gallons	203 203 268 9,902 3,854 5,322 3,419 10,529	£ 1,166 3,448 9,052 8,243 21,333 6,162 26,489 1,579	341 201 255 32,005 3,636 3,636 1,422 20,880	£ 1,959 3,410 8,581 10,482 21,928 4,181 11,024 3,132	
TOTAL VALU EXPORTED		ARTICLES	£73,	,273	£38	442	

Note.-Later details are not available. See note to Table No. 4.

No. 7.—Customs Tariff.—The rates of duty on goods imported into Northern Nigeria were made uniform from 8th March, 1902 (under Proclamation No. 3 of 1902), with those in force in Southern Nigeria, for which see Table No. 12, p. 856.

From May 26th, 1903, the duty on salt imported in Northern Nigeria was increased from 20s. per ton to 2s. per cwt.

Goods may be imported free of duty into Northern Nigeria on which Duties of Customs have already bren paid in the Colony and Protectorate of Lagos or Southern Nigeria, but should a less rate of duty have been paid than that imposed by the Northern Nigeria Tariff, the difference of duty is leviable on importation into Northern Nigeria.

All articles, animal, vegetable, or mineral, that are natural products of the Colony and Protectorate of Lagos or Southern Nigeria may be imported into Northern Nigeria free of duty.

No. S.—POSTAL STATISTICS for each of the Years 1901, 1902, and 1903.

YEARS. NUMBER OF		Cormispond	ence dealt wit Despatch	Post Office and Telegraphs.				
I FARS.	POST OFFICES		Letters and Newspapers Cards, and Circulars.		Telegrams,	Revenue.	Expenditure.	
1901 1902 1903	Not stated	116,467 127,588 140,022	37,120 39,769 52,209	1,417 2,900 1,504	30,151 31,911 43,096	£ 842 1,283 1,387	£ 5,536 6,597 5,875	

No. 9.—ABSTRACT of METEOROLOGICAL OBSERVATIONS taken at LOKOJA during the Year 1902, and 1903.

					TEMPERAT	TEMPERATURE OF THE AIR IN THE SHADE.					
M	OSTI	ıs.			1902.				Rainpall.		
				Mean Maximum.	Mean Minimum.	Mean.	Mean Maximum,	Mean Minimum.	Mean.	1902.	1903,
January				Deg. Fah. 92	Deg. Fah.	Deg. Fah. 75:5	Deg. Fah. 97	Deg. Fah.	Deg. Fuh. 79:5	Inches.	Inches.
February	•••			98	68	83.5	99	60	79-1	0.41	0.00
March				98	70	) (	100	70	86.6	3.16	0.45
April				98	70	1	101	69	84-1	5.24	1.73
May	•••			101	68	No re-     turns.	96	68	82.7	12.00	6.75
June				102	68		95	69	80.8	No re-	2.56
July		•••	•••	92	72	) 81.0 (	90	ijs.	78-9	turn». 6·92	9.70
August				89	70	7940	88	69	784	4:51	8.86
September		•••		96	58	76.6	91	61	81.9	No re-	13.97
October				94	60	76.0	91	67	79.5	turns. 2.65	8-97
November					No returns.		93	61	80.0	_	0.16
December		•••		91	51	71.6	97	63	81:1	0.00	0.00
For	THE	YEAR					95	65	81.0	-	60.30

[Administered by England under Convention, dated June 4th, 1878.]

No. 1.—AREA, and TOTAL POPULATION of each SEX, (by DISTRICTS) according to the CENSUS taken in each of the Years 1891 and 1901.

			POPULATION. (a)										
DISTRICTS.		AREA.	(	Census of 1891	. ]	Census of 1901.							
			Males.	Females.	Total.	Males.	Females.	TOTAL.					
Famagusta		Sq. Miles.	21,223	20,200	41,423	25,035	23,473	48,508					
Kyrenia	•••		7,575	7,429	15,004	8,338	8,470	16,808					
Nicosia	•••		31,441	30,254	61,695	36,432	34,867	71,289					
Paphos	•••	3,584	15,725	15,949	31,674	17,812	17,393	35,20					
Limassol	•••		18,677	17,053	35,730	20,141	18,998	39,139					
Larnaka			12,197	11,563	23,760	13,308	12,765	26,073					
TOTAL		[]	106,838	102,448	209,286	121,066	115,956	237,02					

Note.—The population at the end of 1903 numbered 243,184 persons (124,214 males and 118,970 females).

(a) Exclusive of the British military population, numbering (with women and children) 674 in 1891 and 130 in 1901.

No. 2.—NUMBER of CHRISTIAN and MAHOMETAN PRIMARY and SECONDARY SCHOOLS, of TEACHERS and of SCHOLARS on the Rolls, in each of the Years ended 21st July, 1901, 1902, and 1903.

Ports	GION.	-	Number of	Number of	Number o	f Scholars on T	THE ROLLS.
RELI	GION.	•	Schools.	TEACHERS.	Males.	Females.	TOTAL.
			<del></del>	<del></del>	1900-1.	<del></del>	
Christian		•••	 285	367	12,492	3,883	16,375
Mahometan	•••	•••	 145	159	3,599	1,532	5,131
TOTAL		•••	 430	526	16,091	õ,415	21,506
					1901–2.		•
Christian	•••	•••	 313	399	13,480	4,266	17,696
Mahometan	••	••	 153	168	3,938	1,596	5,534
Total	•••	•••	 466	567	17,368	5,862	23,230
•					1902-8,		
Christian	<b>:</b>	•••	 316	h (	14,095	5,177	19,272
Mahometan	•••	•••	 160	Cannot be stated.	3,603	1,560	5,163
Total		•••	 476		17,698	6,737	24,435

No 3.—Number of Persons Apprehended or Summoned, Convicted, and Acquitted in each of the Years ended 31st March, 1902, 1903, and 1904.

Number of Persons	s Appr	EHENDED (	DR SUMMONE	o			$\dots \begin{cases} 1901-2\\1902-3\\1903-4 \end{cases}$	11,227
,		Years		Number o	of Persons C	ONVICTED.		NUMBER
		EARS ENDED 31ST MARCH.	For Theft of Animals.	For other Offences against Property.	For Offences against the Person.	For other Offences.	Total.	PERSONS ACQUITTED OR DISCHARGED.
	(	1902	66	844	892	5,671	7,473	3,942
In Inferior Courts	{	1903	111	1,139	755	4,851	6,856	3,927
	(	1904	67	973	827	4,701	6,568	3,697
	ſ	1902	46	112	129	- 58	345	(a) 125
In Superior Courts	{	1903	86	86	72	36	280	(a) 150
	l	1904	52	79	66	26	223	(a) 89

⁽a) Including 2 persons found to be insane in 1902, 5 in 1903, and 1 in 1904.

No. 4.—TOTAL GROSS AMOUNT of PUBLIC REVENUE and EXPENDITURE in each of the Years ended 31st March, 1902, 1903, and 1904.

 		nucu	()150	Maic	11, 1302, 1300,	1	-
				,	1902.	1903.	1904.
				1		<u> </u>	<u> </u>
					Yea	ars ended 31st Ma	rch
						1	T
REVENUE (a)	•••		•••		£ 198,070	£ 160,112	£ 215,360
Expenditure (b)					135,825	139,714	140,284
 				i		·	i

⁽a) Exclusive of Contributions from the Imperial Government, amounting to £16,000 in 1901-2, £30,000 in 1902-3, and £87,000 in 1903-4.

(b) Exclusive of the annual payment to Turkey, amounting to £92,800, and of an annual payment in kind of 4,166,220 okes of salt when demanded. See (a) note to the next Table.

No. 5.—Gross Amount of the Various Branches of the Public Revenue and Expenditure during the Year ended 31st March, 1904.

BRANCHES OF REVENUE.	Gross Amount.	BRANCHES OF EXPENDITURE.	GROSS AMOUNT.
Customs	£ 32,468 7,C37 29,214 66,404 33,665 6,773 11,501 762 9,493 7,171 4,858 39 1,817 823 558 187 1,960	High Commissioner and Legislative Council Chief Secretary Agricultural Department Audit Department Customs and Excise Post Office Law and Justice Public Works Department Public Works Department Public Works Land Registration Forests District Establishments Education Medical Departments, Hospitals, &c. Pensions Printing Office Loan Works Miscellaneous	£ 4,121 3,152 18,309 742 987 6,898 3,552 18,204 2,628 18,500 5,098 3,263 7,313 5,386 7,316 31,742 2,554 780 1,600 3,049
Total	215,360.	TOTAL	140,284
Contribution from the Imperial Government	87,000	Annual Payment to Turkey (a)	92,800
Тота <i>ь</i>	302,360	TOTAL	233,084

⁽a) In addition, there is an obligation under the Convention of 1878 with Turkey to annually deliver at the Salt Lakes 1,166,220 okes of salt. It is stated, however, in the report on Cyprus for 1903-4 that the "Salt was not asked for in 1903-4 because the cost of transporting it to Turkey would be more than its value."

PUBLIC DEBT.—In addition to the annual payment to Turkey referred to in the previous table, an Imperial loan of 314,000l has been sanctioned by Parliament for irrigation, harbour, and railway works, and is secured on the General Revenue. Of this sum, 60,000l has been raised and expended up to 31st March, 1904, on irrigation works. The balance (254,000l) is being expended on harbour works at Famagusta and construction of a light railway from Famagusta to Nicosia, and up to March 31st, 1905, the sum of 134,652l had been so expended.

No. 6.—Number and Tonnage of British and Foreign Vessels Entered and Cleared in each of the Years ended 31st December, 1901, 1902, and 1903.

				ENTE	ered.			CLEARED,						
Yı	ears.	British.		For	EIGN.	To	ral.	Brit	rish.	For	EIGN.	TOTAL.		
		Vessels.	Tons.	Vessels.	Tons.	Vessels.	Tons.	Vessels.	Tons.	Vessels.	Tons.	Vessels.	Tons.	
1901	***	 59	36,353	1,239	246,088	1,298	282,441	60	37,253	1,246	246,974	1,306	284,227	
1902 1903		 88	56,999 74,142	1 '	287,640 254.106	1	344,639 328,248	87 97	56,992 72,190	i .	287,796 252,878	1)	344 788 325,068	
		:	•				· ·			İ		ľ		

Note.—Cypriot vessels are included with "Foreign vessels."

No. 7.—Number and Tonnage of Sailing and Steam Vessels of Each Nation Entered and Cleared during the Year ended 31st December, 1903.

		-			ENTE	ERED.					CLE	ARED.		1
NATION OF VES			SAIL	ING.	STE	AM.	Тот	AL.	SAII	ING.	STI	EAM.	То	TAL.
		;	Vessels.	Tons.	Vessels.	Tons.	Vessels.	Tons.	Vessels.	Tons.	Vessels.	Tons.	Vessels.	Tons.
British			_	_	101	74,142	101	74,142	_	_	97	72,190	97	72,190
Cypriot			220	5.566	_	_	220	5,566	252	9,595	_	-	252	9,595
Russian				_	2	834	2	834	_	_	2	834	2	834
Swedish		•••	-		. –	_	_		-	_	1	1,022	1	1,022
Danish			· -	_	1	887	1	887	_	-	1	887	1	887
German			-	-	10	12,043	10	12,043	-	_	10	12,043	10	12,043
French		•••	_		26	51,970	26	51,970	-	_	26	51,970	26	51,970
Italian	•••		17	3,948	16	30,566	33	34,514	16	3,684	15	28,982	31	32,666
Austro-Hu	ngari	an	_	<del>-</del>	68	109,423	68	109,423	-		68	109,146	68	109,146
Greek			62	7,826	11	2,436	73	10,262	35	4,807	12	2,478	47	7,285
Ottoman			660	28,599	1	. 8	661	28,607	636	27,362	1	8	637	27,370
Cretan			-	_	-	· -	_	-	2	60	-	-	2	60
To	TAL	•••	959	45,939	236	282,309	1,195	328,248	941	45,508	233	279,560	1,174	325,068



No. 8.—Number and Tonnage of British and Foreign Vessels Entered and Cleared from and to Each Country, with Cargoes and in Ballast, during the Year ended 31st December, 1903.

	,											·	
Countries		With (	CARGOES.			In Ba	LLAST.		WITH C	ARGOES	AND IN E	ALLAST.	
FROM AND TO WHICH ENTERED AND CLEARED.	BRIT	ish.	For	EIGN.	Brr	rish.	For	EIGN.	BRIT	ISH.	For	EIGN.	
	Vessels.	Tons.	Vessels.	Tons.	Vessels.	Tons.	Vessels.	Tons.	Vessels.	Tons.	Vessels.	Tons.	
						ENT	ERED.	· · · · · · · · · · · · · · · · · · ·				·	
United Kingdom Forsign Countries: Russia France Spain Italy Greece Turkey Crete Roumania Egypt Tripoli (Barbary)  TOTALS OF BRITISH AND OF FOREIGN.	3     1 25 1  57   87	3,446 	1 28 1 6 554 1 133	389 52,545 91 448 160,841	1	363 	2 2 2 195 1 	1,997 1,778 309 9,987 99 14,376 134	1 1 1 2 33 33 2 - 57 - 101	3,809	1 30 -3 8 749 1 1 300 1 1 -1,094	389 54,542 1,869 757 170,828 99 571 24,917 134 254,106	
TOTAL { Vessels Tons		288	81 L ,361			39,8	384 387			328	,195 ,248	·	
						CLEA	RED.						
United Kingdom Gibraltar Foreign Countries: Russia Germany France Italy Austria-Hungary Greece Turkey Crete Roumania Egypt Tripoli (Barbary)  TOTALS OF BRITISH AND OF FOREIGN.	222	25,967 	198 -	3,810 605 1,416 54,621 2,685 1,352 387 157,524 140 1,095 12,713 —		2,897	2 	585 	22	25,967 	1,077	3,810 605 585 1,415 54,621 2,685 1 352 2,036 171,705 140 1,095 12,782 47 252,878	
TOTAL { Vessels Tons		305,	908 640				266 428		1,174 325,068				

Note.—Cypriot vessels are included with "Foreign vessels." For details, see the previous table.

No. 9.—Number and Tonnage of Vessels Entered and Cleared at each Port, with Cargoes and in Ballast, during the Year ended 31st December, 1903.

			ENTI	ERED.			CLEARED.							
Ports.	With (	Argoes.	In Ba	LLAST.	То	TAL.	With (	DARGOES.	In Ba	LLAST.	То	TAL.		
	Vessels.	Tons.	Vessels.	Tons.	Vessels.	Tons.	Vessels.	Tons.	Vessels.	Tons.	Vessels.	Tons.		
Larnaca	359	189,791	273	29,784	632	219,575	231	170,936	64	9,791	295	180,727		
Limassol	162	91,171	29	6,162	191	97,333	249	102,879	67	4,253	316	107,132		
Famagusta (includ- ) ing Carpas)	92	3,487	66	1,139	158	4,626	271	19,111	37	898	308	20,009		
Kyrenia	86	1,340	4	2,524	90	3,864	61	1,911	43	3,204	104	5,115		
Papho (including )	80	1,515	6	46	86	1,561	58	7,434	33	623	91	8,057		
Lefka	32	1,057	6	232	38	1,289	38	3,369	22	659	60	4,028		
TOTAL	811	288,361	384	39,887	1,195	328,248	908	305,640	266	19,428	1,174	325,068		

21405-1

No. 10.—Total Value of Imports and Exports of Merchandise and of Bullion and Specie in each of the Years ended 31st December, 1901, 1902, and 1903.

		COTAL IMPORTS		Total Exports.						
YEARS.	Merchandise.	Bullion and Specie.	TOTAL.	Merchandise.	Bullion and Specie.	Total,				
1901 1902 1903	£ 363,544 402,797 354,179	£ 88,494 31,661 32,482	£ 452,038 434,458 386 661	£ 311,130 271,098 374,439	£ 77,730 56,658 13,102	£ 388,860 327,756 387,541				

No. 11.—TOTAL VALUE of IMPORTS and EXPORTS (including BULLION and SPECIE) from and to EACH COUNTRY, distinguishing the EXPORTS of DOMESTIC and OTHER PRODUCE, during the Year ended 31st December, 1903.

									Exports.	
	(	Count	ries.				Imports.	Produce of Cyprus.	Produce of other Countries.	TOTAL.
United Kingdor	n		***		•••		£ 83,842	£ 128,941	£ 3,504	£ 132,445
British Possessi	ons:									
	•••	••	•••	•••	***	•••		_	4	4
Malta	•••	•••	***	•••	***	•••	1,802	82	2	84
British India	N.	•••	•••	•••	•••	•••	327	290	I	290
Ceylon			•••	•••	•••	•••	297	3	10	13 134
British Sout Straits Settle				•••	•••	•••	2	8	126	134
Hong Kong			•••	•••	***	•••	8	_	31	31
	•••	•••	•••	•••	•••	•••	40	2	3	5
Fiji	•••	•••		•••	•••	•••	40	ī	6	7
Dominion of			•••	•••	•••	•••	95	<b>–</b> .	- 1	
British West		ies	***	•••	•	•••		6	19	25
British Guis	ma	•••	•••	•••	•••	•••		2	-	2
	Т	TAL	BRITISH I	Poss	ESSIONS	•••	2,571	394	201	595
	Т	TAL	BRITISH	Емі	IRE	***	86,413	129,335	3,705	133,040
									-	
Foreign Countr Russia	ies:								1 1	80
Sweden	•••	•••	•••	•••	•••	•••	3,658	80	1 - 1	80
Denmark	•••	•••	***	•••	•••	•••	1,481 20	_	1 = 1	
Germany	•••	•••	•••	•••	•••	•••	5,965	4,300	103	4,403
Holland	•••	•••	***	•••	•••	•••	120	1,768	-	1,768
Belgium	***	•••	•••	•••	•••	•••	3,350	1,100	1 - 1	14
France	•••	•••		•••	•••		52,974	41,556	1,766	13,322
Spain	•••	•••	•••	•••	***	•••		7,344	-	7,344
Italy	•••	•••	•••	•••	***	•••	21,271	7,207	93	7,300
Massowah Austria-Hur	•••	•••	•••	•	•••	•••		12	1 - c. 1	12 25,979
Switzerland			•••	•••	•••	•••	31,431	25,915	64 7	25,979 13
Montenegro		•••	•••	•••	•••	•••	96	6	_ '	6
Greece	•••	•••	•••	•••	•••	•••	16,006	2,011	85	2,096
Roumania	•••	•••	•••	•••	•••	•••	926	3,817	_	3,817
Turkey	•••	•••	•••	•••	•••	•••	114,307	35,602	8,685	44,287
Bulgaria	•••	•••	•••	•••	•••	•••	403	121	3	124
Egypt	•••	•••	•••	•••	•••	•••	44,348	104,007	4,430	108,437
North Afric Beira		•••	•••	***	•••	•••			3	3
China	•••	•••	•••	•••	•••	•••	2	_	- 3	- 3
United State	•••	•••	•••	•••	•••	•••		1 051	145	4,796
Brazil	•••	•••	•••	•••	•••	•••	209 681	4,651 —	52	52
	T	TAL <u>*</u>	Foreign	Cor	UNTRIES		300,248	238,417	15,439	253,856
"Sea (Shipe		vision	18,1&0.) "(		•••			845	300	645
			BEA DTAL		٠		386,661	368,097	19,444	387,541

⁽a) This item of "Sea (ships' provisions, &c.)" is classed with "Foreign Countries" in the original trade returns.



No. 12.—QUANTITIES and VALUE of PRINCIPAL ARTICLES (including BULLION and Specie) IMPORTED from VARIOUS COUNTRIES during the Year ended 31st Décember, 1903.

				· · · · · · · · · · · · · · · · · · ·	
ARTICLES, AND COUNTRIES WHENCE IMPORTED.	Quantities.	Value,	Articles, and Countries whence Imported.	Quantities.	Value.
Beer, Ale, and other Malt Liquors: In Barrels: United Kingdom Malta Foreign Countries	Gallons. 6,782 10,554 60	€ 605 1,008 5	Cotton—cont.  Picce Goods: United Kingdom Italy Austria-Hungary Turkey	_ _ _ _	£ 19,586 4,961 1,552 2,335
Total	17,396	1,618	Other Foreign Countries  Total		29,127
In Bottles: United Kingdom Austria-Hungary Other Foreign Countries Total	Doz. Bottles. 1,529 1,044 162	431 235 40 706	Earthen, China, and Glass Ware: United Kingdom Malta		547
Total	2,755	706	Germany Belgium Italy	111	11 242 643 539
Books, Printed (including Atlases and Maps): United Kingdom Australia Grecce	=	541 30 727	Austria-Hungary Turkey Other Foreign Countries	=	1,194 749 381
Turkey Other Foreign Countries	=	239 176	Total		4,308
Total	_	1,713	Earthenware Tiles:	No. 356,705	1,334
Butter and Butter Substitutes: United Kingdom Malta Austria-Hungary Turkey Other Foreign Countries  Total	Civte. 74 8 121 1,064 637 166 2,070	446 39 376 3,683 1,706 392	Fish, Dried, Salted, &c.: United Kingdom Italy Greece Turkey Egypt	Cwts. 2,033 925 88 235 130	2,119 844 91 415 165
Cigarette Paper: United Kingdom Austria-Hungary Other Foreign Countries Total	= -	16 1,147 199 1,362	Total  Flourand Meal (Wheaten): Malta Russia France Turkey Egypt	3,411 Cwts. 10 1,728 80,931 59,849 449	3,684 
Coal: United Kingdom Greece Egypt	Tons. 677 575 1,033	554 870 1,432	Total	142,467	59,956
Total	2.285	2,856	Furniture: (a) United Kingdom British Possessions Austria-Hungary	=	531 14 362
Coffee, Raw: France Italy Austria-Ĥunigārý Turkey	Cwts. 706 357 1,635	1,173 637 2,792 8	Turkey Egypt Other Foreign Countries	=	556 302 456
Egypt Brazil	542 434	958 681	Total	_ 	2,221
Cotton:  Yarn and Thread: United Kingdom India Italy Other Foreign Countries	Okes, 130,378 714 63,502 2,028	13,041 51 5,077 210	Grain and Pulse:  Beans and Peas (Roasted or not):  United Kingdom  Malta  Austria-Hungary  Turkey  Egypt  Other Foreign Countries	Cwts.  1 6 1,133 3,402 2,507 702	1 608 1,431 1,195 338
Total	196,622	18,379	Total	7,751	3,577
i	1	1	•	, ,	

(a) Inclusive of furniture for places of public worship.

21405—1

2 E 2

No. 12.—QUANTITIES and VALUE of PRINCIPAL ARTICLES (including Bullion and Specie) IMPORTED from VARIOUS COUNTRIES during the Year ended 31st December, 1903—continued.

Grain and Pulse—cont.   Civts.   E	Iron and Steel Manufactures (see also "Machinery," "Nails," and "Hardware, &c."): United Kingdom	Cuts. 23 251 633 183 709 257 23 2,079	2,224 3,275 2,752 3,406
Italy	United Kingdom Germany	23 251 633 183 709 257 23	632 145 187 167 428 3,406 77 1,737 3,209 1,181 2,955 967 114 10,240 2,224 3 2,752 571 451 226
Turkey	France Austria-Hungary  Egypt Other Foreign Countries  Total  Leather and Leather Manufactures: Sole Leather: United Kingdom France Italy Austria-Hungary  Turkey  Total  All other kinds: United Kingdom British Possessions France Austria-Hungary  Turkey  Other Foreign Countries  Total  Machinery (including parts): United Kingdom	23 251 633 183 709 257 23	145 187 167 428 3,406 77 1,737 3,209 1,181 2,955 967 114 10,240 2,224 3 2,752 571 451 226
Total     18,370   8,616	Egypt Other Foreign Countries  Total  Leather and Leather Manufactures: Sole Leather: United Kingdom France Italy Austria-Hungary Turkey Egypt Greece  Total  Ill other kinds: United Kingdom British Possessions France Austria-Hungary Turkey Other Foreign Countries Total  Machinery (including parts): United Kingdom	23 251 633 183 709 257 23	167 428 3,406 77 1,737 3,209 1,181 2,955 967 114 10,240 2,224 3 2,752 571 451 226
Wheat: Turkey   Bushels.   5,954	Other Foreign Countries  Total  Leather and Leather Manufactures: Sole Leather: United Kingdom France Ltaly Austria-Hungary  Turkey  Total  Ilnited Kingdom British Possessions France Austria-Hungary Turkey  Turkey  Total  Machinery (including parts): United Kingdom  Machinery (including parts): United Kingdom	23 251 633 183 709 257 23	428 3,406  77 1,737 3,209 1,181 2,955 967 114 10,240  2,224 3 2,752 571 451 226
Turkey	Leather and Leather  Manufactures: Sole Leather: United Kingdom France Italy Austria-Hungary Egypt Total  Ilnited Kingdom British Possessions France Austria-Hungary Turkey Other Foreign Countries  Total  Machinery (including parts): United Kingdom	23 251 633 183 709 257 23	777 1,737 3,209 1,181 2,955 967 114 10,240 2,224 3 2,752 571 451 226
Turkey	Manufactures:  Sole Leather: United Kingdom France Laly Austria-Hungary Turkey Egypt Total  Il other hinds: United Kingdom British Possessions France Austria-Hungary Turkey Other Foreign Countries Total  Machinery (including parts): United Kingdom	23 251 633 183 709 257 23	1,737 3,209 1,181 2,955 967 114 10,240 2,224 3 2,752 571 451 226
Pulse:       3         United Kingdom       -       4,100         Total       -       4,103         Haberdashery and Millinery:       -       2,609         Malta       -       3         France       -       848         Italy       -       1,188         Austria-Hungary       -       1,186         Other Foreign Countries       -       525         Total       -       6,478         Hardware and Cutlery (see also "Nails"):       -       291         United Kingdom       -       291         Germany       -       832         Austria-Hungary       -       182         Turkey       -       178         Other Foreign Countries       -       143         Total       -       1,626         Hides and Skins:       United Kingdom       -       70	France	251 633 183 709 257 23	1,737 3,209 1,181 2,955 967 114 10,240 2,224 3 2,752 571 451 226
United Kingdom	Austria-Hungary	183 709 257 23	1,181 2,955 967 114 10,240 2,224 8 2,752 571 451 226
Turkey 4,100  Total 4,103  Haberdashery and Millinery:	Egypt Greece	257 23	2,224 3 2,752 571 451 226
Haberdashery and Millinery: United Kingdom	Total  Total  All other kinds: United Kingdom British Possessions France Austria-Hungary Turkey  Total  Machinery (including parts): United Kingdom		2,224 3 2,752 571 451 226
Haberdashery and Millinery:  United Kingdom	All other kinds: United Kingdom British Possessions France Austria-Hungary Other Foreign Countries Total  Machinery (including parts): United Kingdom	2,079	2,224 8 2,752 571 451 226
Nerry : United Kingdom	United Kingdom British Possessions France Austria-Hungary Turkey Other Foreign Countries Total  Machinery (including parts): United Kingdom	-	2,752 571 451 226
Malta       3         France       848         Italy       1719         Austria-Hungary       1,188         Turkey       525         Total       6,478         Hardware and Cutlery       (see also "Nails"):         United Kingdom       291         Germany       832         Austria-Hungary       182         Turkey       178         Other Foreign Countries       143         Total       1,626         Hides and Skins:       10         United Kingdom       70	British Poesessions France Austria-Hungary Turkey Other Foreign Countries Total  Machinery (including parts): United Kingdom		2,752 571 451 226
France	France Austria-Hungary Turkey Other Foreign Countries  Total  Machinery (including parts): United Kingdom		2,752 571 451 226
Austria-Hungary	Turkey		451 226
Turkey	Other Foreign Countries  Total  Machinery (including parts): United Kingdom		
Total — 6,478  Hardware and Cutlery (**xe also "Nails"): United Kingdom — 291 Germany — 832 Austria-Hungary — 152 Turkey — 178 Other Foreign Countries — 143  Total — 1,626  Hides and Skins : United Kingdom — 70	Machinery (including parts): United Kingdom	_	6,227
Hardware and Cutlery (see also "Nails"): United Kingdom	parts): United Kingdom		
United Kingdom	parts): United Kingdom		
United Kingdom	United Kingdom		
Germany	Dominion of Canada		2,641 95
Turkey	France		1,904
Other Foreign Countries — 143  Total — 1,626  Hides and Skins: United Kingdom — 70	Greece Turkey	=	628 117
Hides and Skins: United Kingdom 70	Egypt	_	393
Hides and Skins: United Kingdom 70	Other Foreign Countries		244
United Kingdom — 70	Total	-	6,022
0 11 1 1 1 1 1 1 1 1 1 1 1 1 1 1 1 1 1	Nails, Iron :		
British India — 121	United Kingdom	_	8 603
Austria-Hungary — 640 Turkey — 193	Foreign Countries		
	Total	- 1	611
Total 1,024	Oil:		
	Olive:	Cuts. 8,148	10 851
Indigo: Okes. United Kingdom 578 406	Other Foreign Countries	526	12,834 761
India 181 118	Total	8,674	13,595
Italy 1,352 937 Austria-Hungary 947 656			
Other Foreign Countries 595 428	Petroleum :	Gallons.	
	Russia	45,360	972
Total 3,653 2,545	Egypt Turkey	274,505 21,966	8,004 742
	Total	341,831	9,718
Iron and Steel, Un- wrought:	Other:	· · · · · · · · · · · · · · · · · · ·	-
United Kingdom – 87	United Kingdom	-	332
Sweden — 1,465 Germany — 241	Foreign Countries		110
Belgium   1,071   Other Foreign Countries	Total	_	442
		-	<del>~~~~~</del>
Total — 3,250	Paper (see under "Sta-		



900

No. 12.—QUANTITIES and VALUE of PRINCIPAL ARTICLES (including Bullion and Specie) IMPORTED from VARIOUS COUNTRIES during the Year ended 31st December, 1903—continued.

ARTICLES, AND COUNTRIES WHENCE IMPORTED.	Quantities.	Value.	Articles, and Countries whence Imported.	Quantities.	Value.
Provisions (including Tinned Meat): United Kingdom Malta France Turkey Egypt Other Foreign Countries	=======================================	£ 2,152 187 464 635 216 299	Tea: United Kingdom Malta Ceylon Foreign Countries	Okes. 1,491 605 1,628 961 4,685	£ 212 56 258 132
Total		3,953	Tobacco: Unmanufactured (including		
Sacks: United Kingdom Egypt Other Foreign Countries	No. 22,643 40,268 1,830	1,087 1,044 63	"Tumbeki"): Greece Turkey Egypt Other Foreign Countries	Okes. 89,338 70,530 14,695 444	7,517 7,347 735 44
Total	64,741	2,194	Total	175,007	15,643
Silk Manufactures: United Kingdom France Austria-Hungary Italy Turkey Other Foreign Countries	= = = = = = = = = = = = = = = = = = = =	444 705 465 563 650 79	Manufactured (including Cigars, Cigarettes, and Sauft): United Kingdom British Possessions Foreign Countries Total	=	131 138 50 319
Total	_	2,916	Wine: United Kingdom Malta	Gallons. 871 88	528 26
Soap: United Kingdom Malta Greece Turkey Other Foreign Countries	Cwts. 252 14 2,778 5,231 139	388 27 2,834 6,332 210	Foreign Countries  Total  Wood and Timber:	1,081	601
Total	8,417	9,791	Planks, Boards, Logs, Sc. (including Firewood): United Kingdom Russia	_	3 1,566
Spirits of all kinds: United Kingdom Malta Foreign Countries	Gallons. 1,219 8 87	622 3 36	Austria-Hungary Turkey Egypt Roumania Total	=	739 9,096 334 696
Total	1,314	661	10011		12,101
Stationery and Paper (a) (except Cigarette Paper): United Kingdom Matta France Austria-Hungary Turkey Other Foreign Countries		446 13 484 1,535 339 692	Woollon Manufactures: United Kingdom Malta Belgium Germany France Austria-Hungary Greeco Turkey Other Foreign Countries	- - - - -	3,530 1 526 1,572 1,606 2,332 916 1,385 813
Total	_	3,509	Total		12,631
Stores:  Government and Military: United Kingdom British Possessions Austria-Hungary Turkay Egypt Other Foreign Countries	-	14,493 25 755 459 928 133	Bullion and Specie: Bullion: Silver: United Kingdom Foreign Countries Tetal	Okes. 63 12 75	297 56 343
Total Sugar:	_	16,788	Specie: Turkey Egypt	= [	17,561 13,817
Refined: United Kingdom Malta	Cwts. 48 50	39 36	Other Foreign Countries  Total		32,139
Austria Hungary Other Foreign Countries Total	19,506 914 20,513	11,546 481 12,102	TOTAL VALUE OF ALL ARTICLES IMPORTED (INCLUDING BULLION AND SPECIE)	£386,	661

Note.—An oke = 2.8 lbs. (avoirdupois).
(a) Inclusive of playing cards and all paper goods.

21405-1

2 E 3

No. 13.—QUANTITIES and VALUE of PRINCIPAL ARTICLES of DOMESTIC PRODUCE EXPORTED to VARIOUS COUNTRIES during the Year ended 31st December, 1903.

ARTICLES, AND COUNTRIES TO WHICH EXPORTED.	Quantities.	Value.	ARTICLES, AND COUNTRIES TO WHICH EXPORTED.	Quantities.	Value,
Aniseed: France Turkey Egypt	Cwts. 1,471 191 740	£ 1,023 135 537	Grain—cont.  Wheat: United Kingdom Greece Turkey	Bushels, 108,015 1,184 32,916	£ 14,387 170 4,229
Total	2,402	1,695	Egypt Other Foreign Countries	5,949 201	770 28
Carobs: (a) United Kingdom Franco Italy Egypt Other Foreign Countries "Sea"	Tons. 14,145 3,626 1,034 2,927 36	52,177 12,936 3,532 11,555 148	Total  Gypsum : Turkey Egypt Total	148,265 Tons. 210 10,139 10,319	19,584 116 5,803
Total	21,769	80,351	Total	10,313	5,919
Cheese: United Kingdom Turkey Egypt Other Foreign Countries "Sea"	Crots.  2,077 1,248 10 2	2,681 2,297 18 4	Hides and Skins: Germany France Austria-Hungary United States Other Foreign Countries Total	= = = = = = = = = = = = = = = = = = = =	3,025 508 4,771 4,680 43
Total	3,342	5,009	Linseed :	Cwts,	
Cotton, Raw: France	Crets. 437 1,570 102	814 3,083 224	United Kingdom Egypt Other Foreign Countries	5,253 2,422 175	2,394 1,002 79
Total	2,109	4,151	Total	7,850	3,475
Fruit:  Raisins: United Kingdom Holland Austria-Hungary Roumania Turkey Egypt Other Foreign Countries	/ vets. 395 4,297 34,584 8,640 1,971 1,875 1,219	154 1,767 13,936 3,736 817 736 596	Live Stock:  Donkeys: British India Turkey Other Foreign Countries  Total	No. 20 1,443 157 1,620	280 3,150 656 4,086
Total	52,981	21,772	Greece Turkey Egypt	24 466 603	240 2,125 5,831
All other kinds: United Kingdom Austria-Hungary	=	237 1,180	Total ,	1,093	8,196
Turkey Egypt Other Foreign Countries "Sea"	= =	1,245 11,720 248 1	Oxen: Turkey Egypt	No. 6 537	2,897
Total *	-	14,631	Total	543	2,906
Grain:  Barley: United Kingdom British Possessions France Spain Turkey	Bushels. 757,705 1,142 14,203 102,270 110,165	56,027 84 1,026 7,344 7,321	Sheep: Turkey Egypt "Sea" Total	No. 23 13,671 42 13,786	7,643 20 7,672
Egypt Other Foreign Countries	442,171 9,416	29,596 675			
Total	1,437,072	102,073	Silk Cocoons: France Turkey	Okes. 38,311 103	18,158 35
Oats: France Italy Other Foreign Countries	Bushels, 28,970 33,050	1,526 1,821	Total	38,414	18,193
Total	65,771	3,591	Cocoon Waste: France	Okes. 867	11

⁽a) The pods of the carob tree, largely used for cattle-food.

No. 13.—QUANTITIES and VALUE of PRINCIPAL ARTICLES of DOMESTIC PRODUCE EXPORTED to VARIOUS COUNTRIES during the Year ended 31st December, 1903—continued.

ARTICLES, AND COUNTRIES TO WHICH EXPORTED.	Quantities.	Value.	ARTICLES, AND COUNTRIES TO WHICH EXPORTED.	Quantities.	Value.
Spirits of all kinds: United Kingdom Turkey Egypt Other Foreign Countries "Sea" Total	Gallons. 6,869 26,927 3,410 114 2	£ 860 1,753 223 6 1	Wine—cont. All other kinds: United Kingdom Malta Turkey Egypt Other Foreign Countries "Sea"	Gallons.  14,546 17 101,825 514,719 635 301	£ 488 3 2,930 15,081 24 11
Vegetables: Turkey Egypt "Sea" Total		1,086 2,085 13 3,184	Total	635,043	18,537
Wine:  Cosmandaria:  United Kingdom  Malta  Italy	Gallons. 52 11 9,082 13,660	9 1 518 815	Wool (Haw): France Austria-Hungary Other Foreign Countries Total	Civis. 3,289 571 248	5,192 1,241 377
Austria-Hungary Turkey Egypt Other Foreign Countries "Sea" Total	2,103 4,803 2,082 41 31,834	2,012	TOTAL VALUE OF ALL AUTICLES OF DOMESTIC PRODUCE EXPORTED	1,108 £36	6,810 8,097

Note.—The oke = 2.8 lbs. (avoirdupois).

No. 14.—RATES and AMOUNT of CUSTOMS DUTIES LEVIED upon PRINCIPAL DUTIABLE ARTICLES IMPORTED during the Year ended 31st December, 1903.

PRINCIPAL DUTIABLE ARTICLES.	RATES OF DUTY LEVIED DURING THE YEAR 1903. (a)	AMOUNT RECEIVED
IMPORT DUTIES.		
Ammunition:  Gunpowder per Oke Shot	103 <i>d.</i> 1 <i>d.</i> 20%	£ 240 85 34
Beer : In Wood per Gall. In Bottle per Doz. Qt	2d. 6d.	145 68
Butter and Butter substitutes per Oke	13d. (b)	500
Coffee, Raw per 100 Oke	16r.	1,178
Cotton Yarns and Thread: Single, unbleached, Nos. 4 to 24 " Bleached " Twisted, unbleached and bleached " Dyed " Other ad ral.	11s, to 12s. 93d. 16s. 15s. to 18s. 6d. 16s. to 18s. 10%	1,294
Cotton Piece Gooda: Grey or unbleached (Kassarsiz), cotton sheetings, linings, drills, T. cloths, domestics—known as American bezi, dimi bezi—Tcharshafliq and Asdarliq per 100 Oke. White or bleached (Kassarli), cotton sheetings, drills, T. cloths, domestics—known as American bezi, Tcharshafliq bezi Shirtings and Madapolams, highly dressed and finished with stiffening material Shirtings and Madapolams, not dressed or finished with stiffening material, or but slightly so dressed Muslins, known as Kaba Tulbent, Tanjib and Tenzif All other manufactures of cotton	$13s, 1\frac{1}{3}d,$ $16s, 10\frac{3}{3}d,$ $14s, 9\frac{1}{3}d,$ $1l, 1s,$ $1l, 6s, 8d,$ $10^{9}/_{0}$	2,637

Note.—The oke (weight) == 2.8 lbs.

(a) Articles used in the building and fitting up of churches and mosques, and vestments and other articles necessarily used for religious services, are free of duty.

(b) Fine qualities, in tins, 10% ad ral.

No. 14.—RATES and AMOUNT of CUSTOMS DUTIES LEVIED upon PRINCIPAL DUTIABLE ARTICLES IMPORTED during the Year ended 31st December, 1903—continued.

Princip.	AL DUTIAN	LE AR	TICLES	·.		RATES OF DUTY LEVIED DURING THE YEAR 1903. (a)	AMOUNT RECEIVED.
Імрої	r Duties	conti	nued.				£
Earthen and Glass Wares							
	pe	er case i	not exce	cding .	10 Okes net ver 100	ls. 5\d. to 2s., according to size.	
		•••	•••		er 20 Okes	17.d.	} 412
Other (except Bricks a	nd Tiles)	•••	•••	'	ad ral.	1-73 d. 10 %	
Fish, Dried and Pickled		•••	•••	pe	r 100 Okes	4z.	258
Grain:							
Rice			•••	•••	per Ton	17s,	780
Haberdashery and Millin	ery	•••			ad ral.	10%	615
Iron and Steel, and Mar and Cutlery: (b)	ufactures	thereof	î, incl	iding	Hardware		1
Iron Bars, Rods, &c.		***	•••	•••	per Ton	13s. 6d.	233
" Nailá …	•••	***	***		r 100 <i>Okes</i>	2s. 21d.	ij
" Piping	•••	***	•••	•••	11	Wrought, 2s. 23d.; Cast, 1s. 94d.	561
Steel		•••	***	•••		3a, 12d"	lf
Other	*** ***	•••	***	•••	ad ral.	107/4	J
Leather, wrought and un	wrought	•••	•••		97	10°/, (Sole Leather, 24d. per Oke).	1,374
Oile:							
Petroleum (in cases (7 gallons) net weigh		eding		ca }	per Casa	1z.	2,357
Petroleum (in other ca		(slerre	***		per Gall.	2d.	J 2007
Olive ,		•••	•••	pc	r 100 Okes	6s. 23d.	1,079
0.1	*** ***	•••	***	•••	11	4x, 5\d, 2l.	23 77
			•••	•••	"		
Provisions, including Tin	ned Meats,	kc.	•••	***	ad ral.	10"/"	396
Silk Manufactures		•••	•••	•••	11	10"/_	292
Soap : Perfumed and Toilet							
444	••• •••	•••	***	***	per Oke	$\frac{2d}{1\frac{1}{2}d}$ .	} 1,875
	•••	•••	•••		"		•
Spirits of all kinds	•••	***	***	•••	per Gall.	бг. (c)	396
Sugar:							
	•••	•••	***	-	- 100 Ožes	5s. 4d.	2,072
Other	•••	•••	• •	•••	••	5x, 103d,	114
Tobacco: (d)							
Unmanufactured			***	•••	per Oka	6d.	3,249
Tumbeki (Persian To	nucca)	•••	***	•••	11	1z. 4d.	1,650
Manufactured:							
Cigarettes and Snuff		•••	•••	•••	", 00	54.	78
Cigars Other		• •	***	•••	per 100 per Oke	2s, 6d, 3s,	56 86
		•••	***	•••	Tre out	J	20
Wood and Timber : Planks, Boards, Beams,	Logs, &c.	•••	•••	•••	ad ral.	10%	1,229
Woollen Manufactures		¥.	***	•••	"	10%.	1,269
Pomer	1 MOHUM 41	. Desmi	Dyan	upn ^		IOLES THUMBUR	93.114
TOTAL ?	10 TRUUKS	LUTY	RECE	CED Q	n all ant	icles Imported	37,114
						1	Ť

Note.—The oke (weight) = 2.8 lbs.

(a) Articles used in the building and fitting up of churches and it psques, and vestments and other articles necessarily used for religious services, are free of duty.

(b) Machinery, anchors, and chains (saips') and agricultural implements, free.

(c) Irrespective of strength.

(d) If imported in packages weighing less than 20 okes net, and through the Parcels Post, an additional duty of 6d. per oke is charged, but if not imported through the Parcels Post 1s. per oke, and then only by special permit of the liigh Commissioner.

No. 15.—RATES of CUSTOMS DUTIES LEVIED upon all DUTIABLE ARTICLES EXPORTED during the Year ended 31st December, 1903.

		Δ	RTICL	es.		RATES OF DUTY LEVIED. (a)	AMOUNT RECEIVED.		
		Exro	ort Du	TIES.					
Anisced				•••	••	per	100 Okcs	3s. 8d.	ו
Carobs: at Ports	of the	Distr	icts of-						
Nicosia Larnaca	•••		•••	::: }				<b>}</b> 1≠.	
Limassol Famagusta Paphos	•••	•••		{	per	r Cantar of 175 Lhs.	175 Lbs.	1034.	
Kyronia	•••	• •		::: }				11	
Cotton		•••	•••		•••	per	100 Okcs	6x, 14d,	Cannot be stated.
Linscol	•••	•••	***	•••	••			24.	į l
Mavrokoko (Blac	k Seed	1)	***	•••	•••	•••		$9$ } $d$ .	
Raisins .	•••			***	•••	•••		1s, 1½d,	
Silk Cocoons	•••		***	•••	,	•••	per Oke	94.	
Wound Silk, and by hand loom	Silk	Manu	facture	ed other	rwisc	than { }	**	24.	IJ

The oke (weight) = 2.8 lbs.

Note.—Hoyalties of 4d, per ton on gypsum and 6d, per cubic yard on stone quarried on State Lands were also collected on the export of these articles.

(a) The above rates are stated to be tithe dues levied upon the exportation of the various articles and are in lieu of tithes and expert duties levied prior to the coming into operation of Law 22 of 1899.

No. 16.—NUMBER of DEPOSITORS in the GOVERNMENT SAVINGS BANK and AMOUNT standing to their CREDIT on 31st March of each of the Years 1903 and 1904.

	YRARS ENDED BIST MARCH.						NUMBER OF DEPOSITORS AT END OF YEAR.	Amount Standing to Credit of Depositors at end of Year.	
1903							No. 30 49	£ 422 1,048	

Aote —The Savings Bank was opened on 1st January, 1903, under the provisions of Law XVI, of 1900. Interest at 24 per cent, is allowed on deposits of each complete pound for each complete month.

No. 17.—ESTIMATED NUMBER of LETTERS, &c., DEALT WITH in each of the Years ended 31st March, 1902, 1903, and 1904.

DELIVERY.	EARS ENDED LETTERS AND 1ST MARCH. POST CARDS.	l'arckis.	Newspapers and other Articles.
External (from and to places   19	No. 350,069 360,874 407,050	No. 4,178 4,297 5,278 5,622 6,306 8,478	No. 104,893 104,149 108,653 207,465 193,430 221,307
TOTAL 19	634,667 695,994 794,797	9,800 10,603 13,756	312,358 299,579 329,960

Notes.—There were 26 Post Offices open in Cyprus on 31st March, 1902, and 32 on 31st March, 1903 and 1904.

The length of Telegraph Lines in operation in Cyprus at the end of each of the years 1901, 1902, and 1903 was 237 miles.

No. 18.—Amount of Money Order Transactions in each of the Years ended 31st March, 1902, 1903, and 1904.

	YEARS ENDED	AMOUNT OF MONEY ORDERS.		
Transactions.	31ST MARCH.	Issued.	Paid,	
Internal	1904	£ 27,589 28,570 25,677 5,377	£ 27,605 29,513 25,717 1,342	
External (from and to places abroad)	1901	5,318 7,187	1,342 6,705 7,813	
TOTAL	{   1902	32,966 33,888 32,864	32,147 35,218 33,530	

Note.-There were 8 Money Order Offices open in Cyprus on 31st March, 1902, 1903, and 1904.

RAILWAYS.—A light railway from Famagusta to Nicosia, and thence across the island, was in course of construction in 1903-4.

No. 19.—Approximate Quantities of various Kinds of Agricultural Produce raised in each of the Years ended 31st March, 1902, 1903, and 1904.

								QUANTITY PRODUCES	D.			
			Cnor.				1902.	1903.	1901.			
<del></del>							Years ended 31st March.					
Wheat			•••	***		Kilės	1,265,126	869,629	2,401,361			
Barley	•••	•••				,,	1,662,993	1,332,210	3,847,988			
Vetches	•••				•••	••• ••	175,988	78,297	154,013			
Oats	•••	•••	•••		•••	,,	224,469	224,535	466,138			
Cotton	•••	•••	•••		•••	Okes	277,990	139,526	118,035			
Sesame	**•		•••		**		163,800	76,731	56,203			
Olives	•••	•••			•••	"	2,084,500	1,129,560	2,186,650			
Grapes	•••	•••	•••	•••		"	26,984,000	22,103,990	21,409,720			
Carobs	•••		•••		•••	Cantars	210,746	136,729	94,895			

.Note,—No reliable information can be given as to acreage of land under the various crops. The kilé—a bushel; the oke—2.8 lbs. (avolrdupols); the cantar (of carebs) = 180 okes.

No. 20.—Number of each kind of Live Stock in each of the Years ended 31st March, 1902, 1903, and 1904.

YEARS	ENDI	ED Blat	МАН	icii.	Horses, Mules, and Donkeys.	HORNED CATTLE.	Sheep, (4)	Goats. (a)	Camels.
1902			•••		No. 68,637	No. 51,404	No. 268,146	No. 266,556	No. 1,602
1903	•••	••	•••		55,267	45,031	235,993	252,213	1,223
1904		•••		•••	56,456	49,367	229,768	247,965	1,142

(a) The number of one year old and upwards counted for tax. It is estimated that 30°; may be added for the number under that age.

No. 21.—AVERAGE PRICES of VARIOUS ARTICLES in the District of NICOSIA in each of the Years ended 31st March, 1902, 1903, and 1904.

									Avera	GE ]	PRICES.			
			1902.				1903.			1901.				
	Years ended 31st March.													
Wheaten Bread				••	per oke	£	4. ()	d. 23	. £		d. 21	£ U	¢. 0	d. 2}
Horned Cattle	•••		••,	p	er head	6	0	0	; 6	0	0	6	0	0
Horses	•••		•••	•••	:	7	0	0	7	0	Ú	7	0	0
Sheep	•••		•••		; ,,	0	6	0	0	6	0	0	6	0
Goats	•••	•••	•••		,,	O	8	0	Ú	8	0	0	8	0
Mules	•••	•••	•••	•••	,,	12	0	0	12	0	0	12	0	U
Swine	•••		•••		,,	2	0	0	2	0	0	2	0	0
Milk	•••	•••	•••		per oke	0	o	25	0	0	21	0	0	23
Butter, Fresh	•••	•••	•••		, 1	0	2	2	0	2	2	0	2	2
Cheese, Native	•••	•••	•••		,,	O	1	0	1 0	1	0	O	1	θ
Beef	•••		•••		,,	0	1	0	0	1	0	0	1	0
Mutton	•••		•••		,,	0	1	0	0	1	U	0	ı	0
Pork	•••		•••			0	1	0	0	1	0	0	1	0
Rico	•••	•••	•••			0	0	4	0	0	4	0	0	4
Coffee	•••	•••		•••	,,	0	1	51	0	1	<i>L</i> }	0	1	61
Tea	•••	•••	•••	•••	per lb.	0	2	6	. 0	2	6		2	6
Sugar	•••				per oka	0	0	53	Q	0	54	0	0	51
Salt	•••		•		,	0		11	0		11	Ü		11

Note.—The oke (weight) = 2.8 lbs. (avoirdupois). The oke (liquid measure) =  $1\frac{1}{2}$  quarts.

No. 22.—RATES of WAGES for VARIOUS DESCRIPTIONS of LABOUR during the Year ended 31st March, 1904.

D	KBCR	KOITTI	or I	AHOUR.			RATES OF WAGES.						
Prædial .	- 	•••	•••	Per	Annu Day	m (a) (b)	2l. to 20l.  4d. to 1s. 4d.  In the nature houses the domestic servants, chiefly female,						
Domestic	***	•••	•••		•••	•••	generally clothed, housed, and fed, receiving wages varying fr 10s, to 61, per annum. In some cases payment is made to m servants, reaching 10t, per annum. In fureign households, servants are usually housed and fed, and paid wages as high, in some cases, as 4t, per month. Men chiefly employed.						
Trades : Masons	•••	•••		•••	Per	Day	93d. to 3s.						
Boot and	Shoe	Makers	•••	•••			6d. " 4s.						
Carpenter	3	•••	•••	•••	**	,	63d. " Is.						
Smith	•••	•••	•••	•••	•	•	23d. " 3s.						
811k Wind	lera (	·)	•••	•••	91	,	Cd. ,, 1s. 6d.						

⁽a) The money wages vary according as the labourer receives or not food or food and clothing.
(b) The money wages vary according as the labourer is fed or not. Somewhat higher rates were paid during harvest.
(c) The winding machines at Papho are generally worked as follows: —The owners get 3s, 4d, to 4s, per oke of silk wound, and either their families turn the wheels or women are employed at 6d, to 8d, per day. As much as an oke and a half of silk can be wound on each wheel per day. The winders pay all costs, fuel, &c

\$10 876 [N]

No. 23.—Abstract of Meteorological Observations taken at Nicosia (493 feet above sea-level) in each of the Years 1902 and 1903.

Монтия.			Темрекати	RE OF TH	Mean		RAINFALL.				
			1902.			1903.	-	Humidity.		MAINFALL.	
		Absolute Maximum.	A bsolute Minimum.	Mean.	Absolute Maxivaum.	Absolute Minimum.	Mean.	1902.	1903.	1902.	1903.
January		Deg. Fah. 66.2	Deg. Fah. 30.5	Deg. Fah. 49.7	Deg. Fah. 67·0	Deg. Fah. 28:0	Deg. Fah. 47:0	Per Cent. 73·7	Per Cent. 81.5	Inches. 1.91	Inches. 0.81
February		76.2	30.2	55.4	67:5	32.0	49.8	76·0	80.3	0.60	2.01
March	•••	76.0	33.0	56-3	78·5	34.2	54.3	73.7	77:4	1.86	1.09
April	•••	85.0	40.5	64.2	87.0	38.0	63.0	65•9	68.2	0.80	0.22
May		98.0	47.0	71:3	109.5	45.0	72.5	55•8	53.7	0.00	0.22
June		103:5	53.0	76-9	98.2	53.0	75.3	59·1	60.3	0.00	0.71
July		103-8	60.0	81.0	103.2	59.0	81.0	64.7	55.3	0.69	0.00
August		104.5	å8•5	83.3	103.5	57.0	82.6	56.7	54.9	0.00	0.06
September		105.5	45.0	78·9	101.0	48.5	76.5	<b>52</b> ∙9	54.6	0.00	0.00
October		99-0	48.0	71.7	91.5	45.0	68·1	62.7	65.3	2.13	0.43
November	•••	78∙0	43.0	60.2	79·C	35.0	57.2	78.8	74.8	3.30	1.41
December		69•5	34.0	51.3	71.0	37.5	53·1	81.2	81.8	1.61	3·7 <b>7</b>
FOR THE YE	AR	105.5	30.2	66.7	109.5	28.0	65.1	66.7	67:3	12.90	10.73