STATISTICAL TABLES

RELATING TO

BRITISH

SELF-GOVERNING DOMINIONS,

CROWN COLONIES, POSSESSIONS.

AND

PROTECTORATES.

PART XXXIII.

1908.

Presented to both Houses of Parliament by Command of His Majesty.



PRINTED FOR HIS MAJESTY'S STATIONERY OFFICE, By DARLING & SON, LTD., 34-40, BACON STREET, E.

And to be purchased, either directly or through any Bookseller, from WYMAN AND SONS, LTD., FETTER LANE, E.C., and 32, ABINGBON STREET, WESTMINSTER, S.W.; or OLIVER & BOYD, TWEEDDALE COURT, EDINBURGH; or E. PONSONBY, LTD., 116, GRAFTON STREET, DUBLIN.

1910.

[Cd. 5295.] Price 6s. 4d.

COLONIAL STATISTICS, 1908.

NOTE.—The present Volume contains detailed statistics for the year 1908 relating to Population, Commerce, Agriculture, Mineral Production, &c. of the various British Self-Governing Dominions, Crown Colonies, Possessions, and Protectorates, together with Summary comparisons for the years 1906 to 1908. The Tables have been compiled, except in a few cases, from the official statistical publications issued by the Governments concerned. Where other sources of information have been utilised, the source is specified at the head of the Tables.

A list of the new matter, included in this issue for the first time, will be found on p. xix.

A Summary of recent Colonial Statistics, and comparative information extending over a period of 15 years, will be found in

- (1) The "Statistical Abstract for the British Empire," and
- (2) The "Statistical Abstract for the several British Self-Governing Dominions, Crown Colonies, Possessions, and Protectorates," both of which are annually issued by the Board of Trade.

COLONIAL STATISTICS, 1908.

INDEX.

ALPHABETICAL LIST OF THE BRITISH SELF-GOVERNING DOMINIONS, CROWN COLONIES, POSSESSIONS, AND PROTECTORATES INCLUDED IN THIS VOLUME.

Colony, &c.	Page of Contents.	Pages of Volume.	Colony, &c.	Page of Contents.	Pages of Volume.
ANTIGUA (see under Leeward Islands).			MAURITIUS	iv	96-113
AUSTRALIA, COMMONWEALTH OF	iv	133-209	MON'TSERRAT (see under "Leeward Islands").		
ванамая	viii	657-567	NATAL (including Zululand)	v	270-281
BARBADOS	ix	614-628	NEGRI SEMBILAN (see under "Federated Malay States").	}	
BASUTOLAND	νi	293-295	NEWFOUNDLAND	viii	540-556
BECHUANALAND PROTECTORATE.	vi	301-302	NEW ZEALAND, DOMINION OF	v	214-252
BERMUDA	ix	674-684	NIGERIA: PROTECTORATE OF NORTHERN	vii	410-413
BORNEO, STATE OF NORTH	xi	761-764	NIGERIA.	VII .	410-413
BRITISH EAST AFRICA PROTECTORATE.	vii	384-394	SOUTHERN NIGERIA	vii	414-427
BRITISH GUIANA	x	697-712	NYASALAND PROTECTORATE	vi	367-374
BRITISH HONDURAS	ix	685-696	ORANGE RIVER COLONY	vi	296-300
BRITISH SOLOMON ISLANDS PROTECTORATE.	xi	771-772	PAHANG (see under "FEDERATED MALAY STATES"). PAPUA, TERRITORY OF	▼	210-213
BRITISH SOUTH AFRICA (see also under the several British South African Colonies, &c.). BRITISH SOUTH AFRICA COM- PANY'S TERRITORY (see under	vi	321-366	PENANG (see under "STRAITS SET- TLEMENTS"). PERAK (see under "FEDERATED MALAY STATES"). RHODESIA (BRITISH SOUTH AFRICA	19	315-320
"RHODESIA"). CANADA, DOMINION OF	viii	465-539	COMPANY'S TERRITORY). ST. CHRISTOPHER-NEVIS (see under	" -	310-320
CAPE OF GOOD HOPE	v	282-292	"LEEWARD ISLANDS"). ST. HELENA	vii	408-400
CEYLON	iv	76-95	ST. LUCIA	ix	593-603
CYPRUS	x	732-748	ST. VINCENT	ix	601-613
DOMINICA (see under " LEEWARD			SARAWÁK, TERRITORY OF	xi	765-770
ISLANDS"). FALKLAND ISLANDS	v	262-269	SELANGOR (see under "Federated		
FEDERATED MALAY STATES	xi	749-760	Maday States"). SEYOHELLES	iy	114-124
(PERAK, SELANGOR, NEGRI SEMBI- LAN, and PAHANG).			SIERRA LEONE	vii	441-458
7IJI	v	253-261	SINGAPORE (see under "STRAITS	1	
GAMBIA	viii	454-464	SETTLEMENTS"). SOMALILAND PROTECTORATE	vii	395-402
GIBRALTAR	x	713-721	SOUTHERN NIGERIA (me under		
GILBERT AND ELLIGE ISLANDS PROTECTORATE.	xi.	778-774	"NIGERIA"). STRAITS SETTLEMENTS (including LABUAN).	17	1-76
GOLD COAST	vii	428-440	swazitand	vi	313-314
GRENADA	ix	629-639	TOBAGO (see under "Trinidad").		
HONG KONG	iv	125-132	TONGA OR FRIENDLY ISLANDS	xi	775-778
JAMAICA	vili	577-592	TRANSVAAL	vi	303-312
LABUAN (see under "STRAITS SETTLE-			TRINIDAD and TOBAGO	ix	658-678
MENTS"). LEEWARD ISLANDS (VIRGIN	ix	640-657	TURK'S and CAICOS ISLANDS	viii	568-576
ISLANDS, ST. CHRISTOPHER-NEVIS, ANTIGUA, MONTSERRAT and			UGANDA PROTECTORATE	vii	375-383
DOMINICA). MALACOA (see under "STRAITS SET-			VIRGIN ISLANDS (see under "LEE-	•	
TLEMENTS). MALTA (including Gozo and COMINO)	x	722-781	WARD ISLANDS"). ZANZIBAR PROTECTORATE	χi	779-784

Note.—Statistical information regarding the finance, trade and commerce, &c., of British India is obtainable in summary form for a series of years, from the "Statistical Abstract relating to British India," which is published annually by the India Office, whilst detailed statistics are procurable from various official publications issued by the Gevernment of India.

Certain summarised particulars for British India are also given in the "Statistical Abstract for the British Self-Governing Dominions, &c.," and in the "Statistical Abstract for the British Empire"—both of which publications are issued annually by the Board of Trade.

(16189-43.) Wt. 408-3598. 1125. 11/10. D&S. G. 36. Soh. 5.

CONTENTS.

FRAITS SÉITLEMENTS (includi Labùan) :	пŖ	_	SEYCHELLES—cont. Page.
A an rame mana		Page.	CUSTOMS DUTIES 122
AGRICULTURE	•••	75	DEBT, PUBLIC 116 EDUCATION 114
AREA BIRTHS AND DEATHS	•••	$\frac{1}{2}$	
A	•••	3	710 101
O	•••	70	IMMIGRATION AND EMIGRATION 114
	•••	4	IMPORTS 118-119
	•••	2	LIVE STOCK 124
7		3, 4	POPULATION 114
EXPENDITURE EXPORTS	•••	13-15, 42	POST OFFICE 123
Immigration and Emigration	•••	2, 12	Marrie Lin Dogmer
IMPORTS	•••	13-16	GRDERS 123
Live Stock	***	73	PRICES 124
Manufactories, &c	•••	74	REVENUE 115
MUNICIPAL FINANCE	•••	5	SAVINGS BANK 122
POPULATION	•••	ĭ	SHIPPING 116-11
Post Office	•••	71-72	Telegraphs and Telephones 124
" " MONEY AND POSTA			WAGES 124
" ORDERS		72	
PRICES	•••	75	
RAILWAYS (GOVERNMENT)		73	
REVENUE	***	3, 4	•
SAVINGS BANKS		71	HONG KONG:
Shipping	•••	6-12	
TELEGRAPHS AND TELEPHONES	•••	71, 72	AGRICULTURE 131
WAGES	•••	75	AREA 125
			BIRTHS AND DEATHS 125
			ORIME 126
EÝLON :			DEBT, PUBLIC 127
			EDUCATION 126
AGRICULTURE		95	EXPENDITURE : 127
AREA	•63	76	EXPORTS OF OPIUM 130
BIRTHS, DEATHS, AND MARBIAGE		76	IMPORTS ,, ,, 130
CRIME	•••	77	LIVE STOCK 132
CUSTOMS DUTIES	•••	92	POPULATION 125
DEBT, PUBLIC	•••	79	POST OFFICE 131,
EDUCATION	***	77	" " Money Orders 181
EXPENDITURE	•••	78	PRICES MONEY ORDERS 131
EXPORTS	***	82-83, 89	REVENUE 127
Immigration and Emigration	•••	77	Shipping 128-13
IMPORTS	***	82-84	WAGES 132
LIVE STOOK	•••	95	
POPULATION	•••	76	
POST OFFICE	•••	98	
" " Money Orders	•••	94	
Priors "	***	95	COMMONWEALTH OF AUSTRALIA:
RAILWAYS (GOVERNMENT)	•••	94	
REVENUE	•••	78	AGRICULTURE 200-20
SAVINGS BANKS	•••	98	AREA 133
Shipping	•••	79-82	BANKRUPTOY 138
TELEGRAPHS AND TELEPHONES	***	94	BANKS 192
WAGE3	•••	95 -	Births, Deaths, and Marriages 133
			BOUNTIES 190
			COINAGE 191
MAURITIUS:			ORIME 136-13
			CUSTOMS DUTIES 183
AGRICULTURE	•••	113	DEBT, PUBLIC 141
AREA	***	96	EDUCATION 135
BIETHS, DEATHS, AND MARRIAGE		96	EXCISE DUTIES 189
	•••	97	EXPENDITURE 138, 14
ORIME	4.67	109	" FROM LOANS 140-14
CUSTOMS DUTIES	•••	98	
Oustons Duties Dent, Public			Transformation to the Theorem Company 2014
OUNTONS DUTIES DEBT, PUBLIC EDUCATION	***	07 08	Immigration and Emigration 184
OUSTOMS DUTIES DEUT, PUBLIQ EDUCATION EXPENDITURE	***	97, 98	Immigration and Emigration 134 Imports 155-16
OUSTOMS DUTIES DEBT, PUBLIC EDUCATION EXPENDITURE EXPORTS	***	97, 98 101–103, 109	Immigration and Emigration 184 Imports 155-16 Land Granted, Sold, &c 199
OUSTOMS DUTIES DEBT, PUBLIC EDUCATION EXPENDITURE EXPORTS IMMIGRATION AND EMIGRATION	***	97, 98 101–103, 109 96	Immigration and Emigration 134 Imports 155-16 Land Granted, Sold, &c 199 Live Stock 201
CUSTOMS DUTIES DEBT, PERILIQ EDUCATION EXPENDITURE EXPORTS EMBIGRATION AND EMIGRATION IMPORTS	***	97, 98 101–103, 109 96 101–103	Immigration and Emigration 134 Imports 155-16 Land Granted, Sold, &c 199 Live Stock 201 Manufactories, Works, &c 202-20
CUSTOMS DUTIES DEUT, PUBLIC EDUCATION EXPENDITURE EXPORTS IMMIGRATION AND EMIGRATION IMPORTS LIVE STOCK	***	97, 98 101-103, 109 96 101-103 113	IMMIGRATION AND EMIGRATION
CUSTOMS DUTIES DEBT, PUBLIC	*** *** *** *** *** ***	97, 98 101-103, 109 96 101-103 113 99	Immigration and Emigration 134' 155-16 1
CUSTOMS DUTIES DEUT, PUBLIC EDUCATION EXPENDITURE EXPORTS IMMIGNATION AND EMIGRATION IMPORTS IAVE STOCK MUNICIPAL FINANCE POPULATION	700 000 000 000 000 000 000 000	97, 98 101-103, 109 96 101-103 113 99 96	Immigration and Emigration 134 155-16 15
CUSTOMS DUTIES DEBT, PUBLIC	7:0 000 000 000 000 000 000 000 000	97, 98 101-103, 109 96 101-103 113 99 96 111	Immigration and Emigration
CUSTOMS DUTIES DEBT, PUBLIC	700 000 000 000 000 000 000 000 000 000	97, 98 101-103, 109 96 101-103 113 99 96 1111	IMMIGRATION AND EMIGRATION 134
CUSTOMS DUTIES DEBT, PEDIAIO	*** *** *** *** *** *** *** *** ***	97, 98 101-103, 109 96 101-103 118 99 96 111 111	IMMIGRATION AND EMIGRATION 134 155-16 15
CUSTOMS DUTIES DEBT, POBLIC EDUCATION EXPENDITURE EXPORTS IMMIGHATION AND EMIGRATION IMPORTS INVESTORK MUNICIPAL FINANCE POPULATION POST OPPICE MONEY ORDERS PRICES RAILWAYS (GOVERNMENT)	700 000 000 000 000 000 000 000 000 000	97, 98 101-103, 109 96 101-103 118 99 96 111 111 111 113 112	IMMIGRATION AND EMIGRATION 134 1 155-16
CUSTOMS DUTIES DEBT, PEDIAIO	700 000 000 000 000 000 000 000 000 000	97, 98 101-103, 109 96 101-103 118 99 96 111 111 111 118 112 97, 98	IMMIGRATION AND EMIGRATION 134 1 155-16
CUSTOMS DUTIES DEBT, PEDIAIO	900 000 000 000 000 000 000 000 000 000	97, 98 101-103, 109 96 101-103 118 99 96 111 111 111 118 112 97, 98 111	IMMIGRATION AND EMIGRATION 134 154 155-16 155-16 154 155-16 155-16 156
CUSTOMS DUTIES DEBT, PUBLIQ	700 000 000 000 000 000 000 000 000 000	97, 98 101-103, 109 96 101-103 118 99 96 111 111 111 112 97, 98 111 99, 100	IMMIGRATION AND EMIGRATION 134' 155-16 1
CUSTOMS DUTIES DEBT, PEDIAIO	700 000 000 000 000 000 000 000 000 000	97, 98 101-103, 109 96 101-103 118 99 96 111 111 118 112 97, 98 111 99, 100	IMMIGRATION AND EMIGRATION 134
CUSTOMS DUTIES DEBT, PUBLIC BUIGATION EXPENDITURE EXPORTS IMMIGRATION AND EMIGRATION IMPORTS IMPORTS MUNICIPAL FINANCE POPULATION POST OPPICE PRICES RAILWAYS (GOVERNMENT) REVENUE SAVINGS BANK SHIPPING.	700 000 000 000 000 000 000 000 000 000	97, 98 101-103, 109 96 101-103 118 99 96 111 111 111 112 97, 98 111 99, 100	IMMIGRATION AND EMIGRATION 134 154 155-16 155-16 156 156 157
CUSTOMS DUTIES DEBT, PUBLIQ	700 000 000 000 000 000 000 000 000 000	97, 98 101-103, 109 96 101-103 118 99 96 111 111 118 112 97, 98 111 99, 100	IMMIGRATION AND EMIGRATION 134
CUSTOMS DUTIES DEBT, PEDIAIO	700 000 000 000 000 000 000 000 000 000	97, 98 101-103, 109 96 101-103 118 99 96 111 111 118 112 97, 98 111 99, 100	IMMIGRATION AND EMIGRATION
CUSTOMS DUTIES DEBT, PEDIAIO	700 000 000 000 000 000 000 000 000 000	97, 98 101-103, 109 96 101-103 118 99 96 111 111 118 112 97, 98 111 99, 100	IMMIGRATION AND EMIGRATION 134
CUSTOMS DUTIES DEBT, PUBLIQ	**** **** **** **** **** **** **** **** ****	97, 98 101-103, 109 96 101-103 118 99 96 111 111 111 112 97, 98 111 99, 100 112 113	IMMIGRATION AND EMIGRATION 134 IMMORTS
CUSTOMS DUTIES DEBT, PEDIAIO	**** *** *** *** *** *** *** *** *** *	07, 08 101-103, 109 96 101-103 118 99 96 111 111 118 112 97, 08 111 99, 100 112 118	IMMIGRATION AND EMIGRATION 134
OUSTOMS DUTIES DEBT, POBLIQ	**** *** *** *** *** *** *** *** *** *	07, 08 101-103, 109 96 101-103 118 96 111 111 118 112 97, 98 111 99, 100 112 118	IMMIGRATION AND EMIGRATION 134
CUSTOMS DUTIES DEBT, PEDIAIO	**** *** *** *** *** *** *** *** *** *	07, 08 101-103, 109 96 101-103 118 99 96 111 111 118 112 97, 08 111 99, 100 112 118	IMMIGRATION AND EMIGRATION 134

LAND, DOM IGULTURE A. KRUPTOY KRS THS, DEATH L MINING ME. TOMS DUTIE TOMS DUTIE TO, LOOAL BO CATION ENDITURE ORTS D MINING REGUBE BOAR IGRATION A ORTS NT STOOK CO IGIAL STAT: TO SALES, LM ES TOOK	SINION SI	MARR			Page, 218 210 212 211 210 211-212 218 210 213 210 211 218 210 211 211 211 211 211 211 211 211 211	IMPORTS
TOMS DUTIE T, PUBLIC T, PUBLIC T, PUBLIC TO MINING ORTS E STOCK ULATION T OFFICE ENUE TOFFICE ENUE TOFFICE ENUE TOFFICE ENUE THIS, DEATH: L MINING ME TOMS DUTIE TOMS TOUTIE TOUTIE TOMS TOUTIE TOUTI	S	MARR			212 211 210 211-212 218 211 218 210 213 210 211 249 214 217 244	POPULATION
T, PUBLIC. ENDITURE OD MINING ODETS E STOCK ULATION F OFFICE ENUE PPING LAND, DOM HIGULTURE LA LOGAL BO PUBLIC LOGATION LOGAT	INION	MARR	 		211 210 211-212 218 211 218 210 210 211 210 211	POST OFFICE " MONEY ORDERS " PRIOES " Nevenue SAVINGS BANK SHIPPING TELEGRAPHS WAGES NATAL (including ZULULAND): AGRIOULTURE AREA BANKS BIRTHS, DEATHS, AND MARRIAGES COAL MINING
ENDITURE ORTS ORT	INION	 	 		210 211-212 218 211 218 210 213 210 211 249 214 217 244	PRIOES
ORTS D MINING DETS E STOCK UIMTION F OFFICE ENUE PPING LAND, DOM HIGULTURE KRUPTOY KR KRUPTOY KR TOMS DUTIE TOMS TOUTIE TOUT	HNION S, AND SODIES CHOM L	MARR			211-212 218 211 218 210 213 210 211 211 249 214 217 244	REFENUE
D MINING ORTS E STOCK ULATION F OFFICE ENUE PPING LAND, DOM HOULTURE LA KRUPTOY KRUPTOY KRUPTOY KRUPTOY CHE L MINING ME TOMS DUTIE T, LOCAL BC PUBLIC COATION ENDITURE ORTS D MINING RROUB BOAH LIGRATION A ORTS ORTS TO STATE ORTS TO SALES, LI TO SALES, LI TO SALES, LI TO SALES, LI TO SALES, LO TO STATE ORTS TO SALES, LO TO SALES TO SAL	INION	MARR			218 211 218 210 210 211 210 211	REFENUE
DETS E STOCK ULATION F OFFICE ENUE FPING LAND, DOM HOULTURE A HOULTURE B HOUL	SINION L	MARR	 IAGES		211 218 210 213 210 211 211 249 214 217 244	SAVINGS BANK
E STOCK ULATION F OFFICE ENUE PPING LAND, DOM LICULTURE A. KRUPTOY KRS THS, DEATH L MINING MF TOMS DUTIE FT, LOCAL BO PUBLIO PORTS D MINING ENDITURE AND MINING ENDITURE ORTS D MINING ENDITURE ORTS D MINING ENDITURE ORTS TOM STOCK ORTS TOM SALES, LI TO SALES, LO TO SALES TO	INION	MARR	 		218 210 213 210 210 211 249 214 217 244	SHIPPING
ULATION F OFFICE ENUE PPING PPING HOULTURE IA KRUPTOY KES THS, DEATH I MINING ME TOMS DUTIE TO, LOCAL BO JOATION, ENDITURE ORTS JO MINING RROUB BOAH IJGRATION A ORTS TO STATE JOATES LOCAL JOAN JOATES LOCAL JOAN JOATES LOCAL JOAN JOAN JOAN JOAN JOAN JOAN JOAN JOAN	HNION HNION HNION HOS, AND HOS HOS HOS HOS	OF :			213 210 211 249 214 217 244	NATAL (including Zululand): Agridulture Area
LAND, DOM HOULTURE LA	INION	OF :			210 211 249 214 217 244	NATAL (including ZULULAND): AGRIOULTURE
ENUE LAND, DOM HOULTURE LA KRUPTOY KRE THS, DEATH: L MINING ME TOMS DUTIE OF LOCAL BO POLITO POL	INION	MARR	 IAGES		211 249 214 217 244	NATAL (including ZULULAND): AGRIOULTURE
LAND, DOM IGULTURE A. KRUPTOY KRS THS, DEATH L MINING ME. TOMS DUTIE TOMS DUTIE TO, LOOAL BO CATION ENDITURE ORTS D MINING REGUBE BOAR IGRATION A ORTS NT STOOK CO IGIAL STAT: TO SALES, LM ES TOOK	HNION s, AND sodies ROM L	MARR	 IAGES		249 214 217 244	AGRIOULTURE AREA BANKS BIRTHS, DEATHS, AND MARRIAGES COAL MINING
MOULTURE MERUPTOY KES THE, DEATE: L MINING ME TOMS DUTIE TOMS DUTIE TO, LOCAL BO PUBLIO CATION ENDITURE ORTS OMINING RROUB BOAH IGRATION A ORTS NT STOOK CO IGIGLAL STATI TO SALES, LA E STOOK	S DDIES	 	 IAGES		214 217 244	AGRIOULTURE AREA BANKS BIRTHS, DEATHS, AND MARRIAGES COAL MINING
MOULTURE MERUPTOY KES THE, DEATE: L MINING ME TOMS DUTIE TOMS DUTIE TO, LOCAL BO PUBLIO CATION ENDITURE ORTS OMINING RROUB BOAH IGRATION A ORTS NT STOOK CO IGIGLAL STATI TO SALES, LI E STOOK	S DDIES	 	 IAGES		214 217 244	AREA BANKS BIRTHS, DEATHS, AND MARRIAGES COAL MINING
KRUPTOY KRUPTOY KKB THS, DEATH L MINING ME. TOMS DUTIE OCATION ENDITURE ORTS LO MINING RROUB BOAN HIGRATION A ORTS TOM STOOK CO HIGHAL STATI TO SALES, IA TO SALES, IA E STOOK	S, AND SDIES ROM L	MARR	IAGES		214 217 244	Banks Births, Deaths, and Marriages Coal Mining
KRUPTOY KRUPTOY KKB THS, DEATH L MINING ME. TOMS DUTIE OCATION ENDITURE ORTS LO MINING RROUB BOAN HIGRATION A ORTS TOM STOOK CO HIGHAL STATI TO SALES, IA TO SALES, IA E STOOK	S, AND SDIES ROM L	MARR	IAGES		214 217 244	BIRTHS, DEATHS, AND MARRIAGES COAL MINING
KRUPTOY KES THE, DEATH L MINING ME TOMS DUTIE TO, LOCAL BO PUBLIC CATION ENDITURE " " " " " " " " " " " " " " " " " " "	S, AND SDDIES SCHOOL L	MARR	 IAGES		244	COAL MINING
INS ITHS, DEATH: ITHS, DEAT	S, AND S DDIES S ROM L	MARR	IAGES	•••		
THS, DEATH: L MINING METOMS DUTTE OF PUBLIO COATION COATI	S, AND S S DDIES ROM L ROM L	MARR	IAGES 	•••	~* · · · · · · · · · · · · · · · · · · ·	CDING 271
L MINING ME TOMS DUTIE TT, LOGAL BY PUBLIO COATION ENDITURE O'NTS D MINING RROUB BOAH IGRATION A ORTS TO STATE O'NT STOOK CO IGIAL STATI TO SALES, IA	SODIES ROM L		•••	•••	214	CUSTOMS DUTIES. (See under
ME TOMS DUTIE TT, LOGAL BO PUBLIO COATION ENDITURE ORTS D MINING RROUB BOAN HIGHATION A OGTS NT STOOK CO HIGHAL STATI TO SALES, IA E STOOK	S DDIES				250-251	"British South Africa.")
TOMS DUTIE TT, LOOAL BO PUBLIO CATION CENDITURE OBTS O MINING RROUB BOAI LIGRATION A OORTS NT STOOK CO LIGIAL STATI CO SALES, LA E STOOK	S DDIES ROM L				215-216	DEBT, MUNICIPAL
PUBLIO JOHN LENDITURE "" F ORTS D MINING REOUB BOAH IGRATION A ORTS NT STOCK CO IOIAL STATE OF SALES, IN E STOCK	ROM L	•••	•••	***	241	" Ривио
PUBLIO JOHN LENDITURE "" F ORTS D MINING REOUB BOAH IGRATION A ORTS NT STOCK CO IOIAL STATE OF SALES, IN E STOCK	ROM L	•••		•••	221	EDUCATION 27 EXPENDITURE 27 EXPORTS. (See under "British
PORTS D MINING REGUE BOAT HIGHATION A ORTS ORTS CO HIGHAT TO SALES, IN E STOOK	ROM L		•••	•••	219	EXPENDITURE 37
PORTS D MINING REGUE BOAT HIGHATION A ORTS ORTS CO HIGHAT TO SALES, IN E STOOK	ROM L	0.437"	***	•••	215	SOUTH AFRICA.")
D MINING REGUE BOAT HIGHATION A ORTS NT STOOK CO HIGHAL STATE RD SALES, IN E STOOK	DS		•••	•*•	217	GOLD MINING
D MINING REGUE BOAT HIGHATION A ORTS NT STOOK CO HIGHAL STATE RD SALES, IN E STOOK	DS	UANS		•••	218 226-227, 239	INMIGRATION AND EMIGRATION
RROUB BOAT GRATION A ORTS NT STOOK CO OGIAL STATE OF SALES, IN E STOOK	DS	•••			A	IMPORTS. (See under "BRITISH
iigration a obts nt Stook Co iqial Stat: id Sales, Li e Stook	NO 71.	•••		•••	220	SOUTH AFRICA.")
ORTS NT STOOK CO LOIAL STAT ID SALES, LI E STOOK	MI 1 M: 3 C	TCD LT		•••	214	LAND GRANTED, SOLD, &c
NT STOOK CO DIGIAL STATE OF SALES, LI E STOOK				•••	226-228	Live Stock
oidial Stat: Id Sales, Li e Stook	MPAN			•••	245	MANUFACTORIES, &c
id Sales, Li e Stook				•••	216	Mines
e Stock	iașes, l	kc.	•••	•••	248	Municipal Finance 27
		•••	•••	•••	249	POPULATION
SUFACTORIE	s, &c.	***	•••	•••	250	Post Office
TES	•••	•••	***	•••	250-251	, , Money Orders PRICES, ARTICLES OF CLOTHING
MÍOTLVP W	י עע	OTHER			010	PRICES, ARTICLES OF CLOTHING CONSUMPTION .
INANCE	***	•••		•••	219	RATINATO (COURDNAUM AND
AGE PENS	IONS	•••	•••	•••	247 214	", ", CONSUMPTION . RAILWAYS (GOVERNMENT AND PRIVATE)
TLATION	•••	•••	•••	•••	245-246	REVENUE 27
T OFFICE	 ONEV (iii Genen	•••	•••	246	SAVINGS RANK
CES " M	OMEX (ORDER	,a	•••	246 251	Shipping. (See under "British
CES	10000	 D N 14 "	 Vm 4		£U1	SOUTH AFRICA.")
LUTANU)	OVE	n n M E	A I A	1 ()	247	Telegraphs
'RIVATE) 'ENUE			•••	•••	217	Telephones
ings Banks	•••	•••	•••	•••	245	WAGES
PPING		***			221~225	
., VESSE	ls Rec	RISTER	ED, &c		225	
EGRAPHS AT	SD TE	LEPHO	NES	•,•		CAPE OF GOOD HOPE:
GES	•••	•••	•••	•••	202	Agriculture
•						AREA
						BANKRUPTOY
						BANKS
	•••	•••	•••	•••	260	BIRTHS, DEATHS, AND MARRIAGES
EA	***	***	•••	•••	253	COAL MINING
		MARR	HAGES	•••		Copper
		•••	• • •	•••		ORIGINA
		•••	•••	•••		Customs Duties. (See under
IT, PUBLIC	•••					"BRITISH SOUTH AFRICA.")
NOVETON	•••					Debt, Public
						DIAMOND MINING
TORAD	ND Eu	TGRAT	אסזי			EDUCATION
ORTS	****	····			256-257	EXPENDITURE EXPORTS. (See under "BRITISH
D GRANTEI	AND	SOLD		***	259	EXPORTS. (See under "British South Africa.")
					260	GOLD MINING
ULATION	•••		•••	•••	253	IMMIGRATION AND EMIGRATION
T OFFICE	•••	•••	•••	•••	258-259	IMPORTS. (See under "British
M	ONEY	ORDER	18	•••	259	SOUTH AFRICA. ')
ors "	•••	•••	•••	•••	260	LAND SALES, &c
venue	•••	•••		•••	254	Live Stock
INGS BANK	•••	•••		•••	258	MINES
PPING	•••	•••	•••	•••	255-256	MUNICIPAL AND OTHER LOCAL
LEGRAPHS A	nd Te	Hern	NES	***	259	Finance 28
exp	•••	***	•••	•••	261	POPULATION
						Doem Operator
						MONRY ORDERS
D-ISLAND	3:					POSTAL URDERS
D'IOMAND.	- •					PRIOES
		•••	•••	•••	262	RAILWAYS (GOVERNMENT AND PRI-
UTHS, DRATH	S. AND	MARI	RIAGES		262	VATE)
					263	Revenúe
TOME DUTIE	28					SAUTNOS RANKS
BT. PUBLIC	•••	•••	•••		000	Shipping, (See under "British
DCATION	•••		•••		262	South Africa.")
			•••	•••	268	Telegraphs
PORTS	•••				A 2	WAGES
• • • • •	/			•	,	W. 1
	WESSE EGRAPHS AN ISS AN	WESSELS REEGRAPHS AND TE JES	WESSELS REGISTER GERAPHS AND TELEPHO JES	WESSELS REGISTERED, &C EGRAPHS AND TELEPHONES JES MICULTURE TES, DEATHS, AND MARRIAGES ME TOMS DUTIES T, PUBLIO TORTON ENDITURE ORTS MONEY ORDERS WILATION "MONEY ORDERS OES "MONEY ORDERS OES "MONEY ORDERS OES "MONEY ORDERS OES "THOS DANK "PINGE LEGNAPHS AND TELEPHONES OES OES "THOS DANK "TOTHER "TOMS DUTIES TOMS DUTIES TOMS DUTIES TOMS DUTIES "TOMS DUTI	WESSELS REGISTERED, &c EGRAPHS AND TELEPHONES BORTS BORTED AND SOLD BORTED BORT	## VESSELS REGISTERED, &c

BASUTOLAND:		TRANSVAAL-cont.	D
Area	Page. 293	Population	Page. 303
CUSTOMS DUTIES, (See under	200	Post Office	307
"BRITISH SOUTH AFRICA,")	293	Money Orders	807 312
DERT, PUBLIC	293 293	PRIOES, ARTICLES OF CONSUMPTION PRODUCE	312
EXPENDITURE	293	" Live Stock	311
EXPORTS (See under "British South Africa.")		RAILWAYS REVENUE	308 305
IMPORTS. (See under "BRITISH		REVENUE SAVINGS BANK	306
SOUTH AFRICA.")	005	SILVER MINING	809
LIVE STOCK POPULATION	295 293	Telegraphs and Telephones Wages	307 312
POST OFFICE	294		
", ", MONEY ORDERS ", POSTAL NOTES	294 294	SWAZILAND:	
RAILWAYS	295	SWAZIDAND:	
Revenue	293	AREA	313
SAVINGS BANKS	294	CRIME	313
		"British South Africa.")	
ORANGE RIVER COLONY:		DEBT, PUBLIO EXPENDITURE 3	314 313-314
AGRICULTURE	299	EXPORTS. (See under "BRITISH	110-011
Area	296	SOUTH AFRICA.")	014
BIRTHS AND DEATHS COAL MINING	296 299	GOLD MINING IMPORTS. (See under "British	314
Crime	296	South Africa.")	
CUSTOMS DUTIES. (See under		MINES	314 313
"BPITISH SOUTH AFRICA.") DEBT. PUBLIC	297	Population Revenue 8	313 313-314
DIAMOND MINING	299		
EDUCATION EXPENDITURE	296 297	RHODESIA (BRITISH SOUTH AFRICA	
Exports. (See under "British	201	COMPANY'S TERRITORY):	
SOUTH AFRICA.") IMPORTS. (See under "BRITISH			319
SOUTH AFRICA.")		AGRICULTURE	315
LIVE STOOK	299	COAL MINING	319
MINES POPULATION	299 296	CRIME	316
Poem Oppier .	298	"British South Africa.")	
" " MONEY ORDERS	298 298	DIAMOND MINING EDUCATION	319 315
PRIOES, MARKET	300	EXPENDITURE	316
. " KETAIL	300	EXPORTS. (See · under "BRITISH SOUTH AFRICA.")	•
RAILWAYS	298 297	GOLD MINING	319
' SAVINGS BANKS '	297	Imports. (See under "British	*****
TELEGRAPHS AND TELEPHONES	298 300	SOUTH AFRICA.")	319
WAGES	300	LIVE STOCK MINES	319
WY's		POPULATION	315
BECHUANALAND PROTECTORATE:		POST OFFICE	318 318
AGRICULTURE	302	Prices "	320
Area	301 302	RAILWAYS	318 316
CRIME	301	SAVINGS BANK	317
CUSTOMS DUTIES, (See under "BRITISH SOUTH AFRICA.")		SILVER MINING TELEGRAPHS AND TELEPHONES	319 318
DEBT, PUBLIC	302	WAGES	820
EXPENDITURE	301-302		
EXPORTS. (See under "BRITISH SOUTH AFRICA.")		BRITISH SOUTH AFRICA:	
GOLD MINING	_ 302	· ·	
IMPORTS. (See under "BRITISH SOUTH AFRICA.")		(See also under the several British South African Colonies, &c.)	
MINES	302	CUSTOMS DUTIES	362-366
POPULATION	301 302		324~325, 7–329, 358
Revenue	301-302		1-325, 330 1 -325, 330
RAILWAYS	802		821-82 4
TELEGRAPHS	302		
		NYASALAND PROTECTORATE:	
TRANSVAAL:		AGRICULTURE	373
AGRICULTURE	310	AGRICULTURE	367
AREA	303	· Crime	368
BIRTHS, DEATHS, AND MARRIAGES COAL MINING	303 309-310	Oustoms Duties Debt, Public	371 36 9
ORIME	304-305	EDUCATION	367
CUSTOMS DUTIES, (See under		EXPENDITURE	368-369 369-371
"British South Africa.") Debt, Public	306		369-371 869-370
DIAMOND MINING	309-310	LIVE STOOK	878
EXPENDITURE	304 305	MINES POPULATION	374 3 867
Exports. (See under "British		Post Office	372
SOUTH APRICA.")	900 010	Money Orders	372
GOLD MINING	. 309-310 303	PRIOES	374 373
IMPORTS. (See under "BRITISH	200	REVENUE	368-369
SOUTH ARRICA.")	910	Shipping	369 - 372
MINES	310 309-310	TELEGRAPHS AND TELEPHONES WAGES	374
43		· · · · · · · · · · · · · · · · · · ·	
÷ ~			. 1

a 4

MOLINIA INDOMONONAN : M-				
UGANDA PROTECTORATE:			NOR	THERN NIGERIA PROTECTORATE:
OGAMPA PROTECTORATE:			Page.	Page.
AGRICULTURE		•••	382	AGRIOULTURE 418
AREA			375	AREA 410
BIRTHS, DEATHS, AND	Marriage	š	375	CUSTOMS DUTIES 412
OPIME			376	EXPENDITURE 410-411
Customs Duties Debt, Public Education Expenditure	•••	•••	380	EXPORTS 411-412
DEBT, PUBLIC	•• . •••	•••	877 375	IMPORTS 411-412 POPULATION 410
Expendence	•••	•••	376	POPULATION 410 POST OFFICE 413
Evpopre		•••	977-978 980	MONEY ORDERS 418
EXPENDITURE EXPORTS INVE STOCK POPULATION		•••	377-378	POST OFFICE
LIVE STOCK	•••	•••	382	RAILWAY (GOVERNMENT) 418 REVENUE 410,411 TELEGRAPHS 418
POPULATION			375	TELEGRAPHS 413
POST OFFICE		, •••	381	
,, ,, Money ()rder8	•••	382	
PRICES	•••	•••	383 382	•
RAILWAY (GOVERNME	NT)	•••	376	
REVENUE		•••	381 SOU	THERN NIGERIA:
REVENUE SAVINGS BANKS SHIPPING		•••	377	* * * * * * * * * * * * * * * * * * * *
TELEGRAPHS' AND TEL	EPHONES		382	AGRICULTURE 426
WAGES			383 +	AREA 414
, ,,				BIRTHS, DEATHS, AND MARRIAGES 414
			1	ORIME 415
			į į	ORIME 415 CUSTOMS DUTIES 424 DEBT, PUBLIC 416
BRITISH EAST AFRICA PRO	TECTORA	TE:	<u>}</u>	DEBT, PUBLIC 416 EDUCATION 414
				EDUCATION 414 EXPENDITURE 415
		•••	393	EXPORTS 418-419, 422
	••• • •••	•••	384	IMPORTS 418-419
CRIME	•••	•••	384 391	POPULATION 414
Customs Duties Debt, Public Education Expenditure	•••	•••	302	POST OFFICE 424-425 ,, ,, MONEY AND POSTAL
EDUCATION	•••	•••	201 5	, , MONEY AND POSTAL ORDERS 425 PRIOES 426 DALLWAY (COMPRESSION 406
EXPENDITURE			385	ORDERS 425
EXPORTS	•••	•••		PRIOES 426 RAILWAY (GOVERNMENT) 426
IMPORTS		•••	388-389	REVENUE 415
LIVE STOCK		•••	393	SAVINGS BANK 424
POPULATION POST OFFICE	•••	•••	384	Surpervo . A1C A19
POST OFFICE			892	TELEGRAPHS AND TELEPHONES 425
PRICES MONEY	ORDERS	•••	392 394	WAGES 427
RAILWAY (GOVERNME	NT)	•••	393	
REVENUE			727	
SAVINGS BANK		•••	892	
SHIPPING	•••	•••	385-387	
Savings Bank Shipping Telegraphs and Tel	EPHONES	•••	392 GOL	D COAST:
WAGES	•••	•••	394	4
			1	AREA 428
• • • • •		•	1	BIRTHS, DEATHS, AND MARRIAGES 428 CRIME 429
			1	OUSTOMS DUTIES 487 DEBT, PUBLIC 430
SOMALILAND PROTECTOR	ATE:		1	Down Burney III III III III
			1	DEBT. PUBLIC 430
•	•		200	Debt, Public 430 Education 428
AREA			395	EDUCATION 428 EXPENDITURE 429
AREA	•••	•••	895	EDUCATION 428 EXPENDITURE 429
AREA Orime Oustons Duties		•••	895 400	EDUDATION 428 EXPENDITURE 429 EXPORTS 482, 496 GOLD PRODUCED 439
AREA ORIME OUSTONS DUTIES DEBT, PUBLIC EDUGARON	•••	•••	895 400 896 895	EDUCATION
AREA ORIME OUSTONE DUTIES DEST, PUBLIC EDUCATION		•••	895 400 896 895	EDUCATION
AREA ORIME OUSTONE DUTIES DEST, PUBLIC EDUCATION		•••	395 400 396 395 395–396 398, 399	EDUCATION
AREA ORIME OUSTONE DUTIES DEST, PUBLIC EDUCATION			395 400 396 395 395–396 398, 399	EDUCATION
AREA ORIME CUSTOMS DUTIES DEBT, PUBLIC EDUCATION EXPENDITURE EXPORTS POPPULATION			305 400 396 395 395–396 398, 399 398	EDUDATION
AREA CRIME CUSTONS DUTIES DEBT, PUBLIO EDUOATION EXPENDITURE EXPORTS IMPORTS POPULATION POST OPPICE		•••	395 400 396 395 395–396 398, 399 398 398 395 401	EDUCATION
AREA CRIME CUSTONS DUTIES DEBT, PUBLIO EDUOATION EXPENDITURE EXPORTS IMPORTS POPULATION POST OPPICE		•••	395 400 396 395 395–396 398, 399 398 398 395 401	EDUCATION
AREA ORIME CUSTOMS DUTIES DEBT, PUBLIO EDUCATION EXPENDITURE EXPORTS IMPORTS POPULATION POST OFFICE MONEY OFFICES PRICESS	ORDERS		395 400 396 395 395-396 398,399 398 395 401 401 402	EDUCATION
AREA ORIME CUSTOME DUTIES DEBT, PUBLIO EDUCATION EXPENDITURE EXPORTS IMPORTS POPULATION POST OFFICE , , , MONEY (PRICES REVENUE	ORDERS		395 400 396 395 395-396 398 398 395 401 401 401 402 395, 396 401	EDUCATION
AREA ORIME OUSTOMS DUTIES DEBT, PUBLIO EDUCATION EXPENDITURE EXPORTS IMPORTS POPULATION POST OFFICE PRIOES REVENUE SAVINGS BANK SHIPPING	ORDERS		395 400 396 395 395-396 398, 399 398 395 401 401 402 395, 396 401 396-397	EDUCATION
AREA CURTON DUTIES DEBT, PUBLIO EDUCATION EXPENDITURE EXPENDITURE EXPENDITURE IMPORTS POPULATION POST OFFICE ", MONEY (PRICES REVENUE SAVINGS BANK SHIPPING TELEGRAPHS			395 400 396 395 395-396 398, 399 398 395 401 401 402 305, 396 401 396-307 402	EDUCATION
AREA CURTOMS DUTIES DEBT, PUBLIO EDUCATION EXPENDITURE EXPORTS IMPORTS POPULATION POST OFFICE , , MONEY (PRICES REVENUE SAVINGS BANK SAVINGS BANK SHIPPING TELEGRAPHS			395 400 396 395 395-396 398, 399 398 395 401 401 402 395, 396 401 396-397	EDUCATION
AREA CURTON DUTIES DEBT, PUBLIO EDUCATION EXPENDITURE EXPENDITURE EXPENDITURE IMPORTS POPULATION POST OFFICE ", MONEY (PRICES REVENUE SAVINGS BANK SHIPPING TELEGRAPHS			395 400 396 395 395-396 398, 399 398 395 401 401 402 305, 396 401 396-307 402	EDUCATION
AREA CURTON DUTIES DEBT, PUBLIO EDUCATION EXPENDITURE EXPENDITURE EXPENDITURE IMPORTS POPULATION POST OFFICE ", MONEY (PRICES REVENUE SAVINGS BANK SHIPPING TELEGRAPHS			395 400 396 395 395-396 398, 399 398 395 401 401 402 305, 396 401 396-307 402	EDUCATION
AREA			395 400 396 395 395-396 398, 399 398 395 401 401 402 305, 396 401 396-307 402	EDUCATION
AREA CURTON DUTIES DEBT, PUBLIO EDUCATION EXPENDITURE EXPENDITURE EXPENDITURE IMPORTS POPULATION POST OFFICE ", MONEY (PRICES REVENUE SAVINGS BANK SHIPPING TELEGRAPHS			395 400 396 395 395-396 398, 399 398 395 401 401 402 305, 396 401 396-307 402 403	EDUCATION
AREA ORIME OUSTOMS DUTIES DEBT, PUBLIO EDUCATION EXPENDITURE EXPORTS IMPORTS POPULATION POST OFFICE PRIOSS REVENUE SAVINGS BANK SAVINGS BANK SHIPPING TELEGRAPHS WAGES ST, HELENA :	ORDERS		395 400 396 396 395 395 398 395 401 401 402 305, 396 401 396-397 402 402	EDUCATION
AREA CUSTOMS DUTIES DEBT, PUBLIO EDUCATION EXPENDITURE EXPENDITURE EXPORTS IMPORTS POPULATION POST OFFICE , , MONEY OF PRICES SAVINGS BANK SAVINGS BANK	ORDERS		395 400 396 395 395 398, 399 398 395 401 401 402 395, 396 401 396-397 402 402	EDUCATION
AREA CRIME	ORDERS		395 400 396 395 395-396 398, 399 398 395 401 401 402 305, 396 401 396-307 402 403 403 404	EDUGATION
AREA ORIME OUSTOMS DUTIES DEBT, PUBLIO EDUCATION EXPENDITURE EXPORTS IMPORTS POPULATION POST OFFICE " MONEY OF PRIOES REVENUE SAVINGS BANK TELEGRAPHS WAGES ST. HELENA : AREA BIRTHS, DEATHS, AND ORIMS CUSTOMS DUTIES	ORDERS		395 400 396 396 395 395 398,399 395 401 402 395,396 401 396-397 402 402 403 403 403 404 408	EDUGATION
AREA	DRDERS		395 400 396 395 395 398,399 398 395 401 401 402 395,396 401 396-397 402 402 403 403 404 408 404	EDUCATION
AREA	DRDERS		395 400 396 395 395-396 398, 399 398 395 401 402 305, 396 401 396-397 402 403 403 404 404 408 404 408 404 408	EDUOATION
AREA CURTONS DUTIES DEBT, PUBLIO EXPENDITURE EXPORTS POPULATION POST OFFICE MONEY OF PRICES REVENUE SAVINGS BANK SHIPPING TELEGRAPHS WAGES WAGES OUSTOMS DUTIES DEBT, PUBLIC CUSTOMS DUTIES DEBT, PUBLIC EDUCATION EXPENDITURE EXPORTS	DRDERS		395 400 396 396 395 395 398 395 401 401 402 305, 396 401 396-397 402 402 403 404 408 404 408 404 408 404 403 404	EDUOATION
AREA ORIME CUSTOMS DUTIES DEBT, PUBLIO EDUCATION EXPENDITURE EXPORTS IMPORTS POPULATION POST OFFICE REVENUE SAVINGS BANK SAVINGS BANK SHIPPING TELEGRAPHS WAGES ST. HELENA: ST. HELENA: AREA BIRTHS, DEATHS, AND CRIME CUSTOMS DUTIES DEBT, PUBLIC EDUCATION EXPENDITURE EXPORTS IMMIGRATION AND E	DRDERS		395 400 396 396 395 395 398,399 395 401 401 401 396-397 402 403 403 404 408 404 408 404 406,407 408	EDUGATION
AREA CURTONS DUTIES DEBT, PUBLIO EXPENDITURE EXPORTS POPULATION POST OFFICE MONEY OF PRICES REVENUE SAVINGS BANK SHIPPING TELEGRAPHS WAGES WAGES OUSTOMS DUTIES DEBT, PUBLIC CUSTOMS DUTIES DEBT, PUBLIC EDUCATION EXPENDITURE EXPORTS	DRDERS		395 400 396 395 395 398,399 398 395 401 402 305,396 401 306-397 402 402 403 404 408 404 408 404 408 404 408 404 408 404 406,407 403 404	EDUGATION
AREA CUSTOMS DUTIES DEBT, PUBLIO EXPENDITURE EXPENDITURE IMPORTS POPULATION POST OFFICE MONEY (PRICES	DRDERS	ES	395 400 396 395 395 395 398, 399 398 395 401 401 402 395, 396 401 396-397 402 403 404 408 404 408 404 408 404 406, 407 408 400 400 400 400 400 400 400 400 400	EDUGATION
AREA ORIME OUSTOMS DUTIES DEBT, PUBLIO EDUCATION EXPENDITURE EXPORTS IMPORTS POPULATION POST OFFICE MONEY (PRIOES SAVINGS BANK TELEGRAPHS WAGES SET, HELENA: BIRTIIS, DEATHS, AND CRIME	DADERS		395 400 396 396 395 395 398, 399 395 401 402 395, 396 401 396-397 402 403 404 408 404 408 404 408 404 408 404 406, 407 403 404 409 409 409	EDUCATION
AREA	MARRIAG	ES	395 400 396 395 395 395 398 398 395 401 402 395, 396 401 396-397 402 402 403 404 408 404 408 404 406, 407 408 404 406, 407 408 409 409 409 409 409 409 409 409 409 409	EDUGATION
AREA	MARUIAGE MAR	EES	395 400 396 395 395 398, 399 398, 399 401 401 402 395, 396 401 396-397 402 402 403 403 404 404 406, 407 408 409 409 409 409 409 409 409 409 409 409	EDUGATION
AREA ORIME OUSTOMS DUTIES DEBT, PUBLIO EDUOATION EXPENDITURE EXPORTS IMPORTS POPULATION POST OFFICE MONEY OF THE EXPORTS SAVINGS BANK SAVINGS BANK SAVINGS BANK SAVINGS BANK TELEGRAPHS WAGES TELEGRAPHS WAGES OUSTOMS DUTIES DEBT, PUBLIO EDUOATION EDUOATION EXPENDITURE EXPORTS IMMIGHATION AND E IMPORTS IMMIGHATION AND E IMPORTS LIVE STOCK POPULATION POST OFFICE MONEY MONEY	MARRIAGE MAR	EES	395 400 396 396 395 395 395 398 395 401 402 305, 396 401 396-397 402 403 403 404 408 404 408 404 408 404 408 404 408 409 409 409 403 404 406 407 408 409 409 409 409 409 409 409 409 409 409	EDUGATION
AREA	MARRIAGE MARRIAGE MIGRATION MIGRATIO	EES	395 400 396 395 395 398,399 398 395 401 401 402 305,396 401 306-397 402 402 403 404 408 404 408 404 406,407 403 408 409 408 408 408 409 408 408 409	EDUGATION
AREA ORIME CUSTOMS DUTIES DEBT, PUBLIO EDUCATION EXPORTS IMPORTS POPULATION POST OFFICE REVENUE SAVINGS BANK ELEGRAPHS CILEGRAPHS USEDICATION ELEGRAPHS CUSTOMS DUTIES DEBT, PUBLIO EDUCATION EXPENDITURE EXPORTS IMMIGRATION AND E IMPORTS LIVE STOCK LIVE STOCK POPULATION POST OFFICE ORDITORS CREE STOCK ORDITORS ORDITORS ORDITORS ORDITORS ORDITORS	MARRIAG MAR	EES	395 400 396 395 395 395 398, 399 398 395 401 401 402 395, 396 401 396-397 402 402 403 403 404 408 404 406, 407 408 409 408 408 409 404	EDUCATION
AREA	MARRIAG MAR	EES	395 400 396 396 395 395 398, 399 395 401 402 395, 396 401 396-397 402 403 404 408 404 408 404 406, 407 403 404 406, 407 403 404 408 409 409 409 409 409 409 409 409 409 409	EDUCATION
AREA	MARRIAG MAR	EES	395 400 396 395 395 395 398 398 395 401 402 395, 396 401 396-397 402 402 403 404 403 404 403 404 406, 407 403 404 406, 407 408 409 408 409 408 409 408 409 408 409 409 409 409 409 409 409 409 409 409	EDUGATION
AREA ORIME OUSTOMS DUTIES DEBT, PUBLIO EXPENDITURE EXPENDITURE EXPENDITURE	MARRIAG MAR	EES	395 400 396 396 395 395 398, 399 395 401 401 401 402 395, 396 401 396-397 402 403 403 404 408 404 408 404 408 404 408 404 408 404 408 404 408 409 408 409 404 408 409 404 408 409 404 408 409 409 407 408 409 409 407 408 409 409 409 409 409 409 409 409 409 409	EDUGATION
AREA ORIME CUSTOMS DUTIES DEBT, PUBLIO EDUCATION EXPENDITURE EXPORTS POPULATION POST OFFICE REVENUE SAVINGS BANK SHIPPING TELEGRAPHS WAGES OUSTOMS DUTIES DEBT, PUBLIO EDUCATION EXPENDITURE EXPORTS IMMIGRATION AND E IMPORTS IMMIGRATION AND E IMPORTS LIVE STOCK POPULATION POST OFFICE ORDITOMS CRUENCES ORDITOMS CRUENCES IMMIGRATION AND E IMPORTS LIVE STOCK POPULATION POST OFFICE ORDITOMS CRUENCES	MARRIAG FOR ERS	EES	395 400 396 396 395 395 398, 399 395 401 401 401 402 395, 396 401 396-397 402 403 403 404 408 404 408 404 408 404 408 404 408 404 408 404 408 409 408 409 404 408 409 404 408 409 404 408 409 409 407 408 409 409 407 408 409 409 409 409 409 409 409 409 409 409	EDUCATION

House of Commons Parliamentary Papers Online. Copyright (c) 2006 ProQuest Information and Learning Company. All rights reserved.

16189

GAMBIA:			NORTH AMERICA—cont.
AREA		Page.	NEWFOUNDLAND-cont.
BIRTHS, DEATHS, AND MARRIAGE	es	454	Page.
URIME	•••	455	PRIOES 556
Custons Duties Deet, Public	•••	462 456	RAILWAYS (GOVERNMENT AND PRI-
EDUCATION	•••	454	VATE) 555 Revenue 541
Expenditure	•	455	SAVINGS BANK 554
Exports	di	8,461	Shipping 542-544
Live Stone	•••	468 463	", VESSELS BUILT AND REGISTERED 544
POPULATION	•••	101	TERED 544 TELEGRAPHS AND TELEPHONES 554
Post Office	***	463	WAGES 556
PRIORS "MONEY ORDERS	•••	463 464	• •
REVENUE	***	455	
SAVINGS BANK	***	462	BRITISH WEST INDIES:
SHIPPING		6~457	D. W. 1964.0
Telegraphs and Telephones Wages	***	463 464	BAHAMAS:
WAGES	***	****	AGRICULTURE 566
		!	AREA 557
NORTH AMERICA:		į	BIRTHS, DEATHS, AND MARBIAGES 557
AUMIN AMERICA:		1	CRIME 558 CUSTOMS DUTIES 564
DOMINION OF CANADA:		1	Debt Public 559
•			EDUCATION 557
AGRICULTURE		8-530	Expenditure 558
BANKS		465 518	Exports 551, 563 Imports 561
Bounties	53	5-536	POPULATION 561
BREWERIES		531	POST OFFICE 565
CANAIS		3-524 1 535 1	" " MONEY AND POSTAL
Consumption of Spirits, Bree, W		1001	ORDERS 566 PRICES 567
AND TOBACCO		531	REVENUE 558
Copyrights Registered		467	SAVINGS BANK 565
CREAMERIES AND CHEESE FACTOR		532	Shipping ,559-560
Customs Duties		468 1-517	TELEGRAPHS AND TELEPHONES 566 WAGES 567
Debt, Public		471	WAGES 567
DISTILLERIES	***	531	
EDUCATION		G-467	######################################
Expenditure		469 -481, 483,	TURK'S AND CAICOS ISLANDS:
EXPORTS		502	- AREA 568
Fisheries		526	Births, Deaths, and Marriages 568
GOLD MINING	***	535	CRIME 568
IMMIGRATION IMPORTS		466 -482, 484	CUSTOMS DUTIES 575
INPORTS INDUSTRIAL ESTABLISHMENTS		533 101	DEBT, PUBLIC 569 EDUCATION 568
INSURANCE (LIFE, INLAND MAR			EXPENDITURE 569
FIRE)	•••	525	EXPORTS 571;574
LIVE STOCK		0-531 535	IMPORTS 571-572
MINES PATENTS		167	Population 568 Post Office 575
POPULATION		165	MONEY ORDERS 576
Post Office	•••	519	PRICES 576
" " Money Orders Postal Notes		9-521	REVENUE 569 SAVINGS BANK 575
PRICES, AGRICULTURAL PRODUCT		538	SAVINGS BANK 575 SHIPPING 569-571
" ARTICLES OF USE OR C	Con-	1	TELEGRAPHS AND TELEPHONES 576
SUMPTION		538	WAGES 576
RAILWAYS (GOVERNMENT AND I		521	
REVENUE		169	,
SAVINGS BANKS		519	JAMAICA:
DHILLING		2-477	A nonederroom
" VESSELS BUILT REGISTERED		177 178	AGRICULTURE 592 AREA 577
TELEGRAPHS	•••	521	BIRTHS, DEATHS, AND MARRIAGES 577
TOBACCO MANUFACTORIES	•••	531	CRIME 578
TRADE MARKS, COPYRIGHTS, &c.		167	CUSTOMS))UTIES 589
Wages, Average Rates of Wage-Earners, Number of .	AND	539	Debt, Public 579 Education 577
AMOUNT OF EARNINGS		539	EXPENDITURE 578
		4	EXPORTS 581-582, 587
		3	IMMIGRATION 577
NEWFOUNDLAND:			" REVENUE AND EXPUN- DITURE 579
TIME TO THE CONTRACT OF THE CO		1	IMPORTS 581-582
AGRICULTURE		555	LAND GRANTED AND SOLD, &c 591
AREA		540	LIVE STOCK 592
CUSTOMS DUTIES DEBT, PUBLIC		552 542	POPULATION 577 POST OFFICE 590
EDUCATION		540	MONEY ORDERS 591
Expenditure	•••	541	PRICES, PRODUCE 592
EXPORTS		5,551	RAILWAY (GOVERNMENT) 591
FISHERIES, WHALE AND SEAL		555 540	REVENUE 578
IMMIGRATION AND EMIGRATION IMPORTS		5-546	SAVINGS BANK 590 SHIPPING 579-581
LAND OCCUPIED /		555	", VESSELS BUILT AND
Live Stock	****	556	REGISTERED 581
MINING	****	556	TELEGRAPHS AND TELEPHONES 591
POPULATION		540 554	TRAMWAYS 50° WAGES
POST OFFICE	****	,,, <u>,,</u>	WAGES 092
		. •	

· .1

x

BRITISH WEST INDIES—cont.	BRITISH WEST INDIES—cont.	~~~~
WINDWARD ISLANDS:	LEEWARD ISLANDS: Pag	··
	Area 640	Q
ST. LUOIA : Page.	Births, Deaths, and Marriages 640 Crime 64	
AREA 593	Oustoms Duties 652-6	653
Births, Deaths, and Marriages 593 Orime 593	Debt, Public 648-648-648-648-648-648-648-648-648-648-	
Customs Duties 601	EXPENDITURE 642,0	643
EDUCATION 593	Exports 646-64 Imports 646-	648
	POPULATION 64	
IMPORTS 597-598	" " Money and Postal	
POPULATION 593 POST OFFICE 602	Onders 65 Prices 65	
" " Money Orders 602	RAILWAYS (PRIVATE) 65	57
PRICES 603 REVENUE 594	REVENUE 64 SAVINGS BANKS 65	
SAVINGS BANKS 601	Shipping 644-	
TELEGRAPHS AND TELEPHONES 602	Telegraphs 65 Telephones 65	
WAGES 603	Wages 65	57
	TRINIDAD AND TOBAGO:	
ST. VINCENT:	AGRICULTURE 67	72
	AREA 65	58
Area 604 Births, Deaths, and Marriages 604	BIETHS, DEATHS, AND MARRIAGES 65 CRIME 65	58 59
CRIME 604	CUSTOMS DUTIES 66	69
CUSTOMS DUTIES 611 Debt, Public 606	Debt, Public 66 Education 65	60 58
EDUCATION 604	EXPENDITURE 65	59
EXPORTS 607-608, 610	IMMIGRATION AND EMIGRATION	, 668
IMPORTS 607-608	(COOLIE) 65	58 -668
POST OFFICE 612	LAND GRANTED AND SOLD 67	72
" " MONEY AND POSTAL ORDERS 612	LIVE STOCK 67	72 58
PRICES 613	POST OFFICE 670-	-671
REVENUE 605 SAVINGS BANK 612		71 71
SHIPPING 606-607	PRICES " 67	73
TELEGRAPHS AND TELEPHONES 613 WAGES 613		72 59
	SAVINGS BANKS 67	70 -662
•	TELEGRAPHS AND TELEPHONES 6	71
BARBADOS:	WAGES 6	73
AGRICULTURE 627	BERMUDA:	
Area 614 Births, Burials, and Marriages 614	1	74
Crime 615	BIRTHS, DEATHS, AND MARRIAGES 6	74
CUSTOMS DUTIES 625 DEBT, PUBLIC 617		75 82
EDUCATION 614	DEBT, PUBLIC 6	76
EXPENDITURE 616 EXPORTS 619,624		57 <u>4</u> 575
IMPORTS 619-620		3, 681 3-679
POPULATION 614	POPULATION 6	374
Post Office 626	Monray AND Dogman	2-683
PRICES 628	ORDERS 6	383
RAILWAY (PRIVATE) 627 REVENUE 616		584 575
SAVINGS BANK 626	Savings Bank 6	582
SHIPPING 617-618 TELEGRAPHS AND TELEPHONES 627		6-678 683
WAGES 628		684
	BRITISH HONDURAS:	
GRENADA:	· ·	695
a anti-re-salaure est aller	AREA	686
ABEA 629 BIRTHS, DEATHS, AND MARRIAGES 629		685 686
CRIME 630	CUSTOMS DUTIES	693
CUSTOMS DUTIES 637 DEBT, PUBLIC 631		687 685
EDUCATION 629	EXPENDITURE	686
EXPENDITURE 630 EXPORTS 633, 636	IMPORTS	9, 69 2 689
IMPORTS 633-634	POPULATION	685 694
POPULATION 629	Money Orders	694
" " MONEY AND POSTAL	PRICES 6	695 695
PRICES 639	REVENUE	686
REVENUE 630 SAVINGS BANK 637	SAVINGS BANK bo	694 , 198
Shipping 631-632	Telegraphs and Telephones	695
TELEPHONES 639 WAGES 639		695 696

16189		a 5

BRITISH GUIANA:	MALTA (including Gozo AND COMINO):
Page.	Page
AGRICULTURE 711	AGRIOULTURE 730
AREA 114. 114. 114. 114. 11. 1197	AREA 722
BIRTHS, DEATHS AND MARRIAGES 697	BIRTHS, DEATHS, AND MARRIAGES 722
ORIME 698	CRIME 723
Quatoms Duties 708	Customs Duties 727
DEBT, PUBLIO 699	DEBT, PUBLIC 724
EDUCATION 697	EDUCATION 722
EXPENDITURE 698	EXPENDITURE 723
EXPORTS 701, 707	EXPORTS OF DUTIABLE ARTICLES
IMMIGRATION AND EMIGRATION 697	IMPORTED 726-72
IMPORTS 701-702	IMPORTS OF DUTIABLE ARTICLES 726-72
Live Stock	LIVE STOCK 730
MINERALS (GOLD AND DIAMONDS) 711	POPULATION 722
POPULATION 697	POST OFFICE 729
POST OFFICE 710	,, MONEY AND POSTAL
Marrie and Donner	ORDERS 729
ORDERS 710	PRICES, AGRICULTURAL PRODUCE 730
PRICES, ARTICLES OF USE OR CON-	ARTICLES OF USE OR CON-
	"
-	
D. Transport (December 1997)	
	SAVINGS BANK 728
SAVINGS BANKS 709	Shipping 724-72
SHIPPING 699-701	TELEGRAPHS AND TELEPHONES 729
TELEGRAPHS AND TELEPHONES 710 WAGES 712	WAGES 731
WAGES 712	1
	OND TO
	CYPRUS :
GIBŘÁĽŤAŘ:	
GIBRALTAR: AREA 713 BIRTHS, DEATHS, AND MARRIAGES 713	CYPRUS:
GIBRALTAR: AREA	CYPRUS: AGRICULTURE 747 AREA 732
GIBRALTAR: AREA 713 BIRTHS, DEATHS, AND MARRIAGES 713	CYPRUS: AGRICULTURE 747 AREA 732 BIRTHS, DEATHS, AND MARRIAGES 732
GIBRALTAR: AREA 713 BIRTHS, DEATHS, AND MARRIAGES 713 CRIME 714 CUSTOMS DUTIES 718	CYPRUS: AGRICULTURE 747 AREA 732 BIRTHS, DEATHS, AND MARRIAGES 732 CRIME 733
GIBRALTAR: AREA	CYPRUS: AGRICULTURE
GIBRALTAR: AREA	CYPRUS: AGRICULTURE
GIBRALTAR: AREA	CYPRUS :
AREA	CYPRUS :
GIBRALTAR: AREA	CYPRUS :
ABEA	CYPRUS :
GIBRALTAR: AREA	CYPRUS :
AREA	CYPRUS: AGRICULTURE 747 AREA 732 BIRTHS, DEATHS, AND MARRIAGES 732 CUSTOMS DUTIES 733 CUSTOMS DUTIES 743-74 DEBT, PUBLIO 734 EDUCATION 732-73 EXPENDITURE 738-73 EXPORTS 737-73 IMPORTS 737-74 LIVE STOCK 747-74 POPULATION 732
AREA	CYPRUS :
AREA	CYPRUS :
AREA	AGRICULTURE
AREA	CYPRUS :
AREA	AGBICULTURE
AREA	AGRICULTURE
AREA	CYPRUS :
AREA	CYPRUS :
AREA	CYPRUS :

APPENDIX.

DERATED MALA SELANGOR, NEGR	î s	EMBIL	AN	AND	1	BRITISH :		1911	מממה	PRU	1 170.	
PAHANG):					n							Page
4					Page.		RICULTURE	•••	•••	•••	•••	772
AREA	•••	- ***	•••	•••	749	ARE		•••	•••	•••	•••	771
BIRTHS AND DI	EATH	в	•••	•••	749	COT	TON PROD	UÇTIC		•••	•••	772
CUSTOMS DUTI	E8	•••	•••	•••	755		тоив Dur		••	•••	•••	772
DEBT, PUBLIC	•••	•••		•••	75]	. Exi	ENDITURE	•••	•••	•••		771
EDUCATION		•••	•••		750 ,	EXI	orts				•••	771
EXPENDITURE					750-751	IMP	ORTS				•••	771
EXPORTS		•••			752-753, 755	Por	ULATION	•••	413	•••	•••	771
GOLD MINING	•••	•••	•••	•••	760	REV	ENUE				•••	771
IMMIGRATION .	AND				750		PPING				•••	771
IMPORTS			•••		752-753	7		•••	•••	•••	•••	• • • •
MINES	•••				760	ſ						
POPULATION	•••		•••		749	ł						
POST OFFICE				•••	758	i						
	NFO		***	•••		GILBERT	AND ELI	ICE	ISLA	NDS	PRO-	
D." "" ""		ey Ord			758–759	TECTOR	ATE:					
		ernme		AND		1						
	•••	•••			759	ARI	EA					773
REVENUE	•••	•••		•••	750-751		TOMS DUT	rve		•••		774
SAVINGS BANK		•••	•••	•••	757		ENDITURE		•••			773
	•••		•••	•••	752					•••	•••	773
TELEGRAPHS A				•••	759	Tren	ORTS	•••	•••	•••	•••	773
TIN MINING	•••	•••	•••	•••	760	IMP	ORTS	•••	•••	•••	•••	
						POF	ULATION ENUE	•••	•••	•••	•••	773 773
ORNEO, STATE OF	NO					mana		_ <u>.</u>	ئال الله			
AREA COAL PRODUCT CUSTOMS DUTIL EXPENDITURE EXPORTS IMPORTS POPULATION RAILWAY	NOI EION ES	 			761 764 763 761 762 762 761 764	Exi Exi IMP Por Rev	EA TOMS DUT. PENDITURE PORTS PULATION VENUE	IES	SËANI 	 		775 778 776 776–77 776–77 775
AREA COAL PRODUCT CUSTOMS DUTE EXPENDITURE EXPORTS IMPORTS POPULATION	NO EION ES	 			764 763 761 762 762 761	Ari Cüs Exe Exe Imp Pop Rev Shi	TOMS DUT. PENDITURE PENDITURE ORTS OULATION PENUE PPING	 	SËANI	 		778 776 776-77 776-77 775 775
AREA COAL PRODUCT CUSTOMS DUTY: EXPENDITURE EXPORTS POPULATION RAILWAY REVENUE SHIPPING ERRITORY OF SAF AREA COAL PRODUCT CUSTOMS DUTY DEBT, PUBLIC	NOTES	AK:			764 763 761 762 762 761 764 761 762	Ani Cus Ext Ext Imp Pop Rev Sui ZANZIBAR Cus Disi	TOMS DUT. TOMS DUT. PENDITURE ORTS ORTS ULATION VENUE PPING PROTEC	FOR A	SËANI	 		778 775 776-77 776-77 775
AREA COAL PRODUCT CUSTOMS DUTY: EXPENDITURE EXPORTS POPULATION RAILWAY REVENUE SHIPPING ERRITORY OF SAF AREA COAL PRODUCT CUSTOMS DUTY DEBT, PUBLIC	NOTES	MK:			764 763 761 762 762 761 764 761 762	Ari Cus Ext Ext Imp Pof Rev Shi ZANZIBAF Cus Dei Ext Ext	TOMS DUTY PENDITURE ORTS ORTS ULATION PPING PROTECT TOMS DUTY TOMS DUTY TO PENDITURE	FOR A	SËANI	 		778 776-77 776-77 776-77 775-77 775-77 779 784 779 779 780, 78
AREA COAL PRODUCT CUSTOMS DUTIL EXPENDITURE EXPENTS IMPORTS POPULATION RAILWAY REVENUE SHIPPING CRRITORY OF BAR AREA COAL PRODUCT CUSTOMS DUTIL DEBT, PUBLIC EXPENDITURE	NOTES	AK:			764 763 761 762 762 761 764 761 762	Añi Cris Ext Ext IMP POF REV SHI ZANZIBAF Cris DEI Ext Ext IMP	TOMS DUTTOMS DUTTOMS DUTTOMS ORTS OULATION VENUE PPING PROTECT A TOMS DUTT, PUBLIC PROSTURE ORTS	FOR A	SËANI	 		778 776-77 776-77 776-77 775-77 775-77 779 784 779 779 780, 78
AREA COAL PRODUCT CUSTOMS DUTY EXPENDITURE EXPENDITURE EXPENDE EXPENDITURE EXPENDITURE EXPENDITURE EXPENDITURE EXPENDITURE EXPENDITURE EXPENDITURE EXPENDITURE EXPENDITURE	NOTES	AK:			764 763 761 762 762 764 764 765 765 770 765 765 766, 768	Ani Cus Ext Ext Imp Por Rev Sui ZANZIBAR Cus Disi Ext Ext Por	TOMS DUTY PENDITURE ORTS OULATION ENUE PPING PROTECT A TOMS DUTY TY, PUBLIC ORTS ORTS OULATION	FORA	SËANI	08:		778 776-77 776-77 776-77 775-77 775-77 779 789 779 780, 78 780-78 780-78
AREA COAL PRODUCT GUSTOMS DUTI: EXPENDITURE EXPORTS IMPORTS POPULATION RAILWAY REVENUE SHIPPING ERRITORY OF SAF AREA COAL PRODUCT CUSTOMS DUTI DEBT, PUBLIC EXPENDITURE EXPORTS IMPORTS IMPORTS	NOTION ES	AK:			764 763 761 762 762 761 764 761 762	Añi Coe Ext Ext IMP Por Rev SHI ZANZIBAF Cue Dei Ext IMP Por	TOMS DUTTONS DUTTONS DUTTONS ONTS ORTS ORTS ORTS ORTS ORTS ORTS TOMS DUTTONS DUTTONS DUTTONS DUTTONS CORTS ORTS ORTS ORTS ORTS ORTS ORTS ORTS ORTS ULATION T OFFICE	TORA	SËANI	DS:		778 776-77 776-77 775-77 775-77 775-77 779 784 779 780-78 780-78 784
AREA COAL PRODUCT CUSTOMS DUTIL EXPENDITURE EXPORTS IMPORTS, POPULATION RAILWAY REVENUE SHIPPING ERRITORY OF SAR AREA COAL PRODUCT CUSTOMS DUTI DEBT, PUBLIC EXPENDITURE EXPORTS IMPORTS POPULATION	NOTION ES	AK:			764 763 761 762 762 764 761 762 765 770 768 765 765 766, 768	Ani Cris Ext Ext IMP POF REV SHI ZANZIBAF Cris DE Ext Ext IMP POF POS RAI	TOMS DUTTOMS DUTTOMS DUTTOMS ORTS OLATION VENUE PPING PROTECT A TOMS DUTT T	TORA	SËANI	DS:		778 776-77 776-77 775 775 775-77 779 784 779 780, 78 780-78 779 780, 78
AREA COAL PRODUCT GUSTOMS DUTI: EXPENDITURE EXPORTS IMPORTS POPULATION RAILWAY REVENUE SHIPPING ERRITORY OF SAF AREA COAL PRODUCT CUSTOMS DUTI DEBT, PUBLIC EXPENDITURE EXPORTS IMPORTS IMPORTS	NOTION ES	AK:			764 763 761 762 762 761 764 761 762 765 765 765 766, 768 * 766–767 765	Ani Cris Ext Ext Imp Por Rev Sur ZANZIBAR Cris Ext Ext Imp Por Pos Rai	TOMS DUTTONS DUTTONS DUTTONS ONTS ORTS ORTS ORTS ORTS ORTS ORTS TOMS DUTTONS DUTTONS DUTTONS DUTTONS CORTS ORTS ORTS ORTS ORTS ORTS ORTS ORTS ORTS ULATION T OFFICE	TORA	SËANI	DS:		778 776-77 776-77 776-77 775-77 775-77 784 779 780, 78 780-78 779 780-78

Notes.—The British Protectorates, other than the above, are included in the main body of this Volume, and not in the Appendix.

A statement is given on pp. xii-xviii, showing the bases of the Statistical Values adopted for Imports and Exports in the Trade Returns of the various British Self-Governing Dominions, Crown Colonies, Possessions, and Protectorates.

STATEMENT showing the BASES of the STATISTICAL VALUES adopted for Imports and Exports in the Trade Returns of the various British Self-Governing Dominions, Crown Colonies, Possessions, and Protectorates.

[Compiled from information received from the various Colonial Governments.]

STRAITS SETTLEMENTS :-

IMPORTS:

The values given by European importers represent the invoice value of the goods, inclusive of insurance, freight and value of packages (C.I.F.) at the port of despatch, but not of any charges in the Straits Settlements.

Native importers declare the price ruling in the Straits Settlements markets.

[The cost of freight, insurance and packing is shown on the invoices, which are not inspected, except in

case of obvious error.]

Exports:

The value of the goods is the "market price" in the Straits Settlements, exclusive of shipping charges, as declared by exporters.

LABUAN :-

IMPORTS:

The values of the goods are those at the place of purchase, exclusive of insurance, freight, and value of packages.

The values are as declared by exporters, "free on board" (F.O.B.) at port of shipment.

CEYLON :-

The values given include the invoice value of the goods, freight, insurance, and value of packages (C.I.F.).

When the charges for freight, &c., are not known, an addition of 10 per cent, to the invoice values is made on ordinary cargo in lieu of composite charges; the addition is higher in the case of glassware, beads, &c. (Sec. 42 of Ord; No. 17 of 1869.)

Where no reliable values can be ascertained, as in the case of certain rated articles imported by Native traders, an average price is officially fixed for calculating the value of the goods.

[The Ceylon Government states that the cost of freight, &c., entered on approved invoices is accepted.]

EXPORTS:

The values declared by the exporters are accepted by the Customs Authorities (except in the case of cocoa, coffee, cinchona bark, coir, cocoanut oil, cinnamon, plumbago, tea, and horns of deer and sambur, the values of which are ascertained annually from the Coylon Chamber of Commerce). (Sec. 51 of Ord. 17 of 1869.)

MAURITIUS :-

IMPORTS:

The values of the goods are those at the place of purchase, inclusive of insurance, freight, and value of packages (C.I.F.).

When the cost of freight, &c., is not shown on the invoices, a percentage is added to each description of goods for freight, &c., which is calculated on information obtained from the mercantile community.

[The Mauritian Government states that there is no law in force dealing with valuations.]

The value of the goods on the market is given, exclusive of shipping charges.

SEYCHELLES:-

IMPORTS:

The values of the goods are those at the place of purchase, oxiclusive of insurance, freight, and value of packages [The Seychelles Government adds that the cost of freight, &c., is not entered on the Customs Bills;]

The values are as declared by exporters, "free on board" (F.O.B.) at port of shipment.

PAPUA, TERRITORY OF :-

IMPORTS:

The values of the goods are those at the place of purchase, exclusive of insurance, freight, and value of packages.

The values are as declared by exporters, "free on board" (F.O.B.) at port of shipment.

HONG KONG :-

No complete trade returns are published for this Colony.

COMMONWEALTH OF AUSTRALIA:-

IMPORTS:

The value of the goods imported represents the amount on which duty is payable, or would be payable, if the duty were ad valorem. The value of goods subject to duty is taken to be the "fair market value" in the usual ordinary commercial acceptation of the term, in the principal markets of the country whence the same were exported, free on board (F.O.B.) at the port of export in such country, with an addition of 10 per cent, on such market value. (Act No. 6 of 1901.)

The Commonwealth Government states that for the purposes of valuation for duty, the fair market value is based on the price of the goods for home consumption and not on export prices. (Section 154 of Act No. 6 of 1901) and that the "value for duty" is the value taken for statistical purposes, including, according to a Memorandum issued by the Commonwealth Customs Department, on November 16th, 1908,:—

Inland carriage, coastal freight and other charges (including lighterage), incurred in conveying the goods to and placing them on board the exporting vessel.

Cost of labour and materials (except outside packages) used in packing, including flock, kapok, straw, and other inside packing.

Insurance to port of shipment.

Canal dues.

Canal dues.

House of Commons Parliamentary Papers Online.

xiii

STATEMENT showing the BASES of the STATISTICAL VALUES adopted for IMPORTS and EXPORTS in the TRADE RETURNS of the various BRITISH SELF-GOVERNING DOMINIONS, CROWN COLONIES, POSSESSIONS, and PROTECTORATES—continued.

COMMONWEALTH OF AUSTRALIA-continued.

IMPORTS-continued.

The following are excluded:
Outside packages (including zinc linings and tarred paper).
Stamp duty on bills of lading.
Agents charges.
Bank exchange.

Interest.

Brokerage and dock dues. Commission (buying).

Insurance (over-sea).

Sea freight to Australia, but the 10 per cent. addition is taken to cover all charges to landing in Australia.

EXPORTS:

The value of goods exported is the value in the principal markets of the Commonwealth in the usual and ordinary commercial acceptation of the term.

-DOMINION OF NEW ZEALAND:-

IMPORTS:

Goods subject to ad valorem rates of duty are taken at their invoice value. The value of such goods shall be understood to be the fair market value thereof when sold for home consumption in the principal markets of the country whence, and at the time when, the same were exported, including the value of the case, cask or covering of any kind in which such goods are contained, with 10%, added.

The fair market value shall be the fair market value of the goods in the usual and ordinary commercial acceptation of the term, at the usual and ordinary credit, and not the cash value of such goods, except in cases where the article imported is, by universal usage, considered and known to be a cash article. Discount for cash shall not in any case be allowed in deduction of the fair market value. (Secs. 55, 56 and 58 of Act No. 36 of 1908A

The value of all other goods includes freight and charges (C.I.F.) to time of arrival at port of discharge.

[The New Zealand Government states that the cost of freight, &c., is usually accepted as stated on the invoice, but if any doubt arises these charges are verified by the Customs Officers by reference to the ship's agents or to other importers.]

EXPORTS:

The "free on board" (F.O.B.) value is given as obtained from Customs Entries.

[The New Zealand Government states that the Collector of Customs examines the values given for the chief articles, and compares them with current price lists to prevent any over-estimate. As a further safeguard, the values of wool, frozen meat, cats, wheat, tallow, phormium fibre, butter and cheese are submitted to the various Chambers of Commerce for approval before publication.]

FIJI :-

The invoice value of the goods only is given, without any charges for freight, &c., whatever. (Sec. 1 of Ord. No. 2 of 1898.)

EXPORTS:

The value of the goods "free on board" (F.O.B.) at the port of shipment is given, including cost of packages. (Sec. 32 of Ord. No. 1 of 1895.)

FALKLAND ISLANDS :-

IMPORTS :-

The values of the goods are those at the place of purchase, inclusive of insurance, freight, and value of packages (C.I.F.).

[The Falkland Islands Government states that there is no uniform practice of ascertaining the cost of the freight, &c. In some cases it is included in the invoice values, and in others it appears as a separate item on the bill of entry.]

EXPORTS:

The values of the exports, which consist almost entirely of wool and skins, are not known until sold in England. The values entered are the estimated sale-values given by the shippers.

NATAL:-

IMPORTS:

The values of the goods imported represent the true current value for home communition in the open market for similar goods at the place of purchase, bought in the ordinary manner from the manufacturer or supplier in normal quantities, including the cost of packing and packages.

Insurance and freight are not included, nor is Agent's commission, unless it exceeds 5 per cent. (Sec. 62 of Act No. 13 of 1899, as amended by sec. 2 (d) of Act No. 9 of 1906 and Sec. 2 (f) of Act No. 6 of 1908.)

[The Natal Government states that when the suppliers' or manufacturers' invoices do not show the cost of packing, the packer's invoice is always demanded and produced:]

EXPORTS:

The values of the goods are based on the cost at place of purchase, including packages. (Regulations under Act No. 13 of 1899.)

House of Commons Parliamentary Papers Online. Copyright (c) 2006 ProQuest Information and Learning Company. All rights reserved. STATEMENT showing the BASES of the STATISTICAL VALUES adopted for IMPORTS and EXPORTS. in the TRADE RETURNS of the various BRITISH SELF-GOVERNING DOMINIONS, CROWN COLONIES, POSSESSIONS, and PROTECTORATES—continued.

CAPE OF GOOD HOPE :-

IMPORTS:

Same as Natal. (Sec. 13 of Act No. 1 of 1906 as amended by Sec. 6 of Act No. 9 of 1908.)

[The Cape Government states that with regard to the practice followed of ascertaining the cost of the packages added to the invoice values, particulars are kept of the various prices of packages imported, and any departure from these values would lead to enquiries being made.]

EXPORTS:

Same as Natal. (Sec. 24 of Act No. 10 of 1872.)

ORANGE RIVER COLONY:-

IMPORTS:

Same as Natal. (Sec. 4 (6) of Ord. No. 14 of 1906 as amended by Sec. 4 (1) of Act No. 12 of 1908.)

[The Orange River Colony Government states that the cost of freight, &c., is estimated at 33] per cent., and this percentage should be added to the invoice value to arrive at the total value of goods imported.]

The values of the goods are based on the cost of purchase only.

BASUTOLAND ;-

IMPORTS:

Same as Natal. (Sec. 2 of Proc.: 44 of 1908.)

BECHUANALAND PROTECTORATE:-

IMPORTS:

'Same as Natal. (Sec. 2 of Proc. 45 of 1908.)

[The Bechuanaland Government states that, with regard to the practice followed of ascertaining the out of the packages, practical experience enables Customs Officers at the Cape Colony Coast Ports, where practically all goods are imported, to determine if the correct cost of packages has been included.]

Exports:

There are no regulations affecting exports.

TRANSVAAL:-

IMPORTS:

Same as Natal. (Sec. 2 (8) of Act No. 6 of 1908.)

EXPORTS :1

Same as Natal.

SWAZILAND :--

IMPORTS:

Same as Natal. (Sec. 2 of Proc. 46 of 1908.)

RHODESIA :-

IMPORTS :

Same as Natal. (S. Rhodesia, Sec. 14 of Ord. 6 of 1906 as amended by Sec. 8 of Ord. 8. of 1908. N.W. Rhodesia, Sec. 5 of Proc. 47 of 1908.)

NYASALAND PROTECTORATE:-

IMPORTS:

The Nyasaland Government states that the value of the imports is the home invoice price (F.O.B.).

The cost of freight, insurance, and packages, represents, it is stated, roughly about 65 per cent. of the cost of

The values of the exports are fixed for each year on approximate market values in England.

UGANDA PROTECTORATE:-

The values given include the invoice value of the goods at the place of purchase, insurance, freight and value of packages (C.I.F.). (Ord. No. 6 of 1910.)

[The Uganda Government states that, as regards this Protectorate, articles (such as ivory and rubber) for which the values at the place of purchase are not always ascertainable, a uniform value is fixed by the Chief of Customs throughout the Protectorate. In the case of other imports, the declarations of the importers are accepted.]

1

The values are as declared by exporters at the place of exportation, exclusive of the export duty payable on exportation. (Ord. No. 6 of 1910.)

[The Uganda Government states that the values of dutiable articles are fixed by the Treasurer on the basis of the current market value of the goods. The value given for cotton is furnished periodically by the British Cotton Growing Association through the Colonial Office, and is the approximate value at the ports of shipment based on the value in England, less freight and charges. In other cases, the declarations of exporters are accepted.]

STATEMENT showing the BASES of the STATISTICAL VALUES adopted for IMPORTS and EXPORTS in the TRADE RETURNS of the various BRITISH SELF-GOVERNING DOMINIONS, UROWN COLONIES, POSSESSIONS, and PROTECTORATES—continued.

BRITISH EAST AFRICA PROTECTORATE:-

The values given represent the cash value of the goods as sold, without profit or loss to the importer at the place of importation, inclusive of charges, insurance and freight (O.I.F.). (Ord. No. 1 of 1910.)

[The British East Africa Government states that power is given to the Customs Authorities to add percentages to the first cost of the goods where charges are not shown on the invoices.]

Exports:

Same as the Uganda Protectorate.

SOMALILAND PROTECTORATE:-

IMPORTS:

The values given include the invoice value of the goods at the place of purchase, freight and value of packages (O.I.F.). (Sec. 14 of Reg. No. 2 of 1902.)

[The Somalitand Government states that the value of the freight, is ascertained by enquiry from the consignees, shipping firms and masters, and by the substantiation of documents and private enquiries. The value of goods and live stock other than enumerated in the Customs Tariff is assessed according to the prevailing market price.]

Same as the Uganda Protectorate. (Sec. 14 of Reg. No. 2 of 1902.)

ST. HELENA :-

IMPORTS:

Same as the Uganda Protectorate (C.I.F.).

SOUTHERN NIGERIA:-

IMPORTS:

Same as the Uganda Protectorate (C.I.F.).

[The S. Nigeria Government states that the cost of freight, &c., is obtainable from the invoices.]

The values are as declared by exporters at the port of shipment (F.O.B.).

GOLD COAST :-

IMPORTS:

Same as the Uganda Protectorate (C.I.F.). (Secs. 59-61, Ord. No. 10 of 1876.)

[The Gold Coast Government states that the cost of freight, &c., is ascertained from the invoices which are presented by merchants, and verified by the Customs Officers from a schedule of percentages which has been drawn up as a departmental guide to give checking officers an idea as to what such charges should be 1 should be.]

EXPORTS:

The values are as declared by exporters at the port of shipment (F.O.B.).

SIERRA LEONE :-

IMPORTS:

Same as the Uganda Protectorate (C.I.F.). (Ord. No. 12 of 1902.)

[The Sierra Leone Government states that in cases where the cost of freight, &c., is not given on the invoices, a percentage is added to the net invoice value of the goods at the port of shipment. This percentage is based on monthly averages obtained from such charges as are shown on perfect bills of entry for similar

EXPORTS:

The values are as declared by exporters at the port of shipment (F.O.B.).

· GAMBIA :-

IMPORTS:

The values given include the invoice value of the goods at the place of purchase, insurance, freight and value of

values given include the invoice value of the goods at the place of purchase, insurance, freight and value of packages (O.I.F.).

[The Gambia Government states that there is no special Ordinance regulating the valuation of goods in the Colony. The cost of freight, insurance, &c., is ascertained from invoices and other documents produced by merchants at the time of the entry of the goods; these charges are distributed to the various classes of goods in proportion to their quantities, values, &c. In cases where invoices are not produced, an average amount of the recight payable is made upon a reasonable basis.]

The values are as declared by exporters, inclusive of cost of packages, but not free on board at the port of shipment.

DOMINION OF CANADA:-

IMPORTS:

Stated in the Trade Returns of the Dominion Government that the value of the goods imported is governed by Sec. 40 of Cap. 48 (Revised Statutes of Canada), which provides that the value of imported goods subject to ad valorem duties shall be "the fair market value thereof when sold for home consumption in the principal markets of the country whence, and at the time when, the same were exported directly to Canada."

EXPORTS:

The value of the "Canadian produce" is the value at the time of exportation at the ports of Canada whence shipped. The value of "goods not the produce of Canada" is the actual cost of such goods. (Sec. 99 of Cap. 48 Revised Statutes.) 1

House of Commons Parliamentary Papers Online. Copyright (c) 2006 ProQuest Information and Learning Company. All rights reserved.

STATEMENT showing the BASES of the STATISTICAL VALUES adopted for Imports and Exports in the Trade Returns of the various British Self-Governing Dominions, Crown Colonies, Possessions, and Protectorates—continued.

NEWFOUNDLAND :-

IMPORTS:

The values are governed by the value of goods subject to ad valorem duties. Whenever any duty ad valorem is imposed on any goods imported into Newfoundland the value for duty shall be the fair market value thereof when sold for home consumption in the principal markets of the country whence and at the time when the same were exported directly to Newfoundland. Such market value shall be the fair market value of such goods in the usual and ordinary commorted and sceptation of the term at the usual and ordinary credit, and not the cash value of such goods, except in cases in which the article imported is by universal usage considered and known to be a cash article, and so bens fide paid for in all transactions in relation to such article; and all invoices representing cash values, except in the special cases herein referred to, shall be subject to such additions as to the Collector or appraisers of the port at which they are presented appear just and reasonable to bring up the amount to the true and fair market value, as required. (Sees. 55 and 56 of Act No. 13 of 1898).

It is further provided by Act No. 28 of 1907 that, in determining the dutisble value of goods, except when imported from Great Britain, Ireland and Canada, there shall be added to the cost, or the actual wholesale price, or fair market value, at the time of exportation in the principal markets of the country from whence the grame have been imported into Newfoundland, the cost of inland transportation, shipment and transhipment, with all the expenses included, from the place of growth, production, or manufacture, whether by land or water, to the vessel in which shipment is made, either in transiture direct to Newfoundland, subject to such regulations as are made by the Governor-in-Council. Provided, that in case of any dispute respecting the proper amount of such inland transportation charges, the Minister of Finance and Customs may determine the same, and his decision shall be final in that respect.

EXPORTS:

The values of the goods are as declared by exporters, "free on board" (F.O.B.) at the port of shipment. (Sec. 100-of Act No. 13 of 1898.)

BAHAMAS :--

IMPORTS:

The values given include the invoice value of the goods at the place of purchase, insurance, freight, and value of packages (C.I.F.).

Same as Newfoundland (F.O.B.).

TURK'S AND CAICOS ISLANDS :-

Imports:

The values of the goods are the first cost at the place of purchase, exclusive of insurance and freight. (Sec. 30 of Ord. No. 8 of 1899.)

EXPORTS:

Same as Newfoundland. (F.O.B.).

ST. LUCIA :--

IMPORTS':

Same as Bahamas (C.I.F.). (Customs Ord. of 1888.)

[The St. Lucia Government states that a percentage is added to the invoice value of the goods to cover thecost of freight, &c., such information being obtained from the importers.]

EXPORTS:

Same as Newfoundland (F.O.B.).

JAMAICA :-

IMPORTS:

Same as Bahamas (O.I.F.).
[The Jamaican Government states that, as regards the cost of freight, &c., it is either ascertained from the involces, or estimated.]

Exports:

Same as Newfoundland (F.O.B.).

ST. VINCENT :-

IMPORTS:

Same as Bahamas (C.I.F.).

[The St. Vincent Government states that the cost of freight, &c., is ascertained by taking a percentage of the invoice values of the goods imported.

This percentage has been arrived at by taking various articles (not necessarily every article imported, but by classes) and computing the percentages which C.I.F. represent, and using the percentages in dealing with articles of that class.

Occasionally, circumstances—such as change in place of origin—make it necessary to calculate revised. rercentageo].

EXPORTS:

Same as Newfoundland (F.O.B.).

BARBADOS:-

IMPORTS :

Same as Bahamas (C.I.F.).

[The Barbados Government states that the practice followed to ascertain the cost of freight, &c., is to-send circulars of enquiry to various importors, who furnish a statement of the average percentage to cover the cost of such freight, &c., which is added to the invoice values of goods imported]

EXPORTS:

The values given represent the values at the port of shipment, including the value of packages, but not the ontward freight.

House of Commons Parliamentary Papers Online. Copyright (c) 2006 ProQuest Information and Learning Company. All rights reserved. STATEMENT showing the Bases of the Statistical Values adopted for Imports and Exports in the Trade Returns of the various British Self-Governing Dominions, Crown Colonies, Possessions, and Protectorates—continued.

GRENADA:

IMPORTS:

Same as Bahamas (O.I.F.),
[The Grenada Government states that a percentage, which varies according to the description of the goods, is added to the invoice values to represent freight, insurance, and cost of packages.]

EXPORTS:

The values are as declared by exporters free on board" (F.O.B.) at the port of shipment, with a percentage added for the value of packages.

LEEWARD ISLANDS :-

IMPORTS :

Same as Bahamas (C.I.F.) for all Presidencies except Antigna and Montserrat, for which Presidencies it is stated that the value of the imports is the invoice value, less discount and cost of packages only, freight and insurance not being included in the import values.

[The average cost of freight, &c., included in the import returns of the various Presidencies (except Montserrat) has been ascertained in respect of each class of goods, and a percentage, varying from 5 per cent. to 50 per cent., is added to the invoice values at port of shipment.]

EXPORTS:

For Antigua and Virgin Islands, the manufacturors' values are given, and not free on board at port of shipment. For the other Presidencies, the values are as declared by exporters "free on board" (F.O.B.) at the port of shipment

TRINIDAD AND TOBAGO:-

IMPORTS:

Same as Bahamas (C.I.F.)
[The Trinidad Government states that, as to the method of ascertaining the cost of freight, &c., enquiries are made of the principal importers. Such charges, it is stated, amount to about 15 per cent. of the invoice cost, in most instances.]

EXPORTS:

The values of the goods are as declared by exporters "free on board" (F.O.B) at the port of shipment, except in the case of cocca—of which both high and low grades are exported—when a fair average value is taken.

BERMUDA :-

IMPORTS:

Same as Turk's and Caicos Islands. (Sec. 24 of Act No. 16 of 1898.)

EXPORTS:

The value of the goods represents the "average market price" in Bermuda at the date of shipment.

BRITISH HONDURAS :--

IMPORTS:

The value of the goods represents the invoice value and cost of packages, but not freight and insurance.

EXPORTS:

The values of the goods are as declared by exporters, but exclusive of the cost of placing them on board for export at the place of shipment.

BRITISH GUIANA:-

IMPORTS:

Same as Bahamas (C.I.F.). (Ords. Nos. 7 of 1884 and 1 of 1904.)

EXPORTS:

Same as Newfoundland (F.O.B.)

GIBRALTAR :-

No complete trade returns are published for this Colony.

MALTA:-

IMPORTS:

The trade returns given for this Colony for years prior to 1909 referred only to dutiable articles, for which estimated values only were given, inclusive of insurance, freight, and value of packages (C.I.F.). (Under regulations of the Secretary of State for the Colonies, dated June 29th, 1875.)

[The Maltese Government states that the cost of freight, &c., is obtained from experienced public brokers.]

Exports

No declaration was made by exporters for years prior to 1909, but the value adopted was the average of all current prices (without duty). Such prices were, consequently, exclusive of shipping charges.

[Note,—Arrangements were made in 1909 for declared values to be furnished for both Imports and Exports.]

CYPRUS :-

IMPORTS:

The values given include the invoice value of the goods at the place of purchase, insurance, freight, and value of packages (C.I.F.). (Clauses 4 and 6 of Law No. 22 of 1899.)

[The Cypriot Government states that the cost of freight, insurance, and packages is generally shown on the invoice. If not, the bill of lading is called for, on which the freight is given and the importer supplies information as to insurance and packages.]

EXPORTS:

Same as Newfoundland (F.O.B.). (Clause 12 of Law No. 1 of 1879.)

House of Commons Parliamentary Papers Online.

STATEMENT showing the Bases of the Statistical Values adopted for Imports and Exports in the Trade Returns of the various British Self-Governing Dominions, Crown Goldonies, Possessions, and Protectorates—continued.

FEDERATED MALAY STATES :-

IMPORTS:

In the case of goods imported from Europe on behalf of the Federated Malay States Government, and transhipped at Singapore of Penang, the invoice value of the goods is shown, including the value of packages, insurance and freight (C.I.F.) to the port of consignment. No charges incurred in the Federated Malay States are included. Goods imported from Singapore and Penang slow the "market values" at those places.

EXPORTS

. The daily market values in the Straits Settlements, as far as can be ascertained, are taken in order to obtain the export values.

BRITISH NORTH BORNEO :-

IMPORTS:

The values of the goods imported are those at the place of purchase, inclusive of insurance and freight, and value of packages (C.I.F.)

Exports :

The British North Borneo Co. states that the values of the goods exported are inclusive of insurance, freight, and value of packages (C.I.F.).

SARAWAK, TERRITORY OF :-

IMPORTS:

The values of the goods are those at the place of purchase, inclusive of Sarawak Customs duties, and in some cases of insurance. A very small percentage of imports are from places other than Singapore.

[The Sarawak Government states that no accurate means exist of ascertaining the cost of charges, &c., but it is estimated to be about 5 per cent. of invoice cost.]

EXPORTS

The values of the exports to Singapore are the lauding values in Singapore, inclusive of insurance, freight, and value of packages (C.I.F.). A very small percentage of exports are for places other than Singapore. The values are, in other cases, as declared by exporters, free on board (F.O.B.) at the port of shipment.

ZANZIBAR PROTECTORATE:-

IMPORTS:

The values given include the invoice values of the goods at the place of purchase, inclusive of insurance, freight, and commission (C.I.F.). On goods from Europe, if C.I.F., 5 per cent. is added for commission; if the invoices show no charges, 15 per cent. is added to represent insurance, freight, and commission. The value of packages is not taken into account. On goods from India, percentages varying from 5 per cent. to 25 per cent. are added for freight, &c.

EXPORTS:

The Zanzibar Government states that the export values are as declared by exporters, generally taken to be "free onboard" (F.O.B.) at the port of shipment, but sometimes merchants increase the price in making their invoices.

NOTE.—The statistical values adopted by some of the Colonies for Imports being the declared values at the place of purchase, together with insurance, freight, and value of packages (O.I.F.), and for Exports, the value, free on board (F.O.B.), at the port of shipment, are in accordance with the recommendations of a Committee appointed in 1821 to inquire into the compilation of the Import and Export statistics of the Colonies.

The following are the principal Statements which have been inserted for the first time in this Publication.

Colony, &c., and Subject Matter,	Number of Table.	Page of Volume,
STHAITS SETTLEMENTS: Shipping and Trade Statistics [Note.—The detailed Shipping and Trade Tables which, heretofore, were given separately under each Settlement, have been re-arranged in this publication under the heading of the "Straits Settlements," in order that similar information for the several Settlements of the Colony may be shown in the same Table.]	10-21	6-70
Fiji: Number and Tonnage of British and Foreign Vessels Entered and Cleared from and to each Country during the year 1908.	Fi	285
CAPE OF GOOD HOPE: Number and Amount of Postal Orders Issued and Paid in each of the years 1906, 1907 and 1908.	20	288
BASUTOLAND: Savings Banks Statistics for each of the years ended 30th June 1907 and 1903, and for the year ended 31st March, 1909.	5	294
ORANGE RIVER COLONY: Criminal Statistics for 1908	4 12 13 15	296 299 299 300
BECHUANALAND PROTECTORATE: Criminal Statistics for 1908	2	301
TRANSVAAL: Average Retail Prices at Johannesburg in 1909	23	312
SWAZILAND: Criminal Statistics for the year ended 31st March, 1909	2	313
RHODESIA: Oriminal Statistics for S. Rhodesia for 1908 Postal Statistics for S. Rhodesia for each of the years 1906, 1907 and 1908	3 7	316 318
UGANDA PROTECTORATE: Educational Statistics for the year ended 31st March, 1909 Savings Banks Statistics for each of the years ended 31st March, 1908 and 1909 Live Stock Statistics for each of the years ended 31st March, 1908 and 1909	2 12 17	875 881 882
PROTEOTORATE OF NORTHERN NIGERIA: Imports and Exports from and to Principal and other Countries during the year 1908.	5	411
NEWFOUNDLAND: Number of Immigrants and Emigrants in each of the years ended 30th June, 1906–1908.	2	540
TRINIDAD AND TOBAGO: Live Stock Statistics for the year ended 31st March, 1909	27	672
GIBRALTAR: Live Stock Statistics for each of the years 1906, 1907, and 1908	17	720
GYPRUS: Number and Tonnage of British and Foreign Vessels engaged in the Coasting Trade that Entered and Cleared in each of the years 1906, 1907, and 1908.	9	735
BRITISH SOLOMON ISLANDS PROTECTORATE: Rates of Customs Dutics levied on all Dutiable acticles Imported during the year 1908.	ŧ	772
TONGA OR FRIENDLY ISLANDS: Rates of Customt Duties levied on all Dutiable articles Imported into, and Exported from, the Kingdom of Tonga during the year 1998.	9	778
ZANZIBAR PROTECTORATE: Railway Statistics for each of the years 1905 to 1908	11	784

GEO. J. STANLEY.

COMMERCIAL DEPARTMENT,

BOARD OF TRADE, GWYDYR HOUSE, WHITEHALL, LONDON, S.W.

October, 1910.

STRAITS SETTLEMENTS.

[Note.—The Colony of Labuan was incorporated with the Settlement of Singapore on 1st January, 1907.]

No. 1.—ESTIMATED AREA and POPULATION of EACH SETTLEMENT according to the CENSUS taken in each of the Years 1891 and 1901.

						P	OPULATI	ON.				
G	ESTI-	Wi	·			Coror	RED.			•	mam) a	
SETTLEMENTS.	AREA.	(a)				Malays.		Other Nationalities.		Total.		
	(Sce Note.)	Males.	Females.	Males.	Females.	Males.	Females.	Males.	Females.	Males.	Fomales.	Total.
						CENSUS	ог 1891.					
Singapore •	Sq. Miles. 223	6,218	2,883	100,446	21,462	20,899	15,093	13,767	3,786	141,330	43,224	184,554
Penang ProvinceWellesley(b) Dindings (b)	107 } 288 } 265 }	1,784	1,293	69,569	18,351	54,049	52,707	27,482	10,383	152,884	82,734	235,618
Malacea	659	909	985	14,226	3,935	33,925	36,400	1,277	513	50,337	41,833	92,170
TOTAL	1,542	8,911	5,161	184,241	43,748	108,873	104,200	42,526	14,682	344,551	167,791	512,842
						CENSUS	or 1901.					
Singapore	223	4,924	3,561	180,367	33,674	20,260	15,820	15,324	4,625	170,875	57,680	228,555
Penang ProvinceWellesley(b) Dindings (b)	107 288 265	1,671	1,500	78,776	24,648	53,027	52,973	28,983	12,279	156,807	91,400	248,207
Malacca	659	813	865	15,061	4,407	34,624	38,854	971	392	51,469	44,018	95,487
Тотац	1,542	7,408	5,926	219,204	62,729	107,911	107,147	44,628	17,296	379,151	193,098	572,249

Notes.—Christmas Island was annexed to the Settlement of Singapore in 1900, the Cocos or Keeling Islands in 1903, and Labuan in 1907.

The population of each of these annexed Dependencies at the Consus of 1901 was as follows:—

	CENSUS OF 1901.					
	Males.	Females.	Total.			
Christmas Island	695	p	704			
Cocos or Keeling Islands	301	311	645			
Labuan	5,017	3,394	8,411			
Total	0,016	8,741	9,760			

The total area of the Straits Settlements, including the above-mentioned Dependencies, is about 1,630 square miles and the estimated population was 630,261 persons (420,611 males and 215,650 females) at the end of 1908.

(a) Inclusive of the British Military population (1,322 males and 31 females in 1891, and 417 males and 78 females in 1901).

(b) In 1891 the total population of Province Wellesley numbered 108,117, and of Dindings 3,615; in 1901 the figures were—for Province Wellesley 115,234, and for Dindings 4,113.

16189

No. 2.—NUMBER of BIRTHS and DEATHS which were REGISTERED in the COLONY of the STRAITS SETTLEMENTS in each of the Years 1906, 1907, and 1908.

7		70		Ź		DEATHS.			
*	Ymars.				Males.	Females. TOTAL.		(ω)	
	1906 1907 1908		•••		 Not	stated.	15,434 16,181 18,074	23,140 24,220 27,041	

(a) Approximate figures.

No. 3.—NUMBER of IMMIGRANTS into, and EMIGRANTS from, the COLONY of the STRAITS SETTLEMENTS in each of the Years 1906, 1907, and 1908.

				Імміс	RANTS.	Emigr.	ANTS (a)
	¥.	eàrs.		East Indian Indentured.	Chinese and Indians only.	East Indians.	Chinese (from Singapore only).
1906 1907 1908	•••	 	 	3,674 5,499 5,456	278,861 357,298 255,573	21,879 30,500 30,920	17,257 23,816 19,721

(a) No complete returns of emigration are available.

No. 4.—Number of Schools and Average Enrolment of Scholars in each Settlement in each of the Years 1906, 1907, and 1908.

SETTLEMEN		Number of	Average	ENROLMENT OF	SCHOLARS.				
SETTLEMEN	18.	SCHOOLS.	Males.	Females:	Total.				
			19	06.					
Singapore	··· ···	35	5,494	1,183	(a) 6,667				
Penang and Province	e Wellesley	95	8,043	. 958	9,001				
Malacca		81	5,177	440	5,617				
Тот	AL	211	18,714	2,581	(a) 21,285				
		1907.							
Singapore		35	5,783	1,185	6,968				
Penang and Province	e Wellesley	9Ģ	8,135	1,171	9,306				
Malacca		84	5,455	488	5,943				
Тот	ďa	215	19,373	2,844	22,217				
			19	08,					
Singapore	•••	35	5,868	1,186	7,054				
Penang and Province	e Wellesley	98	8,686	1,356	10,042				
Malacca	•• •••	82	5,605	464	6,069				
Тот	AL	215	20,159	3,006	23,165				

(a) Sic in original.

STRAITS SETTLEMENTS.

No. 5.—Number of Persons Apprehended, Convicted, and Acquitted in each of the Years 1906, 1907, and 1908.

				1906.	1907.	1908.		
Number of Persons Apprehended	ok Summoni	ED Si Po M	ngapore mang alacca	32,530 19,110 3,270	27,845 17,419 2,700	33,781 17,351 3,554		
		Комвек ог	PERSONS	CONVICTED. (4	;)	NUMBER OF		
	For Offences against against the Property. Person.			For other Offences.	Total.	PERSONS ACQUITTED OR DISCHARGED.		
	1906.							
In Police Magistrates' Courte : Singapore Penang Malacca	1,244 1,353 162	996 1,176 173	5,647 2,152 251	19,878 8,540 1,757	27,765 13,221 2,343	4,308 5,385 806		
In Superior Courts (b):	143 148 34	53 44 17		95 30 7	291 222 58	169 ° 282 70		
		-		1907.				
In Police Magistrates' Courts : Singapore Penang Malacca	1,148 1,123 130	909 973 283	2,811 2,067 126	18,608 8,506 1,456	23,476 12,669 1,995	3,951 4,334 655		
In Superior Courts (b): Singapore Penang Malacca	142 123 32	40 57 8		67 30 2	249 210 42	126 200 59		
				1908.				
In Police Magistrates' Courts : Singapore Penang Malacca	1;393 1,173 146	1,065 777 332	2,598 1,769 223	21,733 8,439 1,917	(c) 27,411 12,158 2,618	5,862 4,227 796		
In Superior Courts.(b): Singapore Penang Malacca	183 136 38	41 25 9		72 27 7	296 188 54	220 177 39		

⁽a) Including persons "cautioned and discharged" by Magistrates in Police Magistrates' Courts.
(b) Including persons tried in Courts of two Magistrates.
(c) Sie in original.

No. 6.—Total Gross Amount of the Public Revenue and Expenditure in each of the Years 1906, 1907, and 1908.

	1906.	1907.	1908.
REVENUE \$\text{Dollars} & \mathcal{L} & L	9,674,769	10,023,016	8,969,015
	1,128,723	1,169,852	1,0 1 6,385
EXPENDITURE Dollars	8,803,755	9,499,693	9,837,624
	1,027,105	1,108,297	1,147,723

Notes.—The Colony of Labuan was incorporated with Singapore on January 1st, 1907, but the financial returns for that Dependency have been included in all years in the Table for purposes of comparison.

Conversions into £ sterling have been made at the rate of 2s. 4d. per dollar.

The Straits Settlements silver dollar was made the standard coin of the Colony, by Proclamation of October 5th, 1903, issued under the Straits Settlements (Coinage) Order in Council of June 25th, 1903, and under the same Order in Council the Mexican dollar, as well as the British and Hong Kong dollars under an Order in Council of February 2nd, 1895, were treated as its equivalent. Under Notice of August 24th, 1904, Mexican, British and Hong Kong dollars ceased to be legal tender from August 31st, 1904.

No. 7.—GROSS AMOUNT of the VARIOUS BRANCHES of the PUBLIC REVENUE and EXPENDITURE during the Year 1908.

Branches of Revenue.	Gross Amount,	BRANCHES OF EXPENDITURE.	Gross Amount.
Marrie Samples	Dollars.		Dollars.
Straits Settlements (except Christmas Island	20	Governor	75,820
and Labuan revenue):		Colonial Secretary and Resident Councillors	91,034
Light Dues	142,875	Resident, Labuan	9,373
Shipping Fees (Survey, Registration, &c.)	74,548	Councils Branch	2,170
Land Revenue:		Cadets	22,332
Premiums on Grants	48,669	Land Office	63,530
Rents	346,372	Forest Department District Offices	28,877
Licenses: (a)	63,616	Cararament Printing Office	154,291 89,050
Onium	4,377,632	Treasury	82,071
Opium Spirits	1,282,632	Audit Office	40,688
Spirits	295,266	Treasury	-
Other	126,222	Judges	60,068
Stamps:		Registry	73,124
Revenue Judicial	379,676	Registry of Deeds	4,797
Tr	153,079 97,651	Attorney-General's Department	38,538 17,626
Fees of Office (registration of deeds, inspec-	179,947	Bankruptcy Office Police Courts and District Courts	118,593
tion of animals, and Chinese immigration	,	Sheriffs' Department	18,668
fees, &c.).		Coroners'	10,185
Postal Receipts	472,133	Police and Gaols	926,800
Telegraphs and Telephones	53,426	Coroners'	406,097
Railway Receipts	189,111	Post Office	412,917
Rents (exclusive of Lands) Reimbursements:	65,714	Telephone Exchange	29,065 343,927
From Municipalities	76,410	Marine Department Public Works and Survey Department	300,056
Hospital Charges	70,618	Public Works and Survey Department Public Works, Roads, Streets, Bridges, and	2,129,966
From Municipalities	15,953	Canals.	
Government School Fees	49,758	Railways	451,554
Expenses incidental to "Currency Note	5,414	Military Expenditure	1,879,182
Ordinance, 1899." Widows and Orphans' Pension Fund	53,622	Expenditure under Volunteers Ordinance	50,090 19,279
Prisons:	00,022	Ecclesiastical	560,929
Sale of Prison-made Goods, subsistence	8,528	Pensions and Superannuations	387,066
of prisoners recoverable, &c.	•	Charitable Allowances	12,275
Other Sale of Government property	46,146	Medical	308,007
Sale of Government property Interest on Investments, Profit on Exchange,	2,466 119,775	Interest on Deposits, and Exchange Allowances on Salaries.	2,635
&c.	113,775	E and	14,582
District Collections	10,366	Stationery for all Departments	16,438
Miscellaneous	14,850	Library, Museum, and Botanic Gardens Indian Immigration Department	40,736
Christmas Island Revenue :		Indian Immigration Department	25,526
Rent of Island	1,483	Chinese Protectorate	69,068
Royalty on phosphate exported Other Christmas Island Receipts	72,101 638	Exchange Compensation allowance Land and Houses purchased Water Supply to Public Buildings	48,836
Labuan Revenue :	030	Water County to Dublic Drildings	40,464 20,709
Royalty on coal exported	2,830	Government Analyst	11,923
Port and Harbour Dues	3,271	, Veterinary Surgeons	20,418
	2,983	Local Allowance (b)	86,860
Rents (exclusive of Land)	4,085	Exchange	16,026
Licenses :	27,607	Special Expenses	27,857 178,006
Opium	8,400	Discellaneous	110,000
Tobacco (Import Duty Farm)	3,600		
Other Licenses	2,295	j	
Postal Receipts	2,461	i	
rines and rorietures	754	Į.	
Fees of Office Reimbursements	1,085 ° 829		
Interest and Commission	265	i	
Contribution from Imperial Funds towards expenses of Consulate.	6,421		
District Collections	3,834		
Other Labuan Receipts	1,593		
	8,969,015		9,837,624
1012h }£	1,046,385	101AB	1,147,723

Note.—Conversions into £ sterling have been made at the rate of 2s. 4d. per dollar. See note to Table No. 6, p. 3.

PUBLIC DEBT, 1907-8.—A Loan of £5,000,000 was raised in 1907 under Ordinance No. 4 of 1907.

⁽a) There were no import duties per sein the Straits Settlements in 1908, but the right of levying duties on the sale of opium and spirituous and fermented liquors, whether imported or not, was farmed. The licenses in force in 1908 were farmed for three years from January 1st, 1907.

(b) A temporary allowance of 10% was granted to all officers of the Civil Service drawing sterling or dollar salaries with exchange compensation allowance, except to those officers whose sterling salaries had been increased on the ground of the enhanced value of the dollar.



No. 8.—TOTAL GROSS AMOUNT of the RECEIPTS and PAYMENTS of the MUNICIPALITIES of SINGAPORE, PENANG, and MALAGOA in each of the Years 1906, 1907, and 1908.

	SINGAPORE (a)						Malacca.			
	1906.	1906. 1907. 1908.		1906. 1907.		1908.	1906. 1907.		1908.	
$ \begin{array}{c c} \text{Recaipts} & \text{Dothars} \\ (b) & \text{£} \\ \text{Payments} & \text{Dollars} \\ (c) & \text{£} \\ \end{array} $	2,223,469 259,405 2,211,774 258,040	2,306,749 269,121 2,289,916 267,157	2,429,892 283,487 2,243,471 261,738	894,783 104,886 944,173 110,154	944,737 110,219 891,210 103,975	1,010,117 121,847 942,406 109,917	89,408 10,431 79,835 9,314	85,417 10,315 99,6.7 11,629	92,545 10,797 59,582 10,451	

Note.—Conversions into E sterling have been made at the rate of 2s. 4d. per dollar. See note to Table No. 6, p. 3.

(a) Exclusive of receipts and expenses of the Gas and Electricity Departments—for which, see the following Table.

(b) Exclusive of receipts from Loans. (c) Exclusive of repayments of and expenditure from Loans.

No. 9.—REOEIPTS and PAYMENTS of the MUNICIPALITIES of SINGAPORE, PENANG, and MALACCA during the Year 1908.

		Year 1908.	
RECEIPTS.	Gross Amount.	PAYMENTS.	GROSS AMOUNT.
SINGAPORE:		Singapore:	D - 11 - · · ·
Municipal Fand. Rates 0.1 Houses	Dollars. 1,106,051	Municipal Fund. Salaries and Office Contingencies (including Municipal Engineer's Department).	Dollars. 516,216
,, Land		Roads and Streets	508,359
Fees and Licences	118,466	Bridges	22,032
Fines	48,382	Street Watering	30,011
Rents-Market	253,638	Store and Workshop	22,526
Fines	8,112	Store and Workshop	57,922
Fittings to supplied to private	527,047 33,684	Conservancy	11,5.5 167,611
persons.	. "0,051	Disposal of Refuse and Night Soil	48,458
Reimbursements for Formation of Roads, &c.	27,825	Water Supply	169,364
Interest	21,541	Public Grounds, &c	7,740
Miscellaneous	102,479	Public Grounds, &c Public Lighting Disbursements recoverable	86,571 148,702
		Victoria Memorial Hall and Municipal	23,527
		Buildings.	20,021
		Insurance of Municipal Buildings	10,000
		Contribution to Government for Police	48,000
		Cemetery	4,645
		Donation to Superannuation and Provident Fund.	23,520
		Interest and Sinking Fund	282,407
		Piers and Canals	12,339
	i	Miscellaneous	41,840
40.11		-	. 0 3/5 (71
TOTAL $\left\{egin{array}{ll} \operatorname{Dolling} & & & \\ \pounds & & & \\ \end{array}\right.$	ars 2,429,892	Total { Donat	в 2,243,471 261,738
æ)	200,401	· .	201,100
		Repayment of Loans Dollars	42,600
		Expenditure from Loans ,,	363,171
	Dollars.	Expenditure from Loans ,, Gas Works Fund Dollars	14- 704
Gas Works Fund Electricity ,,		Gas Works Fund Dollars	145,796
Electricity ,,	54,452	Electricity ,, ,,	10,010
or and the second secon		\$	
PENANG:	Dollars. . 422,800	PENANG: Establishments and Contingencies	Dollars. 191,025
Rates (exclusive of Water Rates) Taxes	4- 40-	Roads and Drainage	148,799
Licences	0.00=	Lighting and Street Watering	48,564
Licences	. 63,823	Conservancy	119,567
" Other		Lighting and Street Watering Conservancy Waterworks Stores and Workshops Works and Buildings	58,783
Water Rates		Stores and Workshops	5,121 11,468
Conservancy Electricity Supply Electric Tram ways		Contribution to Government for Police	24,000
Electricity Supply Electric Tramways		Electricity Supply	81,81
Veterinary Department (Fees, Rents, &c.)	35,974	Electricity Supply Electric Tramways	71,86
Veterinary Department (Fees, Rents, &c.) Fees of Office	9,534	Interest and Sinking Fund	104,95
Reimbursements	. 38,060	Private Works	2,18
Interest		Miscellaneous ,	89,27
Miscellaneous	. 17,174	(Doll	ars 942,40
		TOTAL }	
Total $\left\{egin{array}{l} \operatorname{Doll} \ \pounds \end{array}\right.$	ars 1,040,117	i :	
£ dator	121,347	1	ars 20,000
		Expenditure from Loans "	305,55
			
MALAGGA .	Dollars.	MALAGOA:	Dollars.
Rates (Houses and Lands)		Salaries and Office Contingencies	18,48 35,20
Taxes	0,000	Roads	5,97
Vater Supply	0.100	Lighting	3,12
Slaughter House Fees	1 011	Water Supply	5.83
Reimbursements	. 2,633	Interest	6,48
Miscellaneous	0.000	Drainage Works	1,99
		Contribution to Government for Police	19 33
cn.	ollara COSES	Miscellaneous	12,33
	ollars 92,545 10,797	m (Dol	lars 89,589
101.12 1 1			
	20,000	TOTAL {£	10,451
1 &		(*	
1 &	**************************************	Loans Repaid Dol	

Note.—Conversions into £ sterling have been made at the rate of 2s. 4d. per dollar. See note to Table No. 6, p. 3.

A 3

16189

No. 10.—NUMBER and TONNAGE of BRITISH and FOREIGN VESSELS ENTERED and CLEARED at each of the SETTLEMENTS in each of the Years 1906, 1907, and 1908.

			(includ		'ERED. r-Settlemen	t Trade.)		(inolud		ARED. -Settlement	Trade.)	
Years.	SETTLE- MENTS.	BRITISH,		Foreign.		т	OTAL.	Britisii.		For	REIGN.	T	OTAL.
		Vessels.	Tons.	Vessels.	Tons.	Vessels.	Tons.	Vessels.	Tons.	Vessels.	Tons.	Versols.	Tons.
1906	Singapore Penang Malacca	2,609 1,801 1,437	5,608,771 1,966,146 309,645	2,681 523 93	3,064,018 902,313 10,476	5,290 2,324 1,530	6,672,789 2,868,459 320,121	2,608 1,801 1,437	3,602,126 1,966,146 309,645	2,673 523 93	3,059,428 902,313 10,476	5,281 2,324 1,530	6,661,549 2,868,459 320,121
į	Total	5,847	ó,884,562	3,297	3,976,807	9,144	9,861,369	5,846	5,877,917	3,289	3,972,212	9,135	9,850,129
1907	Singapore Penang Malacca		3,560.255 1.957,837 277,381	2,593 521 63	3,235,392 968,433 6,508	5,168 2,355 1,418	6,795,647 2,956,270 283,889	2,578 1,820 1,355	3,560,628 1,980,601 277,381	2,583 522 63	3,223,455 971,495 6,598	5,161 2,342 1,418	6,784,083 2,952,096 283,889
į	Total	5,764	5,825,473	3,177	4,210,333	8,941	10,035,806	5,753	5,818,610	3,168	4,201,458	8,921	10,020,068
1908	Singapore Penang Malacca Labuan(a)	1,965 1,417 47	3,653,008 2,455,363 330,298 58,601	2,682 544 1 96	3,331,572 974,961 643 87,103	5,187 2,509 1,418 143	6,984,980 3,430,329 330,941 145,704	2,487 1,974 1,417 47	3,623,129 2,460,835 830,298 58,601	2,674 541 1 97	3,325,096 971,664 643 88,005	5,161 2,515 1,418 144	6,948,225 3,432,519 330,941 146,606
ال	Total	5,934	6,497,275	3,323	4,394,679	9,257	10,891,954	5,925	6,472,883	3,313	4,385,408	9,238	10,858.291

Note.—The above figures are exclusive of the number and tonnage of Warships, Transports, and Yachts (see Table No. 13), and of Native Craft and vessels under 50 tons (see Table No. 14).

(a) Labuan was treated in the Shipping Returns for 1908, for the first time, as forming part of the Colony of the Straits Settlements—the returns for that Dependency of Singapore being given separately for that year.

No. 11.—NUMBER and TONNAGE of VESSELS ENTERED and CLEARED at each of the SETTLEMENTS in the Foreign Trade and in Trade between the Settlements in each of the Years 1906, 1907 and 1908.

				ENT	ERED.			CLEARED.					
YEARS.	SETTLE- MENTS.		In In Trade.	BETW	l'rade een the ements.	т	Total.		ln en Trade,	BETWI	TRADE EEN THE EMENTS.	To	OTAL.
			Tons.	Vessels.	Tons.	Vessels.	Tons.	Vessels.	Tons.	Vessels.	Tons.	Vessels.	Tons.
1996	Singapore Penang Malacca	4,817 1,906 769	6,466,411 2,875,488 159,650	478 418 761	206,378 493,026 160,471	5,290 2,324 1,530	6,672.789 2,868,459 320,121	4,788 1,990 989	6,466,186 2,541,580 191,878	493 884 541	195,363 826,879 128,248	5,281 2,324 1,580	6,661,549 2,868,459 320,121
Ļ	Total	7,492	9,001,494	1,652	859,875	9,144	9,861,869	7,767	9,199,639	1,368	650,490	9,135	9,850,129
1907	Singapore Penang Malacca	4,679 1,856 731	6,604 173 2,363,260 141,989	489 499 684	191,474 598,010 141,900	5,168 2,355 1,418	6,795,647 2,956,270 283,889	4,594 1,973 968	6,571,819 2,591,287 176,825	567 369 450	212.264 360,809 107,064	5,161 2,342 1,418	6,784,083 2,952,096 283,889
(Total	7,269	9,109,422	1,672	926,384	8,941	10,035,806	7,535	9,839,981	1,386	680,137	8,921	10,020,068
1908	Singapore Penang Malacea Labuan (a)	1,724 1,883 680 143	6,761,019 2,557,483 158,594 145,704	463 626 738	228,961 872,846 172,487	5,187 2,509 1,418 143	6,984,980 8,430,329 380,941 145,704	4,717 2,076 989 144	6,723,152 2,951,234 201,010 146,606	444 439 479	225,078 481,285 129,981	5,161 2,515 1,418 144	6,948,225 8,482,519 880,941 146,606
į	Total	7,430	9,622,710	1,827	1,269,244	9,257	10,891,954	7,876	10,022,002	1,862	836,289	9,238	10,858,291

Note.—See note to previous Table,

(a) Labuan was treated in the Shipping Returns for 1903, for the first time, as forming part of the Colony of the Straits Settlements. The trade of Labuan with the other parts of the Colony was not, however, shown as "Inter-Settlement Trade" in the Shipping Returns for that year.

No. 12.—Number and Tonnage of Sailing and Steam Vessels Entered and Cleared at each of Settlements in each of the Years 1906, 1907 and 1908.

Valo	Settle-		(inolud		TERED. r-Settlemen	t Trade.)	CLEARED. (including Inter-Settlement Trade.)					
Years.	ments.	SAILING.		STEAM.		TOTAL.		SA	ILING.	S	TEAM.	T	OTAL.
		Vessels.	Tons.	Vessels.	Tons.	Vessels.	Tons.	Vessels.	Tons.	Vessels.	Tons.	Vessels.	Tons.
1906	Singapore Penang Malacca	20 3	16,269 402	5,270 2,321 1,530	6,656,520 2,868,057 320,121	5,290 2,324 1,530	6,672,789 2,868,459 320,121	22 3 —	19,420 402	5,259 2,321 1,530	6,642,129 2,868,057 320,121	5,281 2,324 1,530	6,661,549 2,868,459 320,121
Į	Total	23	16,671	9,121	9,844,698	9,144	9,861,869	25	19,822	9,110	9,830,307	9,135	9,850,129
1907	Singapore Penang Malacca	13 3	10,406 2,113	5,155 2,352 1,418	6,785,241 2,954,157 283,889	5,168 2,355 1,418	6,795,647 2,956,270 283,889	12 1 —	10,242 1,880	5,149 2,341 1,418	6,773,841 2,950,216 283,889	5,161 2,342 1,418	6.784,083 2,952,096 283,589
l	Total	16	12,519	8,925	10,023,287	8,941	10,035,806	13	12,122	8,908	10,007,946	8,921	10,020,068
1908	Singapore Penang Malacca Labuan (a)	10 6 —	4.038 1,708	5,177 2,503 1,418 (b) 143	6.980.942 3,428,621 330,941 (b) 145.704	5,187 2,509 1,418 143	6,984,980 8,430,829 330,941 145,704	8 7 —	3,158 1,921	5,153 2,508 1,418 (b) 144	6,945,067 8,430,598 330,941 (b) 146,606	5.161 2,515 1,418 144	6,948,225 3,432,519 330,941 146,606
l	Total	16	5,746	9,241	10,886,208	9,257	10,891,954	15	5,079	9,223	10,853,212	9,238	10,858,291

No. 13.—Number and Tonnage of Warships, Transports and Yachts Entered and Cleared at each of the Settlements in each of the Years 1906, 1907 and 1908.

				G		ENT	ERED.	CLE	ARED.
	1 E	ARS.		SETTLEMENT	rs.	Vessels.	Tons.	Vessels. Tons.	
1906		•••	{	Singapore Penang Malacca		211 23 39	566,975 27,792 6,600	211 23 39	5 6 6,975 27,792 6,600
			į. C	Total Singapore		273 159	601,367 357,649	273 159	601,367 357,649
1907				Penang Malacca	•••	18 34	38,880 33,828	18 34	38,880 33,828
			ſ	Total Singapore Penang		211 137 24	430,357 277,378 56,470	137 23	277,378 56,363
1908				Malacca Labaan (a)	•••	31 23	38,447 17,186	31 24	38,447 26,986
			ţ	Total	•••	215	389,481	215	399,174

(a) See note (a) to Table No. 10.

No. 14.—Number and Tonnage of Native Craft and Vessels under 50 Tons Entered and Cleared at each of the Settlements in each of the Years 1906, 1907 and 1908.

	SETTLE-		(inoludi		ERED. Settlement	t Trade.)			(includi		ARED. Settlement	t Trade.)	
Years.	MENTS.	BRIT	rish,	For	EIGN.	'To	ral.	Bri	TISH.	For	EIGN.	To	TAL.
,	,	Vessels.	Tons.	Vessels.	Tons.	Vessels.	Tons.	Vessels.	Tons.	Vessels.	Tons.	Vessels.	Tons.
1906	Singapore Penang Malacca	5,049 1,416	332,105 66,031 Cannot	4,483 3,505 be stated.	214,709 99,917	9,532 4,921 1,196	546,814 165,948 25,159	5,107 1,420	338,958 66,253 Cannot b	4,472 3,543 be stated.	214,778 101,059	9,579 4,963 1,241	558,786 167,312 25,832
{	Total			_	_	15,649	787,921					15,783	746,880
1907	Singapore Penang Malacca	5,238 1,329 432	343,500 61,622 9,528	3,802 3,610 799	183,814 96,201 15,233	9,040 4,939 1,231	527,314 157,823 24,761	5,877 1,829 411	354,236 61,622 11,465	3,842 3,597 828	185,373 96,030 13,012	9.219 4,926 1,234	539,609 157,652 24,477
l	Total	6,999	414,650	8,211	295,248	15,210	709,898	7,117	427,323	8,262	294,415	15,379	721,738
1903	Singapore Penang Malacca Labuan(a)	6,191 1,728 }	359,020 67,462 Cannot	3,064 3,955 be stated.	147,381 104,244 {	9,255 5,688 1,280 1,379	506,401 171,706 25,158 20,271	6,262 1,728 }	364,081 67,461 Cannot l	3,100 3,986 oe stated.	148,659 106,296 {	9,362 5,714 1,220 1,577	512,740 173,757 25,143 20,260
Į	Total	_				17,747	723,536			_		17,882	731,900

(a) See note (a) to Table No. 10.

16189

⁽a) See note (a) to Table No. 10.

Note.—See note to Table No. 10.

(b) Including sailing vessels—not separately distinguished in the original returns.

No. 15.--Number and Tonnage of Sailing and Steam Vessels of each Nation (a) Entered and Cleared with Cargoes and in Ballast at each of the Settlements during the Year 1908.

		(inoludi		ERED. Settlemen	it Trade.)		(inoludi		EARED. Settlemen	it Trade.)	
NATIONALITY OP Vessels,	WITH	CARGOES.	In BA	LLAST.	T	OTAL.	With	CARGORS.	In B	Allabt.	Т	OTAL.
	Vessols.	Tons.	Vessels.	Tons.	Vessels.	Tons.	Vessels.	Tons.	Vessels.	Tons.	Vessels.	Tons.
						Sing	PORE.					
British	2,177 58 60 8 275 30 530 1,283 1 175 27 24 26	3,605,898 48,180 161,513 13,941 211,388 63,074 932,838 733,892 2,903 413,503 67,315 63,411 99,852 24,317	28 — 4 — 5 — 6 14 — — — — — — — — — — — — — — — — — —	47,610 	2,505 58 64 8 280 30 536 1,247 1 175 27 24 26 61	3,653,008 48,180 169,275 13,941 217,023 63,074 944,238 742,505 2,903 413,503 67,315 63,411 99,852 24,317	2,339 56 60 255 27 421 1,178 1 173 26 24 26 62	3,263,084 47,216 162,627 11,963 191,701 58,803 800,458 665,295 2,903 408,846 64,660 63,411 98,773 24,242	148 	360,045 	2,487 56 64 8 281 29 530 1,246 174 27 24 27 62	3,623,129 47,216 169,275 13,941 219,181 62,908 937,790 740,210 2,903 409,404 67,315 63,411 101,702 24,242
Japanese American Total	144 1 5,130	461,773 662 6,903,960		S1,020	144 1 5,187	461,773 662 6,984,980	137 - 4,791	6,330,149	370	618,076	145 - 5,161	6,948,225
201112							ANG.					
							······		ii		I	
British	1,965 3 37 7 236 175 1 22 25 34	2,455,3 i8 7,583 6,441 37,487 16,631 519,824 104,193 3,442 57,198 95,824 125,676			1,965 3 3 37 7 236 175 1 22 25 34	2,455,368 7,583 6,441 87,487 16,631 519,824 104,193 3,442 57,198 95,824 125,676	1,951 3 2 36 7 234 164 1 22 25 33 1	2,423,860 7,583 4,397 36,617 16,631 518,833 96,839 3,442 57,198 95,824 123,1 18	23 - 1 - 11 - - - 1	36,995 870 7,692 2,478	1,974 3 2 37 7 234 175 1 22 25 34 1	2,460,856 7,583 4,397 37,487 16,631 518,883 103,931 3,442 57,198 95,824 125,676 662
Тотат	2,509	3,480,329	-	_	2,509	3,430,329	2,479	3,385,084	36	47,435	2,515	3,432,519
			<u> </u>			MAI	ACCA.					
British German	1,417	850,298 643	=	=	1,417	330,298 643	1,417	330,298 643	=	=	1,417	330,298 643
Тотаь	1,418	330,941	-		1,418	330,941	1,418	330,941	_		1,418	330,941
						LAI	UAN.					
British Foreign (b)	47 96	58,601 87,103	=		47 96	58,601 87,103	47 97	58,601 88,005	=		47 97	58,601 88,005
Тотав	143	145,704	-	-	143	145,704	144	146,606	-		144	146,606

Note.—See note to Table No. 10.

House of Commons Parliamentary Papers Online. Copyright (c) 2006 ProQuest Information and Learning Company. All rights reserved.

 ⁽a) The tonnage of the Sailing and Steam vessels of each nation cannot be distinguished. For the tonnage of both Sailing and Steam vessels of all nationalities, see Table No. 12.
 (b) Further details of the nationalities of the vessels cannot be given.

Аō

No. 16.—Number and Tonnage of British and Foreign Vessels Entered and Cleared from and to each Country, with Cargoes and in Ballast, at each of the Settlements, during the Year 1908.

COUNTRIES		Ж ітн С	ARGOES.			In Ba	LLAST.		With	Cargoes	and in B	ALLAST.
FROM AND TO WHICH ENTERED OR	Brit	usii.	Fori	HGN.	Bait	1811.	Fori	EIGN.	BRIT	rish.	Fon	eign.
CLEARED.	Vessels.	Tons.	Vessels.	Tons.	Vessels.	Tons.	Vessels.	Tons.	Vessels.	Tons.	Vessols.	Tons.
e van erstaan ee pris e	··	**'	'		SING	APORE :	ENTERE	ED.			`	
		i				-						
United Kingdom	182	626,202	30	98,457		-	1	760	182	626,202	31	99,207
British Possessions and Protectorates : South Africa	9	22,770	l	166		_	_		9	22,770	1	166
Mauritius		_ '	1	895	_		_	_	-	_	1	895
Aden	1	2,766	-	_	-	_	-	_	1	2,766	 -	-
India : Bombay and Mala- bar Coast.	34	135,491	63	129,009	_	-	1	617	34	135,491	64	129,626
Burma	55	129,367	20	26,931	_		-	_	55	129,367	20	26,931
Calcutta	94	240,268	13	22,421		0 000	_	_	94 50	240,268 173,750	13 2	22,421 2,027
Madras and Coro- mandel Coast.	49	171,422	2	2,027	1	2,325	_		50	110,100	ء ا	2,021
Malacca and Penang	437	202,311	23	17,126	1	1,770	2	2,754	438	204,081	25	19,880
Labuan	-	_	14	12,154	1.	367	i —	_	1	367	14	12,154
Christmas and Cocos Islands.	20	9,620	-	_	_	_	_	_	20	9,620	_	_
Federated Malay States.	400	152,535	13	884		_	1	271	400	152,635	14	1,155
Johore	74	10,994	_	_	-		-	-	74	10,994	-	_
Ceylon	2	3,934	8	21,146	1	4,944	2	2,088	3	8,878	10	23,234
British North Bornec	-	_	16	13,526	-	_	-	_		-	16	13,526
Sarawak	-	_	60	48,889	I I			0.559	-	240.450	60 73	48,889 188,919
Hong Kong	119	348,467	70	186,166	l	992	3	2,758	120	349,459		
Commonwealth of Australia	72	150,697	11	26,752	1	86	1	3,623	73	150,788	12	80,875
Ocean Island	2	4,388	_		_	_	_	_	2	4,388	_	
Foreign Countries : Russia	ı.	4,863	21	58,177	_		_	_	1	4,863	21	58,177
Russian Siberia	1	2,274	24	68,328	_	_	_	_	1	2,274	24	68,328
Denmark		_	12	26,125	_	_	 -		-		12	26,125
Germanyi.	1	2,965	61	246,350	-	_	-	-	1-	2,965	61 ;	246,850
Holland	-	-	40	124,366	-	-] -			<u> </u>	40	124,366
Dutch Possessions	497	368,255	1,286	712,389	7.	7,093	6	4,856	504	375,348	1,292	716,725 75,642
Belgium	9	24,896	23	75,642		-	ļ —		9	24,896	43	149,687
France French Possessions(a)	38	106 850	43 112	149,687		992	- 5	4,720	39	107,842	117	177,822
Spain		106,850	7	16,868	`		<u> </u>				7	16,868
Austria-Hungary	_	_	12	46,893	l –		_	-	_	_	12	46,893
Egypt	1	2,329	3	6,636	-		-	-	ı	2,329	3	6,636
Arabia	5	16,128	-	-	-	-	-	-	5	16,128	-	
Siam	68	82,332	403	309,467	ð	5,707	3	949	78	88,039	406	810,416
Malay Peninsula (Native)	43	7,191	3	434	-	-	1 -	_	43	7,191	3	434
China	89	230,218	87	113,151	1	2,922	1	2,546	90	238,140	88	115,697
Japan	94	800,575	140	497,482	7	19,013	3	8,003	101	319,588	143	. 505,485 23,196
United States Philippine Islands	51 29	154,295 90,995	8 23	23,106 43,720	_ 1	1,396		=	51 30	154,295 92,391	23	48,720
TOTALS OF BRITISH)		ļ	ļ			<u></u>	90	99.410	2,505	3,653,008	2,682	3,331,972
AND OF FOREIGN	2,477	[8,605,398	√	3,298,562	28	47,610	29	33,410		0,000,000	<u> </u>	
TOTAL Vessels			5,130		1		57		1		5,187	
Tons		6,90	3,960			8	1,020		<u> </u>	. 6,	984,980	sidaniis.

Note.—Exclusive of the number and tonnage of Warships, Transports, Yachts, Native Craft, and vessels under 50 tons.

(a) Inclusive of the French Indo-China Protectorate.

16189

No. 16.—NUMBER and TONNAGE of BRITISH and FOREIGN VESSELS ENTERED and CLEARED from and to EACH COUNTRY, with CARGOES and in BALLAST, at each of the SETTLEMENTS during the Year 1908—continued.

Countries	-	With C	JARGOES,			In Ba	LLAST.		With	Cargoes	and in B	ALLAST.
PROM AND TO WHICH ENTERED OR QLEARED.	Bar	rish.	For	cion.	BRIT	1811.	For	EIGN.	Bar	risn.	F он	EIGN.
OBENIED.	Vessels.	Tons.	Vessels.	Tons.	Vessels.	Tons.	Vessels.	Tons.	Vessels,	Tons.	Vessels.	Tons.
					SIN	GAPORE	E: OLEA	RED.				
United Kingdom	64	247,522	17	44,500	1	2,730	_	_	65	250,252	17	44,500
British Possessions and Protectorates: South Africa	3	7,066	_	-	1	3,923	_	_	4	10,989	_	_
Mauritius	1	442	2	1,733	_	_	1	1,481	1	442	3	3,21
Aden	1	2,919		_	-	_	_		1	2,919	: -	_
India : Bombay and Mala- bar Coast.	32	121,801	67	139,117	_		_		82	121,801	67	139,11
Burma	18	42,912	19	26,922	23	62,211	6	15,506	41	105,123	25	42,42
Calcutta	120	295,890	15	27,594	21	60,478	1	3,466	141	356,368	16	31,06
Madras and Coro- mandel Coast.	53	183,974	3	5,431	2	5,216	_		55	189,190	3	5,43
Malacca and Penang	411	199,207	33	25,866	-		-	_	411	199,207	33	25,86
Labuan	_		-	-	2	2,482	_	-	2	2,482	-	_
Christmas and Cocos Islands.	22	14,509	-	-	6	14,518	-	-	28	29,027	-	-
Federated Malay States.	413 · 89	156,732 14,585	19	2,447		-	_		413 89	156,732 14,585	19	2,44
	2	7,621	-	6,766	_	_		1,871	2	7,621	ő	8,63
Ceylon British North Borneo		7,021	14	12,836	_	_		1,871		7,021	14	12,83
	_		58	48,152	_		6	1,507	_		64	52,65
Hong Kong	55	119,824	37	91,641	_		3	4,454	55	119,824	40	96,09
Commonwealth of	•			, i				1,201				1
Australia J	56	106,465	1	2,308	12	29,198	-	-	68	135,663	1	2,30
- Dominion of New Zealand,	4	12,470	_	-	_		_	-	4	12,470	_	-
Ocean Island		-	-		1	2,197		-	1	2,197	-	-
Dominion of Canada		-	-	<u></u>	. 2	5,985	_	-	2	5,985	_	-
Foreign Countries :	_	_	25	67,756		_	1	2,546	_		26	70,30
Russian Siberia	2	4,355	28	77,388	_	_			2	4,355	28	77,38
Sweden	1	2,153	_		_	_		l _	i	2,153	_	
Denmark			16	37,762	l '		∥		_	_	16	37,76
Germany	2	5,781	81	300,544	_		 		2	5,781	81	300,54
Caroline Island	_	_	1	789	_	_	_	_		_	1	78
Holland	8	9,405	27	81,396	_		∥ –	_	3	9,405	27	81,39
Dutch Possessions	432	194,479	1,175	605,748	56	121,464	86	87,614	488	815,943	1,261	693,30
Belgium	65	238,178	32	124,237			-	-	65	238,178	32	124,2
France	,	- 1	42	135,282	-		-	_	_	-	42	185,2
French Possessions (a)	17	24,668	72	98,715	9	23,619	21	23,330	26	48,287	93	122,04
Italy			1	2,282	-		-	-	-	-	1	2,2
Austria-Hungary	1	2,759	11	43,258	-		∥ –	-	1	2,759	11	43,2
Egypt	12	81,768	3	7,475	2	5,289	-	-	14	40,007	3	7,4
Siam	56	40,672	387	290,619	6	10,032	. 92	106,671	62	50,704	479	397,2
Malay Peninsula (Native)	32	4,345	4	1,109	-	_	-	-	32	4,845	4	1,1
China	108	294,763	39	67,785	1	2,607	2	2,110	109	297,370	41	69,8
Japan	198	650,035	172	613,083	-		1	651	198	650,035	173	613,7
United States	52	183,226	7	22,120	1	3,175	-	-	53	186,401	7	22,1
Philippine Islands	13	37,148	40	54,501	2	4,971	-	-	15	42,119	40	54,5
South America	1	2,410					1	3,824	1	2,410	1	3,8
TOTALS OF BRITISH }	2,339	3,263,084	2,452	3,067,065	148	360,045	222	258,031	2,487	3,623,129	2,674	3,325,0
į Vessels		· ·	1,791				370		1	ň	,161	
TOTAL			•						l		•	
(Tons		ច,ដន	0,149			618	3,076		6,948,225			

.Vote.—Exclusive of the number and tonnage of Warships, Transports, Yachts, Native Craft, and vessels under 50 tons.
(a) Inclusive of the French Indo-China Protectorate.

No. 16.—NUMBER and TONNAGE of BRITISH and FOREIGN VESSELS ENTERED and CLEARED from and to EACH COUNTRY, with CARGOES and in BALLAST, at each of the SETTLEMENTS during the Year 1908 continued.

continued.													
Countries		With Ca	argoes,			In Ba	LLAST.		With (Cardoes A	ND IN B	allast.	
FROM AND TO WHICH ENTERED OR CLEARED,	Bri	TISH.	Fon	EIGN.	Brit	твн.	For	eign.	Bri	TISH.	For	EIGN.	
0 0	Vessels.	Tons.	Vessels.	Tons,	Vessols.	Tons.	Vossels.	Tons,	Vossels.	Tons.	Vessels.	Tons,	
					P	ENANG:	ENTER	ED.					
United Kingdom	123	428,688			_		_		123	428,688			
British Possessions and Protectorates:		·								·			
Natal India :	-		ı	2,044	-		-	_	-	_	1	2,044	
Bombay and Malabar Coast	31	123,425	22	45,440	_	-	-		31	123,425	22	45,440	
Burma Calcutta	126 76	166,301 190,402	36	38,473	_	_	_	_	126 76	166,301 190,402	36	38,478	
MadrasandCoro-) mandel Coast	49	172,728	ì	693	_	-			49	172,728	1	1 698	
Singapore	471 53	641,990 10,219	101	219,994 643	_	_	_	_	471 53	641,990 10,219	161	219,994 648	
Cocos Island	-"		i	662		=	_	_		10,210	i	662	
Federated Malay }	344	66,371 8,281	- .	4.070	-		-	-	344	66,371	l -,		
Ceylon Hong Kong	55	135,441	1 7	4,879 21,651	_	_	=	_	2 55	8,281 135,141	7	4,879 21,651	
Commonwealth of Australia	3	8,165	1	3,561	. —		-	-	3	8,165	1	3,561	
Foreign Countries : Russian Siberia	_		2	5,524	_	_	_			_	2	5,524	
Germany Dutch Possessions	399	2,966 88,682	52 247	224,208 122,495	_		_	_	399	2,966 88,862	52 247	221,208 122,498	
Belgium French Indo-)	3	11,791		9 8 9 0	-	-	-	-	3	11,791			
China Colony J Austria-Hungary		_	8	2,839 30,369	_	_	_	_	_	_	8	2,889 30,369	
Africa (a) Arabia	3 3	7,991 8,858	_2	5,933		_	=	_	3	7,991 8,858	_2	5,933	
Siam China	122 54	37,130 171,754	1 2	831 4,356	-	_	_	1111	122 54	37,130 171,754	1 2	831 4,356	
Japan	41	150,813 18,487	56	240,363	_	_	_		41 5	150,813 18,487	56	210,368	
Philippine Islands	ĭ	4,885	-	_	_		_	-	ï	4,885		_	
TOTALS OF BRITISH AND OF FOREIGN	1,965	2,455,868		974,961					1,965	2,455,368		974,961	
TOTAL { Vessels Tons		3,43	2,509 30,329			-	_ _ 			3,430	2,509 0,329		
					PE	NANG: (DEAREI). 			·		
United Kingdom British Possessions and Protectorates: India:	15	67,008	_	_	-		_	_	15	67,008	_	_	
Bombay and a Malabar Coast	25	112,522	20	58,813	2	278	-	-	27	112,800	20	53,818	
Burma Caloutta	85 110	66,546 267,569	40 5	53,639 19,362	3 6	7,274 15,116	_1	2,478	86 116	73,820 282,685	41 5	56,117 19,362	
MadrasandCoro- mandel Coast	16	58,023	4	12,054		_	<u> </u>	_	16	53,023	4	12,054	
Singapore	333 51	425,545 10,053	52 1	42,404 643	_1	1,770	_1	870	334 51	427,315 10,053	53 1	43,274 648	
Malacca Federated Malay States	844	66,435	<u>-</u> `		_	_	. –	-	344	66,435	1)	-	
Hong Kong	31	61,931	13	28,865	-		_	_	31	61,931	13	28,865	
Commonwealth of Australia	2	8,288	-	-	1	8,160	_	-	3	11,448	_	_	
Foreign Countries:		_	3	7,583	_	-	_	-	_	=	3 1	7,583 2,381	
Russian Siberia Sweden		=	1	2,381 2,180	=	_	= = = = = = = = = = = = = = = = = = = =	=	=	=	i 8	2,180	
Denmark Germany	2	5,781	8 51	18,848 209,918		=	=	=	7	5,781	51	18,848 209,918	
Holland Dutch Possessions	183	4,225 124,582	225	103,752	_ 8	9,195	11	7,092	491	4,225 133,777	286	110,844	
Belgium Prance	56	205,875	28 1	109,061 1,589	_	_	=	=	-66	205,875	28 1	109,061	
French India Italy	36	127,042	_ 1	2,282 1,123	=	=	=	=	36	127,042	-!	2,282 1,123	
Siam China	121 77	36,801 228,937	1 6	11,858	_2	202	=	_	123 77	37,003 228,937	6	11,858	
Japan Philippine Islands	134 1	423,968 3,369	64	271,345		=	=	=	134 1	423,968 3,869	64	271,845	
New York British Columbia Pacific Ports (a)	30	124,365	8	8,574	-	_	_	-	30	124,363	3	8,574	
TOTALS OF BRITISH } AND OF FOREIGN.	1,951	2,423,860	528	961,224	28	36,995	13	10,440	1,974	2,460,855		971,661	
TOTAL { Vessels	1	2	,479 ,084				36 435			2,515 3,432,519			

Note:—Exclusive of the number and tonnage of Warships, Transports, Yachts, Native Craft and vessels under 50 tons.

(a) So described in the original Returns.

A 6

No. 16.—Number and Tonnage of British and Foreign Vessels Entered and Cleared from and to each Country, with Cargoes and in Ballast, at each of the Settlements during the Year 1908—continued.

		With C	argoes,			In BA	LLAST.	<u> </u>	With	DARGOES	AND IN B	ALLAST.		
COUNTRIES PROM AND TO WHICH ENTERED OR CLEARED.	Brit	usu,	Fore	ign.,	BRIT	risii.	Fori	eign.	Bri	rish.	For	EIGN.		
i l	Vessels.	Tons.	Vessels,	Tons.	Vessels,	Tons.	Vessels.	Tons.	Vessels.	Tons.	Vessels.	Tons.		
·	1				MA	LACCA:	ENTERI	ED.						
British Possessions and Protectorates: Singapore Penang Federated Malay States Johore	735 8 455 192	171,855 582 132,663 22,484	= 1 -	· 	 -	= - -	_ _ _	<u> </u>	735 ' 3 455 192	171,855 582 132,663 22,484	_ _ _ _			
Foreign Countries : Sumatra	32	2,714		_	_	-	_		32	2,714	_	_		
TOTALS OF BRITISH }	1,417	330,298	1	643	-		_		1,417	330,298	1	643		
TOTAL { Vessels Tons		1, 330,	418 941			-	-			1, 330,	418 941			
					MA	LACCA:	CLEARE	D.						
British Possessions and Protectorates: Singapore	1	129,810 121 152,846 45,545	1	· 648 	<u>-</u> -	_ _ _	11 1 1	1111	478 1 514 885	129,810 121 152,846 45,545	= - 1	- 643 -		
Foreign Countries: Sumatra	39	1,976						_	89	1,976		-		
TOTALS OF BRITISH AND OF FOREIGN }	1,417	330,298	1	643			_		1,417	330,298	1	648		
TOTAL { Vessels Tons		1,4 880,9	118)41			_	- · -			330,	418 941	,		
					ΓŅ	BUAN:	ENTERE	D,						
All Countries (a)	47	58,601	96	87,103		-		_	47	58,601	96	87,103		
TOTALS OF BRITISH AND OF FOREIGN	47	58,601	96	87,103]	-	_	_	47	58,60 t	96	87,103		
TOTAL { Vessels Tons		145,70					-			145,7	48 04			
l.					LA	BUAN:	CLEARE	D,						
All Countries (a)	47	58,601	97	88,005					47	58,601	97	88,005		
TOTALS OF BRITISH }	47	53,601	97	88,005	5			-]	47	58,601	1 97 88,00			
TOTAL { Vessels Tons	144 146,606					-	-			146,6	44 ·			

Note.—Exclusive of the number and tonnage of Warships, Transports, Yachts, Native Craft and vessels under 50 tons.

(a) Details of the various Countries from and to which vessels Entered and Cleared at Labuan are not available.

No. 17.—Total Value of Imports and Exports (excluding Inter-Settlement Trade (a)) distinguishing Merchandise and Bullion and Specie, into and from each of the Settlements in each of the Years 1906, 1907 and 1908.

37	1	C many m		(excluding	IMPORTS (b). Inter-Settlem	ent Trade.)	(excluding	Exports, Inter-Settlem	ent Trade.)
Yелі	us.	Settle	ients.	Merchandise.	Bullion and Specie. (c)	Total.	Morchandiso.	Bullion and Specie, (0)	Total,
	ſ	Singapore .	Dollars	229,808,240	17,387,064	247,195,304	194,877,529	26,392,319	221,269,848
		Penang .	,,	86,968,562	8,671,809	90,639,871	84,765,678	3,189,314	87,954 987
1906	}	Malacoa .	"	1,229,206	243,910	1,473,116	1,707,419	78,555	1,780,974
			Dollars	318,006,008	21,302,283	389,308,291	281,350,621	29,655,188	311,005,809
	Ų	Total .	{ æ	37,100,701	2,486,266	39,585,967	32,824,239	3,459,172	36,281,011
	۲	Singapore .	Dollars	234,435,486	21,563,983	255,999,469	194,967,688	16,108,722	211,376,410
	ì	Penang	,,	87,252,489	5,943,272	98,195,761	86,088,082	6,608,946	92,697,028
1907	{	Malacca .	,,	1,342,212	32,760	1,374,972	1,222,964	5,505	1,228,469
			(Dollars	323,030,187	27,540,015	850,570,202	282,278,734	23,023,173	806,801,807
	Ĺ	Total	æ } '''	37,686,855	3,213,002	40,899,857	52,932,519	2,686,037	25,018,556
	۲	Singapore(d)	Dollar	207,745,599	17,469,733	225,215,532	178,925,589	9,808,971	183,734,560
1		Penang	,,	87,532,360	2,133,050	89,665,410	86,289,763	1,505,587	87,515,100
		Malacca	,,	1,072,690	4,351	1,077,041	1,744,857	1,344	1,748,891
1908		Labuan (c)	,,	412,346	25,810	458,156	699,360	65'69'6	792,280
	j	m	Dollar	296,762,995	19,632,944	316,395,939	262,609,560	11,208,555	272,818,124
	· ·	Total	∫ #	84,622,350	2,290,510	86,932,860	80,637,783	1,307,065	81,940,648

Note,—Conversions into £ sterling have been made at the rate of 2s. \$\frac{1}{2}d\$, per dellar in each of the above-mentioned years. See note to Table No. 6, p. 3.

(a) i.e., between Singapore, Penang (including Dindings) and Malacca, and, in 1908, also Labuan and the Change and Cocos Islands, which were treated in the Customs Returns, for the first time, as forming part of the Colany of the Straits Settlements. For the Inter-Settlement Trade, see the next Table.

(b) It is stated in the original Returns that "Imports represent goods sent to the different Settlements for "consumption and distribution, but do not include those articles sent to other countries via Singapore and Ponang, either "when transhipped direct or temporarily stored."

"The first port of shipment is generally accepted as denoting the country of production, and Switzstiand, for "instance, which has no scaboard, does not appear in the returns."

"Produce is frequently shipped to Europe on optional bills of lading, and the first port stated is in such onset taken "as denoting the country of consumption but in any comparison of such goods it is more accurate to trust the Continent "of Europe as whole."

(a) Excluding copper coin.

(b) Including the Ohristmas and Cocos Islands in 1908.

(c) Labuan was treated in the Customs Returns, for the first time, as forming part of the Colony of the Straits Settlements in 1908.

In 1906 and 1907, the value of the trade of Labuan (including trade with other natural and the Customs and the customs are trade with other natural and the customs and th

In 1906 and 1907, the value of the trade of Labuan (including trade with other parts of the Colony of the Strates Settlements) was as follows:—

				IMPO	rts into Lai	UAN.	EXPO	nts from La	AUAN.
	Yi	ars.	•	Morchandise.	Builion and Specie.	Total.	Morchandise.	Bullion and Specie.	Total.
1908	.,	.,	Dollars	1,570,388	319,949	1,890,337	1,411,113	140,025	1,651,768
			(£ (Dollars	183,212 1,223,031	87,327 1 3 5,035	220,539 1,358,066	164,630 1,254,543	16,406 65,791	1,350,335
1907	••	••	£	142,687	15,754	158,411	146,363	7,676	154,035

No. 18.—Total Value of the Imports and Exports (including Bullion and Specie) at each of the Settlements, distinguishing Foreign Trade and Trade Between the Settlements, in each of the Years 1906, 1907, and 1908.

			LMPORTS.			Exports.	
Years.	Settlements.	Foreign Trade.	Trade between the Settlements. (a).	Total.	Foreign Trade.	Trade between the Settlements.	Total.
1906 {	Singapore Dollars Penang ,, Malacea ,,	247,195,804 90,639,871 1,473,116	5,639,204 3,906,241 3,676,908	252,834,508 94,546,112 5,150,024	221,269,848 87,954,987 1,780,974	7,602,863 2,754,238 8,087,121	228,872,711 90,709,225 4,868,095
į į	Total Dollars	339,308,291 39,585,967	13,222,353 1,542,608	352,530,644 41,128,575	311,00 5 ,809 36,284,011	13,444,222 1,568,493	324,450,031 37,852,504
1907 {	Singapore Dollars Penaug " Malacca "	255,999,469 93,195.761 1,874,972	6,868,085 8,970,685 8,582,860	262,367,554 97,166,396 4,957,832	211,376,410 92,697,028 1,228,469	7,283,077 3,626,876 3,353,691	218,859,487 96,323,904 4,582,160
	Total Dollars	350,570,202 40,899,857	13,921,580 1,624,184	364,491,782 42,524,041	305,301,907 35,618,556	14,26°,644 1,664,092	319,565,551 37,282,648
1908	Singapore (b) Dollars Penang ,, Malacea ,, Labuan (c) ,,	225,215,332 89,665,410 1,077,041 438,156	5,293,994 5,439,521 3,464,481 691,122	230,509,326 95.104,931 4,541,522 1,129,278	183,734,560 87,545,100 1,746,201 792,263	7,827,591 3,232,316 2,565,345 354,064	191,562,151 90,777,416 4,311,546 1,146,327
	Total $\left\{egin{array}{cc} ext{Dollars} & \pounds \end{array} ight.$	316,895,939 36,912,860	14,889,118 1,737,063	831,285,057 88,649,923	273,818,121 31,945,448	13,979,816 1,680,920	287,797,440 33,576,368

Notes.—Conversions into £ sterling have been made at the rate of 2s. 4d. per dollar in each of the above-mentioned years. See note to Table No. 6, p. 3.

(a) See note (a) to the previous Table.

(b) Including Christmas and Coccos Islands in 1908.

(c) See note (e) to the previous Table.

No. 19.—Total Value of Imports and Exports (including Bullion and Specie) at each of the Settlements, from and to Each Country, distinguishing Foreign Trade and Trade between the Settlements, during the Year 1908.

ı ————————————————————————————————————					······································					
OJUNTRIES.			IMPORTS.				: 	Exports.		
ÇJUNTALIS.	Singapore.	Penang.	Malacca.	Labuan.	Total.	Singapore.	Penang.	Malaeca.	Labuan.	Тотап,
Foreign Trade. United Kingdom	Dollars. 81,123,475	Dollars. 6,395,066	Dollars. 27,399	Dollars. 46,502	Dollars. 37,592,442	Dollars. 31,342,228	Dollars, 33,667,628	Dollars.	Dollars. 3,550	Dollars, 65,013,406
British Pessassions and Protectorates: Gibraltar Malta Manuritius Aden	2,093 450 2,864 93,868	1,586 120 4,417 48,000	1111		3,628 570 2,364 98,285 48,000	520 1,895 85,533 117,773		1111	-	520 1,895 107,283 130,528
Natal India: Calcutta Bombay and Malabar Coast, Madras and Coroman-	12,625,040 2,096,077 2,184,551	3,484,100 231,129 1,336,811	503 —	1 1	16,109,643 2,827,206 3,521,362	3,289,026 2,689,552 1,201,807	1,912,756 842,035 576,259	1 1 1	85	16,205,377
del Coast. Burina Ceylon Federated Malay States :	3,159,577 274,880	9,493,557 205,478		=	12,653,134 479,833	4,132,695 8,262,572	1,561,162 1,900,294 13,005,287	<u> </u>	_	5,162,866 20,869,659
Perak Selangor Negri Sembilan Pahung Johoro British North Borneo Brunoi	4,086,758 18,965,231 5,080,560 2,303,628 7,292,114 494,722	84,092,601 4,496,865 684,295 — 1,600 —	9,480 40,204 616,567 65,786	131,409 203,148	38,188,839 23,502,300 6,331,422 2,303,628 7,359,450 626,131 203,148	7,646,485 13,270,382 2,743,106 1,528,072 4,182,345 1,320,483	9,314,884 93,078 40,192	501,745 854,832 131,929	231,178 181,672	20,869,609 17,087,011 3,690,516 1,568,264 4,814,374 1,554,661 181,672
Sarawak Hong Kong Commonwealth of Aus- tralia.	4,448,632 17,319,793 5,874,320	63,175 8,090,956 802,213	 60 53	57,097	4,568,904 25,410,809 6,176,586	8,176,862 6,833,913 1,021,042	3,826,133 35	111	63,257	3,240,119 10,160,046 1,021,077
Dominion of New Zealand, Dominion of Canada Other British Possessions (Countries not stated).	10,561 331,551	4,230 1,360	=	_ _ _	14,791 882,911	383,113 245,677 36,983	29,753 150			383,113 275,430 37,133
TOTAL BRITISH POS- SESSIONS (INCLUDING PROTECTORATES)	86,616,220	62,492,442	732,628	391,654	150,262,944	57,169,886	26,636,523	1,705,893	479,192	85,991,444
TOTAL BRITISH EMPIRE	117,769,695	68,887,508	760,027	438,156	187,855,386	88,512,064	60,304,151	1,705,893	482,742	151,004,850
	-									

No. 19.—Total Value of Imports and Exports (including Bullion and Specie) at each of the Settlements, from and to each Country, distinguishing Foreign Trade and Trade Between the Settlements, during the Year 1908—continued.

		. 1	MPORTS.	1 0 . L 			I	Exports,	***************************************	
Countries.	Singapore.	Penang.	Malacca.	Labuan.	Тотан.	Singapore.	Penang.	Malacca,	Labuan.	Total.
FOREIGN TRADE—cont.	Doll s	Dollars.	Dollars	Dollars.	Dollars,	Dollars,	Dollars,	Dollars.	Dollars.	Dollars.
Foreign Countries : Russia Sweden Norway Denmark	10,341 80,612 17,212 78,340	270 680 989	12,090	-	10,341 80,882 17,892 91,419	2,969,901 465,026 6,474 571,643	64,962 	-	=	3,034,863 465,026 7,785 690,243
Gormany Gorman New Guinea Holland Dutch Possessions Belgium France Fronch Possessions (including the French Indo-China Protectorate).	8,367,581 870 1,566,774 40,900,753 1,362,285 1,280,371 9,454,308	1,571,119 436,187 5,369,755 815,060 327,613 272,171	302,834	=	4,939,950 870 2,002,961 46,573,342 1,707,345 1,608,574 9,726,479	5,061,310 35,555 1,369,937 30,823,995 1,791,033 8,160,334 1,957,819	621,472 - 321,327 10,740,922 468,541 1,562,450 113,456	40,308	1,450 — 2,850 25,375	5,684,262 35,555 1,691,264 41,605,215 2,260,424 9,748,159 2,071,275
Portuguese India Spain Italy Austria-Hungary Turkey (in Europe and Asia),	65,802 1,717,353 656,487 28,245	50,071 . 720,361 291,635	325 - 200	-	96,198 2,437,714 948,322 28,245	10,540 367,253 2,744,359 1,797,929 89,903	195,824 901,163 803,455 2,438	= =	1,100 — —	10,540 564,177 3,645,522 2,601,384 91,441
Egypt Arabia Porsia Siam (including Kedah) Malay Peninsula (Na-	179,678 222,010 2,682 28,085,167 2,796,078	88,688 50,024 		= = = = = = = = = = = = = = = = = = = =	268,366 272,034 2,682 37,545,897 2,796,078	449,928 75,104 268 12,399,257 1.652,630	10.150 650 4,994,392 113	_ _ _ _	= = =	460,078 75,754 268 17,393,649 1,652,793
tive). China Japan United States Philippine Islands	5,429,007 6,060,018 3,155,622 } 884,559	770,494 667,015 855,925 19,115	145 130	<u>-</u> -	6,199,5 ⁰ 1 6,727,178 3,511,677 }	2,680,100 3,223,650 15,106,837 1,377,902	324,317 30,011 5,969,164 (1,231	=======================================	2,800 4,151	3,004,417 3,253,661 21,078,801 1,383,584
Sulu Archipelago Other Foreign Countries (Countries not stated).	13,482		50		43,532	31,639		_		31,639
TOTAL FOREIGN COUN-	107,445,687	20,777,902	317,014		128,540,553	95,222,496	27,240,949	40,308		122,541,779
TOTAL VALUE Dollars OF FOREIGN £	1 ' '	89,665,410 10,460,965	1,077,041	438,156 51,118	316,395,939 36,912,860	183,784,560 21,435,699	87,545,100 10,213,595	1,746,201 203,723	(a) 520,768 (a) 60,756	(a) 278,546,629 (a) 81,918,778
TRADE BETWEEN THE SETTLEMENTS.										,
Singapore Penang Malacca Labuan Dindings Christmas Island	2,630,538 2,317,203 344,968 1,285	5,022,145 150,484 266,892	٠ ـــ	691,122	8,914,710 2,863,576 2,467,687 914,968 266,892 1,285	3,814,880 3,181,780 703,110 177,871	2,454,896 288,030 489,890	2,418,013 152,332 — — —	354,064	5,221,973 3,967,212 3,419,760 703,110 489,390 177,871
TOTAL VALUE Dollars OF TRADE BETWEEN THE SETTLEMENTS	.,,	5,139,521 634,610	3,161,481	691,122 80,631	14,889,118	7,827,591 913,219	3,232,316 377,101	2,565,315 299,290	351,064 41,307	18,979,316 1,630,920
TRADE AND	280,509,826 2 26,892,755	95,101,931 11,095,575	1,541,522 529,811	1,129,278 131,749	891,285,057 38,649,928	191,562,151 22,348,918		4,811,546 503,018	1,146,327 133,738	287,797,440 38,576,368

Note.—Conversions into £ sterling have been made at the rate of 2s. 4d. per dollar. See note to Table No. 6, p. 3.

(a) Excluding \$271,495 (31,675l.), being the value of the experts of coal from Labuan to reviews countries, the details for which are not separately distinguished in the Trade Returns. These amounts are included in the final totals.

No. 20.—QUANTITIES and VALUE of PRINCIPAL ARTICLES (including BULLION and SPECIE) IMPORTED into each of the SETTLEMENTS from VARIOUS COUNTRIES, distinguishing INTER-SETTLEMENT TRADE, during the Year 1908.

Í	SETTLEMENT TRADE						
	ARTICLES, AND COUNTRIES WHENCE	SINGA	PORE.	Pen	ANG.	Mala	COA.
	Імронтер,	Quantities.	Value.	Quantities.	Value.	Quantities.	Value.
	"Apparel and Slops: United Kingdom British India Hong Kong Other British Possessions Germany	<u>-</u>	Dollars. 67,213 7,806 34,463 5,110 17,092	1111	Dollars. 28,327 19,480 157,044 1,064 48,050	_ _ _	Dollars. 107 — — 650
	Dutch Possessions Belgium Spain Italy Austria-Hungary	_ _ _	3,888 1,350 3,642 2,260 9,440	11111	100 3,795 800 5,307 2,140	_ _ _	=
	China Japan Other Foreign Countries Total	= =	20,830 62,142 4,303 239,539	<u>-</u> -	5,060 6,540 1,415 278,622		
	Inter-Settlement Trade		2,385		4,950		12,160 -
	Areca Nuts: Federated Malay States Sarawak Johore Other British Possessions Dutch Possessions Malay Peniusula (Native) Other Foreign Countries	2,890 5,280 5,280 304,755 625 174,767 8,332 190	17,751 22,247 928,573 1,661 972,151 26,873 450	Pikuls. 13,232	43,264 — . 170 412,505 — 2,664	Pikuls. 176 176 17428 506 —	435 3,694 1,047
	Total	496,839	1,969,706	143,921	458,603	2,110	5,176
	Inter-Settlement Trade	15,477	59,827	2,907	10,615	_	_
	Bacon and Hams: United Kingdom Hong Kong Commonwealth of Australia Other British Possessions China Other Foreign Countries		72,068 11,307 7,617 190 8,886	_ _ _ _	15,813 20,539 — — — 557 — 50	_ _ _ 	
•	Total		1,690		36,959		127
	Inter-Set Lement Trade		695				998
	Bamboo and Rattan- ware: United Kingdom Hong Kong Federated Malay States Other British Possessions China Other Foreign Countries	= = = = =	452 120,641 292 11 41,686 6,214		30 60,693 3 104 16,872 4,149		7,748 264 —
•	Total		169,296		81,851		8,012
	Inter-Settlement Trade Bark, Mangrove:	Pikuls.	58	Pikuls.	2,233	Pikuls.	3,119
	Sarawak	2,163 587 82,245 900	3,206 597 43,377 990	134,298 153,478	104,680 102,830	20 989 —	1,106 -
	Total	85,895	48,170	287,776	207,510	1,009	1,127
	Inter-Settle vent Trade	4,358	4,361	777	797		_
	Bêche-de-M.r: Hong Kong British India Ceylon British North Borneo	Pikuls. 737 198 — 418	11,935 3,420 15,042	Pikuls. 26 172 450	2,373 6,217 10,500	Pikuls.	=
	Other British Possessions Dutch Possessions Philippine Islands and Sulu Archipelago Other Foreign Countries	428 2,339 656 172	6,754 96,936 12,075 1,366	46 13 128	800 351 — 5,139		_ _ _
	Total	4,948	145,578	835	25,380		
	Inter-Settlement Trade	296	6,865		_	4	33
•	ŧ	' A	1	" = 133; lbs. avoir	dupois.	11	1

No. 20.—QUANTITIES and VALUE of PRINCIPAL ARTICLES (including BULLION and SPECIE) IMPORTED into each of the Sefflement's from Various Countries, distinguishing Inter-Settlement Trade, during the Year 1908—continued.

ARTICLES, AND COUNTRIES WHENOM	Singa	PORE.	Penz	ANG.	Male	COA.
IMPORTED.	Quantities.	Value.	Quantities.	Value.	Quantities.	Value.
Beer and Ale (see "Malt Liquors").						
Bees' and other Wax : United Kingdom	Pikuls.	Dollars. 2,758	Pikuls.	Dollars. —	Pikuls.	Dollars.
British India Hong Kong	2,021 157	106,144 8,284	631 60	10,180 5,103	_	_
Sarawak British North Borneo	199	12,220	_ "		_	_
Other British Possessions	86 2	5,090 95		=	_	_
Germany Dutch Possessions	240 1,915	3,675	550	8,401	_	_
Dutch Possessions Japan Philippine Islands and }	644	86,574 18,035	1,812 88	30,335 1,900	_	= = = = =
Philippine Islands and Sulu Archipelago	224	14,263	_		_	_
Other Foreign Countries	462	11,004	8	240	_	-
Total	6,113	268,142	3,149	56,159		
Inter-Settlement Trade	42	2,740	5	180	593	12,858
Birds' Nests :	= 7					
British North Borneo Sarawak	_	28,644 66,769		_	_	_
Other British Possessions	_	3,540	=	3,900	=	_
Dutch Possessions Siam	=	355,072 13,100	_	4.727 8,235	_	_
China		200	—· I	-	_	_
Total		467,325	_	16,862	_	
Inter-Settlement Trade	_	2,245	-	2,130	_	
Books and Maps:		40.054				
United Kingdom British India	_	68,274 107.486		11,697 1,722		847 201
Hong Kong		9,476	_	7,180	_	-
Other British Possessions	_	10,979 48,120		475 4,189	_	31
Other Foreign Countries	_	18,876		2,690	_	_
Total		263,211		27,953		1,079
Inter-Settlement Trade		2,051	-	1,771	_	3,642
Boots and Shoes (of Leather):						
_ United Kingdom	_	183,931	_	40,210	_	
British India Other British Possessions	_	5,185 526		2,865	_	
Germany	_	5,735	_	2,680	_	_ 10
Spain Other Foreign Countries	=	10,230 7,889		2,944		_
Total		213,496		48,699		10
Inter-Settlement Trade		950		6,202		2.692
Shoes and Slippers (not						
Leather): United Kingdom	_	2,020	·	_	<u> </u>	_
Hong Kong Other British Possessions	_	74,414	-	24,697	_	-
China	=	27,939		359 1,977	=	_
Other Foreign Countries		11,215		2,320		
Total		115,588		29,263		
Inter-Settlement Trade	-	200				331
Bran:	Pikuls.		Pikuls.		Pikuls.	
British India Other British Possessions	147,873 367	276,605	307,969	617,666		_
Russia	207	1,310 553	_ 13	30	=	l. =
Dutch Possessions French Indo-China Colony	5,721 58,539	12,069 118,805	- !	!		_
Siam	579,079	1,161,658	3,247	4,140		_
Total	791,786	1,571,000	311,229	621,836	, -	
Inter-Settlement Trade'	293	670	830	2,115	73,560	156,701
		·			,,,,,,	l

Note.—A pikul == 1331 lbs. avoirdupois.

No. 20.—QUANTITIES and VALUE of PRINCIPAL ARTICLES (including Bullion and Specie) Imported into each of the Settlements from various Countries, distinguishing Inter-Settlement Trade, during the Year 1908—continued.

ARTICLES, AND	Singa	PORE.	Pena	NO.	MALA	COA.
Countries whence Imported.	Quantities.	Value.	Quantities.	Value.	Quantities.	Value.
Brassware: United Kingdom Hong Kong Other British Possessions Germany Belgium Other Foreign Countries	- - - - -	Dollars. 122,042 45,523 4,348 8,270 15,600 14,623	- - - - -	Dollars. 25,760 15,718 4,386 5,385 3,713 3,319	= = = = = = = = = = = = = = = = = = = =	Dollars. — — — — — — — — — — — — — — — — — — —
Total		210,406		58,281		
Inter-Settlement Trade		2,962	_	2,090		2,341
Bread and Biscuits: United Kingdom British Possessions Germany Holland Other Foreign Countries		251,995 8,171 9,655 17,142 1,233	 	120,231 1,135 2,570 400 200	- - - -	150 31 — —
Total		288,196		124,536		181
Inter-Settlement Trade		2,034		7,554		4,814
Bricks and Tiles: United Kingdom British India Hong Kong France China Other Foreign Countries	- - - -	41,346 615 2,241 21,701 41,431 13,942	- - - -	25,999 16,655 2,975 — 1,669 1,135	- - - -	_ _ _ _
Total		121,276		48,433		
Inter-Settlement Trade		1,383		8,609		4,124
Butter and Cheese: United Kingdom British India Commonwealth of Aus- tralia Other British Possessions		6,195 10,485 160,314 483		4,688 16,275 4,020 16		_ _ _
Denmark Holland Germany Italy Other Foreign Countries	- - - -	30,100 49,273 3,180 17,574 15,276	- - -	13,305 11,230 1,815	_ _ _ _	=
Total	_	292,880	_	51,349	_	
Inter-Settlement Trade		250	_	6,017	_	3,335
Ghee: Aden British India Other British Possessions French India Other Foreign Countries	7,798 6 636	55,858 323,336 240 27,571 2,915	Pikuls.	240,831 120 3,442	Pikuls.	
Total	9,560	409,920	6,108	214,393	3	60
Inter-Settlement Trade		1,515	3	142	419	16,744
Cabinet Makers' Wares: United Kingdom Hong Kong Other British Possessions Germany Austria-Hungary Japan Other Foreign Countries	- - - - -	50,382 49,188 475 28,578 43,965 65,497 28,132	- - - - - -	25,088 29,314 1,171 7,127 19,575 4,571 5,028	 	1,014 —617 —200 —
Total		261,217	_	90,874		1,831
Inter-Settlement Trade		185		7,125		9,685
Candles: United Kingdom British India Other British Possessions Belgium Other Foreign Countries	=	10,090 63,777 11,567 15,894 16,733		780 36,410 6,973 — 10,590		
Total	.	117,561	_	54,753		271
Inter-Settlement Trade		184		186		87

Note.—A pikul = 1331 lbs. avoirdupois.

No. 20.—QUANTITIES and VALUE of PRINCIPAL ARTICLES (including BULLION and SPECIE) IMPORTED into each of the SETTLEMENTS from VARIOUS COUNTRIES, distinguishing INTER-SETTLEMENT TRADE, during the Year 1908—continued.

ARTICLES, AND	SINGAP	ore.	Pena	NG.	MALAC	OA.
Countries whence Imported.	Quantities.	Value.	Quantities.	Value.	Quantities.	Value.
Janvas : United Kingdom British Possessions Foreign Countries	=	Dollars. 131,745 3,150 1,880	=	Dollars. 44,949 520 545	=	Dollars.
Total		136,775		46,014	_	
Inter-Settlement Trade		5,317		370		24
Carriages, and parts of . United Kingdom British Possessions Japan United States	=	70,978 6,684 111,348 20,221	=	11,856 5,864 114,257 1,440	- - -	861
Other Foreign Countries		5,272		3,172		
Total		214,503		186,589		861
Inter-Settlement Trade		2,255		4,109	Casks.	4,930
Cement: United Kingdom Hong Kong Other British Possessions Germany	Casks. 140,321 14,550 3 7,570	602,464 60,469 19 34,285	Casks. 34,490 5,987 9 2,345	158,812 29,430 50 9,815	50	122
Belgium Austria-Hungary Other Foreign Countries	3,476 15,964 671	13,694 79,990 2,753	3,907 2,001	16,049 10,306	=	=
Total	182,555	793,674	48,739	224,492	50	122
Inter-Settlement Trade	600	2,800	400	1,800	3,651	18,133
Charcoal: British Possessions Dutch Possessions Siam China	Pikuls. 175 323,250 - 141	105 295,860 — 168	Pikuls	1,088 13,367	Pikuls. 158 6,525 —	· 102 5,186 —
Tetal	323,566	296,133	16,053	14,455	6,683	5,288
Inter-Settlement Trade	. —		_			
Chemicals: United Kingdom Hong Kong Other British Possessions Denmark Germany Other Foreign Countries		69,697 11,235 7,527 10,205 17,143 40,832		29,272 1,187 1,618 ————————————————————————————————————	- - - - -	57
Total		156,639		40,829		• 176
Inter-Settlement Trade		1,220		1,406		818
Chocolate and Cocoa : Ceylon Dutch Possessions	Pikuls. 1,541	58,020 262,968	=	=	=	=
Total	8,399	320,988		_	_	
Inter-Settlement Trade .						
Ciooks and Watches: United Kingdom British Possessions Germany France Italy Japan		21,132 7,128 10,891 66,636 51,916 24,119	- - - - -	8,743 2,090 5,780 1,750 6,695 1,788	_ _ _ _	
Other Foreign Countries	·	13,344	<u> </u>	2,455	<u> </u>	
Total	·	3,085	<u> </u>	6,230	 	1,132
Inter-Settlement Trade Coal : United Kingdom British India	Tons. 35,990 . 56,530	539,364 467,899	Tons. 1,299 45,048 7,548	29,255 432,910 63,175	Tons.	
Sarawak Commonwealth of Aus-	1,615	13,727 1,915,676	22,690	212,900	_	-
tralia Other British Possessions(Dutch Possessions French Indo-China Pro tecrorate.	26,083 12,170	271,426 97,390 38,043	5,300 10 9,740	48,000 100 74,250	=	· =
Japan Other Foreign Countries.	300,945	3,148,417 395	17,662	159,637	=	=
Total		6,492,337	109,297	1,020,227		
Inter-Settlement Trade .	2,391	19,522	43	495	50	46

Note.—A pikul = 1331 lbs. avoirdupois.

⁽a) Further details cannot be given.

No. 20.—QUANTITIES and VALUE of PRINCIPAL ARTICLES (including BULLION and SPECIE) IMPORTED into each of the SETTLEMENTS from VARIOUS COUNTRIES, distinguishing INTER-SETTLEMENT TRADE, during the Year 1908—continued.

ARTICLES, AND	Singa	PORE.	Pena	ANG.	MALA	COA.
Countries whence Imported.	Quantities.	Value.	Quantities.	Value.	Quantities.	Value.
Coke: United Kingdom British India Other British Possessions	Tons. 4,421 840 210	Dollars. 89,413 11,807 3,860	Tons. 1,830 197 499	Dollars. 43,354 3,700 7,500	Tons. — — — — —	Dollars.
Japan Total	203 5,674	2,568	2,526	54,554		
Inter-Settlement Trade	50	1,100	3	62	2	57
Coffee: United Kingdom Federated Malay States Johore Other British Possessions Germany Holland Dutch Possessions Other Foreign Countries Total Inter-Settlement Trade Cooking Utensils (metal): United Kingdom British Possessions Germany Holland Belgium Austria-Hungary Austria-Hungary China	Pikuls. 2,627 11,424 663 143 3,218 986 35,116 1,092 55,299 239	50,372 237,726 13,530 3,198 63,112 18,060 772,262 19,570 1,177,830 4,119 17,397 3,513 30,491 19,495 37,327 19,658 103,944	Pikuls. 7,234 1 175 7,410 3,663	118,042 30 3,234 121,306 83,540 6,572 805 4,270 910 1,130 2,685 8,954	Pikuls. 65 78	1,482 1,387 — — — — — — — 2,819 986
Other Foreign Countries		2,274		23		
Total Inter-Settlement Trade		1,250		25,349 9,579		2,410
Copperware: United Kingdom British India Hong Kong Federated Malay States Other Foreign Countries Total Inter-Settlement Trade Copra: British India	Pikuls.	23,891 6,238 37,994 40 18,147 5,840 91,650 1,837	Pikuls.	8,679 20,730 24,731 102 116 3,311 57,669 2,564		30
British North Borneo Sarawak Federated Malay States Johore Dutch Possessions Siam Malay Peninsula (Nativo) Philippine Islands and Sulu Archipelago. Other Foreign Countries Total Inter-Settlement Trade	3,219 16,602 21,005 79,997 906,646 3,611 61,614 30,867 169 1,122,790 48,249	23,402 112,657 149,097 544,467 6,429,140 25,811 430,821 225,212 1,108 7,942,616 327,173	28,275 150 122,731 4,278 — — — — — — — — — — — — — 24,777	182,699 1,100 885,131 29,303 — — — — — 1,077,587	15 	94
Cordage: Coir: British India Ceylon Other British Possessions Foreign Countries Total	Pikuls. 2,902 9,642 29 377	30,978 85,879 319 8,477	Pikuls. 1,218 5,225 655 7,098	14,734 43,348 6,844 64,426	Pikuls. — 37 — 37	148 148
Inter-Settlement Trade	704	7,265	476	6,035	69	892

Note.—A pikul = 1331 lbs, avoirdupois.

STRAITS SETTLEMENTS.

No. 20.—QUANTITIES and VALUE of PRINCIPAL ARTICLES (including BULLION and SPECIE) IMPORTED into each of the SETTLEMENTS from VARIOUS COUNTRIES, distinguishing INTER-SETTLEMENT TRADE, during the Year 1908—continued.

ARTIOLES, AND	Singa	PORE.	Pen.	ANG.	. Mara	.00A,
Countries whence Imported.	Quantities.	Value.	Quantities.	Value.	Quantities.	Value,
Cordage—cont. Manilla: United Kingdom British India	Pikuls. 803 707	Dollars. 20,986 17,266	Pikuls. — 324	Dollars. 	Pikuls. 8	Dollars, 152
Hong Kong Federated Malay States	2,286 13	76,535 513	_ 29	1,000	=	_
Philippine Islands and Sulu Archipelago Japan	1,048 343	31,080 5,568	55 285	2,000 5,485	_	_
Other Foreign Countries		1,961	37	585		
Total	5,237	153,909	730	18,341 6,047	<u>8</u>	152 1,242
Inter-Settlement Trade Cotton:	7227			0,011	Pikuls.	
Raw: British Possessions Dutch Possessions Malay Peninsula (Native)	Pikuls. 929 86,897 6	5,455 748,388 36	Pikuls. 287 1,121 —	1,856 8,832	2 1	
Total	87,832	753, 8 79	1,408	10,688	3	19
Inter-Settlement Trade Cotton Manufactures:	149	1,558	508	4,995		1,428
Blankets of Cotton: United Kingdom British Possessions Germany Holland Belgium Other Foreign Countries	Pieces. 119,305 20,400 56,869 59,792 30,858 2,520	47,700 9,598 55,117 33,085 21,307 2,090	Pieces 2,050 840 14,402	945 1,195 9,470 	Picces	= = =
Total	289,744	169,297	20,526	16,970		
Inter-Settlement Trade	1,000	510	180	180	672	423
Piece Goods: Plain: United Kingdom British India Hong Kong Other British Possessions Germany Holland Dutch Possessions Bolgium Italy Japan Other Foreign Countries	Picces. 1,618,682 9,971 8,278 2,492 4,488 118,500 3,965 7,630 10,950 17,819 5,077	5,238,984 18,777 26,619 6,364 24,873 305,533 10,415 28,255 33,120 42,221 22,002	Piccen. 402,061 20,285 16,827 62 8,650 1,980 112 640 730 8,445 2,129	1.212,415 40,450 60,292 210 30,640 2,060 298 5,830 8,840 21,256 9,247	Picocs. 70 — 250 — — — — — — — — — — — — — —	342 — 500 — —
Total	1,807,852	5,758,153	461,921	1,387,538	320	842
Inter-Settlement Trade Dued:	Pieces,	24,461	21,372 Picces.	111,133	= 9,094 Pieces.	23,241
United Kingdom British India British India Hong Kong Other British Possessions Germany Holland Belgium French India Italy Austria-Hungary Ohina Japan Other Foreign Countries	260,503 5,676 44,312 1,737 4,072 34,341 3,096 23,244 58,475 20,065 26,360 14,981 5,930	1,129,904 21,741 123,274 4,805 16,334 108,216 22,882 62,275 291,714 48,942 85,641 32,216 23,6621	129,585 23,500 64.083 55 9,470 2,640 797 2,200 12,938 15,700 9,840 4,686 1,250	695,218 78,123 134,593 316 47,895 15,055 7,255 2,950 75,790 57,205 18,220 7,762 6,595	75 	782
Total	502,792	1,971,065	276,744	1,146,977	75	782
Inter-Settlement Trade	23,020	79,678	Pieces,	55,300	Pieces,	8,992
Printed: United Kingdom British Possessions Gormany Hollaud Italy Other Foreign Countries	Pieces. 359,484 4,958 8,688 2,841 8,967 5,872	1,208,095 16,730 26,064 9,725 26,498 18,444	14,189 988 633 860 752 704	182,347 6,389 4,790 1,080 4,070 6,000		=======================================
Total	390,810	1,805,556	47,626	204,676		.
Inter-Settlement Trade	6,105	25,659	11,496	48,399	17,035	57,302

No. 20.—QUANTITIES and VALUE of PRINCIPAL ARTICLES (including BULLION and SPECIE) IMPORTED into each of the Settlements from Various Countries, distinguishing Inter-Settlement Trade, during the Year 1908—continued.

ARTIOLES, AND	SINGAP	ore.	Penai	۲G.	Mala	DOA.
COUNTRIES WHENCE IMPORTED.	Quantities.	Value.	Quantities.	Value.	Quantities.	Value.
Cotton Manufactures— cont. Sarongs, Slendangs, and Kains (Native Waist	•		·			
Kains (Native Waist Cloths and Petitioats): United Kingdom	Corges. (a) 95,640 35,688 1,375 101 26,588 21,667 8,625 9,371 1,890 2,023	Dollars. 791,793 1,544,536 28,909 2,860 273,811 262,851 367,797 103,446 29,105 21,217	Corges, (a) 22,141 15,754 2 3,660 349 2,023 1,573 553	Dollars. 213,045 466,392 5 49,529 4,822 48,241 21,595 10,110	Corges (a).	Dollars, — — — — — — — — — — — — — — — — — — —
Total	202,758	3,426,295	46,055	813,790	1	38
Inter-Settlement Trade	528	14,180	4,261	94,524	1,014	11,028
Sewing Thread: United Kingdom British Possessions Germany Italy Other Foreign Countries		398,903 2,195 26,895 17,764 16,130		110,316 65 450 1,500		
Total		461,887		112,331		
Inter-Settlement Trade	_	335		1,076	-	626
Yarns: Dyed: United Kingdom British India Holland Belgium Italy Austria-Hungary Other Foreign Countries	Bales. 6,861 760 274 702 204 338 81	690,584 80,536 17,674 55,020 19,289 32,166 7,591	Balcs. 60 15 - 4 - 94 14	5,210 1,125 — 400 — 8,900 1,600	- - - - -	= = = =
Total	9,220	902,860	187	17,235		
Inter-Settlement Trade	11	1,110	4	200		
Grey and Bleached: United Kingdom British India Sarnwak Foreign Countries	Bales. 1,597 9,424 1 82	267,727 911,956 100 8,058	Bales. 36 45 —	7,170 3,345 —	Bales,	
Total	11,104	1,187,841	81	10,515		
Inter-Settlement Trade			· 41	4,110	1	62
Curry Stuffs: British India	= = = = = = = = = = = = = = = = = = = =	245,456 5 18,968 21,111 354,144 11,498	= = = =	149,398 	_ _ _ _	170 198 675
Total	_	646,172	_	162,429	_	1,048
Inter-Settlement Trade	_	38,058		18,956		30,269
Cycles, Motor Cars, and parts thereof: United Kingdom British India Federated Malay States Other British Possessions Germany Dutch Possessions Belgium France United States Other Foreign Countries		464,663 38,474 21,363 6,605 30,495 15,050 30,225 37,935 24,657 21,984		144,439 3,250 2,964 2,780 12,090 		4,748 150 210 500 — — — —
· Total		691,351		182,663		5,608
Inter-Settlement Trade	_	14,085		10,787	_	6,975
1						

(a) A corge is equal to a score.

No. 20.—QUANTITIES and VALUE of PRINCIPAL ARTICLES (including BULLION and SPECIE) IMPORTED into each of the SETTLEMENTS from VARIOUS COUNTRIES, distinguishing INTER-SETTLEMENT TRADE, during the Year 1908—continued.

ARTIOLES, AND	Singapore.		Pen	ANG.	MALA	ACOA.
Countries whence Imported.	Quantities.	Value,	Quantities.	Value.	Quantities.	Value.
Drugs and Medicines: United Kingdom British India Hong Kong Other British Possessions Germany Dutch Possessions China Japan United States Other Foreign Countries	- - - - - - - - - - - - - - - - - - -	Dollars, 142,950 32,468 867,316 17,717 10,215 109,990 118,019 45,082 16,794 17,696	- - - - - - - - - - - - - - - - - - -	Dollars. 52,905 12,293 374,405 219 1,532 9,927 11,891 2,841 2,964 8,089	- - - - - - - - - - - - - - - - - - -	Dollars, 1,219 15 — — ——————————————————————————————
Inter-Settlement Trade	-	9,792	-	22,693	-	21,666
Earthenware, Crockery and Poroelain (see also "Bricks and Tiles"): United Kingdom British India Hong Kong Other British Possessions Gormany Holland Bolgium China Japan Other Foreign Countries		73,642 900 223,928 2,056 92,096 80,208 17,748 437,192 66,951 8,924		36,247 12,755 29,485 1,321 22,428 13,400 25,196 14,626 3,870 197		214 231 445
Total		1,003,645		159,525		
Inter-Settlement Trade	_	4,520	_	37,753		26,511
Fancy Goods and Toys: United Kingdom Hong Kong Other British Possessions Germany Other Foreign Countries Total Inter-Settlement Trade	 	88,387 21,030 6,410 46,605 22,015 183,447	-	69,842 5,000 3,300 4,072 5,369 87,583	- - - - -	
Firewood: Johore Federated Malay States Dutch Possessions Siam Total Inter-Settlement Trade		68,824 63,638 — 182,462		4,141 137,122 141,263 580	= = = -	248 2,614 25,447 ———————————————————————————————————
Fireworks: United Kingdom Hong Kong Other British Possessions Ohina Other Foreign Countries Total Inter-Settlement Trade Fish: Fresh: British Possessions	-	1,548 840,996 1,255 29,595 1,863 375,257		190,124 2,446 4,640 880 198,756 2,430		
Netherlands Archipelago	=	11,294 178,962 940	=	13,780	_	
Other Foreign Countries				19,724		<u>-</u>
Total Inter-Settlement Trade		191,196		26	<u>-</u> -	34
Inter-settlement Trade	_		_	20	W	9.8

No. 20.—QUANTITIES and VALUE of PRINCIPAL ARTICLES (including BULLION and SPECIE) IMPORTED into each of the SETTLEMENTS from VARIOUS COUNTRIES, distinguishing INTER-SETTLEMENT TRADE, during the Year 1908—continued.

ARTICLES, AND	Singa	PORE,	Pena	ing.	MALA	CCA.
Countries whence Imported,	Quantities,	Value.	Quantities.	Value.	Quantities.	Value.
Fish—cont. Dried and Salted: British India Ceylon Hong Kong	Pihuls. 2,658 63 11,639	Dollars. 17,851 798 294,597	Pikuls. 41,558 1,750 3,043	Dollars. 140,649 36,728 157,215	Pikuls. — — —	Dollars. — — —
British North Borneo Sarawak Federated Malay States Johore Other British Possessions	1,191 2,198 10,553 15,148 628	15,790 27,790 62,618 79,732 5,514	11,090 	46,211 	2,742 32	18,675 89
Dutch Possessions French , (a) Siam Malay Peninsula (Native) Ohina	121,901 305,418 235,826 77,738 1,519	1,136,074 3,067,542 1,494,762 566,203 48,581	21,949 808 17,711 — 103	192,459 3,917 136,066 — 1,960	8,462 — — — —	33,920 — — — —
Japan Other Foreign Countries Total	5,115 375 791,965	173,385 4,954 6,995,681	99,756	65,140 — 783,710	6,236	47,684
Inter-Settlement Trade Fishmaws :	26,812 Pikuls,	150,050	7,417 Pthuls. 967	59,400 125,034	6,008 Pikuls.	67,646
British India Hong Kong Sarawak Other British Possessions Dutch Possessions	8 318 274 49 774	680 23,701 25,248 3,395 59,495	95 	8,272 	=	=
Japan Other Foreign Countries Total	344 17 1,784	29,842 1,428 143,789	1,624	21,011 15,371 192,816		
Inter-Settlement Trade Sharks' Fins: British India	76 Pikuls. 821 579	3,144 48,361 31,305	100 Pikuls, 819 1	52,126 100	<u> </u>	
Ceylon British North Borneo Sarawak Other British Possessions Dutch Possessions	162 392 78 895	10,359 10,359 26,800 2,620 48,183	148 148 259	10,263 15,961	=	_ _ _
Philippine Islands and { Sulu Archipelago } Other Foreign Countries Total	355 156 3,438	15,310 7,528 190,466	130	9,808	_ 	
Inter-Settlement Trade Flour, Wheat : British India	704 Pikuls. 11,190	51,867 75,189	136 Pihuls. 14,528	7,007	Pikuls,	
Hong Kong Commonwealth of Aus- tralia Other British Possessions	166,403 76,468 12	932,137 435,478 64	84,958 9,983 289	588,906 66,517 . 1,479	_ _ _	. –
United States Other Foreign Countries Total	123,200 217 377,490	664,798 1,869 2,108,985	212 100,920	700,008		
Inter-Settlement TradeFruits and Vegetables : -Fruits :	208	1,112	10,996	65,811	15,376	90,288
Fyesh: United Kingdom Hong Kong Johoro Other British Possessions Dutch Possessions Ohina		14,220 8,878 65,420 17,192 10,085 281,852	_ _ _	380 17,330 	- - - - -	716 681
Other Foreign Countries Total		11,988		7,710 65,334		1,397
Inter-Settlement Trade Dried and Preserved: United Kingdom		10,821		12,871 120		20,342
British India Hong Kong Other British Possessions Arabia China	11111	201,796 219,284 8,758 7,079 63,849	= = =	18,746 151,512 1,514 — 6,588 1,545		_ 5 =
United States Other Foreign Countries, Total		17,509 14,036 539,903	=	1,111		
Inter-Settlement Trade Note.—A pikul =1		568	(a) Inclusive o	12,464	do China Protes	8,849

45

No. 20.—QUANTITIES and VALUE of PRINCIPAL ARTICLES (including BULLION and SPECIE) IMPORTED into each of the Settlements from Various Countries, distinguishing Inter-Settlement Trade, during the Year 1908—continued.

ARTIOLES, AND	Sing	APORE.	Pen	ANG.	Маг	ACCA.
COUNTRIES WHENCE IMPORTED,	Quantities.	Value.	Quantities.	Value.	Quantities,	Value.
Fruits and Vegetables— cont. Vegetables: Fresh:		Dollars.		Dollars.		Dollars.
Hong Kong Federated Malay States Other British Possessions Java China Other Foreign Countries	- - -	36,130 18,669 1,897 172,941 22,311 631	_ _ _ _	11,519 35,492 171 15,840 — 1,114		3,439 2,340 — —
Total		252,579		64,136		5,796
Inter-Settlement Trade Preserved:		876		21,451		13,201
United Kingdom British India Hong Kong Other British Possessions Dutch Possessions Belgium China Japan Other Foreign Countries	- - - - - - - - -	6,825 37,905 246,887 2,112 73,838 15,820 402,187 50,136 43,977	-	212 52,076 138,220 319 1,069 725 56,261 16,401 10,330	- - - - - - - -	 69
Total		879,687		270,613		69
Inter-Settlement Trade Gambier: Sarawak Federated Malay States Johore British North Borneo Dutch Possessions French Indo-China Colony	Pikuls. 11,176 26,921 402,752 511 94,526	\$2,085 212,507 3,184,759 4,676 896,817	Pikuls.	32,781 — — — — 20,565	Pikuls. 1,287 — — —	30,950 ————————————————————————————————————
Total	535,912	4,381,052	811	20,565	1,287	12,377
Inter-Settlement Trade	20,978	193,658	1,242	28,782	62	1,392
Glass and Glasswares (including glass bottles): United Kingdom British North Borneo Federated Malay States Other British Possessions Germany Belgium Fronch Indo-China Colony Siam Japan Other Foreign Countries	111111111111111111111111111111111111111	\$9,014 12,845 15,227 12,910 87,165 50,839 31,759 79,455 93,673 22,896	111111111111111111111111111111111111111	32,982 	1111111111	112 1,162 1,459 — —
Total		498,682		122,271		2,733
Inter-Settlement Trade		12,743		3,218		18,303
Grain and Pulse: Beans and Pras: British India Other British Possessions Dutch Possessions Siam Other Foreign Countries	Pikuls. 6,049 137,071 168 24,989 3,357 72,994 1,933	26,960 602,179 800 117,655 17,376 3 27,564 10,924	Pikuls 13,918 61,443 45 20 2 20 2	73,544 308,804 221 112 10 100 8	Pikuls	, II
Total	246,561	1,103,458	78,445	382,799		
Inter-Settlement Trade Rice:	129	694	5,266	27,262	9,495	49,314
British India: Burma Other Parts Hong Kong Other British Possessions Dutch Possessions Fronch., (a) Sam Malay Peninsula (Nativo) China Japan	Pikuls. 608,579 3,369 14,565 441 23,304 1,169,465 4,801,425 17,141 6,555	2,461,090 21,640 75,967 1,767 115,628 4,831,013 20,830,710 60,981 44,210 313	Pikuls, 1,886,924 4,689 549 1,697 2,468 12,261 176,474 — 768	7,858,286 30,198 8,950 8,158 10,844 74,930 880,307 — 6,809	Pikuls	 437
Total	6,647,885	28,443,349	2,085,880	8,822,981	82	437
Inter-Settlement Trade	7,597	33,996	345,887	1,672,994	357,000	1,504,718

Note.-A pikul = 1831 lbs. avoirdupois.

(a) Inclusive of the French Indo-China Protectorate.

No. 20.—QUANTITIES and VALUE of PRINCIPAL ARTICLES (including BULLION and SPECIE) IMPORTED into each of the SETTLEMENTS from VARIOUS COUNTRIES, distinguishing INTER-SETTLEMENT TRADE, during the Year 1908—continued.

ARTICLES, AND	Sing	APORE,	Per	VANG.	MAI	ACCA.
Countries whence Imported.	Quantities.	Value.	Quantities.	Value.	Quantities.	Value.
Grain and Pulse—cont. Paddy: Perak	Pihuls.	Dollars.	Pikuls. 95,917	Dollars. 216,171	Pikuls.	Dollars,
Sarnwak Other British Possessions Dutch Possessions	7,891 300 124,530	18,483 768 311,118	1,067 873	2,590 2,165	277	637 11
French Possessions (a) Siam Malay Peninsula (Nativo)	27,790 558,259 188,175	66,280 1,406,515 463,632	136,378	331,322] =	=
China	80	180	-	-		
Total Inter-Settlement Trade	30,692	2,267,136 81,061	234,235	552,248	282	1,216
Ground-nuts:	Pikuls.		Pikuls.		Pikuls.	1,210
British India: Burma Other British Possessions Dutch Possessions Other Foreign Countries	6,185 436 128,892 78	28,170 3,447 761,005 446	10,423 — 12,206 29	60,260 — 85,551 198	=	=
Total	135,591	793,068	22,658	146,009		
Inter-Settlement Trade	178	1,084	6,095	47,232	1,768	10,063
Gums, &c.: Benjamin: British Possessions Sumatra	Pikulz. 286 22,770	2,916 441,320	Pihuls, 22 296	282 16,522	Pikuls.	_
Other Foreign Countries Total	23,108	743 444,979	318	16,804		
Inter-Settlement Trade	50	2,515	291	5,781	26	519
Copal: British North Borneo Sarawak	Pikuls. 2,972 493	58,915 11,608	=======================================	=	_	_
Other British Possessions Dutch Possessions	22 109,989	713 1,242,978	=	_	=	=
Philippine Islands and Sulu Archipelago Souther Foreign Countries	5,019 1,287	46,618 19,552	_	_	-	_
Total	119,782	1,380,384				
Inter-Settlement Trade	1,797	39,295			_	
Dammar (Resin): British North Borneo Sarawak	Pikuls. 28,690 9,637	69,723 24,774	Pikuls.	_	Pikuls.	
Federated Malay States Johore	202 556	2,978 7, 6 6 4	_ 10	23	2,549 11	33,628 150
Dutch Possessions Malay Peninsula (Native) Siam	21,265 3,019	158,025 42,719	5,171	13,128	=	_
Philippine Islands and Sulu Archipelago	1,878 2,040	20,155 20,824	_	_	-	_
Total	66,782	346,862	5,181	18,151	2,560	33,778
Inter-Settlement Trade	571	4,116	2,046	35,772	-	
Gutta Inferior: Sarawak	Pikuls. 39,177	287,647	_	_	-	_
Pahang Dutch Possessions United States	58,535 20	20 350,318 150	=	=	=	=
Total	97,735	588,135				
Inter-Settlement Trade	1,320	8,301	_	_	_	
Gutta Percha: United Kingdom Federated Malay States	Pikula. 288 270	14,080 24,767	Pikuls. 152	25,700	Pikuls.	
Sarawak Other British Possessions Dutch Possessions	751 68 12,999	66,244 7,548 634,273	7 1,813	940 211,529	14	1,367
Malay Peninsula (Native) Philippine Islands and	12,355 173 758	25,037 20,852				_
Sulu Archipelago, Other Foreign Countries	109	12,050	_		_	_
Total Inter-Settlement Trade	15,416	804,851	1,972	238,169	14	1,867

Note.-A pikul = 1383 lbs. avoirdupois.

⁽a) Inclusive of the French Indo-China Protectorate.

41

No. 20.—QUANTITIES and VALUE of PRINCIPAL ARTICLES (including Bullion and Specie) Imported into each of the Settlemen's from various Countries, distinguishing Inter-Settlement Trade, during the Year 1908—vontinued.

ARTIGLES, AND	. Singa	PORE.	PENA	ANG.	Malá	.004.
Countries whence Imported.	Quantities.	Value.	Quantities.	Value.	Quantities.	Value.
Gums, &c—cont. Rubber: Borneo and India- rubber: British North Borneo Sarawak Federated Malay States Johore United States Other Foreign Countries	Pikuls. 424 3,112 544 236 12,610 126 133	Dollars. 43,271 254,748 49,369 20,153 1,018,700 15,120 12,230	Pikuls 36 113	Dollars	Pikuls	Dullars
Total	17,085	1,413,591	149	21,907		2,571
Inter-Settlement Trade	558	58,128			5	400
Pura Rubber: United Kingdom British North Borneo Federated Malay States Johore Sumatra Total	Pikuls. 20 1 13,049 1,277 485	2,400 207 2,486,714 252,363 95,990 2,837,704	Pikuls.	1,696,512 15,320 1,711,832	Pikul	310 70 -
Inter-Settlement Trade	455	79,689	17	2,320		
Rambong Rubber: Federated Mulay States Dutch Possessions Total	Pikuls. 53 29 82	6,648 2,120 8,768	Piñuls. 87 50	15,610 6,778 22,385		
Inter-Settlement Trade	269	34,300	5	675		
Sticklac: Hong Kong Other British Possessions Dutch Possessions French Indo-China Colony Siam Total	Pikuls. 711 23 207 240 1,311 2,492	25,522 670 6,054 10,450 52,117	Pikuls.			/2004
Inter-Settlement Trade	_	-	2	145	_	
Gunnies: United Kingdom British India Federated Malay States Other British Possessions Dutch Possessions Other Foreign Countries Total Inter-Settlement Trado	-	41,050 2,769,593 46,880 4,677 10,655 23,644 2,896,499		494,662 72,868 810 23,271 7,011 508,722		1,182 94 — 1,276
THEOL-SOMEOHOUR THREE				22,300		
Hardware and Cutlery (see also Cooking Utonsils (metal) and "Ironwares"): United Kingdom Other British Possessions Germany Holland Dutch Possessions Belgium Austria-Hungary Japan United States Other Foreign Countries	- - - - - - - - - - - - - - - - - - -	251,808 12,985 2,843 175,057 20,531 10,052 34,233 69,532 24,831 11,300 11,844		107,066 5,977 973 78,907 1,680 54 10,700 26,675 490 1,945 100	- - - - - - - - - - - - - - - - - - -	81 - 7
Total		625,025		235,417		91
						778

Note.—A pikul = 133} lbs. avoirdupois.

No. 20.—QUANTITIES and VALUE of PRINCIPAL ARTICLES (including BULLION and SPECIE) IMPORTED into each of the Settlements from various Countries, distinguishing INTER SETTLEMENT TRADE, during the Year 1908—continued.

ARTICLES, AND	Singa	роке.	Pena	ING.	Мугч	COA.
COUNTRIES WHENCE IMPORTED.	Quantities.	Value.	Quantities.	Value.	Quantities.	Value.
Hats and Caps: United Kingdom British India Other British Possessions Germany France Italy Austria-Hungary Japan Other Foreign Countries	- - - - - - - - -	Jollars. 134,438 13,795 1,828 25,566 19,460 30,474 9,290 14,895 6,783	- - - - -	Dollars. 21,767 19,264 1,420 3,160 2,935 315 1,900 215		Dollars. 60 - 25
Total		256,529		50,976	-	85
Inter-Settlement Trade		225		2,270		1,861
Hides and Skins: Raw Hides: British India: Burma Hong Kong Federated Malay States Other British Possessions Dutch Possessions Siam Malay Peninsula (Native) Other Foreign Countries	Pikuls. 1,470 9,265 445 588 19,561 28,199 1,630 1,104	33,023 291,505 8,304 14,041 113,546 586,700 32,290 21,608	Pikuls. 663 25,805 25,805 2,413 	18,101 1,002,111 57,699 	Pikuls. — 146 8 — — — — — — — — — — — — — — — — — —	3,742 273 273 — — 4,015
Inter-Settlement Trade	1,396	27,255	70	1,721	_	-
Tanned Hides: British India Hong Kong Dutch Possessions Total Inter-Settlement Trade	Pikuls. 321 184 11 516	10,420 7,772 493 18,685	Pikuls. 60 50 150	2,150 8,260 6,485 11,895	Pikuls. — — — — — — — — — — — — — — — — — — —	5,617
Cuttings of Hides: British India Perak Foreign Countries	=	= 50		13,665 180 3,110	=	<u>-</u>
Total		50		16,955		
Inter-Settlement Trade		1,733				_
Goats' Skins: British India Other British Possessions Foreign Countries		273,266 4,743 275	=	44,731 76 277		
Total		278,284	<u> </u>	45,084		
Inter-Settlement Trade	_	18,495		710		
Hosiery, Haberdashery, Millinery and Drapery (see also "Towels and Napery"): United Kingdom British India Other British Possessious Gormany Holland Belgium Franco Spain Italy Austria-Hungary Japan Other Foreign Countries		503,448 31,209 3,402 1,015,008 26,603 29,655 10,399 10,536 69,300 34,083 243,049 31,386		196,557 22,896 3,955 344,385 6,769 2,920 		469
Total		2,007,977	<u> </u>	642,834		459
Inter-Settlement Trade	_	6,077	-	31,707		7,120
Indiarubber (*** under Gums, &c.).			1991 the project			

 $Note_*$ —A pikul = 133‡ lbs, avoirdupois.

49

No. 20.—QUANTITIES and VALUE of PRINCIPAL ARTICLES (including BULLION and SPECIE) IMPORTED into each of the SETTLEMENTS from VARIOUS COUNTRIES, distinguishing INTER-SETTLEMENT TRADE, during the Year 1908—continued.

ARTICLES, AND COUNTRIES WHENCE	Singa	PORE.	Pena	NG,	Мага	COA.
IMPORTED.	Quantities.	Value.	Quantities.	Value.	Quantities.	Value.
Iron: Bar and Nail Rod: United Kingdom Belgium Other Foreign Countries	Cwts. 19,408 29,891 2,866	<i>Dollars.</i> 70,929 79,276 14,076	Cwts. 9,864 4,927	Dollars. 33,302 16,782 29	Cwts.	Dollars, — — —
Total	52,165	164,281	14,295	50,113	_	
Inter-Settlement Trade	30	120	1,045	5,562	2,526	11,016
Corrugated: United Kingdom British Possessions Foreign Countries Total	(\text{Yutx.} 28,003 8 587	198,050 20 4,938 203,003	Civts. 11,877 5 — — — — — — — — — — — — — — — — — —	91,441 60	Cwts	
Total Inter-Settlement Trade			868	6,255	183	1,343
Ironwares: United Kingdom Hong Kong Commonwealth of Australia Federated Malay States Other British Possessions Germany Holland Dutch Possessions Belgium Austria-Hungary Japan United States Other Foreign Countries		1,114,429 13,079 9,720 17,877 4,968 57,358 15,711 71,817 32,916 21,282 8,716 50,909 12,250		255,471 19,125 		572 — 460 36 — — — —
Ţ.				<u>-</u>		
Total Inter-Settlement Trade		1,481,027 7,241	-	73,162		1,153 21,256
Nails, Wire and Rose: United Kingdom British Possessions Germany Belgium Austria-Hungary United States Other Foreign Countries Total Inter-Settlement Trade	Cwts. 201 6 15,007 8,941 5,205 3,770 7753 33,883	1,335 36 68,372 41,043 25,210 17,979 4,527 158,602	Cicts. 1,903 7 6,849 6,287 888 5,119 223 20,276	9,110 50 36,400 30,132 4,880 25,980 1,150 107,702	Civts, 2	10
Japanware: United Kingdom British Possessions Japan Other Foreign Countries Total	- - - -	200 820 141,600 1,911 144,531	- - - -	200 14,446 ——————————————————————————————————		15 15
Inter-Settlement Trade			-	2,765		844
Jewellery: United Kingdom Hong Kong Sarawak Other British Possessions France Japan Other Foreign Countries		5,318 16,003 16,900 1,880 16,600 27,000 6,850		28 5,300 — — — — 320		
Total		90,551	<u> </u>	5,648		
Joss Sticks and Joss Paper: Hong Kong Other British Possessions China Other Foreign Countries		275,128 348 534,323 217		197,099 69 164,797		
Total		810,011		801,965		
Inter-Settlement Trade		394	ii	2,160	1	34,839

No. 20.—QUANTITIES and VALUE of PRINCIPAL ARTICLES (including BULLION and SPECIE) IMPORTED into each of the SETTLEMENTS from VARIOUS COUNTRIES, distinguishing INTER SETTLEMENT TRADE, during the Year 1908—continued.

Artioles, and	Sing	APORE.	Pen	ANG,	Mala	ACOA.
COUNTRIES WHENCE IMPORTED.	Quantities.	Value.	Quantities.	Value.	Quantities.	Value.
Lamps and Lampware: United Kingdom Hong Kong Other British Possessions Germany United States Other Foreign Countries	= = = =	Dollars. 65,452 21,915 1,568 128,361 18,207 8,788	- - - - -	Dollars. 32,407 4,171 190 30,986 340 3,515	= = = =	Dollars. 189 — 70 — —
Total		244,291		71,609		259
Inter-Settlement Trade		1,28S		1,605		3,015
Lard: United Kingdom Hong Kong Other British Possessions Holland French Indo-China Colony China United States Other Foreign Countries	Pikuls. 25 12,287 41 1,624 967 29,536 8,300 709	479 243,065 1,485 31,196 20,835 610,492 164,678 13,651	Pikuls.	198,690 1,632 — — 2,296 83,810 45	Pikuls. — — — — — — — — — — — — — — — — — — —	1111
Total	53,489	1,085,881	13,035	286,473		
Inter-Settlement Trade	46	1,059	2,741	56,120	904	18,054
Leather Manufactures: (See also "Boots and Shoes") United Kingdom British India Hong Kong Other British Possessions Germany Belgium Other Foreign Gountries Total	- - - - - - -	65,525 22,624 34,829 2,156 19,462 15,305 18,450	 	42,625 10,677 9,468 3,240 38,295 3,147	- - - - -	1
Inter-Settlement Trade		8,860		4,600		534
Live Stock: Cattle: British India Other British Possessions Dutch Possessions French India Siam Malay Peninsula (Native)	No. 329 57 881 110 12,383 900	32,215 3,630 51,690 9,680 540,752 35,935	No. 1,938 — 8 — 9,211	180,745 	No	3,105 4,728 — —
. Total	14,660	673,902	11,157	619,939	176	7,833
Inter-Settlement Trade	18	1,405	23	1,560	440	28,315
Horses and Ponies: United Kingdom Federated Malay States Commonwealth of Australia Other British Possessions Dutch Possessions	No. 11 71 350 22 145	8,200 23,620 118,600 8,290 28,935	No. — 105 — 40 419	28,029 — 5,760 35,846	No. — — — — — — — — — — — — — — — — — — —	- - - -
Other Foreign Countries	6	1,230	18	2,420		
Total	605	188,875	582	72,055	81	10,135
Inter-Settlement Trade Poultry:		45,720	125	32,479		
Federated Malay States Java Siam Other Foreign Countries	= = =	48,596 — 2,743	=	3,689 	=	
Total		51,348	_	225,998		76
Inter-Settlement Trade		953		18	_	3,955
Sheep: British India Other British Possessions Dutch Possessions Other Foreign Countries	No. 19,184 361 3,211 1,320	137,342 3,430 23,959 7,373	No. 10,371 — — — — — —	66,745 — — — — — —	No	
Total	24,076	172,104	10,390	66,865		
Inter-Settlement Trade	2	17		_	314	2,282

Note.—A pikul = $133\frac{1}{5}$ lbs. avoirdupois.

51

No. 20.—QUANTITIES and VALUE of PRINCIPAL ARTICLES (including Bullion and Specie) Imported into each of the Settlements from various Countries, distinguishing Inter-Settlement Trade, during the Year 1908—continued.

COUNTRIES WHENCE IMPORTED. Live Stook—cont. Swine: Fedorated Malay States Johore Dutch Possessions French Indo - China {	Quantities.	Value.	Quantities.		T	
Swine: Fedorated Malay States Johore Dutch Possessions French Indo - China {	No.		quantities.	Value.	Quantities.	Value.
	151 32,248	Dollars. 3,051 557,227	No. 191 — 1,741	Dollars. 6,112 	No. 2,224 58 98	Dollars. 59,549 660 2,038
Protectorate Siam Malay Peninsula (Native) China	4,484 19,741 39 2,032	78,970 328,193 780 36,010	23,534 —	570,329 —	 _ _ _	<u>-</u> - -
Total Inter-Settlement Trade	58,695	1,004,231	25,466	623,097	2,380	62,247
Machinery and parts						
(except sewing machines): United Kingdom		1,409,102 18,721 8,328 6,530 49,058 16 44,851 27,454 33,811 65,234 36,320 56,291 34,339	- - - - - - - - - - - - - - - - - - -	260,387 120 2,070 5,509 185 26,550 400 215 1,340 6,240 3,087		4,629 1,061 12,000
Total		2,686		43,175		17,695
Sewing Machines: United Kingdom British Possessions Germany Other Foreign Countries Total		33,545 524 19,571 25,626 79,266		7,520 100 5,140 3,921 16,681		
Inter-Settlement Trade		2,200		2,350		506
Malt Liquors: United Kingdom British Possessions Germany Holland Belgium Other Foreign Countries	Doz. Bottles. 130,185 1,597 56,366 4,096 5,747 7,549 205,540	247,669 3,894 157,229 12,013 16,335 20,779 457,919	Dozen Bottles. 35,457 35,102,483 2,561 175 1,105	110,502 114 310,450 7,900 800 2,956	Dozen Bottles.	
Inter-Settlement Trade	1,148	3,587	1,527	5,667	2,544	9,664
Manure: Oil Cakes British India Hong Kong French India Other Foreign Countries Total	Pikuls. 12,523 7,219 1,484 21,226	35,571 18,352 3,917 57,840	Pikuls. 8,973 3 16 — 8,992	26,176 15 62 — 26,253	Pikuls.	=
Inter-Settlement Trade	30	60	300	900	83	244
Matches: United Kingdom Hong Kong Sweden Japan Other Foreign Countries Total		325 44,777 126 59,597 899,634 7,923		106,661 6 270 4,500 1,638		
Inter-Settlement Trade	- !					20,725

Note.—A pikul = 1331 lbs. avoirdupois.

No. 20.—QUANTITIES and VALUE of PRINCIPAL ARTIC... (including Bullion and Specie) IMPORTED into each of the Settlements from Various Co. Tries, distinguishing !nter-Settlement Trade, during the Year 1908—continued.

ARTICLES, AND COUNTRIES WHENCE	Sing	APORE.	Рен	ANG,	MAL	ACOA.
IMPORTED.	Quantities.	Value.	Quantities.	Value.	Quantities.	Value.
Mats and Mattings: United Kingdom Hong Kong Other British Possessions Dutch Possessions French Indo-China Colony Egypt Japan Other Foreign Countries		Dollars. 6,187 113,078 12,499 196,927 54,054 36,300 20,697 6,014	_ _ _ _ _	Dollars. 914 28,075 3,580 2,062 — 3,745 550	-	Dollars,
Total		445,756		38,926		7,923
Inter-Settlement Trade		3,284		14,359		3,340
Meat, Fresh: Commonwealth of Australia	_	376,108		_	-	_
Inter-Settlement Trade Medicines (see under	_	_		_		3,030
"Drugs and Medicines"). Milk, Condensed: United Kingdom British Possessions Norway Germany Holland Italy United States Other Foreign Countries	Cases. 3,411 709 2,192 16,817 2,427 111,971 2,700 2,117	27,436 10,395 16,475 107,482 20,317 920,396 16,154 15,597	Cases. 547 17 3,743 4,020 63,946 679	4,041 124 30,341 25,621 558,559 4,485	Cases.	
Total	142,344	1,134,252	72,952	623,171	_	
Inter-Settlement Trade Molasses (see under	685	5,869	3,400	28,734	7,763	69,121
Musical Instruments: United Kingdom Hong Kong Other British Possessions Germany France United States Other Foreign Countries	-	52,085 11,778 5,571 113,882 10,110 13,090 26,467	- - - - - - - -	21,307 1,473 2,450 8,155 — 370 810 — 34,565		143 -40 645 - - - 828
Inter-Settlement Trade		3,732		17,622		2,326
Nutmegs: British Possessions Dutch Possessions Other Foreign Countries	Pikuls. 81 17,996	1,218 232,167	Pikuls. 33 2,734 71	426 38,415 1,335	·	<u>-</u>
Total	18,077	233,385	2,838	40,176		
Inter-Settlement Trade	60	7,468				
Nuts, Illipi: Sarawak Dutch Possessions	Pikuls. 51,844 18,485	356,517 102,312				
Total	70,329	458,829				
Inter-Settlement Trade Oilman's Stores: United Kingdom Hong Kong		251,204 64,116	<u> </u>	79,038 35,444		135
British India Commonwealth of Australia Dominion of Canada	-	7,779 16,349 7,955	_	3,793 1,957 3,900	_ _	49
Other British Possessions Germany Holland Belgium France Spain China		8,631 38,832 29,799 43,837 24,755 28,532 89,090		1,363 24,042 5,904 15,785 1,815 21,486 5,735	-	1,444
Japan United States Other Foreign Countries	_	16,582 62,897 9,643		6,207 10,379 606		= 12
Total		698,951		217,454		1,640
Inter-Settlement Trade		7,830		14,617		21,977

Note.—A pikul = 133 $\frac{1}{3}$ lbs. avoirdupois.

No. 20.—QUANTITIES and VALUE of PRINCIPAL ARTICLES (including Buillon and Specie) Imported into each of the Settlements from various Countries, distinguishing Inter Settlement Trade, during the Year 1908—continued.

ARTICLES, AND COUNTRIES WHENCE	Sing	APORE.	PEN	ANG.	Malia	COA.
TAPONILL.	Quantines.	varue.	Quantities.	Value.	Quantities.	Value.
Oils: Castor: United Kingdom British India	Cases. 9,730	Dollars, 110,880	Cases.	Dollars.	Cases.	Dollars. 32
Selangor			6	18,737		
Total	9,730	110,880	1,446	18,813	6	52
Inter-Settlement Trade	7	100	17	190	311	3,929
Cocoanut: Ceylon Other British Possessions Dutch Possessions Siam	Pikuls	1,430 431,806	Pikuls. 1,176 12 196 6	15,000 226 3,018 80	Pikuls.	
Total	32.089	433,236	1,390	18,324	1	12
Inter-Settlement Trade	50	678	5,539	77,775	1,980	29,448
Kachang: Hong Kong Other British Possessions Dutch Possessions	Pikuls. 19,523 11 12,757	315,965 150 180,670	Pikuls. 9,670 15 1,257	191,416 180 20,915	Pikuls.	
China	16,820	266,854				
Total Inter-Settlement Trade	49,111	763,689	10,942	212,511		
Liquid Fuel:		3,153	1,494	26,131	672	11,370
Dutch Possessions	Tons. 21,697	266,914	Tons. 11,370	209,370	Tons.	
Inter-Settlement Trade	_	_	_		17	275
Lubricating: United Kingdom Hong Kong British India	Gallons. 40,447 20,000	37,201 18,000	Gallons. 4,875 — 130	5,598 — 230	Gallons. 12 —	_ 21
Dutch Possessions United States Other Foreign Countries	87,757 389,946 4,866	59,183 317,271 4,572	222 764 —	300 440 —	=	=
Total	543,016	436,227	5,991	6,568	12	21
Inter-Settlement Trade	761	594	27,800	23,856	347	370
Petroleum: British Possessions Dutch Possessions United States	Cases. 3 523,250 170,545	1,310,701 473,830	Cases. 7 435,326 68,120	19 1,028,320 173,210	Cases. 3,000 50,200	8,160 133,617
Total	693,798	1,784,541	503,453	1,201,549	53,200	141,777
Inter-Settlement Trade	_	-	100	250	9,953	27,142
Onions and Garlio: British India Hong Kong Other British Possessions Dutch Possessions French India China	Pikuls. 61,453 39,865 13 10,941 967 35,297	188,495 162,748 61 65,714 3,273 155,734	Pikuls. 47,726 2,491 18 7,709 2,719	187,238 18,478 72 ——————————————————————————————————	Pikuls.	
Other Foreign Countries	2,680	6,416	32	96		
Total	151,126	582,376	60,695	187,326	109	450
Opium (except Opium Dross and Covers):	3,106	11,657	1,989	9,228	7,219	31,211
British India Hong Kong Johore Foreign Countries	=	7,388,750 9,690 4,500 11,760		1,734,185 — — 2,744	_ _ _	
Total		7,414,700		1,786,929		
Inter-Settlement Trade	-	216,525	-	156,300	_	65,468
						 -

Note.—A pikul = 1331 lbs, avoirdupois.

No. 20.—QUANTITIES and VALUE of PRINCIPAL ARTICLES (including Bullion and Specie) Imported into each of the Settlements from various Countries, distinguishing Inter-Settlement Trade, during the Year 1908—continued.

ARTICLES, AND	Sing	LPORE.	Pen	ANG.	MAL	ACOA.
Countries whence Imported.	Quantities.	Value.	Quantities.	Value.	Quantities.	Value.
Opium—cont. Opium Dross and Covers: British Possessions Dutch Possessions		Dollars. 650 —	_	<i>Dollars.</i> 6,900 100	=	Dollars.
Total		650	_	7,000		-
Inter-Settlement-Trade	_	36			_	
Paints, Varnishes and Aniline Dyes: United Kingdom Hong Kong Other British Possessions Germany	= = =	300,235 23,272 8,295 46,512		104,828 15,754 240 9,625		2,145 —- —
Belgium France Other Foreign Countries	_	110,314 18,777 26,104	<u> </u>	765 5,360	=	
Total		533,509		136,572		2,145
Inter-Settlement Trade		5,662		11,532		3,422
Paper and Paperwares: United Kingdom Hong Kong Other British Possessions Germany Belgium Austria-Hungary Other Foreign Countries	= = = = = = = = = = = = = = = = = = = =	198,148 288,364 1,788 39,930 6,280 161,782 94,878 26,330		104,907 128,321 1,590 6,560 16,580 83,381 55,330 4,227	 	22 — — — — —
		817,500		400,896		22
Total Inter-Settlement Trade		33,146		6,622		11,747
Pepper : Rlack :	Pikuls. 1,360 10,754 8,735 119,623 149,775 7 12,638 1,563	16,920 123,778 105,042 1,887,730 1,677,216 105 144,123 16,215	Pikuls.	521 1,246,617 — 436,152	Pikuls.	3,272 372 372
Total	298,455	3,471,129	161,280	1,683,290	270	3,644
Inter-Settlement Trade	33,290	860,652	836	8,810	9	110
Long: Hong Kong Dutch Possessions Malay Peninsula (Native)	Pikuls. 91 10,446 2	1,244 105,570 22	Pikuls.		- -	
Total	10,539	106,836	_			
Inter-Settlement Trade	- 2	16 -	3	44		
White: Sarawak Other British Possessions Dutch Possessions Siam	Pikuls. 77,303 105 30,919 214	1,374,918 1,937 563,025 3,744	Pibuls			'
Total	108,532	1,943,624	60	882		
Inter-Settlement Trade	218	3,770				
Perfumery: United Kingdom British India Hong Kong Ceylon Germany Belgium France Japan United States Other Foreign Countries	- - - - - - - - - - - - - - - - - - -	34,418 10,665 9,654 600 27,732 54,515 55,603 59,346 3,348 7,296		24,107 1,284 15,440 800 16,268 7,605 9,740 4,408 7,410 785		,
Total		263,077		87,847		
Inter-Settlement Trade		1,125	_	13,484		741

Note.—A pikul = 1331 lbs. avoirdupois.



No. 20.—QUANTITIES and VALUE of PRINCIPAL ARTICLES (including BULLION and SPECIE) IMPORTED into each of the SETTLEMENTS from VARIOUS COUNTRIES, distinguishing INTER-SETTLEMENT TRADE, during the Year 1908—continued.

ARTICLES, AND	`Singa	PORE.	Pen	ANG.	MALA	.00A.
Countries whence Imported.	Quantities.	Value.	Quantities.	Value.	Quantities.	Value.
Precious Stones : British India	_	Dollars, 14,430		Dollars.		Dollars,
Cevlon 1	=	2,510	_	8,850	_	=
Other Foreign Countries		2,850		5,500	-	
Total	_	19,790	_	14,350	_	
Inter-Settlement Trade				4,178		
Provisions: Fresh and Salted (see also "Bacon and Hams" and "Meat, Fresh"):				 		
United Kingdom British India	_ !	19,867 6,808	_	31,209 9,092	_	_
Hong Kong Federated Malay States	_ '	1,170,191	_	378,562		
Federated Malay States Other British Possessions	_	2,638 13,538	_	22,382	_	5,382
Germany		721	=	13,377	_	_
Dutch Possessions 8		11,397	_	1,427	_	_
Siam China	_	369 320,698		56,123 93,313	_	_
Other Foreign Countries	-	20,681		15,781		_
Total		1,566,908		621,266		5,382
Inter-Settlement Trade		1,466		9,325		34,250
Railway and Tramway				5,52.5		31,200
Materials:		,				
United Kingdom British India	_	501,755 14,395	_ `	48,621	_	_
Commonwealth of Aus- {	_		_	_	_	_
tralia	_	46,322	_		_	
Other British Possessions	-	1,448	_	91.740	_	4,600
Belgium Other Foreign Countries	_	84,270 10,857	_	21,740	_	_
		·	ļ			
Total		659,047		70,361		4,600
Inter-Settlement Trade	·				_	
Rattans:	Pikuls.		Pikuls.		Pikuls.	
British India: Burma British North Borneo	6,391	CE 000	61	580	-	-
Sarawak	21,156	65,622 184,654	=			_
Johore	13,300	52,599	_	_	829	1,629
Federated Malay States	15,538	56,257	1,984	9,594	1,577	3,798
Hong Kong Dutch Possessions	825 390,265	14,720 2,579,935	11,261	83,701	1,246	7,160
Malay Peninsula (Native) Other Foreign Countries	2,579 274	15,109 2,222	540	2,347	- 1,220	=
Total	450,328	2,971,118	13,846	96,222	3,152	12,587
Inter-Settlement Trade	5,226	37,657	181	1,165		
Rubber (see under "Gums,"		,,,,,,,		-,		
Sago:	1					
Raw:	Pikuls.		i			1
Johore	38,485	45,873	-	-	_	-
Dutch Possessions	257,548	384,528	<u> </u>			
Total	296,033	380,396		-		
Inter-Settlement Trade	520	650		_	_	
Flour:	Pikuls.	1.047.700			Pikuls.	
Sarawak Federated Malay States	351,336 824	1,047,600 2,472		=	_	_
Johore	27,945	82,849	_	-	_	_
Dutch Possessions	256,775	754,748	-	-	-	-
Other Foreign Countries	279	802				
Total	637,159	1,888,471				
Inter-Settlement Trade	63,566	188,845			264	1,165
Pearl:	Pikuls.		Pikuls.		Pikuls.	
British Possessions Foreign Countries	1,426 1,654	7,407	198	1,200	1	_ 7
m.,			ļ		1	7
Total	3,080	14,785	206	1,232	1	<u>'</u> -
Inter-Settlement Trade	1,940	9,055	II		ı —	. –

Note. -A pikul = 1331 lbs. avoirdupois.

No. 20.—QUANTITIES and VALUE of PRINCIPAL ARTICLES (including Bullion and Specie) Imported into each of the Settlements from various Countries, distinguishing Inter-Settlement Trade, during the Year 1908—continued.

Salt Pikuls Pik	ARTICLES, AND	Singa	Pore.	Pen.	ANG.	MAL	ACCA.
Dritish India	Countries whence Imported.	Quantities.	Value.	Quantities.	Value.	Quantities.	Value.
Other Foreign Countries 7,855 5,16	British India Other British Possessions Egypt Arabia	51,622 145 100,800 290,640	21,871 227 60,480 120,742	51,857 191,520	30,700 83,200	Pikuls. 	Dollars.
Inter-Settlement Trade	Other Foreign Countries	7,855	5,516				
Dritish India Dritish Dritish						19,570	18,224
Teel (Sozeme)	Coriander: British India Hong Kong Foreign Countries	21,442 — 97	511	8,994 24 448	300 2,398	Pikuls.	-
British Possessions	Inter-Settlement Trade	365	2,019	62	479	570	4,522
Inter-Settlement Trade	British Possessions Dutch Possessions Siam Other Foreign Countries	332 34,786 12,005 579	214,452 75,814 4,845	1,053 108 44 37	699 322 310	Pikuls.	
United Kingdom	i					69	520
Shell :	United Kingdom British India Hong Kong Federated Malny States Other British Possessions Dutoh Possessions Other Foreign Countries Total		39,507 115,114 28,961 3,827 25,095 12,462 226,257		44,691 1,829 40 788 68,068		177
Mother-o'-Pearl: Pikuls. 93 1,740			3,991	_	3,764		2,810
Inter-Settlement Trade	British Possessions Philippine Islands and Sulu Archipelago	98 2,637	93,334		<u>-</u>		
Silk: Pikuls. Pikuls. Hong Kong 265 104,820 5 1,980	1	2,957	102,420				
Inter-Settlement Trade	Silk: Raw: Hong Kong French Possessions (a) United States	265 1,003 109	492,960 24,525		1,980 — — —	= .	
Plece Goods: Pieces. Pieces. Pieces. Pieces. Pieces. Pieces. United Kingdom 2,195 44,113 126 2,477 — — Hong Kong 64,315 578,201 11,750 174,490 — — Other British Possessions 1,622 12,390 571 5,375 — — Germany 670 16,345 — — — — — France 1,584 27,276 642 7,170 — — — Italy 1,417 22,806 — — — — — Siam 19,363 107,314 20 347 — — — China 40,681 384,625 1,210 19,455 — — Japan 19,200 161,745 16,772 60,486 — — — Other Foreign Countries 1,004 15,938 — —	•	1,394	628,550	5	1,980		
United Kingdom 2,195		Pieces		Diguar	_	Piense	_
Total 152,001 1,370,783 25,091 269,800 — —	United Kingdom Hong Kong Other British Possessions Germany France Italy Siam China Japan	2,195 64,315 1,622 670 1,584 1,417 19,368 40,681	578,201 12,390 16,345 27,276 22,806 107,314 384,625 161,745	126 11,750 571 — 642 — 20 1,210	174,490 5,375 — 7,170 — 347 19,455		
	1		1,370,783				
Inter-Settlement Trade 121 2,690 3,147 36,860 58 455	1		2,690	3,147	86,860	53	455

Note.-A pikul = 1331 lbs. avoirdupois.

⁽a) Inclusive of the French Indo-China Protectorate.

No. 20.—QUANTITIES and VALUE of PRINCIPAL ARTICLES (including BULLION and SPECIE) 1MPORTED into each of the Settlements from various Countries, distinguishing Inter-Settlement Trade, during the Year 1908—continued.

ARTIOLES, AND	Singa	PORE.	Pen	ANG.	MALA	COA.
Countries whence Imported.	Quantities.	Value.	Quantities,	Value.	Quantities.	Value.
Silk—oont. Silk Thread:		70.12		7		7. 11
United Kingdom	_	Dollars. 178,587	_	Dollars.	_	Dollars.
Hong Kong	-	3,095	-	2,865	-	_
Foreign Countries		15,035		290		
Total		196,717		3,155		
Inter-Settlement Trade	_		-	_	! -	
Soap (including Toilet Soap) and Soda: United Kingdom		281,532	_	149,753	_	3
Hong Kong	_	13,367		6,458	_	– °
Commonwealth of Aus- }	-	38,019	-	751	-	
Other British Possessions Foreign Countries	=	1,567 26,061		9,173 5,863	_	6
Total		360,546		165,998		
·						
Inter-Settlement Trade Spirits :		142	-	2,524		18,465
Arrack and Samsoo: Hong Kong Federated Malay States	Gallons. 10,123 24	20,596 45	Gallons. 18,040	21,100	Gallons.	- - 5
Java	116,730	92,525	2,350	2,820	- "	
China	24,432	30,629	42,119	67,020		
Total	151,309	143,795	62,509	90,940	6	5
Inter-Settlement Trade			1,000	1,000	16,800	11.286
Brandy: United Kingdom	Cases. 435	2,200	Cases. 6,732	54,562	Cases.	_
British Possessions	408 7.606	5,520	258	3,484	-	_
Germany France	78,347	22,810 637,343	5,308 19,372	32,699 271,121		
Other Foreign Countries	2,751	14,511	884	4,075	-	
Total	89,547	682,384	32,554	365,941		-
Inter-Settlement Trade	545	8,309	1,475	16,418	2,877	26,534
Gin:	Cases.		Cases.		Cases.	
United Kingdom British Possessions	2,463 21	22,323 210	553 3	7,376 19	- ₁	–
Holland	28.321	168,662	33,990	186,540	_	
Other Foreign Countries	1,505	7,372	1,854	9,084		
Total	32,310	198,567	36,400	203,019	1	9
Inter-Settlement Trade	260	1,849	376	8,979	232	1,755
Whiskey: United Kingdom	Dozen. 33,508	263,153	Dozen. 22,787	194,475	Dozen,	_
British Possessions	168	821	105	409	1	13
Germany Other Foreign Countries	3,671 1,661	14,710 8,935	1,758	29,499 10		_
Total	39,008	287,619	30,651	224,393	1	13
Inter-Settlement Trade	171	1,531	668	5,019	887	8,256
Stationery (see also		1,001				0,800
"Paper"): United Kingdom		914 091		10 010		0 705
British Possessions	=	214,031 10,369		49,343 6,051		2,785 76
Germany	·	18,660	-	7,370	=	-
France Other Foreign Countries		28,699 24,073		40 4,848	=	
Total		295,832		67,147		2,811
Inter-Settlement Trade		128		2,828		4,449
Steel:	Crots.		Civts.	-,	Civts,	-,
United Kingdom	90,501	816,983	17,070	57,983	-	-
British Possessions Belgium	3,623 45,514	12,959 145,690	7,074	32,132	=	_
Other Foreign Countries	4,132	18,702	-,017			
Total	143,770	494,334	24,144	90,115		_
Inter-Settlement Trade		_	6,938	84,245	93	635
			!		· · · · · · · · · · · · · · · · · · ·	

House of Commons Parliamentary Papers Online. Copyright (c) 2006 ProQuest Information and Learning Company. All rights reserved.

No. 20.—QUANTITIES and VALUE of PRINCIPAL ARTICLES (including BULLION and SPECIE) IMPORTED into each of the Settlements from various Countries, distinguishing Inter-Settlament Trade, during the Year 1908—continued.

SETTLAMENT TRADE		APORE.	PEN	ANG.	MALA	ICOA.
ARTICLES, AND COUNTRIES WHENCE	JING2					
Imported.	Quantities.	Value.	Quantities.	Value.	Quantities.	Value.
Sugar of all kinds: United Kingdom Federated Malay States Hong Kong	Pikuls. 92 10 2,085	Dollars. 1,432 60 18,433	Pikuls. 134,337 6,266	Dollars. 493,758 55,922	Pikuls.	Dollars.
Other British Possessions Germany Java	660,613	4,227,327	34 2,286 10,683	800 18,409 67,900	=	=
Austria-Hungary Other Foreign Countries	840 249	7,000 1,348	2,520 2,096	19,125 9,875		
Total	663,921	4,255,918	153,222	665,289		
Inter-Settlement Trade	17,782	73,446	23,230	155,743	23,844	142,667
Candy: British India Foreign Countries	Pikuls. — 38	 360	Pikuls, 31 6	$\frac{250}{42}$	Pikuls.	_
Total	38	360	37	292	_	,
Inter-Settlement Trade	2	20	81	881	197	1,618
Jaggery: British Possessions	Pikuis, 132	939	Pikuts.	5	Pikuls.	_
Inter-Settlement Trade	2,603	10,213	48	319	3	30
Molasses: British Possessions Dutch Possessions	Pikuls	5,635	Pikuls. 3,301	2,618	Pikuls.	
China	1,506	7,616	61	461		
Total	4,852	13,251	3,362	3,074		
Inter-Settlement Trade	. —				1	3
Tapioca : Flake : Federated Malay States Johore Java	Pikuls, 6,088 12,588 5,152	40,601 80,889 29,559	Pikuls. — — — — — — — — — — — — — — — — — — —	3,600	Pikuls. 11,060 —	52,418
Other Foreign Countries Total	23,852	151,203	600	3,600	11,060	52,418
Inter-Settlement Trade	124,415	796,577			9	65
Flour: Federated Malay States Johore Dutch Possessions	Pikuls. 2,046 4,452 52,484	12,106 26,344 241,897	Pikuls. 17,507 	35,823 	Pikuls. 1,062 —	3,717
	=0 000	280,347	25,024	56,184	1,062	3,717
Total Inter-Settlement Trade	13,899	93,657	1,819	5,551		0,111
Pearl: Federated Malay States Johore Siam	Pikuls. 19,753 25,218	86,452 146,964	Pikuls. 7,504 28,603	85,258 	Pikuls, 59,845	400,011
Other Foreign Countries	1,016	5,881				
Total	39,987	239,297	36,107	178,607	59,845	400,011
Inter-Settlement Trade	164,887	950,829	2,016	9,488	-	
Refuse: Federated Malay States Siam	-		=	674 515		11,164 —
Total	-		_	1,189		11,164
Inter-Settlement Trade Tea :	Pikuls,		Pikuls.		Pikuls,	906
British India	890 1,753 26,030 10 49 6,437	42,380 78,375 589,806 342 3,152 267,373	367 1,671 16,135 20 1 888	14,615 92,469 506,556 1,147 40 34,540	_ ₅	
Japan Total	393 35,562	20,796 1,002,224	19,889	40,600 689,967	<u> </u>	208
Inter-Settlement Trade	167	8,820	110	4,420	872	28,805
infor-phonoment rade	101	0,020				

Note.-A pikul = 1331 lbs. avoirdupois.

5

No. 20.—QUANTITIES and VALUE of PRINCIPAL ARTICLES (including BULLION and SPECIR) IMPORTED into each of the SETTLEMENTS from VARIOUS COUNTRIES, distinguishing INTER-SETTLEMET TRADE, during the Year 1908—continued.

ANG.	MAL	ACCA,
Value.	Quantities.	Value.
Dollars.		Dollars. 2,443
	-	
_		100
542	-l <u>-</u>	2,543
1,450	-	503
1,150		
99.601	Pikuls.	
22,691	737	29,195
24,135,903	-	
	-	-
37,200		
2,863,521	-	_
27,059,315	737	29,195
65,306		
34,086	1 =	
5,057,951		
_	-	_
2,719,043	1 =	=
7.011.000		ļ
7,811,080		
265,500	=	
64,085 34	Boxes.	=
64,119	_	
55	1	9
111,760	-	:
239,735 2,735		
3,376	=	30
6,780 2,220	=	
7,591	_	_
5,245 23,100		=
6,600	∥ -	-
17,115	1 -	-
6,340		
432,597		80
112,378	_	69,419
	Pikuls,	
110,435	-	-
60,567 764,457		=
1,401	8	\$10
36,135 271,990	=	-
27,401	-	-
3,222	=	=
1,275,608	8	810
57,570	4,066	165,118
1,27	3.222 5,608	5,608 8

Note.-A pikul = 1883 lbs. avoirdupois.

No. 20.—QUANTITIES and VALUE of PRINCIPAL ARTICLES (including BULLION and SPECIE) IMPORTED into each of the SETTLEMENTS from VARIOUS COUNTRIES, distinguishing INTER-SETTLEMENT TRADE, during the Year 1908—continued.

ARTICLES, AND	Singa	PORE.	Pen	ANG.	Mviv	LCOA.
Countries whence Imported.	Quantities.	Value.	Quantities.	Value.	Quantities.	Value,
Tools, Instruments, and Implements: United Kingdom Hong Kong Other British Possessions Germany Holland Belgium United States Other Foreign Countries	- - - - - -	Dollars, 168,650 17,652 6,236 30,051 15,800 11,216 42,763 25,895		Dollars. 40,116 1,885 1,932 4,761 50 17,250 4,152 300	-	Dollars. 1,049 120
Total	_	318,143	-	70,446	_	1,169
Inter-Settlement Trade		2,152		3,733	_	5,704
Towels and Napery: United Kingdom British Possessions Japan Other Foreign Countries Total		31,759 3,400 83,867 11,303		3,984 3,075 12,465		
Inter-Settlement Trade		130,329		19,524	<u> </u>	
Twine: United Kingdom British India Other British Possessions China Other Foreign Countries	Pikuls. 432 13,220 17 4,329 143	19,864 186,140 956 150.825 1,960	Pikuls. 53 4,554 77 814 27	2,764 70,848 1,662 25,915 1,360	Pikuls. 1	52 ————————————————————————————————————
Total	18,141	359,145	5,525	102,549	1	52
Inter-Settlement Trade	150	2,100	115	2,185	211	8,983
Umbrellas: United Kingdom Hong Kong Other British Possessions France Japan Other Foreign Countries	- - - -	79,540 75,177 1,335 29,910 124,503 12,904	1111	4,652 27,184 1,776 - 42,998 12,860		= = =
Total		328,369		88,870		
Inter-Settlement Trade		80		4,470		1,970
Vogetables, Fresh and Preserved (eee under "Fruit, &c."). Wine: United Kingdom British Possessions Gormany Belgium France	_ _ _ _	57,072 4,082 24,578 13,106 69,874	11111	31,154 2,517 20,695 2,645 4,598	_ _ _ _	180 76 — — 515
Other Foreign Countries		23,552		20,881		125
Total Inter-Settlement Trade		913		82,440		896
Wood and Timber:		319		18,425		4,673
Planks: British Possessions Dutch Possessions French Indo-China Colony Slam	= =	11,790 51,877 200 128,694		7,108 114 51,806	<u>-</u> 	4,123 355 —
Total		192,061		58,528		4,478
Inter-Settlement Trade		1,420	_	15,268	_	13,880
Sandalwood: Commonwealth of Aus- tralia Other British Possessions Foreign Countries	Pikuls, 8,244 106 600	19,675 778 4 ,727	Pikuls. ————————————————————————————————————	- 216 11,662	Pikuls.	
Fotal	3,950	25,175	1,361	11,878		
Inter-Settlement Trade	90	520	120	1,044	7	112

Nots.—A pikul = 1334 lbs. avoirdupois.

No. 20.—QJANTITIES and VALUE of PRINCIPAL ARTICLES (including BULLION and SPECIE) IMPORTED into each of the SETTLEMENTS from VARIOUS COUNTRIES, distinguishing INTER-SETTLEMENT TRADE, during the Year 1908—continued.

ARTICLES, AND	Sing	Year 1908—	Pen	ANG.	MAL	ACOA.
COUNTRIES WHENCE IMPORTED.	Quantities.	Value.	Quantities.	Value.	Quantities.	Value.
Wood and Timber-cont.						
Timber: United Kingdom		Dollars, 60,897		Dollars.		Dollars.
Commonwealth of Aus-		146,700				_
tralia Federated Malay States		36,681		1,394	_	1,264
Other British Possessions Dutch Possessions	-	12,325 486,174	-	1,715 52,051		360 482
Siam		4,227	_	56,326	=	- 102
Other Foreign Countries		3,312				· —
Total		750,316	_	111,486	_	2,106
Inter-Settlement Trade		800		4,906		
Woodenwares: United Kingdom	_	25,177	_	5,100		13
Hong Kong Other British Possessions	_	42,694	_	10,244	_	_
Germany	_	15,492 10,959	=	4,078 3,840	_	446
Dutch Possessions French Possessions (a)		23,937	_	111	_	-
Siam	_	14,838 32,081	=	227	=	_
Japan Other Foreign Countries	=	107,057 20,431	· =	527 2,300		- 5
			<u> </u>			
Total		292,666		26,427		464
Inter Settlement Trade Woollen Manufactures,		13,009		3,427		1,885
including Woollen						
Blankets: United Kingdom		295,838	i – '	60,115		454
Hong Kong Other British Possessions	_	28,958 5,406	_	32,920 580	_	_
Germany	_	181,746	_	64,120	_	_
Holland Belgium	_	13,945 16,377	=	3,455		_
Other Foreign Countries		13,822		12,120		
Total		556,092		173,810		454
· Inter-Settlement Trade		9,909		10,220		2,987
Zinoware and Zino Sheathing:						
United Kingdom		101,246	-	29,145	-	121
British Possessions Belgium	=	898 38,899	_	15 13,8 6 9	_	_
Other Foreign Countries	-	11,376		279		
Total	_	151,919	_	43,308	_	121
Inter-Settlement Trade		271		2,832		4,368
Bullion and Specie: Bullion: Gold:						
Hong Kong	_	1,901,393	_	1,068,770	_	_
Federated Malay States Kelantan	_	473,000 249,376	=		=	_
China		4,620				
Total		2,628,389		1,068,770		
Inter- ettlement Trade						
Silver: United Kingdom		5,441	_	[_
Siam	_	3,700	_	_		
China		1,194				
Total		10,335	<u> </u>			
Inter-Settlement Trade		80				
Specie : Gold :						
United Kingdom	-	21,701	-	-	- !	••••
Aden British India	=	1,892 894,757	=	25,800		_
		1,080,195	-	150,832		_
Hong Kong	_	16,430				_
Turkey	_	30,000	-	(
		30,000 2,726		2,700		
Turkey China	_			2,700		

(a) Inclusive of the French Indo-China Protectorate.

No. 20.—QUANTITIES and VALUE of PRINCIPAL ARTICLES (including Bullion and Specie) Imported into each of the Settlements from Various Countries, distinguishing Inter-Settlement Trade, during the Year 1908—continued.

ARTICLES, AND COUNTRIES WHENCE	Sing	APORE.	Pen	∆ng.	· MAL	ACCA.
IMPORTED.	Quantities.	Value.	Quantities,	Value.	Quantities.	Value.
Bullion and Specie—cont. Specie—cont. Sulver: United Kingdom British India Johore Hong Kong Federated Malay States Stitish North Borneo Sarawak Other British Possessions Dutch Possessions Arabia Siam Malay Peninsula (Native) China Countries not stated Total Inter-Settlement Trade Copper: British India Hong Kong Federated Malay States Sumatra Other Foreign Countries Total Total Total Total Total Total Total Foreign Trade informed (Including Bullion):—Foreign Interes		### Dollars 6,878,499		Dollars. 51,000 200,266 298,540 825,000 3,642 3,300 3,200 884,948 390 300 300		### Dollars.
INTER - SETTLEMENT } TRADE.	5,2	93,994	5,4	39,521	8,46	4,481
$\operatorname{Total}\left\{egin{array}{l} Dollars \ \pounds\ (a) \end{array} ight.$		09,326 92,755		04,931 95,575		1,522 9,844

Notes.—The trade of the Christmas and Cocos Islands is included with that of Singapore, and the trade of Dindings with

Notes.—The trade of the Unristmas and Cocos Islands is included what the of Singapore, and the Salad School that of Penang.

Sufficient details are not available to permit the imports of the various articles into Labuan being shown in this Table; for the total value of which, see Table No. 18, p. 14.

(a) Conversions into £ sterling have been made at the rate of 2s. 4d. per dollar. See note to Table No. 6, p. 3.

No. 21.—QUANTITIES and VALUE of PRINCIPAL ARTICLES (including BULLION and SPECIE) EXPORTED from each of the SETTLEMENTS to VARIOUS COUNTRIES, distinguishing INTER-SETTLEMENT TRADE, during the Year 1908.

ARTICLES, AND	Singa	PORE.	PENA	ANG.	MALA	.cox.
COUNTRIES TO WHICH EXPORTED.	Quantities.	Value.	Quantities.	Value.	Quantities.	Value.
Apparel and Slops: United Kingdom British Indin British North Borneo Federated Malay States Johore Othor British Possessions Dutch Possessions Dutch Possessions Siam Other Foreign Countries	11111111	Dollars. 5,495 9,670 10,885 71,447 17,051 10,620 61,825 60,023 23,877	11111111	Dollars. 1,800 32,920 — 163,678 — 3,900 212,732 206,673 285	1111111	Dollars
Total		264,293		621,988		4,171
Inter-Settlement Trade	-	24,415	-	31,341	-	890
Areca Nuts: British India Hong Kong Other British Possessions French Possessions (a) Siam Other Foreign Countries	Pikuls. 414,824 33,598 31 81,505 40,856 1,759	1,706,490 118,677 111 533,486 158,049 6,905	Pikuts, 199,750 20,198 6 5,667 1,053	854,785 79,600 35 20,999 2,097	Pikuls,	
Total	572,573	2,523,628	226,674	957,516	1	9
Inter-Settlement Trade	1,915	7,033	2,490	10,199	18,698	38,217

Note.—A pikul = 1331 lbs. avoirdupois.

(a) Inclusive of the French Indo-China Protectorate.

No. 21.—QUANTITIES and VALUE of PRINCIPAL ARTICLES (including BULLION and SPECIE) EXPORTED from each of the SETTLEMENTS to VARIOUS COUNTRIES, distinguishing INTER-SETTLEMENT TRADE, during the Year 1908—continued.

ARTIOLES, AND	SINGA	PORE.	Pena	ING.	MALA	COA.
COUNTRIES TO WHICH EXPORTED,	Quantities.	Value.	Quantities.	Value.	Quantities.	Value.
Bacon and Hams: Federated Malay States Other British Possessions Foreign Countries	-	Dollars. 13,011 1,799 11,961	=	Dollars. 6,209 509 2,927	=	Dollars, 44
Total	_	26,771	_	9,645	_	-14
Inter-Settlement Trade		1,470		385		60
Bamboo and Rattan- ware: United Kingdom Federated Malay States Other British Possessions Dutch Possessions Siam Other Foreign Countries		125 52,667 15,207 20,484 15,650 3,135	- - - -	22.266 5,646 22,607 20,120 10		2,716 162 56
Total		107,218		70,649		2,934
Inter-Settlement Trade		6,097		2,623		357
Bark, Mangrove: Hong Kong Other British Possessions China Other Foreign Countries	Pikuls. 4,094 240 20,196 1,398	8,042 120 36,371 1,347	Pikuls, 123,014 1,415 5,412 2,803	250,232 1,820 7,922 2,592	Pikuls. — 89 — 40	- 82 - 60
Total	25,928	45,880	132,644	262,566	79	142
Inter-Settlement Trade			4,760	6,345	351	591
Bêohe-de-Mer: Hong Kong Other British Possessions China Other Foreign Countries	Pikuls. 5,016 32 2,461 25	201,161 1,072 109,729 1,210	Pikuls. 1,620 19 - 2	48,485 1,800 — 130	_ _ _	
'Total	7,534	313,172	1,641	50,415	-	
Inter-Settlement Trade Beer and Ale (see "Malt Liquors").	10	337	159	5,906		
Bees' and other Wax: British Possessions Dutch Possessions French Indo-China Colony Siam Other Foreign Countries	Pikuls. 264 265 119 1,281 177	12,649 13,208 8,950 80,875 8,602	Pikuls. 151 28 — 10 256	3,193 954 — 486 5,100	- - - - -	-
Total	2,106	124,284	445	9,733		
Inter-Settlement Trade	477	14,491	27	1,803		
Birds' Nests: British India: Burma Sarawak Hong Kong China Other Foreign Countries	1111	40,480 160 409,424 226,670 4,020		400 8,106	= = = =	
Total		680,754		8,506		
Inter-Settlement Trade		3,000		4,842	_	
Books and Maps: United Kingdom Federated Malay States Other British Possessions Dutch Possessions Other Foreign Countries		980 26,437 12,884 72,436 9,496	=	260 · 5,792 3,806 2,103 10,449	=	= - -
Total	_	122,233	_	22,410		4
Inter-Settlement Trade Boots and Shoes (of Leather):		17,002	-	1,649		140
United Kingdom Fedorated Malay States Other British Possessions Dutch Possessions French Possessions (a)	=	1,710 12,164 6,073 17,146 18,421 48,201		50 5,432 1,243 9,803 		28 49
Siam Other Foreign Countries	-	2,596				·
		106,811		20,344		77

16189

Note.—A pikul = 133\ lbs. avoirdupois.

B 6

No. 21.—QUANTITIES and VALUE of PRINCIPAL ARTICLES (including Bullion and Specie) EXPORTED from each of the Settlements to various Countries, distinguishing Inter-Settlement Trade, during the Year 1908—continued.

Dolts	ARTICLES, AND	Singap	ORE.	Penal	NG.	NALA	COA.
Dellary Dell	COUNTRIES TO WHICH	Quantities.	Value.	Quantities.	Value.	Quantities.	Value.
Total	Leather): British Possessions	=	6,258		4,399	=	Dollars. — —
Inter-Settlement Trade	1		12.674		5,280		
Briss South September	!				298		
Inter-Settlement Trade	Bran: Hong Kong British North Borneo Sarawak Federated Malay States Johore Dutch Possessions	8,981 7,233 21,997 188,986 10,590 73,942	17,789 44,454 397,653 21,289 155,841 270	4,550 — 161,073 — 93,038	307,670 	 9,026 353	22,534 871 115
Brassware	Total	312,147	654,689	299,039	582,279	9,427	23,520
United Kingdom	Inter-Settlement Trade	73,364	159,532	1,913	3,876		_
Total	United Kingdom British India Federated Malay States Other British Possessions Dutch Possessions French India Siam	- - - - - - -	47,561 17,837 5,872 23,332 26,157 14,859	- - - - - -	885 	- - - - - -	
Bread and Biscuits : United Kingdom	Total		146,905		9,352		. 28
United Kingdom	Inter-Settlement Trade	_	7,438	_	423		663
Total	United Kingdom British North Borneo Federated Malay States Other British Possessions Dutch Possessions Siam Malay Peninsula (Native)	 	11,436 49,518 9,051 138,318 97,440 14,495	- - - - - -	3,891 15,972	- - - - - -	— 3,705 1,634 210 — —
Bricks and Tiles : British Possessions	Total		329,711		93,559	_	• 5,549
British Possessions	Inter-Settlement Trade		26,915	_	5,458	_	
Inter-Settlement Trade	British Possessions	=			13,347		3,307 1,263
Butter and Cheese: Federated Malay States	Total		47,679		30,457		4,570
Federated Malay States	Inter-Settlement Trade		8,912		1,200		445
Inter-Settlement Trade	Federated Malay States Other British Possessions Dutch Possessions Siam	-	6,895 13,402 16,938	_ _ _ _	58 3,426	<u>-</u> - -	- 12
Ghee: Pikuls. Pikuls. Pikuls. Pikuls. Pikuls. Pikuls. Pikuls. Pikuls. Pikuls. 4,3 Other British Possessions Dutch Possessions United Possessions Siam 1,028 50,215 1,062 45,943 Siam 325 14,530 305 13,843	Total		78,131		9,692		12
Federated Malay States 304 14,128 3,587 137,619 98 4,3	Inter-Settlement Trade	_	17,257		700		
	Federated Malay States Other British Possessions Dutch Possessions Siam	304 216 1,028 325	10,227 50,215 14,530	3,587 2 1,062	88 45,943	98	4,310 3,068 — —
Total 2,083 93,940 4,956 197,493 187 7,3	Total	2,083	93,940	4,956	197,493	187	7,378
Inter-Settlement Trade 358 14,592 126 5,762 — —	Inter-Settlement Trade	358	14,592	126	5,762		

Note.—A pikul = 1331 lbs. avoirdupois.

⁽a) Inclusive of the French Indo-China Protectorate.

No. 21.—QUANTITIES and VALUE of PRINCIPAL ARTICLES (including BULLION and SPECIE) EXPORTED from each of the Settlements to various Countries, distinguishing Inter-Settlement Trade, during the Year 1908—continued.

ARTICLES, AND COUNTRIES TO WHICH	Singa	PORE.	Pen.	ANG.	MAL	ACOA.
EXPORTED.	Quantities.	Value.	Quantities.	Value.	Quantities,	Value.
Cabinet Makers' Wares: United Kingdom British India Federated Malay States Other British Possessions Dutch Possessions Siam Other Foreign Countries	- - - - -	Dollars. 975 30,030 58,350 8,850 33,757 23,212 8,057	_ _ _ _ _	Dollars. 1,370 855 8,293 355 5,939 14,988 135	= = = = = = = = = = = = = = = = = = = =	Dollars. 3,603 383
Total		163,261		31,935		3,986
Inter-Settlement Trade	_	13,460	-	2,939		744
Canes and Sticks: United Kingdom British India Other British Possessions Germany Belgium France Other Foreign Countries	· =	37,701 21,692 6,031 36,594 20,884 34,095 13,096			= = = = = =	- - 1 - - - -
Inter-Settlement Trade				210		300
Cement: Federated Malay States Johore Sarawak Other British Possessions Dutch Possessions Other Foreign Countries Total Inter-Settlement Trade	6,433 2,681 38,815	64,546 60,162 15,760 2,059 30,976 11,664 185,167	Casks. 10,902 — 247 5,148 1,778 — 18,075 — 609	53,836 1,225 26,337 9,028 90,426 3,020	Casks. 1.903 20 1,923	10,618 98 10,716
Charcoal: Hong Kong Other British Possessions Siam Other Foreign Countries	83 673	187 1,038 76,774	Pikuls. 16,884 3,016 168	23,967 3,541 281	Pikuls	
Total		80,717	20,918	28,734	105	77
Inter-Settlement Trade	_		68	115		
Chocolate and Cocoa: United Kingdom Dutch Possessions Philippine Islands and t Sulu Archipelago	Pikuls. · 22 1 ₹ 8,926	500 62 354,570	<u>-</u> -	<u>-</u> -	<u>-</u> -	= = =
Total	8,949	355,132				-
Inter-Settlement Trade		-				-
Clocks and Watches: United Kingdom Federated Malay States Other British Possessions Dutch Possessions Other Foreign Countries	 	2,140 13,969 3,573 34,430 3,201	= =	600 835 2,424 799 1,168		 3 - 5
Total		57,313		5,826		8
Inter-Settlement Trade Coal (see also "Coke"): United Kingdom British Possessions Siam China Other Foreign Countries	Tons. 610 7,139 4,000 528	7,008 87,197 60,000 4,301	Tons. 1 47	15,030 10 708 — — — 56	 	10 — — —
Total Inter-Settlement Trade	12,277 893	*158,506 8,691	52 	1,090		

Note.—A pikul == 1331 lbs. avoirdupois.

No. 21.—QUANTITIES and VALUE of PRINCIPAL ARTICLES (including Bullion and Specie) Exported from each of the Settlements to various Countries, distinguishing Inter-Settlement Trade, during the Year 1908—continued.

ARTICLES, AND	Sing	APORE.	PEN	IANG,	Май	ACUA.
COUNTRIES TO WHICH EXPORTED.	Quantities.	Value.	Quantities.	Value.	Quantities.	Value.
Cocoanuts: British India Hong Kong Other British Possessions Siam Other Foreign Countries	=	Dollars. 878 5,842 182 20,225 2,445		Dollars, 138,271 37,501 96 1,226 85	<u>-</u>	Dollars, — 2,924 — 452
	<u> </u>	29,572	<u> </u>	177,179		3,376
	<u> </u>	25,012	ļ	·	<u>-</u>	
Inter-Settlement Trade Coke: Federated Malay States Other British Possessions	Tons. 874 59	21,384 378	Tons.	365	=	1,556
Sinm Other Foreign Countries	601 311	13,437 8,534	- 2	56	=	=
Total	1,845	44,733	13	371		
Inter-Settlement Trade	24	614			_	
Coffee: United Kingdom British India Aden Hong Kong Federated Malay States	Pikuls. 243 13,171 2,383 851 793	7,460 319,441 21,982 19,011 15,564	Pikuls. 1,303 17 731	22,250 	Pikuls.	=
Other British Possessions Denmark Germany Holland Dutch Possessions	455 672 677 1,062 9,037	10,799 15,247 15,509 29,438 179,444	169 1,342 67 1,290	2,889 20,997 2,016 32,624		
Belgium France French Indo-China Colony Siam United States	449 2,695 1,109 528 3,449	11,239 55,966 21,739	804	17,918		- - -
Philippine Islands and Sulu Archipelago Other Foreign Countries	9,637	242,840 14,595	154	2,611		
Total	47,814	1,068,328	5,877	117,317	77	1,409
Inter-Settlement Trade	2,925	66,190	683	16,086		1,405
Cooking Utensils (Metal): Federated Malay States Other British Possessions Dutch Possessions Siam Other Foreign Countries	- - - -	22,229 9,740 54,142 11,963 6,502		5,528 1,447 9,219 4,061 570		20 149 — — —
Total		104,576		20,825	_	169
Inter-Settlement Trade		2,508		862		~
Copperware: United Kingdom Federated Malay States Other British Possessions Dutch Possessions Other Foreign Countries	- - - -	60 10,445 8,835 12,060 13,820	- - - - -	3,492 856 9,015 7,001		90
· Total		44,220		20,364		90
Inter-Settlement Trade		3,987		1,191		337
Copra: United Kingdom British Possessions Russia	Pikuls, 103,107 61 319,448	725,725 470 2,289,417	Pikuls. 28,929 4 6,736	199,590 30 49,750	Pikuls.	=
Denmark: Germany Holland Belgium	18,236 58,896 7,584 104,036	125,784 418,063 51,117 729,864	42,994 19,124 11,774	299,670 128,084 79,405	= .	=
France Spain Italy Austria-Hungary United States Other President Countries	269,922 28,334 51,319 8,397 3,363	1,938,984 166,786 353,032 . 61,967 26,900	141,276 22,692 48,478 10,168	967,864 156,750 850,881 72,046		_ _ _
Other Foreign Countries	968,658	7.459 6,895,568	392 170	2,304,070		
Total	000,000		392,170	3,086	46,378	282,256
inmi-contament itade	·					

Note.--A pikul == 1331 lbs. avoirdupois.

No. 21,—QUANTITIES and VALUE of PRINCIPAL ARTICLES (including BULLION and SPECIE) EXPORTED from each of the SETTLEMENTS to VARIOUS COUNTRIES, distinguishing INTER-SETTLEMENT TRADE, during the Year 1908—continued.

ARTICLES, AND COUNTRIES TO WHICH	Singa		Pena	ING.	Mala	COA.
EXPORTED.	Quantities.	Value.	Quantities.	Value.	Quantities.	Value.
Cotton :	D:1 4	2) 22	D.: 1		0.1	Dollars.
Raw: Hong Kong	Pikuls, 3,216	Dollars. 26,620	Pikuls.	Dollars.	Pikuls.	Douars.
Federated Malay States	742	11,335	78	1,333	10	296
Other British Possessions	233	4,070	1	12	10	102
Siam Japan	4,756 86,799	26,898 489,666	86	1,433		_
Other Foreign Countries	1,721	24,071	12	208	-	
Total	97,467	582,660	177	2,986	20	398
Inter-Settlement Trade	302	2,495	123	797	_	
Cotton Manufactures : Piece Goods :			.=	Tapan - American 2 - Tapan 1 - Tapan 1		
Plain:	Picces.		Pieces.		Pieces.	
British India	18,463	37,504	1,017	4,598	- 1	
British North Borneo Sarawak	24,063 21,910	71,386 58,244		_		
Sarawak Hong Kong	8,230	23,645	-	_		_
Federated Malay States	36,834	115,296	24,753	83,703	470	1,016
Johore Other British Possessions	4,363 1,799	12,953 7,097	14	- 36	21	_ 46
Dutch Possessions	332,855	1,094,652	104,386	292,308	178	483
French Possessions (a)	13,991	34,876	80	180		
Siam Malay Peninsula (Native)	643,978 27,466	2,196,325 76,990	14,553	53,880	_	
Philippine Islands and \		76,990	_		- !	_
Sulu Archipelago	18,618	43,220	-		-	_
Other Foreign Countries	1,420	6,291				
Total	1,153,990	3,778,479	144,803	434,705	669	1,545
Inter-Settlement Trade	41,330	147,000	9,465	16,901	_	
Dyed.	Pieces.		Picces.			
United Kingdom Aden	7,570	13,135	252	750		
British India	10,640	27,823	16,342	61,456	_ :	
Hong Kong	15,453	46,770	1,300	5,490	_	_
British North Borneo	22,132	55,552		_		_
Sarawak Federated Malay States	12,165 166,846	33,215 531,210	89,599	384,377	_	_
Other British Possessions	2,314	8,684	-	_	-	
Dutch Possessions	182,892	508,019	82,361	267,743		_
French Possessions (a) Siam	6,332 82,525	22,447 226,887	48,232	190,594	_	_
Malay Peninsula (Native)	5,693	12,940			_	
Philippine Islands and	23,695	55,976	1 -		_	
Sulu Archipelago Sulu Foreign Countries	4,917	11,426	705	2,500	_	_
Total	543,174	1,554,084	238,791	912,910	_	
Inter-Settlement Trade	29,319	98,702	10,843	46,668		
Printed :	Pieces.		Pieces,		Pieces.	
British North Borneo	34,128	86,389	-	_	-	_
Sarawak Federated Malay States	33,715 18,348	92,064 55,106	59,050	281,143	2,378	5,768
Johore	4,207	11,391	<u>-</u>		-	
Other British Possessions	3,171	9,697	3,095	12,475 507,541	-,,,	330
Dutch Possessions Siam	156,162 49,313	452,611 144,433	120,163 52,854	234,142		330
Malay Peninsula (Native)	25,342	69,177	-	-	-	_
Philippine Islands and \	28,209	88,604	-	-	<u> </u>	
Sulu Archipelago f Other Foreign Countries	2,364	7,916	80	240	-	_
Total	354,959	1,017,418	235,192	1,035,541	2,493	6,098
Inter-Settlement Trade	50,412	153,688	2,480	12,466	10	30

Note.—A pikul = 1333 lbs, avoirdupois.
(a) Inclusive of the French Indo-China Protectorate.

No. 21.—QUANTITIES and VALUF of PRINCIPAL ARTICLES (including Bullion and Specie) EXPORTED from each of the Settlements to Various Countries, distinguishing Inter-Settlement Trade, during the Year 1908—continued.

		PORE.	FENA	NG.	Quantities.	LACOA.	
COUNTRIES TO WHICH EXPORTED.	Quantities.	Value.	Quantities.	Value.	Quantities.	Value.	
Cotton Manufactures— cont. Sarongs, Slendangs, and Kains (Native Waist Oloths or Petticoats): British India Sarawak Federated Mslay States Other British Possessions Dutch Possessions Siam Malay Peninsula (Native) Philippine Islands and Sulu Archipelago } Other Foreign Countries	Corges. 8,866 7,663 1,897 853 40,721 81,802 6,210 1,928 512	Dollars. 142,875 72,402 40,136 13,303 810,813 519,271 63,815 23,213 12,356	Corges. 233 4,023 22,738 16,744	Dollars. 2,940 73,489 381,453 244,512 702,394	Corges	Dollars	
Total	100,452	1,697,684	43,738		2,505	10,011	
Inter-Settlement Trade Sewing Thread: British Possessions Dutch Possessions Siam Malay Peninsula (Native) Other Foreign Countries Total	5,751 ————————————————————————————————————	129,471 15,897 20,472 76,461 11,582 3,888 128,300	996 ———————————————————————————————————	5,937 9,051 1,394 ————————————————————————————————————			
Inter-Settlement Trade		825		118			
Yarn: Dyed: United Kingdom British Possessions Dutch Possessions Siam Malay Peninsula (Native) Philippine Islands and Sulu Archipelago Other Foreign Countries Total Inter-Settlement Trade Grey and Bleached: British Possessions Dutch Possessions Dutch Possessions Pronch Indo-China Colony Siam Malay Peninsula (Native) Other Foreign Countries	Bales. 4 26 2,023 6,664 367 883 65 10,002 10 Bales. 88 4,526 484 2,867 173 116 8,254	200 1,560 169,459 617,949 34,964 55,585 5,605 885,822 515 7,660 441,610 35,485 275,995 20,441 10,119	Bales	1,569 			
Inter-Settlement Trade	70	7,711		_			
Curry Stuffs: British India Federated Malay States Hong Kong Other British Possessions Java Other Dutch Possessions Siam Other Foreign Countries Total Inter-Settlement Trade		12,054 15,381 646 8,237 329,088 37,189 240,968 16,351 657,809	 	\$17,027 74,540 51,580 — 30,420 \$5,806 264 509,637		10,090 2,425 81 — 12,696 11,920	
Oycles, Motor Cars, and parts thereof: United Kingdom Federated Malay States Other British Possessions Dutch Possessions Siam Other Foreign Countries Total Inter-Settlement Trade		2,050 101,436 3,124 112,723 26,012 2,480 247,825	 	800 5,250 16,645 21,848 4,000 48,643		745 	

Note.—A corge is equal to a score.

No. 21.—QUANTITIES and VALUE of PRINCIPAL ARTICLES (including Bullion and Specie) EXPORTED from each of the Settlements to Various Countries, distinguishing Inter-Settlement Trade, during the Year 1908—continued.

ARTICLES, AND	Singa	PORE,	Pena	NG.	MAILA	DOA.
COUNTRIES TO WHICH EXPORTED.	Quantities.	Value.	Quantities.	Value.	Quantities.	Value.
Drugs and Medicines: United Kingdom British India Hong Kong Sarawak Federated Malay States Other British Possessions Dutch Possessions Siam Other Foreign Countries	- - - - - - -	Dollars. 5,470 42,709 140,219 17,397 283,989 18,515 179,637 23,368 23,989 22,437	 	Dollars. 10 13,636 17,563 154,409 46,776 85,542 1,333 1,023	- - - - - -	Dollars
Total		757,725		320,297		1,866
Inter-Settlement Trade		41,451		10,181		153
Earthenware, Crockery, and Porcelain (see also "Bricks and Tiles"): United Kingdom British India Federated Malay States Other British Possessions Dutch Possessions Siam Malay Peninsula (Native) Philippine Islands and Sulu Archipolago Other Foreign Countries		1,727 89,018 151,250 19,229 235,239 22,131 14,433 10,581 9,853	- - - - - - -	7,613 40,881 150 74,086 86,221		8,234 892 — —
Total		552,961		159,201		9,126
Inter-Settlement Trade		32,589		10,118		506
Fireworks: Federated Malay States Other British Possessions Dutch Possessions French India Other Foreign Countries	 - - - - -	19,869 11,754 100,868 23,203 5,361		17,554 6,550 27,182 26,725 705		1,301 10 —
Total		161,055		78,716		1,311
Inter-Settlement Trade		24,365				71
Fish: Dried and Salted: British India: Burma Hong Kong Sarawak Federated Malay States Johore Other British Possessions Java Other Dutoh Possessions Siam Other Foreign Countries	Pikuis. 95,516 8,104 30,290 33,188 5,484 223 464,048 46,711 2,115 11,535 898	1,187,485 84,090 130,641 460,000 83,830 4,804 4,292,716 488,819 32,965 232,433 17,151	Pikuls. 21,878 43,081 9,233 - 27 21,197 2,994 1,524	80,786 248,118 107,167 — 150 235,750 49,933 24,205	Pikuls	74,974 7,123 — 72
Total	697,112	7,014,934	99,934	746,109	5,517	82,169
Inter-Settlement Trade	6,477	73,207	20,478	178,098	408	8,770
Fishmaws: United Kingdom Hong Kong Other British Possessions Lutch Possessions Other Foreign Countries	Pikula, 511 472 182 576 160	79,533 20,268 16,013 29,805 10,686	Pikuls. 1,575 88 39 92 44	182,770 5,870 2,049 9,242 4,163	Pikuls.	- - - - -
Total	1,901	156,255	1,832	204,094		
Inter-Settlement Trade Sharks Fins: Hong Kong Other British Possessions China Other Foreign Countries	Pikuls. 1,557 49 524 9	1,120 105,810 2,384 45,833 395	Pikuls. 348 24 4 5	20,635 4,014 200 534	Pikuls.	465
Total	2,139	154,372	381	25,383		

Note.—A pikul = 133; lbs. avoirdupois.

No. 21,—QUANTITIES and VALUE of PRINCIPAL ARTICLES (including Bullion and Specie) Exported from each of the Settlements to various Countries, distinguishing Inter-Settlement Trade, during the Year 1908—continued.

SETTLEMENT TRADI	s, during the	10ai 1000-	lominuea.		T		
ARTICLES, AND COUNTRIES TO WHICH	Singa	PORE.	PEN	ANG.	MAL	ACCA.	
EXPORTED.	Quantities.	Value,	Quantities.	Value.	Quantities.	Value.	
Flour, Wheat: British India	Pikuls.	Dollars.	Pikuls.	Dollars.	Pikuls.	Dollars,	
Johore	11,391 4,657	60,797 26,079	- 535 	3,327	688	4,351	
Sarawak Federated Malay States	1,918 89,952	11,096 490,215	31,760	189,065	1,025	6,101	
Other British Possessions	1,799	9,779	<u> </u>				
Dutch Possessions Siam	64,459 814	366,974 4,693	23,347 19,733	150,600 117,392	_	= \	
Other Foreign Countries	1,770	9,858	_		_	- `	
Total	176,754	979,491	75,375	460,384	1,713	10,452	
Inter-Settlement Trade	24,422	137,191	642	4,138	31	174	
Fruits and Vegetables : Fruits : Fresh :							
British India	_	10,616	-	3,174	-		
Federated Mulay States Other British Possessions	_	79,283 8,257	_	11,092		13,873 314	
Dutch Possessions		14,177 7,938		13,569	_	80	
Other Foreign Countries	_	2,658		46,606		=	
Total		122,929		74,441		14,267	
Inter-Settlement Trade		31,436		2,907		2,009	
Dried and Preserved: United Kingdom	_	1,532,026	_	_			
British India	_	22,710 68,345		5,535 99			
Federated Malay States	=	64,202	_	23,810		47	
Commonwealth of Aus-		31,683	_		-	_	
Dominion of New Zealand	-	103,463		-	·	_	
Dominion of Canada Other British Possessions	=	44,729 12,187		_	=	409	
Denmark	-	22,198	_	- 1	-	_	
Germany Holland	=	48,136 37,898	_	_		=	
Dutch Possessions	-	72,598 63,505	_	23,147	-		
French Possessions (a)	=	13,551	_	10		_	
Egypt Siam	_	13,488 85,002	_	400 18,5 7 5	=	_	
China	- 1	21,558	_	- 10,010			
Japan United States	=	15,638 525,864	_	=		_	
Other Foreign Countries		44,777	_	_			
Total	-	2,843,558		71,576		456	
Inter-Settlement Trade		13,868		2,270		129	
Vegetables : Preserved :				;			
United Kingdom Federated Malay States	_	222,579	_	10 60,684	-	6,108	
Other British Possessions	_	19,434	=	7,544		1,152	
Dutch Possessions Siam	_	72,414 4,737		27,123 26,071	-	_ 75	
Other Foreign Countries		5,475					
Total		324,639		121,482		7,835	
Inter-Settlement Trade		41,794		5,185		256	
Gambier : United Kingdom	Pikuls. 98,863	790,178	Pikuls.	_	Pikuls,	_	
British India	29,685	340,288	462	10,600		_	
Hong Kong Other British Possessions	1,176 1,330	10,474 12,710	333	6,066	259	2,579	
Russia Denmark	7,453 3,848	54,107 29,911	_				
Germany	20,841	165,681			_	_	
Dutch Possessions Belgium	38,527 55,447	441,944 486,217	- +	66	_	_	
France	24,307 3,803	186,740 35,267	- 50	1,144	_	_	
Spain	2,654	18,520		- 1,177	=		
Italy Austria-Hungary	6,342 6,710	47,145 50,291	_	_	=	_	
Siam	833	8.093	607	14,526	-	-	
Japan United States	2,661 230,348	29,639 1,815,746	_		_	_	
Other Foreign Countries	1,750	18,647					
Total	536,578	4,491,598	1,456	82,402	259	2,579	
Inter-Settlement Trade	74	831	69	1,561	25,288	268,524	
•	I the excludence		(a) Including		,		

Note.-A pikul = 1331 lbs. avoirdupois.

⁽a) Including the French Indo-China Protectorate

No. 21.—QUANTITIES and VALUE of PRINCIPAL ARTICLES (including BULLION and SPECIE) EXPORTED from each of the Settlements to Various Countries, distinguishing Inter-Settlement Trade, during the Year 1908—continued.

ARTICLES, AND COUNTRIES TO WHICH	Singa	PORE,	Pen	ANG.	Mala	COA.
Exported.	Quantities.	Value,	Quantities.	Value.	Quantities.	Value,
Glass and Glassware (excluding Bottles): United Kingdom Federated Malay States Other British Possessions Dutch Possessions Siam Other Foreign Countries Total Inter-Settlement Trade	- - - -	Dollars. 200 33,432 16,544 34,701 36,747 11,243 132,927	 	Dollars. 150 16,352 1,503 23,416 9,009 50 50,480	- - - - -	Dollars. 64 30 94
	· 	=		=======================================		
Glass Bottles: British India		18,212 18,121 8,478 16,920 12,864 28,660 71,621 5,590 175,466		9,818	- - - - - - - -	259 233 ——————————————————————————————————
Grain and Pulse: Beans and Peas: British India Coylon Federated Malay States Johore Other British Possessions Dutch Possessions Slam Other Foreign Countries	Pikuls., 10,322 5,274 69,810 4,277 1,887 70,767 1,619 1,316	35,172 18,117 354,473 19,678 8,866 315,769 7,743 6,025	Pikuls. 3,506 25 56,377 120 13,209 12,963	14,653 125 249,244 880 74,321 61,950 36	Pikuls. — 779 294 — 2	4,482 1,554 —
Total Inter-Settlement Trade	165,272	765,843 72,377	86,212	10,151	1,075	6,041
Mauritius	Pikuls. 4,935 446,734 636,881 286,842 77,186 1,620,897 678,414 631 21,662 8,968 1,265 6,720 6,461 1,878,058 28,937 383 26,777 2,598 5,723,289	28,289 1,799,885 2,794,196 1,381,686 363,164 7,962,492 3,106,607 2,524 99,672 41,867 5,992 52,194 27,649 8,437,025 100,390 1,953 121,599 12,006 26,814,130 2,472,961	Pikuls. 4,800 41,552 319,152 — 895,105 — 18,908 — — 928,527 172,591 — 596 — 2,981,231 — 73,618	21,750 198,291 1,686,659	Pikuls.	298,174 52,381
Paddy: British India Federated Malay States Other British Possessions Foreign Countries Total	Pikuls. 22,770 27,460 1,588 3,566 55,388	56,178 81,652 3,946 8,919 150,695	Pikuls. 554 25,484	1,339 59,804 	Pikuls	11,024 118 748
Inter-Settlement Trade	155,759	404,571	5,929	18,259	19,944	52,068

Note.-A pikul = 133} lbs. avoirdupois.

No. 21.—QUANTITIES and VALUE of PRINCIPAL ARTICLES (including BULLION and SPECIE) EXPORTED from each of the SETTLEMENTS to VARIOUS COUNTRIES, distinguishing INTER-SETTLEMENT TRADE, during the Year 1908—continued.

ARTIOLES, AND COUNTRIES TO WHICH EXPORTED.	Singapore,		Penang.		MALACOA.	
	Quantities.	Value.	Quantities.	Value.	Quantities.	Value.
Ground-nuts: British India: Burma Sarawak	Pikuls. 2,127 1,441	Dollars. 17,567 14,650	Pikuls. 505	Dollars. 4,209	Pikuls.	Dollars,
Hong Kong Federated Malay States	53,185 24,939	242,120 203,107	14,160 2,05 2	90,577 16,974	405	2,911
Other British Possessions	799	5,160	854	6,300	68	520 4
Dutch Possessions French Indo-China Colony	3,807 6,090	24,175 46,241	-		- 1	- 1
Siam Philippine Islands and	14,706	99,409	2,758	21,731		_
Sulu Archipelago ∫	1,432 632	9,297 3,404		_	_	
Other Foreign Countries				120 701	474	3,435
Total	105,158	665,130	20,329	139,791		3,430
Inter-Settlement Trade	6,364	43,967	221	1,831	·	
Gums, &c.: Benjamin:	Pikuls.		Pikuls.			
United Kingdom	1,366 14,438	62,718 261,372	251 8	16,200 315		_
British India Ceylon	655	11,013	-		· –	
Hong Kong Other British Possessions	394 473	16,400 11,838	 54	- 884	_	_ _ _ _ _
Germany	619	15,572		-	-	
France United States	885 206	15,548 10,294	=	_	_	_
United States Other Foreign Countries	1,385	25,474	180	2,878		
Total	20,421	430,229	498	20,277		_
Inter-Settlement Trade	532	10,599	119	2,751	_	
Camphor:	Pikuls.	70.000	Pikuls.	406	_	
British India Selangor	2,251 2	70,268 40	_ °		_	
Hong Kong French India	333 13	9,081 1,130	_	_	_	=
	2,599	80.519		400		
Inter-Settlement Trade	8	849				
	Pikuls.					
Copal: United Kingdom	50,218	686,598		-	-	-
British Possessions Russia	1,126 2,336	11,669 83,600	_	_	_	_
Germany	12,204	148,532		_	-	
Holland Belgium	6,827 3,459	84,788 43,848	_	_	=	=
France	14,475	179,053		_	-	-
Austria-Hungary United States	1,006 66,819	9,278 924,198	=	_		_
Other Foreign Countries	788	11,445	_	-		
Total	159,258	2,128,009				
Inter-Settlement Trade	18	493				
Dammar (Resin): United Kingdom	Pikule.	0.000	Pikuls.	0.550	Pikuls.	
	1,135 44,723	26,078 120,898	183 3 785	2,550 8,820	=	_ =
Other British Possessions	819	8,749	9	154	_	_
Germany	1,201 1,003	15,764 18,056	210	3,550	_	=
France United States	4,876	86,453	_		_	_
Other Foreign Countries	1,812	25,491	78	1,135		
Total Inter-Settlement Trade	55,569	296,489	4,265	785	3,132	47,581
Gutta Inferior:	Pikuls.					
United Kingdom Commonwealth of Aus- \	10,580 431	58,750 3,40 3	_	_	_	_
tralia	20,544	139,390		_	-	_
France	3,155	16,720	 	-	1 -	-
United States Other Foreign Countries	66,961 1,479	375,533 9,383	=	=	i =	=
Total	103,150	603,179			_	
Inter-Settlement Trade						
]	ļ 					

Note.—A pikul = 1331 lbs. avoirdupois.

No. 21.—QUANTITIES and VALUE of PRINCIPAL ARTICLES (including BULLION and SPECIE) EXPORTED from each of the SETTLEMENTS to VARIOUS COUNTRIES, distinguishing INTER-SETTLEMENT TRADE, during the Year 1908—continued.

ARTICLES, AND	Singa	PORE.	PRNA	NG.	Mala	GOA.
COUNTRIES TO WHICH EXPORTED.	Quantitles.	Value.	Quantitiès.	Value.	Quantities.	Value.
łums, &o.—cont. Gutta Peroha:	Pikuls.	Dollars,	Pikuls.	Dollar s ,	Pikuls,	Dollars.
United Kingdom	6,206	323,223		-,	- 2	250
British Possessions Germany	16,688	465 881,709	_ 2	_184	_ 2	200
France	324	27,127	Ξ	- 1		_
Italy United States	236 4,421	54,877 81,487	_		_	_
Other Foreign Countries	146	14,576	_			
Total	28,025	1,383,464	2	184	2	250
Inter-Settlement Trade	6	560	265	22,510		
Rubber:					01.1	
Borneo and India Rubber: United Kingdom	Pikuls. 2,052	196,773	Pikuls, 1,986	229,455	Pikuls.	
British Possessions	62	7,426	<u>- 1,500</u>		_	
Germany	1,005	93,142	_	. – i		
Dutch Possessions France	10 4,215	560 369,958			_	_
Italy	610	42,685	_	_		_
Austria-Hungary	447	30,379	- 49	7,650	_	_
Japan United States	4,931 7,544	553,551 535,027	_ 19	7,000	_	_
Total	20,876	1,829,501	2,035	237,105		
Inter-Settlement Trade	3	400	24	2,180	138	11,695
					Pikuls.	
Para Rubber: United Kingdom	Pikuls. 13,005	2,501,806	Pikuls. 9,532	1,816,660		
Ceylon	1,591	298,001	738	146,899		_
Commonwealth of Aus- \	160	24,272			_	
tralia f Other British Possessions	4	598	_		15	3,655
Denmark	113	19,886				
Germany	48	9,171			_	
Belgium France	269 70	52,386 13,061	1,824	311,000	=	_
Japan	85	19,640	_	-	_	_
Other Foreign Countries	10	1,408				
Total	15,855	2,940,232	12,094	2,274,559	15	2,655
Inter-Settlement Trade	-	-	114	17,675	415	104,707
Rambong Rubber:	Pikuls.		Pikuls.			
United Kingdom Commonweath of Aus-	11	1,230	3	525		
tralia Talia	300	41,112	-	_	_	
Cther British Possessions Foreign Countries	4 14 .	663 1,700	=	_		=
Total	329	44,705	3	525		_
Inter-Settlement Trade			261	84,325		
	Pikuls,		Pikuls,		·	
Sticklac: United Kingdom	292	10,880	120	4,200	-	-
British India	989	34,406	-	_	_	_
Russia Other Foreign Countries	869 326	32,378 13,463		_	_	_
, and the second			120	4,200		
Total	2,476	91,127	120	*1000		
Inter-Settlement Trade Gunnies:						_
British India	_	1,492	-	19,903	_	
Hong Kong	_	147,067 24,342	_	5,844	_	=
Sarawak Federated Malay States	_	96,746	_	16,017	-	2,63
Other British Possessions		6,933	l –	700	_	14
Java Other Dutch Possessions	_	672,594 380,028	=	71,602	_	_
French Possessions (a)	_	318,761	_	3,103	-	-
Siam		579,207	_	6,451	=	_
Other Foreign Countries	-	27,313		100,000		2,649
	· ·					
Total		2,254,483		123,620		14,634

Note.—A pikul = 133 lbs. avoirdupois.

(a) Inclusive of the French Indo-China Protectorate.

No. 21.—QUANTITIES and VALUE of PRINCIPAL ARTICLES (including BULLION and SPECIE) EXPORTED from each of the Settlements to various Countries, distinguishing Inter-Settlement Trade, during the Year 1908—continued.

ARTICLES, AND	Singa	PORE.	Pen	ANG.	MALA	ACOA.
COUNTRIES TO WHICH EXPORTED.	Quantities.	Value.	Quantities.	Value.	Quantities.	Value.
Hardware and Cutlery (see alw "Cooking Utensils (metal) " and " Iron- wares"): United Kingdom Federated Malay States Other British Possessions Dutch Possessions Siam Other Foreign Countries	- - - - -	Dollars, 525 48,628 15,244 47,516 79,221 13,338	- - - - -	Dollars. 1,623 709 2,590 1,272	 	Dollars. — 170 44 — —
Total		199,872	_	6,185		214
Inter-Settlement Trade		9,619		4,572		_
Hats and Caps: United Kingdom Federated Malay States Other British Possessions Dutch Postessions Siam Other Foreign Countries Total Inter-Settlement Trade		255 27,388 6,931 28,643 59,182 5,991 128,390	·	8,793 529 4,125 2,787 ———————————————————————————————————		- 3 - 65 68 - 31
Hides and Skins: Raw Hides: United Kingdom British Possessions Holland France Spain Turkey in Asia Egypt United States Other Foreign Countries	Pikuls. 19,317 882 3,385 4,613 3,069 5,479 1,327 226	385,808 14,990 78,014 95,527 	Pikuls. 5,196 28 — 507 — 334	157,921 642 — 17,130 — 6,866	Pikuls	
Total	38,298	814,054	6,005	182,559		
Inter-Settlement Trade	8	188	106	3,230	590	11,107
Tanned Hides: United Kingdom Federated Malay States Hong Kong Other British Possessions Dutch Possessions Japan Other Foreign Countries Total	Pikuls. 2,809 18 9,194 181 955 1,909 253	96,932 805,257 5484 42,833 79,976 9,737	Pikuls, 2,374 899 21,035 2 732 178 154 25,374	90,885 46,239 1,034,614 120 36,929 8,421 7,691		=======================================
Inter-Settlement Trade	21	954	. 167	8,920		_
Cuttings of Hides: Hong Kong China Japau Total Inter-Settlement Trade		21,592 11,005 2,210 34,807		33,417 664 		
Goats' Skins: British India Hong Kong Other British Possessions Japan Other Foreign Countries Total	-	27,970 88,675 1,485 98,945 7,733 219,808		2,770 1,650 6,200 — 728 —————————————————————————————————	-	=======================================
Inter-Settlement Trade	I	3,740	11 —	3,788		

Note.—A pikul = 1331 lbs. avoirdupois.

75

No. 21.—QUANTITIES and VALUE of PRINCIPAL ARTICLES (including BULLION and SPECIE) EXPORTED from each of the SETTLEMENTS to VARIOUS COUNTRIES, distinguishing INTER-SETTLEMENT TRADE, during the Year 1908—continued.

ARTICLES, AND	Singa	PORE.	Pen	ANG.	MAL	ACCA.
COUNTRIES TO WHICH EXPORTED.	Quantities.	Value.	Quantities.	Value.	Quantities.	Value.
Hosiery, Haberdashery, Millinery and Dra- pery (see also "Towels and Napery"): United Kingdom British India British India Federated Malay States Hong Kong Other British Possessions Dutch Possessions French Possessions (a) Siam Philippine Islands and Sulu Arcbipelago Other Foreign Countries Total Inter-Settlement Trade India-rubber (see under "Gums," &o.).	-	Dollars. 1,945 76,909 24,745 11,389 52,102 11,758 6,737 371,710 26,633 249,086 16,022 12,635 860,721		Dollars. 200 7,978 — 64,347 — 122,378 — 102,624 — 300 — 297,527 — 18,883		.Dollars,
Iron: Corrugated: Federated Malay States Other British Possessions Dutch Possessions Siam Philippine Islands and Sulu Archipelago Other Foreign Countries Total Inter-Settlement Trade	Cwts, 4,732 797 7,560 5,387 1,081 792 20,349	36,324 5,734 57,000 40,443 8,900 5,923 154,324 6,857	2,019 139 2,799 845 — 5,802	21,697 1,119 29,610 9,296 — — 61,722 2,676	Cwts. 38	357 ————————————————————————————————————
Ironwares: United Kingdom		1,410 9,829 20,725 292,602 19,459 17,021 39,105 103,619 11,361 43,732 10,764 9,765 18,282 600,574		700 1,807 3 '193 — 2,403 48,461 24 58,339 1,777 2,150 146,754 ·		5,623 - 198 - 2
Nails, Wire and Rose: Federated Malay States Other British Possessions Dutch Possessions Siam Other Foreign Countries Total Inter-Settlement Trade	Cwts. 8,139 1,874 12,915 1,702 790 25,420	37,490 9,058 60,435 8,637 3,859 119,479	Cwtx. 8,912 27 4,565 2,272 1 15,777	55,207 138 28,333 11,377 7 95,062	Cwts. 208 19	1,583 79 — — — — — — —
Japanware: United Kingdom Federated Malay States Other British Possessions Dutch Possessions Other Foreign Countries Total Inter-Settlement Trade		10,050 11,496 4,025 29,924 12,651 68,126	-	25 -531 896 		15 ————————————————————————————————————

⁽a) Inclusive of the French Indo-China Protectorate.

No. 21.—QUANTITIES and VALUE of PRINCIPAL ARTICLES (including Bullion and Specie) EXPORTED from each of the SETTLEMENTS to VARIOUS COUNTRIES, distinguishing INTER-SETTLEMENT TRADE, during the Year 1908—continued.

ARTIOLES, AND	Singapore.		PEN	ANG.	MALACCA.		
COUNTRIES TO WHICH F	Quantities.	Value.	Quantities,	Value.	Quantities.	Value.	
Jose Sticks and Jose							
Paper: British India	~	Dollars,		Dollars. 11,075	_	Dollar*.	
Federated Malay States Other British Possessions		144,513	_	101,666	_	7,728	
Other British Possessions Dutch Possessions	_	8,503 169,245		88,555	-	258 10	
Siam	= 1	2,690		65,412		10	
Other Foreign Countries		7,270					
Total		332,221	_	261,708		7,996	
Inter-Settlement Trade		34,345		5,787	-		
Lamps and Lampware :				***************************************	-	<u> </u>	
United Kingdom Federated Malay States	_	86,519		685 20,196		- 87	
Other British Possessions	=	10,633		748		100	
Dutch Possessions	- [31,377	-	21,565	-	_	
Siam Other Foreign Countries	_	37,554 16,428		14,494		=	
- I-					-	100	
Total		182,511		57,683		198	
Inter-Settlement Trade	_	8,237		1,606	-	220	
Lard : British India	Pikuls. 737	12,394	Pikuls. 204	4,558	Pikuls.		
Sarawak	1,504	33,310	- !	<u> </u>			
Federated Malay States Johore	15,347	312,713	4,694	100,884	446 90	10,253 1,319	
Other British Possessions	2,690 1,002	50,105 18,129	33	730	_ 50		
Dutch Possessions	8,019	157,715	2,142	46,213	1]		
Siam Other Foreign Countries	303 190	6,336 3,844	2,649	58,597	=	_	
Total	29,792	594,546	9,722	210,982	537	11,577	
Inter-Settlement Trade	3,328	61,384	464	9,737	₁	24	
Linen Cloth :	Pieces.		Pieces,				
Federated Malay States	23	972	3,578	49,902	_		
Other British Possessions	140	1,620	203	2,525	-		
Dutch Possessions	85	875	4,718	67,252	-		
Siam Other Foreign Countries	100 460	1,180 3,517	904	13,669	=		
Total	808	8,164	9,403	133,348			
Inter-Settlement Trade	_		242	2,640			
Live Stock:						######################################	
Cattle:	No.	10 010	Νο.	90.470	No.	1.00	
Federated Malay States Other British Possessions	· 166 99	10,310· 7,855	1,583	89,470	75 8	4,98 43	
Dutch Possessions	1,888	95,700	1,135	101,017	-		
Other Foreign Countries	103	5,450	183	19,860			
Total	2,256	119,315	2,901	210,347	83	5,41	
Inter-Settlement Trade	456	26,885	52	4,670	12	86	
Horses and Ponics: United Kingdom	No.	2,346	No.		No.	_	
British India	18	8,750	4	1,400	-		
Federated Malay States	184 29	67,915	14	3,316	- 1	- 6	
Other British Possessions Dutch Possessions	173	8,275 53,792	34	11,940		_ °	
Siam	15	5,600	80	9,713	-	_	
Other Foreign Countries	20	9,100					
Total	442	155,778	132	26,369	11		
Inter-Settlement Trade	155	61,560	71	18,810	5	1,85	
Poultry: Federated Malay States	Dozen, 2,876	10,303	Dozen, 26,137	145,740	Dozen. 5,169	25,03	
Johore	1,696	11,734	-		341	1,96	
Dutch Possessions Siam		651	3,129 27	14,788 133	<u>⊢</u> 14	_ 7	
m	4,690	22,688	29,293	160,661	5,524	27,08	
Total		,					

Note,-A pikul = 1331 lbs. avoirdupois.

ARTICLES, AND	Singa	PORE.	Pena	NG.	MALAC	COA.
COUNTRIES TO WHICH EXPORTED,	Quantities.	Value.	Quantities.	Value.	Quantities.	Value.
Live Stook—cont. Swine: Johore Sarawak	No. 8,521 1,267	Dollars. 65,254 25,340	No. - - 1,104	Dollars	No. 18 - 24,396	Dollars, 380 569,276
Federated Malay States Foreign Countries	9,049	178,215 6,613	34	521	3	80
Total	14,191	275,422	1,138	32,343	24,417	569,786
Inter-Settlement Trade	780	17,509		-	-	_
Mace: United Kingdom British India Commonwealth of Australia	Pikuls. 169 782 261	8,690 55,670 15,827	Pikuls. 31 350	2,430 25,871 —	=	= -
Other British Possessions United States Other Foreign Countries	99 578 125	5,498 31,973 6,311	522	31,950 —	=	
Total	2,014	123,964	907	60,296		
Inter-Settlement Trade	2	106	_		2	101
Machinery and parts (exceptsewing machines): United Kingdom Sarawak Federated Malay States Hong Kong Other British Possessions Dutch Possessions French Indo-China Colony		5,895 8,976 258,968 11,741 18,405 75,378 17,657	-	3,350 65,112 3,055 14,045		
Siam Other Foreign Countries	=	46,216 8,082	_	35,436 600	_	_
Total		451,313		121,598		1,652
Inter-Settlement Trade		49,383		12,801		2,450
Sewing Machines: United Kingdom British Possessions Other Foreign Countries	=	1,555 9,460 12,256 4,879	=	100 4,266 10,438 2,944		80
Total	_	28,150		17,748		80
Inter-Settlement Trade		4,491		1,730		
Malt Liquors: United Kingdom British North Borneo Federated Malay States Other British Possessions Dutch Possessions Siam Other Foreign Countries	19,022 8,905 13,227 8,291	643 15,206 65,637 23,807 40,809 22,125 5,720	Dozon. 47,802 167 65,554 2,712 33		Dozen.	1,029 66 —
Total	56,144	173,347	116,268	380,288	285	1,095
Inter-Settlement Trade	8,701	28,544	808	2,426		
Manure: Oil Cakes: United Kingdom British Possessions Germany Belgium Other Foreign Countries	1,260 71,045 26,636	2,788 3,841 207,590 78.047 15,616	Pikuls. 1,988 11,379 840 2,341	7,423 31,751 2,950 7,900		=
Total	104,253	307,882	16,748	50,024		
Inter-Settlement Trade Phosphate of Lime: (a) Commonwealth of Aus-	Tons.	2,247	253	918		
tralia Dominion of New Zealand Sweden Denmark Germany Holland	4,850 26,582 4,950 12,853 5,500	42,857 83,143 455,691 84,857 220,337 94,286				-
Japan	51,862	889,063			ļ	<u> </u>
Total	109,097	1,870,234				

Note.—A pikul = 1931 lbs. avoirdupois.
(a) Exported from Christmas Island.

No. 21,—QUANTITIES and VALUE of PRINCIPAL ARTICLES (including BULLION and SPECIE) EXPORTED from each of the SETTLEMENTS to VARIOUS COUNTRIES, distinguishing INTER-SETTLEMENT TRADE, during the Year 1908—continued.

British India 157,932	ARTIOLES, AND	Singa	PORE.	Pen	ANG.	Mala	OOA.
British India	EXPORTED.	Quantities.	Value,	Quantities.	Value.	Quantities.	Value.
Inter-Settlement Trade	British India Federated Malay States Johore Sarawak Other British Possessions Dutch Possessions Siam Malay Peninsula (Native) Other Foreign Countries	- - - - - - - - - - - - - - - - - - -	578,321 125,316 15,320 13,089 2,088 181,861 20,314 10,923 2,925	- - - - - - - -	20,557 46,231 — — 30,905 41,486 — 132	 	Dollars, 4,821 186
Dittick Aingdom						-	
Medicines (see "Drugs and Medicines").	United Kingdom British India Federated Malay States Other British Possessions Dutch Possessions Siam Philippine Islands and Sulu Archipelago Other Foreign Countries Total	- - - -	13,686 65,236 14,323 61,554 135,497 13,225 13,543		7,477 48 14,554 7,586 — 30 34,157	 	9,483 423 2,115 ———————————————————————————————————
Medicines"). Milk, Condensed: 1,912 326 —	inter-Settlement Trade		7,022		1,076	_	0,015
"Sugar"). Musical Instruments: 10,620 — 214 — — Federated Malay States — 16,820 — 656 — — Hong Kong — 25,610 — 1,200 — — Other British Possessions — 6,557 — 530 — — Dutch Possessions — 24,140 — 614 — — Siam — 27,249 — 710 — — — China — — 18,340 —	Medicines"). Milk, Condensed: United Kingdom British North Borneo Sarawak Federated Malay States Hong Kong Other British Possessions Dutch Possessions China Siam Other Foreign Countries Total		13,800 9,032 183,458 14,102 9,584 106,001 10,562 98,928 12,769		216,927 350 360 74,906 350 44,551 337,770	- - - - - - - - -	7,968 3,924 — — — — — — — — — — — 11,892
Inter-Settlement Trade	"Sugar"). Musical Instruments: United Kingdom Federated Malay States Hong Kong Other British Possessions Dutch Possessions Siam China Other Foreign Countries	1111111	16,820 25,610 6,557 24,140 27,249 18,340 11,595		656 1,200 530 61 1 710	111:111	111111
Nutmegs: Pikuls. Pikuls. Pikuls. Pikuls. United Kingdom 1,639 54,640 478 13,425							
United Kingdom 1,639 54,640 478 13,425	Inter-Settlement Trade		17,514	_	430		138
Inter-Settlement Trade — — — —	United Kingdom British India Hong Kong Commonwealth of Aus- tralia Other British Possessions United States Other Foreign Countries	1,639 6,679 1,468 952 313 6,209 989	107,298 22,270 19,528 6,032 134,205 15,420	1478 1,586 672 — 14 1,837 5	25,281 9,870 — 275 41,005 71	Pikuls	
THIST-DEBNISHERS TIME	inter-beddement trade	-					

Note.—A pikul = 133} lbs. avoirdupois.

No. 21.—QUANTITIES and VALUE of PRINCIPAL ARTICLES (including BULLION and SPECIE) EXPORTED from each of the Settlements to various Countries, distinguishing Inter-Settlement Trade, during the Year 1908—continued.

ARTICLES, AND COUNTRIES TO WHICH	Singa	PORE.	Pena	ING.	Mala	COA.
Exported.	Quantities.	Value.	Quantities.	Value.	Quantities.	Value.
Nuts, Illipi: United Kingdom Belgium France Other Foreign Countries .	Pikuls. 50,616 16,954 2,183 753	Dollars. 331,888 104,875 14,327 4,780		Dollars. 	<u>-</u> -	Dollars.
Total	70,506	455,870	;			
Inter-Settlement Trade						_
Oilman's Stores : United Kingdom British India British North Borneo Federated Malay States Sarawak Other British Possessions Dutch Possessions Siam		10,399 2,524 24,030 160,045 12,688 19,075 151,276 112,601		30 24,180 	- - - - -	4,839 2,162 39
Other Foreign Countries		16,421		100		-
Total		499,059		269,654		7,040
Inter-Settlement Trade 'Oils:	_	30,192	_	8,266	_	221
Cocanut: United Kingdom British North Borneo Sarawak Federated Malay States Johore Hong Kong Cther British Possessions Dutch Possessions Siam French Iudo-China Protectorate China Japan United States	Pikuls. 424 792 3,558 16,380 2,514 1,246 111 58,252 37,959 1,219 3,401 8,029 5,485	7,201 11,108 51,517 229,982 32,272 18,278 156 777,367 506,615 15,922 47,526 102,106 74,811	Pikuls.	163,083 — 2,257 157,022 64,222 — — — — — — — — — — 6,300	Pikuls. 1,229 105 62	18,798 1,494 — — 878 —
Other Foreign Countries		4,228				
Total	139,597	1,879,089	25,884	392,884	1,396	21,170
Inter-Settlement Trade Kachang: Johore Federated Malay States Other British Possessions Dutch Possessions Other Foreign Countries	9,481 Pikuls. 2,060 30,352 138 509 79	481,002	288 Pikuls. 5,814 29 637 959	4,448 	Pikuts. 28 3	378 52 —
Total	33,138	528,160	7,439	140,971	31	430
Inter-Settlement Trade	1,215	17,994	176	3,130		_
Liquid Fuel: Federated Malay States Commonwealth of Aus- tralia } Other British Possessions Siam Other Foreign Countries Total	Tons. 511 379 180 1,320 116 2,506	8,155 4,807 2,400 15,840 2,117	Tons			 - - -
Inter-Settlement Trade	516	6,233	<u> </u>			
Lubricating: British India Hong Kong Federated Malay States Other British Possessions Dutch Possessions French Possessions (a) Siam Uhina Japan	Gallons. 72,684 12,539 81,544 12,782 204,638 115,028 79,887 34,608 22,035 3,802	51,020 10,559 58,152 9,887 190,185 103,639 66,126 30,130 16,575 3,461	Gallons. 6,126 2,171 1,967	4,798 1,668 1,655	Gallons.	 62
Other Foreign Countries						
Total	639,547	539,734	10,264	8,121	50	62

Note.—A pikul = 1331 lbs. avoirdupois.
(a) Inclusive of the French Indo-China Protectorate.

No. 21.—QUANTITIES and VALUE of PRINCIPAL ARTICLES (including Bullion and Specie) EXPORTED from each of the Settlements to Various Countries, distinguishing Inter-Settlement Trade, during the Year 1908—continued.

ARTIOLES, AND	SINGA	PORE.	PENA	ANG.	MALACCA.		
COUNTRIES TO WHICH EXPORTED.	Quantities.	Value.	Quantities.	Value.	Quantities.	Value.	
Oils-cont.							
Petroleum:	Cases.	Dollars.	Cases.	Dollars.	Cases.	Dollars.	
British North Borneo	19,264 17,956	48,134 49,245			1,008	2,976	
Sarawak	69,423	181,343		_			
Federated Malay States	49,978	135,045	65,042	144,377	10,689	29,734	
Other British Possessions	60	174	1,801	4,815			
Dutch Possessions French Indo-China Pro-)	71,161	184,686	3,752	8,914	1,793	5,036	
tectorate	5,155	13,001	_	-	-		
Siam	46,852	125,427	43,268	104,596	_ 1		
Malay Peninsula (Native) Other Foreign Countries	30,104	77,265			-		
Other Foreign Countries	2,828	6,184					
Total	312,281	820,501	113,863	262,702	13,490	37,746	
Inter-Settlement Trade	18,839	50,470	2,438	7,509	_		
Onions and Garlic:	Pikuls.		Pikuls.	·	Pikuls.		
British India	16,516	48,353	277	1,210			
Ceylon	1,965	7,639	44	169		-	
Johore Hong Kong	2,461	10,479	_	_ ·	213	1,273	
Federated Malay States	2,400 17,737	7,820 91,321	29,513	125,659	647	4,052	
Other British Possessions	2,668	12,484			-		
Dutch Possessions	33,840	155,007	21,704	101,359	4	16	
Siam	5,524	22,274	9,025	42,082	-		
Malay Peninsula (Native) Philippine Islands and	1	12,660	∥ − ∣		-		
Sulu Archipelago		16,655			l – i		
Other Foreign Countries	96	348	2	10	-	_	
Total	88,771	385,090	60,565	270,489	864	5,341	
Inter-Settlement Trade	9,342	40,895	3,869	17,293			
Opium (except Opium Dross							
and Covers):		[[[1		
British North Borneo	_	83,396	 	_	- 1		
Sarawak	-	94,323	-		-		
Federated Malay States Hong Kong		2,220,795 789,871		935,855		_	
Dutch Possessions	=	1,119,094		122,464			
Siam	_	1,089,533	l –	414,805	-	-	
Malay Peninsula (Native)	-	65,500	l –		-	-	
China		785,695					
Total	_	6,198,207		1,473,124			
Inter-Settlement Trade	_	273,732	_	214,425	_		
Opium Dross and Covers :		2.000		397			
Čhina		3,082	<u> </u>	391			
Inter-Settlement Trade	-			_	'	_	
Paints, Varnishes, and Aniline Dyes:							
United Kingdom	_	4,701	_	_	_		
Hong Kong	-	11,248	-	46	-		
Federated Malay States	-	41,075	-	12,262	-	82	
Other British Possessions Dutch Possessions		9,671 59,789	_	637 9,086		18	
Siam	=	97,956		8,736		_	
Other Foreign Countries	-	14,149	_	-	- ·		
Total	-	238,589	-	30,767	_	100	
Inter-Settlement Trade	_	14,933	_	1,780	_	14	
Paper and Paperwares :		=					
Sarawak	-	16,352	∥ -	l —	-	-	
Federated Malay States	-	335,967	-	106,648	-	193	
Other British Possessions Dutch Possessions	-	21,519	II -	13,150		178	
French Indo-China Colony		153,291 63,780		43,627		_	
Siam	. -	18,046] _	31,018) —	_	
Other Foreign Countries		21,260					
	1	CDQ 017		194,443		360	
Total		630,215			<u> </u>		
Total Inter-Settlement Trade		41,971	<u> </u>	19,230	<u> </u>		

Note.—A pikul = 133\frac{1}{2} lbs. avoirdupois.



No. 21.—QUANTITIES and VALUE of PRINCIPAL ARTICLES (including Bullion and Specie) Exported from each of the Settlements to various Countries, distinguishing Inter-Settlement Trade, during the Year 1908—continued.

ARTIOLES, AND	Singa	PORE.	Pena	NG.	MALA	.00A.
COUNTRIES TO WHICH EXPORTED.	Quantities.	Value.	Quantities.	Value.	Quantities.	Value.
Pepper Black:	Pikuls,	Dollars,	Pikuls.	Dollars.	Pikuls.	Dollars.
United Kingdom	6,027	71,739	29,878	373,293	- Tikuta.	
Aden	1,312	16,418	73	880	- 1	_
British India Ceylon	34,911 70	421,010 800	40,686 2.349	476,261 25,846	_	_
Hong Kong	38,383	437,173	3,305	39,392		_
Commonwealth of Aus-	2,825	34,028	_	- 1	_	
Dominion of Canada	2,993	35,104	346	3,637	_	_
Other British Possessions	753	8,934	609	6,410	18	342
Russia Denmark	29,219 10,452	347,730 124,696	338 85	4,279 850	_	_
Germany	45,269	566,133	4,217	51,117		-
Holland	337	4,055	1,678	24,578		_
France French India	2,946 363	34,857 4,333	1,848	35,379	_	_
Spain	6,369	73,583	334	5,244		
Italy	11.560	142,436	4,795	56,300	-	_
Austria-Hungary Egypt	42,958 20,662	530,085 242,201	5,974 553	72,193 7,300		_
China	5,903	70,771	2,218	34,230	_	_
United States	107,189 2,373	1,249,410	22,731 730	295,929	_	_
Other Foreign Countries	ļ	28,532]	8,411		
Total	372,874	4,444,023	122,747	1,521,529	18	342
Inter-Settlement Trade	744	7,953	37,454	399,258	797	9,236
Long . United Kingdom	Pikuls. 357	3,662				
British India	8,799	95,232		_	=	_
Ceylon	9	81	-	-	<u> </u>	_
Hong Kong	1,851 1,581	24,322	-	-	_	_
Foreign Countries		16,756				
Total	12,597	140,053				
Inter-Settlement Trade	8	81				
White:	Pikuls.	1	Pikuls.			
United Kingdom British India	35,958 1,043	670,764 20,136	1,139 107	18,258 2,120	_	1 =
Hong Kong	3,414	65,409	79	1,460	_	
Commonwealth of Aus-		132,383	_	_	_	_
tralia Dominion of New Zealand	1	50,967		_		
Dominion of Canada	1	20,865	42	850		_
Other British Possessions		5,513	23	350	-	-
Denmark Germany	1,911 21,708	34,706 431,438	2,149	34,763	-	-
Germany Holland	0.00	63,780	2,042	32,233	=	
Belgium	3,314	61,327	1,816	28,522	1 -	1 -
France		26,098	85	1,766 9,629	-	-
Italy Austria-Hungary	4.019	38,949 75,755	591 1,731	31,720	=	
China	910	17,751	15	343	1. –	1 -
United States Other Foreign Countries		525,265 8,659	4,301	74,934	_	
1		-	1/100	026.010	 -	·
Total	<u> </u>	2,249,765	14,120	236,948	<u> </u>	-
Inter-Settlement Trade		14	221	3,595	<u> </u>	ļ <u></u>
Provisions: Fresh and Salted (see also	. [l	1	Į
" Bacon and Hams"):		000 500	1		1	1
British India British North Borneo	_	339,790 19,408		50,008		
Sarawak		10,348	-	_	-	_
Federated Malay States	3	403,055	_	330,053	I –	20,697
Johore Other British Possessions		16,931 6,545		903		2,979
Dutch Possessions	<u> </u>	301,884	. –	158,895	-	300
		61,593	-	25	-	-
French Possessions (a)		16,046		128,058		=
French Possessions (a) Malay Peninsula (Native	'	15 970	ų —		11	
French Possessions (a)	=	15,270 11,001	i	1.818	<u>!</u>	· -
French Possessions (a) Malay Peninsula (Native Siam	l –	15,270 11,001 1,665		1,818		
French Possessions (a) Malay Peninsula (Native Siam China	=	11,001		669,760	=	23,976
French Possessions (a) Malay Peninsula (Native Siam China Other Foreign Countries	=	11,001				23,976

Note.—A pikul = 1331 lbs. avoirdupois.
(a) Inclusive of the French Indo-China Protectorats.

No. 21.—QUANTITIES and VALUE of PRINCIPAL ARTICLES (including BULLION and SPECIE) EXPORTED from each of the SETTLEMENTS to VARIOUS COUNTRIES, distinguishing INTER-SETTLEMENT TRADE, during the year 1908—continued.

ARTICLES, AND COUNTRIES TO WHICH	Sing	APORE.\	PEN	ANG.	MAL	ACOA.
EXPORTED.	Quantities.	Value.	Quantities.	Value.	Quantities.	Value.
Railway and Tramway Materials:		Dollars.		Dollars.		Dollars.
United Kingdom Johore	· -	35,810 46,969	I =	_		
Federated Malay States	- ,	47,728	1 –	-	-	321
Sarawak Foreign Countries	_	52 643		4,930		-
Total		131,202	ļ	4,930	<u>-</u>	321
Inter Settlement Trade		12,317				-
Rattans:	Pikuls.		Pikuls,	*************************************	Pikuls.	
United Kingdom British India	45,273 33,122	273,235 144,430	3,834	50,022	=	_
Federated Malay States	1,335	12,054	137	1,102	2,143	9,110
Hong Kong	88,031	601,363	2,482	28,411	-	
Commonwealth of Aus-	11,054	68,036	_	-	-	. —
Other British Possessions	2,027	15,801	-	-	-	. 1
Germany Holland	132,746 5,676	1,384,406 35,586		_	1 = 1	_
Belgium	5,364	34,488				_
France	36,046	356,792	- ,	- 000	1 - 1	-
French Possessions (a) Italy	3,159 3,825	20,191 20,754	19	·		_ _ _ _
Egypt	4,706	24,276			-	
Siam China	1,915 17,293	16,597 149,077	218	2,234		
United States	48,909	647,502			_	
Other Foreign Countries	2,315	20,135	96	580	1	4
Total	442,796	3,824,723	6,786	82,587	2,144	9,115
Inter-Settlement Trade	197	1,774	3,030	31,492	367	2,638
Rubber (see under "Gums,"				,	-	
Sago: Raw: Foreign Countries	Pikuls. 286	435			Pikuls.	
Inter-Settlement Trade	_		_		320	400
Flour: United Kingdom	Pikuls. 439,329	1,329,338	Pikuls.	_	Pikuls.	_
British India	38,771	120,946	7,699	36,426	_	_
Hong Kong Other British Possessions	1,768 1,647	6,147 5,397	3,565	16,452	- 36	140
Denmark	17,592	53,342	_ ' '	- °, I	- "	
Germany	8,435	25,238	-	- `	- 1	
Holland Belgium	148,653 31,082	422,450 94,287	=	=	=	=
Spain	34,778	101,072	-	-	_	_
Italy United States	103,641 108,987	320,164 328,096		= 1	_	_
Other Foreign Countries	7,176	23,043	· 14	48		
Total	941,859	2,832,520	11,279	52,929	. 36	140
Inter-Settlement Trade	126	506	_		1,528	5,394
Pearl:	Pikuls.	100.000	Pikuls.		Pikuls.	
United Kingdom British India	32,239 551	133,990 2,872	48,417	256,807	= 1	_
Hong Kong	222	1,042	13,762	80,678	-	
Other British Possessions	1,479	6,134	4,601	24,473	11	54
Denmark Germany	11,239 8,477	44,299 37,291		= }	=	_
French Possessions	3,189	12,940	466	2,336	-	
Siam United States	4,759 2,714	20,736 13,293	289	1,607	= 1	=
Other Foreign Countries	3,318	15,064	923	5,372	_	
0 0000 T 0101B T 01000000 1				[
Total	68,187	287,661	68,458	371,273	11 '	54

Note.—A pikul = 1334 lbs. avoirdupois.
(a) Inclusive of the French Indo-China Protectorate.



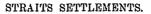
No. 21.—QUANTITIES and VALUE of PRINCIPAL ARTICLES (including BULLION and SPECIE) EXPORTED from each of the Settlements to Various Countries, distinguishing Inter-Settlement Trade, during the Year 1908—continued.

ARTICLES, AND	Singapore.		PENA	ING.	MALACOA.		
COUNTRIES TO WHICH EXPORTED.	Quantities.	Value.	Quantities.	Value.	Quantities.	Value.	
Salt: Hong Kong Federated Malay States Johore Other British Possessions Dutch Possessions Siam Other Foreign Countries	Pikuls. 85,728 22,060 20,055 9,271 247,587 31 312	Dollars. 62,932 18,358 19,969 8,841 240,788 28 28	Pikuls. 34,794 99,299 166 37,859 52,400	Dollars. 34,596 88,747 159 31,014 27,621	Pikuls. 2,591 351 ——————————————————————————————————	Dollars. 3,592 457 110	
Total	385,042	351,202	204,518	182,137	3,056	4,099	
Inter-Settlement Trade	13,641	13,523	17,709	13,914			
Seed: Teel (Sesame): British India Ceylon Federated Malay States Other British Possessions Japan Other Foreign Countries Total Inter-Settlement Trade	Pikuls. 17,355 5,802 7,628 451 2,588 985 34,809	102,742 35,357 46,599 3,598 14,353 7,123 209,772	Pikuls. 442 — 89 — 217 — 748	3,012 1,021 			
Shell: Mother-o'-Pearl: United Kingdom Hong Kong Germany France Other Foreign Countries	Pikuls. 1,950 41 170 541 147	87,631 1,458 9,118 25,005 5,171	Pikuls. 9	550 	_ _ _ _	= = =	
Total Inter-Settlement Trade	2,849	128,383	9	550		 -	
Tortoise: United Kingdom British Possessions Germany Holland Belgium Japan Other Foreign Countries	Pikuls. 13 12 11 27 84 20 2	9,710 10,282 10,120 24,062 74,282 27,959 1,151	Pikuls. 1	 500 		—; —; —; —;	
Total Inter-Settlement Trade	169	157,566	1	500			
Other Kinds: United Kingdom British Possessions Germany France Japan Other Foreign Countries	 	4,928 10,860 14,431 63,104 55,420 6,006		2,400 48 — — — — 200 — 2,648	-	- 46 46 46	
Inter-Settlement Trade	_	. 76		2,749	_		
Silk: Raw: British India Hong Kong Dutch Possessions Malay Peninsula (Native) Other Foreign Countries	Pikuls. 1,121 4 142 192 14	527,741 2,400 62,697 97,650 5,329			, <u> </u>	=	
l .	1,473	695,817	ii —	_	_	_	
Total Inter-Settlement Trade	1,273		·	ļ	I	ļ	

Note.—A pikul = 1331 lbs. avoirdupois.

No. 21.—QUANTITIES and VALUE of PRINCIPAL ARTICLES (including BULLION and SPECIE) EXPORTED from each of the SETTLEMENTS to VARIOUS COUNTRIES, distinguishing INTER-SETTLEMENT TRADE, during the Year 1908—continued.

ARTIOLES, AND	Singa	PORE.	Pen	ANG.	. Mala	.coa.
COUNTRIES TO WHICH EXPORTED.	Quantities.	Value.	Quantities.	Value.	Quantities.	Value.
Silk—cont. Pieca Goods: United Kingdom British India Federated Malay States Other British Possessions Dutch Possessions Siam Other Foreign Countries	Pieces. 8 3,497 1,666 833 8,216 7,377 2,938	Dollars, 110 31,775 16,096 6,170 82,056 68,997 27,451	Pieces. 310 328 70 356	Dollars. 3,500 3,910 1,500 5,233	Pieces	Dollars
Total	24,585	232,655	1,064	14,143	1	20
Inter-Settlement Trade	3,763	40,944	8	256	_	
Soap (including Toilet Soap and Soda): Federated Malay States Other British Possessions Dutch Possessions Siam Other Foreign Countries	_ _ _ _	51,678 12,145 55,970 12,972 16,412		23,087 192 56,422 11,883 110		3,589 527 — —
Total		149,172		91,694		4,116
Inter-Settlement Trade		18,759		2,483	_	24
Spirits: Arrack and Samsoo: Federated Malay States Johore Other British Possessions Siam Other Foreign Countries	Gallons. 33,001 9,188 12,119 361 1,650	31,571 10,164 10,437 1,423 2,628	Gallons. 26,039 1,600 26,218	52,205 ————————————————————————————————————	Gallons, 40 — — —	60
Total	56,319	56,223	53,857	100,699	40	60
Inter-Settlement Trade	18,167	16,651	208	400	-	
Brandy: United Kingdom Johore Sarawak British North Borneo Federated Malay States Other British Possessions Dutch Possessions Siam Other Foreign Countries	Cases. 3 5,016 3,493 617 13,950 278 5,969 724 1,181	50 36,818 37,552 9,271 110,092 4,325 56,004 7,938 12,511	Cases	164,815 193 42,479 33,222 324	Cases. 1	
Total	31,231	274,561	20,693	241,033	58	523
Inter-Settlement Trade	5,092	48,021	410	7,059		
Gin: United Kingdom Sarawak Federated Malay States Other British Possessions Dutch Possessions Philippine Islands and and Sulu Archipelago other Foreign Countries Total Inter-Settlement Trade	Cases. 3 2,028 11,255 2,273 1,257 11,809 616 29,241 1,338	31 11,848 68,411 15,075 9,297 72,858 3,880 181,395 8,678	Cases.	179,179 1,153 14,664 - 4,529 199,525 2,951	Cases.	918 20
Whiskey: United Kingdom Johore British North Borneo Sarawak Federated Malay States Other British Possessions Dutch Possessions Siam Other Foreign Countries Total Inter-Settlement Trade	Doz. Bottles. 192 1,025 1,419 2,090 14,415 665 1,361 3,441 672 25,280	1,925 8,999 12,132 18,526 108,917 6,394 13,088 31,823 6,219 207,523	Doz. Bottles. 2	18	Doz. Bettles. 10 83	101



No. 21.—QUANTITIES and VALUE of PRINCIPAL ARTICLES (including Bullion and SPECIE) EXPORTED from each of the SETTLEMENTS to VARIOUS COUNTRIES, distinguishing INTER-SETTLEMENT TRADE, during the Year 1908—continued.

ARTICLES, AND	Singa	PORE.	Pena	ing,	Mala	00 <u>A</u> .
COUNTRIES TO WHICH EXPORTED.	Quantities.	Value.	Quantities,	Value.	Quantities.	Value.
Steel: Federated Malay States Other British Possessions Dutch Possessions Siam	Cwt*. 10,822 1,940 2,195 8,437	Dollars, 51,623 10,578 11,530 41,521	Cwts. 37 — 45 65	Dollars. 541 — 789 978	=	Dollars.
Other Foreign Countries	663	3,245				
Total	24,057	118,497	147	2,803		_
Inter-Settlement Trade	5,125	23,162	6	89		
Sugar of all kinds: United Kingdom British India Aden Coylon British North Borneo Sarawak Federated Malay States Johore Hong Kong	Pikuls. 14,234 3,920 6,279 9,399 106,265 16,068 35,270	93.153 25,144 42,318 60,899 646,660 98,886 236,641	Pikuls. 85,346 4,888 2,316 — — 85,206 — 33,841	320,307 30,554 11,100 — 485,699	Pikuls, ————————————————————————————————————	18,897 4,311
Commonwealth of Australia	5 22,698 1,914 257,217 9,725 8,324 1,190	36 146,543 12,618 1,503,714 63,701 20,510 8,594	49,870 848 46,832 	292,920 6,566 271,658 — 14,700 7,715	 53 	- 448 - - -
					3,207	00.050
Total Inter-Settlement Trade	487,508 60,639	383,505	19,374	94,083	5,207	23,656
Candy: British India	Pikuls. 2,125 95,399 1,390 2,872 16,587 510	15,701 788,889 11,045 23,280 125,857 3,983	Pikuls. 21	177 2,594 4,458 1,983	Pikuls	
Total Inter-Settlement Trade	118,883	968,755	883	9,207	4	36
Jaggery: British Possessions Foreign Countries Total Inter-Settlement Trade	Pikuls. 5		Pikuls. 181 139 320	1,350 1,060 2,410	Pikuls. 200 1,067 1,267	1,182 3,923 5,105
inter-settlement fraue		_			2,107	10,012
Molasses: British Possessions Dutch Possessions Other Foreign Countries	Pikuls. 2,944 933 1,128	12,150 6,923 3,117	Pikuls. 137 9,926 2,981	1,106 17,108 7,078	=======================================	=
Total	5,005	22,190	13,044	25,292		
Inter-Settlement Trade	55	284	5	30	_	
Taptoca: Flake: United Kingdom Federated Malay States Other British Possessions Germany Holland France United States Other Foreign Countries	Pihuls. 66,266 9 3,108 3,975 2,933 49,262 12,921 1,854	457,270 53 19,680 27,816 18,044 312,075 79,490 11,770	Pikuls. 36,916 6,608 4,334 337	245,174 ————————————————————————————————————	Pikuls, 12,364	48,437 — — — — — —
Total	140,318	926,198	48,195	305,825	12,364	48,437
Inter-Settlement Trade	9	64	591	4,300	111,626	712,077
						

Note.—A pikul = 1331 lbs. avoirdupois.

· c

No. 21—QUANTITIES and VALUE of PRINCIPAL ARTICLES (including Bullion and Specie) Exported from each of the Settlements to Various Countries, distinguishing Inter-Settlement Trade, during the Year 1908—continued.

ARTIOLES, AND COUNTRIES TO WHICH	Sing	APORE,	Pen	ANG.	MAL	ACOA.
Exposted.	Quantities.	Value.	Quantities.	Value.	Quantities.	Value.
Taploca—cont. Flour: United Kingdom British India Hong Kong Federated Malay States Other British Possessions French Possessions Japan Other Foreign Countries	Pikuls. 725 11,511 34,744 3,209 849 1,637 8,297 2,961	Dollars. 3,639 45,014 202,052 21,557 4,235 10,210 34,707 14,865	Pikuls. 70,487 5,666 5,745 1,631 2,102 30	Dollars. 138,550 24,780 31,418 7,348 7,700 126 — 18,974	Pikuls. — — — 8 — 1 — — — — — — — — — — — — — —	Dollars
Total	63,933	885,779	91,015	228,896	9	86
Inter-Settlement Trade	317	1,565	355	1,440	15,916	110,376
Pearl: United Kingdom British India Commonwealth of Australia Dominion of New Zealand Dominion of Canada Other British Possessions Denmark Germany Belgium France Siam United States Philippine Islands and Sulu Archipelago	Pikuls. 60,961 1,054 59,984 12,475 8,254 4,044 840 2,072 84 4,467 3,253 44,776 1,774	417,571 8,540 351,170 72,308 52,220 24,069 4,284 16,187 730 35,184 18,867 279,652	Pikuls. 43,362 14,371 — 3,010 2,229 22,565 26,566 7,487 1,597 119 74,260 —	250,200 71,118 — 17,062 13,687 114,861 167,755 37,787 10,620 659 442,406 —	Pikuls	1,374
Other Foreign Countries	1,210	8,371	274	1,473		
Total Inter-Settlement Trade	205,198	1,299,306 4,240	195,840 82,363	1,117,528	96,456	601,073
Refuse: British Possessions Foreign Countries Total		15 — 15	-	8,455 9,963 18,418		1,046 103 1,149
Inter-Settlement Trade				5,698	_	57
Tea: United Kingdom British India Federated Malay States Other British Possessions Dutch Possessions Siam Other Foreign Countries Total Inter-Settlement Trade	Pikuls. 153 333 9,479 763 4,669 169 976 15,942	8,155 11,429 264,103 24,421 152,508 6,966 11,897 479,479	Pikuls. 3,624 6,996 128 4,034 2,198 32 17,012	106,584 219,537 361 150,661 71,168 700 549,011	Pikuls.	16,806 439 — — — — — — — 17,245
						
Tin: Ore: United Kingdom British Possessions China Total	Pikuls. 30 — — 30	1,200	Pikuls. 123 95 218	5,131 4,800 9,931	Pikuls	<u>-</u> -
Inter-Settlement Trade		-	, 12	420	1,691	68,404

Note.—A pikul = 1331. Ibs. avoirdupois.

STRAITS SETTLEMENTS.

No. 21.—QUANTITIES and VALUE of PRINCIPAL ARTICLES (including BULLION and SPECIE) EXPORTED from each of the Settlements to various Countries, distinguishing Inter-Settlement Trade, during the Year 1908—continued.

ARTIOLES, AND	Singa	PORE.	Pen	ANG.	Maha	COA.
COUNTRIES TO WHICH EXPORTED.	Quantities.	Value.	Quantities.	Value.	Quantities.	Value.
Tin—cont. United Kingdom British India Ceylon Hong Kong Dominion of Canada Other British Possessions Russia Germany Holland Dutch Possessions France French Possessions Spain Italy Austria-Hungary China Japan United States Other Foreign Countries	Pikuls. 266,621 7,284 266 2,252 1,127 113 2,173 757 5,299 5,83 63,673 267 — 25,657 15,640 1,293 9,511 106,137 353	Dollars. 17,231,324 491,912 18,318 144,923 77,257 7,779 143,894 50,618 355,839 52,064 4,200,903 17,821 1,696,276 1,020,748 90,746 642,070 7,206,293 23,891	Pikuls. 437,742 21,280 187 2,299 5 168 1,848 1,866 7,819 19 252 6,977 8,911 2,729 86 72,974 565,162	Dollars. 29,482,766 1,449,050 13,242 169,420 340 10,933		Dollars.
Inter-Settlement Trade	81	4,866	7	480	- 	
Tobacco: Cigare and Cigarettes: United Kingdom British India British North Borneo Federated Malay States Johore Sarawak Other British Possessions Dutch Possessions Siam Malay Peninsula (Native) Other Foreign Countries	= - - - - - - - - - - - - - - - - - - -	394 9,816 13,400 437,655 10,893 32,813 5,419 54,794 35,372 11,992 4,727	- - - - - - - - - - - - - - - - - - -		111111111111111111111111111111111111111	200 453 —
Total		617,275		230,533		653
Inter-Settlement Trade	_	114,500	_	28,299	_	175
Other Kinds: British India	Pikuls. 914 2,005 463 961 4,932 25,562 32 14,649 497 2,087 298 380	42,077 62,349 9,321 42,309 165,977 782,879 1,538 601,560 24,174 58,959 11,480 4,661	Pikuls. 1,817 293 — 13,991 6 5,935 5,774 — 62	82,193 8,260 520,298 275 257,809 208,872 1,138	Pikuls. 64 1,271 6	1,916 49,514 244
Total	. 52,780	1,807,284	27,878	1,078,785	1,341	51,674
Inter-Settlement Trade	4,704	190,591	1,134	39,318	10	103
Tools, Instruments and Implements: United Kingdom Federated Malay States Other British Possessions Dutch Possessions Other Foreign Countries Total		1,545 76,707 10,974 30,760 41,123 11,760		1,792 6,775 180 8,113 4,283 —		3,051 496 — — — 3,647
Inter-Settlement Trade	_	19,157	_	1,052	_	2,363
THEEF-SCOMEMENT I FRUE	-	19,107				

Note.—A pikul = 1331 lbs. avoirdupois.

No. 21,—QUANTITIES and VALUE of PRINCIPAL ARTICLES (including BULLION and SPECIE) EXPORTED from each of the SETTLEMENTS to VARIOUS COUNTRIES, distinguishing INTER-SETTLEMENT TRADE, during the Year 1908—continued.

ARTIGLES, AND	Singa	Pore.	Pen	ING.	MALA	COA.
COUNTRIES TO WHICH EXPORTED,	Quantities.	Value.	Quantities.	Value.	Quantities.	Value.
Towels and Napery: British India Federated Malay States Other British Possessions Dutch Pessessions Siam	= = =	Dollars. 12,648 8,237 2,544 13,287 8,600	- - - -	Dollars. 1,499 22,695 		Dollars.
Other Foreign Countries		1,138		00.070		
Total Inter-Settlement Trade		5,779		99,878		13
Twine: United Kingdom Foderated Malay States Other British Possessions Dutch Possessions French Indo-China Colony Siam Other Foreign Countries	Pikuls. 1 195 168 7,619 1,053 2,278 112	25 5,988 3,291 116,865 13,472 30,385 3,333	Pikuls. 189 99 932 — 261	5,534 3,238 20,259 	Pikuls.	207 5 42
Total	11,426	173,359	1,481	38,318	5	254
Inter-Settlement Trade	197	7,037	362	12,187	_	
Umbrellas: United Kingdom Federated Malay States Other British Possessions Dutch Possessions Siam Other Foreign Countries	 	15 22,353 4,426 68,576 46,242 14,523		7,096 5,683 19,378 15,202 300	- ,	 426 99
Total	_	156,135	_	47,659	-	525
Inter-Settlement Trade		2,275		1,182	_	20
Vegetables, Preserved (see under "Fruits and Vegetables"). Wine: United Kingdom Federated Malay States	11	50 40,360	-	 52,834	,	
Sarawak Other British Possessions Dutch Possessions Other Foreign Countries	=	11,879 15,148 21,930 12,372	=	1,363 18,014 5,638	=	
Total		101,739		77,849		998
Inter-Settlement Trade		21,936		1,475		
Planks: United Kingdom Mauritius Aden British Indiá Hong Kong Federated Malay States Johore Cther British Possessions Dutch Possessions French Possessions (a) Arabia Siam Malay Peninsula (Native)		4,202 34,720 15,727 224,687 40,843 27,739 14,319 11,803 177,472 58,408 23,856 309,776 25,219	-		1111111111111	2,206 208 10
China Philippine Islands and t Sulu Archipelago } Other Foreign Countries	- -	266,935 15,225 674	_ _ _			
Total		1,251,605	_	163,543		2,424
Inter-Settlement Trade	_	15,706	_	701		2
Sandalwood: British India Other British Possessions Foreign Countries	Pikuls. 1,508 144 712	11,263 1,091 5,644	Pikuls. 261 20 25	2,705 171 263		
Total	2,364	17,998	306	3,139	_	
Inter-Settlement Trade	196	1,532	1	10		_

Note.—A pikul=1331 lbs. avoirdupois.

(a) Inclusive of the French Indo-China Protectorate.



No. 21.—QUANTITIES and VALUE of PRINCIPAL ARTICLES (including BULLION and SPECIE) EXPORTED from each of the SETTLEMENTS to VARIOUS COURTRIES, distinguishing INTER-SETTLEMENT TRADE, during the Year 1908—continued.

ARTIOLES, AND	Singa	PORE.	PEN	ANG.	MAL	ACOA.
COUNTRIES TO WHICH EXPORTED.	Quantities.	Value.	Quantities,	Value.	Quantities.	Value,
Wood and Timber—cont. Timber (a): United Kingdom British India Hong Kong Other British Possessions	=	Dollars. 17,842 31,662	=	Dollars, 700 5,000		Dollars.
Dutch Possessions China Other Foreign Countries	=	5,622 6,071 36,130 441	=	3,282 9,707 5,898	=	710
Total		97,268	-	24,082		710
Inter-Settlement Trade	· _	7,567	_	40		300
Woodenwares: Federated Malay States Commonwealth of Aus- \\ tralia	_	24,364 15,485		9,978 —	_	1,478
Other British Possessions Dutch Possessions French Possessions (b) Siam Other Foreign Countries	<u>-</u> -	13,324 64,936 15,393 39,061	= =	1,933 30,683 949 14,393	= = =	190 5 —
Other Foreign Countries Total		14,716		1,600 59,536		- 1.000
Inter-Settlement Trade		11,805		6,086		1,668
Woollen Manufactures, including Woollen Blankets: United Kingdom Federated Malay States Other British Possessions Dutch Possessions	<u>-</u>	500 52,275 10,213 53,738		13,288 1,956 30,257		- - - -
Other Foreign Countries		46,689 3,919		13,481	=	=
Total		167,334		58,982		
Inter-Settlement Trade Zinoware and Zino Sheathing: Federated Malay States Other British Possessions Dutch Possessions Siam		31,963 4,448 25,839 43,338		7,092 149 6,843 4,185		
Japan Other Foreign Countries		32,653 4,756		3,085	=	-
Total Inter-Settlement Trade		142,997		21,354 		101
Bullion and Specie: Bullion: Gold:	,			809		385
British India: Burma Federated Malay States Sarawak Hong Kong Holland	=	752,184 455,160 16,290 9,658 505,350 400		130 540,050		
Dutch Possessions Siam Malay Peninsula (Native) Japan	=	33,319 91,705 2,504 3,429	= =	45,755 390 — —		=
Total		1,869,999	<u> </u>	586,325		
Inter-Settlement Trade Specie: Gold:						200
United Kingdom British India Federated Malay States Other British Possessions Dutch Possessions French Indo-China Colony Siam		1,714,285 172,000 63,247 1,598 286,295 12,920 30,115			- - - - - -	11111
Total		1,892 2,282,352		39,198		
Inter-Settlement Trade		400,409				
(a) Sia in or		(b) Incl	1			

(a) Sio in original.

(b) Inclusive of the French Indo-China Protectorate.

No. 21.—QUANTITIES and VALUE of PRINCIPAL ARTICLES (including BULLION and SPECIE) EXFORTED from each of the SETTLEMENTS to VARIOUS COUNTRIES, distinguishing INTER-SETT: EMENT TRADE, during the Year 1908—continued.

Articles, and	Singa	PORE,	Pen	ANG.	MALA	COA.	
Countries to which Exported,	Quantities.	Value.	Quantities.	Value.	Quantities.	Value.	
Bullion and Specie—cont. Specie—cont. Silver: Caylon	· - - - - - - - - - - - - - - - - - - -	Dellars, 1,500 2,387,020 417,685 48,371 95,000 222,000 9,000 880,665 868,662 60 2,000 201,682	- - - - - - - - - -	Dollars. 218,283 2,219 302,916 127,025 21,235	11 11111111111	Dollars. 234 1,110	
Malay Peninsula (Native) China Islands and (Sulu Archipelago) Countries not stated	= =	513,678 	_ _ _	5,100 — 3,036		_ _ _ _	
Total Inter-Settlement Trade		5,656,620 147,640		679,814 550,000		1,344	
Copper: British India Other British Possessions Foreign Countries Total Inter-Settlement Trade		125,500 3,189 18,200 146,889		770 2,810 3,580			
TOTAL VALUE OF ALL ARTICLES EXPORTED (INCLUDING BULLION AND SPECIE): FOREIGN TRADE INTER - SETTLEMENT TRADE TOTAL Dollars	7,8	34,560 27,591 62,151	3,2	45,100 32,316 77,416	2,56	6,201 5,345 1,546	
TOTAL $\left\{egin{array}{l} ext{Dollars} \\ ext{\pounds}\left(a ight) \ldots \end{array} ight.$	191,5 22,3	62,151 48,918		77,416 90,699	4,811,546 503,014		

Note.—The trade of Christmas Island is included in that of Singapore, and the trade of Dindings in that of Penang. Sufficient details are not available to permit the exports of the various articles from Labuan being shown in this Table—for the total value of which, see Table No. 18, p. 14.

(a) Conversions into £ sterling have been made at the rate of 2s. 4d. per dollar. See note to Table No. 6, p. 3.

No. 22.—RATES of DUTY levied upon the under-mentioned ARTICLES IMPORTED into the Colony of the STRAITE SETTLEMENTS during the Year 1908.

Articles.	RATES OF DUTY LEVIED DURING THE YEAR 1908.		
Spirituous Liquore	Dollars cents. 2 40 1 50		
Still ,, All other intoxicating liquors (except native wines and spirits and toddy, which are free of	1 00		

Notes.—The right of collecting the above duties on spirituous and other liquors imported into the Settlements of the Colony was farmed in 1908.

The importation of opium or chandu, by land or sea, is restricted as to quantity and route, in accordance with regulations issued by the Governor-in-Council.

There were two opium and spirit farms let in each of the Settlements of Singapore, Penang, and Malacca in 1908—the revenue derived from the farming of opium and spirits for the three Settlements amounting to \$5,660,264 in 1908. (See ... so Table No. 7, p. 4.)

There are no Export Duties levied in the Straits Settlements.

No. 23.—Amount Deposited in and Withdrawn from the Government Savings Banks of the Straits Settlements in each of the Years 1906, 1907, and 1908, and Number of Depositors and Amounts standing to their Credit at the end of each of those Years.

		Mysenna ei	AMOUNT.						
•	Years.	Number of Dépositors at end of Year,	Deposited.	Withdrawn.	Standing to Credit of Depositors at end of Year, including Litterest.				
	1906	3,571	Dollars. 893,888	Dollars. 385,012	Dollars, 582,236				
	1907	3,696	415,927	.416,441	598,590				
	1908	4,017	447,892	417,217	646,469				

Note.—Branches of the Government Savings Bank are established in Singapore, Penang and Malacca.

No. 24.—REVENUE and EXPENDITURE of the POST OFFICES of each of the SETTLEMENTS (distinguishing the AMOUNTS paid for SALARIES) in each of the Years 1906, 1907, and 1908.

					***********			i	Expenditure.	
	S	etti.	EMENTS.				REVENUE.			
	~		, , , , , , , , , , , , , , , , , , ,				MINEROD,	Salaries.	Other.	Total.
								190		
Singapore Penang Malacca	 	 ,	···	•••		•••	Dollars 424,599 100,599 8,003	Dollars. 105,803 46,361 7,467	Dollars. 203,884 11,574 4,643	Dollars, 309,687 57,935 12,110
,			TOTAL	•••	•••	•••	533,201	159,631	220,101	879,732
,								19	007.	<u> </u>
Singapore Penang Malacca		••• ••	 		 	 	495,033 121,386 8,918	113,797 51,653 7,164	186,744 10,404 5,216	300,541 62,057 12,380
*			TOTAL		•••		565,337	172,614	202,364	374,978
								19	008.	
Singapore Penang Malacca Labuan (a)	•••					 	406,641 131,681 6,544 4,599	116,594 58,193 7,777 1,817	190,101 11,546 4,894 258	806,695 69,789 12,671 2,075
			TOTAL		•••		549,465	184,381	206,799	391,180

Note.—Exclusive of telegraph and telephone revenue and expenditure, as follows:—

v	Years.			Revenue.		Expenditure.				
1	curs.		Telegraphs.	Tolophones.	Total.	Tolegraphs.	Telophones.	Total.		
1906			Dollars. 26,220	Dollars. 28,532	Dollars. 54.752	Dollars. 22,774	Dollars. 27,376	Dollars, 50,160		
1907			28,395	31,113	59,508	28,484	44,813	78,297		
1908			25,535	34,597	60,132	53,972	33,890	87,862		

(a) Similar details for years prior to 1908 cannot be given.

No. 25.—ESTIMATED NUMBER of LETTERS, &c., RECEIVED and DESPATCHED in each of the SETTLEMENTS in each of the Years 1906, 1907, and 1908.

Sertle-	Ler	rebs.	Post	CARDS.	PRINTED	Papers.	Patt	erns.	Parc	els.		
MENTS.	Received.	Des- patched.	Received.	Des- patched.	Received.	Des- patched.	Received.	Des- patched.	Received.	Des- patched.		
			•		. 1900	j .						
Singapore	4,037,176	3,119,734	491,660	404,846	1,422,174	906,204	38.376	17,004	30,097	31,604		
Penang	2,748,615	1,768,662	200,928	134,810	755,826	471,480	16,016	7,228	23,032	24,946		
Malacca	170,612	138,086	6,994	6,056	51,004	12,168	104	78	2,408	519		
TOTAL(a)	6,956,403	5,026,482	699,582	545,712	2,228,504	1,389,852	54,496	24,310	55,537	57,069		
		1907.										
Singapore	4,134,138	3,335,532	481,102	377,962	1,6^0,334	947,310	44,414	16,432	36,404	38,636		
Penang	3,151,828	2,185,939	189,098	134,628	580,944	482,274	14,040	5,174	26,328	25,498		
Malacca	207,740	165,646	7,592	7,020	52,000	12,740	438	130	2,751	521		
Labuan	32,708	22,101	974	1,740	12,182	2,277	-	<u> </u>	59	_		
TOTAL	7.526,414	5,709,218	678,766	521,350	2,245,460	1,444,601	58,892	21,736	65,542	64.655		
	_				190	8,	· 					
Singapore	4,368,920	3,520,129	574,288	372,034	1,505,697	1,036,431	26,806	13,792	35,686	39,766		
Penang	3,212,613	2,266,704	226,814	168,706	746,880	415,119	11,291	3,980	26,567	27,583		
Malacca	215,061	198,823	13,468	14,586	52,442	16,250	338	. 156	2,875	518		
Labuan	43,680	13,043	1,584	1,612	22,054	4,720	94	- 48	754	247		
Total	7,840,274	5,998,699	816,154	556,939	2,327,073	1,472,520	38,529	17,976	65,882	68,414		

Note.—There were 24 Post Offices open in the Colony of the Straits Settlements (including 1 office in Labuan) in each of the years 1906, 1907 and 1908.

(a) Excluding Labuan, for which full details are not available.

No. 26.—Total Number and Amount of Money and Postal Orders Issued and Paid at the Post Offices of each of the Settlements in each of the Years 1906, 1907, and 1908.

		Money and Postal Orders Issued and Paid.												
Years.	SINGAPORE.		SINGAPORE, PENANG.		MAL	Malacca.		LABUAN.		OUGH DERS.	TOTAL.			
	Number.	Amount.	Number.	Amount.	Number.	Amount.	Number.	Amount.	Number.	Amount.	Number.	Amount.		
		Dollars,		Dollars.		Dollars.		Dollars.		Dollars.		Dollars.		
1906	50,440	1,066,848	28,108	580,218	4,141	127,487	_	_	61	2,047	82,750	1,778,600		
1907	56,224	1,136,416	30,518	679,738	3,504	122,859	902	25,126	_	-	91,148	1,964,139		
1908	58,261	1,321,565	31,835	672,043	3,916	117,980	1,003	20,798	1,037	40,758	96,052	2,173,144		
				<u> </u>	!! !									

TELEGRAPHS AND TELEPHONES.—There were 1,654 miles of telegraph lines in operation in the Colony at the end of 1908, including 1,201 nautical miles of cable between Singapore, Penang, and Malacca.

There were also 5,154 miles of telephone wire open at the end of that year. For revenue and expenditure of telegraphs and telephones, see the note to Table No. 24, p. 71.

STRAITS SETTLEMENTS.

No. 27.—RAILWAY STATISTICS for the GOVERNMENT RAILWAYS in operation in the SETTLEMENT of SINGAPORE (a) for each of the Years 1906, 1907, and 1908.

		YEAI	RS.	LENGTH OF LINE OPEN FOR TRAFFIC AT THE END OF THE YEAR.	Receipts.	WORKING EXPENSES.
				Miles.	£	£
- 1	1906	•••	•••	 15	22,812	15,340
	1907		•••	 20	23,746	17,352
	1908		•••	 20	22,744	20,360

Notes.—Conversions into £ sterling have been made at the rate of 2s. 4d. per dollar. See note to Table No. 6, p. 3.

(a) The above particulars are for the railway in operation between Pasir Panjang and Woodlands in the Settlement of Singapore.

Particulars of other lines in the Straits Settlements are included with those in operation in the Federated Malay States, for which see under "Federated Malay States." Table No. 21, p. 759.

No. 28.—Approximate extent of Land under various Crops in the several Settlements in each of the Years 1906, 1907, and 1908.

			NATURE	OF CROP.		
Settlements.	Paddy.	Cocoanut- trees, Fruit-trees, and Gardens.	Tapioca.	Spices. Essence Grasses, Gambier, and Pepper.	Sugar-cane.	Rubber.
	Acres.	Acres.	Acres.	Acres.	Acres.	Acres.
			19	06.		
Singapore	_	17,290	(b) 50	7,187	(b)	1,460
Penang, Dindings, and Province Wellesley.	58,128	98.230	(a) 37,770	(a) 9,898	(a) 7,946	4,209
Malacca	38,201	42,861	67,399	5,457	(b)	34,199
			19	07.		
Singapore		22,685	(b) 50	6,560	(b)	4,190
Penang, Dindings, and Province Wellesley.	53,906	99,141	(a) 39,295	(a) 9,541	(a) 6,405	5,113
Malacca	39,067	44,766	16,753	5,500	(b)	47,870
			19	08.		
Singapore		22,520	(b) 50	5,510	(b)	4,745
Penang, Dindings, and Province Welleslev.	53,838	99,422	(a) 15,047	(a) 9,756	(a) 6,575	9,344
Malacca	39,497	45,747	39,072	4,834	(b)	61,781

(a) In addition, small quantities, it is stated, were sown in patches, of which no returns are available.(b) Cultivated only to a small extent and in patches.

No. 29.—NUMBER of the VARIOUS KINDS of LIVE STOCK in the COLONY of the STRAITS . SETTLEMENTS in each of the Years 1906, 1907, and 1908.

	Yea	ars.	Horses	Horned Cattle.	SHEEP. (a)	Pigs.
1906 1907 1908			 No. 3,513 4,580 2,296	No. 29,331 28,556 41,277	=	Not stated. 79,021

(a) The Straits Settlements Government states that no sheep are kept or reared in the Colony. Sheep imported for food are slaughtered as soon as possible.

16189

THIS VOLUME IS TIGHTLY BOUND

C 5

No. 30.—NUMBER of the VARIOUS MANUFACTORIES, MILLS, WORKS, &c., in each of the SETTLEMENTS in each of the Years 1906, 1907, and 1908.

_						Numi	BER OF WORK	s, &o.
Settlements.	DESCI	RIPTION	3.			1906.	1907.	1908.
	Aerated Waters Bread and Biscuit Factories	s, Steam				19	19 18	17 2
!	Brick Kilns Charcoal		 			29 104	29 104	13 104
	Cocoa-nut Oil Works Copra Manufactories			•••	•••	6 14	5 14	5 14
	Distilleries—Essential Oils.	&c		•••	•••	2	2	2
	, Samsu (a) Docks, Graving				•••	2 5	2 5	1 5
İ	Docks, Graving Dock and Patent Slip Dyehouses			•••	•••	$\frac{1}{23}$	1 25	1 25
	Engineers', Iron and Brassi	ounders'	Works	•••	***	7	7	7
Singapore	Fishing Boats registered du Gas Works			•••	•••	183	159 1	170 1
İ	Ice Manufactories, Steam Lime Works				•••	3 13	13	4 13
	Pineapple Factories			•••	•••	16	18	16 11
}	Potteries Quarries, Granite			•••	•••	15 6	15 6	6
	Rice-cleaning Mills, Steam Sago Manufactories			•••	•••	8	6 12	6 12
	Saw Mills, Steam			•••	•••	17	17	17 1
	Shipbuilding Yard Soap Works	:	·· ···		•••	13	13	9
Ì	Soap Works Tallow Melting Works Tanneries		 		•••	42 19	42 18	37 15
Į.	Tin Smelting Works	:		•••	•••	1	1	1
ſ	Bread and Biscuit Factories	·		•••		20	53	57
	Distilleries of Samsu (a)		 	•••	•••	1 1	1 1	1
Í	Docks Dyehouses Engineers', Iron and Brassfe	oundors'	 Works			25 13	22 13	21 17
	Fish Curing			•••	•••	46	48	64
	Fishing Boats on the Regist	er .	 	•••	•••	2,995 2	2,929 2	3,118
Penang {	Ice Manufactories			•••		2 21	2 20	2 16
	Indigo " Oil "	·		•.•	•••	38	30	26
	Quarries, Granite and Red I Rice Mills		 		•••	32 8	33 6	38 5
į	Soap and Candle Works Soda Water Manufactories		 	•••	•••	40 7	40 10	38 8
	Tanneries				•••	12	12	13
Į'	Tapioca Manufactories Tin Smelting Works	:	·· ···	•••	•••	18 2	24 1	26 1
r	Brick and Lime Kilns		 .			29	24	24
į	Distilleries of Samsu (a)			•••	•••	1 4	1 2	1 2
	Docks Rum			•••	•••	2	2	2
	Dye Works Indigo Manufactories •		·· ···	•••	•••	95 Not stated.		6 50
				•••	•••	31 1	31 27	31 22
Province Wellesley	Potteries			•••	•••	11	1	14
-	Quarries, Granite, Laterite a Rice Mills	ana Ked	earth 	••	•••	18 50	21 49	21 40
	Sago Manufactories Saw Mills				•••	12 2	12 5	16 9
1	Sugar Manufactories			•••	•••	4	4	5
	Tapioca " Tin Smelting Works	:		•••	•••	426 1	438 1	371 1
ſ	Brick Kilns					11	8	10
į	Cocoa-nut Oil Works Distilleries of Samsu (a)				•••	69 1	45 1	46 1
Malacca	Fishing Boats on the Regist	er .		•••	•••	1,190	1,289	1,300
	Gambier Manufactories Lime Kilns		·· ···	•••	•••	116 3	118 1	152 2
1	Tapioca Manufactories, Stea			•••	•••	22 10	20 20	19 10
Ĺ	Z 1100mmg0							

Note.—The number of workpeople employed cannot be stated.

⁽a) Samsu is a spirituous liquor distilled from rice.

STRAITS SETTLEMEN'S.

No. 31.—Average Rates of Wages for various Descriptions of Labour in the various Settlements in each of the Years 1906, 1907, and 1908.

Settlements.	Description of Labour.	Average Rat	ES OF WAGES.
SETTLEMENTS.	DESCRIPTION OF BABOOK.	1906 and 1907.	1908.
Singapore	Prædial per annum per day	60 to 96\$ 20 ,, 30 cts. 24 ,, 42\$ (a) 72 ,, 180\$ (a) 45 ,, 75 cts.	60 to 96\$ 20 ,, 30 cts. 34 ,, 42\$ (a) 72 ,, 180\$ (a) 45 ,, 75 cts.
Penang	Prædial per annum per day	72 ,, 144\$ 25 ,, 40 cts. New hands, 30\$ (a) ; Old hands, 36 to 72\$ (a) 96 to 216\$ (a) 50 ,, 80 cts.	72 ., 144\$ 25 ., 40 cts. New hands, 18 to 25\$ (a); Old hands, 54 to 72\$ (a) 96 to 216\$ (a) 50 ., 80 cts.
Dindings	Prædial perday Domestic per annum Trades per day	40 ,, 50 cts. 144 ,, 216\$ (a) 75 cts. to 1\$ in 1906; 1\$ to 1\$ 30 cts. in 1907,	40 ,, 50 cts. 144 ,, 1928 (a) 18 ,, 18 30 cts.
Malacca	Prædial per day \{ Estate Coolies (Chinese) per annum Domestic per annum Trades per day	35 to 40 cts. in 1906; 30 to 45 cts. in 1907 24 ,, 308 (a) 60 ,, 1448 (a) 60 cts. to 18 30 cts.	30 ., 45 cts. 24 ,, 30\$ (a) 60 ,, 144\$ (a) 60 cts. to 1\$ 30 cts.

⁽a) And food.

No. 32.—Average Prices of Various Articles for Use or Consumption in the Various Settlements in each of the Years 1907 and 1908.

Wheaten Flour	Per Barrel of nporial Bushel 1		1907 and 1908. Dollars ets. 7 00 { 4 00 0 06 55 to 100\$	1907. Dollars cts. \$2.40 to \$2.85 per bag. 45 to 52 cts. (a) 0 05		1907 and 1908. Dollars cts. \$2 to \$2.40 per bag. 0 60 (a)
Wheat Per In Wheaten Bread Horned Cattle Horses Ponies	nperial Bushel 1	of 80 lbs. Per Loaf. each	7 00 { 4 00 0 06 55 to 100\$	\$2.40 to \$2.85 per bag. 45 to 52 cts. (a)	\$2.40 to 2.60\$ per bag. 40 to 48 cts. (a)	\$2 to \$2.40 per bag. 0 60 (a)
Gonts	per per per per per per per per per per per per per per per per per per	"" 133\{ lbs. er Quart per lb. "" Catty"(b) " 133\{ lbs. "per lb. Catty (b) " " " " " " " " " " " " " " " " " " "	200 , 400\$ 60 , 200\$ 8 , 15\$ 12 , 25\$ 8 , 15\$ 12 , 25\$ in 1907; 20\$ in 1908. 25; cts. in 1907; 32 cts. in 1908. 45 , 65 cts. 45 , 65 cts. 20 , 32 cts. 20 , 32 cts. in 1908. 48 40 cts. to 6\$ 25 to 36\$ 45 to 90 cts. 45 0 09 0 02 8 to 16\$ 12 , 26\$ \$2.10 to \$3.15 in 1907; \$2.10 to \$3.25 in 1908.	35 to 120\$ 150 , 500\$ 150 , 500\$ 50 , 250\$ 6 , 12\$ 4 , 12\$ 24 , 30\$ 24 , 32 cts. 80 cts. to 1\$ 60 , 80 cts. 16 , 24 cts. 28 , 35 cts. 30 , 40 cts. 10 , 35 cts. 10 , 35 cts. 26 to 34 cts. (a) 50 to 75 cts. 5 , 9 cts. 0 02 8 to 20\$ 8 , 30\$	0 05 30 to 120\$ 150 , 500\$ 50 , 250\$ 6 , 12\$ 3 , 10\$ 17 , 23\$ 28 , 32 cts. 60 , 80 cts. 16 , 22 cts. 60 , 80 cts. 16 , 22 cts. 28 , 30 cts. 24 , 32 cts. (a) 20 , 28 cts. (b) 50 , 75 cts. 5 , 9 cts. 2 , 4\$	3 and 4 cts. 70 to 100\$ 250 ,, 500\$ 130 ,, 250\$ 10 ,, 15\$ 8 ,, 12\$ 18 ,, 20\$ 25 to 30 cts. { 40 to 75 cts. in 1907; 35 ,, 75 cts. in 1908. 0 65 25 to 30 cts. 0 50 30 to 35 cts. 25 ,, 30 cts.

(a) Per Gantang (1 gallon).
(b) Per Catty (1 lbs.).
(c) The rates are exclusive of duty, except for beer in Penang.

16189 C 6

No. 1.—AREA, and POPULATION of each SEX (exclusive of the MILITARY and SHIPPING POPULATION (a)), in the several PROVINCES, according to the CENSUS taken in each of the Years 1891 and 1901.

				POPULA	TION, (a)		
Provinces.	AREA.		Census of 189	1.		Census of 190	l.
		Males,	Females.	TOTAL.	Males.	Females.	TOTAL.
Western	 Square Miles. 1,432	398,462	364,071	762,533	489,350	431,333	920,683
Sabaragamuwa	 1,901	141,755	116,871	258,626	176,768	144,987	321,755
North-Western	 2,997	174,655	145,415	320.070	195,711	157,915	353,626
Central	 2,300	262,651	211,836	474,487	339,219	283,613	622,832
Uva	 3,155	88,134	71,067	159,201	100,936	85,738	186,674
North-Central	 4,002	41,345	33,988	75,333	43,273	35,837	79,110
Northern	 3,363	160,361	158,935	319,296	171,724	169,212	340,936
Eastern	 4,036	77,381	71,063	148,444	90,516	83,086	173,602
Southern	 2,146	248,632	241,167	489,799	288,715	278,021	566,736
TOTAL	 25,332	1,593,376	1,414,413	3,007,789	1,896,212	1,669,742	3,565,954

Note.—The total estimated population at the end of 1908 was 4,038,456 persons (2,147,465 males and 1,890,991 females).

(a) Exclusive of the Military and Shipping population, which numbered 4,435 in 1891, and 7,465 in 1901, and also of prisoners of war interned on the island in 1901.

No. 2.—TOTAL NUMBER of BIRTHS, DEATHS and MARRIAGES, in the several Provinces in each of the Years 1906, 1907, and 1908.

D			1906.		:	1907.			1908.	
Provinces.		Births.	Deaths.	Marriages.	Births.	Deaths.	Marriages.	Births.	Deaths.	Marriages (a)
Central		24,466	24,849	1,974	21,144	18,245	1,774	27,010	21,105	1,848
Eastern		7,518	5,986	334	7,223	6,664	294	7,280	5,215	297
North-Central .		2,881	3,455	629	3,117	3,718	373	3,377	2,984	504
Northern		14,752	10,380	1,832	11,607	11,832	1,585	14,488	10,049	1,861
North-Western .		13,093	18,041	2,207	12,970	12,346	2,368	18,467	12,860	2,765
Sabaragamuwa .		14,151	15,492	1,636	12,713	11,880	2,123	17,244	13,142	2,190
Southern		23,925	20,930	3,227	23,048	28,255	3,561	27,148	19,518	3,754
Uva	}	7,803	8,790	729	7,218	7,451	621	8,486	8,076	706
Western		33,258	28,848	5,437	31,363	23,936	6,332	37,213	25,038	7,127
TOTAL		141,847	136,271	18,005	130,403	119,377	18,981	160,713	117,982	21,052
						(b)		ļ	<u> </u>	

Note.—The registration of births and deaths in the Colony is compulsory.

(a) Exclusive of Mohammedan marriages, which it is stated, are seldom registered by the public officers. The registration of marriages is compulsory only among the Kandyan Sinhalese.

(b) Sic in original.

No. 3.—TOTAL NUMBER of IMMIGRANTS and EMIGRANTS from and to INDIA in each of the Years 1906, 1907, and 1908.

			1906.	1907.	1908.
Immigrants from India Emigrants to India	 	 	 No. 88,945 59,659	No. 55,724 63,671	No. 86,401 78,740

No. 4.—Number of Schools of various Descriptions, Number of Teachers Employed therein, and Number of Scholars of each Sex in each of the Years 1906, 1907, and 1908.

,			Number of	Number of	Numbi	ER OF SCHOLAR	s. (a)
DESCRIPTION OF SO	CHOOL.	YEARS.	Schools.	TEACHERS.	Males.	Females.	Total.
	ſ	1906	590	882	60,573	13,860	74,433
Public	{	1907	624	953	61,714	14,546	76,260
	l	1908	652	1,006	54,960	12,709	67,669
	ſ	1906	1,631) (112,132	50,799	162,931
State-aided	{	1907	1,680	Not stated.	112,840	53,394	166,234
	l	1908	1,782	J	119,517	60,412	179,929
	ſ	1906	1,785	1,907	24,922	6,405	31,327
Private	{	1907	1,758	1,874	26,093	7,576	33,669
	(1908	1,549	1,648	20,067	6,113	26,180

⁽a) It is not stated in the original returns whether the figures given represent the number of scholars "on the rolls" or "in average attendance."

No. 5.—Number of Persons Apprehended, or Summoned, Convicted, and Acquitted in each of the Years 1906, 1907, and 1908.

						•	
NUMBER OF PERSONS APPREHENT	DED OR S	UMMONED	•••	•••	•••	(1906 1907 1908	90,325 87,966 84,459
			Number (or Persons (CONVICTED.		Number of
	YEARS.	For Cattle Stealing.	For Offences against Property.	For Offences against the Person.	For other Offences.	Total.	PERSONS ACQUITTED OR DISCHARGED
(1906	1,063	5,792	4,234	20,518	31,607	34,060
In Police Magistrates' Courts	1907	528	4,970	3,569	21,857	30,924	32,918
Į	1908	303	4,914	3,563	23,174	31,954	32,531
١	1906	_	_	ľ – .	14,059(a)	14,050	8,102
In Municipal Magistrates' Courts	1907	_		-	16,200(a)	16,200	5,310
	1908		_	_	13,642 (a)	13,642	3,732
ſ	1906	40	564	603	136	1,343	1,092
In Superior Courts	1907	57	704	573	153	1,487	1,170
l	1908	53	678	656	99	1,486	1,032

Note.—This statement is exclusive of cases dealt with under the Village Communities' Ordinauce.

(a) Mostly charges of vagrancy, cruelty to animals, nuisances, and offences against the police.

C 7

No. 6.—Total Gross Amount of the Public Revenue and Expenditure in each of the Years 1906, 1907, and 1908.

	-	1906.	1907.	1908.
REVENUE	Rupees.	35,030,661	36,573,825	35,572,849
HEVENUE .	"}£	2,335,377	2,438,255	2,371,523
Expenditure (a	Rupees.	32,644,215	32,591,522	35,032,055
DAFERDITORE	Ĵ£	2,176,281	2,172,768	2,335,470

Note.—Conversions into £ sterling have been made at the rate of 1s. 4d. per rupee.

(a) Inclusive of sums paid into the Sinking Fund, but exclusive of sums chargeable to Loan Funds. See the next Table.

No. 7.—Gross Amount of the various Branches of the Public Revenue and Expenditure during the Year 1908.

		1 cm 1300.			
	ROSS OUNT.	BRANCHES OF EXPENDITURE			Gross Amount.
Customs: Ru	ipees.				Rupees.
· Import Duties 8.	794,601	Governor and Secretariat	•••		529,164
Export Duties (on Arrack, Horns, and)	01 107	Treasury and Audit Office		•••	181,276
Chanks) (a) (61,487	Civil Service	•••	•••	824,538
Royalty on Plumbago exported Royalty on Elephants exported	129,096	Customs Department	•••	•••	163,211
Royalty on Elephants exported	1,000	Port and Marine Department	•••	•••	526,165
Other Customs receipts	6,929	Defence:			•
Port, Harbour, Wharf, Warehouse, and other to	186,626	Contribution to Imperial Government	at	•••	1,687,500
1 Ducs		Volunteers	•••	•••	264,255
Tolls (roads, bridges, ferries, and canals)	484,268	Other	•••	•••	27,243
Excise:	- 1	Police Department	•••	•••	1,118,963
Salt 1,	760,552	Prisons Department	•••	•••	568,583
	073,547	Provincial Administration	•••	•••	1,046,417
Licenses	59,808	Legal Departments	•••	•••	1,167,206
Stamps and Judicial Revenue (including Com-)	723,578	Medical Department	•••	₩ }	2,178,185
position duty on bank cheques)	,	Hospitals and Dispensaries Education	•••	∫	
Post Office:		Education	•••	•••	1,342,903
	957,317	Ecclesiastical	•••	•••	3,410
Commission on Money and Postal Orders	109,936	Survey Department Archaeological Commissioner	•••	•••	997,200
	14,207	Archaeological Commissioner	•••	•••	66,575
Other	41,355	Museum and Botanic Gardens	•••	•••	190,573
	257,031	Agriculture, Board of	•••	•••	30,000
Telephone Receipts	36,350	Forest Department	•••	•••	250,452
Police Rates (including Assessed Taxes for Police	184,698	Settlement Officer (Waste Lands Ordin			157,032
within Municipalities)	204,658		•••	•••	1,611,033
		Railway Department: Establishment			F CO4 010
Land Sales (including premia on leases) 1,0 Land Revenue :	024,131	Annually Recurrent Expenditure	•••	•••	5,694,819
Rents:	ł	Extraordinary Expenditure	•••	•••	109,696 1,978,084
	68,099	Ouerentine	•••	•••	82,635
	64,488	Quarantine Immigration Department	•••		76,322
	291,248	Irrigation Department:	•••	•••	10,022
	47,935	Establishment	•••		322,467
Reimbursements, Fees, &c. :	.,,,,,,,,,,	Annually Recurrent Expenditure		•••	197,269
Medical Aid dues:	- 1			•••	166,452
Export duties (a) 1	66,463	Public Works Department:	•••	•••	100,202
	07,352	77	•••	•••	665,546
Dispensary collections and hospital receipts 1	12,294	Annual Ordinary Expenditure		•••	2,420,404
	16,099	Extraordinary (see also below)		•••	1,947,042
Survey Fees		Government Stores		•••	73,612
Water Supply (Colombo) 1	00,000	Pensions		•••	1,608,539
School receipts (fees, books, &c,)	69,264	Charges on account of Public Debt		••	3,667,166
Irrigation Works, Recoveries on	71,746	Exchange		•••	85,262
Other 1	57,615	Miscellaneous		•••	1,054,856
Railway Receipts 10,9	17,930			_	
Pearl Fishery 3	10,000		(Rupee	es :	35,032,055
Interest on Investments, Bank Balances, &c 7	49,800	TOTAL	{		
Unclaimed Goods	25,906		(£		2,835,470
Profit on New Coins 1	01,855				
Miscellaneous	71,400	PUBLIC WORKS EXTRAORDINARY	(Rupe	es	2,790,985
	- 1	(Chargeable to Loan Funds)	.		
	}	(aming the mount of dring)	(£.,	••	186,066
/ D OF B	70.010		, D		07.000.015
	72,849	Crawn Bonar	Rupe	eB :	37,823,040
TOTAL	71,523	GRAND TOTAL	<u>ا</u> ع		0 501 700
(* 2 ₁ 3	11,020		(*	•	2,521,536

Note.—Conversions into £ sterling have been made at the rate of 1s. 4d. per rupee.

(a) The revenues from Export Duties on Cinchona Bark, Cocoa and Coffee, and part of the revenue from Export Duties on Tea are included under "Medical Aid." The remainder of the export duties on Tea, imposed for the purpose of increasing its consumption in foreign lands, is carried to a special Tea Fund. For the tatal amount of export duties collected on all articles by the Customs authorities, see Table No. 17, p. 92.

No. 8.—Amount of Public Debt incurred for various Purposes Outstandl. 9 on 31st December 1906, 1907, and 1908, with the various Rates of Interest payable thereon.

PURPOSE OF LOAN.		RATES OF	Amount of Public Debt Outstanding.			
TORIOSE OF MORA,	!	Interest.	1906.	1907.	1908.	
STERLING LOANS.	(3191.	£ 56,534	£ 44,971	£ 33,003	
Improvement of Harbour of Colombo	{	48/8	356,400	348,200	340,500	
Colombo Waterworks		31°/° 4°/° 4°/° 3°/°	296,500 1,078,900	293,700 1,065,700	290,700 1,052,200	
Public Works (improving Colombo Harbour, constructin Irrigation and other Public Works)	g railways,	3% 3%	450,000 2,400,000	450,000 2,400,000	450,000 2,400,000	
Total	£		4,638,334	4,602,571	4,566,403	
LOCAL CURRENCY LOANS.						
Irrigation Works (Loan from Savings Bank) Railways and other Public Works		4½°/° 4°/°	Rupees. 144,079 3,000,000	Rupees. 125,562 3,000,000	Rupees. 111,087 3,000,000	
TOTAL	(Rupees	_	3,144,079 209,605	3,125,562 208,371	3,111,087 207,406	
GRAND TOTAL	£		4,847,939	4,810,942	4,773,809	

No. 9.—Number and Tonnage of British and Foreign Vessels Entered and Cleared in each of the Years 1906, 1907, and 1908.

					ENTERED.						CLEARED.						
YEA	ARS	5.	Br	ITISH.	Fo	REIGN.	T	OTAL.	BR	itish.	Fo	BEIGN.	To	TAI.			
			Vessels.	Tons.	Vessels.	Tons.	Vessels.	Tons.	Vessels.	Tons.	Vessels.	Tons.	Vessels.	Tons.			
1906			3,195	4,775,253	699	1,922,076	3,894	6,697,329	3,179	4,674,226	697	1.928,101	3,876	6,602,327			
1907			8,087 2,789	4,654,686 4,760,099	749 744	2,002,637 2,171,494	3,836 3,533	6,657,323 6,931,593	3,087 2,796	4,664,207 4,789,031	728 730	1,981,410 2,156,517		6,645,617 6,945,548			
													;				

No. 10.—Number and Tonnage of Vessels of Each Nation Entered and Cleared, with Cargoes and in Ballast, during the Year 1908.

NATIONALITY			ENT	ERED.			CLEARED.						
OF	WITH CARGOES.		IN BALLAST.		То	Total.		CARGOES.	In B.	ALLAST.	To	OTAL.	
Vessels.	Vessels.	Tons.	Vessels.	Tons.	Vessels.	Tons.	Vessels.	Tons.	Vessols.	Tons.	Vessols.	Tons.	
British :													
United Kingdom	1,132	3,242,589	531	1,415,858	1,663	4,658,447	872	2,532,288	781	2,155,374	1,653	1,687,66	
Colonial	940	79,904	185	11,362	1,125	91,266	526	44,287	617	40,787	1,148	85,07	
Russian	9	25,862	45	115,676	54	141,538	49	129,868	5	11,670	54	141,53	
Swedish	3	7,074	4	9,121	7	16,195	6	14,072	1	2,123	7 1	16,19	
Norwegian	17	18,844	-		17	18,841			17	13,344	17	13,34	
Danish	. 9	21,361	5	17,585	14	38,896	13	87,077	1	1,819	14	88,89	
German Dutch	154	616,355	49	188,596	203	804,951	157	641,857	44	157,843	201	799,70	
Dan ale	78	12,275	4 80	12,107	11	24,382	1 1	1,087	10 61	23,295 210,758	103	24,38 509,56	
Cuantal.	70	240,411 16,717	18	269,286 44,654	153 25	509,647 61,371	92 18	298,809 45,065	01	16,306	25	61,37	
Italian	1	10,869	3	8,513	20	19,382	10	11,231	9	8,151	7	19,38	
Austro-Hungarian	44	142,469	7	24,532	51	167,001	34	117,556	16	46,105	50	163,66	
Maldivian	90	9,826	4	461	94	10,287	36	4,294	55	5,596	91	9,89	
Japanese ·	94	322,399	15	52,487	109	374,886	98	841,822	ii	33,064	109	374,88	
TOTAL	2,583	4,761,455	950	2,170,138	3,533	6,931,593	1,906	4,219,313	1,629	2,726,285	8,585	6,945,54	

Notes.—Certain discrepancies exist between the Country and Nationality tables of shipping in the original returns, in regard to the number and tonnage of British and Foreign vessels entered and to the tonnage of such vessels cleared during 1908.

The nationalities of the sailing and steam vessels cannot be separately stated, but the total tonnage of Sailing vessels entered and cleared was 196,517 tons, and of Steam vessels, 13,680,624 tons, in 1908.

16189

No. 11.—Number and Tonnage of British and Foreign Vessels Entered and Cleared from and to Each Country, with Cargoes and in Ballast, during the Year 1908.

0	69	WITH C	ARGOES.			In Ba	LLAST.		WITH	CARGOES A	AND IN B	ALLAST.
COUNTRIES FROM AND TO WHICH ENTERED OR CLEARED.	BRI	TISH.	Fon	EIGN.	Bri	тівн.	For	EIGN.	Bri	тівн.	For	EIGN,
OR CHEARED.	Vessels.	Tons.	Vessels.	Tons.	Vessels.	Tons.	Vessels.	Tons.	Vessels.	Tons.	Vessels.	Tons.
		la				ENTI	ERED.					
** **	150	*00 F0C	34	125,892	95	356,873	13	44,140	274	937,669	47	170,03
United Kingdom	179	580,796	24	120,052	30	330,013		11,110	211	337,003	•	,
British Posses- sions: Cape of Good Hope	5	12,403	_	_	2	3,504	-	_	7	15,907		·-
Natal	6	8,142	_		10	14,447	_	_	16	22,589	-	_
South Africa (a)	2	3,447	-	_	10	22,368	_	_	12	25,815	-	-
Zanzibar	_	_	-	_	3	7,979	-	_	3	7,979	_	_
Mauritius	5	11,001	-		14	36,278	-		19	47,279	-	_
Aden	1	3,085	1	5,133	1	2,305	-		2	5,390	I	5,1
India	1,716	2,200,257	81	241,621	508	736,585	25	68,117	2,224	2,936,842	106	309,7
Maldive Islands	_	_	95	10,212	-	_	4	461	-	-	99	10,6
Straits Settle- ments.	7	24,580	20	50,440	19	69,072	s	21,768	26	93,652	28	72,2
Hong Kong	52	210,223	84	278,673	22	79,229	66	241,043	74	289,452	150	519,7
Commonwealth of Australia.	57	226,829	19	86,434	12	43,984	18	55,927	69	270,813	37	142,3
ForeignCountries:	2	6,379	4	10,739	2	4,573	28	74,829	4	10,952	32	85,5
Denmark	_	_	_	_	_		4	10,968	_	-	4	10,9
Germany	2 ·	7,087	51	236,919	_	_	6	22,852	2	7,087	57	259,7
Holland		-	_	_	-		3	9,235	-	-	3.	9,2
Dutch Posses-	9	29,503	_		9	29,641	5	16,493	18	59,144	5	16,4
Belgium	-	_	15	49,312	_		1	2,489	-	-	16	51,8
France		_	36	124,965	-		26	96,169	-	-	62	221,1
French Posses- sions.	26	1,925	1	4,561	Ď	7,867	2	8,517	31	9,792	3	13,0
Spain	-		_	_	-		10	25,195	-	-	10	25,1
Italy	_		2	5,670	-	_	1	2,846	-	-	3	8,5
Austria - Hun - gary.	. –	-	11	36,586	_	_	_	-	-	_	11	36,5
Egypt	3	2,474	_	_	1	3,420	2	5,280	2	5,894	2	5,2
Siam	1	\$60	11	8,271	1	694	-	_	2	1,554	1:	8,2
Japan	-		37	127,639	-	_	6	22,869	-	-	13	150,5
America (a)	-		4	18,798	4	12,289	-	_	4	12,289	4	18,7
Philippine Is- lands (Manila)	_		6	15,649			4	9,832			10	25,4
TOTALS OF BRITISH AND OF FOREIGN	2,071	3,328,991	512	1,432,464	718	1,431,108	232	789,030	2,789	4,760,099	744	2,171,4
(VESSELS		:	2,588				950			;	3,583	
TOTAL TONS			1,455			2,17	0,138		1		1,598	

⁽a) So described in the original Returns.

11

CEYLON. 81

No. 11.-Number and Tonnage of British and Foreign Vessels Entered and Cleared from and to EACH COUNTRY, with CARGOES and in BALLAST, during the Year 1908-continued.

		WITH C	ARGORS.			In Ba	LLAST.		With	OARGOES .	AND IN B	ALLAST.
COUNTRIES FROM AND TO WHICH ENTERED OR CLEARED.	Bri	тівн.	For	EIGN.	Bri	TISH.	For	eign,	Вы	тібн.	For	EIGN.
OR OLLAND.	Vessels.	Tons.	Vessels.	Tons.	Vessels.	Tons.	Vessels.	Tons.	Vessels.	Tons	Vessels.	Tons.
						CLEA	ARED.					
United Kingdom	309	1,099,438	32	119,724	62	215,464	1	3,713	371	1,314,902	33	123,437
British Posses- sions: Cape of Good	16	21,357		_	1	902		_	17	22,259	_	_
Hope. Mauritius	5	13,312	_	_	7	20,159	_	_	12	33,471	_	_
India	886	948,277	53	152,076	1,258	1,744,365	63	162,707	2,144	2,692,642	116	314,783
Maldive Islands	_	_	41	4,700	_	_	57	5,834	_	_	98	10,534
Straits Settle-	5	16,110	7	26,963	6	16,255	6	13,484	11	32,365	13	40,447
ments. Hong Kong	34	132,185	43	156,207	25	96,117	28	97,876	59	228,302	71	254,083
Commonwealth of Australia.	56	219,485	26	107,326	4	9,104	_	_	60	228,589	26	107,326
ForeignCountries: Russia	_	_	44	118,359	l	1,690	4	10,709	1	1,690	48	129,068
Denmark	3	6,896	7	21,965	-	-	_	_	3	6,896	7	21,965
Germany	5	14,532	86	333,660	2	8,460	15	55,841	7	22,992	101	389,501
Holland	-		-		2	11,675	1	2,872	2	11,675	1	2,872
Dutch Posses- sions.	3	7,867	1	1,087	5	16,625	6	11,833	8	24,492	7	12,920
France	-	_	41	139,641	6	21,116	25	80,849	6	21,116	66	220,490
French Posses- sions.	42	3,683	1	3,266	7	4,547	5	17,970	49	8,230	6	21,236
Delagoa Bay		-	-	-	1	2,294	_		1	2,294	_	_
Spain	_	-	12	30,908	-	-	-	-	_	-	12	30,908
Italy		-	4	10,193	-	-	_		_	_	4	10,193
Austria - H u n- gary.	_	-	22	74,960	-	_	2	6,709	-	_	24	81,669
Egypt	3	11,291	-	_	10	27,448	1	3,044	13	38,739	1	3,044
Borneo		-	-		-	-	i	1,235	_	-	1	1,235
Shanghai	2	7,301	-		-	-	-	_	2	7,301	_	_
Japan,.	4	9,476	69	265,135	1	3,420	8	31,516	5	12,896	77	296,651
America (a)	19	55,177	16	57,275	2	5,521	_		21	60,698	16	57,275
Pacific Ports (a)	2	11,601		-	-	-	-	_	2	11,601	_	-
Philippine Is- lands (Manila)	1	2,923	6	14,957	1	2,958	5	11,923	2	5,881	11	26,880
BRITISH AND OF FOREIGN	1,395	2,580,911	511	1,638,402	1,401	2,208,120	228	518,115	2,796	4,789,031	739	2,156,517
TOTAL TONS		4,219	,906 .313			2,720	,629 i,285		٠	6,945	,535 ,548	~

(a) So described in the original Returns.

No. 12.-Number and Tonnage of Vessels Entered and Cleared at each Port, with Cargoes and in Ballast, during the Year 1908.

			ENT	ered.					OLE.	ARED.		
Ports.	With (Cargoes.	In B	allast.	To	tal.	With (Cargoes.	In B	allast.	To	otal.
	Vessels.	Tons.	Vessels.	Tons.	Vessels.	Tons.	Vessels.	Tons	Vessels.	Tons.	Vessels.	Tons.
Batticaloa	36	2,361	15	1,088	51	3,449	47	3,847	8	458	55	4,305
Beruwala	54	3,529	-	-	54	3,529	_	-	35	2,469	35	2,469
Colombo	1,862	4,461,807	754	2,065,479	2,616	6,527,286	1,423	3,912,346	1,179	2,631,279	2,602	6,543,625
Galle	111	255,672	56	97,608	167	353,280	131	279,505	36	73,775	167	353,280
Jaffna	20	2,744	2	276	22	3,020	17	2,006	19	1,248	36	3,254
Kankesanturai	32	7,324	_	_	32	7,324	4	3,485	2	446	6	3,931
Kayts	390	18,639	50	3,244	440	21,883	144	7,584	272	10,764	416	18,348
Mannar	1	29	17	130	18	159	13	688	18	258	31	943
Negombo	4	220		_	4	220	5	273	5	250	10	523
Pesalai	5	234	9	693	14	927	20	1,244	ō	257	25	1,501
Point Pedro	21	2,549	2	235	23	2,784	39	3,518	23	2,789	62	6,307
Trincomalee	32	4,788	41	890	73	5,678	28	1,849	_	_	28	1,849
Valluvettiturai	15	1,559	3	479	18	2,038	31	2,723	22	1,934	53	4,657
Other Ports		_	1	16	1	15	4	245	5	311	9	550
TOTAL	2,583	4,761,155	950	2,170,138	3,533	6,931,593	1,906	4,219,313	1,629	2,726,235	3,535	6,945,548

No. 13.—TOTAL VALUE of the IMPORTS and EXPORTS of MERCHANDISE, and of BULLION and SPECIE, in each of the Years 1906, 1907, and 1908.

				IMPORTS.			EXPORTS.	
	Years.		Merchandise.	Bullion and Specie. (a)	Total.	Merchandise.	Bullion and Specie. (c)	Total.
1906 1907		{ Rupees & } Rupees } { Rupees & } }	112,773,515 7,518,234 120,057,045 8,005,803 122,420,214 8,161,847	10,729,407 715,294 9,259,712 617,814 7,871,695 524,780	123,502,922 8,233,528 129,316,757 8,621,117 130,291,909 8,696,127	109,711,644 7,314,110 129,368,251 8,624,550 128,961,256 8,597,417	2,805,270 187,018 201,750 13,450 1,209,150 80,510	112,516,914 7,501,128 129,570,001 8,638,000 180,170,406 8,678,027

Note.—Conversions into & sterling have been made at the rate of 1s. 4d. per rupes.

(a) Excluding Bronze Specie imported to the value of Rs. 25,110 (£1,674) in 1907 and Rs. 30,000 (£2,000) in 1908. No Bronze Specie was imported in 1906.

(b) Excluding the value of bunker coal supplied to steamships.

(c) Excluding Bronze Specie exported to the value of Rs. 190 (£7) in 1908. No Bronze Specie was exported in 1906 and 1967.

No. 14.—Total Value of Imports and Exports (including Bullion and Specie) from and to each Country, distinguishing the Exports of Domestic and other Produce, during the Year 1908.

							Exports.	
Сопи	TRIES,				lmports. (a)	Produce of Ceylon.	Produce of other Countries.	Total.
United Kingdom					Rupees. 34,259,049	Rupees. 63,566,758	Rupees, 320,568	Rupees. 63,887,326
British Possessions:						00.110		00.112
Gibraltar Malta	•••	•••	•••		757 1,530	26,117 105,942	346	26,117 106,288
Cape of Good Hope Natal	•••	•••	•••		553	221,299	265 200	221,56 1 297,543
British East Africa (i	ncluding	z Zanzil	bar)		202,116 11,313	297,343 39,788	993	40,781
Mauritius	•••		•••		4,691	41,352	670	42,022
Aden British India	•••	•••	•••		8,631 61,013,211	13,659 5,660,650	1,043 2,221,281	14,702 7,881,931
Maldive Islands (Depe		of Ceyl	on)		2,033,153	50,269	127,404	177,673
Straits Settlements Hong Kong		•••	•••		9,921,808 1,788,984	566,747 125,743	80,480 9,429	647,227 135,172
British North Borneo		•••	•••		6,254	20	540	560
Commonwealth of Au New South Wales					746,610	3,823.241	14,791	3,838,032
Victoria	•••	•••			724,161	2,863,295	6,085	2,869,380
South Australia	•••	•••	•••	•••	855,992	521,564 945,756	375	521,939 247,128
Western Australia Tasmania					2,503,965 3,456	245,756 14,908	1,372	14,908
Queensland			•••		44,275	373,102	301	373,403
Dominion of New Zea	land	•••	•••		19,510 4,697	1,977,777	7,937	1,985,714
Dominion of Canada	•••	•••	•••	•••	2,507	3,394,856	590	3,395,446
Newfoundland British West Indies	•••	•••	•••	•••	 114	71,665 5,441	1,052	71,665 6,493
Other British Possessi			not st		19,277	51,819	38,690	90,509
Total Br	ітізн Р	ossessi	aroı		79,917,565	20,492,353	2,513,844	23,006,197
Total Br	јтівн Е	MPIRE	•••		114,176,614	84,059,111	2,834,412	86,893,523
Foreign Countries :					14.500	# poo our	1 021	7 901 567
Kussia in Europe in Asia	•••	•••	•••	•••	16,762 721,149	7,300,216 2,769,042	1,351 480	7,301,567 2,769,522
Sweden	•••	•••		•••	259,141	107,186	400	107,586
Norway Denmark	•••	•••	•••		16,297 4,601	18,250 1,152,591	505	18,755 1,152,591
Germany	•••	•••	•••		2,826,372	8,171,275	18,480	8,189,755
Holland Dutch Possessions	•••	•••	•••	•••	1,095,520 1,165,236	702,842 5,305	200 29,266	703,042 34,571
Belgium	•••	•••	•••	•••	647,553	4,357,082	3,509	4,360,591
France French Possessions :	•••	•••	•••	•••	860,910	696,051	10,800	706,851
Madagascar	•••		•••		_	14,991		14,991
Cochin-Ohina		•••	• • • •	•••	1,426	452	300 250	752 2.756
Portugal Mozambique	•••	•••	•••	•••	16,085	2,506 40,497	- 200	2,756 40,497
Spain	•••				32,047	384,310		384,310
Switzerland Italy	•••	•••	•••	•••	484,761 424,121	34,908 415,846	1,473	34,958 417,319
Austria-Hungary	•••	•••	•••	•••	1,120,634	2,151,856	2,170	2,153,526
Greece Roumanie	•••	•••	•••	•••	913	337 7,804	=	337 7,804
Turkey in Europe	•••	•••	•••		858	4,071		4,071
, in Asia	•••	•••	•••	•••	448	184,225	6,294	184,266 417,633
Egypt India (excluding Brit	ish Poss	essions)	•••	29,369 1,275,041	411,339 131,477	6,889	138,366
Arabia	•••	•••	•••	•••	-	2,413		2,413
Persia China	•••	•••	•••	•••	— 166,758	26,375 3,025,675	30 4,568	26,405 3,030,243
Japan	***	•••	•••		1,818,653	81,943	143,627	225,570
Siam Borneo (excluding Br	itish No	rth Bo	 Coerr	•••	1,604,954 893,782	71 205	180	251 205
Philippine Islands	***		•••	•••	14,700	113,412	649	114,061
United States Central America	•••	•••	•••	•••	1,097,518	10,450,905 1,059	85,169 123	10,536,074 1,182
South America	:::		•••		119,691	12,775	294	13,069
Other Foreign Count				ated)		177,948	3,050	180,998
Total Fo	KEIGN C	OUNTR		•••	16,115,295	42,956,735	320,148	48,276,888
To	TAL .		٠{	apees .	180,291,909	127,015,846	3,154,560	180,170,406
			(£		8,686,127	8,467,723	210,304	8,678,027

Note.—Conversions into £ sterling have been made at the rate of 1s. id, per rupee.

⁽a) The Imports are classified according to 'Countries of Production.'
(b) Excluding the value of bunker coal supplied to steamships.

No. 15.—QUANTITIES and VALUE of PRINCIPAL ARTICLES (including BULLION and SPECIE) IMPORTED from VARIOUS COUNTRIES OF PRODUCTION during the Year 1908.

IMPORTED from	n VARIOUS	COUNTRIES	OF PRODUCTION during	the lear 150	· ·
ARTICLES, AND COUNTRIES OF PRODUCTION.	Quantities.	Value.	ARTICLES, AND COUNTRIES OF PRODUCTION.	Quantities.	Value.
Ammunition and Explosives: United Kingdom Hong Kong British India		Rupees. 217,656 53,684 214	Bricks and Tiles: United Kingdom British India Foreign Countries	=	Rupecs. 92,747 147,650 4,055
Germany Other Foreign Countries		69,769 9,693	Total Butter, Frozen or Tinned:	Lbs.	244,452
Total Apparel (ready-made): United Kingdom British India	 _	281,175 40,369	United Kingdom British India Commonwealth of Aus-	3,169 140,200	3,21 4 98,751
Other British Possessions Germany Japan Other Foreign Countries	_ _ _	5,578 107,985 130,483 13,401	tralia: Victoria New South Wales Queensland France	84,296 38,435 6,976 11,036 720	74,444 34,280 5,659 9,771 258
Total		578,991	Other Foreign Countries Total	284,832	226,377
Arms (guns, rifles, pistols and revolvers): United Kingdom British Possessions United States Other Foreign Countries		66,196 1,025 14,106 13,873	Casks and Shooks: United Kingdom British India Straits Settlements Austria-Hungary Other Foreign Countries	No. 10,328 9,793 186 1,389 1,763	107,807 114,982 1,860 41,310 28,093
Total Bacon and Hams :	——————————————————————————————————————	95,200	Total	23,459	294,052
United Kingdom British Possessions Foreign Countries	Cwts. 2,616 5 34	181,876 518 2,113	Cement: United Kingdom	Civits. 354,656 34,269 13,272	495,476 65,262 28,576
Total Beer and Ale :	2,655	184,507	Other Foreign Countries Total	4,023	7,346 591,660
In the Wood: United Kingdom Germany	Gallons. 78,374 22	88,956 66	Coal (including bunker coal): United Kingdom British India	Tons. 266,539 431,294	5,949,320 6,478,994
Total In the Bettle: United Kingdom Commonwealth of Australia Germany	78,396 Gallons. 32,570 119 45,162	89,022 80,708 292 99,532	Natal	11,911 25,754 2,474 9 15,398	198,621 504,962 49,489 258 210,535
Other Foreign Countries	1,641	2,980	Total	753,379	13,392,170
Total TOTAL OF BEER AND ALE	79,492 Gallons. 157,888	183,512 272,534	Coffee, Mixed and Un- mixed: United Kingdom British India	Lbs. 5,574 1,623,397	3,911 616,925
Bisquits: United Kingdom Commonwealth of Aus-	Lbs. 783,826 25,742	303,924 20,369	Java South America Total	1,181 447,630 2,077,782	1,950 97,955 720,741
tralia : Victoria { Other British Possessions Germany Other Foreign Countries	5,687 81,389 2,880	883 20,580 187	Cotton: Raw: United Kingdom British India	Cwts. 504 11,755	17,856 907,745
Total	899,524	845,933	Total	12,259	325,101
Books, Printed: United Kingdom British India Other British Possessions Foreign Countries		168,858 51,303 930 3,549	Yarn, Twist, and Thread: United Kingdom British India Bolgium Other Foreign Countries	<u>-</u>	213,102 244,317 19,415 17,096
Total		224,640	Total		493,930
Boots and Shoes: United Kingdom British India Other British Possessions Foreign Countries	Pairs, 57,993 4,610 110 1,812	186,747 17,412 295 4,627	Manufactures of (a): United Kingdom British India Other British Possessions Germany Holland	-	6,183,694 1,840,127 9,269 222,942 694,836
Total	64,525	209,081	Belgium Switzerland	=	127,418 56,276 35,719
Brassware : United Kingdom British India Other British Possessions Foreign Countries	Crots. 871 606 —	92,829 73,678 295 2,236	Austria-Hungary India, Foreign Japan United States Other Foreign Countries		35,719 17,802 21,994 39,158 171,704 5,260
Total	1,489	168,938	Total		9,370,104
ŧ	1		J)	Į.	1

⁽a) Includes Piece Goods, Muslin, Lace and Net.



No. 15.—QUANTITIES and VALUE of PRINCIPAL ARTICLES (including BULLION and SPECIE) IMPORTED from VARIOUS COUNTRIES of PRODUCTION during the Year 1908—continued.

ARTICLES, AND COUNTRIES OF PRODUCTION.	Quantities.	Value.	ARTICLES, AND COUNTRIES OF PRODUCTION.	Quantities.	Value.
Curry Stuffs :	Civts.	Rupees.	Flour, Wheat:	Cwts.	Rupces.
Chillies: Straits Settlements British India	113 64,567 17	3,920 804,459 184	United Kingdom British India Commonwealth of Australia	99,305	902,758
Foreign Countries Total	64,697	808,568	Victoria South Australia	15,982 24,300	151,410 218,238
Coriander, Cummin, Fennel, and Mathe Seeds: British India	Cwts. 49,086	530,835	Western Australia New South Wales Other British Possessions Foreign Countries	6,238 64 2 95	59,262 609 27 964
India, Foreign Total	49,093	530,939	Total	145,986	1,333,274
Tamarind, Turmeric, and	=======================================		Fruit, Preserved: United Kingdom British India	=	91,685 83,492
Garlic: British India Maldive Islands	Civts. 46,898 26	297,316 296	Commonwealth of Aus- tralia Straits Settlements		31,757 666
Straits Settlements Hong Kong	2,163 4,034	24,301 31,595	France China	-	6,985 7,906
Foreign Countries	422	2,023	United States Other Foreign Countries	_	8,778 3,204
Total	53,543	355,521	Total		234,473
Druggists' Stores: United Kingdom British India Other British Possessions Gormany	 	504,747 63,199 8,246 25,094	Ghee: British India Maldive Islands China	Civits. 2,760 8	110,421 359 2
United States France	_	37,171 10,651	Total	2,768	110,782
Other Foreign Countries Total		4,378 653,486	Glass and Glassware : United Kingdom		175,404 1,718
Earthen and Chinaware: United Kingdom		353,331	British Possessions Germany Belgium Austria-Hungary		50,153 50,687 19,863
British India Other British Possessions Germany	=	36,555 939 48,517	Other Foreign Countries Total		15,665 313,485
Holland Belgium India, Foreign	=	39,645 23,869 14,401 12,714	Grain and Pulse: Beans and Peas: United Kingdom	Cwts. 130	1,610
Other Foreign Countries Total		523,971	British India Hong Kong Straits Settlements	61,792 102,138 7,158	437,702 626,676 49,980
Fanoy Goods: United Kingdom		203,765	Maldive Islands China Other Foreign Countries	7,274 150	48,392 974
British India Other British Possessions Germany	=	45,835 9,797 29,094	Total	178,642	1,165,280
France Austria-Hungary Japan Other Foreign Countries	=	16,554 12,669 52,352 13,869	Gram: British India Other British Possessions Foreign Countries	Cwts. 72,474 659 \$29	364,998 3,872 4,078
Total		888,985	Totai	73,962	372,448
Fibre, Palmyrah : British India	Civts. 922	11,484	Paddy: British India Straits Settlements	Cwts. 378,612 651 2	1,855,102 8,630
Fire-arms (see under "Arms").			Foreign Countries Total	379,265	1,358,739
Fish: Cured and Salted: United Kingdom British India	Civits. 16 196,611	506 1,571,891	Rice: British India Straits Sottlements Maldive Islands	Cuts, 4,575,638 1,097,742 6,516	29,973,549 8,494,573 41,692 9
Other British Possessions India, Foreign China	486 8,548 1	5,580 68,396 95	Hong Kong India, Foreign China Siam	158,952 667 45,278	1,000,693 6,509 335,200
Total	205,662	1,646,418	Total	5,879,694	89,852,125
Maldive: British India Maldive Islands Other British Posscasions	Cwts. 1,274 68,212 253	37,065 1,978,141 7,366	Gunny Bags: United Kingdom British India Straits Settlements Ferries Countries	-	287,243 3,440
Total	69,789	2,022,572	Foreign Countries		375

No. 15.—QUANTITIES and VALUE of PRINCIPAL ARTICLES (including Bullion and Specie) Imported from various Countries of Production during the Year 1908—continued.

ARTICLES, AND COUNTRIES OF PEODUCTION.	Quantities.	Value.	ARTICLES, AND COUNTRIES OF PRODUCTION.	Quantities.	Value,
Haberdashery:		Rupees.	Lamps:		Rupces.
United Kingdom		672,549	United Kingdom	- [78,68:2
British India Straits Settlements	_	496,992 15,485	British India Germany		3,998 22,588
Other British Possessions	_	7,827	Germany Austria-Hungary	_	24,264
Germany	_	114,242	Other Foreign Countries	-	12,216
France	-	13.592	0		141.748
Austria-Hungary Egypt	_	15,011 8,967	Total		141,748
China	_	9,764	Lead (see also "Tea Lead"):	Cuts.	
Other Foreign Countries		11,355	United Kingdom	6,394	71,165
Total		1,365,784	Commonwealth of Aus-	1	
		.,,	tralia : New South Wales	8.C01	80,000
Hardware :			South Australia	59,015	590,000
United Kingdom		1,911,380	Belgium	600	8,385
British India		22,666		71.070	540.550
Oth British Possessions Germany	_	5,729 94,487	Total	74,010	749,550
Austria-Hungary	~~	55,566	Linen Piece Goods:	Yards.	60.050
United States	-	47,305	United Kingdom British Possessions	71,695 2,927	62,352 6,109
Other Fereign Countries	~	15,504	Foreign Countries	6,609	1,994
Totai		2,152,637	, and the second	21.001	<u>-</u>
1	_	2,202,004	Total	81,231	70,455
Hats and Bonnets:			Live Stock:	No.	
United Kingdom		135,060	Goats: British India	No. 65,369	348,447
British India		27,714	Horned Cattle:		010/211
Other British Possessions Foreign Countries		185 4,405	British India	19,833	401,222
Foreign Countries		4,303	Commonwealth of Aus-1	8	920
Total		167,364	tralia 🕻		320
1			Total	19,841	402,142
ron and Steel:			Horses:	No.	
Galvanized, other than Barbed Wire:	Crots.		United Kingdom	16	11,000
United Kingdom	60,900	689,927	British India	145	38,883
British Possessions	34	451	Commonwealth of Aus-		
Germany	2,420	25,316	tralia :	73	07 200
Other Foreign Countries	1,042	10,152	Victoria South Australia	73 23	35,532 4,600
Total	64,396	725,846	New South Wales	27	15,400
1.			Straits Settlements	1	1,000
Barbed Wire, Galvanized: United Kingdom	Outs,	80,011	Foreign Countries	12	4,800
Germany	8,182 5,909	52,204	Total	297	111,215
Belgium	2,790	23,958	Sheep:	No.	
United States	311	2,782	British India	26,582	147,421
Total	17,192	158,955	Machinery:		T
1:			Tea-preparing: United Kingdom		130 020
Hoop, Bar, Rod, and Angle: United Kingdom	Crets, 22,414	134,212	British India		419,038 1.860
British India	849	8,438	Germany		14,379
Sweden	2,271	17,576		<u>-</u>	
Germany	13,329	85,978	Total		435,277
Belgium	17,833	97,303	Oil-expressing:		
Austria-Hungary	726	7,746	United Kingdom Germany		6,190
Total	57,422	351,253	United States	_	18,910 5,637
Nails and Rivets:	Crots.		W-4-7		
United Kingdom	2,525	31,579	Total		30,737
British Iudia	13	303	Sewing Machines:		
Germany	6,237	55,131	United Kingdom	_	36,842
Belgium Other Foreign Countries	4,808 705	39,029 6.802	British Possessions Germany	- 1	373
}			Other Foreign Countries		18,983 4,116
Total	14,288	132,844			
Strel, Cast:	Civis.		Total		60,314
United Kingdom	52,371	286,225	Other Machinery:		000 050
Germany	12,988	60,836	United Kingdom British India		809,376 10,009
Belgium Other Foreign Countries	5,678 119	27,188 2,170	Commonwealth of Aus-		10,000
onici i orciga countries		2,170	tralia ;		
Total	71,156	376,419	Victoria Germany	_	270
fewellery:			United States		24,413 26,980
United Kingdom	_	70,447	Other Foreign Countries	_	3,036
	_	112,239		ļ	
British India			Total		874,084
British India Other British Possessions		4,607	j 2000		011,001
British India Other British Possessions Germany		24,649	Manures:		011,001
British India Other British Possessions			1	Cuts.	011,001

No. 15.—QUANTITIES and VALUE of PRINCIPAL ARTICLES (including BULLION and SPECIE) IMPORTED from VARIOUS COUNTRIES OF PRODUCTION during the Year 1908—continued.

ARTICLES, AND COUNTRIES OF PRODUCTION.	Quantities.	Value.	ARTICLES, AND COUNTRIES OF PRODUCTION.	Quantities.	Value.
Manures—continued. Other Kinds (including		Itupers.	Perfumery : United Kingdom	_	Rupees. 64,977
Chemical Manures): United Kingdom		270.150	British Possessions	_	7,649
British India	=	370,150 1,820,164	Germany Other Foreign Countries	=	35,620 13,178
Other British Possessions Germany	_	19,190 767,947	Total		121,424
Austria-Hungary	_	218,559	Poonac (other than for		
India, Foreign Other Foreign Countries	_	25,090 11,108	Manure) (a):	Cwts.	Ì
Total		3,232,208	Gingelly: India, British , Foreign	332,494 6,686	1,329,978 33,756
Matches:	**********		m1	339,180	1,363,754
United Kingdom British India	_	60 1	Potatoes:		
Sweden	_	204,391	United Kingdom	187	924
Austria-Hungary Other Foreign Countries	=	34,396 20,925	British India Commonwealth of Aus-	35,003	175,015
_			tralia }	471	2,895
Total		259,773	France	3,432 280	14,435 996
Milk, Preserved: United Kingdom		6,559	Italy	49,006	253,867
British Possessions	=	1,159	Total	88.379	448,132
Switzerland Other Foreign Countries	=	339,864 24,129	Railway Plant and		!
			Rolling Stock (in-		
Total Oil:	-	371,711	cluding Locomotives): United Kingdom Commonwealth of Aus-	_	603,492
Castor:	Cwts.		tralia : Western Australia		292,385
United Kingdom British India	94 4,965	5,141 99,302	British India		742
Foreign Countries	22	1,043	Foreign Countries		100
Total	5,081	105,486	Total Rubber :	Lbs.	896,719
Kerosine:	Gallons.		British India Straits Settlements	7,352 293,468	23,802 949,008
British India Russia in Asia	2,389 2,046,435	1,502 720,943	Total	300,820	972,810
India, Foreign Borneo. Foreign	486 1,658,137	303 584,736	Seeds of all kinds:		
United States	619,022	389,983	United Kingdom British India	_	18,494 437,930
Total	4,326,469	1,697,467	Straits Settlements	=	71,193
2000	1,020,200	1,001,101	Other British Possessions Foreign Countries	_	1,137 8,083
Liquid Fuel: Borneo, Foreign	Gallons. 1,939,359	193,935	Totai		536,837
Onions:	Civts.		Silk, Manufactures of :		150,000
British India	204,763	614,288	United Kingdom British India	_	159,928 36,452
Commonwealth of Aus-	49	333	Hong Kong Other British Possessions	_	22,210 136
Foreign Countries	29	132	Germany	_	16,984
Total	204,841	614,753	France Switzerland	_	66,633 19,859
			Japan	_	96,862
Opium : United Kingdom	Lbs.	3 400	Other Foreign Countries		12,528
British India	76 16,129	1,486 290,338	Total		431,592
Foreign Countries	162	2,392	Soap, Common and Toilet:		
Total	16,367	294,216	United Kingdom Commonwealth of Aus-	_	285,625
Painters' Colours :	Cicts.		tralia : Victoria		191 700
United Kingdom British India	10,212 89	183,147 3,353	Western Australia	=	121,703 33,854
Foreign Countries	286	13,484	Other British Possessions Germany	_	4,056 15,590
Total	10,587	199,984	Japan Other Foreign Countries	=	11,492 10,564
Paper, Printing and Writing (see also	*********		Total		482,884
"Stationery"):	1	[Spirits:		
United Kingdom British Possessions		336,589	Îtrandy:	Gallons.	,
Germany	_	1,912 50,818	United Kingdom Commonwealth of Aus-	1,177	11,671
Italy Austria-Hungary		20,755	tra:ia }	214	1,124
	_	24,202 5,096	France Other Foreign Countries	50,025 1,350	351,865 3,235
Other Foreign Countries Total					0,200

⁽a) Poonac is the so-called cake left after expressing the oil from the gingelly and other seeds.

No. 15.—QUANTITIES and VALUE of PRINCIPAL ARTICLES (including BULLION and SPECIE) IMPORTED from VARIOUS COUNTRIES OF PRODUCTION during the Year 1908—continued.

ARTIOLES, AND COUNTRIES OF PRODUCTION.	Quantities.	Value.	ARTICLES, AND COUNTRIES OF PRODUCTION.	Quantities.	Value.
Spirits—cont. Gin: United Kingdom Holland Other Foreign Countries	Gallons. 9,806 93,728 25	Rupees. 45,727 280,089 126	Textiles of mixed materials (see also "Cotton," "Linen" "Silk," and "Woollen Goods"). Piece Goods:	Yards.	Rupees.
- [325,942	United Kingdom British India Other British Possessions	158,941 518,534 961	208,403 230,517 1,432
Whiskey: United Kingdom Foreign Countries	Gallons. 89,769 29	571,537 196	Germany Holland India, Foreign Other Foreign Countries	15,905 33,058 221,706 23,253	11,478 10,284 62,470 15,417
Total	89,798		Total	972,358	540,001
Stationery (see also "Paper"): United Kingdom British Possessions Germany Italy Austria-Hungary United States Other Foreign Countries	= '	241,346 1,843 6,007 3,968 3,922 3,030 1,857	Other mixed textiles: United Kingdom British India Straits Settle: Ints Foreign Countries Total	= = =	30,835 13,713 232 9,314 54,094
		261,973	Tobacco: Cigars:	Lbs.	
Sugar: Candy and Refined: United Kingdom British India Straits Settlements Hong Kong Commonwealth of Aus-		46,442 130,832 16,742 959,645 24,473	United Kingdom British India Other British Possessions Germany Holland Egypt Philippine Islands Other Foreign Countries	162,891 5,546 62 1,444 5,628 2,469 4,964 1,049	383,515 11,289 380 6,609 20,188 12,312 12,891 8,072
tralia (Other British Possessions	882	9,270	Total	184,053	455,256
Germany Java Belgium Austria-Hungary China Other Foreign Countries Total	3,375 111,727 2,910 54,976 2,489 234 275,595	44,507 1,155,729 36,859 582,091 25,643 3,379 2,985,612	Other Tobacco (including Snuff): United Kingdom British India Other British Possessions United States Other Foreign Countries	Lbs. 38,297 39,261 2,991 59,606 2,121	61,375 30,592 3,268 47,964 2,439
Unrefined (exclusive of palm			Total	142,216	145,638
and jaggery): United Kingdom British India Zanzibar India, Foreign	Cwts. 7,962 63	87,587 3 877	Umbrellas: United Kingdom British India France Other Foreign Countries	Dozens. 37,309 62 1,084 286	(a) 527,178 745 21,854 3,560
Total	8,025	88,475	Total	38,741	(a) 563,337
Palm and Jaggery: British India Other British Possessions	Cwts. 21,934 5	109,672• 31	Watches and Clocks: United Kingdom British India Straits Settlements United States		35,707 35,680 14 29,636
Total	21,939	109,703	Other Foreign Countries		17,344
Tea: United Kingdom British Possessions Foreign Countries	$Lbs. \ 27 \ 271 \ 128$	18 162 147	Total Wines of all kinds:	Gallons.	118,381
Total	426	327	United Kingdom Commonwealth of Australia	6,747 3,163 182	8,690
Tea Chests: United Kingdom British India Japan Other Foreign Countries	No. 577,859 42,171 1,374,366 3,736	1,021,414 41,049 1,100,462 3,280	Gther British Possessions Germany France Portugal Spain Other Foreign Countries	1,505 31,484 1,929 8,388 1,165	1,128 13,206 179,052 15,394 24,219 9,584
Total	1,998,132	2,166,205	Total Wood and Timber:	54,568	318,038
Tea Lead: United Kingdom British India Germany	Cwts. 32,416 75 128	544,891 1,000 2,768	Wood aft Timber: Wrought: United Kingdom British Possessions Sweden Belgium Other Foreign Countries	_ _ _ _	1,661 1,458 30,538 11,374 6,982
Total	32,618	548,659	Total		52,018

⁽a) Including Rs. 148, the value of a quantity not stated.

EVI ON 90

No. 15.—QUANTITIES and VALUE of PRINCIPAL ARTICLES (including Bullion and Specie) Imported from various Countries of Production during the Year 1908—continued.

ARTICLES, AND COUNTRIES OF PRODUCTION.	Quantities.	Value.	ARTICLES, AND COUNTRIES OF PRODUCTION.	Quantities.	Value.	
Wood and Timber—cont. Unwrought: Teak: British India Java Siam	Tons. 1,940 100 5,331	Rupees. 212,160 5,225 554,979 772,364	Bullion and Specie: Bullion: Silver: United Kingdom British India Total	=	Rupres. 30,000 180 30,180	
Other Unwrought Timber: United Kingdom British North Borneo Other British Possessions Foreign Countries Total		26,993 6,254 9,793 4,611	Specie: Gold: United Kingdom Commonwealth of Australia Straits Settlements Total		1,680,000 2,100,000 240 3,780,240	
Woollens (including Berlin Wool and Carpets): United Kingdom British India Other British Possessions Germany Italy		256,883 142,013 202 75,755 34,084	Silver: United Kingdom British India Straits Settlements Total	_ _ _	250,000 3,796,200 15,075 4,061,275	
Other Foreign Countries Total		9,507 518,444	TOTAL VALUE OF ALL ARTICLES IMPORTED (INCLUDING BUL- LION AND SPECIE)	Rs. 130,231.909		

Note.—Conversions into £ sterling have been made at the rate of 1s. 4d. per rupee.

No. 16.—QUANTITIES and VALUE of PRINCIPAL ARTICLES of DOMESTIC PRODUCE EXPORTED to VARIOUS COUNTRIES during the Year 1908.

ARTICLES, AND COUNTRIES TO WHICH EXPORTED.	Quantities.	Value.	ARTICLES, AND COUNTRIES TO WHICH EXPORTED.	Quantities.	Value.
Areca Nuts: United Kingdom British India Maldive Islands Other British Possessions India, Foreign Other Foreign Countries	Cwts. 751 123,800 3,758 268 5,702 388	Rupcs. 11,026 2,050,314 36,910 2,570 77,470 4,370 2,182,660	Cinnamon: Plantation: United Kingdom Commonwealth of Aus- tralia Other British Possessions Germany Holland Belgium France Spain Italy	Cwts. 5,377 555 606 16,940 4,166 5,438 794 6,021 4,414	Rupecs. 258,956 26,730 29,184 815,830 200,153 261,894 38,239 289,971 212,578
Cardamoms: United Kingdom British India Other British Possessions Germany Denmark Turkey in Asia United States Other Foreign Countries	Civits. 1,896 2,936 54 627 189 226 76 195	205,946 343,311 6,829 72,687 21,541 19,871 13,234 21,560	Austria-Hungary United States Other Foreign Countries Total Wild: British Possessions India, Foreign Total Cocoa: United Kingdom Straits Settlements	969 5,652 3,449 54,271 Cwts. 20 1 21 21 Cwts. 43,018 2,435	46,667 267,384 166,105 2,613,691 67 3 70 1,890,210 106,998
Total Cinohona Bark: United Kingdom Foreign Countries	6,199 	704,979 8,277 1,229	Commonwealth of Australia Tralia Tralia Commonwealth of Australia Commonwealth Possessions Germany Commonwealth Commonweal	908 732 195 5,827 1,641 1,373 744 475 828 2,802 141	89,679 82,164 8,669 256,039 72,105 60,329 32,691 20,871 36,383 101,150 6,196
Total	158,445	9,506	Total	60,614	2,663,379

90 CEYLON.

No. 16.—QUANTITIES and VALUE of PRINCIPAL ARTICLES of DOMESTIC PRODUCE EXPORTED to VARIOUS COUNTRIES during the Year 1908—continued.

ARTICLES, AND COUNTRIES TO WHICH EXPORTED.	Quantities.	Value.	ARTICLES, AND COUNTRIES TO WHICH EXPORTED.	Quantities.	Value.
Cocoanuts: United Kingdom British Possessions Germany Holland Belgium	No. 12,035,800 235,106 3,111,730 1,668,349 1,320,690	Rupees. 638,941 11,996 162,315 90,616 75,616	Cotton: (a) United Kingdom Brutish Possessions Belgium Other Foreign Countries	Lbs. 127,851 35,644 42,874 28,653	Rupees. 35,484 2,747 11,463 6,242
Egypt Other Foreign Countries	2,453,067 199,111	118,943 13,681	Total	235,022	55,936
Total	21,023,853	1,112,108	Fibre : Coir (cocoanut fibre) :	Cwts.	
Cocoanut, Desiceated: United Kingdom Cape of Good Hope Commonwealth of Australia	Civts. 126,853 980 5,418	2,164,691 20,094 117,468	United Kingdom Cape of Good Hope Natal Commonwealth of Aus-	62,850 7,074 4,205 16,452	380,871 42,868 25,483 99,699
Dominion of New Zealand Dominion of Canada Other British Possessions Denmark Germany Holland Belgium	3,511 1,306 121 2,307 40,398 8,479 9,083	76,893 26,117 2,671 38,842 700,283 142,432 152,317	tralia Other British Possessions Germany Holland Belgium France United States Other Foreign Countries	1,866 26,727 4,370 34,738 5,314 4,488 5,090	11,307 161,966 26,482 210,512 32,202 27,197 30,847
France Spain	998 1,224 3,397 3,109 38,567	19,133 22,742 57,438 56,421 688,369	Total	173,174	1,049,434
Other Foreign Countries Total	701 246,452	13,392	Kitul (a species of palm- fibre): United Kingdom	Civits. 2,129	84,402
Coffee: Plantation: United Kingdom Commonwealth of Australia Other British Possessions Foreign Countries	Cwts. 786 261 114 60	45,195 15,007 6,555 3,450	Palmyrah (a species of palm- jibre): United Kingdom British Possessions Belgium	Cwts. 1,641 102 685	31,049 2,328 15,911
Total	1,221	70,207	Other Foreign Countries	947 	13,103
Liberian: United Kingdom British India	Cwt*. 73 35	1,533 735	Total	======	
Total	108	2,268	Horns: Deer, Sambur, Sc.: United Kingdom	Cwts. 1,156	59,219
Coir: Rope (made from coir): United Kingdom Straits Settlements Other British Possessions Foreign Countries	Cwts. 404 17,015 227 263	4,040 170,150 2,270 2,630	Oil: Citronella: United Kingdom Commonwealth of Aus-	Lbs. 644,178 74,514	443,604 77,297
Total	17,909	179,090	Other British Possessions Germany	8,945 54,046	7,203 37,940
Yarn: United Kingdom Commonwealth of Australia	Civts. 76,121 5,344	784,807 55,097	France United States Other Foreign Countries	14,941 589,247 9,608	9,011 456,038 12,558
Other British Possessions Germany Holland France United States	1,994 15,519 3,663 1,458 1,977 2,851	20,558 160,001 37,766 15,032 20,383 29,394	Total Cocoanut;	1,345,469	1,043,651
Other Foreign Countries Total	1,805	18,609	United Kingdom British India Straits Settlements Other British Possessions	327,146 34,764 1,798 1,352	6,084,915 646,611 33,443 25,147
Copra (Cocoanut Pulp): United Kingdom British Possessions Russia in Europe Denmark Gormany Belgium France Italy Austria-Hungary	Cwts. 32,291 496 176,567 92,185 227,967 106,166 13,594 10,000 89,484	377,405 5,347 1,942,486 1,036,404 2,590,791 1,223,947 154,970 121,400 902,893	Russia in Asia Swoden Germany Holland Belgium Italy Austria-Hungary India, Foreign United States Other Foreign Countries	2,795 3,219 15,670 6,501 37,610 1,130 65,833 977 155,488 1,165	51,987 59,874 291,462 102,319 637,686 21,018 1,038,493 18,172 2,892,076 21,669
Total	748,739	8,355,583	Total	644,348	11,984,872

⁽a) The figures are for kapok or tree cotton, and cotton for spinning.

No. 16.—QUANTITIES and VALUE of PRINCIPAL ARTICLES of DOMESTIC PRODUCE EXPORTED to VARIOUS COUNTRIES during the Year 1908—continued.

ARTICLES, AND COUNTRIES TO WHICH EXPORTED.	Quantities.	Value.	ARTICLES, AND COUNTRIES TO WHICH EXPORTED.	Quantities.	Value.
Plumbago: United Kingdom British India	Cwts. 159,796 583	Rupees. 2,476,838 9,036	Spirits, Arrack: India, British , Foreign	Gallons. 46,770 2,660	Rupces. 162,554 10,200
Commonwealth of Australia	3,425	53,088	Total	49,430	172,754
Russia in Europe Germany	2,007 110,936	31,108 1,719,508			
Holland Belgium France Japan United States	806 68,582 2,755 2,197 164,975	12,493 1,063,021 42,703 34,054 2,557,112	Tea: United Kingdom Gibraltar Malta	Lbs. 109,297,386 61,605 257,675	44,811.928 25,258 105,647
Other Foreign Countries	298	4,619	British East Africa (in-) cluding Zanzibar).	81,297	33,333
Total	516,360	8,003,580	Cape of Good Hope Natal	383,399 612,958	$\substack{157,193 \\ 251,313}$
			Other British Possessions in Africa.	99,829	40,930
Poonac of all kinds: (a) United Kingdom British India Denmark	Cwts. 251 22 2	885 137 10	Mauritius British India Straits Settlements Hong Kong Commonwealth of	93,671 1,920,801 471,976 273,099	38,405 787,529 193,511 111,971
Germany Belgium	166,819 136,619	685,114 529,195	Australia : New South Wales Victoria	8,863,775 6,140,989	3,634,148 2,517,805
Total	303,713	1,215,341	South Australia Western Australia	1,144,936 567,983 35,859	469,423 232,873 14,702
Rubber: Raw: United Kingdom British India	Cwts. 6,592	2,243,689 1,000	Tasmania Queensland Dominion of New Zealand , of Canada Newfoundland	\$21,510 4,493,202 8,047,730 174,793	336,819 1,842,212 3,299,569 71,665
Commonwealth of Aus- tralia	457 101	130,812 41,901	Other British Possessions Russia in Asia	35,198 6,626,964	14,431 2,717,055
Dominion of Canada Germany Belgium United States Other Foreign Countries	512 64 2,497 44	167,687 21,326 986,515 13,943	" in Europe Sweden Denmark Germany Belgiun	12,985,628 105,951 46,889 504,448 60,335	5,324,108 43,440 19,224 206,824 24,738
Total	10,238	3,606,873	France Mozambique Austria-Hungary	609,829 56,591 157,013	250,030 28,203 64,375
Shells: Chank: British India	No. 2,608,375	110,499	Turkey (Asiatic and European). Egypt Persia China Japan	314,583 488,336 64,329 7,344,623 30,697	128,979 200,218 26,375 3,011,295 12,586
Tortoise: United Kingdom	Lbs. 2,686 330	39,301	United States Other Foreign Countries	5,888,238 234,187	2,414,177 96,015
Belgium Total	0.010	4,120	Total	179,398,312(b)	73,553,307
Other: United Kingdom	Cwts.	20	Tobacco: Unmanufactured: British India	Lbs. 4,075,075	811,407
British Possessions France Other Foreign Countries	499	602 11,113 4,165	Wood and Timber, of all sorts: United Kingdom		47,446
Total	4,107	15,900	British India Other British Possessions Germany	-	141,470 2,800 17,316
Skins, Dressed: United Kingdom British India Straits Settlements Egypt Other Foreign Countries	5,090 228 1,326	225,554 200,935 2,780 71,875 35,022	France Bolgium	=	34,283 39,833 17,564 6,273 306,985
Total	10.105	536,166	TOTAL VALUE OF ALL ARTICLES OF DOMESTIC	1}	,015,846
		-	PRODUCE EXPORTED	() £8	,467,723

Note.—Conversions into £ sterling have been made at the rate of 1s. 4d. per rupce.

(a) Poonac is the so-called cake left after expressing the oil from the gingelly and other seeds.

(b) Of the total quantity of Ceylon tea exported, 5,551,850 lbs. were green,—the remainder being black tea.

No. 17.--RATES and AMOUNT OF CUSTOMS DUTIES LEVIED on PRINCIPAL DUTIABLE ARTICLES IMPORTED, and on all DUTIABLE ARTICLES EXPORTED, during the Year 1908.

D		RATES OF DUTY LEVIED DURING THE	, , , , , , , , , , , , , , , , , , ,
DUTIABLE AR	TICLES.	YEAR 1908.	AMOUNT RECEIVED.
Import Du	TIES.	Rs. cts. Guns, fowling pieces and rifles, single-barrelled, 5 Rs. each; double-barrolled, 10 Rs.	Rupees.
Arms and Ammunition		each. Gunpowder, fine, 25 cents per lb.; coarse, for blasting, 8 cents per lb. Pistols, single-barrelled, each, 2 Rs. 25 cents; double-barrelled and Revolvers, 4 Rs. 50 cents each. Shot, 75 cents per cwt. Dynamita, detonators and percussion caps, 20 per cent. ad val.	98,786
Beer, Ale, Porter, and all ot Liquors Cotton Manufactures : Piece Goods :	her Malt } per gallon	In wood, 13 cents; in bottle, 17 cents.	23,140
Grey Shirtings, Cambri Grey Domestics, Lon Sheetings, Teacloths Other	g Cloths, } "	On an assessed value of 55 cents per lb., 4 per cent. On an assessed value of 45 cents per lb., 4 per cent. 4 per cent.	
Thread, Yarn, and Twist: Grey Mule Twist, Nos. Turkey Red Yarn		On an assessed value of 15 cents per lb., 4 per cent. On an assessed value of 90 cents per lb., grey weight, 4 per cent. On a second ways of 55 cents now lb. grey	372,375
Other Colours	"•	On an assessed value of 55 cents per ib., grey weight, 4 per cent. (Ohillies, 1 R.; Coriander Seed, 60 cents; Cummin Seed, 1 R. 15 cents; Fennel Seed,	10: 00:
Curry Stuffs	per owt.	75 cents; Garlic and Turmerio, 65 cents; Mathe Seed, 55 cents; Tamarind, 25 cents; other. 5½ per cent. ad val.	
Earthenware and Chinaware Fish: Cured and Salted Maldive	per owt.	5½ per cent. 0 50 1 00	27,488 } 172,594
Grain and Pulse: Paddy Barley (solely for brewing	,,	0 33 •	3, 2 05,856
Other Haberdashery Hardware	ad val.	0 50 51 per cent. 51 ,	74,715 69,950
Oil, Kerosine Spirits of all kinds and Cord	per gallon	Brandy, Gin, Whiskey, Rum, Liqueurs, and Cordials, 6 Rs., and in proportion for any	1,056,463
Sugar: Candy and refined '	per owt.	greater or less strength (but not to be less than 5 Rs. per liquid gallon); Other, 7 Rs. 3 00	
Unrefined Palm and Jaggery Tobacco:	··· · · · · · · · · · · · · · · · · ·	1 75 0 75	857,020
Unmanufactured Manufactured Cigars and Snuff	per lb.	0 25 0 40 1 50 (Sparkling, in bottle, 2 Ns. 50 cents; Claret and	322,798
Wines	per gallon	Still Hook, in bottle, 1 R. 25 cents; other, in bottle, 1 R. 50 cents; Claret and Still Hook, in wood, and Ginger, in wood or bottle, 50 cents; other, in wood, 1 R.	63,177
Woollen manufactures	ad val.	54 per cent.	26,277
		L AMOUNT OF DUTY RECEIVED ON Rupees ARTICLES IMPORTED £ (a)	8,932,503 595,500
Export Du	ITIES.	1	Rupees,
Cinchona Bark Cocca Coffee Tea:	per owt.	0 05 0 10 0 10	166,471
For medical aid , increasing consump in foreign lands Chanks, alive and dead Horns:	tion } per 100 lbs per 1,000	0 20 (b) 2 00	358,29 4 3,5 4 6
Deer and Sambur Spirits, Arraük Plumbago (Royalty) Elophants (Royalty) (a)	per owt. per proof gallon per owt. per head	14 00 1 25 0 25 200 00	11,932 46,014 129,098 1,000
	Тота	L AMOUNT OF DUTY RECEIVED ON $\{\mathcal{E}(a),\dots\}$	716,352 47,757

⁽a) Conversions into £ sterling have been made at the rate of 1s. 4d. per rupee.
(b) This duty of 20 cents per lb. levied on tea under Ordinance No. 4 of 1894 was repealed under a Proclamation of January 24th, 1906, from January 1st, 1909.
(c) No elephants can be shipped for export without the production of a permit for their removal from the District in which they were captured.
(d) Liquid fuel, the product of petroleum, with a flashing point not under 150 deg. Fah., Abel's close test, Free.

CEYLON. 93

No. 18.—AMOUNTS DEPOSITED in and WITHDRAWN from the GOVERNMENT and POST OFFICE SAVINGS BANKS in each of the Years 1906, 1907, and 1908, with the NUMBER of BANKS, and DEPOSITORS, also AMOUNT standing to CREDIT of DEPOSITORS at the end of each of those Years.

			Number of -		AMOUNT,	
DESCRIPTION OF SAYINGS BANK.	YEARS,	Numbur of Savings Banks,	DEPOSITORS AT	Deposited.	Deposited. Withdrawn.	
ſ	1906	1	33,175	Rupees. (a) 1,911,728	Rupees. 1,703,365	Rupees. 4,448,117
Government	1907	1	83,888	(a) 1,893,195	1,661,832	4,679,480
l	1908	1	34,309	(a) 1,750,051	1,867,970	4,556,778
ſ	1906	158	66,949	(b) 1,158,715	1,046,105	1,897,822
Post Office	1907	158	71,018	(b) 1,295,892	1,117,302	2,117,199
[1908	160	74,964	(b) 1,293,185	1,253,301	2,201,177

⁽a) Including interest credited.

No. 19.—REVENUE and EXPENDITURE of the POST OFFICE in each of the Years 1906, 1907, and 1908.

Branches of		AMOUNT.		BRANCHES OF Ex-		Amount,		
Revenue.	1906.	1907.	1908.	PENDITURE.	1906.	1907.	1908.	
Receipts from Letters, Post Cards, &c. Commission on Money and Postal Orders. Telegraph and Telephone Receipts. Miscellaneous	Rupees. 854,868 87,141 256,513 50,483	Rupees. 921,630 88,287 279,207 64,075	Rupecs. 950,906 109,922 293,373 62,920	Conveyance of Mails beyond the Colony. Salaries, &c. (including expenses of Money and Postal Order Business).	Rupees. 124,264 1,830,900	Rupees. 110,085 1,373,417	Rupees. 100,490	
TOTAL $\left\{egin{array}{c} ext{Rupees} \\ ext{\pounds} \end{array} ight.$	1,249,005 83,267	1,353,199 90,213	1,417,121 94,475	TOTAL { Rupees	1,455,164 97,011	1,483,502 98,900	1,614,602	

Notes.—Conversions into £ sterling have been made at the rate of 1s. 4d. per rupee.

There were 392 Post Offices open in Ceylon in 1906, 396 in 1907, and 402 in 1908.

No. 20.—ESTIMATED NUMBER of LETTERS, POST CARDS, BOOKS, NEWSPAPERS, &c., and PAROELS DEALT WITH in each of the Years 1906, 1907, and 1908.

DELIVERY.	Years	,	LETTERS.	Post Cards.	NEWSPAPERS, BOOK PACKETS, SAMPLES, AND CIRCULARS.	PARCELS.
ſ	1906	•••	No. 12,982,788	No. 2,535,786	No. 4,524,228	No. 315,752
Internal	1907	•••	14,102,478	2,689,146	4,598,802	348,777
L	1908	•••	15,054,417	2,807,622	4,920,561	326,475
(1906	•••	5,564,160	1,406,700	2,290,032	144,572
External (from and to places abroad).	1907	•••	5,686,092	1,437,588	1,834,434	154,730
l l	1908	•••	5,524,200	1,441,611	1,933,578	154,300
ſ	1906	•••	18,546,948	3,942,486	6,814,260	460,324
TOTAL	1907		19,788,570	4,126,734	6,433,236	503,507
L	1908	•••	20,578,617	4,249,233	6,854,139	480,775

⁽b) Excluding interest credited.

94 CEYLON.

No. 21.—Number of Money Order Offices, and Amount of Money Orders Issued and Paid, in each of the Years 1906, 1907, and 1908.

		· Amount of Money Orders.									
YEARS. NUMBER		Issī	DED IN THE CO	LONY.	PAI	PAID IN THE COLONY.					
I EARS.	ORDER OFFICES.		Payable in		Issued in						
		United Other Kingdom. Countries. (a)		All Countries.	United Kingdom.	Other Countries.	All Countries.				
		Rupees,	Rupees.	Rupees.	Rupees.	· Rupees.	Rupees.				
1906	158	274,989	3,984,765	4,259,754	98,534	1,039,956	1,138,490				
1907	158	256,925	4,372,362	4,629,287	125,786	1,147,363	1,273,149				
1908	159	283.422	4,848,524	5,131,946	117,224	1,141,144	1,258,868				
	Į		1								

⁽a) Mostly payable in India.

No. 22.—Number of Telegraph Offices, Number of Telegrams Dealt with, and Length of Telegraph and Telephone Line and Wire, in each of the Years 1906, 1907, and 1908.

			LENGTH OF						
Years,	Number of Telegraph Offices.	NUMBER OF TELEGRAMS DEALT WITH.	Teleg	RAPH.	Telephone.				
		(a)	Line.	Wire.	Line.	Wire.			
			Miles.	Miles.	Miles.	Miles.			
1906	100	759,571	1,653	3,470	43	553			
1907	107	807,996	1,704	3,651	45	711			
1908	108	- 823,905	1,754	4,063	47	861			
	1								

Note.—The particulars are exclusive of submarine cable lines, but inclusive of railway telegraph lines.

(a) Including cablegrams.

No. 23.—STATISTICS of GOVERNMENT RAILWAYS for each of the Years 1906, 1907, and 1908.

	1906.	1907.	1908.
GOVERNMENT RAILWAYS. Length of Line open on 31st December	562	562	567
Number of Passengers convoyed (excluding Season-ticket No. holders). No. Number of Season-ticket holders No. Tonnage of Goods conveyed Instant Miles run Miles	6,434,714	6,996,597	7,230,864
	41,747	45,003	48,541
	613,941	633,597	733,875
	1,849,689	1,951,344	2,062,240
RECEIPTS: Passenger traffic Rupees Other Conching traffic	3,709,409	3,963,121	4,089,679
	365,482	364,404	376,413
	5,926,326	6,254,356	6,322,335
	118,377	113,648	119,004
Working Expenses ,,	5,283,269	5,400,470	5,850,748
Receipts per train mile	5·46	5*48	5°29
	2·83	2*77	2°84
	82,021,568	84,011,755	86,795,858

Notes.—The gauge of the Government lines is 5 ft. 6 in., with the exception of three extensions having a gauge of 2 ft. 6 in., only.

There are no private Railways in Ceylon.

No. 24.—Adreage and Production of Principal Crops in each of the Years 1906, 1907, and 1908 (so far as can be stated).

YEARS.	CINCHONA.	Cinnamon.	COCOA,	COCOA- NUTS.	Co	OFFRE.	Cotton.	PADDY.	OTHER GRAIN.	RUBBER.		TEA.	Товассо.
	Aores.	Acres.	Acres.	Acres.	Acres.	Lbs.	Acres.	Acres,	Асген.	Acres.	Acres.	Lbs. (a)	Acres.
1906	1,372	43,383	40,498	087,030	3,174	750,000	298	634,567	137,007	94,000	461,260	170,527,126	39,000
1907	1,229	44,380	37,059	993,831	2,433	420,016	513	688,824	110,598	115,676	438,243	179,843,462	18,235
1908	1,068	54,423	39,783	016,37a	1,910	310,295	467	680,239	100,635	131,695	553,348	179,398,312	14,060

No. 25.—Number of Various Kinds of Live Stock in each of the Years 1906, 1907, and 1908.

	3	Years.		Horses.	HORNED CATTLE.	Goats.	Ѕнеер.	Pigs.
1906			,	 No. 3,743	No. 1,542,909	No. 177,425	No. 95,398	No. 99,495
1907			•••	 3,985	1,559,271	179,123	98,746	96,305
1908				 3,643	1,635,456	174,072	100,603	93,371

No. 26.—Average Prices of various Articles of Consumption in the Western Province of Ceylon in each of the Years 1906, 1907, and 1908.

		A mmrar :							Ave	RAGE	PRICES	IN	тне	WE	STERN	Prov	INCE	•		
	•	ARTICL	ю.					190	6.				1907.					1908		
Beer (country Bread Wheat		ed) (a)			per Gallon per Lb.	Rs.	cts. 2 R 14	s. 25		ots.	Rs.	cts. 2 R: 14	s. 25 to		cts.	Rs.	ets. 2 F	to		cts.
Butter: Fresh Salt Cheese	•••	 			17 17	1 1 1	25 00 00	" "	1 1 1	87½ 50 25	1 1	25 00 00	" "	1 1 1	87½ 50 25	1	25 00	" R." 1	1	87 <u>1</u> 50
Coffee Flour, Wheat Rice Salt	on	•••	•••		n par Bushel per Lb.	0 0 4 0	50 10 00 03}	11	1 0 7 0	25 50 00 06	0 4	50 10 50 034	"	1 0 7 0	25 20 00 06	0 4	50 10 50 021	"	0 7 0	00 20 00 06
Spirits: Arrack Sugar Tea	•••	•••		 	per Gallon	6 0	-	nd u to			4 0 0	•	nd u to			0 0	48 16 25 124	"	6 0 0	00 25 75 50
Tobacco, man Wheat		reu 	•••	•••	per Bushel	3	00	"	5	00	4	00	"	5	00	4	00	"	5	00

⁽a) Prices in the Colombo District of the Western Province of Ceylon only.

No. 27.—AVERAGE RATES of WAGES PAID for DIFFERENT KINDS of LABOUR in the WESTERN PROVINCE of CEYLON in each of the Years 1906, 1907, and 1908.

Decemperation on Theorem	RATES OF	RATES OF WAGES IN THE WESTERN PROVINCE.							
DESCRIPTION OF LABOUR.	1906,	1907.	1908.						
Prædial \(\begin{align*}{cccccccccccccccccccccccccccccccccccc	Rs. cts. Rs. cts. 0 30 to 0 50 80 00 , 150 00 00 00 00 00 00 00 00 00 00 00 00 0	Rs. cts. Rs. cts. 0 30 to 0 50 80 00 ,, 150 00 0 30 ,, 1 00 60 00 ,, 360 00 0 50 ,, 2 00 60 00 ,, 480 00	Rs. cts. Rs. cts. 0 37 to 0 50 80 00 120 00 00 00 100 00 100 00 1 00 1						

Note.—For domestic exports of principal agricultural products, see Table No. 16, p. 89.
(c) Demostic exports, production figures not being available.
(b) Approximate figures, inclusive of about 26,000 acres interplanted with tea in 1996 and 1807, and 30,000 acres in 1998.

MAURITIUS.

No. 1.—Area, and Population of Each Sex, distinguishing Indian and General Population according to the Cersus taken in each of the Years 1891 and 1901, and as estimated on 31st December, 1908.

Area.	YEARS.	Indian Population.			Population. a)	TOTAL (excluding the Military Population).			
		Males.	Females.	Males.	Females.	Males.	Females.	Total.	
Square miles.	1891 (Census) 1901 (,,) 1908 (Estimated)	147,499 143,100 142,202	108,421 115,986 119,348	58,539 56,452 57,262	56,129 55,485 55, 4 25	206,038 199,552 199,464	164,550 171,471 174,773	370,588 371,023 374,237	

Note.—The particulars in the Table are exclusive of the area and population (5,907 in 1908) of Rodrigues and other Dependencies of Mauritius. The area of all these Dependencies cannot be stated, but that of Rodrigues is 130 sq. miles.

(a) The ordinary population of the Colony, exclusive of Indians.

No. 2.—Number of Births, Deaths, and Marriages in each of the Years 1906, 1907, and 1908.

SECTIONS OF POPULATION.	YEARS.	BIRTHS. (a)	DEATHS. (a)	Marriages.
ſ	1906	3,799	4,289	514
General (b)	1907	3,993	3,914	503
	1908	3,849	4,174	432
l r	1906	8,870	10,829	462
Indian	1907	10,193	9,123	464
Ĺ	1,908	9,607	10,922	338
ſ	1906	12,669	15,118	976
TOTAL	1907	14,186	13,037	967
ļ	1908	. 13,456	15,096	770

(a) Exclusive of still-births,
(b) The ordinary population of the Colony, exclusive of Indians.

No. 3.—STATISTICS of IMMIGRATION and EMIGRATION for each of the Years 1906, 1907, and 1908.

							· Immign	RANTS.	Emigrants,			
			Years	•			From the United Kingdom.	From all Countries.	To the United Kingdom,	To all Countries.		
							No.	No,	No.	No.		
1906	•••	•••	•••		•••		106	4,405	162	3,402		
1907	•••	•••	•••	•••	•••	•••	155	3,618	631	3,607		
1908	•••	•	•••	•••	•••	•••	Not stated.	3,504	440	8,670		

No. 4.—Number of Government and Grant-in-Aid Schools and of Teachers employed therein, together with the Average Number of Scholars on the Rolls, and in Average Attendance, in each of the Years 1906, 1907, and 1908.

	Number	Number	AVERAGE NUMB	ER UP SCHOLARS.
DESTRIPTION OF SCHOOLS.	OF Schools.	OF TEACHERS. (a)	On the Rolls.	In Average Attendance.
		19	06.	-
Government Schools Schools assisted by Grants-in-aid	65 88	123 154	8,192 9,807	5,033 6,425
		19	07.	
Government Schools Schools assisted by Grants-in-aid	65 90	125 153	8,174 10,387	5,130 6,918
		19	08.	
Government Schools Schools assisted by Grants-in-aid	65 90	128 160	7,659 10,226	4,794 6,779

Note.—There were also 2 Government Training Schools, with 700 persons on the rolls, in 1908.

(a) Exclusive of monitors and monitresses.

No. 5.—Number of Persons Apprehended or Summoned, Convicted, and Acquitted in each of the Years 1906, 1907, and 1908.

NUMBER OF PERSONS A	PPREHEND	ED OR SUMMOR	(ED			{ 1906 1907 1908	21,818 24,393 22,369	
			Number o	F PERSONS CO	NVICTED.		Number of	
	YEARS.	For Prædial Larceny.	For other Offences against Property.	For Offences against the Person.	For other Offences.	Total.	PERSONS ACQUITTED DISCHARGE	
	1906	350	1,531	705	14,832	17,418	4,317	
n Inferior Courts {	1907	428	2,127	656	15,279	18,490	5,788	
	1908	1,044	2,469	704	13,410	17,627	4,663	
1	1906		78	83		106	(a) 126	
n the Supreme Court	1907	2	50	32	_	84	(b) 62	
	1908		102	25		127	(a) 54	

(a) Including 2 persons found to be insane.
(b) , 1 person , , ,

No. 6.—Total Gross Amount of the Public Revenue and Expenditure in each of the Years ended 30th June, 1906, 1907, and 1908.

· · · · · · · · · · · · · · · · · · ·		1908.	1907.	1908.
		Y	cars ended 30th Ju	ne.
	REVENUE (a) $\begin{Bmatrix} Rx, \\ \pounds \end{Bmatrix}$	1,028,782 685,855	1,032,962 688,641	872,278 581,515
	EXPENDITURE (b) $\begin{Bmatrix} Rx. \\ \pounds \end{Bmatrix}$	991,587 661,058	1,017,451 678,301	985,301 656,867

Note.—The term Rx. = tens of rupees. Conversions into £ sterling have been made at the rate of 1s. 4d. per rupee.

(a) Exclusive of loans raised.

(b) Inclusive of sums paid into the sinking funds for redemption of debt, but exclusive of expenditure from loans.

16189

No. 7.—Gross Amount of the various Branches of Public Revenue and Expenditure during the year ended 30th June, 1908.

Land Sales 74 Poor Law Department	Rx. 9,512 6,401 17,552 5,836 12,761 17,413 5,949
Import Duties	9,512 6,401 17,552 5,836 12,761 17,413 5,949
Export Duties	6,401 17,552 5,836 12,761 17,413 5,949
Warehouse Rent (Customs and Excise) 4,199 Harbour Dues : 2,997 Light 2,341 Anchorage and Other Dues 18,321 Excise Duty on Rum 92,666 9, 9, 10, 10, 10, 10, 10, 10, 10, 10, 10, 10	17,552 5,836 12,761 17,413 5,949
Harbour Dues : Pilotage	5,836 12,761 17,413 5,949
Pilotage	12,761 17,413 5,949 15,563
Light Anchorage and Other Dues Excise Duty on Rum Stills Stamp Duties Duty on Scales Taxes: Carriages, Horses, &c. Carriages, Horses, &c. Carriages, Horses Stop Dogs Dogs Dogs Dogs Dogs Dogs Dogs Dogs	17,413 5,949 15,563
Anchorage and Other Dues 18,321 Registrar-General, Registration and Mortgage Excise Duty on Rum 92,666 Post Office and Tolegraph Department 19,330 Post Office and Tolegraph Department 19,320 Post Of	5,949 15,568
Excise Duty on Rum 92,666 ", ", Stills 330 Transfer, Registration, and Mortgage Fees 16,973 Stamp Duties 12,252 Duty on Scales 283 Taxes: 283 Carriages, Horses, &c. 9,298 Doga 1,009 Tobacco Plantations 168 Licenses: 81,009 Licenses: 81,009 Tobacco Plantations 168 Licenses: 81,009 Tobacco Plantations 17,009 Tobacco Plantations 17,009 Tobacco Plantations 17,009 Tobacco Plantations 17,009 Tobacco Plantations 18,000 Tobacco Plan	15,568
No.	
Transfer, Registration, and Mortgage Fees 16,973 General Stamp Duties 12,252 Educational. Ecclesiastical Educational. Ecclesiastical Educational. Ecclesiastical Educational. Educational. Educational. Educational. Educational Edu	
Transfer, Registration, and Mortgage Fees 16,973 Ecclesiastical	
Stamp Duties	46,493 15,271
Duty on Scales 283 Medical and Health Dept. (including Quarantine) Taxes: Police and Gaols	62,505
Taxes : Police and Gaols	81,164
Carriages, Horses, &c 9,298 Woods and Forests Department	75,735
Dogs	18,605
Tobacco Plantations Meteorological Observatory	
Licenses : Public Library and Museum	9,834
Shops	2,068
Other	934 726
Land Sales 74 Poor Law Department	
	176,102
■ Destal receipts 10.00 ■ Descious and Charitable Allamaness	25,941
	61,646
	13,216
	10,856
	10.000
Education—College Fees 2,907 Recurrent	46,869
Hospital and Asylum Charges 1,743 Extraordinary	3,586
Burial Fees 1,550 Storekeeper General	3,527
Sewerage Rate 1,636 Contribution towards Military Expenditure	41,081
Interest, Commission, &c 82,278 Loan Commission Office	1,194
Railways Receipts 263,933 Dependencies :	1.000
Rent of Government property 5,450 Rodrigues	4,900
Miscellancous 6,209 Oil Islands	1,360
	123,155
l ve. 1	20,319
Miscolianeous	44,227
070 080	
(Rx. 872,273	985,301
TOTAL }	0=0.00=
(& 581,515 & 6	656,867
the state of the s	
Receipts from Loans Nil. Expenditure from Loans £	
	£10,430

Note.—The term Rx. = tons of rupees. Conversions into £ sterling have been made at the rate of 1s, 4d, per rupee.

No. 8.—Total Amount of the Public Debt Outstanding on the 30th June, in each of the Years 1906, 1907, and 1908, with the various Rates of Interest payable thereon.

Purpose for which Incurred.	RATE OF	Amount of Public Debt Outstanding on 30th June					
Pulifosk For Which Industrial.	Interest.	1906.	1907.	1908.			
Railways and Water-Supply Public Works	4°/ ₀ (a) 3 <u>1</u> °/ ₀	£ 568,090 150,000	£ 564,591 150,000	£ 560,291 150,000			
Public Works, &c. (b)	3%	600,000	600,000	600,000			
TOTAL (v)		1,318,090	1,314,591	1,310,291			

41

Acto.—The Sinking Funds for the redemption of the above debt amounted to £245,023 on 30th June of the year 1908.

(a) Partly converted from 41% Debentures to 4% Inscribed Stock under the provisions of Ordinance No. 1 of 1887.

(b) This loan was raised to meet the wants and necessities created by the hurricane of 1892, and to provide funds for certain public works.

(c) Exclusive of an unclaimed matured bond of £1,000 on which no interest is paid.

MAURITIUS.

No. 9.—AMOUNT of REVENUE, EXPENDITURE, and DEBT of the MUNICIPAL CORPORATION of PORT LOUIS in each of the Years 1906, 1907, and 1908.

	YEAI	ıs.	Revenue.	Expenditure.	DEBT. (a)
1906 1907 1908			 Rx. 53,737 51,217 47,613	Rx. 51,059 50,292 50,078	\begin{array}{c} \mathcal{E} & 130,067 \\ \text{Rx} & 16,985 \\ \mathcal{E} & 128,034 \\ \text{and} & \text{Rx} & 14,564 \\ \mathcal{E} & 130,000 \\ \text{and} & \text{Rx} & 12,119 \end{array}

Note.—The term Rx. = tens of rupees. The rupee = 1s. 4d. (a) Excluding interest.

No. 10.—NUMBER and TONNAGE of BRITISH and FOREIGN VESSELS ENTERED and CLEARED in each of the Years 1906, 1907, and 1908.

		1						ENTERED.				CLEARED.					
	YEARS.		Ввітівн.		Foreign.		TOTAL.		British.		FOREIGN.		TOTAL.				
					Yessels.	Tons.	Vessels,	Tons.	Vessels.	Tons.	Vessels.	Tons.	Vessels.	Tons.	Vessels.	Tons.	
-	1906 .		1	•••	161 147	266,213 259,880	83 78	143,827 115,634	244 225	410,040 375,514	160 143	263,524 250,937	80 79	141,996 117,026	240 222	405,520 367,963	
	1908 .			•••	136	258,237	67	125,561	203	383,798	139	259,307	68	125,944	207	385,251	

Note.—The above figures include entries and clearances from and to the Dependencies of Mauritius, for particulars of which see Table No. 12.

No. 11.—Number and Tonnage of Sailing and Steam Vessels of Each Nation Entered and Cleared during the Year 1908.

		entered.						CLEARED.					
NATIONALITY OF VESSELS,	r	SAILING.		STEAM.		TOTAL.		SAILING.		STEAM.		TOTAL.	
		Vessels.	Tons.	Vessels.	Tons.	Vessels.	Tons.	Vossels.	Tons.	Vessels.	Tons.	Vessels.	Tons.
British	•••	26	6,283	110	251,954	186	258,237	27	6,185	112	252,822	139	259,807
Swedish	•••	_		1	2,014	1	2,014	-		1	2,041	1	2,014
Norwegian		2	1 771	11	10,920	16	12,691	3	2,405	15	11,303	18	13,708
German				3	7,763	3	7,763	-	_	3	7,763	8	7,768
French		5	3,400	12	99,663	-17	103,063	4	2,766	12	99,663	46	102,429
TOTAL	•••	33	11,454	170	872,344	203	383,798	84	11,656	173	378,595	207	385,251

Note.—The above figures include entries and clearances from and to the Dependencies of Mauritius, for particulars of which see the next Table.

100 MAURITIUS.

No. 12.—Number and Tonnage of British and Foreign Vessels Entered and Cleared from and to each Country, with Cargoes and in Ballast, during the Year 1908.

	!		CARGOES.		<u> </u>	in BAL	LLAST.		1		and in B	ALLAST.
COUNTRIES FROM AND TO WHICH ENTERED OR	BRI	тізн.	For	EIGN.	Ber	TISH.	For	EIGN.	Ber		For	EIGN.
CLEARED.	Vessels.	Tons.	Vessels.	Tons.	Vessels.	Tons.	Vessels.	Tons.	Vessels.	Tons.	Vessels.	Tons.
					ENTERED.						·	
United Kingdom British Possessions :	40	111,847	1	1,938	-	-	-	-	40	111,847	1	1,938
Cape Colony Natal British East Africa	1 3 —	167 8,942	_ _ _	1,418	$\frac{1}{2}$	3,080 2,757 2,029	=	<u> </u>	2 5 1	3,247 11,699 2,029		1,418
Protectorate. Seychelles Dependencies of Mauritius.	2 21	256 6,901	2 2	766 766	=	=	=	=	2 21	256 6,901	$\frac{2}{2}$	766 766
Continental India Aden Straits Settlements Hong Kong Commonwealth of	27 -2 -5	61,338 	- - 1 1	839 895 2,473	2 - - -	5,178 — — — —	 	2,304 — — —	29 - 2 - 5	66,516 2,608 6,532	1 1 1 1	2,304 839 895 2,473
Australia. Foreign Countries: Sweden Germany Dutch Possessions in Indian Seas.	1 2	 3.796 2,474	_1 	2,044 — —	=		=	=	_ 1 2	 3,796 2,474	<u> </u>	2,044
Belgium France Madagascar Réunion Cochin China Portuguese Posses-	1 - 15 1 5 2	1,654 — 16,095 2,385 12,224 5,070	36 9 1 —	88,091 3,447 2,269 — 2,086	- - - - 1	2,029 - - 875	- - 3 - 1	7,305 2,120	1 — 16 1 5	1,654 — 18,124 2,385 12,224 5,945	36 9 4 -	88,091 3,447 9,574 - 4,206
sions in Africa. United States Chili Argentine Republic 'Put back in distress.'	=	=	2 1 1	4,235 932 634		= =	_ _ _ 1	999			2 1 1 1	4,235 932 634 999
TOTALS OF BRITISH (128	242,289	61	112,933	8	15,948	6	12,728	136	258,237	67	125,561
FOTAL Vessels		355,1	189 122		1 1 28,676				203 383,798			
						CLEA	RED,					
United Kingdom British Possessions : Cape Colony Natal	17	52,270 167 3,796	3 2	4,755 3,891	_ _ 3	5,587	- - 1	 383	17 1 4	52,270 167 9,383	3 2 1 2	4,755 3,891 383
Seychelles Dependencies of Mauritius.	3 22 1	2,755 7,025 1,954	2 2	766 766	- ¹	1,654	=	=	22 2	4,409 7,025 2,829	2	766 766
Continental India Straits Settlements Hong Kong Commonwealth of	46 3 - 2	1,331 108,253 9,549 1,328	3 - 1 1	7,755 895 839	- - 5	8,097 - 7,282	-3 - 2	7,955 		9,549 9,610	6 - 1 3	15,710 895 3,411
Australia. Dominion of Canada Foreign Countries: Dutch Possessions	2 3	5,932 6,580	1	2,304	-	 6,581	-	932	2 5	5,032 13,161	1	2,304 932
in Indian Seas. France Madagascar Réunion Portuguese Posses-	- 6 -1	6,438 - 2,433	19 1 10	44,397 ⁻ 383 26,576	-9 =	9,657 —	5 8 3	11,966 3,064 5,745	- 15 - 1	16,095 	24 9 13	56,363 3,447 32,321
sions in Africa. Italy Gcam United States Brazil	1 1 -	519 2,329 —	=	=	1 2 1	520 6,248 -2,378	=	=	1 2 2 1	519 2,849 6,248 2,378	=	=
TOTALS OF BRITISH AND OF FOREIGN	110	210,428	45	93,327	29	48,879	23	32,617	139	259,307	68	125,944
TOTAL { Vessels Tons		303,7	55 55			81,4	52 196			385,2	07 251	

Note,-Port Louis is the only port of entry or clearance within the Colony.

ι.

No. 13.—Total Value of the Imports and Exports of Merchandise, and of Bullion and Specie, in each of the Years 1906, 1907, and 1908.

			imports. (a)		Exports. (a)				
	YEARS.	Merchandise.	Bullion and Specie.	Total.	Merchandise,	Bullion and Specie.	Total.		
1906	{Rupees	29,420,924 1,961,395	572,581 38,172	29,993,505 1,999,567	38,212,604 2,547,507	938,977 62,598	39,151,581 2,610,105		
1907	··· {Rupees	28,924,968 1,928,331	(b) 2,629,237 (b) 175,283	31,554,205 2,103,614	41,501,550 2,766,770	2,563,935 170,929	44,065,485 2,937,699		
1908	Rupees	28,017,737 1,867,850	2,569,612 171,307	30,587,349 2,039,157	31,708,982 2,113,932	2,098.846 139,923	33,807,828 2,253,855		

Note.—Conversions into £ sterling have been made at the rate of 1s. 4d, per rupee.

(a) Including Imports from and Exports to the Dependencies of Mauritius.(b) Excluding Bronze Specie amounting to Rs. 50 (£3).

No. 14.—TOTAL VALUE of IMPORTS and EXPORTS (including BULLION and SPECIE) from and to EACH COUNTRY, distinguishing the EXPORTS of DOMESTIC and OTHER PRODUCE, during the Year 1908.

					EXPORTS.	
Countries.			Imports.	Produce of Mauritius. (a)	Produce of other Countries.	Total.
United Kingdom	•••		Rupees. 6,649,562	Rupees. 3,542,235	Rupees. 111,665	Rupees. 3,653,900
British Possessions : Cape of Good Hope	•••		488,312	3,120,511	9,184	3,129,695
Natal	•••		936,827	286,212	38,942	325,154
Transvaal	•••		2,737	_	-	
British East Africa	•••		311	7,979	-	7,979
S. Nigeria	•••		425	_	-	_
Zanzibar	•••		2,653	11,648	_	11,648
Seychelles	•••		109,801	58,979	56,677	115,656
Dependencies of Mauritius (b)	•••		367,385	31,519	312,046	343,565
Aden			37,131	35,518	_	35,518
India	•••		14,617,203	21,057,583	1,869,362	22,926,945
Ceylon	•••		39,822	3,183	82,085	85,268
Straits Settlements	•••		219,512	3,367	- 1	3,367
Hong Kong	•••		1,475	498	17,893	18,331
Commonwealth of Australia	•••		607,299	422,600	11,885	434,485
Dominion of Canada	•••		3,083	1,953,706	_	1,953,706
Newfoundland	•••		1,146	-	-	_
West Indies	•••		13,134	_	-	_
TOTAL BRITISH POSS	essions		17,448,256	26,993,303	2,398,014	29,891,317
TOTAL BRITISH EMP	ırı		24,097,818	30,535,538	2,509,679	33,045,217

 ⁽a) The value of the exports of articles, the produce and manufacture of the Colony, is exclusive of shipping charges amounting to Rs. 2,073,705 in 1908.
 (b) For the Imports from and Exports to the various Dependencies, see Table No. 15, p. 103.

D 3

102 MAURITIUS.

No. 14.—TOTAL VALUE of IMPORTS and EXPORTS (including BULLION and SPECIE) from and to each Country, distinguishing the Exports of Domestic and other Produce, during the Year 1908—continued.

						Typop/ns		Exports.			
		Count	RIES.				Imports.	Produce of Mauritius. (a)	Produce of other Countries.	Total.	
Total B	ritish	Empire	e—Br	ought f	orwara	i	Rupees. 24,097,818	Rupees. 30,535,538	Rupees. 2,509,679	Rupees. 33,045,217	
Foreign Coun Russia	tries	:			•••	•••	815		_		
Sweden		•••	•••		***		57,402				
Norway		•••	•••	•••	•••	•••	4,889	_	_		
Denmark		•••		•••			38,386	_	_	_	
Germany						•••	203,204	4,812	60	4,872	
Holland		•••	•••	•••	•••	•••	38,588		_	_	
Dutch Poss	ession	s:									
Sandalwo	od Is	land	•••	•••	•••	•••	65,444	-	2,174	2,174	
Java	•••	•••	•••	•••	•••	•••	3,153		-	_	
Sumatra	•••	•••	•••		•••	•••	133,883	-	-	_	
Belgium	•••	•••	•••	•••	•••	•••	108,324	10,763	-	10,763	
France	•••	•••	•••	•••			2,053,506	149,788	68,156	217,944	
French Poss Algeria	ession	18:					293		_	_	
Madagasc							1,134,086	525	156,967	157,492	
Réunion					•••		233,912	37,116	121,887	159,003	
Djibouti			•••	•••	•••	•••		31,110	121,007	100,000	
Pondicher		•••	•••	•••	•••	•••	1,295	_	_	_	
	•	•••	•••	•••	•••	•••	52,468	_		1 000	
Cochin-Cl		•••	•••	•••	•••	•••	1,060,265		1,200	1,200	
Portugal	···	•••	•••	•••	••	•••	20,907	-	-	_	
Portuguese : Delagoa E		ssions :		•••	•••		130	187,218	1,325	188,543	
Beira	•••		•••	•••	•••		_	1,954	-	1,954	
Spain	•••			•••	•••		32,211	_	-		
Switzerland	•••		•••	•••	•••		51,653	1,457	-	1,457	
Italy	•••	•••		•••	•••		6,384		7,018	7,018	
Austria-Hur	ngary	•••	•••	•••	•		15,786		_		
Turkey					•••		2		-		
Egypt							9,661	1,614	_	1,614	
Arabia							158	4,253	_	4,253	
China				•••	•••		61,041		_	_	
Japan	•••	•••			•••		8,046		_		
Borneo							2		_		
United State	08	•••			•••		540,743	52	_	52	
Brazil		•••		•••			6,640		_		
Chili			•••	•••	•••		269,412		_	_	
Argentine R	tepubl	lie	•••				189,652		_		
-	-	OREIG					6,452,341	399,552	358,787	758,339	
aggage from							28,014				
ostal parcels					•••	•••	9,176	4,272		4,272	
-ner larons	,		"	•••	 (Rn:	pees	30,587,349	80,939,862	2,868,466	33,807,828	
		Тота	AБ		. } Kuj	POGB	2,039,157	2,062,624	191,231	2,253,855	

Note.—Conversions into £ sterling have been made at the rate of 1s. 4d. per rupee.

(a) The value of the experts of articles, the produce and manufacture of the Colony, is exclusive of shipping charges, amounting to Rs. 2,073,705 in 1908.

MILIO 100

No. 15.—Total Value of Imports and Exports from and to the Dependencies of Mauritius during the Year 1908.

					Depende	NCY TRADE,				
Dependen	Dependencies.			IMPORTS. (FROM DEPENDEN-						
			OIES.)	Home Produce.	Foreign Produce.	Total. (a)				
Rodrigues Agaléga Diégo Garcia Eagle Island Peros Banhos St. Brandon St. Juan de Nova Six Islands Solomon Island Tromelin Island				Rupees. 97,083 76,115 51,667 9,048 47,701 41,163 15,582 11,347 16,646 1,033	Rupees. 19,585 2,227 2,355 1,084 1,374 1,734 554 1,394 1,070 142	Rupees, 121,959 51,732 48,261 12,775 17,127 15,885 526 22,641 15,363 5,777	Rupees. 141,544 55,959 50,616 13,859 18,501 17,619 1,080 24,035 16,433 5,919			
, TOTAL	•••	{ Ru	pees	367,385 24,492	31,519 2,101	312,046 20,803	343,565 22.904			

Note.—Conversions into £ sterling have been made at the rate of 1s. 4d. per rupec. (a) Exclusive of shipping charges, amounting to Rs. 982.

No. 16.—QUANTITIES and VALUE of PRINCIPAL ARTICLES (including Bullion and Specie) IMPORTED from VARIOUS COUNTRIES during the Year 1908.

ARTICLES, AND COUNTRIES WHENCE IMPORTED.	Quantities.	Value.	ARTICLES, AND COUNTRIES WHENCE IMPORTED.	Quantities.	Value.
Ammonia, Sulphate of : United Kingdom	Kilos. 4,205,626	Rupees. 904,987	Beer and Ale: United Kingdom Cape Colony Foreign Countries	Litres. 311,489 612 23,596	Rupecs. 78,984 499 7,492
Apothecaries' Wares: United Kingdom British Possessions France	<u>-</u> =	68,251 2,307 92,257	Total	335,697	86,975
Other Foreign Countries		6.368	Boots and Shoes: United Kingdom India	Pairs. 9,818 10,210	56,760 4,576
Total	-	169,183	France	3,261	12,502
Apparel, Wearing: United Kingdom India	_	34,707 35,088	Total	23,289	73,838
Germany France Other Foreign Countries	- - -	7,181 13,537 5,462	Bran: India Commonwealth of Aus-	Kiles. 1,754,020	172,815
Total		95,975	tralia i Madagascar	335 10,023	55 1,501
Bacon and Hams:	Kilos.		Total	1,764,378	174,871
United Kingdom Commonwealth of Aus-	25,480 44	33,480 78	Butter (see also "Ghee"): United Kingdom	Kilos. 9,599	
Foreign Countries	284	402	Commonwealth of Aus-	1,248	2,381
· Total	25,808	33,960	Denmark France	11,222 1,461	30,365 2,962
Bags, Empty: Gunny: India	<i>No.</i> 3,353,171	906,448	Total Cabinet and Upholstery Wares:	28,530	55,786
Beef, Salted: United States	Kilos. 47,680	30,783	United Kingdom India Germany France Austria-Hungary		10,003 290 151 4,160 5,046
Rodrigues	225	113	Total		19,650

The kilo = 2 2046 lbs.; the litro = 1 76077 pints.

Note.—The totals shown for the various articles are exclusive of Imports from the Dependencies of Mauritius, the Imports (if any) from such Dependencies being shown separately.

D 4

16189

No 16.—QUANTITIES and VALUE of PRINCIPAL ARTICLES (including BULLION and SPECIE) IMPORTED from VARIOUS COUNTRIES during the Year 1908—continued.

ARTICLES, AND COUNTRIES WHENCE IMPORTED.	Quantities.	Value,	Articles, and Countries whence Imported.	Quantities.	Value.
Candles: United Kingdom India France Other Foreign Countries Total	Kilos. 147 25,033 48,201 3,506 76,887	Rupees. 128 13,600 36,948 2,866 53,542	Cotton Manufactures— cont. Coloured: United Kingdom India Coylon Germany Belgium France	Metres. 1,778,556 316,497 72 23,122 71,893 151,653	Rupees. 303,257 46,759 16 7,956 24,786 52,313
Cheese: United Kingdom Holland	Kilos. 13,987 11,861	15,080 12,965 3,086	Other Foreign Countries Total	4,939 2,346,732	952 436,039
Other Foreign Countries Total	2,349	31,131	Earthen and Chinaware: United Kingdom British Possessions Germany	=	19,432 479 6,502
Coal: United Kingdom Natal Transvaal India Commonwealth of Aus-	Kilos. 19,548,823 23,142,663 73,502 5,820,664 776,224	909,988 933,372 2,737 104,650 20,934	France Other Foreign Countries Total		25,564 1,032 53,009
tralia }	49,361,876	1,971,681	Fish: Dried or Salted: United Kingdom India Cape of Good Hope Other British Possessions	Kilos. 12,580 155,400 977,832 16,538	7,084 31,733 328,581 5,503
Coffee: United Kingdom Aden India Other British Possessions	Kilos. 30 56,001 61,465 846	49 28,441 27,129 428 6,640	Madagascar Other Foreign Countries Total	16,335 46,240 19,988 1,228,578	16,126 7,788 396,815
Brazil Other Foreign Countries Total	9,525 7,597 135,464	66,781	Dependencies	271,194	54,296
Confectionery: United Kingdom British Possessions France Other Foreign Countries Total		50,575 4,740 5,454 4,376 65,145	Pickled: United Kingdom United States Tctal	Kilos. 15,416 36,000 51,416	5,788 7,050 12,888
Total Copper Sheets and Nails: United Kingdom	Kilos. 22,362	23,801	Flour, Wheat: United Kingdom India Commonwealth of Aus- tralia } Foreign Countries	Kilos. 6 3,598,874 2,426,050 140	7 474,301 418,207
Cordage: United Kingdom India	Kilox. 6,881 84,648 96	4,468 24,798 89	Total	6,025,070	892,580
Total	91,625	29,855	Ghee : India Zanzibar	Kilos. 109,664 75	116,147 104
Cotton Manufactures: Thread for Sewing: United Kingdom France	Metres. 821 71	6,463 59 7	Total	109,789	116,251
Total	892	7,060	Glass and Glassware: United Kingdom British Possessions	=	20,202 69
Plain: United Kingdom India Franco Other Foreign Countries	Metres. 3,317,596 1,185,208 42,225 2,442	452,237 125,118 10,469 694	Germany Belgium France Other Foreign Countries	=	8,687 8,023 17,680 2,330
Total	4,497,471	588,518	Total	-	56,991

The kilo = 3.2046 lbs.; the metre = 39.37 inches.

Note.—The totals shown for the various articles are exclusive of Imports from the Dependencies of Mauritius, the Imports (if any) from such Dependencies being shown separately.

105 125

D 5

No. 16.—QUANTITIES and VALUE of PRINCIPAL ARTICLES (including BULLION and SPECIE) IMPORTED from VARIOUS COUNTRIES during the Year 1908—continued.

ARTICLES, AND COUNTRIES WHENCE IMPORTED.	Quantities,	Value.	ARTICLES, AND COUNTRIES WHENCE IMPORTED.	Quantities.	Value.
Grain and Pulse: Dholl: India	Kilos. 3,480,006	Rupecs. 367,287	Iron: Bars: United Kingdom Belgium	Kilos, 503,576 54,513	Rupecs. 59,939 5,092
Gram: India	Kilos. 1,973,475	191,036	Total	558,089	65,031
Oats: Cape Colony India Argentine Republic	Kilos. 1,037,926 1,317,236 817,095	144,189 132,895 189,652	Nails: United Kingdom Belgium Other Foreign Countries	35,291	23,666 6,273 3,280
Total	3,172,257	466,736	Ļotal		33,219
Beans, Peas, and Lentils: United Kingdom India Natal Madagascar Other Foreign Countries	4.097	1.039 93,159 203 16,045 663	Sheet: United Kingdom	Kilos. 472,837	92,046
Total	946,951	111,109	Wrought: United Kingdom Belgium	Kilos. 1,348,017 98	173,409 33
Rodrigues	92,098	12,266	Total	1,348,115	173,442
Rice: India	3,124,128	6,333,642	Jewellery: United Kingdom India France Other Foreign Countries	_ !	4,663 2,980 17,028 5,238
Total	59,540,013	8,051,512	Total		29,909
Wheat: India France Total	Kilos. 31,085 1 31,086	3,611	Lard: United Kingdom India France China Other Foreign Countries	Kilos. 109 11,773 133,064 60,730 4,307	111 6,368 107,874 22,248 3,642
Haberdashery:			Total	209,983	140,243
United Kingdom India Other British Possessions Germany France Switzerland Other Foreign Countries	= = = = =	169,441 19,290 191 21,570 209,094 19,132 5,884	Leather: Sole Leather: United Kingdom Commonwealth of Australia	Kilos. 511 2,597	1,193 4,759
Total		444,552	Total	3,108	5,952
Hardware and Cutlery: United Kingdom British Possessions Germany Belgium France Other Foreign Countries	- - - - -	551,610 3,785 24,652 26,719 71,654 6,735	Wrought (see also "Boots and Shoes"): United Kingdom British Possessions France Other Foreign Countries Total	_ _ _ _	13,582 1,485 37,192 3,959 56,218
	L AUTOTO		Dependencies	_	1
Hats of all sorts: United Kingdom India France Other Foreign Countries	 	32,442 1,350 7,831 7,659	Lime: Superphosphate of: United Kingdom France	Kilos. 925,866 51,152	61,557 3,003
Total	100-0	49,282	Total	977,018	64,560

The kilo = 2.2046 lbs.

Note.—The totals shown for the various articles are exclusive of Imports from the Dependencies of Mauritius, the Imports (if any) from such Dependencies being shown separately. 16189

No. 16.—QUANTITIES and VALUE of PRINCIPAL ARTICLES (including Bullion and Specie) Imported from various Countries during the Year 1908—continued.

ARTICLES, AND COUNTRIES WHENCE IMPORTED.	Quantities.	Value.	ARTICLES, AND COUNTRIES WHENCE IMPORTED.	Quantities.	Value.
Live Stock: Oxen and Cows: Commonwealth of Australia Madagascar	No. 6 5,575	Rupees, 516 505,299	Meat, Fresh Frozen— cont. Sheep: Commonwealth of Australia	Carcases. 1,242	Rupees. 14,880
Total	5,581 183	505,814 4,880	Military Stores: United Kingdom	_	380,214
Horses:	No. 76	26,924	India Total		5,841 386,055
Argentine Republic Machinery and Mill Work (except Automobiles, Sc.):	76	20,324	Musical Instruments: United Kingdom France Other Foreign Countries		2,295 17,790 2,618
United Kingdom Germany Belgium	_ _ _	252,354 3,439 1,728 6,943	Total		22,703
Total		264,464	Oil: Caston: India S. Nigeria	Kiles. 310,567 755	101,233 425
Automobiles, Road Engines, Locomotives, Trucks, &c. United Kingdom Germany	_	31,570 50,681	Total	311,322	101,658
France Other Foreign Countries	=	26,903 10,595	Cocva-nut: Seychelles	Litres. 166,746	52,279
Total	-	119,749	Dependencies	14,510	197,708
Manure: Guano: Seychelles Réunion	Kilvs. 1,263,561 381,609	45,171 21,638	Mustard: India	Kilos. 293,265	112,361
Total	1,645,170	66,809	Petroleum:	Hectolitres.	
Dependencies	1,078,127	22,310	France Sumatra United States	1 11,415 15,198	57 183,851 249,725
Other surts (a). United Kingdom in India Ceylon	Kilos. 1,655,978 235,217 383	· 235,514 22,751 151	Total	26,614	433,633
Commonwealth of Aus- tralia x= } Belgium Franco	136,144 102,074 328,931	10,130 15,084 88,827	Pistachiw: India Foreign Countries	Kilos. 374,830 8,948	166,211 3,308
Other Foreign Countries	59,218	3,454	Total	383,778	169,519
Rodrigues	2,517,945	325,911	All other Oil: United Kingdom India France		46,701 49,380 51,998
Margarine:	Kilos. 1,226	1,342 18,231	United States		96,980
Holland Germany Other Foreign Countries	20,983 4,500 3,940	4,699 3,280	Total Dependencies		245,059 638
Total	30,649	27,552	Opium, Crude :	Kilos.	
Matches: United Kingdom	Gross. 27	57	United Kingdom India	1,197	36 30,048
Sweden Japan Other Foreign Countries	16,253 6,500 1,852	12,518 5,928 1,886	Total	1,198	30,084
Total	24,632	20,379	Painters' and Dyers' Colours and Materials United Kingdom	· :	64,082
Meat, Fresh Frozen :	Caroases.	=	India Foreign Countries	-	1,390 5,001
Commonwealth of Australia		53,279	Total	_	70,473

The kilo = 2:2046 lbs.; the litre = 1:76077 pints; the hectolitre (100 litres) = 22 gallons.

Note.—The totals shown for the various articles are exclusive of Imports from the Dependencies of Mauritius,
the Imports (if any) from such Dependencies being shown separately.

(a) As given in the original trade returns. See also, however, "Ammonia," "Lime," "Potash," and "Soda," which are separately classified in the original returns.

MAURITIUS.

No. 16.—QUANTITIES and VALUE of PRINCIPAL ARTICLES (including BULLION and SPECIE) IMPORTED from VARIOUS COUNTRIES during the Year 1908—continued.

ARTICLES, AND COUNTRIES WHENCE IMPORTED.	Quantities.	Value.	ARTICLES, AND COUNTRIES WHENCE IMPORTED.	Quantities.	Value.
Paper, Cigarette: France Germany	_	Rupres. 4 35,181	Soap: United Kingdom India	Kilos. 1,061,422 2,064	Rupeds: 298,496-449
Total		35,185	Total	1,063,486	298,945
Perfumery: United Kingdom British Possessions France Other Foreign Countries		8,874 2,051 47,487 314	Soda, Nitrate of : United Kingdom Chili Total	Kilos. 50,885 1,325,190	10,826 269,412 280,238
Total	-	58,726	Spirits :		
Pockets, Empty (bags): India Madagascar Total	No. 630,000 183,500 813,500	139,013 30,958 169,971	Brandy: United Kingdom Cape Colony France Other Foreign Countries	Litres. 436 65 14.040 38	541 126 25,719 28 26,414
Potash: Nitrate of: United Kingdom India Total	Kilos. 44,437 1,508,967	19,596 425,500 445,096	Whiskey: United Kingdom Commonwealth of Aus-tralin } Germany	Litres. 25,379 288 1	42,784 483 2
Sulphate of : United Kingdom Germany Total	Xiloz. 111,760 20,320 132,080	19,384 3,680 23,064	Total Stationery: United Kingdom British Possessions France Other Foreign Countries	25,668 	43,269 68,189 1,336 31,862 9,641
Potatoes: United Kingdom India Other British Possessions France Réunion Total	Xilos. 1,066 236,958 1,998 370,246 2,650	109 19,801 301 33,915 336	Total Sugar: Refined: United Kingdom Foreign Countries Total	Kilos. 795 583 1,878	267 215 482
Provisions, Preserved (see also "Beef" and "Meat"): United Kingdom British Possessions France Other Foreign Countries	 	33,574 666 17,959 12,748 10,838	Candy: United Kingdom India Foreign Countries Total	Kilos. 600 883 208	356 369 47 \$72
Total Dependencies		75,785 2,824	Sulphur: United Kingdom France	Kilox. 50,750 890,000	4,760 48,190
•••			Total	440,750	52,950
Salt: United Kingdom Aden France Total	7,676,794 322,780 10,800 2,010,874	55,842 6,282 823 62,947	Tea: India Ceylon Hong Kong Foreign Countries Total	Kilos, 9,931 34,691 674 2,483	8,641 85,249 548 1,767 46,195
Silk Manufactures: Satin and Ribbons: United Kingdom India France Other Foreign Countries	Metres. 4,362 2,429 6,988 8,051	4,549 2,623 8,089 2,606	Tin Plates and Slabs: United Kingdom India Straits Sottlements	Kilos. 146,984 16,185 7,003	51,709 6,274 22,070
Total	16,830	17,817	Total	170,172	80,058

The kilo = 2:2046 lbs.; the metre = 39:37 inohes; the litro = 1:76077 pints.

Note.—The totals shown for the various articles are exclusive of Imports from the Dependencies of Mauritius, the Imports (if any) from such Dependencies being shown separately.

16189

D 6

No. 16.—QUANTITIES and VALUE of PRINCIPAL ARTICLES (including Bullion and Specie) Imported from various Countries during the Year 1908—continued.

	·				
Articles, and Countries whence Imported.	Quantities.	Value.	ARTIOLES, AND COUNTRIES WHENCE IMPORTED.	Quantities.	Value.
Tobacco: Unmanufactured: India	Kilus. 17,908	Rupces. 9,910	Wood and Timber—cont. Shooks: United Kingdom India	Bundles. 38,244 20,667	Rupeex, 162,050 111,498
Rodrigues	21,519	8,879	Aden Kéunion	20 13	118 66
Cigars: United Kingdom India	Kilos. 623 2,665	4,673 6,123 13	Total	58,944	273,732
Cape Colony United States Other Foreign Countries,	2,980 581	17,147 6,089	Shingles: India Straits Settlements	No. 3,050 707,900	64 28,008
Total	6,853	34,045	Trinidad	380,000	12,847
Other Manufactured: United Kingdom	Kilos. 2,247 108	4,160 259	Total	1,090,950	40,919
British Possessions Réunion United States Other Foreign Countries	63,461 56,899 637	206,092 111,135 2,052	Timber: United Kingdom India	Cubic Metres, 676 370	69,066 41,397
Total	123,352	323,698	Commonwealth of Australia (Other British Possessions	558 5	31,869 410
Toys: United Kingdom India Germany		9,586 246 6,873	Sweden Madagascar Other Foreign Countries	1,020	44,211 8,240 2,119
France Other Foreign Countries	=	11,397 34	Total	2,859	197,812
Total	_	28,136	Dependencies	9	315
Umbrellas and Parasols: . United Kingdom India Germany France	No. 7,631 278 180 3,474	8,145 499 242 6,243	Woollen Manufactures of all kinds (a): United Kingdom India France Other Foreign Countries	_ _ _	47,527 329 28,024 7,587
Total	11,563	15,129			99.467
Wine: Claret (in the wood): Cape Colony France Other Foreign Countries	Hectolitres. 146 11,043 622	2,876 379,359 18,766	Total Bullion and Specie : Bullion :		88,467
Total	11,811	401,001	Silver: India	_	1,919
Other: United Kingdom Capo Colony France Spain Portugal Other Foreign Countries	-	786 6,129 74,655 10,701 8,091 1,163	• Specie : Gold : United Kingdom	_	20,052
Total	_	101,525	Silver: India France	_	2,466,667 80,974
Wood and Timber: Boards and Planks: Seychelles	Cubic Metres,	8	Total		2,547,641
Straits Settlements Foreign Countries Total	1,628	60,859 564 61,481	TOTAL VALUE OF ALL ARTICLES IMPORTED (INCLUDING BULLION)	Rupées 80,	•
			AND SPECIE)	(b) £2,	ของ, เอิ7

The kilo = 2·2046 lbs.; the cubic metre = 1·308 cubic yards; the hectolitre (100 litres) = 22 gallons.

Note.—The totals shown for the various articles are exclusive of Imports from the Dependencies of Mauritius, the Imports (if any) from such Dependencies being shown separately.

(a) Including goods made of wool mixed with other materials,

(b) Conversions into £ sterling have been made at the rate of 1s. 4d. per rupee.

No. 17.—QUANTITIES and VALUE of PRINCIPAL ARTICLES of DOMESTIC PRODUCE EXPORTED to VARIOUS COUNTRIES during the Year 1908.

ARTICLES, AND COUNTRIES TO WHICH EXPORTED.	Quantities.	Value.	ARTICLES, AND COUNTRIES TO WHICH EXPORTED.	Quantities.	Value,
Fibre, Aloe: United Kingdom Germany Bolgium France	Kilos. 1,905,472 19,500 45,699 171,230	Rupees. 534,148 3,900 10,413 51,030	Spirits, Rum: United Kingdom	Litres, 605,516 6,008 43,549 365 2	Rupeex, 57,118 2,009 13,179 102
Total	2,141,901	599,491	Total	655,440	72,409
Hides:			Dependencies	2,736	4,977
Haw and Salted: United Kingdom British Possessions France Egypt	_ _ _	32,653 4,683 29,475 1,538	Sugar, Raw: United Kingdom Cape Colony Natal British East Africa (in-)	Kilus, 1 ,103,463 20,735,984 1,569,573 130,502	2.873,161 3,118,692 236,064 19,627
Total	_	68,349	cluding Zanzibar) Seychelles	267,050	40,164
Molasses: India Other British Possessions France	Kilos. 11,818,540 19,271 8	292,633 747 2	Aden	222,427 137,827,008 20,302 2,803,110 12,990,067 1,241,579 49,602	33,453 20,729,182 3,053 421,588 1,953,706 186,733 7,461
Totaì	11,837,819	293,382		196,960,667	29,622,884
					<u> </u>
Oil, Cocoanut:	Hectolitres.		Dependencies	89,245	13,422
United Kingdom Natal Réunion	2,496 420	3 44,625 13,565	Vanilla: United Kingdom France	Kilos. 763 2,885	13,250 44,416
Other Foreign Countries	6	182	Total	3,648	57,666
Total	2,922	58,375	TOTAL VALUE OF ALL	Rupees 3	0,939,362
Dependencies	1	50	ARTICLES OF DO- (MESTIC PRODUCE EXPORTED)	•	2,062,624

The kilo = 2·2046 lbs.; the litre = 1·76077 pints; the hectolitre (100 litres) = 22 gallons.

Note.—The totals shown for the various articles are exclusive of Exports to the Dependencies of Mauritius, the Exports (if any) to such Dependencies being shown separately.

(a) Conversions into £ sterling have been made at the rate of 1s. 4d, per rupee.

No. 18.—RATES and AMOUNT of CUSTOMS DUTIES levied on PRINCIPAL DUTIABLE ARTICLES IMPORTED and on all DUTIABLE ARTICLES EXPORTED during the Year 1908.

т.			•~			UTY LEVIED S YEAR 1908,	Amount
	OTIABLE A	KRTICIA	:s.		From 1st Jan. to 27th Oct, 1908.	From 28th Oct. to 31st Dec. 1908.	RECEIVED.
	IMPORT I	OUTIES.			Rs. cts.	Rs. ets.	Rupces.
Apothecaries' Wares		•••	•••	ad val.		12%	14,279
Apparel		•••	•••	,,	10%	12%	9,536
Bacon, Hams, Tongues a	nd Sansage	s	•••	per 100 Kilos.	5 00	10 00	2,045
Bags, Empty : Gunny		•••	•••	per 100 Bags		1 50	46,742
Beef and Pork, Salted		• • •	• • •	per 100 Kilos.		2 40	1,291
Beer and Ale, in wood		•••	•••	per Hectolitre	7 85	9 50	30,345
" " in bottles	(not above	1 litre	each)	per Doz. Bottles		1 50	7,149
Boots and Shoes	`	***		ad ral		12%	6,798
Bran		•••	•••	per 100 Kilos.	, 0 80	0 96	17,012
Coal		•••	•••	per 1,000 Kilos.	0 55	0 70	16,012
Coffee		***	•••	per 100 Kilos.	5 00	8 00	8,670
Cordials and Liqueurs		***	•••	per Litre	1 39	1 67	6,412
	lain	•••	•••	ad val	. 10%	12%	65,603
	oloured	•••	•••	*** *** 11	10%	12%	45,788
Fish: Dried or Salted	•••	•••	•••	per 100 Kilos.	1 00	1 ŏ0	11,053
Flour: Wheat		•••	•••	*** "	0 90	0 94	56,113
Gandia	***	***		per Kilo.	22 00	49 00	40,021
Ghee		***	•••	per 100 Kilos.		15 00	15,750
Grain and Pulse : Dholl		***		*** "	1 10	1 14	40,158
Gram		•••		*** "	1 10	1 32	26,472
Oata		•••		••• ,,	1 10	1 32	36,687
Rice		•••	•••		0 60	0 6275	367,188
Haberdashery		•••	•••	"ad ral.	10%	12%	46,977
Hardware and Cutlery					100/0	12%	39,469
Ť		•••	•••	per 100 Kilos	4 15	5 60	10,465
Lara	•••	•••	•••	per 100 Anos.	1 * ""	0 00	101100

16189

(a) See note (a) on the next page.

No. 18.-RATES and AMOUNT of CUSTOMS DUTIES levied on PRINCIPAL DUTIABLE ARTICLES IMPORTED, and on all DUTIABLE ARTICLES EXPORTED, during the Year 1908-continued.

DUTIABLE ARTICLES,	RATES OF D	UTY LEVIED : YEAR 1908.	AMOUNT
DOTIABLE ARTICLES.	From 1st Jan. to 27th Oct., 1908. (a)	From 28th Oct. to 31st Dec., 1908.	RECEIVED.
IMPORT DUTIES—cont. Machinery:	Rs. cts.	Rs. cts.	Rupees,
Automobiles, Steam Road Engines, Locomotives,			
Wagons, and Trucks, Rails, and Accessories and \ ad ral. Wire Ropes imported for Agricultural purposes.	10%	12°/ ₀	11,668
Other Machinery and Millwork per 1,000 Kilos.		1 32	} 907
When the crane is used per Gross Boxes (b)	2 10 1 10	2 32 3 00	65,737
Oil: Castor per 100 Kilos.	3 30	4 00	12,172
· Cocoanut:	1	0 073	1,
When imported from the oil Islands per Hectolitre From elsewhere	1 0 1	$\begin{array}{ccc} 0 & 07 {}^2_{15} \\ 2 & 00 \end{array}$	3,325
Gingely per 100 Kilos.	2 75	4 00	4,321
Mustard	2 75 4 00	4 00 4 80	9,977 93,310
	2 75	4 00	13,487
Opium, Crude per Kilo.	1 22 00	40 00	26,248 6,782
Painters' Colours and Materials ad ral.	10°/ 10°/ 0 80	12°/ 25°/ 1 °0	4,675
Pockets, Empty (linen) per 100 Provisions, Preserved (d) ad val.	0 80	1 00	6,104
Salt	10°/	12°/ 3 00	8,295 60,316
Soap (ordinary, not including scented)	1 40	1 75	18,051
Spirits: Brandy per Litre	11		36,591 4,549
Rum	39 (e)	1 67(e)	601
Nbiskey ,,)	7001	49,225
Stationery		12°/ 0 60	7,811 23,804
Tobacco: Cigars	3 50	5 00	34,266
Manufactured (except Gigars) ,, Unmanufactured : (f)	2 60	4 00	503,089
Butted or stemmed ,,	2 28	3 00	} 48,411
Other	1 96	2 40	10,111
Wine, in bottles (not above 1 litre each): Sparkling per Doz. Bottles	2 50	5 00	1
Other ,,		2 00	35,047
wood and Timber: Boards and Planks ad val.	7 65(g)	9 00(h)	4,956
Shooks per Bundle (i)	1 0 %	12°/ 0 75	36,757
Timber ad val.	10°/ ₆	12°/ 12°/	10,120 9,068
Woollen Manufactures ,,	10%	1270	3,000
TOTAL AMOUNT OF DUTY RECEIVED ON ALL ARTICI	LES IMPORTED	$ \Big\{ egin{aligned} Rupecs \ \pounds \ (j) \end{aligned}$	2,473,289 164,883
EXPORT DUTIES.		,	
Sugar	0		630,549
Aloe Fibre (from 28th October, 1908) per 1,000 Kilos.	1 1	00	185 7,478
Goods exported from Bond per 1,000 Kilos.	1)		,,
• • • • • • • • • • • • • • • • • • •	1	00	599
", , from vessels in distress, and re-shipped or transhipped "	[]		}
TOTAL AMOUNT OF DUTY RECEIVED ON ALL ARTICI	LES EXPORTED	$$ $\Set{Rupees}{\pounds(j)}$	638,811 42,587

The kilo = 2.2046 lbs.; the litre = 1.76077 pints; the hectolitre (100 litres) = 22 gallons.

(c) In addition to the Import duties stated above, a surcharge of 20 per cent. on the amounts payable at the rates given was levied up to 27th October, 1908, except in the case of rice, dholl, lentile, salt fish, wheat, flour, and Indian corn flour, on which the surcharge of 4 per cent. only was imposed.

Animals, and goods other than tobacco (see (f) note), oils, and spirits, the produce of any Dependency of Mauritius were admitted Free of duty.

The exchange on goods from gold currency countries was fixed at 15 rupees per £ sterling for 1908.

(b) Containing each not more than 100 matches, and a proportional duty on boxes containing more than 100.

(c) Provided that the owners or lessess of the Oil Islands pay into the Treasury Rs. 12,000 in two half-yearly instalments on or before the Sist January and 31st July in each year; otherwise ½d. per gallon in addition to the duty of 6 ots. per hetolitre.

(d) Excluding Bacons, Hams, Sausages, Tongues, and Beef or Pork salted.

(e) There was no allowance for under-proof, but a proportionate increase for over-proof.

(f) Unmanufactured tobacco, grown and produced in any of the Dependencies of Mauritius, 37 ots. to 27th October, 1908, then 45 ots. per kilo.

(g) With an additional duty of 1 R. 39 ots. per hectolitre for each degree, or fraction of a degree, of alcohol above 16 degrees (Gay Lussac) contained in Rordeaux, Provence, and similar wines.

(h) With an additional duty of 1 R. 67 ots. per hectolitre for each degree or fraction of a degree on all wines containing above 14 degrees (Gay Lussac) of alcohol.

(f) Containing not more than sufficient to make one barrel, cask, or tierce, with a proportional duty on bundles containing more than this quantity.

(f) Conversions into £ sterling have been made at the rate of 1s. 4d. per rupec.

No. 19.—AMOUNT DEPOSITED IN and WITHDRAWN FROM the GOVERNMENT SAVINGS BANK in each of the years ended 30th June, 1906, 1907, and 1908, with the NUMBER OF DEPOSITORS and the TOTAL AMOUNT STANDING to their CREDIT at the end of each of those years.

								AMOUNT.	
	YEA	RS EN	DED 36	0ти Ј	UNE.	NUMBER OF DEPOSITORS AT END OF YEAR.	Deposited.	Withdrawn.	Standing to Credit of Depositors at end of Year, including Interest credited.
1906 1907 1908					•••	 27,683 26,514 26,398	Rs. 995,494 948,256 1,010,774	Rs. 1,084,530 1,131,035 1,151,118	Rs. 2,850,234 2,754,763 2,692,795

No. 20.—NUMBER of POST and TELEGRA?H OFFICES, together with the REVENUE and EXPENDITURE, in each of the Years 1906, 1907, and 1908.

	YEARS.		Numb	ER OF	Revi	ENUE.	EXPENDITURE,		
	1 EARS.		Post Offices.	Telegraph Offices.	Post Office.	Telegraphs.	Post Office.	Telegraphs.	
					Rs.	Rs.	lts	Rs.	
1906			 60	57	111,652	22,254	142.831		
1907		•••	 63	55	110,590	59,819	139,111	28.515	
1908		···	 63	57	121,311	17,277	153	243	

No. 21.—ESTIMATED NUMBER of LETTERS, NEWSPAPERS, &c., and Telegrams Dealt with in each of the Years 1906, 1907, and 1908.

Delivery.	Years,	Years, Letters,		Newspapers, Samples, and Commercial Papers,	Parcels.	Telegrans.
Internal	1906 1907 1908	No. 1,202,658 984,355 1,937,638	No. 174,486 79,568 182,200	No. 856,516 1,820,944 1,032,399	No. 7 135	No. 128,893 188,751 163,632
External (from and to places {	1906 1907 1908	874,158 851,503 692,245	35,688 54,695 53.314	592,895 203,296 371,582	16,416 16,411 12,622	
Тотав {	1906 1907 1908	2,076,816 1,835,858 2,629,888	210,124 134.178 235,814	1,369,401 1,524,120 1,109,981	15,423 16,746 13,622	128,800 186.761 168,032

No. 22.—NUMBER of MONEY ORDER OFFICES and AMOUNT of MONEY ORDER TRANSACTIONS between the COLONY and PLACES ABROAD in each of the Years 1906, 1907, and 1903.

	Number of Money Order Oppioes.	Amount of Money Onders,										
		1	SSUED IN TH	E COLONY.		PAID IN THE COLUMN.						
YEARS.			Payabl	le in		Îsxuêi lu						
		United Kingdom,	British Possessions.	Foreign Countries,	All Countries.	United Kingdom	British Poescuina,	Foreign Countries.	All Countries.			
1906	60	£ 7,977 {	£ 1,084 a.id Rs. 108,355	} - }	£9,061 and Rs. 168,368	#\$,041 {	£ 4,625 and Re. 82,861	} - {	£ 6,679 and Re, 52,851			
1907	63	£ 9,634 {	£ 1,181 and Rs. 108,186	} - {	£19,613 and Rs, 108,180	. Rt.1978	& 6,470 Had Rs. 62,990	- }	# 5,461 Re. 62,900			
1908	58	£12,225 {	£ 895 and Rs. 81,981	} - {	£13,12(gud B5.81,981	£2,222 }	C 2,785 and Rs. 40,242	} - }	& 4,94d and Rs. 46,842			

16189 D

No. 23.—LENGTH of GOVERNMENT TELEGRAPH and TELEPHONE LINES in each of the Years 1906, 1907, and 1908.

Years.	Telegraph Lines.	Telephone Lines.
1906 1907 1908	Miles. 348 323 381	Miles. 65 68 56

Note.—There is also a Telegraph Cable from Mauritius to Seychelles and Zanzibar, and another cable from Mauritius to Australia, viá Rodrigues and Cocos (or Keeling) Islands. These cables belong to the Eastern and South African Telegraph Company, Ltd.

No. 24.—LENGTH of GOVERNMENT RAILWAYS OPEN for TRAFFIC, NUMBER of PASSENGERS and TONNAGE of GOODS CARRIED, NUMBER of TRAIN-MILES TRAVELLED, and AMOUNT of RECEIPTS and WORKING EXPENDITURE in each of the Years 1906, 1907, and 1908.

	_				1906. (b)	1907. (b)	1908. (b)
Length of Lines open for	Traffic .			Miles	1211	120	120
Number of Passengers (c	xclusive holders .	of season	ticket l	nolders)	2,085,981 13,780	1,891,679 13,350	1,626,570 12,499
Quantity of Goods carrie				Tous	166,410	143,828	147,154
Sugar Sugar Canes Other Merchandise			•••	,,	145,049 194,132	108,710 159,325	138,890 135,612
Total quar	itity of G	loods carr	ied	"	505,591	411,863	421,656
Total Train-mileage Earnings per mile open ,, ,, train mile	•••		•••	Miles Rupecs	604,415 20,895 4·15	608,593 18,437 3.64	603,783 16,920 3.36
Expenditure (including per mile open	Special F	Expenditu	re) {	,,	16,699	15,209	15,317
Expenditure (including per train mile		Expenditu	re) }	,,	3.32	3.00	2.54
RECEIPTS : Coaching Traffic : Passengers Parcels, Horses,	 Dogs, &c	 	•••	"	1,116,729 73,893	1,022,423 70,197	894,708 64,286
Goods Traffic:					623,587	543,275	553,434
Sugar Sugar Canes		•••	•••	,,	96,719	84,014	84,729
Other Receipts	• • • • • • • • • • • • • • • • • • • •	•••	•••	"	538,633	433,667	390,928
Total Good	ls .		•••	,,	1,258,939	1,060,986	1,029,091
Miscellaneous	•••		•••	,,	57,850	58,886	42,272
TOTAL RECEIPTS	(excludi	ng Goveri	ıment I	'raffic) ,,	2,507,411	2,212,492	2,030,357
Wonking Expenses: Maintenance of Way Locomotive Power a Traffic Charges General Charges	nd Rollir 		•••)))) ()	418,599 916,546 291,492 66,648	458,707 983,565 293,894 62,125	413,877 1,025,111 283,279 63,740
Total Works					1,693,285	1,792,791	1,786,007

Note.—There are no Prirate railways in the Colony.

(a) Exclusive of special expenditure on Rolling Stock, Sanitary Works, &c., amounting to Rs. 310,643 in 1906, Rs. 32,268 in 1907 and Rs. 52,064 in 1908.

(b) Exclusive of traffic on a Light Railway (10 miles in length), the receipts and working expenses of which were as follows:

Years.	Receipts.	Working Expenses.
190 8 1907 1908	Rupees, 14,366 11,543 11,006	Rupces, 11,702 13,431 15,604

No. 25.—APPROXIMATE ACREAGE and PRODUCTION of PRINCIPAL CROPS on SUGAR ESTATES in each of the Years 1906, 1907, and 1908.

			Embrevades,			Suc	AR,		TOTAL EXTENT
YEARS,	ALOES.	Совчее.	BEANS, PEAS, AND LENTILS.		MANIOC.	Area under Sugar Cane.	Production.	TEA.	UNDER CROP.
1906 1907 1908	Arpents. 2,251 3,759 4,355	Arpents. 5 6 15	Arpents 3,564 3,081 2,872	Arpents. 53 12	Arpents. 485 1,079 1,330	Arpents. 85,759 89,877 92,032	Cwts. 4,025,463 3,630,518 3,636,683	Arpents.	Arpents. 93,695 99,879 103,310

The Arpent = 1.05 acres nearly.

Note.—The above figures, it is stated, are approximate only, having been compiled by the Colonial Government from returns furnished by Managers of certain Sugar Estates.

(a) It is stated by the Colonial Authorities that the above figures represent the quantities of sugar received in bags at Port Louis from Sugar Estres.

No. 26.—ESTIMATED NUMBER of VARIOUS KINDS of LIVE STOCK on SUGAR ESTATES in each of the Years 1906, 1907, and 1908.

İ	YEARS,	Horses and Ponies.	Mules and Asses.	Horned Cattle.	Ѕнбер.	Goats.	Pigs.
	1906 1907 1908	No. 636 692 694	No. 115 133 135	No. 10,177 11,289 12,442	No. 1,110 1,014 1,409	No. 7,247 6,938 6,732	No. 4,565 4,377 4,123

Note.—The above figures, it is stated, are approximate only, having been compiled by the Colonial Government from returns furnished by Managers of certain Sugar Estates.

No. 27.—Average Prices of various Articles of Use or Consumption in October of each of the Years 1906, 1907, and 1908.

		AVERAGE PRICES IN OCTOBER.						
	RTIOLES.	1906.	1907.	1908.				
Wheaten Flour , Bread Horned Cattle Sheep Swine Butter, fresh salt Milk Cheese Beef Brice Brice Brice Brice Swine Brice Swine Wilk Coffee Tea Sugar Sugar Sugar Beer Beer Beer Beer		Rs. cts. 8 00 0 10 70 00 288 00 Rs. 8 to Rs. 10 Rs. 36 to Rs. 40 4 00 2 20 0 12 1 50 80 00 40 00 14 25 40 00 2 2 00 (a) 6 50 105 00 8 00 230 00	Rs. cts. 10 50 0 10 Rs. 50 to Rs. 60 200 00 Rs. 7 to Rs. 8 Rs. 25 to Rs. 30 2 50 2 00 0 12 1 40 100 00 42 50 15 00 32 50 2 00 (a) 7 00 105 00 8 00 235 00	Rs. cts, 10 25 0 10 Rs, 50 to Rs, 80 Rs, 200 to Rs, 450 Rs. 7 to Rs, 8 Rs. 15 to Rs, 80 2 200 3 20 0 12 1 20 125 00 85 00 12 50 95 00 (u) 7 50 100 00 8 00 245 00				

Note.—The kilo = 2.2046 lbs.; the litre = 1.76077 pints.

(a) Average net price, less discount, for all qualities, during the year.

No. 28.—AVERAGE RATES of WAGES for VARIOUS DESCRIPTIONS of LABOUR in each of the Years 1906, 1907, and 1908.

					RATES OF WAGES.						
	Dusoi	HPTIO:	A OR I	JABOUR.	1906 and 1907.	1908.					
Domestio (e)	•••		•••	Per Day Per Annum (a) Per Day Per Annum (b) Per Day Per Day Per Annum	Rs. cts. Rs. cts. 0 50 to 0 75 60 00 to 108 00 75 cts. 180 00 to 300 00 1 00 to 2 50 (a) Rs. 240.	Rs. cts. Rs. cts. 0 50 to 0 75 60 00 to 108 00 180 00 to 300 00 1 00 to 2 50 (d) 240 00 to 600 00					

(a) With rations, lodgings, and medical care.
(b) With lodgings and medical care.
(c) With rations, lodgings, and medical care, when employed on estates.
(d) With lodgings and medical care, when living on estates.
(e) It is also stated that chauffeurs of motor cars carn as much as Rs. 40 to Rs. 50 per month, and coachmen Rs. 20 to Rs. 30 per month.

SEYCHELLES.

No. 1—AREA, and POPULATION of each SEX, according to the CENSUS taken in each of the Years 1891 and 1901, and as estimated on 31st December, 1908.

		POPULATION (exclusive of Shipping).					
AREA.	YEARS.	Males.	Females.	TOTAL.			
Square Miles.	1891 (Census)	8,302	8,138	16,440			
156 (a)	1901 (")	9,805	9,432	19,237			
	1908 (Estimated)	11,236	10,746	21,982			

⁽a) These figures represent the area of the Colony of Seychelles, which includes the Seychelles Islands, the Amirantes, Alphonse Island, Bijontur Island, St. Francois Island, St. Pierre Island, the Cosmoledo group, Astore Island, Assumption Island, Providence Island, the Aldabra Islands, and Flat Island.

No. 2.—NUMBER of BIRTHS, DEATHS, and MARRIAGES in each of the Years 1906, 1907, and 1908.

YE	ARS.	Births.	Deaths.	Marriages.	
1906		 719	359	100	
1907		 688	308	132	
1908		 708	357	126	

No. 3.—Number of Immigrants and Emigrants in each of the Years 1906, 1907, and 1908.

		V		Immigra	NTS.	Emigrants.	
		YRAI	s.	East Indian Indentured.	TOTAL.		
1	906			 Cannot be stated	295 373	446 227	
1	908				384	225	

No. 4.—NUMBER of STATE-AIDED PRIMARY SCHOOLS and of SCHOLARS of each SEX on the ROLLS, with the AVERAGE ATTENDANCE, in each of the Years 1906, 1907, and 1908.

December on Carroon		NUMBER OF SCHOOLS	Son	OLARS ON THE RO	olls.	AVERAGE			
DESCRIPTION OF SCHOOL		Schools.	Males.	Males. Females. TOTAL		ATTENDANCE.			
				1906.					
Roman Catholic Church of England		13 4	886 100	1,139 · 127	2,025 227	1,518 149			
TOTAL (a)		17	986	1,266	2,252	1,667			
				1907.					
Roman Catholic Church of England		13 5	882 79	1,151 158	2,033 237	1,551 154			
$\mathtt{Total}(a) \dots$		18	961	1,309	2,270	1,705			
	1908.								
Roman Catholic Church of England		13 5	858 76	1,161 148	2,022 224	1,571 179			
Тотаь (а)	•••	18	934	1,312	2,246	1,750			

Note.—There were also 3 Secondary Schools open in each of the above-mentioned years, with 394 scholars on the roll in 1908.

(a) Exclusive of a Private Primary School, with 36 scholars on the roll in 1906 and 1907, and 40 in 1908.

No. 5.—NUMBER of PERSONS APPREHENDED or SUMMONED, CONVICTED and ACQUITTED in each of the Years 1906, 1907, and 1908.

NUMBER OF PERSONS AI	PPREHENDED	or Summon	ED			$\dots \begin{cases} 1906 \\ 1907 \\ 1908 \end{cases}$	1,563 1,455 1,435
			Number o	PERSONS	ONVICTED.	•	Number
	YEARS,	For Prædial Larceny.	For other Offences against the Property. For		For other Offences.	TOTAL.	PERSONS ACQUITTED OR DISCHARGED.
In Inferior Courts {	1906 1907 1903	= -	35 13 20	107 112 222	738 769 593	\$\$0 \$94 \$35	105 110 94
In the Supreme Court of Seychelles.	1906 1907 1908	79 29 35	146 66 68	49 40 65	254 217 226	528 352 394	42 62 (a) 58

⁽a) Including 1 person declared to be insane.

No. 6. -TOTAL GROSS AMOUNT of the PUBLIC REVENUE and EXPENDITURE in each of the Years 1906, 1907, and 1908.

		1906.	1907.	1908.
REVENUE (a)	} Rx.	41,993 27,996	50,129 33,419	47,384 31,589
EXPENDITURE (a)	Rx.	37,097 24,731	38,103 25,402	46,575 31,050

Note.—The term Rx. = 10 rupees. Conversions into £ sterling have been made at the rate of 1s, 4d, per rupee.

(a) Inclusive of the Revenue and Expenditure of Local Boards of Health.

No. 7.—Gross Amount of the various Branches of Public Revenue and Expenditure during the Year 1908.

BRANCHES OF REVENUE,	GROSS AMOUNT.	BRANCHES OF EXPENDITURE,	GROSS AMOUNT.
Customs: Import Duties Export Pilotage and Harbour Dues Licenses, &c.: Licenses (wholesale and retail spirit, &c.) Dog Licenses Fines and Forfeitures Stamp Duties Excise Duty on Rum Taxes: Land, Property and Capitation Water Fees, Reimbursements-in-Aid, &c.: Registration Fees Other Post Office Rent of Crown Lands and Buildings Interest on Investments Sale of Government Stores and Produce Land Sales Miscellaneous	Rx 22.549 1,763 989 2,185 498 684 2,707 110 4,516 159 950 1,426 1,835 1,780 1,150 3,572 13 498	Governor and Legislature Treasury, Customs, and Revenue Department Audit Department Port, Marine, and Lighthouse Department Legal Department Police Prison Medical, Hospital, and Dispensaries Department Local Boards of Health Ecclesiastical Department Education Department Post Office Public Works: Departmental Expenses Recurrent Extraordinary Botanic Station Subsidies: (a) Telograph Mails Pensions Charge on account of Public Debt Loss on Exchange Printing and Stationery (including Department Expenses). Contribution to Imperial Institute Miscellaneous	2,272 975 2,899 1,479 1,099 1,646 1,043 1,500 3,659 1,300 1,481 430
Тотац	(Rx. 47,384 £ 31,589		Rx. 46,575 £ 31,050

Note.—The term Rx. = 10 rupees. Conversions into £ sterling have been made at the rate of 1s. 4d. per rupee.

(a) The telegraph subsidy to the Eastern and South African Telegraph Company, Ltd., for the cable between Seychelles, Mauritius and Zanzibar, amounts to 28,000l. per annum, payable for 20 years from November 23rd, 1893. Of this sum. Seychelles contributes 1,000l, and Mauritius 7,000l, annually.

The wall subsidy was granted to the Messageries Maritimes Company at the rate of 1,750 rupecs per call. The mail steamers, which are to carry four-weekly inward and outward mails between the Colony, Mauritius and Marseilles, are exempt from all harbour dues and taxes.

116 SEYCHELLES.

No. 8.—Total Amount of Public Debt outstanding at the end of each of the Years 1906, 1907, and 1908, with the Rate of Interest payable thereon.

RATE OF INTEREST.	AMOUNT OF PUBL	LIC DEB OUTSTANDIN	G AT THE END OF
MATE OF INTEREST.	1906.	1907.	1908.
23 per cent	£ 17,186	£ 16,671 '	£ 16,142

Note.—The original loan of £20,000 was advanced in April, 1900, by the Imperial Treasury for the construction of roads and for a general land survey of the Island of Mahé.

No. 9.—Number and Tonnage of British and Foreign Vessels Entered and Cleared in each of the Years 1906, 1907, and 1908.

							ENTI	ERED.					CLEA	RED.						
	YEARS.		Ввітіян.		Foreign.		TOTAL.		Ввітізн.		Foreign.		TOTAL.							
					Vessels.	Tons.	Vessels.	Tons.	Vessels.	Tons.	Vessels.	Tons.	Vessels.	Tons.	Vessels.	Tons.				
	1906				31	57,883	37	65,106	68	122,989	30	57,819	37	65,259	67	123,078				
ľ	1907	•••	•••		28	41,444	47	86,905	75	128,349	28	·_ 41,679	48	86,917	76	128,596				
	1903				16	25,684	55	111,270	71	136,954	14	25,611	55	111,270	69	136,881				

No. 10.—Number and Tonnage of Sailing and Steam Vessels of each Nation Entered and Cleared during the Year 1908.

			ENTI	ERED.		CLEARED.						
NATIONALITY OF VESSELS.			STEAM.		TOTAL.		Sailing.		STEAM.		TOTAL.	
			Vessels.	Tons.	Vessels.	Tons.	Vessels.	Tons.	Vessels.	Tons.	Vessels.	Tons.
British	4	421	12	25,263	16	25,684	4	421	10	25,190	14	25,611
Russian	1	1,481	_	-	1	1,481	1	1,481	_	_	1	1,481
Norwegian	2	2,387	2	766	4	3,153	2	2,387	2	766	4	3,153
German	_	_	23	46,117	23	46,117	_		23	46,117	23	46,117
French	_	_	25	57,005	25	57,005	-	-	25	57,005	25	57,005
Portuguese		-	2	3,514	2	3,514	-	-	2	3,514	2	3,514
TOTAL	7	4,289	64	132,665	71	136,954	7	4,289	62	132,592	69	136,881

SEYCHELLES.

No. 11.—NUMBER and TONNAGE of BRITISH and FOREIGN VESSELS ENTERED and CLEARED from and to EACH COUNTRY, with CARGOES and in BALLAST, during the Year 1908.

		With (Cargoes.			In Ba	LLAST.		With (Cargoes A	AND IN B	ALLAST.
COUNTRIES FROM AND TO WHICH ENTERED OR CLEARED.	BRIT	rish.	For	EIGN.	Bri	rish.	For	EIGN.	Bur	rish.	For	eign.
OR OLEANED.	Vessels.	Tons.	Vessels.	Tons.	Vessels.			Tons.	Vessels.	Tons.		
						ENTI	ered.					
British Possessions: Cape of Good Hope Natal Zanzibar British East Africa Protectorate. Mauritius Aden India Ceylon Singapore	- - 1 3 - -	2,278 2,755 3,574	1 4 2 2 - 8 -	1,714 10,815 3,577 766 15,675	1 - - 3 1 -	1,755 	2 7 - - 1 1	2,923 13,919 — — — — — — — 417 1,481	1 1 1 6 1 4	1,755 875 2,278 13,128 27 7,540	2 8 4 2 2 	2,923 15,633 10,815 3,577 766 ————————————————————————————————
Foreign Countries: Java France Madagascar Glorieuse Island Djibouti Uruguay	- - - - -		12 12 12 —	28.153 28,078 — —			1 - - 1	1,757 — — — 774 1,221	- 1 1 -		1 12 12 	1,757 28,153 28,078 — 774 1,221
TOTAL OF BRITISH) AND OF FOREIGN.	8	8,642	41	88,778	8	17,042	14	22,492	16	25,684	55	111,270
TOTAL { Vessels Tons		97	49 7,420			3:	22 9,534			130	71 6,954	
						CLEA	ARED.					
United Kingdom	_	_	1	1,481	_	_	_		_	_	1	1,481
British Possessions: Cape of Good Hope Natal Zanzibar British East Africa Protectorate.	1 -1 1	1,653 — 65 3,409	- - 4 7	11,154 13,555	- 1 2 -	3,966 5,285	- - 1	_ 	1 1 3 1	1,653 3,966 5,300 3,409	- - 5 7	11,571 13,555
Mauritius India Ceylon Ilong Kong	2 - -	256 — —	10 —	766 19,210 —	$\frac{1}{3}$	4,360 	= 1		3 -	4,616 6,532	10 -	766 19,210 — 1,757
Foreign Countries: Belgium France Madagascar Glorieuse Island Portuguese East Africa.	1	100 35	1 13 12 -	1,221 29,244 28,153 — 1,781	- - - -		- 1 - 1	774 1,757	- - 1 -	100 35	$ \begin{array}{c c} 1 \\ 13 \\ 13 \\ \hline 2 \end{array} $	1,221 29,244 28,927 — 3,538
TOTAL OF BRITISH)		5,518	51	106,565	7	20,093	4	4,705	14	25,611	55	111,270
TOTAL Vessels		11	58 2,083			2	11 4,798			13	69 6,881	

Note.—Port Victoria is the only port of entry and clearance in the Colony.

No. 12.—Total Value of the Imports and Exports of Merchandise and of Bullion and Specie in each of the Years 1906, 1907, and 1908.

		Imports.		Exports.				
Years.	Merchandise.	Bullion and Specie.	Total.	OTAL. Merchandise. Bullion and Specie. TOTAL.				
Rupees	811,376	105,021	916,397	794,681	13,100	807,781		
1906 £	54,092	7,001	61,093	52,979	873	53,852		
Rupees	1,174,412	190,375	1,364,787	2.261,520	300	2,261,820		
1907	78,294	12,692	90,986	150,768	20	150,788		
Rupees	1,124,597	26,144	1,150,741	1,489,125	168,050	1,657,175		
1908	74,973	1,743	76,716	99,275	11,203	110,478		

Note.—Conversions into £ sterling have been made at the rate of 1s. 4d. per rupee.

No. 13.—TOTAL VALUE of IMPORTS and EXPORTS (including BULLION and SPECIE) from and to EACH COUNTRY, distinguishing the EXPORTS of DOMESTIC and OTHER PRODUCE, during the Year 1908.

			Exports.	
Countries.	Imports.	Produce of Seychelles.	Produce of Other Countries.	Total.
 United Kingdom	Rupees. 389,579	Rupees. 214,813	Rupees. 15,194	Rupees. 230,007
British Possessions and Protectorates: Cape Colony	144 5,636 — 12 117,302 21,084 390,512 — 186 — 524 23	4,070 29,865 1,074	167,165 1,000 20 —	4,070 29,865 1,074 306,663 11,677 65,118 6 670
TOTAL BRITISH POSSESSIONS AND PROTECTORATES	535,423	250,958	168,185	419,143
TOTAL BRITISH EMPIRE	925,002	465,771	183,379	649,150
Foreign Countries: Russia	969 16.268 	217,286 7,993 318 54,000 537,592 147,640 11,348 — 22,500 306 1,800 — — — — 1,008,783	111 1,686 2,200 246 	217,286 7,998 318 54,000 537,708 149,326 16,548 ————————————————————————————————————
TOTAL Rupees	1,150,741 76,716	1,469,654	187,621	1,657,175

Note.—Conversions into £ sterling have been made at the rate of 1s. 4d. per rupee. (a) So described in the original returns.

No. 14.—QUANTITIES and VALUE of PRINCIPAL ARTICLES (including Bullion and Specie) Imported from various Countries during the Year 1908.

IMPORTED.			COUNTRIES WHENCE IMPORTED.	Quantities.	Value.
Apparel, Wearing: United Kingdom		Rupres.	China, Porcelain, and Earthenware:		Rupees.
British Possessions	_	964 134	United Kingdom	_	1,565
France	-	1,658	British Possessions	-	164
Other Foreign Countries	-	65	France Other Foreign Countries	_	2,520 509
Total	_	2,821	Total		4,758
Articles de Mode :(a)					·
United Kingdom	i –	12,658	Coal and Coke:	Tons.	2.040
British Possessions France	_	328 5,191	United Kingdom	514	8,963
France Other Foreign Countries	=	133			
_	·	12.010	Coffee:	Kilos.	
Total	<u> </u>	18,310	Aden	46,252	16,509
			Other British Possessions Madagascar	4,119 5	1,855 6
Bags, Empty:	No.				10.050
United Kingdom Mauritius	7,250 35,500	2,085 10,262	Total	50,376	18,370
Other British Possessions	51,700	12,367	Cotton Manufactures		
Foreign Countries	22,300	6,148	(sec also "Thread"):		
Total	116,750	30,862	United Kingdom		93,455
2.00d1	110,100	30,002	Mauritius India		59 41,099
_			France	- !	9,180
Beer, Ale, and Stout :			Other Fereign Countries		801
United Kingdom Germany		3,509 380	Total	_	144,594
France	_	199			
Total		4,088	Cutlery (see under " Lamps. &c.")		
			Drugs: United Kingdom	İ	801
Bicycles, &c., and Ac- cessories:		1	United Kingdom British Possessions	=	1,197
United Kingdom	-	1,751	France	- ,	4,391
British Possessions France	-	81 133	Other Foreign Countries		16
Total			Total		6,405
10001		1,965	Flour :	Kilos,	
Biscuits:			India	143,406	25,719
United Kingdom	-	4,319	Other British Possessions	7,306	1,559
France	-	331	Total	150,712	27,278
Total	_	4,650			
			Furniture: United Kingdom		2,341
Boots and Shoes (Leather):	:		Mauritius	_	36
United Kingdom	_	14,165	Foreign Countries	-	559
British Possessions France		1,232 4,234	Total		2,930
Réunion	<u> </u>	12	Glassware :		
Total		10.00	United Kingdom	_	857
Total	_	19,643	India	! –	798
			France Other Foreign Countries	=	1,006 524
Butter and Ghee:					
United Kingdom India	=	1,488 3,217	Total	-	(b) 4,180
Other British Possessions	-	469	Grain and Pulse:		
Foreign Countries		389	Dholl and Lentils:	Kilos.	
Total	_	5,563	Mauritius	151	30
			India France	53,180 25	8,211
Candles:		}			
United Kingdom	_	233	Total	53,356	8,249
France		2,542	Discount Date.		
Total	_	2,775	Rice and Paddy: India	Kilos. 2,163,213	280,530
			Other British Possessions	6,780	1,010
	I	I	Madagascar	92,907	12,826
Caustic Soda :	i	1]	L	

Note.—The kilo = 2·2046 lbs.

(a) According to the Customs Tariff "Articles de Mode" include articles of millinery, both finished or unfinished, artificial feathers, clasps or buckles, ribbons, laco, and all articles made use of by milliners and modistes for purposes of ornamentation.

(b) Sic in original.

Ç

No. 14.—QUANTITIES and VALUE of PRINCIPAL ARTICLES (including Bullion and Specie) Imported from various Countries during the Year 1908—continued.

ARTICLES, AND COUNTRIES WHENCE IMPORTED.	Quantities.	Value.	ARTICLES, AND COUNTRIES WHENCE IMPORTED.	Quantities.	Value.
Haberdashery: United Kingdom India Other British Possessions France		Rupces. 37,298 4,676 867 35,732 872	Provisions: United Kingdom British Possessions Foreign Countries Total		Rupees. 12,909 2,094 1,948
Other Foreign Countries Total		79,445	rotal		10,001
Hardware and Cutlery, see under "Lamps, &c."			Soap: United Kingdom India Mauritius		6,361 1,162 1,912
Iron and Manufactures of Iron (see also "Lamps, &c."): United Kingdom			France Total		9,854
United Kingdom British Possessiors Germany France Madagascar	- - - -	66,488 1,622 9,581 4,616 40	Spirits and Liqueurs : United Kingdom Mauritius France		5,842 12,390 11,153
Total		82,347	Other Foreign Countries Tctal		29,768
Lamps, Hardware, and Cutlery: United Kingdom British Possessions France Other Foreign Countries		5,306 215 1,151 773	Stationery: United Kingdom Mauritius India		5,102 75 604 48
Total	_	7,445	France Total		$-\frac{660}{6,489}$
Machinery: United Kingdom France Total		28,956 413 29,369	Sugar (raw and refined) : United Kingdom Mauritius	-	95 46,147
Oil : Kerosine :		29,309	Other British Possessions Réunion Total		1.112 967 (a) 57,321
Mauritius Other British Possessions Russia	=	2,329 547 969	Tea :	Kilos.	
Total		8,774	United Kingdom British Possessions China	812 1,227 166	1,413 1,471 253
Paints, Colours, and Pig- ments:			Total	2,205	3,137
United Kingdom British Possessions Germany France	=	2,988 262 758 366	Thread of all kinds : United Kingdom France		1,751
Total	_	4,324	Total Tinware: United Kingdom	_	1,802
Paper: United Kingdom British Possessions Germany	=	963 195 12	India France	=	107 482 1,157
France		3,241 (a) 3,111	Tobacco of all kinds: United Kingdom		2,730
Perfumery: United Kingdom France		57 499	British Possessions Holland Réunion Other Foreign Countries	 	330 1,666 4,061 525
Total	-	556	Total Wine of all kinds :		(a) 9,042
Potatoes: India France	Kilos. 1,057 29,200	95 2,053	United Kingdom	=	601 125 84 49,998
Total	30,257	2,148	Total	_	(a) 49,020

Note.—The kilo = 2°2046 lbs.
(a) Sic in original.

No. 14.—QUANTITIES and VALUE of PRINCIPAL ARTICLES (including Bullion and Specie) Imported from various Countries during the Year 1908—continued.

ARTICLES, AND COUNTRIES WHENCE IMPORTED.	Quantities.	Value.	ARTICLES, AND COUNTRIES WHENCE IMPORTED.	Quantities.	Value.
Wood and Timber: Mauritius France		Rupers. 50 80	Bullion and Specie: Specie: Mauritius France	=	Rupces. 26,050 94
Total	-	130	Total		26,144
Woollen Manufactures: United Kingdom		924			
France		105	TOTAL VALUE OF ALL)	
Total		1,029	ARTICLES IMPORTED (IN- CLUDING BULLION AND SPECIE).	Rs. 1,	150,741 76,716

Note.—Conversions into £ sterling have been made at the rate of 1s. 4d, per rupee.

No. 15.—QUANTITIES and VALUE of PRINCIPAL ARTICLES of DOMESTIC PRODUCE EXPORTED to VARIOUS COUNTRIES during the Year 1908.

		,	during the real 1300.		,,,
ARTICLES, AND COUNTRIES TO WHICH EXPORTED.	Quantities.	Value.	ARTICLES, AND COUNTRIES TO WHICH EXPORTED.	Quantities.	Value.
Cloves: United Kingdom Hong Kong France Total	Xilos. 285 250 38 573	Rupees. 140 110 19 269	Manure: Guano: Mauritius	Tons. 1,900 1,800 1,800 6,419 750	Rupees. 57,000 54,000 54,000 192,570 22,500
_			Total	12,669	380,070
Cocoa: United Kingdom France Total	Kilos. 3,939 1.441 5,380	2,290 1,338 3,628	Oil, Cocoanut: Mauritius Aden India British East Africa Zanzibar	Hectolitres, 1,804 280 39 24 194	51,725 9,344 980 1,044
Cocoanuts: Zanzibar Mauritius Aden India France	No. 3,272 292,748 44,632 7,800 41,088	130 8,529 1,332 218 1,149	Cape Colony Madagascar Réunion Total Shells :	3,905	7,326 3,700 43,153 11,263 128,535
French Possessions	90,309	3,398	United Kingdom France		31,939 16,568
Total	479,849	14,756	Total		48,507
Coffee · United Kingdom Cape Colony Prance	Kilos. 26 740 2,039	10 370 1,020	Soap: Zanzibar Mauritius Madagasear Other Foreign Countries Total	Kilos. 63,130 65,918 269,172 25,963	21,859 21,923 102,121 8,743
Total Copra:	2,805 	1,400	Vanilla : United Kingdom France Switzerland	Kilos. 13,119 11,504 150	148,030 114,655 1,800
United Kingdom India France	48,977 444,034 1,593,657	9,571 60,581 322,404	Total	24,773	264,485
Total	2,081,668	392,556	TOTAL VALUE OF ALL ARTICLES OF DOMESTIC PRODUCE EXPORTED.	Rs. 1,4	97,970

Notes.—Conversions into £ sterling have been made at the rate of 1s. 4d. per rupee. The kilo = $2^{\circ}2046$ lbs.; the hectolitre (100 litres) = 22 gallons.

House of Commons Parliamentary Papers Online. Copyright (c) 2006 ProQuest Information and Learning Company. All rights reserved. 4

No. 16.—RATES and AMOUNT of CUSTOMS DUTIES levied on PRINCIPAL DUTIABLE ARTICLES IMPORTED, and on all DUTIABLE ARTICLES EXPORTED, during the Year 1908.

		Dur	IABLE	Artic	oles,				DURI	OF DUTY VIED NG THE R 1908.	Amount Received.
								•	· ·		1
		IN	PORT	Dutie	s.				n.		D
Ale, Beer, and Stout								per Hectolitre	Rs.	ets.	Rupees.
in wood ,, bottles (not abo	ve l lit	re enc	۳۷		•••		•••	per Doz. Bottles	i	50	1,184
								ad ral.	12	2 %	2,309
Coal and Coke			•••	•••				per 1,000 Kilos.	1	Ű0	514
Coffee	 ,		,	. ";; .	. ;	•••	•••		6	. 00	3,023
Cotton Manufactures					inds)	•••	•••	ad ral. per 100 Kilos.	1 12	2 <u>1</u> %	18,152 1.507
Flour Grain: Rice and Pad	dv			•••		•••		per 100 Au08.	0	75 (a)	16.971
Haberdashery					•••			" ad ral.		3 %	9,729
	•••	•••	•••	••						• 10	
Iron, Manufactured : Machinery : When using the								per 1,000 Kilos.	2	50)
When not using All other, includin	the cra	ne - bord	···	nd out	lorv	•••		ad val.	19	1 0/	8,515
Spirits of all kinds	g mmb		wares	ına cat				per Litre	1	12 180 (b)	105,637
Spirito or arr minas	•••	•••	;	•••	•••	•••	•••			ree. 14 % 50 (b)	,
Sugar : Refined and Sugar Other	Candy							per 100 Kilos.	5 2	00 00	12 5,243
											,
Tobacco:								TP: 3			
Unmanufactured		:	•••	•••	•••	•••	•••	per Kilo.	2	50 00	0.001
Manufactured (exc Cigars	ept cig		•••	•••	•••	•••		,,	3	00	8,261 357
Olgars	•••	•••	•••	•••	•••	•	•••	,,		00	
Wines: Not sparkling:								nun Haatalitus	9	00 (c)	,
In casks ,, bottles (not a	hove 1	 litre e		•			1	per Hectolitre per Doz. Bottles	2	00 (2)	11
, other vessels						•••			õ	09 (d)	} 15,656
Sparkling:								-		` ` ′	11
In bottle	•••	•••	•••	•••	Per	· bottle	not al	ove 1 litre each	0	30	Ŋ
TOTAL AMOU	NT OF	Duty	Rece	IVED (ON ALI	L ARTI	CLES	IMPORTED		{Rupces	225,494 15,033
											AMOUNT
		173	vnor-	Duti	120				Rs.	cte.	PAID INTO THE TREASURY.
		Е	RPORT	DUTI	E8.				rts.	cus,	
Mangrove Bark Guano Coral saturated with Cinnamon bark	 guano ((know:	 n as pl	 atin) a	 nd all	 phospl	 inte re	per Ton ,	1 1 1 2	00 00 00	Rs. 17,626 £ 1,175

Notes.—The kilo = 2·2046 lbs.; the hectolitre (100 litres) = 22 gallons.

Conversions into £ sterling have been made at the rate of 1s. 4d. per rupee.

(a) A rebate of \$\frac{1}{2}\$ of the duty is allowed on paddy on account of husks and chaff.

(b) No allowance for under-proof, but a proportionate increase for over-proof as ascertained by Sykes' hydrometer.

(c) And a further duty of Rs. 3 per degree or fraction of a degree of alcohol, and per hetclitre above 16 degrees. according to Gay Lussac's alcoholometer, contained in wines of the proper strength and nature.

(d) And a further duty of 3 cts. per degree or fraction of a degree of alcohol, and per litre above 16 degrees, according to Gay Lussac's alcoholometer, contained in wines of the proper strength and nature.

No. 17.—Amounts Deposited in and Withdrawn from the Government Savings Bank in each of the Years 1906, 1907, and 1908, with the Number of Depositors and the Total Amount standing to their Credit at the end of each of those Years.

Ì				AMOUNT.	
YEAT	RS.	Number of Depositors.	Doposited (including interest credited).	Withdrawn,	Standing to Credit of Depositors at end of Year (including interest oredited).
1906		315	Rupees. 203,825	Rupees. 140,130	Rupees. 131,546
1907		356	229,162	202,425	158,283
1908		351	80,097	114,670	123,710

SEYCHELLES.

No. 18.—Number of Post Offices and Postal Revenue and Expenditure in each of the Years 1906, 1907, and 1908.

							Expenditure.	
	Y	EARS.		NUMBER OF POST OFFICES.	Revenue. (a)	Salaries, &c.	Conveyance of Mails beyond the Colony.	Total.
			 		Rupee≈.	Rupees.	Rupees.	Rupees.
1906			 	3	22,033	10,621	30,141	40,765
1907			 	3	17,206	8,627	30,026	38,653
1908	•••	•••	 	3	18,424	10,500	36,592	47,092

(a) Exclusive of the following sums received from the sale of "Revenue Stamps":—

Rupees.

1906 ... 5,247

1907 ... 21,978

1908 26,874

No. 19.—ESTIMATED NUMBER of LETTERS, NEWSPAPERS, &C., DEALT WITH in each of the Years 1906, 1907, and 1908.

Delivery.		Years.		LETTERS.	Post Cards.	Newspapers.	BOOK PACKETS, SAMPLES, AND CIRCULARS.	Parcels,
	(1906		No. 33,000	No. 300	No. 11,800	No. 300	No.
Internal	1	1907 1908	1		,000		800 000	_
External (from and to	j	1906		123,600	20,200	90,700	25,220	1,421
places Abroad)	-)	1907 1908	- (6,800 0,000		,600 ,800	3,371 2,683
mom. r	1	1906		156,600	20,500	102,500	25,520	1,421
Total	1	1907 1908			,800 ,000		7,400 7,800	3,371 2,683

No. 20.—Number of Money Order Offices and Amount of Money Order Transactions between the Colony and Places Abroad in each of the Years 1906, 1907, and 1908.

YEARS.			AMOUNT OF MONEY ORDERS.											
		Number of		ISSUED IN T	HE COLONY	•	PAID IN THE COLONY. Issued in							
		Money Order Offices,		Payal	ole in									
			United Kingdom.	British Possessions.	Foreign Countries.	All Countries.	United Kingdom.	British Possessions.	Foreign Countries.	All Countries.				
1906		3	Rupees. 9,239	Rupees, 39,597	Rupees. 4,769	Rupees. 53,605	Rupees. 2,778	Rupees. 6,269	Rupees. 4,589	Rupees. 13,636				
1907	•••	3	9,000	53,115	8,079	70,194	1,203	7,722	2,613	11,538				
1908		3	29,206	219,651	32,055	280,912	2,385	6,086	2,515	10,986				

Note.—Money Orders to the value of Rs. 5,813 in 1905, Rs. 4,538 in 1907, and Rs. 4,207 in 1908, were also issued locally. British Postal Orders were also Issued and Paid as follows:—

		. 5.0			BRITISH POSTAL ORDERS.						
	YE	ARS.			ISSUED.	PAID.					
				-	Rupees.	Rupees.					
1906			••		1,814	792					
1907					2,867	897					
1908					2,435	873					

TELEGRAPHS AND TELEPHONES.—There are no telegraphs (other than the submarine cable, for particulars of which see note (a) Table No. 7), or telephones in Seychelles.

RAILWAYS.—There are no railways in the Colony.

AGRICULTURE.—It is stated in the original returns that it is not possible to give the acreage under crops, the principal of which are vanilla and cloves. Cocoanuts are also produced in large quantities, and coffee and cacao are grown, principally, for local consumption. For the quantities and values of principal articles of Colonial produce exported, see Table No. 15, p. 121.

LIVE STOCK.—In 1908 there were about 150 horses, 1,000 horned cattle, 200 sheep, 6,000 pigs and 500 goats in the Colony.

No. 21.—Average Prices of Various Articles of Use or Consumption in each of the Years 1906, 1907, and 1908.

		AVERAGE PRICES. 1906-7-8.									
									1	Rs.	cts.
Beef	•••						ne	rj	Kilo	0	50
Beer	•••	•••		•••			per rep			1	00
Butter, Sa	lt					•••	ne	rj	Kilo	1	60
Cheese	•••	•••	•••	•••			•	,,	!	1	25
Coffee		•••						,,	i	25 cts. t	o 50 cts.
Live Stock	:								!		
Goats	•••	•••	•••	•••		•••			Each	Rs. 10 t	
Horned	Cattle	•••	•••	•••			•••		-,, [Rs. 60 to	
Horses	•••	•••	•••			•••	•••		,,	Rs. 200 to	
Sheep	•••	•••	•••	•••	•••		•••		,,	Rs. 15 t	
Swine	•••	•••	•••	•••	•••	•••	•••		,,	Rs. 20 to	
Milk	•••	•••	•••	•••	•••	per Lit				0	25
Pork	•••	•••	•••	•••	•••	•••	pc	r ż	Kilo	0	40
Rice	•••	•••	•••	•••	•••	•••		,,		7 cts. to	
Salt Spirits :	•••	•••	•••	•••	•••	••		**		0	. 06
Brandy	•••	•••	•••	•••		•••	per rej	o. Q	uart	Rs. 2.50 cts. t	Rs. 3.50 cts
Whiskey	·	•••	•••		•••	•••		11		2	75
Sugar	•••	•••	•••	•••	•••	•••	pe	r ĵ	Kilo	18 cts. t	
Tea	•••	•••	••	•••		•••	•	,,		1	50
Tobacco, N		•••	•••	•••	•••	•••		,,			Rs. 5.
Wheaten I		•••	•••	•••	•••	•••	•••	pe	r Lb.	0	25
Wheaten F	lour	•••	•••	•••	•••	•••	per 1			24	00
Wine	•••	•••	•••	•••	•••	•••	per rej	v. Ç)uart	0	50

No. 22.—RATES of WAGES for VARIOUS DESCRIPTIONS of LABOUR in each of the Years 1906, 1907, and 1908.

	Dran	DIUTIO	ארטא	Labďt	10			RATES OF W	AGES.
	DESC		N OF	LABOU				1906-7-8	3.
Prædial (including	ratio	ns)				Per	Annum	Rs. R 120 to 10	ls. 58
Domestic			•••		•••		,,	120 ,, 24	10
Trades: Carpenters							,,	240 " 42	20
Masons	•••	•••	•••	•••	•••	•••	"	240 ,, 49	20
Blacksmiths	•••	•••			•••		,,	300 ,, 79	20

145

HONG KONG.

No. 1.—Area, and Population of each Sex, according to the Census taken in January of each of the Years 1897 and 1901, and in November, 1906.

					Population.		
AREA.	YEARS.			Males.	Females.	TOTAL.	
Sq. miles.				No.	No.	No.	
	١	Civil Population	}	148,585	59,454	208,039	
		Floating Population, and Shipping		21,807	11,916	33,723	
	1897 (Census)	Naval and Military		5,118	_	5,118	
	·	Тотац		175,510	71,370	246,880	
35}	{	Civil Population		180,760	63,045	243,805	
		Floating Population, and Shipping		25,402	14,698	40,100	
ľ	(Consue)	Naval and Military	•••	13,287	_	13,237	
		Тотај:		219,398	77,713	297,142	
481	1906 (Consus)	All Classes	•••	233,071	95,687	3,28,633	

Notes.—The above figures are exclusive of the area and population of cortain land leased on the Kowloon Peninsula to the British Government in 1898. The area of this territory (including New Kowleon) is about 3541 square miles, and the population numbered 102,254 persons in 1901 and 102,894 in 1906.

The territory of New Kowloon (with an area of 13 square miles) was, however, phased under the jurisdiction of the Hong Kong Sanitary Board in 1904, and the area and population (numbering 17,883 persons) of this territory are included in the figures given in the Table for 1906.

The estimated population of Hong Kong (including New Kowloon) was 330,488 persons (including the Naval and Military Forces), in 1908.

No. 2.—Number of Births and Deaths Registered as occurring in the British and Foreign Community and among the Chinese and Malays in each of the Years 1906, 1907, and 1908.

	Births.		Deaths.			
1906.	1907.	1908.	1906.	1907.	1908.	
No. 275	No. 276	No. 275	No. 273	No. 277	No. 283	
					9,271	
	No.	1906, 1907. No. No. 275 276 1,046 1,144	1906, 1907, 1908. No. No. No. 275 276 275 1,046 1,144 1,137	1906. 1907. 1908. 1906. No. No. No. No. No. 275 276 275 273 1,046 1,144 1,187 8,106	1906, 1907, 1908, 1906, 1907. No. No. No. No. No. No. 275 276 275 273 277 1,046 1,144 1,137 8,106 7,009	

Note.—The sexes of the births and deaths registered cannot be stated.

House of Commons Parliamentary Papers Online. Copyright (c) 2006 ProQuest Information and Learning Company. All rights reserved.

No. 3.—Number of Government and State-Aided Schools and Scholars of each Sex on the Rolls in each of the Years 1906, 1907, and 1908.

	NUMBER OF	Number	OF SCHOLARS ON T	HE ROLLS.						
KIND OF SCHOOL.	Sonools.	Males.	Females.	Total.						
		1906.								
Government (a) State-aided	15 72	No. 2,389 2,485	No. 557 2,304	No. 2,946 4,789						
TOTAL	87	4,874	2,861	7,735						
		1907.								
Government (a) State-aided	14 65	2,561 2,728	762 2,287	3,323 5,015						
TOTAL	79	5,289	3,049	8.338						
	·	190	08.							
Government (a) State-aided	14 58	2,471 2,952	557 2,411	3,028 5,363						
TOTAL	72	5,423	2,968	8,391						

⁽a) Inclusive of Queen's College, with 1,418 scholars on the rolls in 1906, 1,401 in 1907, and 1,270 in 1908.

No. 4.—Number of Persons Apprehended by the Police or Summoned before the Police Magistrates, and Number Convicted and Acquitted in the Superior and Inferior Courts of the Island (exclusive of the Marine Magistrate's Court), in each of the Years 1906, 1907, and 1908.

NUMBER OF PERSON	N8 API	PREHENDED (or Summone	D			{ 1906 1907 1908	20,128 19,716 15,966
					Number of Persons			
		YEARS,	For Gambling.	against Property.	For Offences against the Person.	For other Offences.	Total.	ACQUITTED OR DIS- CHARGED.
In Inferior Courts	{	1906 1907 1908	2,411 2,463 2,185	1,487 1,299 1,150	918 839 635	12,704 12,149 8,819	17,550 16,750 12,789	2,400 2,723 3,028
In Superior Courts	{	1906 1907 1908	=	-4 	32 38 22	6 10 4	42 48 26	25 21 33

No. 5.—NUMBER of PERSONS APPREHENDED by the POLICE or SUMMONED before the MARINE MAGISTRATE, and NUMBER CONVICTED and ACQUITTED in the MARINE MAGISTRATE'S COURT, in each of the Years 1906, 1907, and 1908.

	1906.	1907;	1908.
MARINE MAGISTRATE'S COURT.	No.	No.	No.
Persons Apprehended or Summoned	44	217	541
" Convicted	41	201	500
" Acquitted	3	16	41

No. 6.—TOTAL GROSS AMOUNT of the PUBLIC REVENUE and EXPENDITURE in each of the Years 1906, 1907, and 1908.

	 	 	1906.	1907.	1906.	
REVENUE Expenditure (a)	 	 { Dollars Dollars Dollars	7,035,012 769,454 6,832,611 747,317	6,602,280 708,370 5,757,203 617,700	6,104,207 527,760 7,929,478 6×5,569	

Note,—Conversions into £ sterling have been made at the rate of 2s. 21d. per dollar for 1906, 2s. 13d. for 1907, and 1s. 84d, for 1908.

(a) Inclusive of payments into the Sinking Fund for the redemption of the debt.

No. 7.—GROSS AMOUNT of the VARIOUS BRANCHES of the PUBLIC REVENUE and EXPENDITURE during the Year 1908.

Branches of	Rever	NUE.			Gross Amount.	BRANCHES OF EXPENDITURE.	GROSS AMOUNT.
Light Dues	···		•••		Dollars. 79,976	Governor	Dollars. 91,730
Rents:					1	Colonial Secretary's Department and Legislature	69,761
Lands			•••	•••	488,125	Treasury	61,670
Stone Quarries	•••	•••		•••	40,982	Registrar-General's Department	43,137
Markets	•••	•••	•••	•••	117,789	Public Works and Sanitary Departments	647,216
Slaughter Houses		•••	•••		86,339	Post Office	371,486
Other	•••				49,857	Audit Department	23,779
Stamp Dútics				•••	579,224	Harbour-Master's Department	163,580
Assessed Taxes (Police, I			Rates')	1,392,692	Police and Prison Departments	683,318
Licences:		,			-,,	Observatory	21,111
Arms					4.820	Judicial Departments	208,738
Opium Monopoly					1,452,000	Charitable Services	14,77:
Spirit Retailers', &c.					253,675	Education	205.87
Pawnbrokers'					86,668	Medical Departments	230,493
Boat, Junk, Steam					,	Botanical and Forestry Department	48,673
Passenger Ship				}	120,599	Pensions, Retiring Allowances and Gratuities	203,93
Carriages, Chairs, &c.				,	102,212	Charge on account of Public Debt	284,72
Companies Registers	•••		•••	•••	21,570	Works and Buildings :	,
Companies registers	•••		•••	•••	77.641	. "	512,330
Other Fines and Forfeitures			•••	•••	63,873	Extraordinary	2,343,340
	•••	•••	•••	•••		Military Expenditure :	2,010,010
Fees of Court				•••	37,957		45,55
Fees of Office, Reimburse	ments	-m-ma	, «c.:	1	33,503	Volunteer Expenses Contributions to the Imperial Government	. '
Surveying Steam Shi	ps and	otenin	Launc				1,250,16
Emigrants (Medical 1				•••	43,156	towards Expenses	374,07
Registration of Comp	anies	•••	•••	•••	6,789	Miscellaneous	37,4,07
" " Deed	3	•••		•••	25,268		
Storage of Gunpowd			•••	•••	9,831		
Engagement and Disc				•••	23,766		
Sunday Cargo-working				•••	28,600		
Medical treatment	•••		•••	•••	29,574	i	
Queen's College fees		•••	•••	•••	31,073	i	
Water (receipts from	n exc	C88 811	pply	and (121,693		
meter rents)	•••	•••	•••	Í	,		
Sale of Timber	•••	•••	•••	•••	4,591	İ	
Other	•••	•••	•••	•••	118,988	l	
Post Office	•••			•••	412,432		
Conservancy Contracts				•••	60,118	· ·	
Premiums on Land Sales		•••			69,358		
Miscellaneous	•••		•••	•••	29,173		
	,					i ·	
			(Dol	lars	6,104,207	Dollars , Dollars	7,929,47
Tor	ΛI.	•••	{£	••••	527,760	TOTAL SE	685,56
			ς ~	••••	32.,.00	(~	1

Note, -- Conversions into £ sterling have been made at the rate of 1s. 8id. per dollar.

No. 8.—TOTAL AMOUNT of PUBLIC DEBT OUTSTANDING at the end of each of the Years 1906, 1907, and 1908, with the RATES of INTEREST Payable thereon.

RATE	Purpose or		T OF PUBLIC OUTSTANDING		AMOUNT STANDING TO THE CREDIT OF THE SINKING FUND.			
of Interest.	LOAN.	1906,	1907.	1908.	1906.	1907.	1908.	
31 per cent {	Praya Reclama- tion, Central market, water, drainage and sewerage works,	£ 341,800	£ 341,800	£ 311,800	£ 41,370 (a)	£ 60,704 (a)	£ 74,898 (a)	
8½ " (b)	&c. Railways	J 1,143,988	1,143,933	1,143,933	110,000	220,000	330,000	
TOTAL		1,485,733	1,485,783	1,485,733	151,370	280,704	404,898	

⁽a) Market value of securities.
(b) This loan was advanced to the Viceroy of Wuchang under the provisions of Ordinance No. 11 of 1905. The annual amount of £110,000 repaid by the Viceroy was placed to the oredit of a special Loan Account, and advances were made therefrom for railway construction.

No. 9.—Number and Tonnage of British and Foreign Vessels Entered and Cleared in each of the Years 1906, 1907, and 1908.

					ENT	ERED.			OLEARED,						
	YEARS, B		Bri	British.		FOREIGN.		Total.		British.		Foreign.		TAL.	
			Vessels.	Tons.	Vessels.	Tons.	Vessels.	Tons.	Vessels.	Tons.	Vessels.	Tons.	Vessels.	Tons.	
1906	•••		5,090	6,020,840	17,318	5,228,393	22,408	11,249,233	5,071	6,011,132	17,071	5,192,712	22,142	11,203,844	
1907	•••	•••	5.288	5,922,830	18,531	5,589,393	23,819	11,512,223	5,296	5,923,703	18,545	5,596,965	23,841	11,520,668	
1908	•••	•••	5,053	5,895,486	17,687	5,268,900	22,740	11,164,386	5,062	5,897,346	17,635	5,245,385	22,697	11,142,731	

Note.—The above figures are exclusive of Junks engaged in the Coasting Trade, but inclusive of those engaged in Foreign Trade. For number and tonnage of Junks engaged in both the Coasting and Foreign Trade, see Table No. 13, p. 130.

No. 10.—Number and Tonnage of Vessels of each Nation Entered and Cleared, with Cargoes and in Ballast, during the Year 1908.

		-			ENTI	ERED.					CLE	ARED.		
NATIONAL VESSI		OF	With (Cargoes.	In Ba	LLAST.	To	TAL.	WITH CARGOES.		In Ballast.		Total.	
			Vessels.	Tons.	Vessels.	Tons.	Vessels.	Tons.	Vessels.	Tons.	Vessels.	Tons.	Vessels.	Tons.
British	•••	•••	4,814	5,543,748	239	351,738	5,053	5,895,486	4,876	5,530,115	186	367,231	5,062	5,897,346
Russian	•••	•••	11	29,649	2	4,677	13	34,326	13	34,326	_	_	13	34,326
Swedish	•••	•••	10	17,110	1	989	11	18,099	9	16,121	2	1,978	11	18,099
Norwegian	•••	•••	143	156,548	38	35,730	181	192,278	91	87,011	93	110,053	184	197,064
Danish	•••	•••	14	34,182	1	29	15	34,211	13	34,037	2	174	15	34,211
German	•••	•••	715	1,127,090	65	70,880	780	1,197,970	566	964,922	218	233,424	784	1,198,346
Dutch	•••	•••	76	177,542	21	23,472	97	201,014	75	168,070	23	35,388	98	203,458
Belgian	•••		1	2,903	_	_	1	2,903	_	_	_	_	_	_
French	•••	•••	460	581,878	3	1,638	463	583,516	455	575,795	7	5,594	462	581,389
Portuguese	·	•••	218	44,125	3	1,070	221	45,195	86	23,313	134	21,708	220	45,021
Italian	•••	•••	12	31,400	_	_	12	31,400	12	31,400	_	_	12	31,400
Austro-Hui	ngari	an	2,5	97,789	_	_	25	97,789	24	94,836	1	2,953	25	97,789
Chinese	•••		384	299,712	32	33,866	f 16	333,578	412	330,494	7	4,243	419	334,737
" Ju	nks (ı)	8,233	679,448	4,723	430,232	12,956	1,109,680	9,740	876,669	3,137	214,893	12,877	1,091,562
Japanese	•••	•••	417	1,022,655	17	26,885	434	1,049,540	362	862,647	72	190,218	434	1,052,865
American	•••	•••	36	244,084	3	2,005	39	246,089	34	217,893	ō	14,875	39	232,768
Steam Ship 60 tons tr Ports out Colony.	ading	z to [1,178	61,107	845	29,205	2,023	90,312	1,213	58,228	824	32,602	2,037	90,830
Other (b)	•••	•••	_		_	_	-	_	_	_	5	1,520	5	1,520
Total	***	•••	16,747	10,151,970 (c)	5,993	1,012,416	22,746	11,164,386 (c)	17,981	9,905,877	4,716	1,236,854	22,697	11,142,731

Note.—The tonnage of Sailing and Steam vessels of each nation entered and cleared cannot be given separately.

(a) Junks engaged only in the Foreign Trade. For particulars of Junks engaged in the Coasting Trade, see Table No. 13, p. 130.

(b) Under no flag, the vessels not being registered.

(c) Sio in original.

No. 11.—Number and Tonnage of British and Foreign Vessels Entered and Cleared from and to each Country, with Cargoes and in Ballast, during the Year 1908.

								e Year 1908.			
	WITH C	ARGOES.			In Ba	LLAST.		WITH	CARGOES .	ND IN B	ALLAST,
Bri	TISH.	For	EIGN.	Bar	risii.	For	EIGN.	Ви	тізн.	For	EIGN.
Vessels.	Tons.	Vessels.	Tons.	Vessels.	Tons.	Vessels.	Tons.	Vessels.	Tons	Vessels.	Tons.
	•	•			ENTE	RED.				·	-'
153	533,641	13	46,519	_	_	, <u> </u>	_	153	533,641	13	46,519
1	2,874	- .	_	2	5,875	; <u> </u>	_	3	8,749	_	_
145	389,439	64	895 155,931	_		5	- 4,239	— 145	389,439	69	895 160,170
9	14,796	26	31,898	_ '		_	_	9	14,796	26	31,898
48	105,965	27	58,948	-	-	-	-	48	105,965	27	58,948
27	, i	_	-	_	-	_	-	27	88,804	_	_
11	35.325	142	512,888	-	-	2	45	11	35,325	144	512,933
1	3,301	5	6,496	-	-	1	1,453	1	3,301	6	7,949
53	88,968	52	98,003	-	-	1	907	53	88,968	53	98,910
67	88,448	83	88,756	=	=	=		67	88,448	83	33,324 88,756
927	740,949 9,133	781 221	87,707 242,046	_ 1	1,042	340	27,335	928 7	741,991 9,133	1,121 221	115,042 242,046
93	116,835	249	197,567	1	2,183	2	654	94	119,018	251	198,221
				217	301,099	5,376	589,531 4 677	3,031	2,577,101 3,630	15,010	2,087,947 19,155
178	520,150	346	1,011,444	7	17,643	1	11,408	185	537,793	350	1,022,852
2	5,760	79	70,113	- 2	4,819	7	7,107	4	10,579	86	7,444 77,220
188	250,516	4	440,859 4.083	5	5,787 8,438	9	8,334	193	258,954	13	12.417
1	· · · · · · · · · · · · · · · · · · ·	-,	-	1	3,076	_	-,	_	1 .	ř	
											1,094
4,814	<u> </u>		4,608,222	239		~	660,678	5,053			5,268,900
				CLEARED.							
87	337,777	22	87,471	_	_	! -	_	87	337,777	22	87,471
4	11,809			_	_	_	_	4	11,809		
				- 10	27 000	19	17 519				895 193,195
:	13,152			2	3,905			10	17,057	24	30,097
4	5,418			1	1,776	_	-	5	7,194		-
	, ,					_	-		1 ' 1		32,899 25,258
i				1	1,010	_	_		'		1
_ '	2,816	113	50,064	_	_	8	5,757	- 1	-,340	135	406,332 55,821
15	32,203	1	73,759	22	59,971	26	52,232	37	92,174	57	125,991
56 931	100,877 743,234	61 845	93,521 86,156		47,019	76 273	95,894 33,177	85 931	743,234	137 1,118	189,415 119,333
2	6,016	68	72,838	9	17,812	30	36,915	11	23,828	98	109,753
83	87,814	191	144,337	31	46,073	74	84,715	114	133,887	265	229,052
				19	23,989	3,957	371,141				2,522,097 19,035
114	333,693	160	507,257	21	45,327	51	138,023	135	379,020	211	645,280
37	114,108	67	347,390	4	10,885	1	13,323	41	124,993	68	48,541 360,713
201	283,789 3,416	17 2	33,135 2,338	5 1	16,496 1,721		_	3	5,137	2	37,799 2,338
7	16,719	2	3,653	2	4,562	1	417		21,281	3	
4,876			4,375,762	186	~~~~		869,623	5,062			5,245,385
17,981 9,905,877				4,716 1,236,854				22,697 11,142,731			
	Vessels. 153 1 145 9 48 27 11 1 53 -67 927 7 93 2,814 3 178 6 2 77 188 1 1 3 4,814 87 4 1 108 8 4 17 37 1 15 56 931 2 83 3,150 14 17 2 83 3,150 2 7	BRITISH. Vessels. Tons. 153 533,641 1 2,874 145 389,439 9 14,796 48 105,965 27 88,804 11 35,325 1 3,301 53 88,968 67 88,448 927 740,949 7 9,133 93 116,835 2,814 2,276,002 3 3,633 178 520,150 6,726 2,5760 77 25,754 188 250,516 1 2,316 3 2,556 4,814 5,543,748 16,10,151, 87 337,777 4 11,809 1 2,149 108 250,612 8 13,152 4 4 5,418 17 40,857 37 130,069 1 2,846 15 32,203 56 10,857 931 6,016 83 87,814 3,150 2,967,418 15 32,203 56 10,0877 743,234 6,016 83 87,814 3,150 2,967,418 15 33,693 1 4,876 5,530,115 17,4876 5,530,115	Vessels. Tons. Vessels. 153 533,641 13 1 2,874 — 145 389,439 64 9 14,796 26 48 105,965 27 27 88,804 — 11 35,325 142 1 3,301 5 53 88,968 52 — — 100 67 88,448 83 927 740,949 781 7 9,133 221 93 116,835 249 2,814 2,276,002 9,634 3 3,630 8 178 520,150 346 6 6,726 8 25 7,600 79 77 257,584 89 188 250,516 4 2,316 4 11,933 16,747 10,151,970 4 11,809<	British Foreign Fore	British Foreign British Vessels Tons Vessels	British Foreign British	British	British Foreign British Foreign	British Foreign Foreign Fore	Britsh Foreign Britsh Foreign Britsh Britsh	Portion Port

Notes.—The above figures are exclusive of Junks engaged in the Coasting Trade, but inclusive of those engaged in Foreign Trade. For number and tonnage of Junks engaged in both the Coasting and Foreign Trade, see Table No. 13 on the next page.

(a) So described in the original Returns.

(b) Including shipping with "North America."

130 Hong kong.

No. 12.—NUMBER and TONNAGE of VESSELS ENTERED and CLEARED at EACH PORT, with CARGOES and in BALLAST, during the Year 1908.

	I		ENT	ERED.			CLEARED.						
Ports	With	Cargoes.	In Ballast.		T	TOTAL.		WITH CARGOES.		ALLAST.	Total.		
	Vessels.	Tons.	Vessels.	Tons.	Vessels.	Tons.	Vessels.	Tons.	Vessels.	Tons.	Vessels.	Tons.	
Aberdeen	33	1,322	2	94	35	1,416	10	360	16	480	26	84	
Cheung Chaú	16	668	8	326	21	994	14	513	3	159	17	67	
Hunghòm	27	855	5	200	32	1.055	15	439	17	616	32	1,05	
Saikung	6	119	3	72	9	191	3	106	3	51	6	15	
Shau-Ki Wán	22	815	14	515	36	1,360	73	3,440	27	1,236	100	1,67	
Stanley	2	34	1	20	3	54	2	50	1	4	3	5	
Tai O	15	442	2	64	17	506	6	188	10	243	16	· 43	
Victoria	16,275	10,126,736	5,872	1,005,749	22,147	11,132,485	17,600	9,886,628	1,443	1,220,765	22,043	11.107,39	
Yaumati	351	20,979	86	5,346	437	26,325	258	14,153	196	13,300	454	27,45	
TOTAL	16,747	10,151,970	5,993	1,012,416	22,740	11,164,386	17,981	9,905,877	4,716	1,236,854	22,697	11.142.73	
-													

Note.—The above figures are exclusive of Junks engaged in the Coasting Trade, but inclusive of those engaged in Foreign Trade. For number and tonnage of Junks engaged in both the Coasting and Foreign Trade, see the next Table.

No. 13.—Total Number and Tonnage of Junks Entered and Cleared, with Cargoes and in Ballast, distinguishing those engaged in the Coasting and Foreign Trades, during the Year 1908.

				ENT	ERED.			CLEARED.					
_		WITH C	ARGOES.	IN BALLAST.		TOTAL.		WITH CARGOES.		IN BALLAST.		TOTAL.	
		Vessels.	Tons.	Vessels.	Tons.	Vessels.	Tons.	Vessels.	Tons.	Vessels.	Tons.	Vessels,	Tons.
Junks.													
Coasting Trade			Cannot	be stated.		20,567	929,238	Cannot be stated.			20,384	919,23	
Foreign Trade	•••	8,233	679,448	4,723	430,232	12,956	1,109,680	9,740	876,669	3,137	214,893	12,877	1.091,58
TOTAL			-	-	-	33,523	2,038,918		_	_	_	33,261	2,010,78

No. 14.—TRADE RETURNS:—There is no Customs House in Hong Kong, and no complete Returns of Trade can be given. The quantities, however, of the Imports and Exports of Opium are available, which, in each of the years 1906, 1907, and 1908, were as follows:—

								OPIUM.								
DESCRIPTION OF OPIUM.									IMPORTS.		Exports.					
								1906.	1907.	1908.	1906.	1907.	1908.			
Indian (M	alwa, I	atna,	and Ber	nares)			Chests.	43,054	38,572	38,297	44,231	38,725	36,474			
Persian	•••					•••	"	2,646	2,217	3,491	1,706	3,846	3,349			
Turkigh	•••						n	987	4	5	985	25	5			
Chinese		•••	•••		•••		,,	880	50	28	654	106	28			
			TOTAL				"	47,567	40,843	41,821	47,576	42,702	39,856			

131

nond kon

No. 15.—Number of Post Offices, and Postal Revenue and Expenditure, in each of the Years 1906, 1907, and 1908.

	YEARS.				NUMBER OF P	OST OFFICES. In China (Agencies).	Revenue.	Expenditure. (a)
190)6				3	11	£ 45,987	£ 39,319
190)7				3	11	47,790	39,317
190	08		•••		5 .	11	35,658	32,118

Note.—For rates of conversion into £ sterling, see Note to Table No. 6.
(a) Including cost of conveyance of mails beyond the Colony, and also of the share of mail subsidy.

No. 16.—Number of Letters, Parcels, &c., Dealt with in each of the Years 1906, 1907, and 1908.

	V.	ARS.			Correspondence	DEALT WITH (i. Despatched).	e., Received and
	11.	ARS.			Letters (Insured only).	Parcels.	Registered Articles.
1906					550	131,301	795,036
1907			•••		706	146,908	830,892
1908	• •••		•••	••• 1	1,068	155,303	793,783

No. 17.—Amount of Money Order Transactions between the Colony and Places abroad in each of the Years 1906, 1907, and 1908.

		!	AM	OUNT OF A	IONEY ORD	ERS.	
Countries.	CURRENCY.		Issued.	<u></u>		Paid.	
		1906.	1907.	1908,	1906.	1907.	1908.
United Kingdom	£	18,845	17,400	13,160	12,584	17,278	17,107
Commonwealth of Australia, New	£	2,178	2,341	1,842	24.124	31,013	24,634
Zealand and South Africa. Germany	Marks	40,062	31,984	26,618	33,158	63,255	125,842
India and Ceylon	Rupees	284,049	248,060	210,144	160,938	157,282	147,902
United States and Canada	Gold Dollars	7,469	6,621	7,096	23,965	32,219	22,972
Japan	Yen	198,691	256,758	207,035	44,035	45,714	84,705
Straits Settlements, Borneo, Siam, &c.	Silver Dollars	62,417	60,302	89,231	92,016	107,745	107,455
British Postal Orders	£	9,248	11,764	12,047	2,208	3,269	5,458
Local Postal Orders	Silver Dollars	15,497	22,878	30,198	15,497	22,878	30,198

Note.—There were 2 Money Order Offices (1 in Hong Kong and 1 in Shanghai) open in each of the above-mentioned years.

AGRICULTURE.—The principal products are yams, sweet potatoes, paddy and green vegetables, but the quantities produced cannot be stated.

16189

No. 18.-Number of various Kinds of Live Stock in each of the Years 1906, 1907, and 1908.

YEARS.	Horses.	HORNED CATTLE.	Ѕнеер.	GOATS.	
1906	No. 175	No. 1,077	No.	No. 160	
1907	160	1,158	3	153	
1908	173	1,031	1	113	

No. 19.—Average Prices of various Articles of Use or Consumption in each of the Years $\cdot 1906,\,1907,\,\text{and}\,\,1908.$

Artic	CLES.	1906.	1907.	1908,
Wheaten Flour Wheaten Bread Horned Cattle Horses Sheep Goats Swine Milk Butter, Salt Fresh (a) Cheese Beef Mutton Pork Rice Coffee Tea Sugar Salt, Table Brandy Wine Beer Beer Tobacco (Cake) " in Tins	per Bag (50 lbs.) per Lb per Head " per Picul per Quart per Lb " .	Dollars cts. Dollars cts. 3 08 to 3 30 0 05 " 0 08 18 00 " 90 00 From 100 00 10 00 to 15 00 6 00 " 9 00 17 00 " 21 50 0 20 " 0 24 0 45 " 1 00 0 45 " 0 55 0 17 " 0 32 0 24 " 0 32 0 25 " 0 40 0 04 " 0 07 0 30 " 0 35 0 90 " 1 00 0 70 " 0 08 0 26 " 0 30 9 00 " 30 00 9 00 " 28 00 0 25 " 0 50 0 60 " 1 20	Dollars cts. Dollars cts. 2	Dollars ets. Dollars ets. 2 00 to 3 00 0 06 " 0 08 15 00 " 60 00 From 100 00 10 00 to 15 00 0 20 " 0 24 0 30 " 0 38 0 60 " 0 76 0 46 " 0 50 0 18 " 0 40 0 22 " 0 40 0 02 " 0 30 0 22 " 0 40 0 20 " 0 30 0 22 " 0 40 0 08 " 0 09 0 20 " 0 40 0 75 " 0 80 0 08 " 0 10 0 27 " 0 30 10 00 " 30 00 2 00 " 40 0 00 " 30 00 2 00 " 40 0 00 " 30 00 2 00 " 40 0 00 " 30 00 2 00 " 40 0 00 " 30 00 2 00 " 40 0 00 " 30 00 2 00 " 40 0 00 " 30 00 0 00 " 1 60

Note.—A Picul == 133½ lbs. avoirdupois.

(a) Supply very limited.

No. 20.—Average Rates of Wages for various Descriptions of Labour in each of the Years 1906, 1907, and 1908.

			Descri	PTI	on of L	ABOU	R.			1906-7-8.
Domestic	Serve	ints er	nployed	by	Chinese	*		/	ner Annum	\$24 to \$144 (a)
Domestic	} ,	,	11		Foreign	ers			,,	\$60 ,, \$240
Prædial	•••		•••	•••	•••		•••			\$6 ,, \$60 (a)
Trades (C	hinese	Workn	ien)	•••					per Annum	\$96 to \$108 (a)
Ordinary Black	compet smiths			:					per Day	60 cts. to \$1 50 cts.
Carpe	nters a	nd Joi	ners			٠.	•••	•••	,,	50 ets. " 75 ets. (a)
Mason	ns and	Brickl	iyers		• * •		•••		"	50 ots. " 60 cts. (a)
Labor	irers	•••	•••			•••	•••		"	30 cts. " 60 cts.

(a) With board and lodging.

COMMONWEALTH OF AUSTRALIA.

[Extracted from the Official Statistics issued by the Commonwealth Bureau of Census and Statistics, except where otherwise stated.]

No. 1.—Area, and Population of each Sex, according to the Census taken in each of the Years 1891 and 1901 and as estimated on 31st December, 1908.

•	Area				P	OPULATION	(a).				
STATES.	(accord- ing to latest	Census of 1891.			Census of 1901.			Estimated	on 31st December, 1908.		
	Returns).	Males.	Females.	Total.	Males.	Females.	Total.	Males.	Females.	Total.	
New South Wales Victoria SouthAustralia(in- cluding Northern Territory) Western Australia Tasmania Queensland	Sq. Miles. 310,372 87,884 } 903,690 975,920 26,215 670,500	612,562 598,414 166,801 29,807 77,560 223,779	519.672 541,991 153,630 19,975 69,107 169,939	1,132,234 1,140,405 320,431 49,782 146,667 393,718	710,005 603,720 184,422 112,875 89,624 277,003	644,841 597,350 178,182 71,249 82,851 221,126	1,354,846 1,201,070 362,604 184,124 172,475 498,129	849,164 636,102 216 858 154,625 95,325 299,953	742,509 635,072 190,321 112,486 90,499 252,392	1,591,673 1,271,174 407,179 267,111 185,824 552,345	
TOTAL COMMON-	2,974,581	1,708,923	1,474,314	3,183,287	1,977,649	1,795,599	3,773,248	2,252,027	2,023,279	4.275,306	

⁽a) Exclusive of aborigines living in an uncivilized state, estimated at 148.000 in 1901, according to the "Statistical Account of Australia and New Zealand."

No. 2.—Total Number of Births and Deaths of each Sex, and of Marriages, in the several States of the Commonwealth in each of the Years 1906, 1907, and 1908.

States.		Віктня.			DEATHS.		
STATES.	Males.	Females.	TOTAL.	Males.	Females.	TOTAL.	Marriages.
				1906.		•	
New South Wales	 21,066 15,716 4,617 4,043 2,792 7,280 55,514	19,882 15,128 4,329 3,757 2,541 6,739	10,948 30,844 8,946 7,800 5,338 14,019	8,715 8,342 2,109 1,878 1,118 3,212	6,260 6,895 1,822 1,206 893 1,883	14,975 15,237 3,931 3,084 2,011 -5,095	11,551 8,930 2,681 2,261 1,399 3,588
	***************************************			1907			
New South Wales Victoria South Australia Western Australia Tasmania Queensland TOTAL COMMONWEALTH	 21,604 15,986 4,689 3,962 2,797 7,451	20,597 15,379 4,549 3,750 2,494 7,089	42,201 31,365 9,238 7,712 5,291 14,540	9,444 7,977 2,087 1,866 1,083 3,482	6,967 6,562 1,741 1,065 915 2,116	16,411 14,539 3,828 2,931 1,998 5,598	12,187 9,575 3,079 2,114 1,410 4,105
				1908.			
New South Wales Victoria South Australia Western Australia Tasmania Queensland TOTAL COMMONWEALTH	 21,605 16,071 4,949 3,908 2,818 7,677	20,853 15,026 4,841 8,762 2,797 7,153	42,458 31,097 9,790 7,755 5,615 14,880	9,298 8,816 2,106 1,800 1,112 3,500	6,757 6,950 1,811 1,079 1,017 2,180	16,055 15,766 3,917 2,879 2,129 5,680	· 12,641 9,335 3,122 2,012 1,432 4,009

16189

No. 3.—Number of Immigrants and Emigrants of each Sex, from and to various Countries beyond the Commonwealth, in each of the Years 1906, 1907, and 1908, distinguishing White and Coloured Races.

COUNTRIES		Immigrants.			EMIGRANTS.				
AND RACES	Males.	Females.	TOTAL.	Males.	Females.	TOTAL.			
	-		190	06.					
United Kingdom	7,529	5,115	12,674	5,397	4,277	9,674			
Dominion of New Zealand	14,515	7,630	22,145	13,962	8,161	22,426			
Other British Possessions	8,347	2,512	10,859	7,553	2,312	9,865			
Foreign Countries	5,921	2,565	8,486	7,176	2,158	9,334			
(White	33,157	17,618	50,775	27,804	10.002	44.000			
Races { White	3,155	234	3.389	6,284	16,885 326	44,689 6,610			
TOTAL COMMONWEALTH	36,312	17,852	54,164	34,088	17,211	51,299			
	1907.								
United Kingdom	10,455	6,739	17,194	5,860	4,624	10,484			
Dominion of New Zealand	17.638	9,787	27,425	15,026	9.266	24,292			
Other British Possessions	11,007	3,750	14,757	8,681	2,445	11,126			
Foreign Countries	6,655	2,607	9,262	7,803	2.419	10,222			
(White	41,959	22,685	64,644	29,633	18,331	47,964			
Races { White Coloured	3,796	198	3,994	7,737	423	8,160			
TOTAL COMMONWEALTH	45,765	22,883	68,638	37,370	18,754	56,124			
			190	8.					
United Kingdom	12,939	8,177	21,416	6,964	5,122	12,086			
Dominion of New Zealand	17,355	9,002	26,357	17,685	9,904	27,589			
Other British Possessions	10,044	3,437	13,481	8,203	2,528	10,781			
Foreign Countries	8,339	2,615	10,954	6,759	1,893	8,652			
White									
Races { White	44,518 4,159	23,837 194	67,855 4,353	34,259 5,352	19,251	53,510 5,548			
TOTAL COMMONWEALTH	48,677	23,531	72,208	39,611	19,447	59,058			

No. 4.—STATISTICS of STATE SCHOOLS for each of the Years 1906, 1907, and 1908. [Extracted from the Returns issued by the several States of the Commonwealth.]

				STATE S	onoors.					
States.		NUMBER OF STATE SCHOOLS IN OPERATION	Number of Teachers		ARS ON THE		Number of Scholars			
		DURING THE YEAR.	(EXCLUDING MONITORS).	Males.	Females.	TOTAL.	IN AVERAGE ATTENDANCE.			
			1906,							
New South Wales (a) Victoria (b) South Australia Western Australia Tasmania Queensland	:::	2,885 1,994 708 376 352 (c) 1,089	5,563 4,598 1,256 793 476 2,401	125,525 118,727 Cannot 1 15,135 13,009 55,244	111,968 110,452 oe stated. 13,792 11,212 51,611	237,493 229,179 57,270 28,927 24,221 106,855	152,646 142,216 40,489 24,973 13,729 69,771			
TOTAL COMMONWEALTH		7,404	15,087	_	_	683,945	443,824			
				190	7.		·			
New South Wales (a) Victoria (b) South Australia Western Australia Tasmania Queensland		3,050 2,019 707 395 354 (c) 1,089	5,745 4,721 1,253 797 488 2,394	123,861 119,953 Cannot 15,278 13,377 54,586	111,875 111,806 be stated. 13,796 11,780 50,796	235,736 231,759 54,560 29,074 25,157 105,382	152,607 147,270 37,861 24,950 14,464 66,849			
TOTAL COMMONWEALTH		7,614	15,393			681,668	144,001			
				190	8.					
New South Wales (a) Victoria (b) South Australia Western Australia Tasmania Queensland		3,135 2,045 690 423 362 (c) 1,104	5,728 4,665 1,295 818 500 2,413	122,383 120,741 Cannot 1 15,714 11,600 54,460	110,741 113,152 be stated. 14,296 13,160 50,976	233,124 233,893 54,157 30,010 27,760 105,436	156,000 143,551 38,193 25,141 15,952 67,309			
Total Commonwealth		7,759	15,419	_	_	681,380	446,146			

⁽a) The figures for New South Wales include particulars of State High Schools: in 1908, there were five of these schools with 969 schoolars on the roll and 728 in average attendance.
(b) For the school years ended 30th June, 1906, 1907, and 1908 respectively.
(c) Number of school departments.

No. 5.—Statistics of Private Schools for each of the Years 1906, 1907, and 1908. [Extracted from the Returns issued by the several States of the Commonwealth.]

			PRIVATE S	Schoors.			
States.	Number of	NUMBER OF	Scно	LARS ON THE	ROLL.	NUMBER OF SCHOLARS IN	
	PRIVATE - SCHOOLS.	TEACHERS.	Males.	Females.	Total.	AVERAGE ATTENDANCE.	
			190	6.			
New South Wales (Dec. Quarter) Viotoria (a) South Australia Western Australia Tasmania (a) Queensland	852 757 215 108 204 167	3,557 2,397 718 363 612 679	25,378 24.144 4,948 3,314 3,958 5,786	33,334 28,049 5,602 4,201 4,875 8,381	58,707 52,193 10,545 7,515 8,833 14,117	46,942 Not stated. 9,758 6,382 Not stated. 11,956	
TOTAL COMMONWEALTH	2,303	8,326	67,468	84,442	151,910		
ļ			190	7.		i and the second	
New South Wales (Dec, Quarter) Victoria (a) South Australia Western Australia Tasmania Queensland	806 751 209 112 187 163	3,524 2,313 710 389 (d) 612 675	24,915 24,843 5,864 3,464 4,237 6,051	32,525 28,528 5,925 4,175 5,092 8,290	57,440 53,371 11,289 7,689 9,329 14,341	(b) 46,697 (d) 42,000 9,381 6,358 (d) 7,463 11,998	
TOTAL COMMONWEALTH	2,228	8,223	68,874	84,535	153,409	123,897	
		<u>'</u>	190	1908.			
New South Wales (Dec, Quarter) Viotoria (a) South Australia Western Australia Tasmania Queensland	792 696 200 118 156 157	3,501 2,188 718 396 (d) 468 665	24,445 25,191 5,428 3,590 3,940 5,934	32,666 28,845 5,837 4,491 4,508 8,164	57,111 54,036 11,260 8,081 8,448 14,098	(b) 48,203 Not stated, 9,321 6,561 (d) 5,700 11,928	
Total Commonwealth	2,119	7,996	68,528	84,511	153,034		

⁽a) For the sencel years ended 30th June, 1906, 1907, and 1908 respectively.

(b) Average daily attendance for the whole year. (c) The returns are stated to be incomplete. (d) Estimated figures. 16189

House of Commons Parliamentary Papers Online. Copyright (c) 2006 ProQuest Information and Learning Company. All rights reserved. No. 6.—Number of Persons Apprehended or Summoned, and Number Convicted and Acquitted in Inferior Courts in each of the Years 1906, 1907, and 1908.

[Extracted from the Returns issued by the several States of the Commonwealth.]

			INF	erior cou	RTS.				
States.	Number of		Number o	F PERSONS (Convicted.		Number of		
	PERSONS APPREHENDED OR SUMMONED.	For Offences against Property,	against	For Offences against Good Order.	For other Offences.	TOTAL.	PERSONS ACQUITTED OR DIS- CHARGED.		
				1906.					
New South Wales	65,197	3,469	1,500	37,294	12,546	54,809	9,102		
Arrests	22,814	1,339	463	13,613	374	15,789	6,497		
Victoria { Summonses (a)	25,430	642	433	4,743	15,459	21,277	4,097		
South Australia	6,324		Cannot	be stated.		5,249	907		
Western Australia (b)	11.604	913	302	6,592	2,200	10,007	(f) 1,597		
Tasmania	6,391	420	102	2,802	2,125	5,449	887		
Queensland (c)	18,849	1,016	1.013	12,	827	14,856	(d) 3,553		
	1907.								
New South Wales	67,183	3,209	1,587	40,522	12,785	58,103	7,950		
Arrests	22,679	1,257	408	12,781	311	14,757	7,405		
Victoria $\left\{ \text{Summonses } (a) \dots \right\}$	38,008	614	423	4,900	26,037	31,974	5,990		
South Australia	6,347	347	152	3,672	1,181	5,352	890		
Western Australia (b) (c)	9,976	899	266	6,263	2,075	9,503	(f) 1,473		
Tasmania	6,258	329	109	2,841	2,055	5,334	878		
Queensland (c)	18,621	886	440	9,796	3,260	14,382	(d) 3,775		
				1908.) 			
New South Wales	66,233	3,282	1,494	40,268	12,586	57,630	7,588		
(Arrests	20,182	1,154	317	9,387	509	11,367	8,282		
Victoria Summonses (a)	38,596	851	472	5,108	25,907	32,338	6,214		
South Australia	6,589	369	168	3,861	1,266	5,664	836		
Western Australia (b) (c)	9,778	761	288	5,391	2,010	8,395	(f) 1,378		
Tasmania	7,048	429	146	3,396	1,932	5,903	1,082		
Queensland (c)	19,687	1,048	379	11,241	3,108	15,776	(d) 8,494		
				<u> </u>					

⁽a) The figures for "Summonses" represent the number of effences dealt with for which Summonses were issued.

⁽b) The figures represent the number of persons (excluding aborigines and lunatics) dealt with in Inferior Courts of Justice. The number of affences for which persons (other than aborigines and lunatics) were apprehended or summoned was 14,478 in 1906, 13,968 in 1907, and 12,685 in 1908.

⁽c) The figures represent the number of cases dealt with by Benches of Magistrates.

⁽d) Including cases remanded and also those in which the bail was estreated.

⁽a) Excluding neglected children, of whom 103 were brought before the Magistrates' Courts in 1907, and 197 in 1908.

⁽f) Including persons committed for trial to Higher Courts.

15/

COMMONWEALTH OF AUSTRALIA.

No. 7.—NUMBER of PERSONS CONVICTED and ACQUITTED in SUPERIOR COURTS in each of the Years 1906, 1907, and 1908.

[Extracted from the Returns issued by the several States of the Commonwealth.]

				superio	R COURTS.		
States.			Number	or Persons C	ONVICTED.	•	Number of Persons
		For Offences against Property.	against	For Offences against Good Order.	For other Offences.	TOTAL.	ACQUITTED OR DISCHARGED.
				19	006.		
New South Wales		455	142	8	102	707	(a) 478
Victoria		220	80	2	37	339	160
South Australia			Cannot 1	be stated.		92	37
Western Australia (b)	•••	55	66	157	111		
Tasmania		26	5	1	<u>I</u>	32	15
Queensland		172	71	2:	3	266	(a) 161
			1	19	907.	!	<u> </u>
New South Wales		394	153	8	74	629	510
Victoria		238	91	5	34	368	130
South Australia		50	15	1	8	74	41
Western Australia (b)		82	38	2	4	144	94
Tasmania		29	ō		5	39	21
Queensland		163	78	3	4	275	(a) 232
			<u> </u>	19	008.	(:
New South Wales		384	144	12	74	614	520
Victoria		287	92	5	31	365	134
South Australia		39	20	,	8	68	30
Western Australia (b)		254	58			322	90
Tasmania		201	7	i	2	29	12
Queensland		203	84	20		307	208
4mmmmmm *** ***	,		"		-	,,,,	

⁽a) Including cases in which the jusy disagreed or where the prisoner was found Insane.

E 5

⁽b) The figures represent the number of cases brought before the Superior Courts.

No. 8.—Number of Insolvencies and Amount of Liabilities, Assets, and Deficiencies in each of the Years 1906, 1907, and 1908.

[Extracted from the Australian Commonwealth Official Year Book, 1908, and from various returns issued by the several States of the Commonwealth.]

States.	Number of Insolvencies	AMOUNTS AS SHO SCHEI		DEFICIENCIES.
	(Petitions filed)	Liabilities.	Assets.	
		1900	3.	
New South Wales	406	£ 179,740	£ 93,201	£ 86,539
Victoria	517	231,828	81,144	150,684
South Australia	93	59,412	44,781	14,631
Western Australia	126	59,364	22,012	. 37,352
Tasmania	105	27,943	12,310	15,633
Queensland ,	307	45,583	7,045	38,538
TOTAL COMMONWEALTH	1,554	603,870	260,493	343,377
	,	1907	•	
New South Wales	333	£ 219,669	£ 152,454	£ 67,215
Vietoria	448	196,879	53,849	143,030
South Australia	99	59,681	33,029	26,652
Western Australia	113	48,927	29,174	19,753
Tasmania	70	26,973	8,433	18,540
Queensland	236	42,348	8,475	33,873
TOTAL COMMONWEALTH	1,299	594,477	285,414	309,063
·		- 1908		
New South Wales	332	£ 322,850	£ 185,507	£ 187,343
Victoria	514	. 179,050	62,998	116,052
South Australia	105	142,450	. 92,719	49,731
Western Australia	103	19,485	17,213	32,242
Tasmania ,	71	30,017	17,235	12,783
Queensland	. 303	70,064	21,364	48,700
TOTAL COMMONWEALTH	1,428	793,916	. 397,066	396,850

Note.—The above figures exclude assignments, except in the case of South Australia, for which State they are included in the original insolvency returns.

No. 9.—TOTAL REVENUE and EXPENDITURE, distinguishing Amounts collected and EXPENDED by the Commonwealth and State Governments, in each of the Years ended 30th June, 1906, 1907, and 1908.

				REVENUE.		Expenditure (a),					
YEARS ENDED 30th JUNE,			Collected by the Common- wealth Government.	Collected by the State Governments.	Total.	By the Commonwealth Government. (b)	By the State Governments.	Total.			
1906			£ 11,881,925	£ 23,886,154	£ 35,768,079	£ 4,497,542	£ 29,865,015	£ 34,362,557			
1907	•••	•••	12,832,891	25,825,948	38,658,834	1,987,317	31,268,040	86,255,357			
1908	•••	•••	15,019,034	26,008,050	41,027,084	6,162,129	32,088,040	38,250,169			

Note.—For details for each State of the Commonwealth for the Year ended 30th June, 1908, see the next Table.

(a) Exclusive of Expenditure from Loans, for which see Tables Nos. 11 and 12, pp. 140-1.

(b) The surplus revenue collected by the Commonwealth Government is returned to the several State Governments. For amounts for the year ended 30th June, 1908, see the next Table.

No. 10.—Amount of the various Branches of Revenue and Expenditure in the several States of the Commonwealth during the Year ended 30th June, 1908.

BRANCHES OF REVENUE AND EXPENDITURE.	New South Wales.	Victoria.	South Australia.	Western Australia.	Tasmania,	Queensland,	TOTAL COMMON WEALTH
			-	REVENUE			-
COMMONWEALTH REVENUE.			,- •-	_	Ē., .	-	
Customs	3.672,072	2,507,704	812,097	£ 830,005	. 330,736	1,188,494	£ 9,341,108
Excise:	183,973	187,168	40,324	: 20.207	. 00.110	: 00,000	
Beer Spirits	114,855	114,362		56,527 10,397	20,548	66,880 63,450	555,720 351,763
Starch	9,216	9,238	1,835	1,828	893	2,907	25,917
Sugar Tobacco	266,876 265,128	226,638 163,937	63,788 48,100	46,238 53,129	35,116 18,072	103,272	741,928 618,599
Licences	2,542	2,750	1,132	806	125	2,895	10,250
Agricultural Machinery	-	41	26	-	-	; -	67
Post Office:							
Telegraphs	206,686	143.627	96,864	76,158	19.291		650.420
Telephones Other Post Office Revenue	161,016 910,405	122,434 568,306	34,386 206,943	32,791 157,561	14,011 98,542		410,741 2,238,929
	1		1				2,200,021
Defence	1,029	1,234	374	278	137		13,565
Patents	5,424	4,631	1,607	1,755	1,414	2,590	17,421
Trade Marks, Copyright, and Designs	h F	2,568	807	546	382	1,112	8,657
New Revenue	9,658	7,683	2.418	1,611	1,132	3,335	25,837
Miscellaneous	4,633	1,115	266	1,102	128	862	8,106
TOTAL REVENUE COLLECTED BY THE COMMONWEALTH GOVERNMENT (a)	5,816,755	4.063.736	1,855,751	1,270,732	544,142	1,967,618	15,019,034
STATE REVENUE (CONSOLIDATED FUND). TANALION:							
Probate and Succession Duties	310,704	304,830	70,227	41,688	32,087	42,788	802,324
Other Stamp Duties	254,538	240,585	79,547	59,617	58,832	142,578	835,642
Land Tax Income Tax	178,889	89,496	93,762	11.140	57,742	271 000	431,029
Dividend Tax	215,283	317,354	212,648	5,933 108,034	67,916	271,299	1,090,428 108 034
Ability Tax			-		38,517	_	33,517
Licences Other Taxation	118,120	19,851	21,458	43,134	11,001	57,871	274,435
Other Taxation	_	5,551		7,917	1,561	11,009	26,041
Land Rovenue:							
Sales	1,016,527 767,867	205,393 122,911	117,299 141,052	117.891 110,322	55,422 87,547	150,012 500,714	1,692,544 1,688,443
	1,	122,011	111,000	110,022	.,,,,,,,,,,	,,,,,,	1,000,110
Public Works and Services: Railways and Tramways	5,978,060	0 050 055	1 501 500	1,521,237	075 170	1 000 000	1 - 1 - 1 - 1 - 1 - 1
Water Supply and Sewerage	547,676	3,873,855 88,109	1,761,500 185,864	119,269	277,476	1,939,358	15,351,486 890,918
Harbour	133,595	91,143	53,616	91,896	_	25,507	695,757
Public Batteries Other Public Services	199,658	1,433	117,728	88,019 78,624	45,558	47,783	88,019
_	100,000	1,400	111,120	10,024	40,000	47,700	485,779
Interest: On Loans to Local Bodies	_	182,886	_	_	19,594	106,799	309,279
On Public Balances, &c	64,896	28,325	41,186	4,359	6,061	91,818	231,615
Miscellaneous	308,579	298,562	80,527	189,051	3,701	97,310	977,730
TOTAL REVENUE COLLECTED BY THE STATE GOVERN-MENTS	10,394,392	5,865,237	2,929,404	2,623.131	711,013	3,184,971	26,008,050
TOTAL REVENUE COLLECTED) BY THE COMMONWEALTH , AND STATE GOVERNMENTS !	16.211,147	9,928,973	+,285,155	3,898,863	1,255,457	5,452,489	11,027,084
Surplus Rovenue returned to the several States by the Commonwealth Government (included above)	3,500,371	2,440,24S	702,686	753,510	204,250	1,003,527	8,850,500

⁽a) The surplus Commonwealth revenue is returned to the several State Governments.

No. 10.—Amount of the various Branches of Revenue and Expenditure in the several States of the Commonwealth during the Year ended 30th June, 1908—continued.

BRANCHES OF REVENUE AND EXPENDITURE.	New South Wales.	Victoria.	South Australia.	Western Australia.	Tasmania.	Queensland.	TOTAL COMMON- WEALTH.
- A - Grander of the second of the second				Expenditu	RE.		
COMMONWEALTH EXPENDITURE.	£	£	£	£	£	£	£
Governor - General's Salary, Contin- 1	, ~	~	. ~	_ ~	~	ا د	18,927
gencies, &c			1	}		1 !!	153,414
Parliament External Affairs	11		1	ł	!	1 1	55,061
Attorney-General's Department	[]			1	,	' (32,216
Home Affairs	1}		Not sepa	rately disti	nguished.	₹!	61,580
Treasury	11		}	ı	ı	1 1	20,413 914,973
Trade and Customs Department Defence	11		1		1	1 1	1,334,744
Postmaster-General's Department			}		i	1 []	3,359,290
Miscellaneous	,		1		!	(211,511
TOTAL COMMONWEALTH !	3 3 5 6 6 6 6 6			*10.00	001.000	929,350	0.100.100
EXPENDITURE }	2,199,283	1,686,028	564,088	518,997	264,383	929,850	6,162,129
	-						
STATE EXPENDITURE.							
Education	1,037,424	781,068	198,542	189,800	71,204	346,753	2,624,791
Public Health, Hospitals and Charitable Institutions	471,857	364,162	113,032	161,868	49,682	260,894	1,421,495
Police	463,358	281,751	87,333	120,582	37,122	202,184	1,192,330
Justice	237,033	161,799	28,221	59,882 31,915	14,062 5,465	71.050 23,558	572,047 211,055
Penal Establishments Agriculture	83,962 97,709	49,645 $153,460$	16.510 62,048	53,163	4,418	44,405	415,203
Lands and Surveys	344,817	92,612	42,889	102,147	16,967	157,821	757,253
Mines	64,448	57,290	33,371	166,847	5,479	35,988	363,423
Railways and Tramways :	n =00.00=	0.001.010	1 051 000	1 001 -0-	001 017	1071 500	0.117.000
Working Expenses Construction	3,503,905	2,284,749	1,051,088 27,066	1,024,585 2,321	201,817	1,051,736	9,117.880 39,387
Harbours, Rivers, &c	260,972	36.551	34,422	24,187	5,047	59,990	421,169
Water Supply and Sewerage	165,255	72,819	43,050	13,911		4,328	299,363
Other Public Works	215,445	469,644	187,382	164,865	30,440	104,015	1,171,791
Old Age and Invalidity Pensions	515,557	233,573		_		-	749,130
Public Debt—Interest, Sinking Funds and Relemption	3,419,773	2,092,718	1,250,579	913,954	405,746	1,551,256	9,634,026
Miscellaneous	1,214,078	720,405	272,680	348,979	82,436	459,119	3,697,697
Total State Expenditure	12,095,593 (a)	7,862,246	3,448,213	3,379,006	929,885	4,873,097	32,088,040
TOTAL EXPENDITURE BY	14 004 050	0 - 10 05 :	1010 001	0 000 000	1 104 000	- 200 4.7	20.050.100
COMMONWEALTH AND STATES	14,294.876	9,548,274	1,012,301	3,898,003	1,194,268	5,302,447	38,250,169
SIRIES	1		'			(

Note.—For Expenditure from Loans, see the following Tables Nos, 11 and 12.

(a) Exclusive of £1,404,479 transferred to Public Works Fund and £200,000 in aid of Closer Settlement Fund.

No. 11.—Amount of Expenditure for various Purposes from Loans in the Commonwealth in each of the Years ended 30th June, 1906, 1907, and 1908.

	Амо	Amount Expended from Loans.				
BRANCHES OF EXPENDITURE,	1906.	1907.	1908.			
		Years ended 30th June.				
Railways and tramways Water Supply and Sewerage Harbours, Rivers, &c Roads and Bridges Defences Public Buildings Immigration Development of Mines, &c. Advances to Settlers Land Purohased for Settlement Lands to Local Bodies Rabbit Proof Fences Other Public Works and Purposes	570,005 370,051 88,833 12 134,224 3,276 61,205 82,241 923,420 162,959 51,952	£ 1,442,168 - 691,612 361,164 102,618 91 274,182 - 100,312 Cr. 3,976 518,572 117,971 210,832 67,389	£ 2,898,284 899,024 306,814 104,112 45 267,797 49,463 28,868 368,328 162,168 60,199 96,688			
TOTAL	3,556,955	3,882,925	5,237,170			

Note. -- For details for each State of the Commonwealth for the Year ended 30th June, 1908, see the next Table.

No. 12.—Amount of Expenditure from Loan's for various Purposes in the Several States of the Commonwealth during the Year ended 30th June, 1908.

			AMOUNT	EXPENDED 1	ROM LOANS		
BRANCHES OF EXPENDITURE.	New South Wales.	Victoria.	South Australia.	Western Australia.	Tasmania.	Queensland,	TOTAL COMMON- WEALTH.
	£	£	£	£	£	£	£
Railways and Tramways	1,363,314	249,646	55,510	305,817	38,927	885,070	2,898,284
Water Supply and Sewerage	370,819	276,583	119,889	127,886	_	3,847	899,024
Harbours, Rivers, &c	138,561	<u> </u>	93,563	73,464	726	_	306,314
Roads and Bridges	1,690	23	<u> </u>	7,956	91,443	-	104,112
Defences	_		_		45	;	45
Public Buildings	90,945		30,219	106,595	15,799	14,239	257,797
Development of Mmes, &c	<u> </u>	_	i -	19,163	' -		49,463
Advances to Settlers		_	_	28,858			28,858
Land Purchased for Settlement	_	254,833	113,495	1 —			368,328
Loans to Local Bodies		<u> </u>	ı <u>-</u>		52,259	109,904	162,163
Rabbit Proof Fences	-	-	44,196.	4,361	<u> </u>	17,642	66,199
Other Public Works and Purposes	_	2,453	39,056	29,345	22,755	2,974	96,583
Тотац	1,965,329	783,538	495,928	733,745	224,954	1,033,676	5,237,170

No. 13.—Total Amount of Public Debt outstanding in the several States of the Commonwealth on 30th June, 1906, 1907, and 1908.

	~					AMOUNT OF PUB	LIC DEBT OUTSTANDING	on 30th June.	
	States.					1906.	1907.	1908.	
					1	£	£	£	
New South Wales				•••		85,641,734	85,607,832	87,635,826	
Victoria						53,079,800	53,104,989	53,305,487	
South Australia	•••	•••		•••	•••	30,082,635	30,526,718	29,985,858	
Western Australia			•••			18,058,553	19,222,638	20,493,618	
Tasmania						9,800,631	9,923,083	10,150,233	
Queensland	•••	•••	••			41,764,467	41,764,467	41,764,467	
Тотак	Сом	wzon	EALTH	•••		238,127,820	240,149,727	243,335,489	

Note.—In addition to the above debt, the following amounts were outstanding in Queensland on 30th June of each of the years stated:—

rs stated:—				
	1906.	1907.	1908.	
Treasury Notes Debentures and Inscribed Stock issued under Agricultural Land Purchase Acts of 1894 to 1901	1,294,576 520,700	£ 1,400,869 520,700	£ 1,530,982 590,248	

No. 14.—Total Amount of Public Debt outstanding in the Commonwealth on 30th June, 1906, 1907, and 1908, distinguishing the various Descriptions of Securities held.

			Ривые Девт.									
On 30th June.			Tucantana	TREASUR	Y BILLS.	TOTAL AMOUNT OF DEBT OUTSTANDING.						
			DEBENTURES. INSCRIBED STOOK.		For Public Works and Services.			In aid of Revenue.				
1906 1907 1908			£ 39,587,224 38,059,099 37,165,279	£ 181,279,045 184,160,471 190,377,823	£ 12,194,464 18,671,085 12,131,871	£ 5,367,087 4,358,172 3,660,516	£ 238,427,820 240,149,727 243,335,489					

Note .- See the note to the preceding Table.

No. 15.—TOTAL AMOUNT of PUBLIC DEBT OUTSTANDING in the COMMONWEALTH on 30th June, 1906, 1907, and 1908, with the Various Rates of Interest Payable thereon.

		Amount of Public Deht outstanding on 30 Rates of Interest.							g on 30th June.	
				•			•	1906.	1907.	1908.
								£	£	£
	earing	inte	est	•••	•••	•••		11,650	61,900	12,750
per	cent.	•••	•••	•••	•••	•••		48,890,833	48,292,112	47,948,051
4	,.	•••	•••	•••	•••	•••		200,300	174,718	149,718
ij.	•	•••	••	•••	•••	•••		84,048,885	98,522,109	104,101,533
şą.	•	•••	•••	•••	•••	•••		2,045,000	2,513,500	3,131,760
1	**	•••	•••	•••	•••	•••		102,577,852	94,972,288	87,392,377
Ą	,,	•••						64,200	61,500	58,700
``	,,	•••				•••		242,700	242,700	242,700
3	••	•••	•••	•••	•••	•••		346,400	308,900	297,900
		,	COTAL				••• 1	238,427,820	240,149,727	243,335,489

Note .- See the note to Table No. 13 on this page.

16189

No. 1G.—TOTAL AMOUNT of RECEIPTS and PAYMENTS of MUNICIPALITIES, &c., in the VARIOUS STATES of the COMMONWEALTH in each of the Years 1906, 1907, and 1908.

[Extracted from the returns issued by the several States of the Commonwealth.]

	GRANTS A	INCLUDING GAND ENDOWN	ENTS, BUT	OF LOA!	EXCLUDING INS AND PAYS	ENTS TO
	1906.	1907.	1908.	1906.	1907.	1908.
New South Wales : Municipal Council of Sydney Boroughs and Municipal Districts,)	£ 297,129	£ 339,619	£ 440,138	£ 299,505	£ 382,180	£ 447,301
except Sydney	(a) 706,107	(a) 756,231	(f) 882,959	(a) 677,678	(a) 769,570	(f) 803,822
Shires (b)	-	535,659	626,238	-	385,605	656,219
Metropolitan Water Supply and Sewerage (years ended 30th June)	490,892	493,555	499,668	418.598	146,884	470,211
Victoria : (c) Cities, Towns, and Boroughs Shires	\$47,104 541,188	903,120 601,311	961,530 663,739	799,374 528,792		948,412 668,856
South Australia : Corporations (years ended 30th) November) District Councils(yearsended 30th June)	174,242 195,808	162,424 198,755	176,975 215,044	(d) 170,052 (d) 192,625	159,477 184,399	171,580 205,935
Western Australia: Municipalities (years ended 31st October) (Road Districts (years ended 30th June) Local Boards of Health (years ended 131st October)	351,388 126,245 69,185	347,718 109,197 68,574	347,198 113,509 67,166	396,078 125,616 68,555	394,090 126,716 71,116	377,896 120,088 68,151
Tasmania: Municipalities Road Trusts (a) Town Boards Marine Boards	102,719 32,025 29,809 60,552	131,851 34,612 42,704 58,930	(g) 369.186 60,499	(c) 140,636 31,871 33,384 51,665	(e) 170,092 34,153 42,526 67,858	(h) 353,699 56,527
Queensland: Cities Towns Shires Waterworks	201,780 78,464 192,571 139,951	193,528 88,283 216,169 137,939	202,354 91.109 236,519 156,049	182,855 74,843 192,510 91,455	189,142 77,339 203,269 119,643	201,303 \$4,896 235,008 133,523

No. 17.—RECEIPTS and PAYMENTS of MUNICIPALITIES, &c., in the STATE of NEW SOUTH WALES during the Year 1908.

[Extracted from the "New South Wales Statistical Register."]

NEW SOU	TH WALES.	
RECEIPTS. AMOUNT.	PAYMENTS. AMOU	NT.
Municipal, Council, of (Year ended 31)	THE CITY OF SYDNEY. (a) st December, 1908.)	
CITY FUND.	CITY FUND.	
Seneral Purposes:	January State Control of the Control	
Rates 191,627		,145
Sundries 2,153		.88
Public Works:	The state of the s	,53
Contributions, &c., for Roads, Streets, &c 20,476	Public services :	,00
Sundries 1,777	1 12. 11 17	.08
Health Administration :		.87
Sanitary and Garbage Services 7.499		,86
Parks and Gardens (including Government		,20
Grants) 1,435		,14
Other Receipts 640		,
Municipal Property, Rents, &c 26,380		
Public Services 5,114		
Miscelianeous 41,851		
Total Receipts, City Fund 301,952	Total Expenditure, City Fund 317	74
Public Markets Fund 29,579		,63
Cattle Sale Yards Fund 15,007		,49
Electricity Works Fund 93,600	791 . 1 1. 977 2 99	,43
	-	,,
Тотаь 440,138	Тотаь 447	,30
,		′ '
The sales		

(a) The Receipts and Expenditure of the various Water Supply and Sewerage Boards are excluded.

⁽h) Including Loans repaid and all Debts transferred from Local Bodies incorporated in the newly organised Municipalities in 1908.

COMMONWEALTH OF AUSTRALIA.

No. 17.—Receipts and Payments of Municipalities, &c., in the State of NEW SOUTH WALES during the Year 1908—continued.

	EW SOUTH W	ALES—continued.	
Receipts.	AMOUNT.	PAYMENTS.	A WOUNT.
		THE CITY OF SYDNEY). (a) ary to 31st December, 1908.	
GENERAL FUND.		GENERAL FUND.	
General Purpo es:	£	Administrative Expenses	£ 105,57:
Rates	562,651	Public Works	265,44
Government Grants Sundries	5,397 9,330	Health Administration Public Services :	108,63
Public Works:		Street Watering	4.13
Contributions, &c., for Roads, Streets, & Government Grants	e 13,212 21,437	, Lighting Other Services	76,349
Ferries Sundries	971	Municipal Property Expenses	14.46
Health Administration :	2,232	Miscellaneous	\$1,99
Sanitary and Garbage Services	66,807		
Parks and Gardens, (including Govern Grants)	ment 8.976		
Other Receipts	3.748 24,822		
Municipal Property, Rents, &c Public Services	24,822		
Miscellaneous	3,752		
Total Receipts. General Fund	742.778	Total Expenditure, General Fund	679,09
Electricity Works Trading Fund	18.621	Electricity Works Trading Fund	16,59
Gas Works Trading Fund Water Supply Special or Local Fund	48,056	Gas Works Trading Fund Water Supply Special or Local Fund	40,65
Sewerage Special or Local Fund	3.159	Sewage Special or Local Fund	4,46
Street Lighting Special or Local Fund Street Watering Local Fund	5,996 3,032	Street Lighting Special or Local Fund Street Watering Local Fund	8,613
Miscellaneous Municipal Funds	7,326	Miscellaneous Municipal Funds	6,17
TOTAL		· 	
TOTAL	882,959	TOTAL	\$08,82
Receipts from Louns	882,959		\$08,829
	82.683		
	82.683 Si (Year ended 31	Expenditure from Loans	58 42
GENERAL FUND.	82.683 Si (Year ended 31	Expenditure from Loans IIRES. It December, 1908.) GENERAL FUND. Administrative Expenses	58 12:
General Rates	\$2.683 SI (Year ended 31: ### 382,436 162,859	Expenditure from Loans ITRES. th December, 1908.) GENURAL FUND. Administrative Expenses Public Works	58 12 116,93 516,07
General Rates	82.683 Si (Year ended 31	Expenditure from Loans ITRES. th December, 1908.) GENURAL FUND. Administrative Expenses Public Works	58 12 116,93 516,07
General Rates	\$2.683 SI (Year ended 31: ### 382,436 162,859	Expenditure from Loans	58 12 116,93 516,07 23,15 656,16
General Rates	82,683 Si (Year ended 31: 382,336 162,859 79,883 625,078	GENERAL FUND. Administrative Expenses	58 12 116,93 516,07 23,15 656,16
General Rates	82,683 Si (Year ended 31 £ 382,336 162,859 79,883 625,078 626,238	GENERAL FUND. Administrative Expenses	58 12 116,93 516,07 23,15 656,16
General Rates	82,683 Si (Year ended 31 £ 382,336 162,859 625,078 625,078 626,238 OLITAN WATER (Year ended	Expenditure from Loans	58 12 116,93 516,07 23,15 656,16
GENERAL FUND. General Rates Government Endowments and Grants Other Receipts Total Receipts, General Fund Special or Local Funds METROP	S2.683 SI (Year ended 31. £ 382,336 162,859 79,883 625,078 626,238 OLITAN WATER (Year ended £ 283,410	Expenditure from Loans GENERAL FUND. Administrative Expenses Other Expenses Total Expenditure, General Fund Special or Local Funds TOTAL TOTAL Water Supply :	£ 116,93 516,07 23,15 656,16 5 656,21
General Rates	82,683 Si (Year ended 31 £ 382,336 162,859 625,078 625,078 626,238 OLITAN WATER (Year ended	Expenditure from Loans GENERAL FUND. Administrative Expenses Public Works Total Expenditure, General Fund Special or Local Funds Total Total	£ 116,93 516,07 23,15 656,16 656,21
GENERAL FUND. General Rates Government Endowments and Grants Other Receipts Total Receipts, General Fund Special or Local Funds METROP	S2.683 SI (Year ended 31. £ 382,336 162,859 79,883 625,078 626,238 OLITAN WATER (Year ended £ 283,410	Expenditure from Loans GENERAL FUND. Administrative Expenses Public Works Other Expenses Total Expenditure, General Fund Special or Local Funds TOTAL TOTAL Water Supply : Management Maintenance Maintenance Interest	£ 17,12 17,12 16,07 656,16 656,21
GENERAL FUND. General Rates Government Endowments and Grants Other Receipts Total Receipts, General Fund Special or Local Funds METROP	S2.683 SI (Year ended 31. £ 382,336 162,859 79,883 625,078 626,238 OLITAN WATER (Year ended £ 283,410	Expenditure from Loans GENERAL FUND. Administrative Expenses Public Works Other Expenses Total Expenditure, General Fund Special or Local Funds TOTAL TOTAL Water Supply : Management Maintenance Interest Sewerage :	£ 116,93 156,07 23,15 656,16 656,21 656,21 57,89 183,03
GENERAL FUND. General Rates Government Endowments and Grants Other Receipts Total Receipts, General Fund Special or Local Funds METROP	S2.683 SI (Year ended 31. £ 382,336 162,859 79,883 625,078 626,238 OLITAN WATER (Year ended £ 283,410	Expenditure from Loans	£ 116,93 516,07 23,15 656,16 656,21 656,21 17,12 57,89 188,03 17,15 46,86
GENERAL FUND. General Rates Government Endowments and Grants Other Receipts Total Receipts, General Fund Special or Local Funds METROP	S2.683 SI (Year ended 31. £ 382,336 162,859 79,883 625,078 626,238 OLITAN WATER (Year ended £ 283,410	Expenditure from Loans GENERAL FUND. Administrative Expenses Public Works Other Expenses Total Expenditure, General Fund Special or Local Funds TOTAL TOTAL Water Supply : Management Maintenance Interest Sewerage : Management Sewerage	£ 116,93 656,16 656,21 656,21 17,12 57,89 188,03 17,15

(a) The Receipts and Expenditure of the various Water Supply and Sewerage Boards are excluded.

(b) Including receipts and payments in respect of the supply of Water to some Suburban and Country Municipalities.

16189

No. 18.—ESTIMATED VALUE of RATEABLE PROPERTY, and AMOUNT of DEBT and SINKING FUNDS of MUNICIPALITIES in the STATE of NEW SOUTH WALES in each of the Years 1906, 1907, and 1908.

[Extracted from the "New South Wales Statistical Registers."]

		NE	w s	SOUTH WALES	3 .		
		Vario			VALUE OF PROPERTY.	AMOUNT AT	END OF YEAR.
		YEARS	•	Capital Value.	Annual Value.	Debt.	Sinking Funds.
Municipal Council of Sydney	}	1906 1907 1908		£ 45,545,700 15,749,800 49,060,600	£ 2,312,830 2,323,040 2,249,760	£ 1,735.000 1,880,000 2,105,000	£ 145,850 167,061 191,070
Suburban Municipalities	{	1906 1907 1908		56,288,100 57,578,400 56,441,828	3,758,650 3,987,380 3,803,338	794,148 794,864 790,433	6.476 7,354 9.429
Other Municipalities	{	1906 1907 1908		39,417,000 41,668,300 44,784,238	2,770,620 2,961,570 2,997,762	602,724 629,476 578,172	14,277 16.309 22,030
Тотац	{	1906 1907 1908		141,250,800 144,996,500 150,286,666	8,842,100 9,271,990 9,050,860	3,131,872 3,304,340 3,473,605	166,603 190,724 222,529

No. 19.—RECEIPTS and PAYMENTS of MUNICIPALITIES, &c., in the STATE of VICTORIA. during the Year 1907-8.

[Extracted from the "Victoria Statistical Register."]

			VICT	ORIA.			
		AMOUNT	•		AMOUNT,		
RECEIPTS.	Cities, Towns, and Boroughs.	Shires,	Total.	PAYMENTS.	Cities. Towns, and Boroughs.	Shires.	Total
ORDINARY REVENUE.	£	£	£	ORDINARY EXPENDITURE.	£	£	ŧ
Rates (General, Water, &c.) Licences	523,879 69,626	393,280 37,132	917,159 106,758	Salaries, &c Public Works :	72,843	79,459	152,30
Registration of Dogs Market and Weighbridge \	8,573	9,055	17,628	Construction Maintenance	$\frac{48,152}{280,347}$	265,455 193,841	313,60 474,18
Rents and Dues \(\) Contributions towards Con-	52,760	4,626	57,386	Construction of Private Roads, &c., Flagging,	30,907	1,811	32,71
struction of Private (Roads, Flagging, Foot-	27,826	6,420	34,246	Asphalting, Paths, &c	171,507	27,125	198,63
paths, &c		20.2.2		Street Cleansing, Sanitary	115,362	•	142,76
Sanitary Fees Rents	37,555 62,973	20,517 4,414	58,072 67,387	Works, &c	69,949	9,883	79,83
Miscellaneous	165,212	28,773	193,985	Contributions to Fire Bri-	18,694	2,030	20,72
	1			Contributions to Charitable	7,716	6,950	14,66
				Water Trusts Miscellaneous	$\frac{3}{132,932}$	\$23 54,072	82 187.00
Тотар	948,401	504,217	1,452,621	TOTAL	948,412	668,856	1,617.26
Government Subsidies	13,126	159,522	172,648	Repayment of Loans	20,355	1,850	22,20
				Payments towards Redemp-) tion of Government Loans	4,028	681	1,70
	İ			Payments to Sinking Funds	23,733	9,921	38,65
TOTAL ORDINARY REVENUE }	961,530	663,739	1,625,269	TOTAL ORDINARY EXPENDITURE	996,528	681,308	1,677,83
Receipts from Loans (a)	43,270	4,330	47,600	Expenditure from Loans: (a) Roads and Bridges Sewerage and Brainage Public Buildings Other purposes	21,859 27,085 29,919 63,567	5,206 6,594 2,079 946	27,06 38,67 31,99 64,51
				TOTAL EXPENDI- }	142,430	14,825	157,28

Note.—The financial years of Melbourne and Geelong ended on 31st December and 31st August respectively. In all other Municipalities in Victoria the financial years ended on 30th September.

(a) Exclusive of Redemption Loans and Temporary Advances from Government.

1,5

No. 20.—ESTIMATED VALUE of RATEABLE PROPERTY, and AMOUNT of DEBT and SINKING FUNDS of MUNICIPALITIES, &c., in the STATE of VICTORIA, in each of the Years 1905-6, 1906-7, and 1907-8.

[Extracted from the "Victoria Statistical Registers."]

		VICTORIA.				
	YEARS.		VALUE OF PROPERTY.	AMOUNT AT END OF YEAR.		
- 	I KARS.	Capital Value.	Annual Value,	Debt.	Sinking Funds	
	1	£	£	£	£	
Cities, Towns. and Boroughs \ldots	1905-6 1906-7 1907-8	99,354,665 100,801,295 103,666,178	5,664,425 5,779,231 5,944,691	3,812,892 3,863,906 3,871,494	593,612 609,052 640,004	
Shires	1905-6 1906-7 1907-8	117,260,959 121,797,646 129,059,488	6,130,718 6,395,094 6,694,209	562,224 578,807 566,179	148.111 167,226 159,074	
TOTAL {	1905-6 1906-7 1907-8	216,615,624 222,598,941 232,725,666	11.795,143 12,174,325 12,638,900	4,375,116 4,442,713 1,437,673	741,723 776,278 799,078	

Note. - See note to the previous Table.

No. 21 —RECEIPTS and PAYMENTS of MUNICIPALITIES, &c., in the STATE of SOUTH AUSTRALIA during the Year 1908.

[Extracted from the "South Australia Statistical Register."]

		SOUTH AU	ISTRALIA.		
	Амо	UNT.		Амо	UNT.
RECEIPTS.	Corporations (a) (year ended 30th Nov., 1908).	Councils (a)	Payments.	Corporations (a) (year ended 30th Nov., 1908).	Councils (a)
Rates	£ 103,109	£ 84,036	Office Expenses and Salaries Works and Services : District Roads :	و 17,761	£ 19,910
Miscellaneous	51,209	27,120	Maintenance Construction Other Works	13,538 3,968 39,383	18,289 $35,161$ $6,215$
TOTAL	154,318	111,156	Main Roads: Maintenance Construction	8,054 130	70,343 6,277
Government Grants	22,657	103,888	Interest Miscellaneous	5,350 53,396	553 19,187
TOTAL RECEIPTS	176,975	215,044	TOTAL EXPENDITURE	171.580	205,935
			Loans repaid Payments to Sinking Fund	1,083 3,451	1,106

(a) Including Main Roads Fund.

No. 22.—ASSESSED ANNUAL VALUE of RATEABLE PROPERTY and AMOUNT of DEBT of MUNICIPALITIES, &c., in the STATE of SOUTH AUSTRALIA, in each of the Years 1906, 1907, and 1908.

[Extracted from the "South Australia Statistical Registers."]

SOUTH AUSTRALIA.											
	YEARS.	Assessed Annual Value,	AMOUNT OF DEBT OUTSTANDING ON 30TH JUNE.								
Corporations (years ended 30th November) }	1906 1907 1908	£ 1,253,566 1,254,956 1,286,696	£ 101,737 119,415 124,105								
District Councils (years ended 30th June) {	1905-6 1906-7 1907-8	1,604,979 1,647,895 1,801,370	Not stated. 4,602 4,871								

No. 23.—RECEIPTS and PAYMENTS of MUNICIPALITIES, &c., in the STATE of WESTERN AUSTRALIA during the Year 1908.

[Extracted from the "Western Australia Statistical Register."]

		_		W	ESTERN	AUSTRALIA.	
	RECEIPT				AMOUNT.	Payments.	A MOUNT.
			Music			ended 31st October, 1908).	
Consul Data				-	£	21 1 200 2	£
General Rate Special Rates—Loa		•••	•••	•••	98,107 40,828	Salaries and Office Expenses Stationery, Printing and Advertising	24,440 3,914
Wat			•••	•••	293	Stationery, Printing and Advertising Street Lighting	24.342
Income from Town	Hall and	other	Proper	tv	78,244	Watering	7,340
Licensing and Regi	istration F	ees		-,	9,098	Watering Expenditure in connection with Town Hall	92,854
Fines and Penalties	3		•••	•••	5,028	and other Property.	
		•••	•••		5,021	Fire Brigades	7,570
Miscellaneous .		•••	•••	•••	43,264	Additions to Working Plant and Office Fur-	24,591
	Total				279,883	niture. Works and Improvements	103,943
	10001	•••	•••	•••	219,000	Works and Improvements Interest	34,071
Government Grants	s				67,315	Miscellaneous	54,801
our or minority or minority	•••	•••	•••		01,010	-	
	TOTAL	•••	•••		347.198	Тотац	377,896
				_		Repayment of Loans	2,600
						Flotation Expenses of Loan	138
						Liousion Daponece of Bount	
Gross Proceeds of I	loans raise	d			35.385	Payments to Sinking Fund	22 228
Gross Proceeds of I	Loans raise	d			35,385	Payments to Sinking Fund	22,228
Gross Proceeds of I	Loans raise	d	ROAD			•	,
Gross Proceeds of I	Loans raise	d	ROAD		RICTS (Year		- <u>š</u>
	Loans raise	ed	ROAD		RICTS (Year	ended 30th June, 1908). Salaries and Office Expenses	£
General Rate				DIST	£ 40,491 8,985	ended 30th June, 1908). Salaries and Office Expenses Stationery, Printing and Advertising	- <u> </u>
General Rate .				DIST	RICTS (Year	ended 30th June, 1908). Salaries and Office Expenses Stationery, Printing and Advertising Maintenance Works	£ 13,409 2,097 26,648
General Rate	 uding Cont			DIST	£ 40,491 8,985 5,722	ended 30th June, 1908). Salaries and Office Expenses Stationery, Printing and Advertising Maintenance Works	£ 13,409 2,097 26,648 66,983
General Rate				DIST	£ 40,491 8,985	ended 30th June, 1908). Salaries and Office Expenses Stationery, Printing and Advertising Maintenance Works	£ 13,409 2,097 26,648 66,983 3,014
General Rate	 uding Cont			DISTI	£ 40,491 8,985 5,722	ended 30th June, 1908). Salaries and Office Expenses	£ 13,409 2,097 26,648 66,983
General Rate Licensing Fees Miscellaneous (inclu	 uding Cont Total		rs' Depo	DISTI	£ 40,491 8,985 5,722 55,198 58,311	ended 30th June, 1908). Salaries and Office Expenses Stationery, Printing and Advertising Maintenance Works Construction , Plant, Tools and Office Furniture Miscellaneous	£ 13,409 2,097 26,648 66,983 3,014 7,937
General Rate Licensing Fees Miscellaneous (inclu	 uding Cont			DISTI	£ 40,491 8,985 5,722 55,198 58,311 113,509	ended 30th June, 1908). Salaries and Office Expenses Stationery, Printing and Advertising Maintenance Works	£ 13,409 2,097 26,648 66,983 3,014
General Rate Licensing Fees Miscellaneous (inclu	 uding Cont Total	tractor	 rs' Depo 	DISTI	£ 40,491 8,985 5,722 55,198 58,311 113,509	ended 30th June, 1908). Salaries and Office Expenses Stationery, Printing and Advertising Maintenance Works Construction , Plant, Tools and Office Furniture Miscellaneous	£ 13,409 2,097 26,648 66,983 3,014 7,937
General Rate Licensing Fees Miscellaneous (inclu	 uding Cont Total	tractor	 rs' Depo 	DISTI	# 40,491 8,985 5,722 55,198 58,311 113,509	ended 30th June, 1908). Salaries and Office Expenses Stationery, Printing and Advertising Maintenance Works Construction Plant, Tools and Office Furniture Miscellaneous	£ 13,409 2,097 26,648 66,983 3,014 7,937
General Rate Licensing Fees Miscellaneous (inclu Government Grants	 uding Cont Total	tractor	 rs' Depo 	DISTI	£ 40,491 8,985 5,722 55,198 58,311 113,509 F HEALTH (ended 30th June, 1908). Salaries and Office Expenses	£ 13,409 2,097 26,648 66,983 3,014 7,937
General Rate Licensing Fees Miscellaneous (included) Government Grants Rates: Public Health	uding Cont Total s TOTAL	tractor	 rs' Depo 	DISTI	£ 40,491 8,985 5,722 55,198 58,311 113,509 F HEALTH (£ 15,462	ended 30th June, 1908). Salaries and Office Expenses	£ 13,409 2,097 26,648 66,983 3,014 7,937 120,088
General Rate Licensing Fees Miscellaneous (included) Government Grants Rates: Public Health Sanitary Sanitary Fees	uding Cont Total TOTAL	tractor	 	DISTI	£ 40,491 8,985 5,722 55,198 58,311 113,509 F HEALTH (£ 15,462 16,804 29,984	ended 30th June, 1908). Salaries and Office Expenses	£ 13,409 2,097 26,648 66,983 3,014 7,937 120,088 £ 8,941 426
General Rate Licensing Fees Miscellaneous (included) Government Grants Rates: Public Health Sanitary Sanitary Fees		tractor			£ 40,491 8,985 5,722 55,198 58,311 113,509 F HEALTH (£ 15,462 16,804	ended 30th June, 1908). Salaries and Office Expenses	£ 13,409 2,097 26,648 66,983 3,014 7,937 120,088
General Rate Licensing Fees Miscellaneous (included) Government Grants Rates: Public Health Sanitary Sanitary Fees		tractor	 rs' Depo 	DISTI	### ##################################	ended 30th June, 1908). Salaries and Office Expenses	£ 13,409 2,097 26,648 66,983 3,014 7,937 120,088 £ 8,941 426 4,328 39,327
General Rate Licensing Fees Miscellaneous (included) Government Grants Rates: Public Health Sanitary Sanitary Fees	Total s Total	tractor	 rs' Depo 	DISTI	£ 40,491 8,985 5,722 55,198 58,311 113,509 F HEALTH (£ 15,462 16,804 29,984	ended 30th June, 1908). Salaries and Office Expenses	£ 13,409 2,097 26,648 66,983 3,014 7,937 120,088 £ 8,941 426 4,328 39,327 3,219
General Rate Licensing Fees Miscellaneous (included) Government Grants Rates: Public Health Sanitary Sanitary Fees Miscellaneous	Total Total Total Total Total Total	tractor	 rs' Depo 	DISTI	### ##################################	ended 30th June, 1908). Salaries and Office Expenses	£ 13,409 2,097 26,648 66,983 3,014 7,937 120,088 £ 8,941 426 4,328 39,327
General Rate Licensing Fees Miscellaneous (included) Government Grants Rates: Public Health Sanitary Sanitary Fees	Total Total Total Total Total Total	tractor	 rs' Depo 	DISTI	### ##################################	ended 30th June, 1908). Salaries and Office Expenses	£ 13,409 2,097 26,648 66,983 3,014 7,937 120,088 £ 8,941 426 4,328 39,327 3,219

No. 24.—Value of Rateable Property and Amount of Debt and Sinking Funds of Municipalities in the State of WESTERN AUSTRALIA in each of the Years 1906, 1907, and 1908.

[Extracted from the "Western Australia Statistical Registers."]

	WESTERN	AUSTRALIA.		
	YEAR.	ANNUAL VALUE	AMOUNT AT	END OF YEAR.
	1 EAR,	RATEABLE PROPERTY,	Debt. Sinking Fr	
Municipalities (Years ended 31st October)	{ 1906 1907 1908	£ 1,399,005 1,410,497 1,377,849	£ 713,550 730,994 795,794	£ 110,165 125,676 141,493
Road Districts (Years ended 30th June)	$ \left\{ \begin{array}{c} 1906 \\ 1907 \\ 1908 \end{array} \right. $	(a) 289,312 (a) 409,859 (a) 415,534	<u>-</u>	

(a) Excluding the "unimproved value" of rateable property, as follows:-

	1906.	1907.	1908.
Rond Districts	£	£	£
	5,945,088	4,080,103	5,406,975

1.7

No. 25.—RECEIPTS and PAYMENTS of MUNICIPALITIES, &c., in the STATE of TASMANIA during the Year 1908.

[Extracted from the "Statistics" of Tasmania.]

					TAS	SMANIA.	
R	ECEIPTS.			A	MOUNT.	PAYMENTS.	AMOUNT.
					Municipa	LITIES (a).	
All other Receipts (Balances from or	icences Il other Receipts (including Loans an Balances from original Local Bodi porated in newly organised Municip Total				£ 142,466 6.690 179,776 328,932 40,254 369,186	Health and Cleansing	in 100 000
					MARINE	Boards.	
Pilotage Harbour Dues					£ 36,021 3,051 7,498 13,929 60,499	TOTAL PAYMENTS	£ 56,527

Note.—The Annual Rateable Value of Property for Municipalities amounted to 1,340,243l. in 1908. Details of Debt and Sinking Fund are not available.

(a) The Road and Bridge Trusts, Cemetery Trusts. Town Boards and certain Water Trusts were incorporated in the newly organised Municipalities in 1908.

No. 26.—RECEIPTS and PAYMENTS of MUNICIPALITIES, &c., in the STATE of QUEENSLAND during the Year 1908.

[Extracted from the "Statistics" of Queensland.]

	QUEENSLAND.													
Decrees		AMOUNT.				AMOUNT.								
RECEIPTS.	Cities.	Towns.	Shires.	Payments.	Cities.	Towns.	Shires.							
Rates Other Receipts	£ 158,763 42,012	£ 74,858 15,538	£ 202,722 30,146	Office Expenses and (Salaries) Public Works	£ 15,118 131,836	£ 9,896 57,562	£ 33,810 163,947							
TOTAL	200,775	99,396	232,868	Interest on Loans	8,292	3,550	4,658							
Government Endow-	1,579	713	3,651	Other Expenses	46,057	13,888	32,598							
TOTAL	202,354	91,109	236,519	Тотаг	201,303	84,896	235,008							
Government Loan	7,000	2,060	19,995	Repayment of Govern- } ment Lean } Expenditure from Loan	10,078 5,707	7,518 1,650	12,281 23,399							

Note,-For particulars of Waterworks, see the next Table.

No. 27.—RECEIPTS and EXPENDITURE of WORKS CONSTRUCTED for the SUPPLY of WATER to the various Towns in the STATE of QUEENSLAND during the Year 1908.

[Extracted from the "Statistics" of Queensland.]

				QUEEN	SLAND.									
RECEIPT	s.			AMOUNT.	Expenditure.	AMOUNT,								
Waterworks,														
Rates and Sale of Water Miscellaneous		:::		£ 136,126 19,923	Office Expenses and Salaries Construction Maintenance Interest on Loans	44,621 40,833								
Тотаі	•••			156,049	Total	133,523								
					Repayment of Government Loan	21,521								

Note.—The outstanding loans from the Government amounted to £745,787 on 31st December, 1908: the cost of construction (including additions) was £1,453,073 on the same date.

No. 28.—ESTIMATED CAPITAL VALUE of RATEABLE PROPERTY and AMOUNT of DEBT of MUNICIPALITIES, &c., in the State of QUEENSLAND in each of the Years 1906, 1907, and 1908.

[Extracted from the "Statistics" of Queensland.]

	QUEENSLAND.														
								YEARS.			ESTIMATED CAPITAL VALUE OF RATEABLE PROPERTY. (a)	AMOUNT OF OUT- STANDING LOANS FROM GOVERNMENT AT END OF YEAR.			
Cities					***	{	1906 1907 1908	- 	•••		£ 10.509,330 10,288,185 10,176,074	£ 201,788 199,560 160,307			
Towns						{	1906 1907 1908				3,471,407 3,551,825 3,569,219	128,727 126,124 118,887			
Shires					•••	{	1906 1907 1908		 	:::	29,197,808 29,977,860 31,279,792	113,550 100,951 111,754			

(a) Exclusive, in some cases, of Tramways, Gas Mains, and Electric Light.

No. 29.—Number and Tonnage of British and Foreign Vessels Entered and Cleared in the Direct Foreign Trade in each of the Years 1906, 1907 and 1908.

					Fo	OREIGN TR.	ade—Dti	RECT.					
			ENT	ERED.				• • • •	CLE	ARED.		-	
YEARS.	BRITISH.		For	REIGN.	To	OTAL.	Bri	ITISH.	For	REIGN.	Тотаі.		
-	Vessels.	Tons.	Vessels,	Tons.	Vessels.	Tons.	Vessels.	Tons.	Vessels.	Tons.	Vessols.	Tons.	
1906	1,462	2,926,281	581	1,079,864	2,043	4,006,145	1,463	2,876,671	609	1,083,842	2,072	3,960,5	
1907 1908	1,533	3,237,292	677 590	1,234,774 1,122,871	2,210 2,022	4,472,066	1,526 1,423	3,163,092 3,145,813	658 606	1,187,708	2,184	4,350,8	
1908	. 1,402	10,112,000		1,122,071	2,022	1,200,010	1,420	0,170,010	606	1,139,659	2,029	4,285,4	

Note,—For Foreign Trade, riâ Commonwealth States, see Table No. 33, p. 153.

No. 30.—Number and Tonnage of Sailing and Steam Vessels of each Nation Entered and Cleared in the Direct Foreign Trade during the Year 1908.

					Fo	REIGN TR.	ade—Dir	ECT.				
		-	ENT	ERED.	•			•	CLE	ARED.	****	
NATIONALITY OF VESSELS,	SAII	LING.	ST	EAM.	To	ral.	SAII	ING.	ST	EAM.	To	TAI,
Y ESSELS.	Vessels.	Tons.	Vessels.	Tons.	Vessels.	Tons.	Vessels.	Tons.	Vessels.	Tons.	Vessels.	Tons.
British : United Kingdom	132	217,664	666	2,147.786	798	2,365,450	146	238,741	653	2,111,202	799	2,349.943
Australian	130	23,159	212	307,321	342	330,480	132	27,089	206	300,264	338	327,353
New Zealand	93	37,266	190	427,941	283	465,207	94	39,790	188	421,672	282	461,462
Other British	6	8,771	3	2,900	9	11,671	2	2,853	2	4,202	1	7,055
Russian	13	19,529	1	2,757	14	22,286	12	17,713	-	_	12	17,713
Swedish	2	2,999	5	11,904	7	14,903	4	5,407	6	14,807	10	20,214
Norwegian	106	130,713	54	97,413	160	228,126	107	134,987	57	100.592	164	235,579
Danish	2	2,984	1	2,331	3	5,315	3	4,223	1	2,331	4	6,554
German	44	83,138	112	324,022	156	407,160	50	95,954	106	307,175	156	403,129
Dutch	5	2,028	24	27.036	29	29,064	ō	2.028	22	25,070	27	27,098
Belgian	1	2,704	_	_	1	2,704	-		_	-	_	-
French	76	150,464	53	110,165	129	260,629	73	145,151	56	115,455	129	260,606
Spanish	-	_	2	4,765	2	4,765	-	_	2	4,765	2	4,765
Italian	19	27,384	6	14,682	25	42,066	23	34,063	5	12,235	28	46,298
Austro-Hungarian	ı	1,447	_	-	1	1,447	2	2,894	-	_	2	2,894
Japanese	_	-	14	40,714	14	40,714	-	_	14	41,495	14	41,495
United States	40	50,089	_	-	40	50.089	47	56,799	-	-	47	56,799
Peruvian	1	1,341	_	_	1	1,341	2	2,456	-	-	2	2,456
Chilian	8	12,262	_	_	8	12,262	8	12,261	-	-	8	12,261
Uruguayan						_	1	1,798	_	_	1	1,798
TOTAL	679	773,942	1,343	3,521,737	2,022	4,295,679	711	824,207	1,318	3,461,265	2,029	4,285,472

Note.—For Foreign Trade, viâ Commonwealth States, see Table No. 33, p. 153.

No. 31.—Number and Tonnage of British and Foreign Vessels Entered and Cleared from and to each Country, with Cargoes and in Ballast, in the Direct Foreign Trade during the Year 1908.

	-				For	EIGN TR	ADE—DIE	ECT.				
	1	With (Cargoes.	and the second			ALLAST,		With	Cargoes	and in B	Ballas
COUNTRIES FROM AND TO WHICH ENTERED	BR	тівн.	For	EIGN.	BRI	TISH.	For	EIGN.	BR	rish.	For	EIGN.
or Cleared.	Vessels.	Tons.	Vessels.	Tons.	Vessels.	Tons.	Vessels.	Tons.	Vessels.	Tons.	Vessels.	Tons
		`				ENT	ERED.			77.57	,	-
United Kingdom	287	1,058,681	7	11,877	16	23,945	26	51,615	303	1,082,626	33	63,4
British Possessions: Cape Colony	2	4,712	_		15	27.016	19	24,021	17	31,758	19	24,0
Natal	2	6,802	_		8	17,917	6	8,179	10	24,719	6	8,1
British East Africa			_	_	_		1	799	-		1	7
Zanzibar	_	-	_	_	1	2,571	_		1	2,571		_
Mauritius	3	1,992	_	_	4	5,512	1	633	7	7,504	1	. (
India	24	69,092	-		6	15,466	2	5,160	30	81,558	2	5,
Straits Settlements	50	88,635	5 '	6,728	13	34,068	1	4,170	63	122,703	9	10,
Ceylon	1	2,761	- 1		4	13,249	_	_	5	16,010	-	-
Hong Kong	7	13,348	1	539	19	49,923	1	2,304	26	63,271	. 2	2,
Territory of Papua	51	23,600	3	5,654	36	1,115	-		87		3	ō,
Dominion of New Zealand	373	591,881	16	14,674	74	181.896	7	6,537	447	773,277	23	21,
Fiji	34	39,847	_ '		1	3,496	1 1	673	35		1	
Other Islands in the Pacific	19	28,228	18	29,166	-		-		19		18	29.
Dominion of Canada	22	59,578	12	22,182	2	5,927	- :		21	65,500	12	22.
oreign Countries :		11,170	5 .	8,107	1	2,196			6	13,366	5	8.
Russia	1	2,245	16	31,344	_		_		1	2,245	16	31,
Sweden	4	8,162	12	21,255	_				1	8,162	12	21,
Norway Germany	6	11,695	76	243,256	_		7	15,184	6	11,695	83	258,
German Possessions			1	157	_		1	37	_	-	2	
Holland	_				_		1	1,694	_		1 1	1,
Java	1	2,751		8,372	3	9,159	2	3,025		11,910	6	11,
Other Dutch Possessions	1	14	7	1,794	13	2,563	4	153	14	2,577	11	1,
Belgium	i	4,885	_		1	2,038	5	10,319	2	6,923	5	10,
France		_	17	44,054	_		18	37,659	-	-	35	81,
Réunion	_				1	9,980	- 1			9,980	ļ —	-
New Caledonia	1	2,565	25	54,225	_		2	840	1	2,565	27	55.
Portuguese East Africa	-	_	_	_	11	21,463	7	10.717	14	21,163	7	10.
Italy	_		2	2,262	_		· - :		-		2	2
Egypt	_		- 1		1	2,579	1 '	2,481	1	2,579	1	. 2
China	_		-	_	4	8,509	1 ;	2,301	4	8,509	1	2
Korea	1	3,548	_	_		_	- 1		1	3,548	-	-
Japan	30	66,852	28	63,199	11	42,159	5	13,123	14	109,011	33	76
South Sea Islands	27	13,219	15	13,733	1	2,845	2	1,072	28	16,091	17	14
United States	91	252,658	40	82,365	1	2,262	9	17,340	92	254,920	49	99
Philippine Islands	_	_	-		35	140,979	11	33,063	55	140,979	11	33
Hawaiian Islands		_	-		8	* 21,138	-		s	21,138	!	
Mexico	1	1,997	-		2	5,627	6	13,938	1	7,621	1	13
Ecuador		-	-	_	3	3,301	1	958	ı		a contract of	
Peru	-	-	-	_	6	13,201	28	34,043	1	•	1	. 31
Chili	3	7,120	1	2,145	41	107,015	ti i	121,880	1		i	124
Brazil	-	-	-	_	3	1,668	5	6,265	1	•	,	' (
Uruguay	1 -	_	!		5	7,976	4	5,827	3	1 '		ŧ
Argentine Republic	_	-	ļ — ⁻		2	3,453	11	18,570	2	3,458	14	18
TOTALS OF BRITISH AND OF FOREIGN.	1,048	2,378,063	311	667,988	384	791,745	279	454,883	1,432	3,172,808	590	1,12
(Vessels			1,359		1		663		1		2,022	
TOTAL Tons		.,	046,051		1	1	249,628		1	4.	295,679	
Crons		٠,,١	. 10,031		1	•,	,		4,200,670			

Note.—For Foreign Trade, ciâ Commonwealth States, see Table No. 33, p. 153.

No. 31.—Number and Tonnage of British and Foreign Vessels Entered and Cleared from and to each Country, with Cargoes and in Ballast, in the Direct Foreign Trade, during the Year 1908—continued.

	1				For	eign Tra	ADE-DIR	ECT.				
COUNTRIES FROM AND TO WHICH	; ;	With C	ARGOES,			In Ba	LLAST.		With	Cargoes .	AND IN B	BALLAST.
Entered or Cleared.	BRI	TISH.	For	EIGN.	Bri	rish.	For	EIGN.	Bri	TISH.	For	EIGN.
	Vessels.	Tons.	Vessels.	Tons.	Vessels.	Tons.	Vessels.	Tons.	Vessels.	Tons.	Vessels.	Ton
						CLE	RED.					
United Kingdom	210	S#3,186	12	65,167	2	5,195	-	_	242	898.381	42	65.167
British Possessions:	9	20,746	11	13,399	1	2,835	_	_	10	23,581	11	13,399
Natal	1	11,365	2	2,194	_	_	_	_	4	11,365		2,194
Mauritius	3	1,770	1	917	_] _ [3	1,770	1	917
India	57	164,385	1	3,623	_	_	l _ l	_	57	164,385	1	3,623
Straits Settlements	67	139,131	13	22,564	1	100	3	3,218	68	139,531	16	25,789
Ceylon	2	5,522	_	_	_	_	_		2	5,522		_
Hong Kong	21	55,247	7	10,836	_		1 _ [_	24	55,247	7	10,836
Territory of Papua	61	21,147	2	3,761	19	324	_		80	21,471	2	3,76
Dominion of New Zealand	430	794,457	19	20,210	26	56,753	2	1.657	156	851,210	21	21.86
Fiji	44	63,897	_		1	2,993	_		15	66,890	_	
Other Islands in the Pacific	13	12,211	21	29,124		5,327	4	3,735	17	17,538	25	32,859
Dominion of Canada	15	47,966	2	3,282	_		_		15	17,966	. 2	3,28
oreign Countries :	5	9,076					_		ā	9,076		
	"	2.010	_	2,530						2,010	1	2,530
	7	19.042	71	233,839		_		_	7	19,042	71	233,839
Germany German Possessions		13.042	1	157				37	2	134	. 1	
	3	6,890	3	6,291			_		3	6,890	!	
	12	29,880	7	15,738	-		-	1,743	12	29,880	8	17,48
Java Other Dutch Possessions	2	29,880	5	10,700	-	7.880	6	3,645	6	7,911		1.14
	27	71,802	11	30,385	1 1	1,000	"	0,010	27	71,802		30,38
•	-11	82,710	-16	48,516	1 - 1	_			11	32,710		
	1	1,159	27	50,168			8	16,341	1 "	1,159	35	66,50
New Caledonia Portuguese Possessions	4	7,611	21	3,699		_		10,041	1 1	7,611		3,69
	1	3,907	-	,,,,,,,	-			_	i	3,907		,,,,,
	2	4,615	-	,	-	_				4,615		_
_ ` -	3	7,647	-	2,304		_			3	7,617	1	2,30
	3	9,655	,	. 2,004	-				"	9,655		
Japan	22	45.513	22	53,844	_		6	11,129	22	45,518	28	64.97
South Sea Islands	32	13,101	18	20,637	2	22	ľ	692	34	13,123	19	21,32
17 1: 1 2:	28	69,512	10	54,181	ī	3,134	38	73,768	29	72,676	78	127,95
Philippine Islands	55	140,731	16	37,900	l <u>.</u>	0,101	1		55	140,731	1	37,90
	2	2,920			· _	_	_		2	2,920	ti	
Hawaiian Islands	-10	21,002	- 11	12,259	_		4	9,748	16	21,002		22,00
Mexico	9	28,695		7,760		_	_		9	23,695		7,76
Panama	3	5,926	_'		_	_	_	_	3	5,926		
Loundor	7	14,623	3	4,169		_			7	14,623	3	4,16
Peru	19	26,256	. 27	33,274		_	_		19	26,256		33,27
Chili	115	240,894	115	203,814	1	1,482	6	11,787	116	211,876	121	215,60
Uruguay	5	14,071	2	2,083		1,102	_		5	11,071	2	2,08
Argentine Republic	ή .	3,505	2	2,736		_	_	_	1	3,505	. 2	2,73
TOTALS OF BRITISH		3,059,768		1,002,159	62	86,045	80	137,500	1.499	8,115,818	606	1,139,65
AND OF FOREIGN:	1,001	lunion i no	:t ************************************	-1004,100			11 · -00-1		1	1 1,151.,	······································	-1-1-06100
Vessels			1,887				142				2,029	
TOTAL Tons	1 ,	11	61,927		1	90	3,545			1.9	85,472	
, 20118	1	370			1		,		I	•,•	,	

Note.—For Foreign Trade, via Commonwealth States, see Table No. 33, p. 153.

No. 32.—Number and Tonnage of Vessels Entered and Cleared at each of the Principal Ports in the Direct Foreign Trade, with Cargoes and in Ballast, during the Year 1908.

		1				For	EIGN TRA	DE-DI	RECT.				
				ENT	ERED.					CLEA	ARED.		
PRINCIPAL PO	RTS	WITH	CARGOES.	In B	ALLAST,	То	TAL.	With (Cargoes.	In Ba	LLAST.	То	TAL.
		Vessels	Tons.	Vessels.	Tons.	Vessels.	Tons.	Vessels.	Tons,	Vessels.	Tons.	Vessels.	Tons,
New South Wales:													
Newcastle .		. 51	120,851	315	705,369	369	826,220	654	1,129,959	18	48,464		1,178,423
Sydney		. 461	666,536	88	176,383	549	842,919	368	738,498	11	11,631	379	750,129
Victoria :						!						,	
Geelong		. 3	6,704	1	1,099	4	7,803	2	2,532	-	_	2	2,532
** **		. 221	521,578	6	8,622	227	530,200	79	188,699	6	7,720	85	196,419
South Australia :		i											
			_	"i — I		_		7	3,824	-		7	3,824
		. 121	320,740	42	55,123	163	375,863	120	378,111	. 4	4,532	124	382,643
				-				6	13,793	-		6	13,793
			58,060	18	5,677	54	63,737	44	68,953	4	3,271	48	72,22
,,			18,774	1	31,005	22	49,779	33	70,827	-	-	33	70,82
		. 10	19,030	١,	14,433	18	33,463	15	33,884	-		15	33,88
Western Australia													
		30	151,615	6	10,429	36	162,041	49	203,628	2	2,917	51	206,54
•			30,654	1	54	23	30,708	21	33,520	4	117	25	33,63
		١,	2,111	31	60,948	32	63,059	47	95,197	_		47	95,19
		,,,,	565,813	3	3,303	170	569,116	116	433,548	-	_	116	433,54
			i										
Tasmania:		. 88	298,620	66	129,625	154	428,245	96	297,399	64	139,921	160	437,32
Hobart		١.	8,161		_	5	8,464	1	189	1	699	2	88
Dittill Coston					•								
Queensland:			•			ľ		١.	6,708	i _ i	_	3	6,70
Bowen		-	-	_	-	_	100 40-	3 45	108,848	1	37	46	108,38
Brisbane		31	152,735	i.	15,762	57	168,497	1	19,133	11		7	19,13
Cairns		1		1	180	2	3,025	1	11,187	12	_	17	11,1
Cooktown	•••	18		il	_	18	11,367	ł	5,597	1	_	2	5,59
Gladstone	•••	1		11	-	1	2,654	1	10,599	ľ.	2,514	li	13,11
•		1	i	11	6,111	4	7,848	1	54,206	i.	401	11	54,6
Thursday Island	١	47		11	5,572	85	67,752	1	56,614	ľ	132	H	56,7
Townsville	•••		4,366	6	13,018	9	17,384	<u> </u>	00,014			==	-
TOTAL-ALL I	outs	1,359	8,046,051	663	1.249,628	2,022	4,295,679	1,887	4,061,927	142	223,545	2,029	4,285,4

							Foreign	TRADE.			
					Ente	RED.			CLEA	RED.	
STATES, AND COU FROM AND TO W ENTERED OR CL	HIC	H		Di	rect.		other nwealth ates.	Di	rect.	Commo	other onwealth ates
				Vessels.	Tons.	Vessels.	Tons.	Vessels.	Tons.	Vessels.	Tons.
British Possessions .	 			35 451 434	59,590 779,236 839,836	176 93 180	716,789 211,725 537,806	34 488 564	103,828 830,495 1,036,512	227 108 156	900,909 248 067 448,300
				346 577	396,517 1,282,145	7 442	10,722 1,455,598	456 630	551,471 1,419,364	3 488	3,393 1,593,883
TOTAL, NEW SO	UTH	Wale	is	923	1,678,662	449	1,466,320	1,086	1,970,835	491	1,597,276
British Possessions .	 			48 90 99	174,387 123,330 242,780	147 110 124	584,983 267,947 397,158	31 35 26	93,948 42,333 68,417	142 163 107	614,188 375,800 337,426
		•		69 168	86,064 454,433	18 363	29,047 1,221,041	41 51	45,984 158,714	11 401	9,095 1,318,319
TOTAL, VICTOR	IA			237	540,497	381	1,250,088	92	204,698	412	1,327,414
British Possessions .				88 76 96	266,685 114,779 145,989	80 33 137	360,540 78,545 421,745	114 62 77	333,818 98,048 171,978	63 6 81	249,633 13,061 261,722
Sailing Vessels Steam Vessels				113 147	144,042 383,411	7 243	10,911 852,919	65 188	87,069 516,775	3 147	1,169 519,947
Total, South	Aust	FRALIZ	٠	260	527,453	250	863,830	253	603,844	150	524,416
British Possessions	 			93 59 115	375,799 115,332 342,700	=	<u>-</u>	97 66 89	412,426 119,646 260,249	<u> </u>	1,233
	.			22 245	19,839 818,992	=	_	23 229	19,607 772,714		1,23
TOTAL, WESTER	RN A	USTR	LIA	267	833,831	_	_	252	792,321	1	1,23
British Possessions				53 66 40	208,959 159,703 73,047	=		6 101 55	13,257 315,186 109,765	22 5 3	102,163 9,798 8,00
~ ''TT				71 88	124,791 311,918	=	_	69 93	117,582 320,626	30	119,97
TOTAL, TASMAN	NIA		•••	159	436,709	-		162	488,208	30	119,97
British Possessions				19 128 34	65,698 127,496 85,333	77 34 71	296,411 62,187 204,071	2 117 65	6,271 119,288 150,007	101 37 28	391,06 73,64 80,08
Sailing Vessels Steam Vessels	···			58 118	2,689 275,838	182	562,669	57 127	2,194 273,072	166	544,79
TOTAL, QUEEN		D		176	278,527	182	562,669	184	275,566	166	544,79
All States : Sailing Vessels Steam Vessels				679 1,343	773,942 3,521,737	32 1,230	50,680 4,092,227	711 1,318	824,207 8,461,265	17 1,283	16,9 <i>t</i> 4,098,1 <i>t</i>
TOTAL, COMMO	NWE	ALTH		2,022	1,295,679	1,262	4,142,907	2,029	4,285,472	1,250	4,115,11

Note .- For Inter-State Shipping, see the next Table.

No. 34.—Number and Tonnage of British and Foreign Sailing and Steam Vessels Entered and Cleared with Cargoes and in Ballast in the Inter-State Trade at Ports in the various States of the Commonwealth during the Year 1908.

	OF				VESSEI	LS ENGA	GED IN T	HR INTE	R-STATE	TRADE.			
				Ent	ERED.					CLI	EARBD.		
States.	NATIONALITY VESSELS.	Sar	ling.	St	eam.	To	OTAL.	Sa	iling.	St	earı.	T	OTAL.
	NA NA	Vessels.	Tons.	Ve-sels.	Tons.	Vessels.	Tons.	Vessels.	Tons.	Vessels	Tons.	Vessels	Tons.
	British	45	52,205	1,672	2,859,182	1,717	2,911,387	9	2,957	1,571	2,575,497	1.580	2,577,551
New South Wales	Fore., n	16	23,893	82	199,728	98	223,621	3	2,649	51	134,906	64	137,546
	Total	61	76,098	1,751	3,058,910	1,815	3,135,008	12	4,697	1,622	2,710,403	1,634	2,715,100
	British	117	8,871	1,511	2,521.997	1,628	2,530,871	140	46,986	1,562	2,635,911	1,702	2,682,897
Victoria	Foreign	-	_	47	167,312	47	167,312	9	11,735	75	242,558	84	257,293
	Total	117	8,871	1,558	2,689,309	1,675	2,698,182	149	61,721	1,637	2,878,469	1,786	2,940,190
	British	57	12,717	741	1,524,456	801	1,537,203	81	55,551	779	1,679,212	860	1,731,763
South Australia	Foreign	2	2,979	28	115,210	30	118,189	16	8,008	49	172,510	65	180,518
	Total	59	15,728	772	1,639,666	831	1,655,392	97	63,559	828	1,851.722	925	1,915,281
	British	2	156	266	805,264	268	805 420	3	2,138	271	801,005	274	803,233
Western Australia	Foreign	4	4,650	19	175,508	53	180,158	3	4,208	62	216,417	65	220,653
	Total	6	4,806	315	980,772	321	985,578	в	6,344	333	1,017,542	339	1,023,886
	British	143	16,969	726	825,242	869	842,211	116	13,837	698	707,301	814	721,171
Tasmania	Foreign	2	1,983	4	11,266	. 6	13,249	b	11,518	-	_	9	11,518
	Total	145	18,952	730	836,508	875	855,460	125	25,385	698	707,304	823	732,689
	British	17	871	176	689,873	193	690,744	8	883	465	691,211	473	692,076
Queensland	Foreign	1	1,071	30	68,106	31	69.177	-	_	23	52,993	23	52,093
	Total	18	1.942	508	757,979	524	759,921	8	805	484	741,201	496	745,069
	British	381	91,822	5.395	9,226,014	5.776	9,317,836	357	121,464	5,346	9,090,230	5,703	9,211,691
TOTAL COMMONWEALTH	Foreign	25	31,576	210	737,130	265	771,708	40	41,107	260	819,414	300	860,521
HILDA WADIALOO	Total	406	126,398	5,635	9,963,111	6,011	10,089,512	397	162,571	5,606	9,909,614	8,003	16,072,215

Note.—The figures given in the Table are exclusive of all vessels trading with places outside the Commonwealth. For vessels trading with such places ria Commonwealth States, see the preceding Table.

No. 35.—Number and Tonnage of Sailing and Steam Vessels on the Register at the various Ports on 31st December, 1907 and 1908.

				•	VES	sels on t	не Rec	HSTER.				
		0 א	31st Di	CEMBER,	1907.			On	31st De	CEMBER,	1908.	
Ports.	SA	SAILING.		STEAM.		Тотаі.		SAILING.		STEAM.		OTAL.
	Vessols.	Net Tonnage.	Vessels.	Net Tonnage.	Vessels.	Net Tonnage.	Vessels.	Net Tonnage.	Vessels.	Not Tonnage.	Vessels.	Net Tonnage
New South Wales: Sydney Newcastle	416 46	43,674 6,771	555 56	72,226 5,116	971 102	115,900 11,887	418 48	45,475 7,840	582 55	73,022 5,071	1,000	118,497 12,911
Victoria: Melbourne South Australia:	195	81,997	168	93,101	363	125,098	195	32,058	178	98,584	878	130,637
Adelaide and Darwin Western Australia : Fremantle	247	18,830 6,974	117	42,200 11,571	364 335	61,030 18,545	244 302	19.013 7,468	118 46	42,740 11,662	362 348	61,753 19,130
Tasmania: Hobart Launceston	115 53	7,333 1,720		6,862 2,507	158 75	14,195 4,227	112 52	6,832 1,662	43 19	6,534 2,355	155 71	13,366 4,017
Queensland: Brisbane Other Queensland Ports	85 106	4,035 5,068	88 16		173 122	18,803 6,317	84 116	4,073 4,976	92 15	14,261 1,020	176 131	18,334 5,996
TOTAL COMMONWEALTH	1,555	126,402	1,108	249,600	2,663	376,002	1,571	129,392	1,148	255,249	2,719	384,641

No. 36.—NUMBER and TONNAGE (NET) of SAILING and STEAM VESSELS BUILT in the VARIOUS STATES of the COMMONWEALTH during the Year 1908.

				Vesse	us Built.			
STATES.		SAI	LING.	s	TEAM.	TOTAL		
		Vessels.	Net Tonnage.	Vessels.	Net Tonnage.	Vessels.	Net Tonnage.	
New South Wales		3	146	16	943	19	1,089	
Victoria		1	59	4	46	5	105	
South Australia		-	_	-	-	_	_	
Western Australia	•••	_	_	3	38	3	38	
Tasmania		_	_	1	19	1	49	
Queensland		14	240	2	12	16	252	
TOTAL COMMONWEALTH	•••	18	445	26	1,088	14	1,533	

No. 37.—TOTAL VALUE of the IMPORTS and EXPORTS of MERCHANDISE and of BULLION and SPECIE from and to Places beyond the COMMONWEALTH in each of the Years 1906, 1907, and 1908.

YEARS.	(Exclud	IMPORTS. ing Inter-State	Trade.)	Exports. (Excluding Inter-State Trade.)				
i ears.	Merchandise.	Bullion and Specie.	Total.	Merchandise.	Bullion and Specie.	Total.		
1906	£ 42,422,398	£ 2,322,514	£ 44,744,912	£ 52,028,083	£ 17,709,680	£ 69,737,763		
1907	49,995,801	1,813,229	51.809,033	60,711,519	12,112,728	72,824,247		
1908	48,624,019	1,175,254	49,799,273	48,872,290	15,438,768	64,311,058		

Note.—For Inter-State Trade, see Table No. 42, p. 158.

(a) Exclusive of the value of goods shipped as "Ships' Stores" in Australian ports on board vessels bound for oversea countries, as follows:—

1				- 1
	Imports of	1 6.	1907.	1908,
		; -		
	Ships' Stores	875,966	998,897	1,198,106

No. 38.—Total Value of Imports and Exports (including Bullion and Specie) of each State in each of the Years 1906, 1907, and 1908.

Status,	(Exolue	IMPORTS. ling Inter-State	Trade.)	(Exolud	Exports, (Excluding Inter-State Trade.)					
	1906.	1907.	1908.	1906.	1907.	1908.				
New South Wales	£ 17,603,503	£ 20,860,391	£ 19 828,361	£ 30,986,885	£ 32,894,073	£ 26,880,709				
Victoria	14,870,569	17,101,022	16,433,382	18,110,020	17,112,298	15,165,031				
South Australia (including) Northern Territory) }	3,982,717	1,815,459	1,971,990	6,870.899	7,970,547	7,667,297				
Western Australia	3,780,495	3,587,548	3,212,021	9,003,711	8,578,440	8,522,837				
Tasmania	759,105	827,174	837,476	451,998	199,501	536,650				
Queensland	3,748,523	4,617,439	1,516,048	4,314,250	5,769,388	5,588,534				
TOTAL COMMONWEALTH	44,744,912	51,809,083	19,799,273	69,737,763 (a)	72,824,217 (a)	64,311,058 (a)				

Note.—For Inter-State Trade, see Table No. 42, p. 158.
(a) See note (a) to the preceding Table.

No. 39.—VALUE of the IMPORTS and EXPORTS (including BULLION and SPECIE) at the PRINCIPAL PORTS from and to places beyond the COMMONWEALTH in each of the Years 1906, 1907, and 1908.

	Ровт	R			(Excludi	Imports. ng Inter-Stat	te Trade.)	(Excludi	EXPORTS. ng Inter-State	Trade.)
		ν.			1906.	1967.	1908.	1906.	1907.	1908.
New South Wal	les:				£	ť	£	£	£	£
Newcastle					563,445	642,177	11 20 000 001	1,353,757	2,729,006	2,099,179
Sydney	•••	•••	•••	•••	17,040,058	20,218,214	19,828,361	29,577,351	30,094,905	24,734,287
Other Ports		•••	•••			-	l'	55,777	70,162	47,243
Victoria:	•••	•••		-			1	, , l	·	•
Geelong	•••	•••	***		181,245	152,647	218,394	1,004,227	897,118	235,090
Mellourne	•••	•••	•••	•••	14,668,879	16,931,182	16,189,531	17.010,862	16,111,307	14,823,173
Other Ports		•••	•••	•••	20,445	17,193	25,457	94,931	103,873	106,768
South Australia	ı :	•••			,,			,	•	•
Port Adelaide	3				3,773,207	4.589,708	4,738,310	4,636,769	5,172,377	4,731,984
" Darwin		•••	•••	•••	22,649	21,718	17,603	69,621	61,462	32,841
Pirie	•••	•••	•••		115,725	115,672	134,183	998,368	1,536,857	1,761,465
Wallaroo			•••		64,399	82,590	81,672	482,838	451,423	443.881
Other Ports			•••	•••	6,737	5,771	222	683,303	748,428	697,126
Western Austra		•••	•••	•••	3,	,,,,,,		,	,	•
Albany		•••			50,438	70,759	40.057	802,389	645,175	711,736
Bunbury				•••	42,446	36,054	14.027	480,748	378,305	612,648
Fremantle (in		no Pe	rth)		3,572,937	3,340,772	3,045,516	7,153,417	6,742,495	6,527,76
Other Ports					114,674	139,963	112,421	567.157	812,465	670,69
Tasmania:		•••	•••		,	,				
Hobart (inclu	ding	Strah	an)		383,390	419,028	446,761	391,057	499,501	536,20
Launceston (i					375,715	408,146	390,715	60,941		443
Queensland:		6 ~	LU POL	٠,	0.0,	,	111,120			
Brishana					2.844.983	3,453,047	3.332.072	2,412,068	2,882,338	2,577,216
Cairns			•••		72,952	127,790	110,905	362,565	729,793	372,31
Rockhampton		•••			209,139	289,714	351.458	791,726	1.113.930	1,466,11
Townsville		•••	••		397,647	472,305	466,688	469,107	540,410	798,58
Other Ports		•••	•••		223,802	274,583	254,920	278,784	502,917	324,30
TOTAL C	оиио	NWEA	LTH		44.744,912	51,809,033	49,799,273	69,737,763 (a)	72,824,247 (a)	61.311,05 (a)

Note.—For Inter-State Trade, see Table No. 42, p. 158.
(a) See note (a) to Table No. 37 on the previous page.

No. 40.—Toyal Value of Imports and Exports (including Bullion and Specie) from and to Each Country beyond the Commonwealth, distinguishing the Exports of Domestic and other Produce, during the Year 1908.

_		_				IMPORTS. (Excluding	EXPORTS. (Excluding Inter-State Trade.)			
		HENCE I			; ;	Inter-State Trade.)	Produce of Australia.	Produce of other Countries.	TOTAL.	
United Kingdo	m .			•••		£ 29,930,157	£ 29,212,014	£ 263,794	£ 29,475,808	
British Possessi	ions:	•				_				
			•••	•••	}	7	10	I I	10	
			•••	•••	}	1,290	13,991	47	14,038	
St. Helena			•••	•••		•	814	I - I	814	
Cape of Goo	d Hope	•••	•••]	141,861	712,126	129,077	841,203	
	··· ·		•••	•••]	49,302	784,620	33,577	818,197	
Orange Rive	er Colo	ny	•••	•••			20	4	24	
Transvaal				•••		-	1,593	233	1,826	
D: : :			•••		i		7	1 1	8	
South Afric	a (so d	escribed)		•••	•••	-•• 18	_			
Zanzibar			•••	•••	1	349		1 - 1		
British East	Africa		•••		,	_	59	1 1	59	
Mauritius		••••	•••			39,186	37,935	56	37.991	
Aden	•••	•••	•••	•••	}	8.316	1.769	_ "	1,769	
India		•••	•••		•••	1,721,620	1,818,381	8,097	1.826.478	
Straits Settl		•••	•••	•••	•••	384,567	571,221	4,690	575,911	
	ешенся	•••	•••	•••			1,608,707	4,183	1,612,890	
Ceylon		•••	•••	•••	•••	683,813	32	155		
British Nor			•••	•••	•••			73,050	187	
Hong Kong		•••	•••	•••	•••	247,689	683,729		756,779	
Territory of			•••	•••	•••	54,213	22,633	33,180	55,813	
Dominion o	f New	Zealand	•••	•••	•••	2,276,597	1,475,437	782,502	2,257,939	
Fiji			•••	•••	•••	191,003	178,719	137,006	315,725	
Malden Isla			•••	•••	•••	_	631	479	1,110	
Norfolk Isl			•••	•••		2,220	2,778	4,032	6,810	
Ocean Islan			•••	•••	•••	264,269	25,934	19,364	45,298	
Fanning Isl	land		•••	•••		10	705	688	1,393	
Gilbert Isla	•	•••	•••	•••	•••	l –	7	30	37	
Surprise Is		•••	•••	-44	•••	_	_	2	2	
Dominion o			•••		•••	321.041	75,913	3,222	79,135	
Newfoundl		•••			•••		9	-	9	
West Indies		cribed)	•••	•••	•••	2,253		79	79	
	TOTAL	BRITISH	Posse	SSIONS		6,389,624	8,017,780	1,233,754	9,251,534	
	Тотат	BRITISH	EMPII	P.		36,319,781	37,229,794	1,497,548	38,727,342	

No. 40.—TOTAL VALUE of IMPORTS and EXPORTS (including Bullion and Specie) from and to EACH COUNTRY beyond the COMMONWEALTH, distinguishing the EXPORTS of DOMESTIC and OTHER PRODUCE, during the Year 1908—continued.

Countries	. 10111	\ C =	TMBARM	יי מי	en ma		IMPORTS. (Excluding	(Excl	EXPORTS. uding Inter-State T	rade.)
			PORTED		ND 10		Inter-State Trade.)	Produce of Australia.	Produce of other Countries.	TOTAL.
ritish Empire	:—Br	ought	forwar	d			£ 36,319,781	£ 37,229,794	£ 1,497,548	£ 38,727,342
oreign Counti	ies :									
Russia	•••	•••	•••	•••	•••		88,499	74,979	227	75,206
Sweden	•••	•••	•••	•••	•••		206,614 314,685	594 134	1,433 940	$\frac{2,027}{1,074}$
_ ".	•••	•••	•••	•••	•••	:::	1,586	631	551	1,182
~	•••	•••	•••	•••			3,509,120	8,972,482	234,744	9,207,226
German S				•••	•••			13,606	- -	13,606
Kaiser W				•••	•••		431	5,270 18,394	4,540	9,810 37,042
New Pom Marshall			•••	•••	•••	:::	1,114	14,003	18,648 11,374	25,377
Caroline l			•••	•••	•••		_ !	1,371	1,023	2,394
Holland	•••		•••	•			173,528	264,565	1,150	265,715
Java Sumatra	•••	•••	•••	•••	•••		316,441 19,353	257,350 7,603	2,994	260,344 7,603
Sumatra Celebes		•••	•••		•••		217	7,174	290	7,464
Borneo	•••						22,586	1,100	5	1,105
Dutch Ne				•••	•••		85	702	1,127	1,829
Other Du				•••	•••	•••	554 970,187	21,178 3,695,109	2,112 9,340	$23,290 \\ 3,704,449$
Belgium France	•••	•••	•••	· · · ·	•••	:::	479,642	5,148,870	3,393	5,152,263
Cochin C	hina	•••	•••	•••	•••		409	1,143	10	1,153
New Cale				•••	(imale	l	37,351 4	79,938 14,463	28,822	108,760 14,473
Other Madag	Frenci		Possessio	การ	(inclu	uing	*	14,400	10	12,173
Portugal	′	•••	•••				27,265		-	
Portugue		t Afr	ica	•••	•••	•••	10 121	180,307	5,293	185,600
Spain Canary I	 olonda	•••	•••	•••	•••	•••	12,131 88	16	5 26	21 26
Italy	emines	•••	•••	•••			230,571	338,036	805	338,841
Switzerland		•••	•••				38.498	312	1,047	1,359
Austria-Hu	•			•••	•••	•••	16,947	17,385 6	83	17,468 19
Greece Turkey	•••	•••		•••			43,370 7,138	$\frac{0}{2}$	13 52	54
Asia Minor		•••	•••	•••			14,678	592	64	656
Africa (so	descri	bed)	•••	•••	•••		4	170,000	-	
Egypt	•••	•••	•••	•••	•••	•••	18,138	472,695	475	473,170
Morocco Arabia					•••		5,455	150	1 =	150
Persia			•••		•••		918	_	-	
Siam	•••	•••	•••	•••	•••	•••	64	703	2	705
China Korea	•••	•••	•••	•••	•••	•••	69,362	278,172 403	2,093 26	280,265 434
Japan			•••				543,789	1,139,569	137,394	1,267,963
South Sea		s (in		New	Hebrid	es)	144,788	75,288	100,486	175,774
United Sta		 do	•••	•••	•••	•••	6,039,905 83,601	2,304,511 602,089	90,955 2,500	2,395,466 604,589
Philippine Guam	Tairu		•••		•••			2,254	2,500	2,268
Hawaiian l	[sland:	3	•••				3.003	76,451	694	77,145
Cuba				•••	•••	•••	2,801 45	-	-	-
West India Mexico	:s (so (descr	nea)	•••		•••	101	32,634	i =	32,634
Costa Rica			•••	•••	•••	•••	221			
Guatemala		•••	•••	•••			1,952	<u></u>	-	-
Panama Fanadar	•••	•••		•••	•••	•••	_	8,541 19,814	-	8,541
Ecuador Peru	•••				•••		116	95,420		19,814 95,420
Chili	•••		•••		•••		28.442	444,261	510	144,771
Brazil	•••			•••	•••	•••	3.642	2,887	-	2.887
Uruguay Argentine	Renn	 hlic	•••	•••	•••	•••	S 18	136,965 67,982	29,334	166,299
Argentine	repu	DITE	•••	•••	•••				_	67.985
	Тот	AL F	OBEIGN	Coun	TRIES		13,479,492	24,889,109	694,607	25,583,716
	GRA	ND T	OTAL				49,799,273	62,118,903	2,192,155	64,311,058
		.	uded ab					1,112,191	83,915	1,196,106

Note.—The above figures for Imports represent the value of the trade from the various "Countries of Shipment." For the "Countries of origin" of Imports, see Table No. 43 on page 159.

For Inter-State Trade, see Table No. 42 on the next page.

No. 41.—TOTAL VALUE of the IMPORTS and EXPORTS (including BULLION and SPECIE) of each STATE, distinguishing the IMPORTS and EXPORTS from and to the UNITED KINGDOM, BRITISH POSSESSIONS, and FOREIGN COUNTRIES in each of the Years 1906, 1907 and 1908.

	(E	IMP Excluding In	ORTS. ter-State Tra	de.)	(Exc	Exp luding Inter-	ORTS. State Trade.) (b)
STATES.	From the United Kingdom.	From British Possessions.	From Foreign Countries.	Total.	To the United Kingdom.	To British Possessions.	To Foreign Countries.	TOTAL
	1			19	006.			
New South Wales Victoria South Australia (*) Western Australia Tasmania Queensland TOTAL COMMONWEALTH	£ 10,047,928 8,617,057 2,513,376 2,315,966 562,538 2,518,968 26,575,833	£ 3,446,059 2,245,952 505,806 246,309 68,868 238,276 6,751,270	4,007,560 963,535 1,218,220 127,699 991,279	14,870,569 3,982,717 3,780,495	£ 12,174,155 8,926,294 3,550,935 5,118,738 377,494 2,706,433 32,854,049	# 4,925,804 3,651,956 1,224,320 3,593,530 61,103 394,199 13,850,912	£ 13,886,926 5,531,770 2,095,644 291,443 13,401 1,213,618 23,032,802	£ 30,986,885 18,110,020 6,870,899 9,003,711 451,998 4,314,250 69,737,763 (a)
				19	07.	<u> </u>		
New South Wales Victoria South Australia (r) Western Australia Tasmanna Queensland	£ 12,452,629 10,294,691 3,060,416 2,261,702 640,898 3,196,111 31,906,447	£ 3,330,943 2,188,610 562,930 285,114 53,632 280,201	£ 5,076,819 4,617,721 1,192,113 1,040,732 132,644 1,141,127	£ 20.860,391 17,101,022 4,815,459 3,587,548 827,174 4.617,439 51,809,033	£ 13,687,978 8,514,274 3,762,828 4,454,764 357,758 3,197,977	£ 4,255,611 2,939,327 1,369,618 3,919,107 64,245 574,765	£ 14,950,484 5,658,697 2,838,101 204,569 77,498 1,996,646	£ 32,894,073 17,112,298 7,970,547 8,578,440 499,501 5,769,388 72,824,247
Commonwealth)	51,900,447	0,701,450	15,201,150	51,809,055	35,915.519	15,122,075	25,725,995	(u)
				19	008.	~		
New South Wales Victoria South Australia (r) Western Australia Tasmania Queensland	£ 11,853,131 9,345,736 2,935,099 2,022,790 630,492 3,142,909	£ 2,895,869 2,269,018 624,137 310,969 55,605 234,026	£ 5,079,361 4,818,628 1,412.754 878,262 151,379 1,139,108	£ 19,828,361 16,433,382 4,971,990 3,212,021 837,476 4,516.043	£ 11,481,747 7,528,932 3,495,235 3,243,647 420,049 3,306,198	£ 3,257,681 1,992,699 1,311,182 2,191,655 65,701 432,616	£ 12,141,281 5,643,400 2,860,880 3,087,535 50,900 1,799,720	£ 26,880,709 15,165,031 7,667,297 8,522,837 536,650 5,538,534
Total Commonwealth	29,930,157	6,389,624	13,479,492	19,799,273	29,475,808	9,251,531	25,583 716	64,411,058 (a)

Note.—For Inter-State Trade, see the next Table.

(a) Exclusive of Ships' Stores. See note (a) to Table No. 37, p. 155.

(b) The above figures for exports represent the direct exports to Oversea Countries. The following Table shows the proportion of the Export Trade of the Commonwealth actually contributed by each State, after adjustments have been made for goods transferred by sea from one State to another for transhipment to oversea countries—the value of such goods being included in the figures for the States from which they were originally despatched:—

Years.	New South Wales.	Victoria.	South Australia.	Western Australia.	Tasmania.	Queensland	TOTAL COMMON- WEALTH.
1906 1907 1908	£ 27,640,710 29,363,727 23,720,949	£ 16,838,563 15,921,405 14,154,887	£ 8,042,958 9,269,983 8,860,874	9,012,217 8,592,117 8,529,548	£ 2,414,590 2,555,651 2,084,178	£ 5.753,695 7,118,364 6,960,622	69.737,763 72,821,217 61.311,058

There are no complete returns of the origin of goods transferred overland, and afterwards exported by sea. Such goods are included in the oversee, exports of the State in which the goods were shipped.

(c) Including the Northern Territory of South Australia.

No. 42.—TOTAL VALUE of the INTER-STATE TRADE during each of the Years 1906, 1907, and 1908.

	INTER-STATE TRADE.											
STATES.		Imports.		Exports.								
	1906.	1907.	1908.	1906.	1907.	1908.						
New South Wales Victoria	£ 13,703,513 8,926,044	£ 15,057,960 9,761,883	£ 14,638,151 9,633,553	£ 14,638,985 10,626,334	£ 15,873,873 11,478,247	£ 14,088,701 11,910,553						
South Australia (including) Northern Territory)	5,713,785	7,291,876	6,259,333	3,884,451	4,616,953	4,917,513						
Western Australia Tasmania Queensland	3,040,438 2,271,409 4,559,694	2,935,450 2,421,019 4,809,792	2,966,082 2,583,627 4,947,595	764,853 1,307,911 6,992,349	1,235,904 1,512,808 7,563,195	908,088 1,939,509 7,226,577						
TOTAL COMMONWEALTH	38,214,883	42,280,980	40,978,341	38,214,883	42,280,980	40,990,941						

Note.—The figures in the above Table are exclusive of the value of goods transferred from one State to another for transhipment abroad. The value of such goods is shown as an oversea export of the State from which the goods were finally despatched oversea.

No. 43.—TOTAL VALUE of the IMPORTS (including Bullion and Specie) into the COMMONWEALTH OF AUSTRALIA in each of the Years 1906, 1907, and 1908, distinguishing the COUNTRIES in which the GOODS were MANUFACTURED or PRODUCED.

COUNTRY OF PRO			or	_	(Exclu	IMPORTS, uding Inter-State	T:ade.)
MANUFAC	CTURI	Σ.		-	1905.	1907.	1908.
					-	-	
Inited Kingdom					£ 22,904,344	£ 26,313,610	£ 25,274,661
ritish Possessions:				;	69,567	39,890	206,129
	•••				8,125	6,211	31,771
37 1.1		· · ·		!	65,771	43,689	39,128
w 11		•••	•••		1,828,017	2,061,432	1,736,644
Straits Settlements			•••		136,849	176,550	158,603
Christmas Island		•••	•••]	7.705 620.524	10,500	681,950
Ceylon Borneo	•••		•••	••• !	020,024	729,300 20,202	132
Commonwealth of Au	 ıstrali		•••	•••	95,295	29,473	31,402
Territory of Papua					64,246	64,913	53,798
Dominion of New Zea	ıland	•••	•••		2,988,776	2,494,662	2,196,433
		•••			53,307 155 951	94,363	184,073
Ocean Island Dominion of Canada	•••				155.251 305,497	158,826 464,263	264,255 532,752
Dominion of Canada British West Indies	•••				47,639	79,752	70,673
"Guiana					1,633	9,165	1,101
	•••	•••	•••		21,207	23,666	18,107
TOTAL BRI	TISH	Possi	essions	3	6,469,409	6,506,857	6,229,954
TOTAL BRI	TISH	Емри	RE	•••	29,373,753	33,350,467	31,504,615
Foreign Countries :				ĺ			
Russia	•••	•••	•••	••• }	32,842	46,982	126,654
	•••	•••	•••		212,229	379,041	348,666
	•••	•••	•••	}	407,514	524,544	420,470
	•••	•••		}	12,945 $3,929,116$	17,681 4,623,136	23,832 1,482,394
		•••• •••	•••	1	228,896	277.394	311,832
Java				1	510,343	233,171	333,684
Sumatra		•••	•••		42,230	72,549	79,208
Belgium	•••	•••	•••		446,251	632,486	636,450
	•••	•••	•••		1,473,367 34,097	1,7 ⁴ 2,623 35,370	1,775,389 29,393
New Caledonia Portugal					29,619	42,218	61,053
Spain					104,827	116,259	108,104
Italy	•••	•••	•••		244,627	367,436	340,074
Switzerland	•••	•••	•••		474.804	681.905	754,110
Austria-Hungary	•••	•••	•••		109,014 77,518	227,609 82,652	265,345 55,469
Greece Turkey	•••	•••	•••		35,410	82,652 27.684	29,097
Turkey Asia Minor	•••				40,515	13,269	23,504
Egypt					11.692	15,210	11,613
Arabia		•••		!	12,066	21,301	22,554
Siam	•••	•••	•••		6,962	10,659	8,987
China	•••	•••		•••	271,295 450,893	355,455 575,045	315,887 574,906
Japan Borneo		•••	•••	•••	35,609	6,967	32,515
South Sea Islands (inc	cludir	ıg Nev	v Hebr	ides)	169,150	185,199	153,142
United States			•••		5,605,612	6.768,740	6,586,367
Philippine Islands	•••	•••	•••	}		101,399	88,937
Cuba Weet Indian (vo deser	ibod)	•••		•••	64,137	36,523	98,178 17,562
West Indies (so descr Panama	10ea <i>)</i>				870	6,366	362
South America:		•••	•••	•••		1	1
Peru	•••	•••	•••	•••	43.787	72,213	17.076
Bolivia	•••	•••	•••	•••	54,931	6,289	1,019
Chili	•••	•••	•••	•••	36,936 24,504	21,222	33,690
Brazil Other parts of Sou	th Ar	nerica	•••		3,805	72,147 18.483	95,819 15,865
Other Foreign Count					38,895	41.339	20,451
Other Pereign comme							· · · · · · · · · · · · · · · · · · ·
TOTAL FOR	REIGN	Cou	NTRIES	• ••• '	15,371,159	18,458,566	18,294,658

Note.—In the above Table the value of goods is shown according to the Country of Origin of the goods, and not according to the Countries of Shipment, for which see Table No. 40, pp. 156-7

(a) The figures represent the value of Australian produce re-imported.

No. 44.—QUANTITIES and VALUE of PRINCIPAL ARTICLES (including BULLION and SPECIE) IMPORTED from VARIOUS COUNTRIES beyond the COMMONWEALTH during the Year 1908.

Commonwealth of Australia (2) Commonwealth of Australia (3	ARTIOLES, AND COUNTRIES WHENCE	According to Country of Shipment.	Accord Country o		ARTICLES, AND COUNTRIES WHENCE	According to Country of Shipment	Accord Country o	
Action 192,802 192,803 192,8	Imported.	Value.		Value.	IMPORTED.	Value.		Value.
United Kingdom	United Kingdom British Possessions Germany Belgium France United States	127,607 2,862 14,004 7,287 35,010 3,585	=	128,255 	Other Articles of Apparel and Attire (including minor articles for the same): United Kingdom Hong Kong Dominion of New Zealand Canada Canada	1,343,736 4,130 3,121 8,389		1,047,050 534 1,469 4,357
United Kingdom 23,252	Total	191,116	_	191,116	Germany Belgium	83,878 19,169	=	271,021 22,059
Total 106,912	and Machinery: Chaffeutters and Horse Gears, Ploughs, including Plough Mout a Boards and Shares: United Kingdom Dominion of Canada Other British Possessions	23,252 27,196 5,096		42,015 4,750 11	Switzerland	318 394 780 32,270 56,118 1,557		29,081 15,836 3,829
Harresters, including Metal Parts: United Kingdom					Bags and Sacks, &c.: (b) Bags, Sacks, Packs, and			
Total	Parts: United Kingdom	107			United Kingdom India Straits Settlements Other British Possessions	962,762 20,780 488		2,191 984,103 638 105 1,129
Total 22,243	tralia (a) ! Dominion of Canada		=	7,160	Other Bags, Baskets, Trunks		_	988,166
British Possessions 2,445	Total	22,243		22,243	and minor articles for same:		_	53,189
Total 109,496 109,49	Binders: United Kingdom Dominion of New Zealand , Canada Germany	20,390 1,955 16,598		96 40,030 3	British Possessions Germany Japan United States Other Foreign Countries	34,136 15,679 5,757 1,087		670 67,458 15,435 6,739 4,220
Other kinds: United Kingdom 23,946 — 19,498 Total modern Total states — 13,498 Total many — 19,498 Total many — 10,341 —					United Kingdom			352,326
Dominion of New Zealand 1,178 Canada 16,937 Solve					Other British Possessions Germany	57,518	376,652	50 58,775 1,634
Germany 2,236	Dominion of New Zealand	1,178		543 50,222			2,593,140	412,785
Total of Agricultural 377,047 377,047 Total of Agricultural Implements and 377,047 377,047 Bi cycles (see under "Vehicles"). Bi cycles (see under "Vehicles"). Blacking, &c. (including Dressings, &c., for Leather or Furniture): United Kingdom 443,324 468 260 British Possessions 468 260 British Possessions 1,049 3,40 Cher Foreign Countries 1,932 2,031 United States 8,458 10,42 Other Foreign Countries 880 - 1,14	Germany United States	2,236 93,232	=	1,418 64,250	Rubber, and Leather: United Kingdom British Possessions Germany	51,886 1,034 2,718	=	50,981 48 3,747 5,158
Total of Agricultural Implements and 377,047 - 377,047 Bicycles (see under Yokioles Y				138,396	Other Foreign Countries	133		60,016
Apparel and Attire: Socks and Stockings: United Kingdom 443,324	Implements and	377,047	_	377,047	Biovoles (see under		-	=====
Thatal 200 200 200 Thatal 22 000 200 200	Socks and Stockings: United Kingdom British Possessions Germany	443,324 468 54,675	=	260 96,068	Blacking, &c. (including Dressings, &c., for Leather or Furniture): United Kingdom British Possessions United States	43,546 1,049 8,458		38,961 3,406 10,425 1,141
Total 500,399 — 500,399 Total 53,933 — 65,93	Total	500,399	_	500,399	Total	. 53,933		53,933

 ⁽a) The figures represent the value of Australian manufactures re-imported.
 (b) See also "Paper Bags," under "Paper."

No. 44.—QUANTITIES and VALUE of PRINCIPAL ARTICLES (including BULLION and SPECIE)
IMPORTED from VARIOUS COUNTRIES beyond the COMMONWEALTH during the Year 1908—
continued.

ARTICLES, AND COUNTRIES WHENCE	According to Country of Shipment.	Accord	ling to of Origin.	ARTICLES, AND COUNTRIES WHENCE	According to Country of Shipment.	Accord Country	ling to of Origin
IMPORTED.	Value.	Quanti- ties.	Value.	Imported.	Value.	Quanti- ties.	Value.
Blankets and Blanket-	i			Candles, Tapers, Night			
ing: United Kingdom	£ 57,978	_	£ 54,180	Lights: United Kingdom	£ 3,889	Lbs. 122,485	£ 3,634
British Possessions France	1,216	_	1,056 3,164	India Other British Possessions	2,440 260	131,107	2,441
Other Foreign Countries			3,930	Germany		118,718 158,149	2,808 3,420
Total	62,330		62,330	Belgium	8,867	259,037	5,819
				United States Other Foreign Countries	291 275	9,908 18,3 4 5	468 546
Books, Printed; also Music and Periodicals:		1		Total	19,133	807,749	19,13
United Kingdom Dominion of New Zealand	428,335 3,571	_	421,458 2,516	Canvas and Duck, see under "Piece Goods").			1
Other British Possessions Germany			981 7,383	1	į į		
United States	32,749	_	37,950	Carpets and Carpeting: United Kingdom	112,432	_	108,19
Other Foreign Countries	'		2,578	British Possessions Germany	3,795	_	1,925 4,625
Total	472,866		472,866	United States Other Foreign Countries	2,136 2,215	_	2,130 5,51
Boots and Shoes (including minor articles	!			Total	122,389	_	122,389
for same): United Kingdom Dominion of Canada	245,555 8,072	<u> </u>	207,349	Carriages (see under "Vehicles").			
Other British Possessions	1,757	-	10,000 225	Cartridges and Cart-			
Germany Italy	2,782	-	14,831 1,802	ridge Cases : United Kingdom	76,094	- .	75,708
Austria-Hungary United States	429 51,698	_	17,744 72,018	British Possessions United States	333 39,087	_	577 39,09
Other Foreign Countries	3,477		8,720	Other Foreign Countries	1,389		1,520
Total	332,689	_	332,689	Total	116,903	-	116,903
Brass Pipes and Tubes : United Kingdom	32,843	_	32,571	Cement (Portland): United Kingdom	48,462	Cwts. 503,746	48,517
Foreign Countries	1,235	_	1,507	British Possessions	526 36,099	316 364,375	37,222
Total	34,078		34,078	Germany Belgium	4,275 919	38,058	3,474
				Other Foreign Countries Total		915,033	1,02
Bricks and Tiles : United Kingdom	30,997	-	27,800	1000	30,231	310,000	90,28
British Possessions Germany	292 2,379	_	292 2,807	China, Parian, and Por- celain Ware, (see also			- 1
France	8,516	=	11,467	under " Earthenware"):	70.0 00	1	
United States Other Foreign Countries	1,332 1,613	_	1,455 1,308	British Possessions	819	_	46,775
Total	45,129		45,129	Germany Austria-Hungary	77,598 212		65,91: 16,620
	 			Japan Other Foreign Countries	6,258 1,176		6,389 3,22
Brushware:				m.,	138,993		138,99
United Kingdom British Possessions	74,273 405	_	57,255 44	iotai	100,000		100,00
Germany France	16,649 569	=	23,860 6,881	Clocksand Watches (in-			
Austria-Hungary	88	_	3,025	oluding parts) :	00 500		00.45
Japan United States	6,084 6,586		6,247 7,602	United Kingdom British Possessions	99,793 3,206	=	28,45
Other Foreign Countries	1,068		808	Germany France	11,779 4,750	_ :	17,62 7,60
Total	105,722	-	105,722	Switzerland	15,725	= ;	67,29
				United States Other Foreign Countries	44,366 1,875	=	59,11: 1,37
Calcium, Carbide of :	1	Cwts.		Total	181,494	_	181,49
United Kingdom Dominion of New Zealand	15,170	2,911	1,986				
Sweden	20,761	57,985	42,078	Coal:		Tons.	
Norway Germany	11,417 29,470	33,683 10,045	25,532 7,207	United Kingdom Straits Settlements	2,292 88	3,645	2,29
United Štates	3,455 59	4,847 99	3,457 74	Dominion of New Zealand Foreign Countries	7,602 14	10,848 106	7,60: 10:
Other Foreign Countries		1 00	12	Toroign Communes		100	10
Other Foreign Countries Total	80,334	109,570	80,334	Total	9,996	14,599	9,990

House of Commons Parliamentary Papers Online. Copyright (c) 2006 ProQuest Information and Learning Company. All rights reserved.

No. 44.—QUANTITIES and VALUE of PRINCIPAL ARTICLES (including BULLION and SPECIE)
IMPORTED from VARIOUS COUNTRIES beyond the COMMONWEALTH during the Year 1908—
continued.

ARTICLES, AND COUNTRIES WHENCE	According to Country of Shipment.	Accordi Country o			According to Country of Shipment.	Accordi Country o	ing to f Origin.
IMPORTED.	Value.	Quanti-	Value.	Imported.	Value.	Quanti- ties.	Value.
Coke: United Kingdom Germany Belgium	£ 7,513 5,657 440	Tons. 5,909 3,895 400	£ 7,513 5,657 140	Copper—cont. Pipes and Tubes: United Kingdom British Possessions	25	Cwts. 12,272	£ 57,111 — 6,754
Total	13,610	10,204	13,610	Germany Belgium Other Foreign Countries		984 123	1,842 560
Cocoa Beans: United Kingdom Ceylon British West Indies Other British Possessions United States	38,979 4,105 873 1,192	Lbs. 123,943 479,281 39,427 106,557	4,498 19,354 1,328 4,757	Total Copra: Territory of Papua Dominion of New Zealand	3,228 1,222	14,908 	3,22
Foreign West Indies South America Other Foreign Countries	2,008	254,557 106,107 94,825	9,775 4,392 3,353	Fiji New Hebrides South Sea Islands Other Foreign Countries	22,114 15,630 103,158 2,529	22,348 20,279 144,911 3,179	16,65- 14,95 110,71 2,32
Total	47,457	1,204,697	47,457	Total	147,881	194,867	147,88
Cocoa and Chocolate, (in powdered form): United Kingdom British Possessions Germany Holland Belgium Other Foreign Countries	7,132 9,883 10,505 1,269	Lbs. 1,109,679 28,000 21,665 395,538 8,864 33,033 1,596,779	74,893 1,513 2,050 45,152 928 2,706	Cordage and Twines: Of Metal: United Kingdom British Possessions Germany Belgium United States	99,085 3,067 1,802 29 1,962	Cwts. 56,450 272 1,247 — 1,317	101,40 49 1.91 — 2,13
Coffee and Chicory:				Total	105,945	59,286	105,94
Coffee, Raw and Kiln Dried: United Kingdom Aden India Ccylon Other British Possessions Java Arabia	2,154 2,333 20,785 2,925 1,705 2,174	Lhs. — 759,573 62,926 18,939 98,555 110,740	22,362 2,122 482 2,688 3,464	Sewing Silks, Twists, Threads, and Cottons, including Growhet Cottons: United Kingdom Dominion of Canada Other British Possessions United States Other Foreign Countries	320,412 3,294 196 25,428 2,755		315,10 2,00 1 31,77 3,16
United States Central America Other Foreign Countries	4,993 2,173	111,818 144,779 131,709	3,153 4,237 3,148	Total	352,075	- 	352,07
Total Roasted or Ground, and in	41,656	1,439,039	41,656	Twine and Yarn, for Reapers and Binders: United Kingdom Straits Settlements Dominion of New Zealand United States	11,319 456 11,446 43	Crots. 3,441 5,559 28	11,77 11,44
liquid form: United Kingdom British Possessions Foreign Countries		Lbs. 269,033 2,454 588	14,192 135 34	Total	23,264	9,028	23,26
Total	24.002	272,075	14,861	Other (including fish hooks and floats for fishing nets not separately dis- tinguished, and articles manufactured from oord			
Confectionery: (a) United Kingdom British Possessions Gormany Holland Belgium Switzerland United States Other Foreign Countries	9,438 267 8,493	-	166,794 134 3,701 4,811 509 22,847 9,715 4,060	or twine): United Kingdom India Hong Kong Other British Possessions Germany United States Other Foreign Countries	2,648 2,374		99,07 2,93 1,19 1,5 1,98 2,51 3,97
Total	212,571		212,571	Total	111,178		111,17
Copper: Bars, Rods, Strips, Sheet and Plate: United Kingdom British Possessions Germany Belgium United States Other Foreign Countries	65,304 1,460 9,373 14,692 2,569	Cwts. 14,758 28 3,609 2,304 1,210 867	60,834 57 15,787 9,587 4,819 2,702	Corks, Bungs, and Rings: United Kingdom British Possessions Germany France Portugal Spain Other Foreign Countries	30,907 133 8,323 23,613 3,257 9,408		6,44 2,12 3,79 5,98 61,36
Total	93,786	22,776	93,786	Total	80,631		80,69

⁽a) Including Cocca and Chocolate prepared for edible or potable use (not in powdered form).

No. 44.—QUANTITIES and VALUE of PRINCIPAL ARTICLES (including Bullion and Specie) IMPORTED from VARIOUS COUNTRIES beyond the COMMONWEALTH during the Year 1908—continued.

ARTICLES, AND COUNTRIES WHENCE	According to Country of Shipment.	Accord Country o	ing to f Origin.	ARTICLES, AND COUNTRIES WHENCE	According to Country of Shipment.	Accord Country o	ing to f Origin.
IMPORTED.	Value.	Quanti- ties.	Value.	IMPORTED.	Value.	Quanti- ties.	Value.
Cornflour:	£	Lbs.	£	Drugs and Chemicals—		1	
United Kingdom British Possessions	3,515 14	402,973 560	3,468 11	cont. Cyanide of Potassium,		' 1	
China	6,435	291 348,240	4 6,481	Sodium, and Bromide Salts:	£	Lbs.	£
				United Kingdom	153,702	5,196,757	208,773
Total	9,964	752,061	9,964	Straits Settlements Germany	55,089 20,375	492,140	20,530
Cosies, Cushions, Furni-	(1000)			Belgium	137		
ture Drapery, &c. :		!		Total	229.303	5,688,897	229,303
British Possessions	3.703		238,518 2,471	Other:		~ ~~~~	
Germany	11,854		32,480	United Kingdom	177,519	-	164,213
Belgium France	1,987 408		8,123 5,431	Hong Kong Dominion of Canada	3,031 3,551	_	1 372
Switzerland	48	- 1	3,896	Other British Possessions	3,248	_	2,224
Austria-Hungary	84 13,124		6,321 13,553	Germany Belgium	39,632 5,381		46,339 1,463
Japan Other Foreign Countries	1,990		4,803	France	608	_	2,906
_				Austria-Hungary			3,697
Total	315,596	_	315,596	China Japan	672 4,685		3,971 4,901
Cotton:				United States	11,049	_	15,484
Raw:		Lbs.		Other Foreign Countries	2,928		6,733
United Kingdom India	779 9,184	453,881	9,160	Total	252,304	_	252,304
Other British Possessions	1,820	196	1	, D			
Java Other Foreign Countries	7,238 206	394,963 115,634	7,262 2,804	Dyes: United Kingdom	12,613	-	9,535
Total	19,227	964,674	19.227	India Other British Possessions	4,857 418		5,431 353
				Germany	7,858 8,756	-	15,401 824
Waste:	07.400		07.470	Belgium Italy	1,172	=	2,659
United Kingdom British Possessions			27,452 627	Asia Minor	631		2,139
Japan	2,391	- '	2,506	United States Other Foreign Countries	4,055 1,789		4,093 1,714
Other Foreign Countries			566	Total	42,149	<u> </u>	42,149
Total	31,151	-	31,151				
Other Manufactures (see				Dynamite, Gelignite, and other Explo-			
under "Cordage and Twines," and "Piece	į	ļļ.		sives: (a)		li l	
Goods.")				United Kingdom		-	336,651
Curtains and Blinds:		11		British Possessions Germany	75,377	=	83,898
United Kingdom	80,778	∥	69,842	Other Foreign Countries	171	-	70
British Possessions	758	=	793	Total	420,619		420,619
Germany Switzerland			7,443 7,073	10	120,010		
Other Foreign Countries	1,846	=	2,681	Sporting Powder : United Kingdom		Lbs.	
Total	87,832	 -	87,832	United Kingdom Foreign Countries	6,748	106,755 1,390	6,747
		<u> </u>		Total	6,793	.1	6,79
Cutlery (including Plated Ware and Plated							
Cutlery):	000 007		004.000	Earthenware, Brown- ware, and Stoneware	Į	1	1
United Kingdom British Possessions		_	284,732 201	(including Filters) (see		l	ĺ
Germany	19,927	_	30,335	also "Bricks and Tiles"			
Belgium United States		∥ –	175	and "Chinaware"): United Kingdom	161,544	_	159,42
Other Foreign Countries	23,662 206	=	26,113 1,470	British Possessions	271		2
		·	l	Germany Japan	19,246 2,241	1 =	19,73 2,31
Total	343,026	i -	343,026	Other Foreign Countries		į =	4,00
l		1	-	Total	185,498	-	185,49
Drugs and Chemicals		13	1	Electrical and Gas			
Drugs and Chemicals			1				
Drugs and Chemicals (see also under "Acids, &o.," and "Calcium"): Cream of Tartar:	,	Cuts.		Appliances:		ļi	
Drugs and Chemicals (see also under "Acids, &o.," and "Calcium"): Cream of Tartar: United Kingdom	9,560	265	1,053	Appliances: United Kingdom	172,087		
Drugs and Chemicals (see also under "Acids, ko.," and "Calcium"): Cream of Tartar: United Kingdom British Possossions Germany	9,560 185	265 	4,310	Appliances: United Kingdom British Possessions Sweden	172,087 679 3,668	=	26,07
Drugs and Chemicals (see also under "Acids, &co," and "Calcium"): Cream of Tartar: United Kingdom British Possessions Germany Belgium	9,560 185 10,654 2,293	265 993 100	4,310 432	Appliances: United Kingdom British Possessions Sweden Germany	172,087 679 3,668 5 3 ,065		26,07 48,29
Drugs and Chemicals (see also under "Acids, &co," and "Calcium"): Cream of Tartar: United Kingdom British Possossions Germany	9,560 185 10,654 2,293	993 100 41,254	4,310 432 165,392	Appliances: United Kingdom British Possessions Sweden Gormany Belgium	172,087 679 3,668 53,065 17,214		26,07 48,29 16,47
Drugs and Chemicals (see also under "Acids, &c.," and "Calcium"): Cream of Tartar: United Kingdom British Possessions Germany Belgium France	9,560 185 10,654 2,293 151,014	993 100 41,254 1,400	4,310 432	Appliances: United Kingdom British Possessions Sweden Germany Bolgium	172,087 679 8,668 53,065 17,214 25,510		143,773 70 26,074 48,29 16,473 28,36 11,52

(a) Including Blasting Powder, Detorators, and Fuse.

No. 44.—QUANTITIES and VALUE of PRINCIPAL ARTICLES (including BULLION and SPECIE) IMPORTED from VARIOUS COUNTRIES beyond the COMMONWEALTH during the Year 1908—continued.

Articles, and Countries whence	According to Country of Shipment.	Accord		COUNTRIES WHENCE	According to Country of Shipment.	Accord Country o	ing to f Origin
IMPORTED.	Value.	Quanti- ties.	Value.	IMPORTED.	Value.	Quanti- ties.	Value
Electrical Materials: United Kingdom British Possessions Germany Belgium France United States Other Foreign Countries		¦ —	£ 271,453 35 63,100 1,211 4,699 23,682 4,268	Fish—cont. Potted or Concentrated: United Kingdom British Possessions Foreign Countries Total	20,231		£ 20,000
Total	368,448	_	368,448	Preserved in Tins: United Kingdom	1	Lbs. 6,017,011	98,67
Hong Kong Other British Possessions Germany Belgium France Austria-Hungary Japan United States Other Foreign Countries	17,132 1,352	-	138,136 22 1,777 115,514 302 22,106 7,599 7,109 21,442 3,515	United Kingdom Hong Kong Dominion of New Zealand , , , Canada Other British Possessions Norway Germany Belgium France Portugal China United States Other Foreign Countries	4,626 5,863 46,374 5,100 6,764 20,293 5,823 842 17,759 167 155,906	5,017,011 576 113,735 1,529,436 21,788 645,275 117,593 5,037 62,046 1,339,046 1,67,339 6,089,107 103,941	5,88 43,29 76 25,03 4,77 13 3,53 44,92 5,03 165,29 3,64
Total	317,522	- i	317,522	Total	400,981	16,211,930	400,98
Feathers, Dressed and Undressed: United Kingdom Cape Colony Other British Possessions Germany France	36,325 4,479 64 568 588		24,994 4,788 47 2,675 8,933	Smoked and Dried: United Kingdom British Possessions Norway Other Foreign Countries Total	12,437 3,332 3,013 8,278	Lbs. 598,034 12,790 222,014 150,729	11,36 48 9,10 6,10
Other Foreign Countries Total	·		783 42,220	Other kinds:			<u></u>
Fibre of Flax and Hemp (including Phormium Tenax): United Kingdom Dominion of New Zealand Other British Possessions Russia Italy Egypt Philippine Islands	5,984 82,764 172 -7,754 6,577 51,336	Cwts. 354 64,297 160 2,695 5,949	854 82,660 166 6,746 14,789 51,350	United Kingdom Hong Kong Dominion of Canada Other British Possessions China United States Other Foreign Countries Total	421 70 12,421 2,813 34,780		12,54 2,64 29 3,44 12,76 3,09 34.78
Philippine Islands Other Foreign Countries		31,646 329	607	Total Fish	509,088		509,08
Total Firearms and other Weapons: United Kingdom British Possessions Germany Belgium United States Other Fermion Countries	92,513 90 3,237 6,001 23,207	——————————————————————————————————————	90,763 12 2,946 6,974 24,162	Floor Cloths and Coverings (including Lap Dusters and Floor Rugs): United Kingdom British Possessions Germany Belgium Japan Other Foreign Countries	386,368 850 5,027 1,894 7,061 1,130		377,25 70 7,45 3,05 7,08 6,77
Other Foreign Countries Total	125,140		283 125,140	Total	402,330		402,33
Fish: Fresh Oystors: Dominion of Now Zealand New Caledonia	4,367	Cwts. 9,686 16	4,367 14	Flour: United Kingdom British Possessions Foreign Countries	277 674 1,088	Contals. (a) 637 2,212 712	28 1,25 50
Total Fresh, or preserved by Cold Process: United Kingdom Dominion of New Zealand Other British Possessions Foreign Countries	4,198 14,635 1,212 967	2,702 Lbs. 188,992 923,735 23,488 43,085	4,039 14,635 611 1,727	Fruits and Vegetables: Fresh Fruits: Bananas: Fiji	53,222 2,811 1,049	Centals. (a) 109,791 178 8,247	2,03 53,14 9 3,85
Total	21.012	1,179,300	21,012	Total	57,082	118,211	57,08

(a) A Cental = 100 lbs.

No. 44.—QUANTITIES and VALUE of PRINCIPAL ARTICLES (including BULLION and SPECIE)
IMPORTED from VARIOUS COUNTRIES beyond the COMMONWEALTH during the Year 1908—
continued.

ARTICLES, AND COUNTRIES WHENCE	According to Country of Shipment.	Accor Country	ding to of Origin.	COUNTRIES WHENCE	According to Country of Shipment.	Country	ding to of Origi
Imported.	Value.	Quanti- ties.	Value.	Imported.	Value.	Quanti- ties.	Value
Fruit and Vegetables				Glass and Glassware : Pottles (a)			
Fresh Fruits—cont. Other Fresh Fruits: United Kingdom	£ 11		£ 10	Polished and Patent Plate and Shoet:	£		£
Dominion of New Zealand	10,997	-	97	United Kingdom British Possessions	23,689 26		22,37 2
Other British Possessions	1,071	=	850	Germany	15,397	_	14,40
Italy United States	22,990 7,278		22,997 25,257	Belgium Other Foreign Countries	74,890 360	_	76,23 1,32
Other Foreign Countries		_	1,373		i	<u> </u>	
· Total	50,584		50,584	Total	114,362		114,36
Dried Fruits:		- · <u>-</u>		All other Glass and			
Currants:		Lbs.		Glassware: (a) United Kingdom	112,805	_	97,17
United Kingdom British Possessions		_		British Possessions	862 4,148	-	8,05
Italy Grecce		7.327	79	Sweden Germany	84,072	_	69,78
Grecce Other Foreign Countries		5,359,933 23,705	52,468 231	Belgium	19;841 1,638	_	22,71 9,71
-				Austria-Hungary	1,332		13,86
Total	52,778	5,390,965	52,778	United States Other Foreign Countries	25,896 2,121	111111	26,81 4,22
Dates :		Lbs.	2	-			
United Kingdom Aden	5,190	_	_	Total	252,715		252,71
Other British Possessions Turkey	1,166	33,333 116,462	150 939	Total Glass and t	367,977	_	367,07
Arabia	4,976	2,430,299 718,318	16,908	Gloves:		~ ~~~~	-
Persia Other Foreign Countries	2,108	718,318 439,978	4.508 3,228	United Kingdom British Possessions	217,984 53	_	38,32
_	l			Germany	30,162		106,45
Total	1	3,738,385	25,733	Belgium France	113 3,507		18,72 56,92
Other Dried Fruits:		H	-	Italy	880	_	15,79
United Kingdom British Possessions	5,605		542 93	Austria-Hungary	1,383 1,274	[17,51 1,59
France	2,470 2,887	_	6,750	Other Foreign Countries			
Turkey Asia Minor			2,236 1,863	Total	255,356	-	250,35
China	4,382 90		1,618	Glucose (see under			
United States Other Foreign Countries	2,105 1,492	_	$\frac{2,845}{2.060}$	"Sugar").			
-				Gold (see also "Bullion		ı	
Total	21,007	_	21,007	and Specie") :			
Fruits and Vegetables preserved in liquid or				Ore. Quartz, and Con- contrates:		Civts.	
pulped:				Territory of Papua	530 8,255	597	59
United Kingdom Straits Settlements	5,587 3,045	_	1,473 2,683	Dominion of New Zealand South Sea Islands	22	13,102 36	8,25
Hong Kong	5,574	_	318	motal.	8,807	11,035	8,80
Other British Possessions Germany	58		66 1,088	Total	5,501	11,000	0,00
Belgium	7,971	_	7,395	Grain and Pulse:			
France	1,386 803	<u> </u>	5,242 1,643	Barloy (other than Pearl Barley):		Centals (b)	
italy		1	5,735		307	476	30
Italy China	314			United Kingdom			
China United States	314 8,120	=	8,128	Dominion of New Zealand	17,736	32,213	17,73 29
China United States Other Foreign Countries	314 8,120 697		8,128 1,884	Dominion of New Zealand Other British Possessions United States	17,736 290 88,738	$\begin{array}{c} 32.213 \\ 753 \\ 192,654 \end{array}$	29 88,78
China United States Other Foreign Countries Total	314 8,120		8,128	Dominion of New Zealand Other British Possessions United States Other Foreign Countries	17,736 290 88,738 55	32,213 753 192,654 135	88,75
China United States Other Foreign Countries Total Purniture, except of Metal (including minor	314 8,120 697		8,128 1,884	Dominion of New Zealand Other British Possessions United States Other Foreign Countries Total	17,736 290 88,738	32,218 753 192,654 135 226,231	29 88,73 5
China United States Other Foreign Countries Total	314 8,120 697 35,655		8,128 1,884 35,655	Dominion of New Zealand Other British Possessions United States Other Foreign Countries Total Barley, Pearl and Scotch:	17,736 290 88,738 55 107,126	32,213 753 192,654 135 226,231 <i>Lhs.</i>	88,73 5 107,12
China Other Foreign Countries Total	314 8,120 697 35,655 98,403		8,128 1,884 85,655	Dominion of New Zealand Other British Possessions United States Other Foreign Countries Total Burley, Pearl and Scotch: United Kingdom Straits Settlements	17,730 290 88,738 55 107,126	32,218 753 192,654 135 226,231 <i>Lhs.</i> 6,823	88,73 5 107,12
China	314 8,120 697 35,655 98,403 2,331 3,418		8,128 1,884 35,655 85,657 252 10,948	Dominion of New Zealand Other British Possessions United States Other Foreign Countries Total Barley, Pearl and Scotch: United Kingdom	17,736 290 88,738 55 107,126	32,213 753 192,654 135 226,231 <i>Lhs.</i>	88,73 5 107,12
China United States Other Foreign Countries Total	314 8,120 697 35,655 98,403 2,331 3,418 1,226		8,128 1,884 85,655 85,657 252 10,948 787	Dominion of New Zealand Other British Possessions United States Other Foreign Countries Total Burley, Pearl and Scotch: United Kingdom Straits Settlements	17,730 290 88,738 55 107,126	32,218 753 192,654 135 226,231 <i>Lhs.</i> 6,823	88,73 5 107,12
China United States Other Foreign Countries Total	314 8,120 697 35,655 98,403 2,331 3,418 1,226 47,371 2,337		8,128 1,884 85,655 85,657 252 10,948 787 21,178 2,581	Dominion of New Zealand Other British Possessions United States Other Foreign Countries Total Barley, Pearl and Scotch: United Kingdom Straits Settlements Foreign Countries Total	17,730 290 88,738 55 107,126 59 2 3	32.218 753 192,654 135 226.231 Lhn. 6,823 1,796 8,619	88,78 107,12
China United States Other Foreign Countries Total	98,403 2,331 3,418 1,226 47,371 2,337 1,980		85,655 85,655 85,657 252 10,948 787 21,178 2,581 2,354	Dominion of New Zealand Other British Possessions United States Total Barley, Pearl and Scotch: United Kingdom Straits Settlements Foreign Countries Total Outs:	17,736 290 88,738 55 107,126 59 2 3 64	32.218 753 192,654 135 226.231 	29 88,73 5 107,12
China United States Other Foreign Countries Total	98,403 2,331 3,418 1,226 47,371 1,980 3,844 3,844 3,844 3,844 3,844 3,844		85,655 85,655 85,655 10,948 787 21,178 2,581 2,354 34,161 2,818	Dominion of New Zealand Other British Possessions United States Total Barley, Pearl and Scotch: United Kingdom Straits Settlements Total Total Total Oats: United Kingdom Oats: United Kingdom Dominion of New Zealand	17,736 290 85,738 55 107,126 59 2 3 64	32.218 753 192,654 135 226.231 Lbs. 6,828 1,796 8,619 Centals (b) 4 243,320	29 88,73 5 107,12
China	98,403 2,331 3,418 1,226 47,371 2,337 1,980 3,344 332 5,974		8,128 1,884 35,655 35,655 252 20,918 787 21,178 21,178 2,581 2,581 2,584 34,161 2,888 6,064	Dominion of New Zealand Other British Possessions United States Other Foreign Countries Total Barley, Pearl and Scotch: United Kingdom Straits Settlements Foreign Countries Total Oats: United Kingdom Dominion New Zealand Cape Colony	17,736 290 88,738 55 107,126 59 2 3 64 85,853 98,290	32.213 192,654 195 226,231 226,231 1.5 6,823 1,796 8,619 Centals (b) 4 243,320 296,483	29 88,73 5 107,12
China United States Other Foreign Countries Total	98,403 2,331 3,418 1,226 47,371 1,980 3,844 3,844 3,844 3,844 3,844 3,844		85,655 85,655 85,655 10,948 787 21,178 2,581 2,354 34,161 2,818	Dominion of New Zealand Other British Possessions United States Total Barley, Pearl and Scotch: United Kingdom Straits Settlements Total Total Total Oats: United Kingdom Oats: United Kingdom Dominion of New Zealand	17,736 290 85,738 55 107,126 59 2 3 64 2 85,853 98,290 21,906	32.218 753 192,654 135 226.231 Lbs. 6,828 1,796 8,619 Centals (b) 4 243,320	17,73 29 88,73 5 107,12
China	98,403 2,331 3,418 1,226 47,371 2,337 1,980 3,844 332 5,974 59,862		8,128 1,884 35,655 45,655 252 10,918 787 21,178 2,354 34,161 2,818 6,064 57,156	Dominion of New Zealand Other British Possessions United States Other Foreign Countries Total Barley, Pearl and Scotch: United Kingdom Straits Settlements Foreign Countries Total Oats: United Kingdom Dominion of New Zealand Cape Colony Natal	17,736 290 88,738 55 107,126 59 2 3 64 85,853 98,290 21,906 232	32.213 3192,654 192,654 195,6823 1,796 8,619 Contats (b) 243,320 296,483 16,109 4,832	85,81 111,11 6,37

⁽a) The value of empty bottles imported is included with "all other glass and glassware," but the value of the bottles containing goods is included in that of their contents.

(b) A cental = 100 lbs.

No. 44.—QUANTITIES and VALUE of PRINCIPAL ARTICLES (including Bullion and Specie)
IMPORTED from VARIOUS COUNTRIES beyond the COMMONWEALTH during the Year 1908 continued.

ARTICLES, AND COUNTRIES WHENCE	According to Country of Shipment.	Accordi Country o	ing to f Origin.	ARTICLES, AND COUNTRIES WHENCE IMPORTED.	According to Country of Shipment.	Accordi Country o	
Imported,	Value.	Quanti-	Value.	IMPORTED.	. l e.	Quanti- ties.	Value.
Grain and Pulse—cont. Rice (except for Manufac-	£	Centals (b)	£	Hides and Skins—cont. All other kinds:	£		£
	,			United Kingdom	2,505 15,953	-	$\frac{1.925}{46,451}$
United Kingdom	333 101,8 67	218,740	218 98,829	Dominion of New Zealand	43,254	_	43,254
Straits Settlements	21,553	21,827	11,502	Other British Possessions Foreign Countries	1,186 2,550		1.414 2,404
Houg Kong Other British Possessions	52,576 49	1,481	817	-	Ii		
Java Siam	70,817	160,090 16,656	75,236 7,797	Total	95,448		95,448
China	9,998	107,617	62,414	Hops:		Lbs.	
Japan Other Foreign Countries		31,622 4,130	18.001 2.080	United Kingdom	7,993	188,232	7,934
_				Dominion of New Zealand Other British Possessions	9,086 2,034	208,611	9,086
Total	276,894	592,439	276,894	Germany	9,954	150,766	8.799
	·		* ********	Other Foreign Countries	11,315 866	387,236 38,939	13,305 2,124
Rice for Manufacturing		4.2.42		Total	41,248	973,811	11,248
Starch: British Possessions	2.141	('entals (b) 4.84)	2,141	1000	-71,310	310,011	11,245
Java	149	334	149	Indiarubber and Manu-		1	
Total	2,290	5,175	2,290	factures of: United Kingdom	281,259		154,317
	===			United Kingdom India	509	-	1,629
Hats and Caps:				Ceylon Straits Settlements	6.898 9.088		6,362 $10,275$
Felt Hats:				Other British Possessions	4,493		4,466
United Kingdom British Possessions	88,967 18		83,118	Germany France	69,549 2,375		79,935 25,104
Germany	1,919	-	504	New Caledonia	3,846	-	3,846
Italy United States	23,380 3,253	=	28,500 3,462	United States South America	23,865 3,126		27,109 $95,212$
Other Foreign Countries	938		2.854	Other Foreign Countries	1,588	- 1	4,341
Total	118,475		118,475	Total	412,596	_	412,596
All other Hats and Caps:				Cloths made waterproof			
(a)	0	1	101 021	with Indiarubber: United Kingdom	22,630		00.000
British Possessions	255,554 2,918	_	164,274	British Possessions	16	F - 1	22,600 26
Germany Java	9,061	-	38,591 10 596	Foreign Countries	817		837
France	9,860 444		6,894	Total	23,463	_	23,169
Italy Switzerland	3,910 503	_	13,010 10,663				
Austria-Hungary	266	_	4,479	Insecticides, Sheep &c.			
China Japan	903	_	9,900 18,966	Washes, and Disinfec-		!	
United States	916	-	2,759	tants: United Kingdom	38,782	-	38,057
Panama South America	_] =	331 10,887	British Possessions	1.611	_	2,444
Other Foreign Countries	1,929	-	8,457	Austria-Hungary	5,082 614	_	5,30: 3,049
Total	300,875		300,875	United States Other Foreign Countries	2.837 1,452	_	3,040
				ľ			1,513
Total Hats and Caps	419,350	_	J19,35↓	Total	53,408		53,408
		J		Tourton			
Hay and Chaff:		Cats.		Instruments, Surgical and Dental:			
United Kingdom	9	4	9	United Kingdom	59,962	-	46,94
Cape of Good Hope Natal	18,587	77,220	18,697	British Possessions Germany	5.693 9.846	_	25: 14,50
Dominion of New Zealand	83,245	262,203	83,245	United States	21,175	[-	37,44
Total	101,951	389,466	101,951	Other Foreign Countries	205		1,03
		·		Total	100.181	-	100,18
Hides and Skins:		1	1	Iron and Steel:			
Cattle: United Kingdom	11,410	No. 3,531	6,691	Bar, Rod, Angle, and Teo:		('wts.	
Dominion of New Zealand	171,365	161,214	171,365	United Kingdom British Possessions		922,437	425,90
Other British Possessions New Caledonia		1,913 9,639	2,133 8,833	Germany Belgium	13,463	150,864	52,02
Portugal	2,533	1.028	2,298	Austria-Hungary		117,757 3 335	40,20 6,00
	5,522	3,819	9,158	United States	14,814	109,814	44,87
Italy Other Foreign Countries	3.588	2.081	3.890	I Other Pormer Limberton	3 0.0	0.144	1 100
Other Foreign Countries		183,255	3,829	Other Foreign Countries Total		9.144	574,00

(a) Including felt pullover hoods, hat and bonnet snapes, and minor articles for hats and caps.
 (b) A cental = 100 lbs.

No. 44.—QUANTITIES and VALUE of PRINCIPAL ARTICLES (including BULLION and SPECIE IMPORTED from VARIOUS COUNTRIES beyond the COMMONWEALTH during the year 1908 continued.

ARTICLES, AND COUNTRIES WHENCE	According to Country of Shipment.	Accord Country	ling to of Origin.	ARTICLES, AND COUNTRIES WHENCE	According to Country of Shipment.	Accord Country o	
Imported.	Value.	Quanti- ties.	Value.	lmported.	Value.	Quanti- ties.	Value.
Iron and Steel—cont.	£	C'wts.	£	Iron and Steel—cont. Scrap:	£	Cwts.	£
United Kingdom British Possessions	74,780	211,261 84	$72,990 \\ 47$	United Kingdom British Possessions	2,766	278,728 15,937	45,194 2,435 149
Germany Belgium Switzerland	3,171	13,641 5,476 10		Foreign Countries Total	47,778	956 295,616	47,778
Switzerland United States			31,926	Wire, (See under		·	
Total	111.824	311,682	111,824	" Metals.")	!		
		Cont		Jewellery and Imita- tion Jewellery: United Kingdom	1	1	175,096
Hoop: United Kingdom		Crot». 62,504	29,800	British Possessions Germany	2,560 29,570		2,209 52,99
Straits Settlements Germany		38,857	18,860	France	1,833	'	5,587
Belgium	12,123		3,822 5,532	Austria-Hungary United States	3,817		9,300 5,523
United States Other Foreign Countries		208	106	Other Foreign Countries	2,224		3,58
Total	58,120	120,449	58,120	Total	251,298		251,29
	i			Cameos and Precious Stones, unset (including Pearls):			
Ingots, Blooms, Slahs, &c.: United Kingdom	3,107	Civts. 5,138	3,107	United Kingdom	78,561		26.22
Germany	4,913	48.200	13,149	United Kingdom Cape Colony India	702 427		52,34 4,01
Belgium Other Foreign Countries		48,621 81		Commonwealth of Aus-			5,40
Total	30,004	102,040	30,004	Dominion of New e alan	5,672	_	4.78
			l <u>.</u>	Other British Possessions Germany	258 28,861		57 15,02
			i	Holland	6,07 t 53,566	. <u>=</u>	6,24
Pig:		Cwts.	i	Belgium France		·	48,63 4,43
United Kingdom		458,984 62,505	89,341 11,865	Austria-Hungary			4,65
India Hong Kong	16	l -	-	Brazil Other Foreign Countries	1,009	_	6,93 3,59
Foreign Countries		I		Total	182,861	'	182,86
Total	102.100	525,218	102.100			,	
			·				
Pipes, Tubes and Fittings:			200.520	Kapok: (b) British Possessions	1,648	Lb . 24,369	64
Pipes, Tubes and Fittings: United Kingdom	393.304		390,758 6,986	Kapok : (b) British Possessions Java	1,648 81,604	Lb . 24,369 3,231,061	64 82,60
Pipes, Tubes and Fittings: United Kingdom British Possessions Germany	393,304 1,019 25,572	_	6,986 29,823	British Possessions	81,601	24 369	82,60
Pipes, Tubes and Fittings: United Kingdom British Possessions Germany	393,304 1,019 25,572 7,595	=	6,986	British Possessions Java	\$1,604	3,231,061 3,255,430	82,60
Pipes, Tubes and Fittings: United Kingdom British Possessions Germany	393,304 1,019 25,572 7,595 56,822		6,986 29,823 671	British Possessions Java Total Lamps and Lampware (including Incandescent	\$1,604	24,369 3,231,061	82,60
Pipes, Tubes and Fittings: United Kingdom British Possessions Germany Belgium United States	393,304 1,019 25,572 7,595 56,822 102	=	6,986 29,823 671 52,999	British Possessions Java	81,604 \$3,252 58,348	24,369 3,231,061 3,255,430	82,60
Pipes, Tubes and Fittings: United Kingdom British Possessions Germany Belgium United States Other Foreign Countries	393,304 1,019 25,572 7,595 56,822 102		6,986 29,823 671 52,999 3,177	British Possessions Java Total Lamps and Lampware (including Incandescent Mantles):	81,604 \$3,252 58,848 477	24,369 3,231,061 3,255,430	82,60 83,25 18,30
Pipes, Tubes and Fittings: United Kingdom British Possessions Germany Belgium United States Other Foreign Countries Total	393,304 1,019 25,572 7,595 56,822 102 484,414	-	6,986 29,823 671 52,999 3,177	British Possessions Java Total Lamps and Lampware (including Incandescent Mantles): United Kingdom British Possessions Germany United States	\$1,604 \$3,252 \$ \$58,34\$ \$477 \$27,697 \$25,431	24,369 3,231,061 3,255,430	82,60 83,25 18,30 29 34,05 26,31
Pipes, Tubes and Fittings: United Kingdom British Possessions Belgium United States Other Foreign Countries Total Plateand Sheet (Galvanizee and Corrugated):	393,304 1,019 25,572 7,595 56,822 102 484,414		6,986 29,823 671 52,999 3,177 481,414	British Possessions Java Total Lamps and Lampware (including Incandescent Mantles): United Kingdom British Possessions Germany United States Other Foreign Countries	\$1,601 \$3,252 58,34\$ 477 27,697 25,431 1,665	24,369 3,231,061 3,255,430	82,60 83,25 18,30 29 31,05 26,31 4,64
Pipes, Tubes and Fittings: United Kingdom British Possessions Germany	393,304 1,019 25,572 7,595 56,822 484,414 1,099,088		6,986 29,823 671 52,999 3,177 481,414	British Possessions Java Total Lamps and Lampware (including Incandescent Mantles): United Kingdom British Possessions Germany United States	\$1,604 \$3,252 \$ \$58,34\$ \$477 \$27,697 \$25,431	24,369 3,231,061 3,255,430	82,60 83,25 18,30 29 31,05 26,31 4,64
Pipes, Tubes and Fittings: United Kingdom British Possessions Belgium United States Other Foreign Countries Total Plateand Sheet (Galvanized and Corrugated): United Kingdom	393,304 1,019 25,572 7,595 56,822 102 484,414		6,986 29,823 671 52,999 3,177 481,414	British Possessions Java Total Lamps and Lampware (including Incandescent Mantles): United Kingdom British Possessions Germany United States Other Foreign Countries Total Leather and Leather	58,348 477 27,697 1,665 113,618	24,369 3,231,061 3,255,430	82,60 83,25 18,30 29 31,05 26,31 4,64
Pipes, Tubes and Fittings: United Kingdom British Possessions Belgium United States Other Foreign Countries Total Plate and Sheet (Galvanizea and Corrugated): United Kingdom Straits Settlements United States	393,304 1,019 25,572 7,595 56,822 484,414 1,099,088 77 28,006 1,055	Cw t 1,218,754 33,015 1,855	6,986 29,823 671 52,999 3,177 481,414 1,098,985 28,096 1,285	British Possessions Java Total Lamps and Lampware (including Incandescent Mantles): United Kingdom British Possessions Germany United States Other Foreign Countries Total Leather and Leather Manufactures (see also "Boots and Shoes"): (c)	\$1,601 \$3,252 58,348 477 27,697 27,431 1,665 113,618	24,369 3,231,061 3,255,430	82,60 83,25 18,30 29 34,05 26,31 4,64
Pipes, Tubes and Fittings: United Kingdom British Possessions Germany Belgium United States Other Foreign Countries Total Plateand Sheet (Galvanized and Corrugated): United Kingdom Straits Settlements United States United States Other Foreign Countries	393,304 1,019 25,572 7,595 56,822 102 484,414 1,099,088 77 28,006 1,055	Cw t 1.218,754 33,015 1,855	6,986 29,823 671 52,999 3,177 481,414 1,098,985 28,096 1,285	British Possessions Java	58,34% 477 27,697 25,431 1,665 113,618	24,369 3,231,061 3,255,430	82,60 83,25 18,30 29 34,05 26,31 4,64 113,61
Pipes, Tubes and Fittings: United Kingdom British Possessions Germany	393,304 1,019 25,572 7,595 56,822 102 484,414 1,099,088 77 28,006 1,055 1,128,226	Cw t 1.218,754 33,015 1,855	6,986 29,823 671 52,999 3,177 481,414 1,098,985 28,096 1,285	British Possessions Java	\$1,604 \$3,252 58,348 477 27,697 25,431 1,665 113,618 286,048 4,012 5,297	24,369 3,231,061 3,255,430	82,60 83,25 18,30 29 34,05 26,31 4,64 113,61
Pipes, Tubes and Fittings: United Kingdom British Possessions Germany	393,304 1,019 25,572 7,595 56,822 102 484,414 1,099,088 77 28,006 1,055 1,128,226	Cw t 1.218.754 33,015 1,855 1,253,624	6,986 29,823 671 52,999 3,177 481,414 1,098,985 28,096 1,285	British Possessions Java	58,348 477 27,665 113,618 286,048 4,012 5,297 1,175	24,369 3,231,061 3,255,430	82,60 83,25 18,30 29 34,05 26,31 4,64 113,61
Pipes, Tubes and Fittings: United Kingdom British Possessions Germany	393,304 1,019 25,572 7,595 56,822 102 484,414 1,099,088 77 28,006 1,055 1,128,226	Cw t 1,218,754 33,015 1,855 1,253,624 Cwts. 301,015	6,986 29,823 671 52,999 3,177 481,414 1,098,985 28,096 1,235 1,128,226	British Possessions Java	58,34\$ 477 27,697 25,431 1,665	24,369 3,231,061 3,255,430	82,60 83,25 18,30 29 34,05 26,31 4,64 113,61 139,94 6,24 2,20 2,52 95 61,16
Pipes, Tubes and Fittings: United Kingdom British Possessions Germany	393,304 1,019 25,572 7,595 56,822 102 484,414 1,099,088 77 28,006 1,055 1,128,226	Cw t 1,218.754 33,015 1,855 1,253,624 Cwts. 301,015 134,497	6,986 29,823 671 52,999 3,177 481,414 1,098,985 28,096 1,235 1,128,226	British Possessions Java	\$1,601 \$3,252 \$58,348 \$477 27,697 25,431 1,665 113,618 \$4,012 5,297 1,175 488 47,191 3,136	24,369 3,231,061 3,255,430	82,60 83,25 18,30 29 34,05 26,31 4,64 113,61 139,94 6,24 2,20 2,52 95 61,16
Pipes, Tubes and Fittings: United Kingdom British Possessions Germany	393,304 1,019 25,572 7,595 56,822 102 484,414 1,099,088 77 28,006 1,055 1,128,226	Cw t 1,218,754 33,015 1,855 1,253,624 Cwts. 301,015 134,197 44,108 46,860	6,986 29,823 671 52,999 3,177 481,414 1,098,985 28,096 1,295 1,128,226 131,379 48,154 16,171 18,851	British Possessions Java	58,348 477 27,697 25,431 1,665 113,618 286,048 4,012 5,297 1,175 4,893 3,136 2,893 81,969	24,369 3,231,061 3,255,430	82,60 83,25 18,30 29 34,05 26,31 4,64 113,61 139,94 6,21 2,20 2,52 9,56 61,16 64,36 194,36 194,36
Pipes, Tubes and Fittings: United Kingdom British Possessions Germany	393,304 1,019 25,572 7,595 56,822 102 484,414 1,099,088 77 28,006 1,055 1,128,226 131,471 29,409 33,261 18,851 2,932	Cw t 1.218.754 33.015 1,855 1,253,624 Cwts. 301,015 134,497 44,108	6,986 29,823 671 52,999 3,177 481,414 1,098,985 28,096 1,235 1,128,226	British Possessions Java	58,34% 477 27,697 25,431 1,665 113,618 286,048 4,012 5,297 1,175 488 47,191 3,136 2,893	24,369 3,231,061 3,255,430 	82,60 83,25 18,30 26,31 4,64 113,61 139,94 6,21 2,20 2,52 61,16 64,36 24,36

F 4

⁽a) Australian Produce re-imported.

(b) Cotton down enveloping the seeds of the cotton-tree.

(c) Including minor articles for harness, whips, &c., but excluding Saddlers' materials (£6,265) included with Metals &c. not elsewhere specified."

No. 44.—QUANTITIES and VALUE of PRINCIPAL ARTICLES (including BULLION and SPECIE) IMPORTED from VARIOUS COUNTRIES beyond the COMMONWEALTH during the Year 1908—continued.

ARTICLES, AND COUNTRIES WHENCE	According to Country of Shipment.	Accord Country o	ing to f Origin.	ARTICLES, AND COUNTRIES WHENCE	According to Country of Shipment.	Accordi Country (ng to If Origin,
IMPORTED.	Value.	Quanti- tities.	Value.	Imported.	Value.	Quanti- ties.	Value.
Linen Manufactures (sec under "Piece Goods.") Live Stock: Cattle: United Kingdom Dominion of New Zealand	£ 10,486 534	No. 93 19	£ 10,486 534	Machines, &c.—cont. All other Engines: (b) United Kingdom British Possessions Germany United States Other Foreign Countries	£ 335,375 598 6,468 3,705 168		£ 333,071 8,450 4,536 257
Total	11,020		11,020	Total	346,314		346,314
Horses: United Kingdom Commonwealth of Aus. } tralia (a) Dominion of New Zealand United States Total	17,016 	No. 61 1 402 40 504	17,016 55, 47,293 7,182 71,546	Mining Machinery: United Kingdom Dominion of New Zealand Other British Possessions Germany United States Other Foreign Countries Total	47,830 2.640 174 17,997 37,988 53	. =	42,560 2,419 27 18,915 42,704 57
Shaan				Printing Machines and			
Sheep: United Kingdom India Dominion of New Zealand Total	2,147 5 16,565 18,717		2,835 5 15,877 18,717	Presses: United Kingdom Dominion of Canada Other British Possessions Germany United States Other Foreign Countries	54.073 6,785 494 3,237 39,296 12		53,835 2,563 1 3,829 48,968 201
Machines and Machinery:				Total	103,897		103,897
Agricultural (see under "Agricultural Implements, &c."). Cream Separators: United Kingdom British Possessions Sweden Norway Denmark Germany Belgium United States	10,413 841 54 20,140 9,078 6,333		9,006 93 42,354 1,506 4,305 5,953 10,398 6,348	Sewing. Stitching, and Knitting Machines (in- cluding Cabinets and Covers): United Kingdom Other British Possessions Germany Belgium United States Other Foreign Countries Total	88,752 4,281 409 40,932 2,658 36,798 503		64,249 233 — 45,346 395 63,540 570
Total	79,963		79,963	#			
Electrical (See also Electrical and Gas Appliances): United Kingdom British Possessions Germany United States Other Foreign Countries	153,727 562 27,667 58,299	=	141,032 138 30,801 63,581 9,593	Typewriters (including Covers): United Kingdom Dominion of Canada Other British Possessions United States Other Foreign Countries Total	50,661		4,207 8,643 36 56,494 597 64,977
Total	245,145	-	245,145	Ol alo Val			
Engines: Gas and Oil: United Kingdom British Possessions United States Other Foreign Countries Total	26,135 2,801		79,553 30,738 3,802 113,593	All other Machines and Machinery; United Kingdom Dominion of New Zealand Dominion of Canada Other British Possessions Germany Belgium France United States Other Foreign Countries	7,978 3,769 48,316 9,938 2,807 242,151		722,443 959 3,340 466 52,766 4,367 11,354 286,832 5,122
Portable and Traction: United Kingdom Dominion of Cunada Germany United States	10	=	88,886 7 10 36,946	Total Total Machines and			1,087,649
Total	100 110		125,849	Machinery (except Agricultural)	2,418,402		2,448,402

(a) Australian Produce re-imported.
 (b) Excluding High Speed Reciprocating Steam Engines, not separately distinguished.

NO. 44.—QUANTITIES and VALUE of PRINCIPAL ARTICLES (including BULLION and SPECIE) IMPORTED from VARIOUS COUNTRIES beyond the COMMONWEALTH during the Year 1908 continued.

Artioles, and Countries whence	According to Country of Shipment.	Accord Country o		Articles, and Countries whence	According to Country of Shipment,	Accord Country o	
Imported.	Value.	Quan- tities.	Value.	Imported.	Value.	Quan- tities.	Value.
Machine Tools : (a) United Kingdom British Possessions Germany United States Other Foreign Countries Total	£ 78,614 1,097 10,725 45,551 2,964		£ 74,621 296 10,499 49,830 3,705	Metals, and Manufactures of (see also "Agricultural Implements," "Brass," "Coppet," "Cordage," "Cutlory," "Electrical, &c., Appliances," "Firearms," "Instruments," "Iron	£		£
Malt: (b) United Kingdom British Possessions Foreign Countries Total	62,228 69 4,922 67,219	Centals (0) 77,84? 	62,297 	and Steel," "Jewellery," "Machines and Machinery," "Machine Tools," "Quicksilver," "Railway, &c. Materials," "Tin Plates," "Tools," "Vehicles," and "Zine"): Axles and Springs:	İ		
Manures: Guano: United Kingdom Ocean Island Foreign Countries	907 81,084 2,970	Cwts. 2,203 670,253 24,204	831 81,084 3,016	United Kingdom British Possessions Germany United States Other Foreign Countries Total	66,401 134 2,649 19,301 2,138 90,623		65,627 953 2,896 19,249 1,898
Total	84,961	696,660	84,961		====		
Soda, Nitrate: United Kingdom Germany	1,503 412 23,556 25,471	Cwts. 1,009 100 47,683 48,792	645 60 24,766 25,471	Bolts, Nuts, Rivets and Washers: United Kingdom British Possessions Germany Belgium Franco United States	73,309 138 2,192 2,447 1 7,848	_ _ _ _	72,76; 230 2,418 87 2,228 7,70;
Superphosphates and Rock phosphates:		Cwts.		Other Foreign Coautries Total	85,446		85,440
United Kingdom Dominion of New Zealand Ocean Island Germany Germany Belgium Japan Other Foreign Countries Total	78.225 233 183,167 5,888 3,730 4,299 2,478 278,020	518,798 707 1,264,289 32,366 17,300 29,022 15,779 1,878,261	78,147 233 183,167 5,549 3,463 4,299 3,172 278,020	Nails, Tacks, &c.: United Kingdom British Possessions Germany Belgium United States Other Foreign Countries	29,628 200 1,820 11,538 4,118 10,736 993	Cicts. 27,385 3,077 16,302 5,270 12,264 3,335	28,709 4,779 10,109 2,870 10,76 1,80
Other: United Kingdom India Other British Possessions	8,983 17,945 417	=	4,122 18,088 62	Total Wire:	59,033	67,633	59,03
Germany Chili Other Foreign Countries Total	18,789 4,826 2,983 53,298		19,758 8,673 2,690 53,293	Iron and Steel: United Kingdom British Possessions Germany Belgium United States Other Foreign Countries	72,618 1,405 288,244 32,247 167,851 907	Cwts. 118,564 63 681,206 37,207 342,793	71,28 7 805,58 20,69 165,69
Matches and Vestas : United Kingdom	61,706	Gross boxes, 366,587	59,264	Total	563,272	1,179,833	563,27
Onted Kingdom British Possessions Sweden Germany Belgium Italy Other Foreign Countries	526 22,715 35,090 35,543 23,368 2,386	788,866 81,253 381,794 224,218 101,250 1,944,148	55,254 6 44,916 5,976 39,361 26,066 5,746	Barbed Wire: United Kingdom Dominion of Canada Germany Bolgium United States Total	12,258 13,845 266 32,153 58,517	Cwts. 17,711 400 23,334 300 51,815	12,14 26 14,04 16 31,89 58,51
Medicines: United Kingdom Dominion of Canada Other British Possessions Norway Gormany United States Other Foreign Countries	2,662 4,128 59,630	=	188,427 8,352 1,047 2,545 3,870 78,707 5,179	Dominion of New Zealand Germany Holland Belgium	111,011 2,570 31,364		309,85 144,91 3,78
Total	228,127		228,127	Total	458,545		458,54

(a) See also "Tools of Trade, not being Machines." (b) Including granulated maize and rice mait. (c) A cental = 100 lbs.

No. 44.—QUANTITIES and VALUE of PRINCIPAL ARTICLES (including BULLION and SPECIE)
IMPORTED from VARIOUS COUNTRIES beyond the COMMONWEALTH during the Year 1908—
continued.

ARTICLES, AND COUNTRIES WHENCE	According to Country of Shipment.		ling to of Origin.	COUNTRIES WHENCE	According to Country of Shipment.	Accord Country	ling to of Origin.
Imported.	Value.	Quanti- ties.	Value.	Imported.	Value.	Quanti-	Value.
Metals, and Manufactures of—cont. Wire—cont. All other Wire: United Kingdom British Possessions Germany United States Other Foreign Countries Total Metals and Manufactures	£ 77,390 51 22,854 2,890 18,797 42		£ 73,112 1,181 26,392 970 20,180 189	Nuts, Edible, whole or prepared: United Kingdom Ceylon Other British Possessions Germany Spain Spain Lity Japan Other Foreign Countries	£ 10,538 9,325 6,431 3,617 2,952 3,166. 150 8,162 2,804 1,913 2,350		£ 1,433 8,899 15 3,416 433 3,416 5,529 10,454 7,957 3,020 6,836
of Metal not elsewhere specified in the Trade Returns:	1			Total	51,408		51,408
United Kingdom Dominion of New Zealand Dominion of Canada Other British Possessions Germany Holland Belgium	6,117		941,083 2,850 6,291 831 194,829 6,708 35,163	Oils (in bulk): Castor: United Kingdom India Other British Possessions Foreign Countries Total	1,493 40,254 160 1,407 43,314	Gallons. 6,482 342,146 9,786 358,414	878 40,859 — 1,577
France Austria-Hungary	833 8 164,345	=	11,396 5,432	Touti	10,921		
United States Other Foreign Countries Total Milk and Cream, Con-	3,490		176,942 9,395 1,390,920	China: United Kingdom Hong Kong Other British Possessions France China Other Foreign Countries	2,755 11,659 423 152 748 729	Gallons. 410 445 2,552 12,187 105,658 2,721	76 67 383 1,545 13,820 575
centrated and Pre- served: United Kingdom	168.884	<i>Lbs.</i> 7,699,515	ı· 9,627	Total	16,466	123,973	16,466
British Possessions Norway Germany Belgium Switzerland Other Foreign Countries	233 845 3,497 2,144 436 1,739	1,152 1,030,884 34,044 2,259 256,186 4,203 9,028,243	27 21,904 700 48 5,371 101	Essential (non-spirituous) (including Eucalyptus): United Kingdom Ceylon Other British Possessions Germany France Italy Other Foreign Countries	26,329· 2,625 2,628· 5,644 574 11,131 1,840·		14,675 2,912 1,815 6,034 2,739 17,500 5,096
Military Stores: United Kingdom	136,114	_	137,771	Total	50,771		. 50,771
Hong Kong Dominion of New Zealand Other British Possessions . Total Molasses (see under "Sugar").	2,204 11,067 35 149,420		14 11,027 608 149,420	Kerosene and other Refinca Petroleum: United Kingdom India Straits Settlements Sumatra Borneo United States Other Foreign Countries	14. 1. 41,206 6,978	_	41,982 6,170
				Total	484,123	17,154,940	484,123
Motor Cars (see under "Vehicles"). Musical Instruments: Pianos: United Kingdom	31,940	<i>No.</i> 848	24,616	Linsced: United Kingdom British Possessions Foreign Countries	219. 531.	Gallons. 1,224,179 1,002 4,846	140,356 146 542
British Possessions Germany United States Other Foreign Countries	1,473 200,435 8,606 183	9,138 368 2	1,151 206,489 10,229 152	Total Mineral (except Kervsene): United Kingdom	18,048	1,230,027	7,200
Total	242,637	10.404	242,637	Straits Settlements Other British Possessions Russia	25,066 42 - - 2,055		13,083 18 10,520 2,108
Mustard: United Kingdom Straits Settlements Foreign Countries	39,997 2 284	Lhs. 652,987 	39,979 304	Borneo Sumatra United States Other Foreign Countries	10,131 125,211 2,702	1111	22,069 126,424 1,833
Total	40,283	669,691	40,283	Total	183,255	_	183,255

19

No. 44.—QUANTITIES and VALUE of PRINCIPAL ARTICLES (including BULLION and SPECIE) IMPORTED from VARIOUS COUNTRIES beyond the COMMONWEALTH during the Year 1908—continued.

ARTICLES, AND COUNTRIES WHENCE IMPORTED.	According to Country of Shipment.	Country of	ling to of Origin.	COUNTRIES WHENCE	According to Country of Shipment.	Accord	ling to of Origin.
IMPORTED.	Value.	Quanti- ties.	Value.	IMPORTED.	Value.	Quanti-	Value.
Oilmen's Stores (including Infant's and Invalid's Foods): United Kingdom British Possessions Denmark Germany France Switzerland United States Other Foreign Countries	£ 115,077		£ 110,852 424 3,219 3,192 1,759 6,191 21,449 2,319	Paper—cont. Writing and Typing, cut: United Kingdom British Possessions Germany Belgium United States Other Foreign Countries	£ 144,296 2,033 8,712 4,005 14,333 929		£ 144,505 3 8,553 2,928 16,034 3,285
Total	149,405		149,405				
Paints and Colours: United Kingdom British Possessions Germany Belgium United States Other Foreign Countries Total	271,155 1,854 7,725 3,245 35,225 210		262,640 471 12,496 1,529 40,387 1,891 319,414	All other Paper: United Kingdom British Possessions Sweden Norway Germany Belgium France United States Other Foreign Countries	117,357 687 12,807 5,778 80,697 31,067 644 38,191 2,823	- - - - - - - - -	102,331 401 20,973 12,272 91,310 11,499 4,525 41,754 4,986
Paper :				Total	290,051		290,051
Advertising Matter: United Kingdom British Possessions Germany United States	37,057 785 4,495 5,980	_ 	34,426 407 5,847 6,977	Total Paper	1,324,775	_	1,324,775
Other Foreign Countries Total	1,811 50,128		50,128	Paperhangings: United Kingdom Dominion of Canada	47,546 149	_	46,351 149
Bags (of Paper): United Kingdom British Possessions United States Other Foreign Countries	5,573 338 7,928 122	_ _ _	5,549 287 7,982 143	Germany United States Other Foreign Countries Total	4,500 2,763 1,243 56,201		5,688 2,892 1,121 56,201
Total	13,961	_	13,961				
Brown and Sugar Paper: United Kingdom British Possessions Sweden Norway Germany Belgium Other Foreign Countries	5,508 263 22,071 5,593 48,472 9,850 477		4,164 244 24,855 12,276 39,150 10,402 1,143	Perfumery (see alse "Spirits Perfumed.") United Kingdom British Possessions Germany France United States Other Foreign Countries	43,997 1,162 9,646 4,329 12,065 2,075	= = = = = = = = = = = = = = = = = = = =	33,641 121 8,766 13,240 15,307 2,199
Total	92,234	_ 	92,234	Total	73,274	_	73,274
Millboard, Greyboard, Manillaboard, Straw- board, Leatherboard and Woodboard: United Kingdom British Possessions Germany Holland United States Other Foreign Countries	12,399 292 23,872 9,352 13,787 2,447	- - - - -	6,958 3,398 19,362 14,078 13,353 5,000	Phonographs, Gramophones, Graphophones, and the like: United Kingdom British Possessions Germany Belgium United States Other Foreign Countries	44,824 403 7,292 1,558 71,275 140		19,728 52 12,585 1,980 89,671 1,476
Total	62,149	_	62,149	Total	125,492		125,492
Printing: United Kingdom Dominion of Canada Other British Possessions Sweden Norway Germany Belgium United States Other Foreign Countries	309,435 31,296 355 15,003 22,847 68,607 11,586 181,152 1,663		206,734 189,791 20,038 33,063 57,245 4,418 127,309 3,846	Photographic Dry Plates, Films, and Paper: United Kingdom British Possessions United States Other Foreign Countries	36,575 27 1,785 1,045		35,890 9 4,031 1,502
Total	641,944	_	641,944	Total	39,432	_	39,432
16189		1		I			F 6

THIS VOLUME IS TIGHTLY BOUND

No. 44.—QUANTITIES and VALUE of PRINCIPAL ARTICLES (including Bullion and Specie) IMPORTED from VARIOUS COUNTRIES beyond the COMMONWEALTH during the Year 1908—continued.

ARTICLES, AND COUNTRIES WHENCE	According to Country of Shipment.	Accord Country o	ling to of Origin.	ARTICLES, AND COUNTRIES WHENCE	According to Country of Shipment.	Accord Country o	
Imported.	Value.	Quanti- ties.	Value.	Imported,	Value.	Quanti- ties.	Value.
Pickles, Sauces, Chutneys, Olives, and Capers: United Kingdom India Other British Possessions France China United States Other Foreign Countries	£ 98,991 1,457 2,634 926 538 187 1,573 1,194		£ 98,603 1,909 119 313 866 3,048 1,591 1,251	Piece Goods—cont. Woollen: Flannels: United Kingdom British Possessions Germany France Other Foreign Countries Total	£ 62,855 1,358 661 700 571 66,145	=	£ 48,853 1,340 4,641 10,641 670 66,145
Total	107,700		107,700	Other Piece Goods, of Wool, or containing Wool:			
Piece Goods: Canvas (Tent and Sail) and Duck: United Kingdom India Other British Possessions United States Other Foreign Countries Total	1,640 735 5,130	-	142,855 1,640 1,373 7,020 1,943 154,831	United Kingdom Dominion of New Zealand Other British Possessions Germany Holland Belgium France United States Other Foreign Countries	1,873,428 2,175 100 37,214 177 7,689 13,907 2,971 3,074		1,531,151 771 63 121,879 11,236 5,448 256,330 3,995 9,862
Cotton and Linen: (a)				Total	1,940,735	_	1,940,735
United Kingdom Dominion of New Zealand Dominion of Canada Other British Possessions Germany Holland Belgium France Switzerland Japan United States	2,840 1,922 2,008 35,608 4,959 23,008 617 1 8,170 69,853		2,940,914 1,538 114 2,160 360 87,403 14,223 51,794 20,022 20,716 8,100 124,042	Piece Goods (not wool or silk) treated to resemble Flannel: United Kingdom British Possessions Germany Holland United States Other Foreign Countries	221,039 264 10,212 4,472 2,626 3,975	II —	193,142 381 18,791 20,735 4,765 4,774
Other Foreign Countries Total	3,314		7,761 3,279,147	10111	242,588		
Ilessians: United Kingdom India Other British Possessions Foreign Countries Total Silk, or containing Silk, or having Silk worked	27,487 158,631 358 126 186,602		27,304 158,965 21 312 186,602	Pipes (Smoking), Cigar, &c., Holders and Cases: United Kingdom British Possessions Germany Belgium France Austria-Hungary Japan Other Foreign Countries	128,621 120 8,317 12,328 9,122 153 3,155	=	47,985 24 8,431 369 87,916 13,779 3,153 487
thereon, not containing wood:	586,616		60.000	Total	j	 	162,144
United Kingdom India Hong Kong Other British Possessions Germany France Italy Switzerland Austria-Hungary Japan Other Foreign Countries	1,001 16,336 2,497 10,805 10,995 3,703 540 12 3,217 200,510		68,676 1,211 533 308 70,518 158,931 51,969 226,328 12,547 25,834 228,970 1,162	Quicksilver: United Kingdom pain Other Foreign Countries Total	13,561 843 14,404	Lbs. 11,676 107,511 5,118 124,305	1,486 12,820 598 14,404
Total	837,037	_	837,037	Railway and Tramway Materials:	1		
Velvets, Velveteens, Plushes &c.: United Kingdom British Possessions Germany Belgium France Italy Switzerland Other Foreign Countries	882,930 2,031 42,873 4,624 14,640 9,686 16,377		238,384 2,876 275,254 11,859 140,220 2,253 304,459 5,444	Other Foreign Countries	530,932 915 36,167 27,705 22,325 171,996 2,888	= = = = = = = = = = = = = = = = = = = =	530,678 45 36,167 44,057 9,852 171,996 138
Total	975,749		975,749	Total	792,928		792,928
(a) Details of Cotto	n and Linen	Piece Goo	ds are not	soparately distinguished in the	ne original t	rade return	19

(a) Details of Cotton and Linen Piece Goods are not separately distinguished in the original trade returns.

No. 44.—QUANTITIES and VALUE of PRINCIPAL ARTICLES (including BULLION and SPECIE)
IMPORTED from VARIOUS COUNTRIES beyond the COMMONWEALTH during the Year 1908—
continued.

ARTICLES, AND COUNTRIES WHENCE	According to Country of Shipment.	Accord Country o	ing to f Origin.	COUNTRIES WHENCE	According to Country of Shipment.		ing to f Origin.
IMPORTED.	Value.	Quanti- ties.	Value.	Imported.	Value.	Quanti- ties.	Ialue.
Resin: United Kingdom British Possessions United States Other Foreign Countries	78,812	158,005 1,316	£ 658 868 78,891 2,246	Spirits: Brandy: United Kingdom British Possessions France Othor Foreign Countries	38,003	Gallons. 1,806 20 268,356 254	£ 958 19 148,081 184
Total	82,663	160,851	82,663	- Total		270,436	149,242
Rugs, (other than Floor Rugs and Lap Dusters) and Rugging: United Kingdom Dominion of New Zealand Other British Possessions Italy Other Foreign Countries	31,129 3,887 127 425 1,550	=	27,089 3,896 116 2,110 3,907		22,001 • 646 36,634 60,601 10,345 3	Gallons. 80,897 1,576 430,669 848 38	19,044 329 110,675 164 18 130,230
Sausage Casings: United Kingdom Dominion of New Zealand Canada Germany United States Total	733 1,703 1,700 493 40,865	=	258 1,699 3,126 493 39,918 45,494	Rum: United Kingdom British West Indies British Guiana Other British Possessions France Other Foreign Countries	289 1,713 142	Gallons. 6,149 259,682 30,341 - 3,063 1,324	1,203 38,837 4,104 1,737 265
Seeds of all kinds: United Kingdom Indin Dominion of New Zealand Other British Possessions Germany Holland France Asia Minor Japan United States Other Foreign Countries	34,787 7,649 31,086 915 16,139 5,423 6,736 3,819 4,796 4,033 5,131 4,090		24,873 7,697 30,416 652 15,463 5,239 7,762 11,480 5,010 4,327 5,328 6,357	Whiskey: United Kingdom Straits Settlements Other British Possessions United States Total	568,026 18,265 1,444 913	Gallons. 1,853,316	586,302 1,676 670
Total Silk Manufactures (see under "Piece Goods," &c.). Skins (see under "Hides, &c."):			124,104	Perfumed and Bay Rum: United Kingdom British Possessions Germany France United States Other Foreign Countries Total	18,894 219 11,878 5,469 1,720 935 89,115	II	12,877 11,846 12,053 2,127 212 39,115
Soap: United Kingdom British Possessions Germany France United States Other Foreign Countries Total	45,340 326 5,504 1,384 28,608 1,034 77,155	Lbs. 1,466,769 3,782 123,769 35,864 320,761 14,723 1,965,668	35,574 286 5,895 2,516 32,619 815 77,155	Stationery: (a) United Kingdom Dominion of New Zealand Other British Possessions Germany	243,859 1,475 1,624 42,772 1,157 2,312 133 27,636 3,196		198,766 846 248 72,020 6,276 2,500 3,795 36,337 3,376
Spices: United Kingdom Zanzibar India Ceylon Straits Settlements British West Indies Other British Possessions Holland Japan Other Foreign Countries Total	11,928 347 7,865 2,275 26,969 408 401 1,071 4,235 1,986		3,681 2,167 10,418 718 27,114 3,474 171 1,587 4,506 3,204	Sugar: The Producaef Sugar Cune: United Kingdom Mauritius Fiji Other British Possessions Java Other Foreign Countries Total	38,999 106,181 4,624 95,584	Civts. 20 54,004 198,611 39 188,214 160 391,048	324,164 19 89,022 106,184 100,126 110 245,495

No. 44.—QUANTITIES and VALUE of PRINCIPAL ARTICLES (including Bullion and Specie) IMPORTED from VARIOUS COUNTRIES beyond the COMMONWEALTH during the Year 1908—continued.

ARTICLES, AND COUNTRIES WHENCE	According to Country of Shipment.		ing to f Origin.	ARTICLES, AND COUNTRIES WHENCE	According to Country of Shipment.	Accord Country o	ing to f Origin
Imported.	Value.	Quan- tities.	Value.	Imported.	Value.	Quan- tities.	Value
Sugar—cont. Other Sugar: United Kingdom British Possessions Foreign Countries	£ 282 48 536	Cwts. 421 1 657	£ 263 1 602	Timber: Bent or cut into shape, dressed or partly dressed (including Dressed Spokes):	£		£
Total	866	1,079	866	United Kingdom British Possessions Sweden Norway	506 1,141 3,556 1,772	- - - -	1,08 2,51 2,96
Total Sugar	246,361	Cwts. 392,127	246,361	United States Other Foreign Countries	37,991 1,391		38,0
			<u> </u>	Total	46,357		46,3
Golden Syrup and Syrups? United Kingdom British Possessions Foreign Countries	835 22 60	Cwts. 743 10 35	839 8 70	Laths and Shingles: United Kingdom Dominion of Canada United States	9 358 1 7, 137	=	17,3
Total	917	788	917	Total	17,504	_	17,5
Glucose: United Kingdom India Germany United States Other Foreign Countries	1,336 3 ± 2,417 25,605 647	Cwts. 1,861 40 2,197 41,848 2,062	1,174 34 1,787 25,733 1,311	Pickets and Staves, Dressed and Undressed: United Kingdom British Possessions United States Other Foreign Countries	709 1,561 19,229 63 21,562		3 1,4 19,3 4 21,5
Total	30,039	48,008	30,039		21,002		21,0
Molasser: British Possessions Foreign Countries Total	341 73 414	Cwts. 2,908 416	337 77 414	All other Dressed: (a) United Kingdom British Possessions Sweden Norway Germany United States Other Foreign Countries	1,131 439 50,518 213,455 15,918 20,061 1	Sup. Ft. 11,853 32,704 7,623,737 35,655,292 219,591 1,661,590 1,230	50,3 228,3 1,9 20,0
				Total	301,523	15,205,997	301,5
Sulphur, Brimstone: United Kingdom British Possessions Italy Japan Other Foreign Countries	1,200 391 16,762 74,040 149	Cwts. 427 300 81,611 337,754 6	453 94 17,642 74,339	Undressed: New Zealaná Pine: Dominion of New Zealand All other Undressed: United Kingdom	494,787	Sup. Ft. 81,486,528	494,7
Total	92,542	420,098	92,542	India Dominion of New Zealand Canada Other British Possessions	11,687 3,350 36,127	-	12,5 3,8 36,0
Tapiooa and Sago: United Kingdom Straits Settlements Other British Possessions Foreign Countries	203 216	Lbs. 5,968 7,517,480 40,804 39,542	83 41,888 250 278	Other British Possessions Russia Sweden Norway Java Japan United States Other Foreign Countries	1,490 51,040 28,368 32,043 12,999 34,429 754,527 2,421	111111	7 51,0 29,6 31,9 12,9 34,4 754,7 2,5
Total	42,499	7,603,794	42,499	Total	970,848		970,8
Tea: United Kingdom India Ceylon Hong Kong	640,630 53,948	Lbs. 32 7,373,317 18,727,736	_	Tin Plates, Plain : United Kingdom Dominion of New Zealand Foreign Countries	283,676 134 833	=	284,5
Other British Possessions Java China Other Foreign Countries	2,503 21,278 35,119 3,273	19,636 661,512 2,999,876 91,663	650 21,448 87,903 3,253	Total Tobacco: Unmanufactured: United Kingdom	93,555	Lbs.	284,6
Total Textiles (see under 'Apparel,' 'Bags,' 'Blankets,' 'Cordage,'	972,756	29,873,772	972,756	British Possessions Germany Holland Java United States	95,555 27 8,811 3,891 1,846 355,728 228	4,538 16,394 18,314 96,266 12,598,772	3 1,7 1,2 5,5 444,7
'Cosies,' Curtains, 'Floor Cloths, &c.,' 'Gloves,' 'Piece Goods,' 'Rugs,' 'Trimmings,' and 'Yarus).'			•	Other Foreign Countries Total	3,374 466,460	59,627 92,835 12,886,746	2,9 9,8 466,4

(a) Excluding architraves, mouldings, and skirtings to the value of 1561.

ARTICLES, AND COUNTRIES WHENCE	According to Country of Shipment.		ling to of Origin.	COUNTRIES WHENCE	According to Country of Shipment.	Accor Country	ding to of Origin.
Imported.	Value.	Quanti- ties.	Value.	Imported.	Value.	Quanti- ties.	Value.
Tobacco—cont. Cigars: United Kingdom British Possessions Germany Holland France Switzerland United States	£ 10,754 3,451 48,288 1,835 22,839 7,702 1,036 29,209	Lbs. 5,357 4,759 33,632 14,370 11 84 883 43,113 5,688	£ 2,910 996 12,746 4,042 2,848 145 12,179 1,994	Varnishes: United Kingdom British Possessions United States Other Foreign Countries Total	£ 60.568 178 10,905 632 72,283	Gallons. 155,655 362 30,261 1,968 188,246	£ 60,076 151 11,106 950 72,283
Cuba	2,764 30,303 5,596 163,777	93,325 162,484 4,724 379,519	88,974 35,270 1,673 163,777	Vehicles: Motor Bioycles and Tri- cycles (including parts): United Kingdom Dominion of New Zealand Germany Belgium France	10.334 36 4,033 2,358 1,125		8,919 — 3,128 784 4,988
Cigarettes: United Kingdom British Possessions Egypt United States	20,736 760 3,319 11,585	Lbs. 40,071 2,286 7,942 53,957	16,096 706 3,629 15,483	Other Foreign Countries Total	18,150		331
Other Foreign Countries Total Other Manufactures (including Snuff): United Kingdom British Possessions United States Other Foreign Countries	34,039 2,389	5,059 109,315 	1,455 37,369 12,935 620 95,885 1,768	Other Bicycles and Tricycles (including parts): United Kingdom Dominion of Canada Other British Possessions Germany United States Other Foreign Countries Total	174,568 10,043 161 3,137 20,293 179 208,381	111111	164,857 15,669 52 5,605 20,718 1,480 208,381
Total Tools of Trade, not being Machines: United Kingdom Dominion of Now Zealand Other British Possessions' Germany United States Other Foreign Countries		1,386,377	229,498 1,744 3,096 22,171 264,117 4,449	Motors (including parts): United Kingdom Dominion of Canada Other British Possessions Gormany Belgium France Italy United States Total	243,945 3,552 2,135 25,642 26,175 7,119 9,862 7,671	; 	192,408 4,676 12 10,623 5,921 82,845 19,214 10,402
Total Trimmings, and Ornaments: United Kingdom British Possessions Germany Belgium France Italy Switzerland Austria-Hungary	173,338 116 19,380 1,353 3,526 1,254 58 623	-	54,860 192 69,194 159 54,666 1,885 13,722 9,884	Other Vehicles and parts: United Kingdom British Possessions Germany Belgium United States Other Foreign Countries Total	66,776 246 4,081 1,718 82,357 65		61,440 583 4,559 1,295 83,726 640 155,243
Other Foreign Countries Total Turpentine:	205,562	Gallons.	1,000 205,562	Vessels Imported from Abroad: United Kingdom Straits Settlements Dominion of New Zealand	668,000 2,850 7,200	No. 18 —	672,000 7,200
United Kingdom United States Other Foreign Countries Total	1,093 48,341 51 49,485	5,121 820,417 3,905 329,443	48,282 546 49,485	Holland Other Foreign Countries Total	7,500 7,500 700,050	28	15,000 5,850 700,050
Umbrellas, Parasols, and Sunshades, in- cluding parts there- of: United Kingdom British Possessions Foreign Countries	46,720 47 884		46,146 8 1,447	Wax, Paraffin: United Kingdom India Straits Settlements Dutch Possessions United States Other Foreign Countries	13,787	Lbs. 5,192 1,329,129 700,972 192,442 1,201,952 10,248	143 20,381 10,091 2,639 15,704 123
Total	47,601		47.601	Total	49,081	3,489,985	49,081
16189				ľ	1	1	F 8

No. 44.—QUANTITIES and VALUE of PRINCIPAL ARTICLES (including BULLION and SPECIE) IMPORTED from VARIOUS COUNTRIES beyond the COMMONWEALTH during the Year 1908—continued.

ARTICLES, AND COUNTRIES WHENCE	According to Country of Shipment.	Accord	ling to of Origin.	ARTICLES, AND COUNTRIES WHENCE	According to Country of Shipment.	Accord	ling to of Origin.
Imported.	Value.	Quanti- ties.	Value.	Imported.	Value.	Quanti- ties.	Value.
Wicker, Bamboo, Cane, or Woodenwares: United Kingdom India Straits Settlements Other British Possessions Norway Germany China Japan United States Other Foreign Countries	£ 44,483 2,059 9,627 5,967 915 979 29,042 1,119 6,532 115,828 2,201	111111111	£ 37,911 1,675 8,457 553 1,065 1,402 29,772 6,299 6,595 120,353 4,670	Yarns—cont. All other, including Coir: United Kingdom India Other British Possessions Germany Belgium Other Foreign Countries Total Zinc:	£ 125,702 6,574 1,460 12,924 3,476 1,703 151,839	-	121,326 6,688 1,327 15,061 4,212 3,225 151,839
Total Wine: Sparkling: United Kingdom British Possessions	35,326 269	Gallons. 316 26	218.752 576 44	Sheet: United Kingdom Dominion of New Zealand Germany Belgium Other Foreign Countries	4,725 341 15,010 13,494 229	Cwts. 2,981 — 13,327 8,527 13	4.727 17,431 11,602 39
Germany Belgium France Other Foreign Countries	11,779 38,194 19,892 648	1,395 190 54,678 201	1,624 389 103,290 185	Total	33,799	24,848	33,799
Total Other (including Medicinal and Vermouth): United Kingdom British Possessions Germany France Portugal Spain Other Foreign Countries	17,329 861 2,247 2,621 830 2,496	56,806 Gallons. 3,618 37 2,899 12,950 14,122 29,501 5,625	1,108 40 1,176 6,340 5,527 10,046 2,769	Bullion and Specie: Bullion: Gold: United Kingdom Territory of Papua Dominion of New Zealand Dominion of Canada United States Total	968 45,414 903,938 3 252 950,575	0zs. 93 13,216 224,179 14 1,438	359 45,414 899,785 53 4,964 950,575
Total Wool: In the Grease: Dominion of New Zealand Other British Possessions Foreign Countries	9,645 507 984	Lbs. 264,827 14,836 26,354	9,645 507 934	Silver: United Kingdom British Possessions United States of America Total	171 516 2 689	Oza. 1,457 360 4,286 6,103	171 36 482 689
Total Sconred and Washed: United Kingdom British Possessions Foreign Countries Total	11,086 1,258 309 358 1,925	306,017 Lbs. 21,538 5,562 4,547 31,647	11,086 1,184 312 479 1,925	Specie: Gold: United Kingdom Commonwealth of Australia (a) Dominion of New Zealand Germany South Sea Islands United States	2,542 	-	6,936 2,200 3,270 — — 2,020
Woolien Manufactures (see wnder "Apparel," "Blankets," "Carpets," "Piece Goods," "Rugs,"				Total	14,426	_	14,426
"Plees Goods," "Rugs," . &o.). Yarns: Wool: United Kingdom British Possessions Germany	20,043 18 2,279	_	17,155 	Silver: United Kingdom Foreign Countries Total	208,859 1,205 209,564		209,289 275 209,564
Other Foreign Countries Total	22,716		22,716	TOTAL VALUE OF ALL ARTICLES IMPORTED (INCLUDING BULLION AND SPECIE)) e	19,799,273	`

(a) Australian Specie re-imported.

No. 45.—QUANTITIES and VALUE of PRINCIPAL ARTICLES of DOMESTIC PRODUCE (including BULLION and SPECIE) EXPORTED to VARIOUS COUNTRIES beyond the COMMONWEALTH during the Year 1908.

· · · · · · · · · · · · · · · · · · ·	l	1	ľ		
ARTICLES, AND COUNTRIES TO WHICH EXPORTED.	Quantities.	Value.	ABTIOLES, AND COUNTRIES TO WHICH EXPORTED,	Quantities.	Value.
Agricultural Imple-		£	Coal:	Tons.	ť
mentsand Machinery:		212	United Kingdom India	65 164,352	36 83,247
United Kingdom Dominion of New Zealand		343 15,276	Caylon	23,952	11,370
Other British Possessions		2,348	Straits Settlements	218,009	111.770
Uruguay	-	4,065	Hong Kong Dominion of New Zealand	86,632 285,043	39,040 145,760
Argentine Republic Other Foreign Countries	_	56,159 258	Fiii	44,649	21,734
8			Other British Possessions Java	3,236 87,738	2,012 44.614
Total		78,449	New Caledonia	10,079	5,433
		'	China	43,394 189,121	20,041
		-	United States Philippine Islands Hawaiian Islands	351,470	102,447 190,920
Bark, Tanning:	Civts.		Hawaiian Islands	65,918	35,828
United Kingdom		1,662	Mexico Panama	55,736 15,528	30.331 8,541
Mauritius	1,548	737	Ecuador	36,092	19,752
Dominion of New Zealand	72,926 142,382	31,629	Peru Chili	78,223 789,620	42,121 427,820
Germany Belgium	25,154	53,329 9,432	Other Foreign Countries	11,985	6.109
Japan Other Foreign Countries	8,708 1,295	3,758 558	Total (a)	2,560,842	1,348,926
Other Foreign Countries	1,200	555	10011(4)	2,000,012	1,010,020
Total	257,591	101,105	Coke :	Tons,	
			United Kingdom Dominion of New Zealand	3,617	$\frac{2}{4,947}$
			Other British Possessions	2,348	2,329
Dimension	, ,,		United States Other Foreign Countries	17,160 [16.149
Biscuits:	Lbs.	1.710	Other Foreign Countries	1,498	4,595
India Territory of Papua	351,454 146,327	4,749 1,521	Total	27,625	28,022
F1]1	1,210,888	14,803			
Ocean Island Other British Possessions	398,145 146,181	3,791 2,520	Coffee, and Chicory,		
Java	61,603 231,981	901	Roasted or Ground, and in Liquid form:		
Marshall Islands New Hebrides	231,981 212,760	2,145 2,066	and in Liquid form : United Kingdom	Lbs, 120	٠
South Sea Islands	863,276	9,174	British Possessions	2,722	150
Other Foreign Countries	410,541	5,249	Foreign Countries	875	44
			Total	3,717	202
Total	4,033,156	46,919			
			Copper : Ore (see under "Ore").		
Bones, Hoofs, and Horns:)		
United Kingdom	_	12,172	Ingots:	Cwts.	
Hong Kong		1,005	United Kingdom India	178,322 21,612	506,038 62,011
France	_	8,628	Straits Settlements	572	1,610
Other Foreign Countries	_	5,646 1,565	Dominion of New Zealand	2,032 25,986	6,411
			Germany Belgium	41,200	77,928 122,057
			France	3,897	11,412
Total	_	29,016	Italy China	3,458 58,862	9,788 172,196
	************		United States	126,156	375,253
			Other Foreign Countries	3,768	11,334
Butter: United Kingdom	Lbs.	9.050.510	Total	460,865	1,356,008
Cape Colony	14,643,296 1,746,717	2,050,540 80,533			
Natal	1,318,468	66,665	Contained in Matte:	Civts.	
Ceylon Straits Settlements	148,240 311,928	7,543 17,125	United Kingdom Belgium	265,218	690,664
Hong Kong	429,268	21,489	Japan	3,405 41	6,928 85
Dominion of Canada Other British Possessions	297,944 103,796	13,683 5,492	United States	35,774	101,644
Java	738,331	39,564	Total	304,433	799,321
Egypt	220,311	10,260			
China Japan	216,442 140,892	11,207 7,063	G.44 T		
	710,272	46,447	Cotton, Raw: United Kingdom	Lbs. 2,223	87
Philippine Islands	167,406	8,937	Dominion of New Zealand	896	22
Other Foreign Countries					
Other Foreign Countries			Foreign Countries	6,300	228
Other Foreign Countries Total	51,198,311	2,386,548	Foreign Countries Total	9,419	337

⁽a) Exclusive of Bunker Coal (1,545,648 tons, valued at £867,707.)

No. 45.—QUANTITIES and VALUE of PRINCIPAL ARTICLES of DOMESTIC PRODUCE (including Bullion and Specie) Exported to various Countries beyond the Commonwealth during the Year 1908—continued.

ARTIOLES, AND	1	1	11		
COUNTRIES TO WHICH EXPORTED.	Quantities.	Value.	ARTICLES, AND COUNTRIES TO WHICH EXPORTED.	Quantities.	Value.
Flour, Wheaten: United Kingdom Cape Colony Natal Mauritius Ceylon Straits Settlements	Centals (a). 270,889 138,228 335,014 69,219 54,321 113,294	£ 120,548 58,839 144,708 29,957 28,012 52,518	Gold Ore, Quartz, and Concentrates (see also "Bullion and Specie"): United Kingdom Foreign Countries	Cwts. 1,066 29	£ 3,984 227 4,211
Hong Kong Dominion of New Zealand Fiji Other British Possessions Java Other Dutch Possessions New Caledonia Réunion Fortuguese East Africa Egypt South Sea Islands Philippine Islands Other Foreign Countries	9,626 289,288 24,742 9,081 269,830 26,125 81,116 30,936 353,772 31,401 16,400 195,801 16,965	4,449 129,147 11,891 4,251 119,397 12,085 38,333 14,291 150,300 14,358 7,841 90,653 7,813	Grain: Oats: Ceylon	Centals (a). 2,812 6,901 2,214 3,837	1,124 3,043 905 1,483 6.555
Total		1,034,391	Wheat: United Kingdom Cape Colony	Centals (a). 6,923,377 1,262,768	2,361,920 433,765
Fodder, Compressed (see also "Hay and Chaff"): United Kingdom Ceylon Other British Possessions Philippine Islands Other Foreign Countries	Cwts. 204 4,905 6,377 59,304 644	63 1,257 1,538 15,128 154	Natal	222,402 308,022 18,973 659 24,486 11,725 42,027 152,319 45,370 4,305	76,121 111,765 6,819 287 9,182 4,103 15,937 52,389 15,775 1,578
Total	71,484	18,140	Total	9,016,433	3,089,591
Fruits: Fresh: Apples: United Kingdom Coylon Dominion of New Zealand Other British Possessions Germany Brazil Other Foreign Countries	Centals (a). 254,694 3,131 2,229 9,105 5,142 29,383 4,554 6,970	168,617 2,157 1,440 6,415 8,458 22,984 2,885 6,272	Hay and Chaff (see also "Fodder"): United Kingdom India Ceylon Straits Settlements Other British Possessions Foreign Countries Total	Cwts. 607 17,102 6,595 6,301 8,917 8,488 43,010	233 5,312 1,780 1,994 1,075 2,516
Total	315,208	214,228	Hides and Skins: Cattle: United Kingdom Dominion of Canada	No. 148,815 1,050	104,211
Citrons: United Kingdom Dominion of New Zealand Other British Possessions Foreign Countries	Contals (a). 550 22,784 79 1,143	932 16,877 90 1,192	Other British Possessions Germany Belgium Italy France United States Other Foreign Countries	74 93,094 63,877 48,156 20,971 15,012 7,653	1,127 65 65,173 54,674 24,891 15,205 12,079 7,588
Total	24,556	19,091	Total	392,702	285,013
Other Fresh Fruit: United Kingdom Dominion of New Zealand Other British Possessions Foreign Countries	-	5,884 18,603 1,931 1,554	Horse: United Kingdom Foreign Countries	No. 2,932 6,666	1,356 8,247
Total	-	27,972	Total	9,598	4,603
Fruits and Vegetables, Pulped: United Kingdom New Zealand South Sea Islands	Lbs. 1,442,110 240,076 192	1 5 ,792 2,926 3	Rabbit and Hare: United Kingdom Hong Kong Belgium France Italy United States Other Foreign Countries	Zbs. 5,692,671 704 71,579 67,727 292,711 1,241,551 57,606	282,118 .36 2,534 4,051 12,613 53,630 2,708
1-					

(a) A cental = 100 lbs.

No. 45.—QUANTITIES and VALUE of PRINCIPAL ARTICLES of DOMESTIC PRODUCE (including BULLION and SPECIE) EXPORTED to VARIOUS COUNTRIES beyond the COMMONWEALTH during the Year 1908—continued.

	·				
ARTIOLES, AND COUNTRIES TO WHICH EXPORTED.	Quantities,	Value.	ARTIOLES, AND COUNTRIES TO WHICH EXPORTED.	Quantities.	Value.
Hides and Skins—cont. Sheep (in the Wool): United Kingdom Germany Belgium France Italy United States	No. 3,522,791 124,465 710,902 3,265,111 44,083 11,041	£ 515,937 23,338 123,456 508,477 10,621 1,058	Lead—cont. Sheet and Piping: Dominion of New Zealand Other British Possessions Foreign Countries Total	Cwts. 18,466 951 744 20,161	£ 16,173 821 648 17,642
Total	7,678,393	1,182,887	Leather. Unmanufac-		
Sheep (not in the Wool): United Kingdom New Zealand France United States Other Foreign Countries	No. 1,086,103 1,224 101,767 167,460 3,287	62,605 46 7,477 7,390 222 77,740	tured: United Kingdom Cape Colony Natal Hong Kong Dominion of New Zealand Other British Possessions Java Belgium Other Foreign Countries	11111	420,450 35,400 4,788 2,344 20,834 4,112 2,974 23,755
All other Hides and Skins:	1,000,011		lf		4,560
United Kingdom	=	181,976 7,316	Total		519,217
Other British Possessions Germany	_	499 28,771 8,388 8,523 2,679 2,347 96,509 112	Live Stock: Horses: United Kingdom Mauritius India Ceylon Straits Settlements Dominion of New Zealand Other British Possessions	103 6,296 165 651	412 2,385 138,068 3,418 15,491 3,396 4,128
			German South-West Africa Java	622 605	13,255 16,457
Jams and Jellies: United Kingdom Cape Colony Natal Ceylon Other British Possessiona Portuguese East Africa	Lbs. 18,942 177,218 500,712 101,540 258,469 240,537	283 2,601 7,594 1,482 4,158 3,661	Japan Philippine Islands Other Foreign Countries Total	227 708 101 9,665	12,234 12,134 2,700 224,078
Philippine Islands Other Foreign Countries	232,226 178,811	3,365 2,877	Sheep: Cape Colony Natal	No. 3,196 4,450	5,950 10,830
Total Jewellery: Cameos and Precious Stones,		26,021	Dominion of New Zealand Fiji Other British Possessions Foreign Countries	267 2,586 1,106	2,131 2,070 1,360 2,090
unset: United Kingdom Dominion of New Zeeland	_	118,801 730	Total		24,431
Other British Possessions Germany Belgium Other Foreign Countries	=	309 2,210 2,977 1,136	Manures: United Kingdom New Zealand		5 78,226
Total	_	126,163	Fiji Other British Possessions		2,293 1,204
Lead: Ore (see under "Ore"). Pig: United Kingdom	Cwts. 685,075	442,267	Java Japan United States Hawaiian Islands Other Foreign Countries	_ _ _	1,900 19,088 6,111 85,621 28
India Ceylon Hong Kong Dominion of New Zealand	28,005 67,002 135,149	18,000 41,250 85,625	Total	_	139,421
Other British Possessions Germany Holland Belgium France Italy China Japan Other Foreign Countries	35,882 104 53,400 98,000 179,478 65,003 45,709 43,006 46,618 825	23,957 71 33,920 65,191 115,577 41,188 30,214 28,466 30,040 553	Meat: Preserved by cold process: Beof: United Kingdom	Lbs. 12,384,176 752,761 1,538,830 2,777,557 954,934 841,413 90,305	184,014 7,987 18,025 28,166 3,873 9,820 1,545
Total Contained in Matte :	1,483,254 Crots.	954,304	Russia Egypt Philippine Islands	6,821,701 1,707,855 12,826,444	70,358 19,770 151,076
United Kingdom Foreign Countries	698,784	385,437 6,747	Other Foreign Countries Total	616,040 40,711,516	451,551
Total	648,784	392,184			,

No. 45.—QUANTITIES and VALUE of PRINCIPAL ARTICLES of DOMESTIC PRODUCE (including Bullion and Specie) Exported to various Countries beyond the Commonwealth during the Year 1908—continued.

ARTICLES, AND COUNTRIES TO WHICH EXPORTED.	Quantities.	Value.	ARTICLES, AND COUNTRIES TO WHICH EXPORTED.	Quantities.	Value.
Meat—cont. Preserved by cold process —cont. Mutton and Lamb: United Kingdom Malta Cape Colony Natal Ccylon Hong Kong Straits Settlements Dominion of Canada Egypt Hawaiian Islands Philippine Islands	1.bs. 82,341,131 487,586 468,628 4,854,974 156,291 319,382 471,634 719,336 4,701 610,269 234,412 673,867	£ 1,115,908 5,526 5,076 50,218 1,722 3,487 5,261 10,237 45 7,801 2,927 8,036	Molasses (see under "Sugar"). Oils (in bulk): Covoanut: United Kingdom Dominion of Canada Other British Possessions Germany United States Other Foreign Countries	Civits. 67,885 1,100 1,264 4,157 4,393 412 79,211	\$9,927 1,508 1,851 5,668 5,868 5,57
Other Foreign Countries Total	265,403 91,607,614	1,219,107	Encalyptus: United Kingdom Dominion of New Zealand Other British Possessions Germany Other Foreign Countries	= :	8,952 1,839 1,099 2,503
Pork: United Kingdom Straits Settlements Other British Possessions Philippine Islands Other Foreign Countries	Lbs. 19,115 65,161 3,614 719,642 18,570	334 1,568 90 18,017 437	Other Foreign Countries Total		1,489
Total	826,102	20,446	Tallow: United Kingdom India Japan	Gallons, 163,861 14,337 88,121	15,791 1,500 9,010
Rubbits and Hares: United Kingdom Natal Other British Possessions Foreign Countries	Pairs. 7,510,547 61,796 28,272 3,438	381,403 2,860 1,598 282	South Sea Islands Total	266,360	5 26,306
Total Other Meats preserved by cold process (including Poultry and Game):	7,604,058	886,093	Ores (see also "Gold Ore"): Antimony: United Kingdom Dominion of New Zealand Germany	Cwts. 21,567 20 2,313	33,175 33 1,154
United Kingdom Natal Straits Settlements Other British Possessions Philippine Islands	_ _ _ _	6,024 2,558 1,437 2,406 4,244	Belgium Total	28,981	34,363
Other Foreign Countries Total		17,089	United Kingdom Cape Colony Germany Belgium	94,981 1 2,417 3,086 3,200	64,501 1 1,412 921 1,380
Total Meats preserved by cold process	-	2,044,286	Japan Total	103,691	68,215
Potted or Concentrated: United Kingdom British Possessions Foreign Countries Total		46,477 93 1,284 47,854	Silver and Silver-Lead : United Kingdom Straits Settlements Germany Holland Belgium	Civis. 171,761 180 86,921 290,200 588,836	77,487 674 79,358 100,583 239,606
Preserved in tins or other air-tight ressels: United Kingdom Cape Colony	Lbs. 9,479,790 75,077	166,956 1,597	France Total	348 1,187,746	247 497,985
India Tarritory of Papua Fiji Ocean Island Other British Possessions Gormany	298,271 224,427 146,842 261,699 844,660 219,024	8,298 5,367 3,290 5,245 7,455 3,638	Tin: United Kingdom Straits Settlements Germany	Cwts. 2,714 46,169 526	8,876 205,114 744
New Pommerania Marshall Islands Dutch Pessussions Portuguese East Africa	198,955 133,199 109,949 290,701	4,627 2,850 2,463 6,459		19,409	214,784
China South Sea Islands (in-) cluding New Hebrides) other Foreign Countries	82,066 807,887 216,442	1,568 7,257 4,678	Wolfram: United Kingdom Straits Settlements Germany Other Foreign Countries	Cwts. 8,810 100 5,447 223	34,884 885 19,994 894
Total	12,388,939	231,743	Total	14,680	56,157

No. 45.—QUANTITIES and VALUE of PRINCIPAL ARTICLES of DOMESTIC PRODUCE (including Bullion and Specie) Exported to Various Countries beyond the Commonwealth during the Year 1908.—continued.

ARTICLES, AND COUNTRIES TO WHICH EXPORTED.	Quantities.	Value.	ARTIOLES, AND COUNTRIES TO WHICH EXPORTED.	Quantities.	Value.
Ores—cont. All other Ores: (a) United Kingdom British Possessions Germany Belgium France Other Foreign Countries	=	£ 40,207 190 12,864 3,935 2,127 135	Sugar: The Produce of Sugar Cane: United Kingdom Dominion of New Zealand Other British Possessions Now Caledonia Other Foreign Countries	Civits. 65 1,401 911 7,737 145	C 48 888 672 4,600 114
Total	_	59,458	Total	10,259	6,322
Pearlshells: United Kingdom Papua France United States Total	Cuts. 35,229 3 933 4,581 40,746	219,264 22 630 30,985 250,901	Golden and other Syrups: United Kingdom British Possessions Foreign Countries	Cwts. 2 393 43	2 264 34
Total	40,740	250,501	Total	438	300
Potatoes: United Kingdom Fiji Dominion of New Zealand Other British Possessions New Caledonia Other Foreign Countries	Cwts. 84 9,076 26,592 2,971 24,282 4,476	23 2,553 6,772 984 6,677 1,545	Molasses: United Kingdom Dominion of New Zealand Foreign Countries	Cwts. 2 1,718 6	143 2
Total	67.481	18,554	Total	1,726	147
Sausage Casings: United Kingdom British Possessions Germany Other Foreign Countries Total	- - - -	13,976 1,090 52,291 3,934 71,291	Tallow, Unrefined : United Kingdom Capo Colony Natal India Other British Possessions Russia Holland	Ctots. 522,389 5,880 7,146 2,282 3,579 3,415 12,482	700,861 8,205 9,813 3,543 4,836 4,204 16,122
Shale, Korosene: United Kingdom Ceylon Deminion of New Zealand Holland Other Foreign Countries	Tons. 6,197 2,878 332 8,907 556	12,851 6,042 945 14,761 1,167	Belgium France Japan Other Foreign Countries Total	1,736 6,902 17,559 2,201	2,128 8,946 29,293 3,067 785,018
Total	18,870	35,766	•		
Silver-Lead Ore (see under "Ore"). Skins (see under "Hides"): Soap: United Kingdom Coylon Straits Settlements Hong Kong Dozainion of New Zealand Other British Possessions Colobes South Sea Islands (including New Hebrides.) Other Foreign Countries Total	Lbs. 178,506 248,059 1,382,223 609,677 746,265 1,147,658 266,086 331,524 219,484 397,108 5,526,540	1,468 2,657 9,124 4,203 4,875 21,502 2,540 2,252 2,084 2,910	Timber: Undressed: United Kingdom Natal India Straits Settlements Hong Kong Dominion of New Zealand Fiji Ocean Island Dominion of Canada Other British Possessions Gormany Belgium Portuguese East Africa Egypt China Japan United States Philippine Islands Argentine Republic Uruguay Other Foreign Countries	2,259,548 4,297,7,697 30,458,202 1,491,958 676,594 1,313,379 434,131 4,024,377 2,515,259 1,296,986 7,831,136 2,441,561 485,868 480,977 4,817,933 1,589,160 9,300,360	144,826 6,830 278,257 11,399 29,012 246,478 10,457 6,712 13,143 3,413 37,447 19,618 7,720 62,207 13,060 1,332 37,788 30,849 10,654 62,003 7,692
Spelter, Concentrates (other than Gold), Dross and Ashes; United Kingdom Straits Settlements Other British Possessions Germany Holland Bolgium	Crots, 224,981 20,848 186 271,481 278,786 4,881,997	52,480 106,018 175 45,537 58,434 1,146,646 103,048	Sandalwood: India Straits Settlements Hong Kong Ohina	Cwts. 14,680 1,484 158,444 17,560	5,604 5,604 65,037 6,238
Total	6,234,712	1,512,328	Total	. 192,168	77,468

(a) Including Clays and Mineral Earths.

No. 45.—QUANTITIES and VALUE of PRINCIPAL ARRICLES of DOMESTIC PRODUCE (including Bullion and Specie) Exported to various Countries beyond the Commonwealth during the Year 1908—continued.

Artioles, and Countries to which Exported.	Quantities.	Value.	ARTICLES, AND COUNTRIES TO WHICH EXPORTED.	Quantities.	Value.
Ingots: United Kingdom Dominion of New Zealand Canada Other British Possessions Belgium France United States Other Foreign Countries	Cwts. 107,091 2,771 600 409 6,806 1,200 2,860 239	£ 709,459 18,949 3,885 3,425 44,612 7,936 18,913 1,527	Wool—cont. Scoured and Washed: United Kingdom India Dominion of New Zealand Germany Belgium France Italy Japan Other Foreign Countries Total	Lbs. 46,401,114 70,828 5,871 9,104,503 5,157,465 9,383,368 66,361 722,217 4,767	£ 3,252,031 5,281 296 622,688 343,642 602,019 5,077 54,348 348 4,885,730
Total	121,976	808,706	Bullion and Specie:		
Tobacco: Unmanufactured: Cape Colony Manufactured: Cigare, and Cigarettes: United Kingdom	Lbs. 20	1	Bullion: Gold (see also "Gold Ore and Concentrates"): United Kingdom India Other British Possessions Germany Belgium United States	Ozs. 712,691 206,904 24,570 247 21,781 12 82,905	2,486,880 874,826 102,875 852 92,345 48 331,347
British Possessions Foreign Countries	2,664 1,622	968 482	Total	1,049,110	3,889,178
Total	4,824	1,459			
Other Manufactured: United Kingdom Dominion of New Zealand Other British Possessions Foreign Countries Total	Lbs. 343 835,720 8,449 3,428 847,940	22 80,427 834 399 81,682	Silver: United Kingdom India Coylon Dominion of New Zealand Germany Bolgium France United States	O:s. 5,043,025 880,684 4,264,066 7,071 2,380 4,390 56,910 204,126	518,764 \$9,519 431,690 725 267 464 6,153 20,627
			Total	10,462,652	1,068,209
Wine of all kinds: United Kingdom India Dominion of New Zealand Other British Possessions Foreign Countries Total	Gallons. 633,048 6,970 62,420 8,402 15,187 726,027	69,350 1,438 21,218 2,232 2,637	Specie: Gold: United Kingdom Cape Colony Natal India Coylon Hong Kong Dominion of New Zealand		1,476,204 50,000 350,000 86,035 950,000 392,164 149,494
Wool: In the Grease: United Kingdom Natal India Dominion of New Zealand Dominion of Canada Germany Belgium France Italy Switzerland	225,336,019 170 380,402 62,775 254,300 80,073,180 37,557,258 104,210,090 1,548,760 5,998	8,770,610 7 15,851 1,878 10,878 8,010,020 1,388,997 8,805,021 61,044 250	Fiji	-	9,000 4,651,652 175,000 350,000 865,899 223,042 70,666 20,420 0,819,576
Japan United States Total	1,972,449 20,480,274 471,832,275	71,060 881,124 18,027,980	TOTAL VALUE OF ALL ARTICLES OF DOMESTIC PRODUCE EXPORTED (INCLUDING BULLION AND SPECIE)	£62,11	

⁽a) Exclusive of the value of goods shipped as Shipe' Stores (£1,112,191).

No. 46.—RATES and AMOUNT of CUSTOMS DUTIES LEVIED on PRINCIPAL DUTIABLE ARTICLES IMPORTED during the Year 1908.

PRINCIPAL DUTIABLE	RATES OF CUSTOMS DUTY LEVIED DURING THE YEAR 1908. (a)					
Artioles.	General Tariff.	Tariff on Goods the Produce or Manufacture of the United Kingdom.	OF DUTI COL- LECTEI			
IMPORT DUTIES.						
Agricultural Imple- ments:						
Stripper Har-} each	12%.	121.) .			
Strippers ,, Metal parts of ,	62.	67.				
Stripper Har- vesters and Strippers	12 <i>d</i> .	13 <i>d</i> .	65,6			
Other kinds	Mowers, reapers, and reapers and binders, Free; Other, 10° _{lo} , 15° _{lo} , 20° _{lo} and 25° _{lo} ad val.; Part, Free.	Mowers, reapers, and reapers and binders, Free; Other, $10^{3}l_{o}$, $121^{o}l_{o}$, $20^{o}l_{o}$, and $25^{o}l_{o}$ ad val.; Part, Free.				
Apparel and Attire: Woollen or Silk ad ral.	40%		را			
Other ,, {	35% to 22nd April, 1908, then 40% (Corsets 15% from 23rd April,	35°/, to 22nd April, 1908, then 35°/, (Corsots 10°), from 23rd April, 1908); Apparel of Fur 35°/, to 23rd April,	468,3			
Axles and Springs ad ral.	1908). Apparel of Fur 35%. 35% (Roller and ball bearing, 5% on and after 15th May, 1908).	1908, then 30%). 30% (Roller and ball bearing Free on and after 15th May, 1908).	23,2			
Bags, Baskets, Trunks, &c., with or without ad ral.	30%	25°/ ₆	39,5			
fittings) Beer and Ale: (b) In the wood per gallon. In bottle (c) ,	ls. (d) le. 6d. (d)	$\begin{array}{c} 1_{\delta_{i}}\left(d\right) \\ 1_{\delta_{i}}\left(d\right) \end{array}$	16,16 165,7			
Bicycles and Tri-						
oyoles: Motor Cycles ad val. Children's Tricycles , Other Bioyoles } { Parts {	30°/ _o 25°/ _o 30°/ _o ad val. to 14th May, 1908, then 25s. each or 30°/ _o ad val. (c) Part, Free; Part 5°/ _o and 15°/ _o ad val.	25% 20% 20% 25% ad val. to 14th May, 1908, then 20s. each or 25% ad val. (e). Part, Free; Part, 10% ad val.	20,35			
Blacking, including Dressings, &c., ad cal.	40%	35°/ ₆	21,2			
for Leather Blankets and t Blanketing "	25% to 23rd April, 1908, then 30%.	20%, to 23rd April, 1908, then 25%.	12,8			
Boots and Shoes — {	Goloshos, rubber sand boots and shoes, and plimsolls, 25% at val.; Gum and wading boots, 5% ad ral. to 12th May, 1908, then Free; Slipper forms, 10% ad val. to 12th May, 1908, then Free; Other, 35% ad rat.	Goloshes, rubber sand boots and shoes and plimsells 20% ad val.; Gum and wading boots, Free; Slipper forms, 5% ad val. to 12th May, 1908, then Free; Other, 30%.	77,3			
Brushware (in-) cluding Tollet Combs)	Part 5% ad val.; Part, 30% ad val. (Toilet combs, 25% ad val.).	Part, Free; Part, 25% ad val. (Toilet combs 20% ad val.).	} 34,8			
Candles, Tapers, and						
Night Lights: Paraffin Wax per lb. Candles per lb.	2d.	11d.	1			
Other kinds ,, Carpets and Car- ad ral.	11/1,	1d.	6,8			
Posting 111 1	20% to 26th May, 1908, then 15%.	15% to 26th May, 1908, then 10%.	15,8			
Coment, Gypsum, Plaster of Paris, &c.	ls.	9d.	48,9			
China, Parian and Porcelain Ware (see also "Earth-enware")	25%	20%	81,7			
Cocoa and Choco- late (in powdered por th. form)	2{d,	2d.	14,0			
Coffee and Chicory : Coffee Baw and kiln	0.3					
dried	3 <i>d</i> ,	3.2.	21,7			
or ground, and n iquid form	64.	6d.	8,8			

⁽a) See note (a) on page 188.
(b) For the excise rates of duty payable in the Commonwealth, see the next Table p. 189.
(c) Six reputed quarts or twelve reputed pints to the gallon.
(d) If containing less than 2 per cent, of proof spirit, 20 per cent, ad .al.
(e) Whichever rate returns the higher duty.

No. 46.—RATES and AMOUNT of CUSTOMS DUTIES LEVIED on PRINCIPAL DUTIABLE ARTICLES IMPORTED during the Year 1908-continued.

	IMPORTED during the lear 1:		
Principal Dutiable	RATES OF CUSTOMS DUTY LEVI	ED DURING THE YEAR 1898 (a).	GROSS AMOUNT
ARTICLES.	General Tariff.	Tariff on Goods the Produce or Manufacture of the United Kingdom.	COL- LECTED.
IMPORT DUTIES—continued.			£
Confectionery per lb.	3 <i>d</i> .	2½d.	£ 47,474
Cordage and Twines: Sowing Silks and Twists, and Household, &c. Threads and Cottons Unserviceable Cordage for Paper Manu- facture Metal Cordage Nets and Netting	Free.	Free.	26,363
for fishing and rabbit. Fish hooks, Floats for fishing nets	5° ₀ ad r al.	Free.	
Resper and Binder Twine per cut.	53.	58.	
and Yarn) Other kinds ad cal.	25%	25°/ ₀	J
Cosies, Cashions, Furniture Dru- pery, &c	25%	20°/ ₆	68,630
Curtains and Blinds "	25% to 26th May, 1908, then 20%	20% to 26th May, 1908, then 15%	16,578
Cutlery and Plated } "	Plated ware 25%. Cutlery (including Plated cutlery), 20% to 26th May, 1903, then 15%.	Plated ware, 20%. Cutlery (including Plated cutlery), 15% to 26th May, 1908, then 10%.	60,761
Earthenware, Brownware, and Stoneware (see also "China-ware"): Spurs, Stillts, Thimbles, &c. Trilimbles, &c. Trilers ad ral. Other kinds "	Frec. 15°), 25°),	Free. 15% 20°%	38,184
Fancy Goods ,, Fish, Smoked or Preserved } per lb.	30% to 12th May, 1908, then 25% (Preserved in tins, &c., including weight of liquid contents, 1d.; Other, 11d. to 21st April, 1908, then 1d. (b)	25% to 12th May, 1908, then 20% Preserved in tins, &c., including weight of liquid contents, 1d.; Other, 14d. to 21st April, 1908, then 1d. (b)	74,724
Floor Cloths and Coverings, in- cluding Lap Dus- ters and Floor Rugs	20°/ _o to 26th May, 1908, then 15°/ _o .	15% to 26th May, 1908, then 10%	50,694
Flour, Wheaten per cental (100 lbs.)	2s. 6d.	2s. 6d.	706
Fruits, Dried: Currants per lb. Dates , Raisins , Other ,	3d. 1d. 3d Lan 3d.	3d. 1d. 3d. 3d.	70,428 15,935 2,598 12,567
Furniture (except Metal)	To 6th May, 1908.—All kinds 35% ad val. From 7th May, 1908.—Chairs (d), 7s. 6d. each. or 45% ad val. (e); Lounges and Settees (d), 10s. each, or 45% ad val. (e); Other 35% ad val.	To 6th May, 1908.—All kinds 25% ad val. From 7th May, 1908.—Chairs (d) 6s.9d. each; or 40% ad val. (c) Lounges and Settees (d) 8s.9d. each, or 40% ad val. (c); Other 30% ad val.	56,816
Glass: Bent, Bevelled, &c ad ral. Sheet per 100 sup. ft. Polished Plate y Other Glass ad ral.	30°/ _o 2s. 3d. Up to 25 sup. ft., Free; Otherwise 11s. 15°/ _o (e)	25°/ _o 22. Up to 25 sup. ft. Free ; Otherwise 10s. 15°/ _o (c)	· 0
Glassware: Seltzogenes & Acccessories and Syphon bottles	. 15°/ ₀	15%	

⁽a) See note (a) on page 188.

(b) Fish of all kinds caught from, or cured, dried, or preserved by any process on board any Australian registered ship, fitted out in, and sailing from, any port in the Commonwealth, and imported in such ship, Free.

(c) Whichever rate returns the higher daty.

(d) Of wicker, bamboo, or cane, but not including those of cane with wooden frames.

(e) Glass for photographic plates, lenses, watch &c. glasses, gas analysis apparatus, are not testing apparatus and tubes, ovaporating basins, stoppers, glass bottles, marbles, scientific apparatus (glass); and process engravers' screens, Free,

(f) Included with the amount (37,8201) shown for 'glassware' on the next page.

No. 46.—RATES and AMOUNT of CUSTOMS DUTIES LEVIED on PRINCIPAL DUTIABLE ARTICLES IMPORTED during the Year 1908-continued.

Principal Dutiable	RATES OF CUSTOMS DUTY LEV	IED DURING THE YEAR 1908. (a)	GROSS AMOUNT
ARTICLES.	General Tariff.	Tariff on Goods the Produce or Manufacture of the United Kingdom.	OF DUTIES COL- LECTED.
IMPORT DUTIES—continued. Glassware—continued.	ه		£
Bottles: Empty — {	Up to 5 drams of fluid capacity, Free; Otherwise 35% ad val.	Up to 5 drams of fluid capacity, Free; Otherwise 25°/, ad val.	
Upto5dramsof fluid capacity — } Over 5 drams	Free.	Free.	
and not above 10 drams per doz. Over 10 drams	$1rac{1}{2}d$.	1 <i>d</i> .	97,820
and not above 20 drams ,	2d.	1½d.	
Over 20 , Other Glassware ad val. Gloves ad val.	2½d. (b) 25°/ ₀ (c) Up to 23rd April, 1908. — Men's gloves, 30°/ ₀ ; Other 15°/ ₀ ; From 24th April, 1908. — Harvesting	2d. (b) 20% (c) 20% (c) 1 Up to 23rd April, 1908. — Men's 210ves, 20%, 5 ther 10%. From 24th April, 1908.—Harvesting,	39,197
Grain:	From 24th April, 1908.—Harvesting, driving, housemaids, and gardening, 30%: Other, 15%	driving, housemaids', and gardening, 20°,: Other, 10%] 33,131
Parley per cental (100 lbs.) Oats " " Rice:	2s. 1s. 6d.	2s. 1s. 6d.	19,839 35,313
For manufacturing starch } Uncleaned per cental. Other ,,	Free. 3s. 4d. 6s.	Free. 3s. 4d. 6s.	78,047
Hats, Caps, and Bonnets —	Firemen's helmets and miners' hats, Free; Wool felt hats, 16s. per doz. to 23rd April, 1908. then 16s. per doz., or 35% ad val. (d); Fur felt hats, 25s. per doz. to 23rd April, 1908. then 25s. per doz. or 35% ad val. (d); Other, 35% ad val. (Caps and sewn hats, 7s. per doz., or 35% ad val. (d) on and after 28th April, 1908).	Firemen's helmets and miners' hats, Free: Wool felt hats, 12s. per doz. to 23rd April, 1908, then 12s. per doz. or 30°l, ad val. (d): Fur felt hats, 20s. per doz. to 23rd April. 1908, then 20s. per doz. to 23rd April. 1908, then 20s. per doz. or 30°l, ad val. (d); Other, 30°l, ad val. (Caps and sewn hats, 6s. per doz. or 30°l, ad val. (d) on and after 28th April, 1908).	
Hops per lb	Grude, powdered, waste, hard in sheets, thread, syringes, air and water beds, air cushions and pillows, and surgical tubing, Free; Other, Part Free, but mostly 25%, ad val.	6d. Crude powdered, waste, hard in sheets, thread, syringes, air and water beds, air cushions and pillows, and surgical tubing, Free; Other, Part Free, but mostly 20% ad ral.	24,060
Iron and Steel: Galvanized and Corrurated Plate and Sheet Per ton	Corrugated galvanized 30s.; Galvanized not corrugated, and Corrugated not galvanized 20s.	Corrugated galvanized 20s.; Galvanized not corrugated, and Corrugated not galvanized 10s.	57,276
Girders, Beams, Channels, Columns, &c adval.	17½°/ ₀	12½°/,	15,901
Jewellery and Imitation Jewellery — } Lamps and Lamp-	Part Free; Part 20%, 30%, and 40%, ad val.	Part Free; Part 15°, 25°, and 35°, ad rat.	} 76,702
ware including Incandescent Mantles ad val.	25% (e)	. 15°!, (e)	25,249
Leather and Manufactures thereof(except Boots & Shoes) and Belting —	Goat and sheep skins, raw, and hog- skins, Free; Other. unmanufac- tured, Free, and 15%, 20%, 25%, ad val.; Patent enantelled 2d. per sg. ft. from 28th May, 1908; Manu- factures, 25%, ad val.	Goat and sheep skins, raw and hog- skins, Free; Other unmanufactured Free and 15% and 20% ad val.; Patent enamelled, 2d. per sq. ft. from 28th May, 1908; Manufactures, 25% ad val.	77,168
Machines and Machinery: Engines {	Fire engines. Free; Steam road rollers, portable and traction, also locomotives, 25%, ad ral., Other, 121%, 20%, and 30% ad val.	Fire engines. Free: Steam road rollers, locomotives, portable and traction engines, 20° l, ad val.; Other, 12½° l, 20° l, and 25° l, ad val.	127,712
Other, including High-Speed Re- ciprocating	Part Free; Part 5%, 10%, 12½%, 15%, 20%, 25%, and 35% ad val.	Part Free; Part 5%, 12½%, 15%, 20%, and 25% ad val.	} 248,675
Steam Engines Malt per cental (100 lbs.)	6s. 1s. if containing 100 matches or less,	6d. containing 100 matches or less,	24,358
Matches { per gross of boxes.	2s. containing over 100 but not exceeding 200, and for each addi- tional 100 or portion of 100 an additional duty of 1s. (if in boxes with advertising matter thereon, an additional duty of 7d.).	1s. containing over 100 but not exceeding 200, and for each additional 100 or portion of 100 an additional duty of 6d. (if in boxes with advortising matter thereon, an additional duty of 6d.).	97,508

(a) Sec. note (a) on page 188.
(b) When over 60 ozs, fluid capacity a duty of 25°, under the General and 20°, under the Preferential Tariff was imposed with effect from 7th May, 1908.
(c) Glass for photographic plates, lenses, watch &c. glasses, gas analysis apparatus. Free testing apparatus and tunes, evaporating basins, stoppers, glass bottles, marbles, scientific apparatus (glass), and process engravers screens, Free.
(d) Whichever rate returns the higher duty.
(e) Miner's safety lamps, Free.

No. 46.—RATES and AMOUNT of CUSTOMS DUTIES LEVIED on PRINCIPAL DUTIABLE ARTICLES IMPORTED during the Year 1908—continued.

Division I Described	RATES OF CUSTOMS DUTY LEVI	ED DURING THE YEAR 1908 (a).	Gross Amount
PRINCIPAL DUTIABLE ARTICLES.	General Tariff.	Tariff on Goods the Produce or Manufacture of the United Kingdom.	OF DUTIES COL- LECTED.
IMPORT DUTIES—continued.		٥	£
Medicines ad val.	15%	15°/ _°	33,242
Milk and Cream, l per lb.	Unsweetened, $1\frac{1}{4}d$; Other, $2d$.	Unsweetened, $1d$.; Other, $1\frac{1}{2}d$.	67,253
Musical Instruments: Pinnos (including parts)	Grand and semi-grand, 30% ad ral.; Other, 30% ad ral. to 18th May, 1908, then 25% ad cal.; Parts, 20% ad ral. (actions, strings, felts, &c., Free).	Grand and semi-grand, 25%, ad val.; Other, 25%, ad val. to 18th May, 1908, then 20%; Parts, 15%, ad val. (actions, strings, felts, &c., Free).	72,523
Nails{	Fancy nails for furniture and for trunks, nails for boots and shoes, Free; Saddlers', 5% ad val.; Horseshoe, Ss. per cut.; Other, 5s. 6d. per cut. (Rail-dogs or brobs and spikes, 3s. 3d. per cut.).	Fancy nails for furniture and for trunks, nails for boots and shoes and for saddlers, Free; Horse-shoe, 7s. 6d. per cut.; Other, 5s. per cut. (Raildogs or brobs and spikes, 3s. per cut.	18,482
Oils (in bulk):		27	00 707
Linseed per gall.	6d. Crude petroleum, kerosene, and some	6d. Crude petroleum, kerosene and some	30,567
Mineral $-$	refined petroleum oils, Free; Lubricating (mineral), 3\frac{1}{4}d per gall.: Other, \frac{2}{4}d. per gall.	refined petroleum oils, Free; Lubricating (mineral), 3d. per gall.: Other, 2d. per gall.	39,487
Opium (c) per lb.	30e.	30%.	1,923
Paints and Colours: Artists' and ceramic — Dry per cwt. Ground in Liquid ""	5° , ad ral. 2s. 6d. 4s.	Free. 2s. to 5th May, 1908, then 2s. 6d. 3s. 6d. to 5th May, 1908, then 4s. 5s. 3d. per ewt. or 15% ad val. (b) to	48,129
Prepared ready for use —	6s. per cwt., or 20% ad val. (b).	5th May, 1908, then 6s. per cwt. or 15% ad val. (b).	
Paper: Advertising Matter — {	6d. per lb. to 12th May, 1908, then 6d. per lb. or 35% ad val. (b).	6d. per lb. to 12th May, 1908, then 6d. per lb. or 35°/o ad val. (b).	32,687
Brown and Sugar } per cwt.	58.	4s. 6d.	29,353
Paper } Paper Bags ,, {	8s. (Printed bags rated as "Advertising matter.")	7s. 6d. (Printed bags rated as "Advertising matter.")	4,610
Strawboard, Mill- board, Leather- board, &c	Strawboard, 1s. 6d. per cwt.; Other, 5% ad val.	Strawboard, 1s. 6d. per cwt.; Other, Free.	8,312
All other Paper —	Various rates.	Various rates.	28,804
Paperhangings ad val.	20%	15%	8,691
Perfumery "	30°/ _o .	25%	19,710
Pickles, Sauces, Chutneys, Olives and Capers	If exceeding a quart 1s. 8d. per gallon; Other, according to size, at the rate of Tid. per doz. 4 pints and smaller sizes to 5s. per doz. quarts and over pints.	If exceeding a quart, 1s. 4d. per gatton; Other, according to size, at the rate of 6d. per doz. 4-pints and smaller sizes to 4s. per doz. quarts and over pints.	23,676
Piece Goods: Cotton and Linen —	Canvas, duck, hessians, and brattice cloth, Free; Other 5% ad val. (Rubbered waterproof cloth, 20% ad val. from 28th April, 1908.)	Free. (Rubbered waterproof cloth, 15° _{lo} ad val. from 28th April, 1908.)	(d) 26,987
Silk (or contain- ing Silk)	Milling silk, Free; Other, 20% ad val. to 27th April, 1908, then 15% ad val. (Rubbered waterproof oloth 30% ad val. to 27th April, 1908, then 25%.)	Milling silk, Free; Other, 15% ad val. to 27th April, 1908, then 10% ad val. (Rubbered waterproof cloth, 25% ad val. to 27th April, 1908, then 20%).	140 59
Velvets, Velvetteens, Plushes, ad val. Ribbons, &c.	20% to 27th April, 1908, then 15%.	15°' ₁₀ to 27th April, 1908, then 10° ₁₀ .	161,83
Woollen (or con- taining Wool)	Saddlers' webs, upholsterers' webs, collar check and cloth, kersey, saddlers' serge and felt, and bunting, Free; Women's and children's dress goods not weighing over 5 ozs. per square yard, 15% to 27th May, 1908; Other, 30% od val. (Rubbered waterproof cloth, 35% od val.	goods, not weighing over 5 ozs. per	180 59
Flannels and Flannelettes ad val.	from 28th April, 1908.) Flannels, plain, fancy, or printed 25% to 23rd April, 1908, then 30%; Other, 10% to 26th May, 1908, then 5%.	Flannels, plain, fancy, or printed, 20%	1 00.00

(a) See note (a) on page 188.
(b) Whichever rate returns the higher duty.
(c) The importation of opium, except for medicinal purposes, was prohibited.
(d) Including amount of duty collected on silk or woollen rubbered waterproof cloth.

PRINCIPAL DUTIABLE	RATES OF OUSTOMS DUTY LEVI	ED DURING THE YEAR 1908, (a)	Gross Amount					
ARTICLES.	General Tariff.	Tariff on Goods the Produce or Manufacture of the United Kingdom.	OF DUTIES COL- LECTED.					
IMPORT DUTIES-continued.			£					
Pipes (Smoking), Cigar holders, &c	Clay smoking pipes, 1s. 6d. per gross: Other, 25% ad val.	Clay smoking pipes, 1s. per gress; Other, 20% ad ral.	} 39,883					
Rails, Fish Plates, &c., for Railways and Tramways	15 °/₀.	10%.	95,880					
Soap:			! !					
Toilet, Fancy and \ medicated \ \ Other kinds —	25° ₁₀ ad val. or 4d. per lb. (d) 25° ₁₀ ad cal.	25°/ _c ad val. or 4d. per lb. (d). 25°/ _c ad val.	24,199					
Socks and Stockings ad val. {	Cotton 25% to 28th April, 1908, then Free; Other, 25%.	Cotton, 20% to 28th April, 1908, then Free: Other, 20%.	86.769					
Spices per lb. {	Unground, 2d.; Ground, 4d. Curry Powder, 35%, ad val. to 26th May, 1908, then 30%, ad val.	Unground, 2d.; Ground, 4d. Curry Powder, 25% ad val.	25,178					
Spirits: (b) Brandy per proof gallon Gin ,,			169,233 337,653					
Rum ,	14s.	14s.	160,045 1,222,527					
Whiskey ,, ! Perfumed per gallon	25s.	25 &.	14,644					
Starch (b) per lb.	2 } d .	2d.	9,981					
Stationery	Printing and stencilling inks, 6½d. per lb. or 30% ad val. (d): Playing Cards 3s. per doz. packs: Other, Part Free; Part, 5% and 30%	Printing and stencilling inks, 6d. per lb. or 25% ad val. (d) Playing Cards 3s. per doz. packs; Other, Part Free, Part, 25% ad val.	78,035					
Sugar: (b)	ad val.	, -						
The Produce of sugar-cane	6.4,	68.	7,744					
Glucose " Golden and other \	8s. 3s.	8s. 3s.	22,560 2,306					
Syrups \frac{\text{"}}{\text{"}}	Molasses, Free; Invert sugar and	Molasses, Free; Invert sugar and brewers' priming sugar, 6s.: Other,	} 1,124					
Other ,, {	brewers' priming sugar, 6s.; Other, 10s.	10x. 1d. per lb. to 21st April, 1908, then	\\\\\\\\\\\\\\\\\\\\\\\\\\\\\\\\\\\\\\					
Tapioca and Sago —{	Free.	Free.	,,,,,,,					
Tobacco: (b) (c) Unmanufactured per lb .	1s. 6d., Stemmed or partly stemmed factured into cigars—Unstemmed,	into tobacco or cigarettes—Unstemmed, or in strips, 2s.; if to be locally manu- 2s. 6d., Stemmed or partly stemmed or	764,358					
Manufactured , {		eight of tags, labels, and other attach-	220,762					
Cigars ,	ments, $3s$. $6d$. Including the weight of bands and r	ibbons, 7s. 6d	113,303					
Cigarettes ,, {	Including the weight of cards and m	outhpieces contained in inside packages,	40,116					
Snuff ,,	6	s. 6d.	2,152					
Trimmings, and and ad val. {	Artificial flowers, &c., 30%; Other 25%.	Artificial flowers, &c., 25°/o; Other 15°/o.	} 46,777					
Varnishes per gallon.	2s. 6d.	28.	19,696					
Vehicles, and parts thereof (see also 'Axles' and 'Bioyeles')	Bodies of Motor vehicles 35% and chassis 5%; Perambulators 30%; Other vehicles 35%; Parts 35%; Perambulator Parts 20% and 50%.	Bodies of Motor vehicles 30°/ ₂ , and ohassis, Free; Perambulators 25°/ ₆ ; Other vehicles 30°/ ₂ ; Parts 30°/ ₆ ; Perambulator Parts 15°/ ₆ and 25°/ ₆ .	68,513					
Watches and Clocks, including Parts	30% (Springs 5%.)	20°/ _o (Springs, Free).	54,880					
Wax, Paraffin per lb.	1 <i>d</i> .							
Wine per gallon {	Sparkling, 12s.; Still, in bottle, 8s; in bulk, 6s. (c). Unformented grape wine, 8s.; other, 3s. 6d. (f).							

⁽a) See note (a) on page 188.

(b) For the excise rates of duty payable in the Commonwealth, see the next Table, p. 189.

(c) Tobacco rendered unfit for consumption, and to be used for the manufacture of sheep wash, Free.

(d) Whichever rate returns the higher duty.

(e) If containing more than 35% of proof spirit, for each 1% of proof spirit over 35% up to and including 40%, 6d, per gallon additional; if containing more than 40% of proof spirit, 14s. per gallon.

(f) If containing not more than 25% of proof spirit.

No. 46.—RATES and AMOUNT of CUSTOMS DUTIES LEVIED on PRINCIPAL DUTIABLE ARTICLES IMPORTED during the Year 1908-continued.

•	RATE	s or Cus	roms Du	TY LEV	/IED I	DURING	THE	YEAR	1908	(u).	Gnoss	
PRINCIPAL DUTIABLE ARTICLES.		Ma			ods the the Ur		uce or Kingdom.	AMOUNT OF DUTIES COL - LECTED.				
IMPORT DUTIES-cont.					-~-							
Wood and Timber: Dressed {	Cut into sl Bent or c	ape for m	naking bo	oxes or id ral.;	doors	s, 2s. 6a er, 3s. p	l. per er 100	100 ft. sup. ft	sup.	face (b);	£ } 84,042	
Undressed $\left\{ ight.$	12 by 6 i 2½ ins. b by 2½ in 7 ft. 6 in	cory Free; New Zealand Pine, 6d. per 100 sup. ft.; Other, Of sizes by 6 ins. (or its equivalent) and over, 6d. per 100 sup. ft., Of sizes 7 by ins. but less than 12 by 6 ins., 2s. per 100 sup. ft., Of sizes less than 7 2½ ins., 2s. 6d. per 100 sup. ft. (Undressed timber in sizes less than ft. 6 ins. by 10 ins. by 2½ ins. for door stocks, 2s. per 100 sup. ft. from th May, 1908.)										
Wicker, Bamboo, Cane or Woodenwares	axe, scytl 15°; ad va each : O	thandles, 20° _c ad val. (Adze, te, scythe, and bentwood handles s _c , scythe, and bentwood handles s _c , s _c ad val.; Doors, 3s. 6d. to 7s. 6d, to 7s. 6d. to 7s. 6d. to 7s. 6d. to 7s. 6d. each; Other, various rates, but ostly 35° _c ad val.; (Part Free.)										
Yarn, wool ad ral.		10%,						5°/0.			1,328	
•	•				•					Gross. (c)	Net. (d).	
TOTAL AMOUNT OF	DUTY COL	LECTED O	N ALL A	RTICLE	es Imi	PORTED	:			£	£	
New South	Wales			•••					•••	8,575,343	3,451,639	
Victoria					•••		•••			2,366,820	2,290,448	
South Austr	alia, includi	ng Norther	n Territo	ry		•••		•••		818,628	813,437	
Western Au	stralia			•••	•••	•••	•••	•••		777,751	772,840	
Tasmania			·	•••			•••	•••	•••	319,014	316,080	
Queensland			•••		•••	•••	•••	•••	•••	1,229,709	1,225,459	
	To	TAL COMM	ONWEAU	TH	•••	•••	•••	•••	•••	9,087,263	8,869,903	

Note.—By Act No. 17 of 1906, preferential treatment was granted (from 1st October, 1906) to certain goods, the produce or manufacture of the British Colonies and Protectorates forming the South African Customs Union (viz., Cape Colony, Natal, Orange River Colony, Iransvaal, Swaziland, Basutoland, Bechuanaland Protectorate, and Southern and North-Western Rhodesia). The duties on such goods were, for the most part, 25% lower than the rates leviable under the general tariff.

(a) The 'Customs Tariff Act, 1908,' which was finally assented to on June 3rd, 1908, was introduced into the Commonwealth House of Representatives on August 8th, 1907, and came into operation immediately.

The original tariff proposals were subjected to various amendments during the passing of the Bill through the Commonwealth Parliament.

Provision is made in the Act for the preferential treatment of certain goods imported into the Commonwealth when the produce or manufacture of the United Kingdom—proyided that the goods are shipped in the United Kingdom for Australia and not transhipped, or, if transhipped, then only if it is proved that the goods have not, since they were shipped in the United Kingdom, been subjected to any process of manufacture.

(b) The term "super face" means the superficial measurement of those surfaces (except edges) of the timber actually dressed or partly dressed.

(c) Including drawbacks and refunds of duty—allowance having been made for Inter-State transfers under Section 93 of the Constitution Act of 1900.

EXPORT DUTIES.—In Queensland a Royalty of 5s. per ton was payable on Guano exported. There were no Export Duties levied in any other State of the Commonwealth.

No. 47.—RATES and AMOUNT of EXCISE DUTIES LEVIED on the under-mentioned ARTICLES during the Year 1908.

Artiĉles.		RATES OF EXCISE DUTY LEVIED DURING THE YEAR 1908.	AMOUNT COLLECTED (GROSS).
Excise Duties.			**
Agricultural Implements and Machinery :			£
Stripper Harvesters Strippers	rach	6/. 3/,)
Metal parts of Stripper Harvesters and	per lb.	<u>1</u> d.	
Stump Jump Ploughs; Disc Cultivators;	·	_	
Winnowers (Horse and other power); Combined Corn Sheller, Husker, and		10181	Ì
Bagger; Combined Corn Sheller and	ad val.	12½°/ _c .	
Husker; Drills (Fertilizer, Seed, Grain, and attachments thereto)			67
Other ploughs; Plough shares; Harrows; Chaffeutters and Horse Gear; Cultivators		100/	
(other than Disc); Scarifiers; Plough \ Mould Boards; Corn Shellers; and Corn	ad ral.	10°/ ₉ .	1
Huskers	į		
Exemptions.—Hand-worked Rakes and Ploughs combined; Hay Tedders; Maize Binders;			
Maize Planters; Mould Board Plates in the rough and not cut into shape; Potato Sorters:			
and Potato Raisers or Diggers.	İ		}
(Note.—The above duties on Agricultural Implements, &c. (imposed by Act No. 16 of 1906)			Ī
do not apply to goods manufactured under "fair and reasonable" conditions as to the			
remuneration of labour, &c.)	ļ		
Beer:	1		
Ale, Porter, and other Beer containing not less than $2^{\circ}l_{\circ}$ of proof spirit:			
Brewed from Barley, Malt, and Hops	per gall.	2d,	1
exclusively Other kinds	,,	3 <i>d</i> ,	558,698
Spirits: Amylic alcohol and fusel oil		12s. to 18th May, 1908, then 13s.)
	"		li
by a pot still or similar process at a	i		
strength not exceeding 40% over proof, matured by storage in wood for a period	per proof gall.	10s.	
of not less than two years, and certified by !	j	•]]
an officer to be pure Brandy Blended Wine Brandy, distilled from Grape	1		11
Wine, and containing not less than 25% of pure Grape Wine spirit (which has			
been separately distilled by a pot still or		12.	
similar process, at a strength not exceeding 40% over proof) the whole being	"	11#.	
matured by storage in wood for a period of not less than two years, and certified by an			
officer to be Brandy so blended and matured			
Whisky, distilled wholly from Barley Malt, by a pot still or similar process, at a			11
by a pot still or similar process, at a strength not exceeding 35% over proof, matured by storage in wood for a period of	,,	10 <i>a</i> .	
not less than two years, and certified by an		•	
officer to be pure Malt Whisky Blended Whisky, distilled partly from			
Barley Malt and partly from other grain.			198,341
containing not less than 25% of pure Barley Malt spirit (which has been			
separately distilled by a pot still or similar { process, at a strength not exceeding 35%	;,	12s.	.
over proof) the whole being matured by storage in wood for a period of not less	İ		
than two years, and certified by an officer			11
Rum, distilled from molasses by a pot still			11
or similar process, at a strength not		•-	11
exceeding 45% over proof, matured by storage in wood for a period of not less	"	12s.	
than two years, and certified by an officer to be pure Rum			
Gin. distilled from Barley Malt, Grain, or Grape Wine, and certified by an officer to		12),	
be pure gin	*1		
Spirit for industrial or scientific purposes Spirits for the manufacture, from Australian \(\)	11	13s.	11
products exclusively, of scents and toilet }	per gall.	10s.	
Spirits for fortifying Australian wine or for \	per proof	6d.	
$\begin{array}{cccccccccccccccccccccccccccccccccccc$	gall.	Free.	
All other spirits	per proof	18s.	
Gaineh (gall. per lb. {	If made from materials grown in the	24,887
Staren	tr.,)	Commonwealth, free; otherwise, 1d.	J,

No. 47.—RATES and AMOUNT of EXCISE DUTIES LEVIED on the under-mentioned ARTICLES during the Year 1908—continued.

	A	RTIOLES								e Dut Year	Y LEVIED 1908.	C	Amount ollected (Gross).
Golden Syrup, Saccharin and	1911 and 1912 shall be respectively 3rds and 3rd of the above rate.										<u></u>	£ 791,149	
Tobacco, Manufa Cigars, machin hand m Cigarettes, inc. portion of ca Machine Hand ma	ctured: e made ade uding the ch cigarete made de etured:	 weight	of the))))))))))				9d 3d 3s 2s, 9 2s	i, o. od. o.		} } }	5,891 219,428 61 415,528
	L AMOUN New South Victoria South Aust Vestern Au Tasmania Queensland	Wales	cludir	•••	ern Terri		•••				### S20,788 657,750 182,010 167,634 80,036 305,832		Met. (o) £ 819,036 657,627 181,762 167,634 79,899 305,805 2,211,763

⁽a) By Act No. 3 of 1903, which came into force on July 30th, 1903, rebates of excise duty on Sugar were abolished, but by Acts Nos. 4 of 1903 and 23 of 1905 bounties were given in lieu thereof. For rates of such bounties, see the next Table.

(b) Including drawbacks and refunds of duty—allowance having been made for Inter-State transfers under Section 93 of the Constitution Act of 1900.

(c) Excluding drawbacks and refunds of duty.

payable on the under-mentioned ARTICLES PRODUCED in the COMMONWEALTH of AUSTRALIA. No. 48.—RATES of BOUNTIES

[Revised and corrected up to the end of 1909.]

	Arz	rioles	0и и	HIOH	Воинт	Y 18	PAID.			RATES OF BOUNTY,	DATE OF EXPIRATION OF BOUNTY.
Sugar:	Jnder	Aors	Nos.	4 or	1903 A	ND 23	OF 19	05.			
Cane			•••			***	•••	•••	•••	(4s, per ton to January 1st, 1907, then 6s. to January 1st, 1913 (a) calculated on cane giving 10%, of sugar, and increased or reduced proportionately according to any variation from this standard.	January 1st, 1913.
Beet	•••	•••	٠.	•••	•••					40s. per fon to January 1st, 1907, then 60s. to January 1st, 1918 (a) on the sugar- giving contents of the beet.	
sug due bec of	gar-ear ction o en emp twelv	ne or b of which ployed	eet wi ch sug after aths i	thin t ar-can Februs mmedi	are pay ne Com e or bec ry 28th ately 1	monw t whit 1, 190	ealth e labo s. or f	in the ur only or a n	pro- y has eriod		

⁽a) Provided that the rates payable on all cane or beet delivered during the years 1911 and 1912 shall be respectively 3rds and 3rd of the above rates.

No. 48.—RATES of BOUNTIES payable on the under-mentioned ARTICLES PRODUCED in the COMMONWEALTH of AUSTRALIA—continued.

Articles	ON WHI	on Boun	ry is I	PAID.			RATES OF BOUNTY. DATE OF EXPIRATION OF BOUNTY.
. Uni	ER ACT	No. 12 of	1907.				
Cotton, ginned							June 30th, 1915.
Fibres—							1 11 .
New Zealand Flax			•••	•••			} 10% on Market Value June 30th, 1917.
Flax and Hemp	•••		•••	•••	•••	•••	June 30th, 1912.
Jute	•••			•••	•••	•••	20°/0 ,, June 30th, 1912.
Sisal Hemp			138	•••	. •••	•••	June 30th, 1917.
Sisal Hemp Oil materials supplied	d to an c	oil factory	for the	man	ufactur	e of	
oil— Cottonseed							} 10°/ ₆ ,, ,,
Cottonseed Linseed (Flax seed		•••	•••	•••	•••	•••	June 30th, 1915.
Rice, uncleaned	., ·	•••	•••	•••	•••	•••	June 30th, 1912.
Rubber	•••		•••	•••	•••	•••	20s. per ton. June 30th, 1912.
Coffee, Raw			•••	•••	•••	•••	10% on Market Value June 30th, 1922.
Tobacco leaf for the	manufa		imana	himh			1d. per lb. June 30th, 1915.
prescribed quality	5 manuar	scoure or c	agars,	mgn	grade, e)ı ıı	} 2d. , June 30th, 1912.
Fish—Preserved as r	resorihed	i	•••	•••	•••	•••) '
Fruits—	resorracy	• •••	•••	•••	•••	•••	½d. " June 30th, 1912.
Dates (dried) Dried (except curr Combed wool or tops			r cand	ied, a:	nd expo	rted	1d. June 30th, 1922. June 30th, 1922. June 30th, 1912. (1½d. per lb. (for three years commencing January 1st 1909), 1d. per lb. during each of the years 1912 and
Uni Pig iron made from		No. 26 o	1908.				[1913.
Puddled bar iron mo Steel made from Au Galvanized sheet or- not) made from A	de from stralian p plate iro	Australian oig iron on or steel	•	 her co		•••	June 30th, 1914.
Wire netting, not be tralian ore or fro dom Wire made from Au Iron and steel tubes than six inches in iron or steel	ing prison wire n stralian o or pipes ternal dis	n made, an nanufactur ore (except riv	d being ed in t	mad he U	e from . nited K	Aus- ing- ore	value to be taken to be the same as the value of imported goods of the like kind and quality as ascertained for the purposes of Customs duties] June 30th, 1912.

No. 49.—QUANTITY and VALUE of GOLD received at the SYDNEY, MELBOURNE, and PERTH BRANCHES of the ROYAL MINT, distinguishing the COUNTRIES of PRODUCTION, together with the VALUE of GOLD COIN and BULLION ISSUED therefrom, during the Year 1908.

[Compiled from the 39th Annual Report of the Deputy-Master and Comptroller of the Royal Mint, 1908.]

			Sydney.	Melbourne.	Perth.
Gold Received: Production of— Western Australia South Australia Victoria New South Wales Queensland Tasmania Dominion of New Z Other Countries Light gold coin	 ••••	Ozs.	742 3,102 212 166,748 336,010 2,287 139,296 3,147 36,926	20,255 9,360 736,875 4,658 91 10,297 90,411 10,011 49,163	1,588,958 ————————————————————————————————————
TOTAL	 • •••	{ Ozs.	688,530 2,543,792	931,121 3,644,643	1,535,281 5,409,672
GOLD COIN AND BULL Sovereigns Half-sovereigns Bullion	 •••	E OF: & &	2,017,000 269,000 214,266 2,580,266	3,080,148 202,517 363,914 3,646,579	4,875,617 12,334 521,632 5,409,583

Note,—Gold coins only are struck at the Australian Mints; at Sydney and Melbourne, however, silver and bronze coins are issued, but are struck in London.

No. 50.—AVERAGE AMOUNT of the LIABILITIES and ASSETS of BANKS of ISSUE in the COMMON-WEALTH for the QUARTER ended 30th June in each of the Years 1906, 1907, and 1908.

		Quà	RTERS ENDED 30th Ju	NE.
		1906.	1907.	1908.
•			LIABILITIES.	
Notes in Circulation, not bearing Interest (a) Bills " Balances due to other Banks "		£ 3,244,256 568,670 577,094	£ 8,563,181 801,878 414,460	£ 3,536,227 707,903 796,447
Deposits: Not bearing Interest Bearing Interest	:::	41,036,116 65,479,150	46,781,234 65,916,785	46,015,448 67,678,940
TOTAL DEPOSITS		106,515,266	112,697,969	113,694,388
TOTAL AMOUNT OF LIABILITIES		110,905,286	117,507,488	118,734,965
	-		Assetš.	
Coin	::: ::: :::	£ 22,681,442 5,160,875 802,225 1,284,921 87,889,121	£ 28,711,428 { 5,028,379 840,217 1,170,276 94,990,435 {	£ 23,678,293 1,355,267 4,938,212 1,692,402 1,131,612 3,464,715 97,389,304
TOTAL AMOUNT OF ASSETS		117,768,584	125,740,735	133,537,805

Note.—For details for each State of the Commonwealth for the Quarter ended 30th June, 1908, see the next Table.

(a) In Queensland the place of Bank Notes is taken by Treasury Notes, which are excluded from the particulars given in the above Table. The amount of Treasury Notes outstanding in Queensland at 30th June, 1906, 1907, and 1908, was as follows:—

						Queensland Treas	Queensland Treasury Notes outstanding on 30th Jun				
		_				1906.	1007.	1908.			
In hands o	f Banks f Public	::	::	::	::	£ 664,551 630,025	£ 769,932 720,937	£ 812,773 718,209			
	TOTAL		٠.			1.204,576	1,490,869	1,530.982			

No. 51.—Average Amount of the Liabilities and Assets of Banks of Issue in the several States of the Commonwealth for the Quarter ended 30th June, 1908.

	New South Wales.	Victoria.	South Australia.	Western Australia.	Tasmania.	Queensland.	TOTAL COMMON WEALTH.
			j	Liabilitie	8.		
	£	£	£	£	£	£	£ .
Notes in circulation, not bearing \\ Interest(a)	1,713,314	858,761	488,570	310,226	165,356	(a)	(a)3,536,227
Bills in circulation, not bearing	283,573	202,099	11,051	23,904	29,080	158,246	707,903
Balances due to other Banks	357,316	165,678	48,651	127,241	_	97,561	796,447
Deposits: Not bearing Interest Bearing Interest	18,847,680 24,769,304	18,274,150 24,264,572	3,502,187 5,142,159	2,913,527 1,981,112	1,680,373 1,991,268	5,797,581, 9,580,525	46,015,448 67,678,940
Total Deposits	43,616,984	37,538,722	8,644,346	4,894,639	3,671,641	15,328,056	113,694,388
TOTAL AMOUNT OF LIABILITIES	45,971,187	38,765,260	9,192,618	5,356,010	3,866,027	15,583,868	118,734,965
				Assets.			
Coin	£ 9,617,962 190,432 1;783,695 348,615 487,604 2,547,624 35,401,265	£ 7,804,827 422,614 1,808,250 801,939 255,973 157,965 38,096,814 48,348,883	£ 1,811,681 9,867 354,747 95,047 114,318 121,002 5,684,573 8,190,685	£ 1,873,258 579,782 195,052 45,478 65,233 140,252 5,440,749 8,389,804	£ 739,874 116 97,723 11,071 51,425 215,800 2,792,487 3,907,946	£ 2,231,241 150,956 698,745 890,852 157,059 272,071 14,978,466	23,578,298 1,358,267 4,938,212: 1,692,402 1,131,612 3,454,715 97,389,304

(a) See note (a) to the preceding Table.

No. 52.—STATISTICS of SAVINGS BANKS in the COMMONWEALTH for the Years 1905-6, 1906-7, and 1907-8.

						Амо	UNT.	
Years.			NUMBER OF BRANCHES AND AGENCIES.	Number Of Depositors.	Deposited.	Withdrawn.	Interest Allotted for the Year.	Standing to Credit of Depositors at End of Year, including Interest credited.
					£	£	£	£
1905-6		•••	1,587	1,185,608	21-474,747	19,908,511	1,096,518	38,286,219
1906-7	••	•••	1,628	1,258,689	24,130,115	21,474,804	1,181,841	42,098,289
1907-8		•••	(a) 1,717	1,333,909	28,595,056	25,780,768	1,234,712	46,147,289

Notes.—The figures included for New South Wales are for the calendar years 1905, 1906, and 1907; for Tasmania the Statistics for Joint Stock Banks are for financial years ended the last day of February, whilst those for the Government Savings Bank are for the year ended 31st December, 1905, and the twelve months ended 30th June, 1907, and 1905, respectively; whilst for the other States the returns are for the twelve months ended 30th June, 1906, 1907, and 1908, respectively.

For details for cach State of the Commonwealth for the Year 1907-8, see the next Table.

(a) Exclusive of 70 School Penny Savings Banks in Western Australia, the particulars for which are, however, included in the Returns.

No. 53.—Statistics of Savings Banks in the Several States of the Commonwealth during the Year 1907-8.

	New South Wales.	Victoria.	South Australia,	Western Australia.	Tasmania.	Queensland.	Total Common- Wealth.
Number of Branches and Agencies Number of Depositors	635 421,928	389 511,581	216 172,278	(a) 137 72.178	137 55,620	203	(a) 1,717 1,333,909
Amount: Deposited £ Withdrawn £ Interest allotted for the year Standing to credit of Depositors at end of year, including Interest credited £	10,093,531 8,866,555 482,649 17,580,157	9,999,045 9,695,911 332,952 13,428,676	3,204,265 2,868,405 163,429 5,820,161	2,023,556 1,848,742 77,514 2,885,463	850,212 825,821 48,504 1,560,951	2,424,447 2,175,334 129,664 4,921,881	28,595,056 25,780,768 1,234,712 46,147,289

Note.—See the notes to the preceding Table.
(a) See note (a) to preceding Table.

No. 54.—NUMBER of POST OFFICES on 31st December, 1906, 1907, and 1908, and AMOUNT of POSTAL REVENUE and EXPENDITURE in the COMMONWEALTH in each of those Years.

			Number of		POSTAL 1	REVENUE.		Postal
YEAT	RS.		POST OFFICES ON S1st DECEMBER.	Postal Branch.	Telegraph Branch.	Telephone Branch.	Тотаь,	Expenditure, (b)
			i i	£	£	£	£	£
1906	•••	•••	5,256	2,026,880	590,369	368,498	2,985,747	2,770,746
1907	•••	•••	5,322	2,181,427	642,878	394,685	3,218,485	8,116,298
1909 (a)	•••		5,482	2,239,377	651,124	411,164	8,301,665	3,358,501

Note .- For details for each State for the year 1908, see the next Table.

(a) Excluding Receiving Offices.
(b) Details of the Expenditure on account of the various Branches are not available.
(c) The particulars for Postal Revenue and Expenditure are for the Year ended 30th June 1908.

No. 55.—Number of Post Offices on 31st December, 1908, and Amount of Postal Revenue and Expenditure in the several States of the Commonwealth during the Year ended 30th June 1908.

_	Number of Post Offices			REVENUE. Oth June 1908).		POSTAL EXPENDITURE.
STATES.	ОХ 31st Deolmber, 1908. (a)	Postal Branch.	Telegraph Branch,	Telephone Branch.	Total.	(b) (Year ended 30th June 1908).
	1	£	£	£	£	£
New South Wales	1,966	910,405	206,685	161,016	1,278,106	1,175,276
Victoria	1,683	568,307	143,627	122,434	834,368	862,569
South Australia	686	207,381	96,864	34,386	838,631	315,416
Western Australia	320	157,561	76,158	32,791	266,510	332,550
Tasmania,	378	99,365	19,988	14,030	133,383	142,251
Queensland	499	296,358	107,802	46,507	450,667	530,439
Total Commonwealth	5,482	2.239,877	651,124	411,164	3,301,665	3,358,501

No. 56.—Number of Letters, Postcards, &c., Dealt with in the several States of the Commonwealth in each of the Years 1905, 1907, and 1908.

	2		Corri	SPONDENCE	DEALT WIT	H IN		
	New South Wales.	Victoria.	South Australia.	Western Australia.	Tasmania.	Queensland.	TOTAL COMMON- WEALTH.	TOTAL COMMON- WEALTH (excluding Inter-State Excess). (a)
	,		· · · · · · · · · · · · · · · · · · ·	19	006.			
Letters and Post- cards } Newspapers Packets	No. 127,683,844 47,144,094 24,038,946 1,162,185	No. 116,459,106 29,610,839 16,266,829 310,822	No. 29,357,065 8,744,619 2,972,699 167,081	No. 24,829,601 9,941,153 4,321,116 157,801	No. 14,552,664 10,194,856 3,528,973 76,587	No. 31,462,676 17,612,881 10,231,159 464,870	No. 344,344,956 123,248,442 61,359,122 2,538,796	No. 817,118,883 103,838,931 54,633,499 2,283,998
				19	07.			
Letters and Post- } cards } Newspapers Paokets Parcels	No. (o) 197,228,658 48,340,646 85,816,853 1,374,701	No. 122,508,040 30,959,631 16,883,278 656,017	No. 28,864,423 7,712,745 (b)6,700,227 160,817	No. 24,653,145 9,419,254 4,459,314 172,989	No. 14,910,930 10,707,834 3,803,869 78,185	No. 86,005,756 19,213,662 11,806,190 505,864	No. 368,670,952 126,858,822 79,469,231 2,848,078	No. 832,300,813 106,186,676 71,714,455 2,553,912
				19	08.			
Letters and Post- } cards ' Newspapers Packets Parcels	No. 149,653,832 50,461,252 36,918,822 1,411,489	No. 128,985,872 31,889,738 17,545,773 562,822	No. 27,131,666 7,842,768 8,543,942 172,340	No. 25,614,875 9,505,079 4,696,705 187,649	No. 15,322,528 12,113,052 4,168,100 84,051	No. 40,363,182 20,445,126 12,152,373 567,207	. No. 387,071,455 132,257,015 84,025,715 2,985,558	No. 354,717,974 110,574,442 75,755,701 2,680,387

⁽a) In the figures given in this column allowan e is and for the fact that in the aggregate obtained by adding together the results for the several States, inter-State mail ratter is included twice, being counted both in the despatching and in the receiving State.

(b) Packets posted in the G.P.O. were not included in previous years,

(c) The method of counting correspondence in New South Wales was altered in 1907.

ί.

⁽a) Excluding Receiving Offices.(b) Details of the Expenditure on account of the various Branches are not available.

COMMONWEALTH OF AUSTRALIA.

No. 57.—Telegraph and Telephone Statistics of the Commonwealth for each of the Years 1906, 1907, and 1908.

				Number	LENGTH OF TELEPHONE WIRE (DISTINCT FROM		IGTH EGRAPH,	Tell	GRAMS.	CABLEGRAMS
	Yелі	rs.		OF TELEGRAPH STATIONS.	TELEGRAPH AND RAILWAY TELEPHONE WIRE) ON 31st DECEMBER.	Line.	Wire.	Inland (counted once).	Inter-State, Received and Despatched.	RECEIVED AND DESPATCHED.
					Miles,	Miles.	Miles.	No.	No.	No.
1906		•••		2,920	78,638	42,575	131,939	7,878.782	4,588,814	415,944
1907	•••	•••		3,208	119,052	43,384	85,173	8,410,932	4,912,816	450,662
1908	•••		•••	3,411	145,572	44,554	94,025	8,735,719	5,090,151	459,190

Note.—For details for each State of the Commonwealth for the year 1908, see the next Table.

(a) Exclusive of railway and telephone wire in New South Wales in 1907 and 1908—included in 1906.

No. 58.—TELEGRAPH and TELEPHONE STATISTICS of the SEVERAL STATES of the COMMONWEALTH for the Year 1908.

	Number	LENGTH OF TELEPHONE WIRE (DISTINGT FROM		GTH EGRAPH.	Teu	EGRAMS,	Cablegrams Received
STATES.	OF TELEGRAPH STATIONS	TELEGRAPH AND RAILWAY TELEPHONE WIRE) ON S1st DECEMBER.		Wire.	Inland (counted once),	Inter-State, Received and Despatched.	AND DESPATCHED.
New South Wales Victoria South Australia Western Australia Tasmania Queensland	1,290 710 332 245 237 597	.Wiles. 59,694 48,558 8,775 11,263 2,225 15,062	Miles. 16,338 4,027 5,332 6,406 2,040 10,411	Miles, 34,061 10,961 12,946 10,968 3,181 21,908	No. 3,065,697 1,829,807 884,642 1,288,441 252,148 1,514,989	No. 1,506,187 1,489,218 624,158 548,575 271,601 700,462	No. 212,504 150,208 32,288 28,500 12,744 18,946
Total Commonwealth	3,411	145,572	44,554	94,025	8,785,719	5,090,151	453,190

No. 59.—Number and Amount of Money Orders and Postal Notes Issued and Paid in the Commonwealth in each of the Years 1906, 1907, and 1908.

						Money	Orders.			POSTAL	Notes.	
	Y	ears.			Issi	aed.	Pa	id.	Issi	ued.	Pa	id.
					Number.	Amount.	Number.	Amount.	Number.	Amount.	Number.	Amount.
1906			•••		1,329,115	£ 5,058,827	1,818,111	ል 8,033,618	5,478,178	£ 2,076,802	5,478,708	£ 2,077,610
1907	•••	•••	•••	.,,	1,387,959	5,583,525	1,878,991	5,507,716	6,059,988	2,271,834	6,052,848	2,271,977
1908	•••	•••	•••		1,437,195	5,733,328	1,402,111	5,724,962	6,321,156	2,391,671	6,321,156	2,391,671

Note .- For details for each State of the Commonwealth for the year 1908, see the next Table.

No. 60.—Number and Amount of Money Orders and Postal Notes Issued and Paid in the Several States of the Commonwealth during the Year 1908.

		Money	Orders.		Postal Notes.			
States,	Issu	ied.	Paid.		Issued,		Paid.	
	Number.	Amount.	Number.	Amount.	Number.	Amount.	Number.	Amount.
New South Wales	638,648 236,520 82,334 200,892 84,461 194,340	2,599,265 975,442 298,144 900,875 267,884 751,718	643,009 318,365 81,115 136,595 66,597 156,490	£ 2,646,050 1,811,557 813,548 625,181 214,953 613,673 5,724,963	2,480,025 2,074,707 456,083 420,994 278,696 610,651 6,821,156	£ 931,124 764,919 160,061 197,626 102,661 235,280 2,891,671	2,507,381 2,091,119 421,783 349,877 454,411 496,585 6,321,156	28.320 797,901 159,660 157,853 154,130 193,807

G 2

No. 61.—NUMBER of PERSONS in RECEIPT of OLD AGE PENSIONS in NEW SOUTH WALES and VICTORIA on 30th June, of each of the Years 1906, 1907, and 1908, together with the AMOUNT PAID to OLD AGE PENSIONERS during each of those Years.

[Compiled from the "Official Year Book" of the Commonwealth of Australia, 1901-8].

	RS ENDE		Number of Person Pensions at e		AMOUNT PAID TO OI	LD AGE PENSIONERS.
30т	H JUNE.		NEW SOUTH WALES.	VICTORIA.	NEW SOUTH WALES.	Viotoria.
					£	£
1906	•••	•••	21,402	10,990	489,095	189,127
1907			21,465	10,732	494,227	187,793
1908	• •••		21,685	11,288	503,030	233,573

Notes.—The system of Old Age Pensions came into operation in Victoria on January 18th, 1901, and in New South Wales on August 1st, 1901. A pension system also came into operation in Queensland on 1st July, 1908.

An Act, however, has been passed by the Commonwealth Parliament to provide for the payment of invalid and old age pensions within the Commonwealth with effect from 1st July, 1909. The age qualification for old age pension is fixed at 65 years, or in the event of permanent incapacitation for work, at 60 years. In the case of an invalid pension the applicant must be above 16 years of age and permanently incapacitated for work by reason of accident or by reason of being an invalid.

an invalid.

The amount of pension payable is to be determined by the [Commission &c. appointed under the Act, but must not exceed 10s, per week in any case nor be at such a rate as to make the pensioner's income inclusive of pension exceed 20s.

No. 62.—STATISTICS of GOVERNMENT RAILWAYS in the COMMONWEALTH for each of the Years ended 30th June, 1906, 1907, and 1908.

							1	Gov	ERNMENT RAILW	AYS.
								1906.	1907.	1908.
								Ye	ears ended 30th Ju	ine.
Length of Line oper	for T	raffic or	a 30th	June	•••	•••	Miles.	. 13,887	14,190	14,658
Average Longth of	line w	orked d	uring	the Ye		•••		18,838	14,066	14,410
Passengers carried (•••	•••	No.	185,199,022	146,517,706	160,041,21
Goods and Live Stoo	k cerri	led (a)	•••	,	•••	***	Tons.	17,830,524	19,586,868	21,137,21
Train Miles vun	•••	•••	***	•••	•••	•••	Miles.	35,748,541	88,638,437	41,225,57
GROSS REVENUE:							Ì		~~~~~~~~~~~~~~~~~~~~~~~~~~~~~~~~~~~~~~	
A 11							£	4.845,848	5,294,844	5,592,570
Goods (including	. Time !	C-14B	***	•••	•••	•••	Ē	7,724,396	8,388,948	8,461,37
Miscollaneous		SKUK)	•••	***	•••	•••	Ē.	239,048	258,870	249,68
MIBOUIDIAMOUD	***	•••	•••	***	***	•••	~ }.	200,010	200,010	210,00
T	'OTAL	Gross '	Reve	NUE	•••	•••	æ·	12,808,787	13,936,662	14,303,63
					•	,	,			AND THE COMPANY
Working Expense	19:							1 010 010	0.000.100	
Maintenance	. •••	. :::	***		•••	***	£	1,958,216	2,082,167	2,202,66
Locomotive, Carr	iago ai	nd Wag	gon U	narges	•••	•••	£	3,204,166	8,850,968	3,633,68
Traffic Expenses	***	•••	•••	***	•••	•••	£	1,947,269	2,034,975	2,162,79
Other Charges	•••	•••	***	•••	••	•••	£	430,884	500,269	398,648
т	OTAL	Worki	ng Ex	PENSE	ß	•••	£	7,540,585	7,968,374	8,397,73
•							J:			
NET EARNINGS		•••	•••				£	5,268,252	5,968,298	5,905,902
Interest payable on	Expend	liture f	rom L	oans or	Cons	rnc.	Ĩ.	4,388,790	4,991,012	5,098,17
tion and Equipme	nt.						_	4,404,,000	1,000,000	0,000,01
Net Profit (+) or Expenses and Inte	Loss (-	-) after	r Pay	ment o	f Wor	king	Æ	+ 379,462	+ 977,276	+ 807,72
Percentage of Net P						Cost	Der cout	+ 2.28	+ 0.31	+ 0.28
of Construction as				- <i>)</i>	.tefit seet	Q030 A	. or tene,	-T- 4 -01	7 7 7 7	7.00
Per Train mile r	ın	•••	•••					7s. 1.99d.	7s. 2·57d.	6r. 11·27d
Per Average mile		ed	***	•••	•••	•••	£	926	991	99
WORKING EXPENSE	8;		•••	•••	•••					1
Per Train mile r		•••		•••			1	4s. 2.62d.	4s. 1.59d.	4:. 0:39d
Per Average mil			•••	•••	•••	•••	£	545	864	58
NET EARNINGS:			•••	•••	•••	•••	•** !	4.00		J
Per Train mile r	un		•••	•••	•••		1	2s. 11.37d.	3s. 1.07d.	24. 19:384
Per Average mil	work		•••	***	•••	***	£	381	424	410
Percentage on Co	et of C	onstru	ation =	nd Eo	uinmor	ıt 1	Per cent.	3.50	4.36	4.2
ROLLING STOCK:						••• •			• • •	l **
Locomotives						•••	No.	3.249	2,234	2.28
Passenger Vehic	es	•••	•••	•••	•••			3,206	3,269	3,38
All other Vehicle		,				•••	"	46,001	46,525	
COST OF CONSTRUC		NO E	TTWW	···	•••	•••	"	Anlong	₹0,040	48,29
Total up to 30th							æ	184,971,882	106,744,988	139,510,90
	o und	•••	•••	•••	•••	•••	ž.	9,719		
Per Mile	***	***	***	***	***	***	€ }	2,119	9,687	9,51

Note.—For details for each State of the Commonwealth for the Year ended 30th June, 1908, see the next Table.

(a) Exclusive of Live Stock for Tasmania and Queensland.

No. 63.—STATISTICS of GOVERNMENT RAILWAYS in the SEVERAL STATES of the COMMONWEALTH for the Year ended 30th June, 1908.

			Gove	RNMENT RA	ILWAYS.		
	New South Wales.	Victoria.	South Australia.	Western Australia.	Tasmania.	Queonsland.	TOTAL COMMON- WEALTH.
Length of Line open for Traffic on 30th June, 1808 Miles	3,472	3,396	2,025	1,943	403	3,359	14,658
Average Length of Line worked during the Year	3,469	3,396	2,006	1,830	470	3,239	14,410
Passengers carried (Passenger Journeys) No.	47,487,030	74,907,425	12,842,310	12,945,581	1,439,095	10,419,794	160,041,21
Goods and Live Stock carried Tons	10,175,389	3,764,861	2,259,509	2,058,741	(a) 465,186	(a) 2,423,529	(a) 21,137,215
Train Miles run Miles	14,251,052	10,383,408	5,041,128	3,964,230	1,028,030	6,557,723	41,225,571
GROSS REVENUE: Coaching £	1,850,061	1,935,261	516,086	483,090	137,124	671,939	5,592,570
Goods (including Live Stock) £	3,043,444	1,868,441	1,193,330	973,741	131,933	1,250,489	8,461,378
Miscellaneous £	50,629	69,666	47,305	45,085	8,549	28,453	240,687
Total Gross Revenue £	4,944,134	3,873,368	1,755,721	1,501,925	277,606	1,950,881	14,303,635
WORKING EXPENSES: Maintenance	621,885	648,539	320,379	226,567	62,074	323,169	2,202,663
Locemotive, Carriage, and Waggon	1,249,569	950,467	445,622	484,586	80,662	416,726	3,633,632
Trafile Expenses £	741,576	612,719	108,420	269,890	49,697	290,488	2,162,790
Other Charges £	101,809	218,244	19,169	26,689	0,384	23,353	398,648
TOTAL WORKING EXPENSES £	2,714,839	2,436,019	093,680	1.007,732	201,817	1,053,786	8,397,733
NET EARNINGS	3,229,295	1,437,349	772,131	491,193	75,780	897,145	5,905,902
Interest payable on Expenditure from Loans on Construction and Equip-	1,619.361	1,483,807	641,882	312,727	149,106	931,791	5,098,177
Net Profit (+) or Loss (-) after Pay- ment of Working Expenses and Interest on Loan Expenditure	+ 679,931	- 46,458	+ 230.749	+ 151,460	- 73,317	- 31,616	+ 807,725
Percentage of Net Profit (+) or Loss (-) on Capital Cost of Construction and Equipment	+ 1'27	- 0.11	+ 1.23	+ 1'41	- 1.81	- 0.12	+ 0.28
GROSS REVENUE: Per Train mile run	8s,11°28d.	7s, 6°53d,	0s, 11.20d.	7s. 6'03d,	5s. 4'81d.	5s, 11'40d,	0s. 11°27d.
Per Average mile worked £	1,425	1,141	875	821	691	602	903
Working Expenses: Por Train mile run	3s. 0'72d.	4z, 8°31d.	3s. 10°83d.	5s. 1'01d.	3s. 11°12d.	34. 2'50d.	4s, 0°69d.
Per Average mile worked £	783	• 717	490	551	420	325	583
NRT EARNINGS: Per Train mile run	3s, 1'5id,	2s, 9°22d,	39, 0'704.	24, 5'824.	1s. 5'00d.	24. 8*834.	2s. 10°38d.
Per Average mile worked £	643	423	385	270	101	277	410
Percentage on Cost of Construction Per Cent.	4.88	2.43	5'28	4.60	1.01	3'07	4*23
ROLLING STOCK; Locomotives No.	000	488	337	817	78	308	2,981
Passenger Vehicles "	830	1,230	340	913	181	408	3,388
All other Vehicles	15,966	11,270	6,670	0,614	1,503	8,210	48,201
COST OF CONSTRUCTION AND EQUIPMENT:	45,683,481	41,028,567	14,612,699	10,732,941	3,977,011	22,575,603	139,510,005
Total to 30th June, 1908 £							

⁽a) Exclusive of Live Stock for Tasmania and Queensland.

No. 64.—STATISTICS of PRIVATE RAILWAYS in each of the Years 1906, 1907, and 1908. [Compiled from the Returns issued by the several States of the Commonwealth.]

				Parv	ATE RAIL	WAYS.			
-	New	SOUTH W	'ales.	WESTE	RN AUSTR	ALIA. (a)		Tasmania	•
	1908.	1907.	1908.	1906.	1907.	1908.	1906.	1907.	1908.
Length of Line open for traffic at end of year	s 81	81	81	743	785	798	158	158	158
Passengers carried No.	70,549	(c) 227,420	80,010	122,785	55,864	66,231	58,007	66,785	68,006
Goods carried Ton	666,831	957,870	899,971	992,109	724,368	1,180,699	175,368	208,632	201,199
Live Stock carried No.	311,334	442,468	336,007	145,375	135,539	192,012	2	otavailabl	e.
Train miles run	151,705	221,462	192,313	710,935	783,773	1,005,396	170,597	207,187	199,092
RECEIPTS:		i							
Passenger Traffic £	1			,	35,846	37,288	18,413	22.241	,
Goods, Minerals, Live Stock, and Parcels	Inform:	i ation not a	ailable.	95,468	57,973	60,945	70,995	73,653	91,197
Other Receipts £	1			{	3,436	6,985	3,258	3,306	J
Total Receipts £	139,095	182,586	165,974	95,468	97,255	105,218	92,666	99,200	91,197
WORKING EXPENSES:									
Maintenance £	,				40.864	57,379	19.288	18,144	,
Locomotive Carriage Wag- gon, and Traffic Charges	Inform	ation not a	ailable.	80,559	59,472	75,998	25,132	33,321	> 53,657
General Charges £				(3,074	5,524	3,023	2,750	}
TOTAL WORKING EX- } £	48,300	80,617	67,510	80,559	(6)135,930	(6)170,364	47,443	54,215	53,657
NET EARNINGS £	90,795	101,939	98,464	14,909	-33,675	-65,146	45,223	44,985	37,540
ROLLING STOCK:		1							
Locomotives No	. 20	20	20	49	41	59	21	19	20
Carriages and Waggons, &c. "	653	726	650	1,250	1,225	1,424	339	320	340
TOTAL COST OF CONSTRUC- TION AND EQUIPMENT	569,141	503,884	573,737	2,499,879	2,525,059	2,427,761	1,126,909	1,127,143	1,132,520

Notes:—The particulars for New South Wales relate to the Deniliquin-Moama, Silverton and Warwick Farm Lines. There are, in addition, several other private lines in the State for which full particulars are not available.

The particulars for Tannana relate to the Emu Bay, Mount Lyell, and North Mount Lyell lines only, full details of the Magnet Baltway (10 miles in length) not being available.

There were also private railways in the other States of the Commonwealth, but full details are not available.

(a) The particulars given above for Western Australia relating to trailic, receipts and expenses for 1806 are incomplete, the information not having been supplied by some of the companies.

(b) Inclusive of £22520 in 1907 and £31,653 in 1903 for two Kalilways for which particulars under the various headings were not given.

(c) There was a large increase in the number of passengers carried on the Deniliquin-Moama railway in 1907.

No. 65.—STATISTICS of STATE TRAMWAYS in NEW SOUTH WALES for each of the Years ended 30th June, 1906, 1907, and 1908.

[Compiled from the Report of New South Wales Chief Commissioner for Railways and Tramways.]

				Sī	TATE TRAMWAY	's.		
Years e 30th J		Length of Line open for Traffic at end of Year.	Passengers carried (Pas- senger Fares collected).	Tram Miles run.	Total Receipts.	Total Working Expenses.	Net Profit.	Capital expended on Lines open for Traffic.
1906	•••	Miles. 126	No. 145,262,779	Miles. 16,309,097	£ 851,483	£ 665,083	£ 186,400	£ 3,669,096
:1907	•••	129	155,017,982	16,620,434	908,701	727,947	180,754	3,669,524
1908	•••	133	172,020,932	17,521,410	1,011,994	809,065	202,929	(a)3,732,991
	·				<u> </u>	<u> </u>		<u></u>

(a) Inclusive of £44,770 paid from the Consolidated Revenue on which no interest is payable.

COMMONWEALTH OF AUSTRALIA.

No. 66.—EXTENT of CROWN LANDS ALIENATED by GRANT or SALE, and AMOUNT REALIZED therefrom in each of the Years 1906, 1907, and 1908, together with the TOTAL EXTENT ALIENATED, in PROCESS of ALIENATION, and REMAINING UNALIENATED at the end of each of those Years.

(Compiled from the Returns issued by the several States of the Commonwealth.)

			Extent	ALIENATED THE YEAR.	DURING		Total 1	EXTENT AT END	of Year.			
	EARS.		Granted without Sale.	Sold.	Total.	AMOUNT REALIZED.	Alienated.	In process of alienation by deferred Payments.	Unalicnated.			
1					Ne	w South Wa	LES. (a)					
1906	•••	•••	_lcres. 1,547	Acres. (b) 680,946	Acres. (b) 682,493	£ (c) 1,098,581	Acres. 32,486,086	Aores. 17,484,249	Acres. 148,664,545			
1907		•••	1.185	801,736	802,921	1,153,938	33,921,508	16,565.225	148,148,147			
1908	•••	•••	1,575	852,281	853,859	1,016,527	35,467,021	15,689,727	147,528,132			
						Victoria	•	, , , , , , , , , , , , , , , , , , , ,				
1906			Acres. 4,622	Acres. (d) 339,897	Acres. (d) 344,519	£ (d) 375,296	Acres. 22,964,929	Acres. 3,871,114	Acres. 29,409,717			
1907		•••	861	180,189	181,050	208,619	23,145,979	4,271,112	28,828,669			
1908	•••	•••	169	136,854	137,023	176,335	23.283,002	4,670.069	28,292,689			
					s	SOUTH AUSTR	ALIA.					
1906	•••		_	Acres. (c) 73,500	Acres. (e) 73,500	£ (e) (f) 53,707	Acres. (i) 8,845,526	Acres. 759,337	Acres. 568,756,737			
1907	•••		-	128,239	128,239	72,856	8,968,396	1,134,424	568,258,780			
1908	•••	•••		147,535	147,535	81,884	9,109,021	1,195,558	568,057,021			
					Wes	TERN AUSTR	ALIA.					
1906 (a)	•••		Acres. 125	Acres. 31,139	Acres. 31,264	£ (g) 14,122	Acres. 3,791,613	Acres. 8,794,289	Acres. 612,012,898			
1907	•••		259	257,737	257,996	23,844	4,065,030	9,241,465	611,232,305			
1908	•••		373	240,863	241,236	23,576	4,306,466	10,708,425	609,573,909			
						Tasmania						
1906	•••			Acres. 144,585	Acres. 144 585	£ (ħ) 44,918	Acres. 4,768,701	1 cres. 719,837	Acres. 11,298,462			
1907				126,998	126,998	52,995	4,805,697	796,725	11,175,578			
1908	•••	•••		126,829	126,829	60,439	4,848,058	870,088	11,059,854			
						Queenslan	D.					
1906	•••		Acres. 3,095	Acres. 329,801	<i>dores.</i> 332,896	£ (f) 120,926	Acres. 14,585,500	Acres. 3,737,083	Aores. 410,797,357			
1907	•••		943	337,914	338,857	159,865	14,924,417	4,778,908	409,416,675			
1908	•••		462	183,559	184,021	96,808	15,108,439	6,200,930	407,810,631			

⁽a) For years ended 30th June.

(b) The figures for land alienated during each year in New South Wales represent gross alienations, including applications made for conditional purchases and homestead selections.

(c) Gross Receipts in each year from Auction and Special Sales and Conditional Purchases and Homestead selections,

(d) The value and acreage are for land finally alienated in Victoria in each year—a large proportion of the land having been originally selected and partly paid for in previous years.

(e) Except Northern Territory.

(f) Total amounts realised for Lands sold for Cash, and exclusive of purchase money for rural lands paid as rent.

(g) Amount realised from the sales of town and suburban lands. The purchase money for rural lands was paid as rent.

(h) Receipts in each year from deposits and instalments and from other sales of Crown lands.

No. 67.—ACREAGE of LAND under the PRINCIPAL KINDS of CROPS and TOTAL PRODUCE of those CROPS in the COMMONWEALTH in each of the Seasons 1906-7, 1907-8, and 1908-9.

PRINCIPAL CROPS.		ACREAGE.			Produce.	
I RINGIPAL ORDES.	1906-7.	1907-8.	1908-9.	1906-7.	1907-8.	1908-9.
Wheat	Acres. 5,982,186 106,386 581,843 325,581 9,738 30,864 146,681 3,276 5,378 3,106 Not stated. 1,657,000 236,321 108,572 45,313 55,933 6,624 1,400 163,213	Acres. 5,383,911 131,099 642,814 299,579 8,560 34,824 143,511 2,980 5,133 3,087 3,766 1,812,579 438,555 104,300 40,463 55,144 6,088 1,337 170,448	Acres. 5,262,474 140,247 676,152 8,992 31,539 125,686 2,945 6,285 3,420 3,4668 2,452,623 413,567 99,170 41,713 52,859 6,591 1,700 174,651	Bushels. 66,421,359 2,248,432 13,612,007 10,172,154 137,471 655,167 Tons. 507,153 15,371 31,756 49,885 Not stated. 2,259,240 Tons of Cane. 1,950,340 Galls. of Wine. 5,940,943 Cuts. 12,428	1,942,418	Bushels. 62,590,996 2,874,204 16,243,412 8,655,279 112,886 588,508 Thus. 386,037 14,702 28,462 46,323 41,809 3,136,867 Tons of Cane. 1,578,075 Galls of Wine. 5,515,801 Cuts. (a) 10,657
TOTAL AREA UNDER ALL CROPS	9,545,856	9,355,052	9,892,393	_	_	_

Note.—For details of Acreage and Production of certain Crops in each State of the Commonwealth for the Season 1908-9, see the next Table.

(a) Exclusive of Victoria.

No. 68.—ACREAGE of LAND under the PRINCIPAL KINDS of CROPS and TOTAL PRODUCE of those CROPS in the several STATES of the COMMONWEALTH during the Season 1908-9.

PBINOIPAL	Сво	PS.		New South Wales.	Victoria.	South Australia.	Western Australia.	Tasmania.	Queensland.	TOTAL COMMON- WELLTH.
							ACREAGE.			
Wheat Barley:	•••	•••		1,394,056	1,779,905	1,693,501	285,011	29,103	80,898	5,262,474
NInlain.	•••	•••		6,902	42,882	30,709	4,658	5.086	5,411	95,648
Other	•••	•••	•••	2.618	21,766	14,202	2,650	1,389	1,974	44,599
Oit.	•••	•••	•••	59,481	419,869	78,494	59,461	56,654	1,797	676,156
Maino	•••	•••	•••	180,812	14,004	1,223	181	-	127,655	323,875
Des	•••	•••	•••	4,635	2.024	998	554	749	32	8,992
Other Cereals	•••	•••	***			20	16		7	43
Beans and Peas	•••	•••	•••	274	11,153	7,054	766	12,292	`	31,539
Potatoes :					21,200	.,001		2-,	1	02,000
Ordinary	• •	•••		26,301	47,903	8,069	2,026	35,160	6,227	125.686
Sweet	•••	•••		211		14	-,		2,720	2,945
Onions	•••	•••	•••	344	5.340	342	143	52	64	6,285
M13-	•••	•••	•••	31	1,370	187	39	1,696	97	3,420
Turnips	•••	•••		663		115	90	3,676	124	4.668
Other Root Crops	•••	•••		6	702	53	67	180	314	1,322
Hay	•••			715,837	956,371	424,924	201.874	88.613	65,004	2,452,623
	•••	•••		235,595	63,066	16,086	4,902	6,243	87,675	413,567
	•••	•••		81	1,741	114		3,221	160	5,317
Sugar Cane:				1						-,
	•••	•••	•••	6,951					92,219	99,170
Unproductive		•••	•••	10,030		- 1		٠	31,683	41,713
Vines:				· 1					,	,,
	•••	•••		7,596	20,977	20,035	2,697	_	1,554	52,859
Unproductive		•••	•••	655	3,453	1,996	425		62	6.591
Orchards and other		rit Gar	rdens	45,993	54,946	20,855	16.166	22,587	14,104	174,651
Market Gardens	•••	•••	•••	10,331	9,279	2,818	3,471	1,603	2,875	30.377
	•••	•••	•••	-	189	3	<u>.</u>	956	_	1,148
	•••	•••	•••	618	413				669	1,700
All other Crops	•••	•••	•••	6,664	4,408		1,292	86	12,575	25,025
TOTAL AREA	NU I	DER C	ROPS	2,717,085	3,461,761	2,321,812	586,489	269,346	535,900	9,892,393
						·	,			

Jà

COMMONWEALTH OF AUSTRALIA.

No. 68.—AOREAGE of LAND under the PRINCIPAL KINDS of CROPS and TOTAL PRODUCE of those CROPS in the SEVERAL STATES of the COMMONWEALTH during the Season 1908-9—continued.

PR	INOIPA	ar Cr	OP8.		New South Wales.	Victoria.	South Australia.	Western Australia.	Tasmania.	Queensland.	Total Common- Wealth.
								PRODUCE.	A THE PARTY OF THE PARTY OF		
Wheat			E	ushels	15,483,276	23,345,649	19,397,672	2,460,823	700,777	1,202,799	62,590,996
Barley : Malting Other		···		"	129,615 36,923	1,013,384 497,797	576,685 249,055	46,467 27,966	119,599 39,046	99,091 38,576	1,984,841 889,363
Oats			•••	,,	1,119,113	11,124,940	1,280,235	739,303	1,946,010	38,811	16,248,412
Maize				,,	5,216,038	650,462	19,043	2,136	_	2,767,600	8,655,279
Rye	•••	•••	•••	,,	49,476	32,504	9,596	3,850	16,922	538	112,886
Other Cere	als	•••	•••	,,	_	_	162	80	_	270	512
Beans and	Peas	•••		,,	10,327	197,807	91,657	9,316	279,401	-	588,508
Potatoes : Ordina Sweet				Tons	71,794 1,696	152,840 —	21,553 35	6,695 —	121,605	11,550 12,971	386,037 14,702
Onions				,,	1,198	24,384	2,037	267	390	186	28,462
Mangolds	•••	•••	•••	,,	259	15,048	1,382	305	28,553	776	46,323
Turnips		•••		"	2,216	} 4,541 {	525	314	38,169	585	51,803
Other Roo	t Crop	8	•••	"	13	J. 4,041	328	236	1,950	2,926	ار م
Hay	•••	•••	•••	11	729,507	1,415,746	591,141	170,008	137,518	92,947	3,136,867
Sugar Can	е	•••	•••	**	114,760	– .	_	-	–	1,433,315	1,578,075
Tobacco	•••	•••	•••	Cwts.	5,268	Not stated.		-	-	5,389	(a) 10,657
Vines	•••	<i>G</i>	alls.oj	f Wine	736,262	1,437,106	3,132,247	132,488	-	77,698	5,515,801

(a) Exclusive of Victoria.

No. 69.—Number of Horses, Horned Cattle, Sheep, and Pigs in the Commonwealth on 31st December, 1906, 1907, and 1908.

(On 31st December.				Horses.	HORNED CATTLE.	Shrep.	Pigs.
1906			•••		<i>No.</i> 1,765,186	No. 9,849,409	<i>N</i> a. 83,687,655	<i>No.</i> 813,569
1907	•••	•••			1,871,714	10,128,486	87,650,263	754,101
1908	•••	•••	•••		1,927,731	10,547,629	87,043,266	695,689

Note.—For particulars for each State of the Commonwealth for 1908, see the next Table.

No. 70.—Number of Horses, Horned Cattle, Sheep, and Pigs in the Several States of the Commonwealth on 31st December, 1908.

DESCRIPTIONS OF LIVE STOCK.	New South Wales.	Victoria.	South Australia.	Western Australia.	Tasmania,	Queensland.	TOTAL COMMON- WEALTH.
Horses	<i>No.</i> 591,045	. <i>No.</i> 424,903	<i>No.</i> 235,136	<i>No.</i> 116,795	<i>No.</i> 39,883	<i>No.</i> 519,969	<i>No.</i> 1,927,731
Horned Cattle	2,955,884	1,574,162	748,868	741,788	205,827	4,321,600	10,547,629
Sheep	43,370,797	12,545,742	6,952,499	4,097,324	1,728,053	18,348,851	87,043,266
Pigs	215,822	179,358	81,165	46,652	47,943	124,749	695,689

16189

G 5

No. 71.—NUMBER of FACTORIES in operation, AVERAGE NUMBER of WORKPEOPLE EMPLOYED therein, APPROXIMATE VALUE of LANDS and BUILDINGS in connection therewith, and of PLANT and MACHINERY employed in such Factories in the COMMONWEALTH in each of the Years 1906, 1907, and 1908.

Classes of Industry.	1906.	1907.	1908.	1906,	1907.	1908.	
	Numbe	OFATION.	RIES IN	Average N	UMBER OF W EMPLOYED.	orkpeople	
Treating Raw Material, Product of Agri-	No. 742	No. 807	.Vo. 812	No. 7,809	No. 8,956	No. 9,042	
cultural and Pastoral Pursuits, &c. Treating Oils and Fats, Animal, Vege-	99	92	97	1,760	1,727	1,7,85	
table, &c. Processes in Stone, Clay, Glass, &c Working in Wood	610 1,119 1,394	626 1,215 1,50 4	627 1,322 1,548	8.779 18,347 43,4 31	8,909 19,457 47,060	9,420 21,310 48,505	
Metal Works, Machinery, &c Connected with Food and Drink, &c	2,177 2,335	2,250 2,661	2,253 2,681	36,720 62,594	40,228 68,390	40,652 70,075	
Clothing and Textile Fabrics, &c Books, Paper, Printing, and Engraving	919	964	993	19,565	20,734	21,448 444	
Musical Instruments, &c Arms, and Explosives	10 8	16 8	17 8	386 347	430 323	339	
Vehicles and Fittings, Saddlery and Harness, &c.	941	1,071	1,105	9,027	10,288	10,784	
Ship and Boat Building, and Repairing Furniture, Bedding and Upholstery	83 418	70 470	76 483	2,124 5,890	2,049 6,819	2,278 7,117	
Drugs, Chemicals, and By-Products Surgical and other Scientific Instruments	156 26	144 26	153 28	2,600 178	2,895 170	3,086 176	
Jewellery, Timepieces, and Plated Ware	121 272	142 309	153 313	1,397 4,834	1,700	1,771 5,786	
Heat, Light, and Power Leatherware, not elsewhere included	41	45	54	731	5,372 788	893	
Minor Wares, ,, ,,	104	135	136	2,041	2,564	2,665	
TOTAL	11,575	12,555	12,859	228,560	248,859	257,526	
· · ·		MATE VALUE D BUILDINGS		Approximate Value of Plant and Machinery.			
	£	£	£	£	£	£	
Treating.Raw Material, Product of Agri- cultural and Pastoral Pursuits, &c.	.777,871	781,733	847,113	618,891	644,597	671,015	
Treating Oils and Fats, Animal, Vegetable, &c.	363,622	343,424	359,624	328,484	331,595	349,997	
Processes in Stone, Clay, Glass, &c	728,995	820,332 1,090,551	937,789 1,335,581	745,504 1,422,545	752,084 1,506,933	833,809 1,583,496	
Working in Wood Metal Works, Machinery, &c	1,219,155 3,313,200	3,709,314	4,378,755	3,749,781	4,237,810	4,633,656	
Connected with Food and Drink, &c Clothing and Textile Fabrics, &c	6,638,474 2,919,301	6,708,611 3,396,599	7;161;845	7,436,991 1,177,456	7,340,941. 1,132,083	7,746,682 1,158,698	
Books, Paper. Printing, and Engraving Musical Instruments, &c	2,134,021 27,741	2,357,799 27,405	2,483,693 31,054	1,889,705 6,327	1,993,135 7,829	2,091,168 9,124	
Arms and Explosives Vehicles and Fittings, Saddlery and	30,314 951,288	31,152 1,079,859	34,586 1,253,551	44,476 194,136	45,613 195,271	46,113 204,138	
· Harness, &c.	,	(' '	1		1	1	
Ship and Boat Building, and Repairing Furniture, Bedding, and Upholstery	1;111.752 618,422	991,907 633,237	988,141 666,289	241,371 97,392	240,486 106,613	432,803 117,481	
Drugs, Chemicals and By-Products Surgical and other Scientific Instruments	335,393 37,197	444,060 81,779	531,765 ,33,054	306,285 ; 7,329	332,349 6,340	398,028 8,144	
Jewellery, Timepieces, and Plated Ware	159,356 1,857,610	204,734 1,855,438	226,262 1,930,728	38,796 4,895,419	45,927 5,555,544	46,160 5,512,700	
Leatherware, not elsewhere included	60,365	57,048	91,036	15,489	16,523	18,989	
Minor Wares, , , , , , TOTAL (a)	28 497 981	193,797 24,758,774	218,840	68,831 23,285,208	82,435 24,574,108	98,503 25,960,704	
10 (a)	.23,427,281	22,100,114	26,887,611	20,200,200	21,012,108	20,000,701	

Notes.—The details include Industrial Establishments (other than Queensland Government Railway Workshops which are excluded for 1906) in which four or more workpeople were employed, or in which power, other than hand, was used. For particulars for each State of the Commonwealth for the year 1908, see the next Table.

⁽a) The figures for 1906 include 1907 figures for South Australia—returns for the former year not being available.

⁽b) The figures for 1901 have been used for New South Wales in 1906, as particulars for that year were not available.

723

No. 72.—NUMBER OF FACTORIES in operation, AVERAGE NUMBER of WORKPEOPLE EMPLOYED therein, APPROXIMATE VALUE of LANDS and BUILDINGS in connection therewith, and of PLANT and MACHINERY employed in such Factories in the SEVERAL STATES of the COMMONWEALTH during the Year 1908.

[Extracted from the Commonwealth Production Statistics, Bulletin No. 3.]

				· · · · · · · · · · · · · · · · · · ·	1		
CLASSES OF INDUSTRY.	New South Wales.	Victoria.	South Australia.	Western Australia.	Tasmania.	Queens- land.	TOTAL COMMON- WEALTH.
		Nυ	MBER OF]	FACTORIES	IN OPERAT	non.	
Treating Raw Material, Product of Agricultural and Pastoral Pursuits,	No. 278	No. 320	No. 130	No. 20	No. 18	No. 46	No. 812
&c. Treating Oils and Fats, Animal, Vege-	37	23	14	3	4	16	97
table, &c. Processes in Stone, Clay, Glass, &c	261	208	62	37	26	33	627
Working in Wood	543	303	87	58	104	227	1,322
Metal Works, Machinery, &c	423	632	167	67	50	209	1,548
Connected with Food and Drink, &c	744	649	255	153	92	360	2,253
Clothing and Textile Fabrics, &c	899	1,238	216	111	117	100	2,681
Books, Paper, Printing, and Engraving	374	348	67	56	21	127	993
Musical Instruments, &c	13	3	1	_	_	_	17
Arms and Explosives	3	5	_	-		_	8
Vehicles and Fittings, Saddlery and	. 334	390	135	51	68	127	1,105
Harness, &c. Ship and Boat Building and Repairing	34	11	7	3	9	12	76
Furniture, Bedding and Upholstery	147	196	41	25	17	57	483
Drugs, Chemicals, and By-Products	65	66	11	8		3	153
Surgical and other Scientific Instru-	9	12	2	1	_	4	28
ments. Jewellery, Timepieces, and Plated Ware.	44	59	15	3	18	14	153
Heat, Light, and Power	173	70	15	21	9	25	313
Leatherware, not elsewhere included	18	28	4	2	_	2	54
Minor Wares, ,, ,, .	54	47	14	8	4	9	136
TOTAL	4,453	4,608	1,243	627	557	1,371	12,859
		Avera	GE NUMBE	R OF WOR	PEOPLE E	MPLOYED.	
	No.	No.	1 25.	No.	No.	No.	No.
Treating Raw Material, Product of Agricultural and Pastoral Pursuits,	3,497	3,322	No. 1,207	165	130	721	9,042
&c. Treating Oils and Fats, Animal, Vegetable, &c.	. 662	586	225	50	53	159	1,735
Processes in Stone, Clay, Glass, &c	3,888	3,577	911	439	194	411	9,420
Working in Wood	6,300	4,817	1,267	3,799	1,615	3,512	21,310
Metal Works, Machinery, &c	18,627	13,574	6,913	2,083	2,085	5,223	48,505
Connected with Food and Drink, &c	12,095	13,255	3,272	1,412	1,383	9,285	40,652
Olothing and Textile Fabrics, &c	22,406	34,278	4,962	2,112	1,585	4,732	70,075
Books, Paper, Printing, and Engraving	7,922	7,813	1,715	1,055	659	2,284	21,448
Musical Instruments, &c	389	86	. 19		_	-	444
Arms and Explosives Vehicles and Fittings, Saddlery and	25	314		-	900	1 100	339
Harness, &c.	1	8,786	1,463	466	898	1,139	10,784
Ship and Boat Building and Repairing	1,902	114	91	16	61	94	2,278
Furniture, Bedding, and Upholstery	1 '	2,354	799	283	141	837	7,117
Drugs, Chemicals, and By-Products	1,129	1,367	474	62	_	54	3,086
Surgical and other Scientific Instru- ments, Jowellery, Timepieces, and Plated	85 579	58 762	170	8 29	82	17	1,771
Ware.	1		1	i	1	i	
Heat, Light, and Power Leatherware, not elsewhere included	2,236	1,962	510	336	295	447 57	5,786 893
Minor Wares, ", ",	816 805	1,363	32 280	18 92	46	129	2,665
Тотац	89,098	93,808	24,268	12,425	8,727	29,200	257,526
		<u></u>	<u></u>	1	1	<u></u>	<u> </u>

Note.—See note at end of Table.

No. 72.—NUMBER of FACTORIES in operation, AVERAGE NUMBER of WORKPEOPLE EMPLOYED therein, APPROXIMATE VALUE of LANDS and BUILDINGS in connection therewith, and of PLANT and MACHINERY employed in such Factories in the SEVERAL STATES of the COMMONWEALTH during the Year 1908—continued.

CLASSES OF INDUSTRY.	New South Wales.	Victoria.	South Australia.	Western Australia.	Tasmania.	Queens- land,	TOTAL COMMON- WEALTH.
		Approx	imate Vai	LUE OF LA	ND AND BU	HILDINGS.	
Treating Raw Material, Product of Agricultural and Pastoral Pursuits,	£ 341,085	£ 338,937	£ 74,947	£ 28,347	£ 17,063	£ 46,734	£ 847,113
&c. Treating Oils and Fats, Animal, Vegetable, &c.	159,975	110,476	54,660	5,070	3,760	25,683	359,624
Processes in Stone, Clay, Glass, &c Working in Wood Metal Works, Machinery, &c Connected with Food and Drink, &c Clothing and Textile Fabrics, &c Books, Paper, Printing and Engraving Musical Instruments, &c Arms and Explosives Vehicles and Fittings, Saddlery and Harness, &c. Ship and Boat Building and Repairing Furniture, Bedding, and Upholstery Drugs, Chemicals, and By-Products Surgical and other Scientific Instruments. Jewellery, Timepieces, and Plated Ware. Heat, Light, and Power Leatherware, not elsewhere included Minor Wares, " TOTAL	460,393 642,237 1,913,223 2,266,538 1,262,386 88,409 24,104 5,432 412,045 580,038 243,730 178,565 13,712 65,056 940,261 34,098 98,973	321,856 252,196 993,009 2,236,321 1,869,279 811,680 5,250 29,154 356,891 381,585 231,804 248,454 8,902 97,434 675,967 41,038 78,794	54,684 95,787 404,396 657,350 328,527 214,700 — 168,526 12,413 78,250 77,509 1,830 23,400 40,668 6,460 23,135 2,313,644	49,036 158,140 414,247 374,298 125,618 164,238 — 154,010 2,390 35,071 16,987 3,640 3,120 102,582 2,340 7,568 1,646,702	17,199 53,906 159,810 541,604 112,390 37,016 — 41,205 12,350 — 8,300 34,475 — 1,900 1,044,893	34,621 183,315 494,070 1,085,734 179,705 367,948 — 120,874 7,800 70,084 10,250 4,970 28,952 136,775 7,100 8,470 2,763,085	937,789 1,335,591 4,378,755 7,161,845 3,377,905 2,483,693 31,054 34,586 1,253,551 988,141 666,289 531,765 33,054 226,262 1,930,728 91,036 218,840 26,887,611
				D			
		APPROXI	MATE VALU	JE OF PLA	NT AND MA	ACHINERY.	7
Treating Raw Material, Product of Agricultural and Pastoral Pursuits, &c.	£ 255,266	£ 235,979	£ 55,882	£ 12,530	£ 12,676	£ 98,682	£ 671,015
Treating Oils and Fats, Animal, Vegetable, &c.	170,786	115,808	17,949	4,910	4,750	35,794	349,997
Processes in Stone, Clay, Glass, &c Working in Wood	474,088 483,510 2,066,238 2,666,805 323,780 801,638 7,487 500 66,050	225,093 285,732 972,138 1,559,911 616,172 732,727 1,387 45,613 67,938	45,195 49,974 388,658 532,212 68,271 172,417 250 32,188	34,101 389,857 315,244 300,419 21,780 189,189 — 12,827	9,127 110,416 275,414 124,599 41,025 47,572 — 6,173	46,210 314,907 615,969 2,562,736 87,720 197,675 — 18,967	833,809 1,583,496 4,633,656 7,746,682 1,158,698 2,091,168 9,124 46,113 204,138
Ship and Boat Building and Repairing Furniture, Bedding, and Upholstery Drugs, Ohemicals, and By-Products Surgical and other Scientific Instru- ments. Jewellery, Timepieces, and Plated	354,446 34,329 151,982 3,238	51,575 40,109 142,681 2,146 18,477	5,370 16,483 90,487 900 3,590	650 4,799 8,928 900	4,115 2,063 — 3,035	16,647 10,698 8,950 960 3,590	482,803 117,481 898,028 8,144
Ware. Heat, Light, and Power Leatherware, not elsewhere included Minor Wares, ,,	1,799,813 6,875 35,403	1,824,656 10,910 58,559	612,228 825 2,659	496,515 809 944	3,035 333,426 — 30	446,062 570 908	46,160 5,512,700 18,989 98,503
· Total	9,718,842	6,957,606	2,095,038	1,744,652	974,421	4,470,145	25,960,704

Note.—The details include Industrial Establishments in which four or more workpeople were employed or in which power, other than hand, was used.



COMMONWEALTH OF AUSTRALIA.

No. 73.—QUANTITIES and VALUE of MINERALS PRODUCED in the COMMONWEALTH in each of the Years 1906, 1907, and 1908.

[Extracted from the Commonwealth Production Statistics, Bulletin No. 3.]

	15.	INERA					QUANTITIES	•		VALUE.	
	01	INERA	LS.		ľ	1906.	1907.	1908.	1906.	1907.	1908.
									£	£	£
Alunite				To	ns '	1,856	2,088	2,705	4,637	5,115	2,705
Antimony			•••	,	, ;	3,186	6,799	3,838	62,637	68,061	12,038
Bismuth				,	, .	33	22	26	7,606	7,101	5,694
Chrome		•••	•••	,	, ;	15	30	184	15	105	240
Coal		•••	•••	,	,	8,596;416	9,681,095	10,193,635	2,669,948	3,302,974	3,762,914
Coke		•••		, ,	, :	186,060	254,609	283,873	110,607	159,316	199,933
Copper :				ጎ	,		3				1
Ingot		•••		,	.	36,060	39,555	1			
Ore				,	, !	10,983	20,113	44,167	3,344,744	3,513,393	2,412,98
Diamonds		•••		Car	ats	2,827	2,539	2,205	2,120	2,056	1,358
Gems (uns	pecifie	d)			.		_	_	18,110	40,500	15,200
Gold		•••	•••	Fine	O23.	3,444,605	3,183,381	3,071,434	14,631,745	13,515,109	13,046,61
Gypsum	•••		•••	То	n-	4,313	1,036	1,736	2,301	259	1,088
Iron	•••		•••	,	,	2,600	18,631	33,740	1,100	60,550	101,65
Iron Oxide	···· '		•••	• ,	,	584	4,595	5,427	336	3,111	3,467
Ironstone I	lux			,	,	108,842	132,209	144,134	49,201	70,572	93,846
Lead		٠.,	•••	,	,	2,868	25,046	15,308	50,968	450,804	191,818
Limestone	Flux	•••		,	,	116,056	166,347	229,474	37,309	59,152	72,48
Manganese			•••	,	,	1,113	1,116	1,381	4,391	4,464	5,524
Molybdeni	te	•••	•••	,	,	163	89	97	21,832	12,006	10,158
Opal	•••	•••				_	_	_	59,500	82,000	44,300
Platinum	•••	•••		0	zs.	205	276	135	623	1,014	. 439
Salt	•••	•••		To	ms	67,365	114,992	(c) 75,000	36,773	57,496	(c) 37,500
Scheelite		•••	•••	,	,	114	198	154	7,994	24,101	11,102
Shale	•••	•••		,	,	32,446	47,331	46,303	28,470	32,055	26,06
Silver (b)	•••	•••	•••	0	28.	2,178,787	3,192,175	3,126,207	281,387	400,371	820,15
Silver-lead	Bulli	on	•••	To	ms	22,218	21,656	_	,		
Silver-lead	Ore	•••	•••	,	,,	437,072	503,483	430,139	8,291,557	4,244,285	2,399,44
Tantalite	•••	•••			,	17	-	-	2,784	_	<u> </u>
Tin		•••	•••	,	,	12,966	18,560	12,814	1,509,488	1,502,296	1,094,18
Wolfram	•••	•••	•••		,	1,022	954	638	81,639	133,082	47,36
Zinc		•••	•••		,	103,666	237,219	276,731	292,806	536,620	600,98
Other Min	erals ((a)	•••	•••		_	_	_	9,168	13,378	46,88
٠		Тот	AL (a)				-		26,621,796	28,301,346	24,568,06

Note.—For details of each State of the Commonwealth for the Year 1908, see the next Table.

16189

⁽a) Exclusive of Building Stone and certain other Mineral Products, for which reliable information is not available.

⁽b) The figures given are approximate only, as the production of "silver" is not always ascertainable. See also under Silver-lead "Bullion" and "Ore."

⁽o) Exclusive of Victoria.

No. 74.—QUANTITIES and VALUE of MINERALS PRODUCED in the SEVERAL STATES of the COMMONWEALTH during the Year 1908.

[Extracted from the Commonwealth Production Statistics, Bulletin No. 3.]

				1							Mor: : -
Min	NERAI	s,		ļ	New South Wales.	Victoria.	South Australia.	Western Australia.	Tasmania.	Queensland.	TOTAL COMMON- WEALTH.
								QUANTITIE	es.		
Alunite Antimony Bismuth Chrome Coal		••		Tons	2,705 117 9 9.147,025	3,679 = 113,962	_ _ 2 _ 2		- 4 - 61,068	12 11 184 696,332	2,705 3,838 26 184 10,193,635
Coke Copper: Ingot		••		"	283,873 8,679	} 983	 6,152	479	8,833	14,961	283,873
Ore Diamonds Gold Gypsum		••		aruts e Ozs Tons	392 2,205 224,792	670,909 1,736	8,532	1,647,912	1,185 	- 462,204	2,205 3,071,434 1,736
Iron Iron Oxide Ironstone Flux Lead	••	••		" "	30,393 1,827 8,087 14,936	=	<u>-</u> 88,000	=	3,600	3,347 	33,740 5,427 144,134 15,308
Limestone Flux Manganese Molybdenite Platinum		•••	•••	", Özs.	53,668 — 8 135	_ _ _	29,500	= = = = = = = =	= = = = = = = = = = = = = = = = = = = =	146,306 1,381 89	229,474 1,381 97 135
Salt Scheelite Shale Silver	·•	•••		Tons	154 46,303 2,490,163	Not stated. — — 25,665	75,000 — — —		=======================================	- - 441,924	(b) 75,000 154 46,303 3,126,207
Silver-lead Bulli Silver-lead Ore Tin Wolfram Zinc	••	•••	•••	Tons ''	358,730 1,795 86 276,720	 79 3	902 441 35	518 1,093	63,167 4,521 15	6,822 4,885 499	430,139 12,814 638 276,731
Zine	••	••	•••	,•	210,120			VALUE.			210,103
									1	· · ·	<u> </u>
Antimony				 	£ 2,705 1,141 2,017	£ 10,428	£ - 300	£ -	£ - 462	£ 469 2,915	£ 2,705 12,038 5,694
Chrome								l	1		
	•••		•••	 	3,358,093 199,933 502,812	64,778 	345 968	75,694 57,091	24,427	240 244,922 893 595	3,762,914 199,933
Coke Copper Diamonds Gems (unspecifie Gold	 od)					3,928 — 2,849,838	345,968 — 36,248	75,694 57,091 — 6,999,882	24,427 609,651 — 242,482		240 3,762,914 199,933 2,412,985 1,858 15,200 18,046,614
Coke Copper Diamonds Gems (unspecific Gold Gypsum Iron Iron Oxide Ironstone Flux	 ed) 				199,933 502,812 1,358 954,854 98,777 1,857 6,199	3,928	_	57,091 — 6,999,882 —	609,651	244,922 893,535 15,200 1,963,315 2,874 48,047	240 3,762,914 199,938 2,412,985 1,358 15,200 18,046,614 1,085 101,651 3,457 93,846
Coke Copper Diamonds Gems (unspecific Gold Gypsum Iron Iron Oxide Ironstone Flux Lead Limestone Flux Manganese Molybdonite	ed)			::	199,938 502,812 1,358 954,854 98,777 1,857 6,199 186,746 14,779	3,928 — 2,849,838	36,248 = =	57,091 —	609,651 — 242,482 —	244,922 893,595 15,200 1,963,315 2,874 48,047 5,072 51,706 5,524 9,224	240 3,762,914 190,933 2,412,985 1,358 15,200 18,046,614 1,085 101,651 3,457 93,846 191,818 72,485 5,624
Coke Copper Copper Commonds Gems (unspecific Gold Gold Iron Iron Iron Iron Iron Iron Iron Iron	 				199,938 502,812 1,358 954,854 98,777 1,857 6,199 186,746 14,779 929 41,800 489 11,082	3,928 — 2,849,838	36,248 = 39,600 6,000 = =	57,091 — 6,999,882 —	609,651 — 242,482 —	244,922 893,595 15,200 1,963,315 2,874 48,047 5,072 51,706 5,524	240 3,762,914 190,933 2,412,985 1,358 15,200 18,046,614 1,085 101,651 3,457 93,846 191,818 72,485 5,524 10,158 44,300 489 (b) 87,500
Coke Copper Copper Diamonds Gems (unspecific Gold Gypsum Iron Oxide Ironstone Flux Lead Limestone Flux Mangauese Molybdenite Opal Platinum Salt Scheelite Silver Silver-lead Bulli Silver-lead Ore					199,938 502,812 1,358 954,854 98,777 9,877 6,199 186,746 14,779 929 41,800 489 — 11,082 26,067 253,920 { 1,906,275	3,928	36,248 39,600 6,000 37,500 9,030	57,091 — 6,999,882 — — — — — — — — — — — — —		244,922 893,535 15,200 1,963,315 2,874 48,047 5,072 51,706 5,524 9,224 2,500 — — 20 14,520 157,124	240 3,762,914 199,938 2,412,985 15,200 18,046,614 1,085 101,651 3,467 93,846 191,818 72,485 5,524 10,158 44,300 11,102 26,067 320,152 2,899,442
Coke Copper Copper Diamonds Gems (unspecific Gold Gypsum Iron Oxide Ironstone Flux Lend Limestone Flux Manganese Molybdenite Opal Platinum Salt Scheelite Silver-lead Bulli Silver-lead Ore Tin	dd)				199,938 502,812 1,358 954,854 98,777 9,877 6,199 186,746 14,779 929 41,800 439 — 11,082 26,067 253,920	3,928 	36,248 39,600 6,000 37,500	57,091 — 6,999,882 — — — — — — — — — — — — —		244,922 893,595 15,200 1,963,315 2,874 48,047 5,072 51,706 5,524 9,224 2,600 — 20 — 44,520	240 3,762,914 199,938 2,412,985 15,200 18,046,614 1,085 101,651 3,457 93,846 191,818 72,485 5,524 10,158 44,300 11,102 26,067 320,152

 ⁽a) Exclusive of Building Stone and certain other Mineral Products, for which reliable information is not available.
 (b) Exclusive of Victoria.

No. 75.—AVERAGE NUMBER of PERSONS EMPLOYED in MINING for VARIOUS MINERALS in the SEVERAL STATES of the COMMONWEALTH in each of the Years 1906, 1907, and 1908.

[Extracted from the Returns issued by the several States of the Commonwealth, from the Official Year Book of the Commonwealth of Australia, 1901-8, and from the Commonwealth Production Statistics, Bulletin No. 3.]

			COAL.					Shale.		SILVER, SILVER	
States.		Above Ground,	Under Ground.	Тотаь.	COPPER.	GOLD.	Above Ground.	Under Ground.	TOTAL.	LEAD, AND ZINC.	Tin.
						1906.					-
New South Wales Victoria South Australia Western Australia Tasmania Queensland TOTAL	::	71	11,588 nguished. 236 nguished. 1,107	14,929 713 — 307 208 1,349 — 17,506	3,047 3 5,000 296 2,391 2,598	8,816 25,304 900 17,926 988 9,842	85 85	185 — — — — — — — — 185	270 — — — — — — — — 270	9,414 13 50 1,745 282 11,504	3.795 95
						1907.			! 	<u></u>	
New South Wales Victoria South Australia Western Australia Tasmania Queensland TOTAL	::	-	13,369 nguished. 179 nguished. 1,310	17,080 599 — 253 198 1,573 — 19,703	3,764 10 5,254 611 2,614 3,941	7,468 23,291 914 17,237 953 8,883 58,746	88 88	188	276	10,021 10 86 8 1,908 785 12,818	3,173 \$7 554 1,003 1,828 2,582 9,227
			<u>'</u>			1908.					
New South Wales Victoria South Australia Western Australia Tasmania Queensland TOTAL	:::::::::::::::::::::::::::::::::::::::	76	13,664 nguished. ————————————————————————————————————	17,734 542 	2,745 9 4,558 283 2,076 3,540	6,363 20,853 1,213 16,075 843 8,515	91 91	259 — — — — — — — — 259	350 — — — — — — — 350	7,560 3 51 5 1,740 496	2,456 53 384 614 1,588 2,140 7,235

No. 76.—RETAIL PRICES of VARIOUS ARTICLES of USE or CONSUMPTION during the Year 1908. [Extracted from the Statistical Registers of the States of Victoria, South Australia, and Queensland; and from the Handbooks issued by the Emigrants' Information Office, London, for the other States of the Commonwealth.]

ARTIOLES.	NEW SOUTH WALES (SYDNEY).	VIOTORIA (MELBOURNE).	South Australia (Adelaide).		TASMANIA (HOBART).	Queensland (Brisbane).
Candles	101d. 3d. to 34d. 11d. to 1s.3d 11d. to 1s.3d. 20s. ,, 25s. 1s. to 1s. 3d. 7d. to 2s. 1s. per 7 lbs. 3d. to 7d. 21d ,, 41d. 5d. ,, 7d. 5d. 3s. 3d. to 7s. 21d. 4d. —————————————————————————————————	10s. 6d. to 11s. 6d. 5s. 9d. 6d. to 1s. 2d., 3d. 9d. to 2s. 2d. 53d. to 73d. 6d. to 1s. 2d. 24s. 6d. to 2rs. 6d. 1s. 6d. to 2s. 6d. 10d. to 1s. 2d. 4d. to 1s. 2d. 4d. to 1s. 2d. 4d. to 1s. 2d. 2dd. ii 6d. 6d. ii 10d. 4d. ii 6d. 2dd. ii 6d. 2dd. ii 6d. 6d. ii 10d. 4d. ii 5dd. 2dd. to 3dd. 2dd. to 3dd. 2dd. to 2dd. 1s. to 2s. 5s. 6d. to 6s. 3s. to 6s.	7½d, to 9½d, 3d, 9d, to 1s, 8d, 1½d, to 10d,	3d. 1s. to 1s. 3d. 9d. to 1s. 1s. 6d. to 2s 6d. to 10d. 5d. ,, 7d. 7d. ,, 10d. 6d. ,, 7d.	9d. 3d. 10d. to 1s. 4d., 5d. 7d., 9d. 18s., 20s. 1s. 3d. to 1s. 8d. 9d. to 1s. 3d.	(1s. to 1s. 3d.) per bottle. 4d. to 6d. per pint 7d. to 1s. 1d. 31d. 11d. to 1s. 6d. 6d. psd. 20s. 1s. 3d. to 2s. 6d. to 2s. 6d. to 2s. 2d. 11d. to 1s. 4d. 1s. 1s. 2d. 2d. 2d. 1s. 1s. 2d. 2d. 1s. 1s. 2d. 4s. 6d. to 6s. 6d. 3d. 7d. 21d. to 51d. 6d. psd. 4d. 0d. {1s. 9d. to 3s. 6d. per guarter. 2d. to 3d. 4d. to 9d. per bar. 4s. 6d. to 8s. 6d. 5s. properties of the service of the

No. 77.—AVERAGE RATES of WAGES paid for VARIOUS DESCRIPTIONS of LABOUR during the Year 1908.

[Extracted from the Statistical Registers of the various States, except for Tasmania, for which particulars have been extracted from the Handbook issued by the Emigrants' Information Office, London.]

DESCRIPTION OF	LABO	UR.	NEW SOUTH WALES.	VICTORIA.	South Australia.	Western Australia. (a)	TASMANIA.	QURENSLAN
Canning, Fellmongery, V	Voolwa	ashing, ar	a	1			1	
Scouring:		per wee	k 41s. 2d.	45ε.	7s. 6d. per day	428.	8s. to 10s.	20s, to 60s.
Fleshers		,,	47s, 2d.	478.	-		per aay	_
Curriers		"	42s, 8d.	_	8s. 6d. per day	50s.	-	30s. to 58s.
Washers and Scourers		"	44s, 6d.	458.	-	<u>:</u>	-	_
Pressers		"	(65s, 4d,)	36s.	40s. to 60s.	_	_	35s.
Pullers		•• "	(piece work)) 44s. 7d. to 47s. 7d.	_	_	-	_	
Dryers			38s. 9d.	i –		_	-	_
Sorters		,	40s. 1d.	45s.	·_	-	_	_
Lorated Water Manufacto	ries:		38s, 6d,	40s, to 42s, 6d	_	48s.	_	_
Bottlers	••	"	29s, 2d.	35s.	_	424.	! _	
Bottle-washers .	••	., ,,	ſ	1	_	701.	_	_
Cordialmakers Butter Factories:	••	"	58s. 4d.	55s. to 80s. (General 60s.)	_	101.		_
Butter-makers	••	•• 11	40s.	45s. to 50s. (General 45s.)	_	_	30s. to 70s.	30s, to 90s.
lour Mille: Millers		,	52s. 11d.	55s. to 60s. (General 55s.)	9s. per day	80s.	6s. ,, 8s. per day	-
Purifler		"	45s. 9d.	- (Seneral 603.)	-	_		-
Packers		,,	34s. 11d.	40s. to 45s.	-	428.	_	_
lothing and Textile Fact	ories:		ĺ		•			
Tailoring: Coat-makers (male)		,,	49s. to 56s. 5d.	_	_	70s.	-	55s. to 80s
Cutters (male) ,.		"	100s. 10d.	52s, 6d, to 160s, (General 52s, 6d, to	_	903.	-	27s. 6d. to 16
_				80s.) (Male 30s. ;	,	00.		1900 Ad 200 A
Pressors Tailors	••	• • • • • • • • • • • • • • • • • • • •	39s. 1d. to 59s. 5d. 48s. 11d. ,, 53s. 7d.	Female 21s. to 30s.	ls. per hour	60s.	25s. to 50s.	22s, 6d, to 6
Trouser hands (male)	••	"	39s, 7d. " 51s. 9d.	_				32s. 6d.
			25s, 11d. ,, 26s. 5d.	_	_	35s.		14s. to 32s.
ressmaking and Milliner			200.114. ,, 200.04.			1,000	-	
lishments:			17s. 5d.	16s.		25s.		22e. 6d. to 7
Dressmakers Machinists and Sempsi		•• "	17s. 5d.	21s.	_			11s. to 35s
	103503		21s. 1d.	208.		27s. 6d.	10s. to 60s.	11s. ,, 83s.
oot and Shoe Factories:	••	•• "					1	
Makers	••	•• "	33s. 7d. to 48s. 10d.	48s.	7s, 6d, per day	52s. 6d.	5s. "9s. per day	278.,,70s.
Finishers	••	"	36s. 9d. ,, 48s. 10d.	483,	-	5 4 8,	_	27s. ,, 60s.
Olickers	••	"	30s, 4d. " 53s, 2d.	488.	_	554,	-	278, 558.
Operators, Machinists	••	•• "	52s, 5d.	48s. (Female 21s.)	_	(Female 30s.)	_	27s, 6d, to 6
rick making : Burners		"	50s, 7d, to 50s, 11d.	1s, 01d. per hour	-	60s.	_	
Drawers		"	53s. 4d. ,, 53s. 9d.	1s. 1d. ,,	-	_	_	
Pitmen		•• 11	42s. 4d. ,, 52s. 3d.	11d. ,			_	27s. 6d. to
Setters	•• •	,	53s. 7d. " 54s. 2d.	11 1 d. ,,	_	60s.	-	
Brickmakers		•• "	50s. 2d.	10}d. "	10s.6d.per 1,000 on the back.	604.	32s. to 60s.	J
aw-mills: Sawyers	••	"	51s, 4d.	48s, to 63s,	8s. per day	60s.	421.	General han
tone-dressing : Masons		"	58s. 8d.	_	11s, per day	72s.	8s. to 10s.	33s, to 72s
Quarrymen		"	58s. 4d.			_	per day 0s. to 9s.	45s. ,, 60s.
Icial Works, Machinery, Brass-moulders	kc. :		52s, 8d.	48s.		_	per day	_
Due se Almielsone		•• ••	50s. 1d. to 64s, 8d.	484.		66a.		40s, to 60s,
		"	61s. 3d. ,, 69s. 3d.	45s, to 54s,		72s.		40s. ,, 60s.
Engineering: Blacksmiths		•• ,.	51s. 8d. ,, 63s. 10d.	51s. to 72s.	10s, per day	66s.	6s. to 10s.	33s. to 75s.
Carillan		. ,	40s, 4d.	42s, to 45s, (Goneral 42s,)	-	42s.	per day	37s, 8d, to 44
		. ,	40s, 3d,	60s, to 66s,	_	66s.	30s, to 54s.	40s. " 85s.
Fitters and Turners		·· "	50s. 0d. to 78s. 9d.	(General 60s.) 45s. to 48s.	_	54s.	-	30s. , 63s.
**			1	}	9s. to 10s.	663.	40s.	421. ,, 721.
Fitters and Turners Furnacemen			59x. 4d.	48s, to 60s.	03, 10 108.			
Fitters and Turners Furnacemen Moulders		•• "	59s, 4d. 62s, to 68s, 10d.	48s. to 60s.	per day	72s.	54s.	
Fitters and Turnors Furnacemen Moulders Pattern-makers		,,	62s, to 68s, 10d.	48s. to 60s. 60s.	per day	72s.	54s. 7s, to 10s,6d.	45s. ,, 66s.
Fitters and Turnors Furnacemen Mouldors Pattern-makers Engineers		•• "	f	i			1 1	45s. ,, 66s. 30s. ,, 84s. 55s. ,, 75s.

(a) The rates of wages relate to those paid in the South-Western portion of the State of Western Australia.

Collaboration Collaboratio	DESCRIPTION OF LABOUR.	NEW SOUTH WALES.	VIOTORIA.	SOUTH AUSTRALIA.	WESTERŃ AUSTRALIA, (a)	TASMANIA.	QUEENSLAND.
Careers	Furniture Factories: Cabinet-makers per week	43s. 4d. to 57s. 6d.	56s.	9s, per day	60s.	40s, to 50s.	27s. to 30s.
Carvers	" (Ohinese) "	40s. 6d. to 46s.	_	-		_	_
Control Cont	Turners ") 56s, 11d, to (508.	_	60s.	8s. to 10s.	Wood turner
Bodding and Uphotekering Parcories 45s. to 62s. 4d. 69s. 69s. 70s. to 70s. 70s. to 70s. 70s. to 70s. 70s. to 62s. 70s. to 6	Carvers "	60s.5d.	563.	-	-	per day	33s, to 72s.
Mattress-makers	Polishers "	43s. 11d. to 52s.	56s.		60s.		27s. 6d. to 60s.
Upholsterers	Bedding and Upholstering Factories:	450 to 590 4d	50.	_			nr. 4- 50.
Conch builders, Smiths, Ac. 48s, 5d. to 52s, 5d.		l	1	Qe per day	-	_	
Body-makers 48., 7d to 57s, 6d. to 60s, 5d.	•	40 04. 10 100, 04.		bs. per day	003.	_	338. 1, 103.
Concin-builders, Smither, &c. 50t. 5d. 40t. to 00t. 58t. to 00t. 48t. to 50t. 48t. to 50t. 48t. to 50t. 48t. to 50t. 58t. to 20t. 58t. t		49s, 7d to 57s.		-	038.	-	35s. " v0s.
Wheelwrights	Coach-builders, Smiths, &c "	50s. 5d.	40s. to 60s.		61s. to 60s.	48%.	
	Trimmers	48s. 4d. to 52s. 3d.) (General 438.)	9s. per day	60s.		30s. ta 60s.
Electric Light and Power Works:	Wheelwrights "	49s, 9d.	40s. to 50s. (General 45s.)	8s. to 9s. per day	688.		27s. 6d. to 51s
Dynamo attendants		69s, 3d.		lûs, per day	100%	-	
Fitters	Plantulaines	58s. 8d.	_	_			
Fitters	Dynamo attendants "	_	48s.		_	_	_
Printing and Book binding Establishments		-	16s. per day	_ i	66s.	-	_
	General hands "	43s, 6d, to 54s, 19d.	7s. to Ps. per day]	-		_
Book bindors	Printing and Book binding Estab-					:	
Polders and Sewers (females) 15e, 7d 15e, 100 15e, 10 29; 36e, 10 25e, 11d 55e, 11d 55e, 11d 55e, 11d 55e, 11d 55e, 11d 55e, 11d 55e, 11d 55e, 11d 55e, 11d 55e, 11d 55e, 11d 55e, 11d 55e, 11d 55e, 11d 55e, 11d 55e, 10d 56e, 10d 5	Book-binders "	541. 24.	č67 .	8s. 24. per dan	60s.	-	57s. 6d. to 65
Folders and Sewers (temales) 15s. 7d. 10s. to 20s.	Compositors "	55r. 9d.	58s.	_	80s.	26s, to 45s.	40s. to i2s.
Machinists	" (piece work) "	79e.		1s. per 1,000		-	_
Married couples Set. 2016 Fix. 10 Set. 2016	Folders and Sewers (females) "	15s. 7d.	Ilis, to 20s.	~	18s, to 20s.	_	
Saddlery and Harness:	Machinists,	53s. 11d.	ñde,	~	elia.	-	3Rs. to 92s. Sc
Collar makors	Linotype operators "	84s. 3d. to 95s. 8d.	70s, to 81s.	PUx.	S0s.	· ~	502, to 190s.
Harness makers 40s, 6d, to 49s, 4d, 50s, del., 51s, 2d, 50s, del., 51s, 2d, 50s, del., 51s, 2d, 50s, del., 51s, 2d, 50s, del., 51s, 2d, 50s, del., 51s, 2d, 55s, 0d, 51s, 2d, 51s, 53s, 55s, 10s, per day 10s, 10s, 10s, 10s, 10s, 10s, 10s, 10s,		48s, 8d, to 53s, 1d.	483.	Te. Ad. por daji	G()×.	_	_
Saddle makers Set of 10.	Cutters,	52 <i>a</i> .	>	_	_	-	_
Said makers 398, 9d. 514, 21. 42. 83, to 132, per day 100, to 110, per day 116, 126, per day 116, per day	Harness makers "	40s, 5d. to 49s. 4d.	488.		558.		1
Boat-buildors		398. 84. ,, 514. 24.	48r.	87. to 13s.	53		27s, tki. to 8
Shipwrights	Boat-builders "	55s. 9d.	48s. to 10s.		60 <i>z</i> .	_	43s. " 60s.
Bricklayers per day	Shipwrights "	65s. 4d.		_	Che.	18s. to 60s,	_
Carpenters and Joiners , , , , , , , , , , , , , , , , , , ,			,,,		* 0		
Stonemasons	•	1	_	1		•	per week
Painters	Otomorus com.	i	l .	į l		1	per week
Plasterers		1	Ita.			1	
Slaters			10- 40 11-			!	ì
Domestic (b): Females: Cooks per week Cooks per week General Servants 14s 20s. House and Parlourmaids 14s 18s. Laundresses 17s. 6d. to 25s. Nursemaids 17s. 6d. to 25s. Nursemaids 10s. to 12s. Males: Coachmen 20s. Coachmen 20s. (Chinese)	·	i .		***		2/4, ., 10%,	ì
Females: Cooks		100, 10 113,	21731		• • •		Let rocky
General Servants 14s. , 20s. 16s. to 17s. 6d. 6d. , 16s. 233, 235 to 22f. 6s. , 16s. 12s. to 17s. 6d. 12s. to 17s. fol. 12s. to 17s. fol. 12s. to 17s. fol. 12s. to 17s. fol. 12s. to 17s. fol. 12s. to 17s. fol. 12s. to 17s. fol. 12s. to 17s. fol. 12s. to 17s. fol. 12s. to 17s. fol. 12s. to 17s. fol. 12s. to 17s. fol. 12s. to 17s. fol. 12s. to 17s. fol. 12s. to 17s. fol. 12s. to 17s. fol. 12s. to 17s. fol. 12s. to 17s. fol. 12s. to 17s. fol. 12s. to 18s. 12s. to 1	Females:	20s, to 30s.	16s. to 80s.	12v. rn 18s.	Bit 2.] _	Star to Pile
14s. 16s. 12s. 16s. 12s. 16s. 12s. 16s. 12s. 12s. 16s. 12s.	Comenal Componto		(General 20a.)	!		1 420 to 929	
Laundresses		1	122, 10 100]		per angum.	85 121.
Nursemaids	Tannahaaaa	1	(General 18s.) lis, to 20s.	1		E20 to 230	15s 25c.
Males: Coachmen	Numerous dels	1 '	(General 18s.) 3s. to 17s. &4.	,		per annum.	<i>}</i>
Cooks	Males:		(Genézal 12s.)	_		ver annum.	
(Genoral 252.) Agricultural and Pastoral Pursuits: Boundary ridors (b)	One les	1	i .	2831. \$45 EV2.		220 10 260	254 602.
Agricultural and Pastoral Pursuits: Boundary riders (b)	•••	1	(General 35s.)	~	~~	ikr annum.	
17s. bd 20s. 18s. to 18s. to 18s. 18s. to 1	Agricultural and Pastoral Pursuits:	1			•		}
17s. bd 20s. 18s. to 18s. to 18s. 18s. to 18s. to 18s. to 18s. to 18s. 18s. to 18	Boundary riders (b)	} ,	£39 to £70 per ann. (General £52)	L62 per azman		1	10s. to 35s.
10. 40 Sec. 250,		1	(Goneral Sta.)) 60s, to 40s. (c)		1	Den Str
(husband cook) (b) £85 to £100 (Gouyani E.a.) (£30 to £79 556. Fr view — £40 to £8	· · · · · · · · · · · · · · · · · · ·	1	102, 20 300.	The Ch. was	253.	17s. ,, 18e.	j 365, 166 43e.
	Married counter (wife cook) (b) ner ann	. 1280	13 STE NO TOP L	200 \$ 270	She are meek	1	1 P40 to P80
Stockment (9)	* ' '	£85 to £160	(Qoneral Rat)	- 40.10 40.	COLUMN COLUMN		1

Note.—The average or general rates of wages examed in all cases lie given:

⁽a) See note (a) on the previous page.
(b) Roard and lodging, or rations, were provided in addition to the rates of wages quoted, (c) Harvest hands.

TERRITORY OF PAPUA.

[A Proclamation was issued under the provisions of the Papua Act of 1905, by the Governor-General of the Commonwealth of Australia, on September 1st, 1906, declaring British New Guinea a Territory of the Commonwealth under the name of "Territory of Papua"].

No. 1.—ESTIMATED AREA, and POPULATION (except natives) (a) of each SEX during the year ended 30th June, 1908.

·	STIMATED	Population other than Native in 1908. (a)								
	AREA.	Colour.	Males.	Females.	TOTAL,					
			No.	No.	No.					
s	q. Miles, {	White	552	159	711					
	90,540	Coloured (except natives)	350	164	514					
		consulted (except hastives)		101	011					

⁽a) No complete census of the native population has ever been taken. The total population is estimated to number 350,000 persons.

No. 2.—TOTAL AMOUNT of the PUBLIC REVENUE and EXPENDITURE in each of the Years ended 30th June, 1906, 1907, and 1908.

					1906.	1907.	1908.	
•		_			Y	ears ended 30th Ju	ne.	
	Revenue	•••			£ 20,236	£ 21,813	£ 26,019	
	Expenditure		•••	•••	38,350	45,335	48,525	

Note.—The cost of the administration in excess of the Rovenue is guaranteed by the Australian Commonwealth Government. For amounts of Commonwealth grants in 1907-8, see the next Table.

No. 3.—Gross Amount of the various Branches of the Public Revenue and Expenditure during the Year ended 30th June, 1908.

BRANCHES O	f Rev	ENUE,			GROSS MOUNT.	Branones of Expenditure.		ROSS IOUNT,
Customs Dues Judicial Fees and Fines Native Labour Fees Liconces: Liquor, Fishin Pearl Buyers' Rubber and Bird Collect Postal receipts Land sales and leases Wining receipts Sale of Government Stor Sanitary Fees S. S. "Merric England" Miscellaneous Te	ora' os, Pla	ints and	Seeds	 nge)	£ 18,206 396 516 386 300 119 2,339 571 634 688 74 1,149	Licutenant-Governor		£ 248 1,746 1,418 2,956 5,369 2,667 2,182 4,427 2,348 3,617 2,200 2,406 7,458 4,629
Commonwealth Grants: For ordinary expendit	ure	•••			20,000 5,000	Тотац	4	8,525

PUBLIC DEBT, 1906-7-8: Nil.

No. 4.—TOTAL NUMBER and TONNAGE of BRITISH and FOREIGN VESSELS (other than Coasting Craft) ENTERED and CLEARED in each of the Years ended 30th June, 1906, 1907, and 1908.

					Intered and Cleared. (a)					
	Nationalities,					905-6.	1	906-7.	1907-8.	
					No.	Tons.	No.	Tons.	No.	Tons.
British German					207 16	40,503 64,480	217 16	106,561 52,616	243 20	127,108 56,664
	Total	•••			223	104,983	233	159,177	263	183,772

⁽a) Particulars of entrances and clearances cannot be given separately.

No. 5.—TOTAL VALUE of IMPORTS and EXPORTS of MERCHANDISE and of BULLION and SPECIE in each of the Years ended 30th June, 1906, 1907, and 1908.

					Imports.		Exports.			
ENDI	YEAF ED 30TI		Е,	Merchandise.	Bullion and Specie.	Total.	Merchandise.	Bullion and Specie. (a)	Total.	
1906	•••	•••	•••	£ 79,661	£ 100	£ 79,761	£ 21,794	£ 58,496	£ 80,290	
1907	•••		•••	86,901	875	87,776	21,016	39,710	63,756	
1908	•••	•••	•••	93,911	150	94,061	27,779	52,837	80,616	

⁽a) Including the value of gold ore and concentrates.

No. 6.—VALUE of PRINCIPAL ARTICLES IMPORTED (including SPECIE) in each of the Years ended 30th June, 1906, 1907, and 1908.

				Імроктя,					
PRINCIPAL ARI	ICLES.			1906.	1907.	1908,			
				Yoars ended 90th June.					
Boats and Launches Building Materials Coal and Coke Drapery and Clothing Drugs and Chemicals Firearms and Ammunition. Food Stuffs Hardware and Ironmongery Machinery Oils, including kerosene Tobacco and Clgars				£ 2,853 2,650 5,168 1,349 8,577 1,259 454 26,176 8,426 1,414 1,601 7,615	£ 3,225 1,446 2,845 1,177 9,588 1,057 953 28,358 9,358 9,354 2,219 1,340 8,769 875	£ 2,297 1,234 1,902 1,626 9,300 1,378 1,288 33,440 10,774 1,986 1,884 7,653			
TOTAL VALUE OF ALI		IMPO	RTED	79,761	87.776	94,061			

No. 7.—Value of Principal Articles Exported (including Bullion) in each of the Years ended 30th June 1906, 1907, and 1908.

									EXPORTS.				
	Pri	NCIPA	L ARTI	OLES.				1906.	1907.	1908.			
								· Years ended 30th June,					
Bêche-de-Mer				•••				£ 3,027	£ 1,960	£ 1,069			
Coffee Beans	•••	•••	•••	•••	•••	•••		915	700	470			
Copper Ore	•••		•••			••		-	4,098	2,479			
Copra	•••			•••		•••		9,315	7,467	7,515			
India-rubber	•••	•••	•••	•••		•••		1,145	1,385	483			
Sandalwood	•••	•••	•••	•••		•••		2,522	3,932	6,346			
Shells (Mother	of Pe	arl, Bla	ck Lip	, Naut	ilus, &	c.)		1,070	1,665	736			
Pearls	•••		•••	•••	•••	•••		2,478	1,700	3,310			
Gold Ore and (Concen	trates		•••	•••	•••		8,246	662) 50.005			
Gold Bullion		•••	•••	•••	•••	•••	•••	50,250	39,048	52,837			
	То	TAL V PORTI		OF AL				80,290	63,756	80,616			

No. 8.—RATES of CUSTOMS DUTIES LEVIED on the PRINCIPAL DUTIABLE ARTICLES IMPORTED and TOTAL AMOUNT of CUSTOMS DUES paid into the TREASURY, during the Year ended 30th June, 1908.

	P	RINGI	PAL DI	TIABI	E AR	TICLES	•	DUBING	DUTY LEVIED THE YEAR H JUNE, 1908
Ale, Be	ser. P	orter.		RT Du				a	s. d.
· I	n Wo , Bot	od tles	•••			er siæ 1	per Gallon eputed Qts. per Lb.	0	0 6 0 9 0 1
Butter Cheese Cocoa	and C			•••	•••	•••	ad ral. per Lb. "	0	5% 0 1 0 2
	y, inc	ludin wholl	g Appar	rel and part of	Cotto	n, Silk,		0	0 2 10°/ ₀
Glass a Hardw	and G	lasswi	are	•••		•••) 37 39	Perfume	10°/, 10°/, d, 10°/, ad val.
Oil	•••	•••	•••	•••		•••	_	Benzine 1d. per g	and Naphtha, all.; Turpen- is. per gall. is 6d. per gall.
Powde Rice		orting		•••	•••	•••	per Lb per Ton	0	0 3 10 0
Scap Spirits Sugar		•••	•••	•••	•••	per Pr	per Cwt. coof Gallon per Cwt.	0	14 8 (a) 2 4
Tea Tobacc		 nufac	 tured		•.•	•••	per Lb.	0	0 2
	Trad			•••	. {		sticks or figs ceeding 1 lb. ght	} 0	1 6
C	ligars	factur and (es (inc	ludin	y wrap	per Lb. pers) "	i Spar	3 0 4 0 kling, 6s.;
Wine	•••	· •••	•••	•••		•••	per Gallon	Aust	ralian, 2s.; ther, 4s.
			Moun HE Tr			омз I	OUES PAID	1} #	18,206

Nate.—There are no Export Duties levied in the Territory of Papua.

(a) No allowance for under proof.

TERRITORY OF PAPUA.

No.	9.—Postal	STATISTICS	for	each	of	the	Years	ended	30th	June.	1906.	1907	and	1908	
-----	-----------	------------	-----	------	----	-----	-------	-------	------	-------	-------	------	-----	------	--

YEA	Number of Post	Let	TERS.	News	PAPERS.	PAG	KETS.	Par	PAROELS. Re- ceived, De- ceived, spatched.		Expendi-
JUNI	OFFICES.	Re- ceived.	De- spatched.	Re- oeived.	De- spatched.	Re- ceived.	De- spatched.				TURE. (a)
1906	 6	38,273	40,120	41,014	10,489	7,221	2,656	_	_	£ 512	£ 192
1907	 7	49,541	41,036	38,374	12,846	7,487	2,581	1,	401	1,318	166
1908	 7	53,118	47,521	44,052	12,674	6,655	3,157	1,370	501	2,339	49

⁽a) Excluding the salaries of Post Office Officials-this branch of the service being dealt with by the Treasury.

TELEGRAPHS AND TELEPHONES RAILWAYS There are no telegraph, telephone, or railway lines in the Territory.

AGRICULTURE.—Particulars respecting the area and quantity of various crops produced are not available.

The principal products are sago and cocca-nuts, both of which form important articles of diet of the natives.

There is an Ordinance in operation which compels natives to grow cocoanuts for their own use, and it is stated in the Papua Report for 1907-8 that there are about 350,000 acres planted with cocoa-nut trees, and owned by the natives, in the Territory.

Other products, such as rubber, sisal hemp, kapoc, coffee, cotton, vanilla, cocoa, tapioca, cinnamon, tea and tobacco, are also cultivated on either Government or private plantations.

No. 10.—Number of various kinds of Live Stock for each of the Years ended 30th June, 1906, 1907, and 1908.

YEA	rs en	DED 3	0тн Ј	UNE.	Horses.	Horned Cattle.	c. Sheep. Goats. P		Pigs.
1906	•••		•••		No. 100	No. 450	No.	No.	No.
1907		•••	•••		173	648	_	797	_
1908	•••	••	•••		212	822	39	523	195

Note.—It is stated in the Papua Report for 1907-8 that, owing to industrial development, there was a shortage of draft stock, especially for plantation work, in the Territory during that year.

No. 11.—GOLD MINING STATISTICS for each of the Years ended 30th June, 1906, 1907, and 1908.

[Extracted from the Annual Reports for Papua.]

	Vivano numina 20mm Trava			Produc	CTION.	Persons Employed.			
YEAR	S ENDI	ED 30TH JUNE.		r.	Quantity.	Value.	Number of White Miners.	Number of Indentured Natives.	
1906 1907 1908					Ozs. 24,227 16,103 14,557	£ 87,869 58,886 52,024	217 192 162	988 905 1,084	

Note.—Copper is also produced in the Territory, but particulars of shipments only are available, for the value of which, see Table No. 7 on the previous page.

DOMINION OF NEW ZEALAND.

Note.—In accordance with a Proclamation, which came into force on September 26th, 1907, the Colony of New Zealand is known by the title of "Dominion of New Zealand."

No. 1.—AREA, and POPULATION of each Sex, distinguishing MAORIS, according to the CENSUS taken in each of the Years 1896, 1901, and 1906.

	1	Ce	nsus of 1	896.	Ces	nsus of 19	01.	Census of 1906.			
	AREA.	Males.	Females.	TOTAL.	Males.	Females.	TOTAL.	Males.	Females.	TOTAL.	
Population (except Maoris). North Island and adja- cent islets	Sq. Miles. 44,467	No. 181,089	No. · 159,542	No. 340,631	No. 206,606	No. 183,965	No. 390,571	No. 255,057	No. 221,675	No. 476,732	
Kermadec Islands	13	4	3	7	5	3	8	3	2	5	
South Island and adja- centislets (including) Stewart Island))	59,190	190,190	172,298	362,488	199,269	182,664	381,933	215,834	195,810	411,644	
Chatham Islands	375	132	102	234	112	95	207	114	83	197	
Cook and other Pacific $\{slands (a) \dots \}$	280	_	-	-	-	_	_	6,224	6,116	12,340	
Total (except Maoris)	_	371,415	331,945	703,360	405,992	366,727	772,719	477,232	423,686	900,918	
Maoris (b)	-	21,673	18,181	39,854	23,112	20,031	43,143	25,538	22,193	47,731	
GRAND TOTAL(c)	(d) 104,751	393,088	350,126	743,214	429,104	386,758	815,862	502,770	445,879	948,649	

Note.—The estimated Population of the Dominion (including Maoris and the population of the Cook and other Pacific Islands as enumerated at the census of 1906) was 1,020,713 (542,091 males and 478,622 females) on 31st December, 1908.

(a) The Cook and other Islands of the Pacific were annexed to the Colony on June 10th, 1901.

(b) Practically all located in the North Island. According to the Census of 1906, there were 44,962 Maoris in the North Island, viz.:—24,161 males and 20,801 females.

(c) The Chinese population (3,711, 2,857 and 2,678 in 1896, 1901 and 1906 respectively) is included in the above figures.

(d) Including the area (426 sq. miles) of certain adjacent, but uninhabited, islets.

No. 2.—Number of Births and Deaths of Each Sex, and of Marriages, in each of the Years 1906, 1907, and 1908.

YEARS.		BIRTHS. (a)			DEATHS. (a)			
I MANS.	Males.	Females.	TOTAL.	Males.	Females.	TOTAL.	Marriages.	
	No.	No.	No.	No.	No.	No.	No.	
1906	12,397	11,855	24,252	4,935	3,404	8,339	7,592	
1907	12,835	12,259	25,094	5,755	4,311	10,066	8,192	
1908	13,369	12,571	25,940	5,824	3,719	9,043	8,339	

Note.—Returns for the Maori Mpulation are not included in this Table.

(a) Exclusive of still-births.

No. 3.—Number of Immigrants and Emigrants of Each Sex, distinguishing the Countries from and to which they ARRIVED and DEPARTED, in each of the Years 1906, 1907, and 1908.

				Immigrants	•	Emigrants.			
Countries.	YEARS	Males.	Females.	TOTAL.	Males.	Females.	TOTAL.		
United Kingdom	•••	{ 1906 1907 1908	5,280 4,468 6,907	3,013 2,986 4,441	8,293 7,449 11,348	1,508 1,427 1,507	987 1,019 1,128	2,495 2,446 2,635	
British Possessions	•••	{ 1906 1907 1908	19,691 18,391 29,863	10,828 9,741 8,044	30,019 28,132 32,907	14,726 17,276 17,888	7,841 9,816 9,773	22,567 27,092 27,661	
Foreign Countries	•••	{ 1906 1907 1908	636 374 530	285 153 185	921 527 715	977 607 312	346 233 101	1,323 840 413	
TOTAL	•••	{ 1906 1907 1908	25,607 23,228 37,300	13,626 12,880 7,670	39,233 36,108 44,970	17,211 19,310 19,707	9,174 11,068 11,002	26,885 30,378 30,709	

215

No. 4.—Number of Schools and of Teachers employed therein, and of Scholars of each Sex on the Books during the Fourth Quarter of each of the Years 1906, 1907, and 1908, and Average Daily Attendance in each of those Years.

Description of Schools.	Number of Schools.	NUMBER OF TEACHERS (a)	SCHOLA	NUMBER OF AN THE END OF YI	ROLLS	NUMBER OF SCHOLARS IN AVERAGE DAILY ATTENDANCE.
			19	06.		
Government Primary Schools Colleges, Grammar or High Schools, aided or endowed. Private Schools :	1,847 28	3,872 195	72,917 2,528	66,385 1,742	139,302 4,270	121,958 Not stated.
European	308 13	899 31	7,070 271	10,147 228	17,217 499	15,054
Native Village Schools, supported by Government. Industrial Schools and Orphanages Deaf, Dumb, and Blind Schools	100 Not 2	194 stated.	2,275 435 55	1,899 360 42	4,174 795 (b) 97	Not stated.
Total			85,551	80,803	166,354	
,			19	107.		
Government Primary Schools Colleges, Grammar or High Schools, aided or endowed.	1,963 29	3,937 204	73,821 2,528	67,250 1,668	141,071 4,196	120,026 Not stated.
Private Schools: European	302 14 99	882 34 207	7,555 248 2,280	10,619 235 1,903	18,174 483 4,183	15,916 Not stated.
Industrial Schools and Orphanages Deaf, Dumb, and Blind Schools	Not 2	stated.	491 58	362 45	853 (b) 103	Not stated.
TOTAL		_	86,981	82,082	169,063	
		A	19	08.		
Government Primary Schools Colleges, Grammar or High Schools, aided or endowed.	1,998 30	3,989 216	77,152 3,686	70,276 2,641	147,428 6,327	127,160 Not stated.
Private Schools: European Native Native Village Schools, supported by Govern-	303 14 97	873 34 201	7,337 268 2,332	10,422 252 1,885	17,759 520 4,217	16,170
ment. Industrial Schools and Orphanages Deaf, Dumb, and Blind Schools	Not 2	stated.	536 61	391 47	927 (b) 108	Not stated.
TOTAL	_		91,372`	85,914	177,286	

No. 5.—Number of Offences for which Persons (other than Maoris) were proceeded against in the Magistrates' Courts, and Number of Offences for which they were Convicted, Acquitted, or sent for Trial or Sentence before Superior Courts, in each of the Years 1906, 1907, and 1908.

	1906.	1907.	1908.
MAGISTRATES' COURTS. Offences for which Persons were Summoned or Apprehended	No.	No.	No.
	32,866	36,852	36,286
Offences of which Persons were Convicted : Offences against the Person	640	752	788
	2,050	2,174	2,525
	11,629	10,186	10,609
	12,809	17,344	16,438
Тотаь	27,128	30,456	30,300
Offences for which Persons were sent for Trial or Sentence before Superior Courts. Offences of which Persons were Acquitted, Discharged, &c	883	920	991
	4,855	5,476	4,995

Note.—The number of Offences of which Maoris were convicted was 542 in 1906, 445 in 1907, and 552 in 1908.

⁽a) Excluding Sewing Mistresses and visiting teachers.(b) Excluding persons receiving technical and industrial training, and also "children" in the school for the blind.

No. 6.—NUMBER of PERSONS (other than MAORIS) INDICTED in the SUPREME and DISTRICT COURTS, and NUMBER of PERSONS CONVICTED, ACQUITTED, or otherwise dealt with, in each of the Years 1906, 1907, and 1908.

				1906.	1907.	1908.
SUPPEME AND DISTRICT COURT	TS.	•••		No. 380	No. 476	No. 441
Persons Convicted: For Offences against the Person				78	94	99
" " " Property …				136	174	144
" Other Offences				26	34	26
Total		•••		240	302	269
Persons Acquitted or otherwise dealt with	•••	•••	•••	(a) 139	(a) 169	(a) 156

⁽a) Including 1 person found to be insane.

No. 7.—NUMBER of CIVIL CASES dealt with by the SUPREME and DISTRICT COURTS of the DOMINION, and AMOUNTS for which JUDGMENTS were recorded, &c., in each of the Years 1906, 1907, and 1908.

				1906.	1907.	1908.
SUPREME COURT.						
Number of Cases tried by Juries	•••	•••		65	48	57
" " " " before a Judge only …		•••		217	181	231
" Judgments entered by Default	•••	•••		96	93	132
Total Number of Judgments entered				158	152	200
Total Amount for which Judgments were recorded		•••	£	41,504	45,069	71,748
Number of Writs of Execution issued				63	50	66
DISTRICT COURTS:						
Number of Cases brought before the Courts	•••	•••		41	38	42
" Lapsed or Discontinued		•••		9	12	15
" " pending	•••	•••		1	1	2
" " tried by Juries		•••	•••	8	9	13
" " " before a Judge only …	•••	•••		23	16	12
" Judgments for Plaintiffs	•••	•••	•••	19	16	14
" " " Defendants		•••	•••	8	7	8
" " of Nonsuit				4	2	3
Total Amounts sued for	•••	•••	£	7,685	8,666	8,476
" " for which Judgments were recorded		•••	£	3,451	2,803	1,939

No. 8.—Number of Civil Cases Heard in Magistrates' Courts, Amounts sued for, and Amounts awarded, in each of the Years 1906, 1907, and 1908.

									1906.	1907.	1908.
	Magi	BTRAT	es' Co	URTS.							
Number of Cases heard		•••	•••	•••	•••		•••		23,381	24,435	27,578
Amounts sued for		•••	•••	•••	•••	•••	•••	£	419,198	429,379	529,271
Amounts for which Jud	lgmer	its wer	e given	٠	•••	•••	•••	æ	236,643	232 ,3 06	282,932

Note.-Inclusive of cases in which Maoris were concerned.

No. 9.—Table showing the Transactions in Bankruptcy, under "The Bankruptcy Acts, 1892 and 1908," in each of the Years 1906, 1907, and 1908.

	1906.	1907.	1908.
Number of: Petitions by debtors Adjudications on petitions by creditors Cases in which composition was accepted Orders of immediate discharge granted Cases in which orders of discharge were suspended Liabilities as per statements filed (excluding amounts secured to creditors) Amount of debts proved Assets as per statements filed (excluding amounts secured to creditors) £ Amounts secured to creditors	305 42 103 20 218,692 192,927 106,376 83,555	302 48 1 107 31 157,903 158,663 77,698 51,548	354 52 4 105 34 226,639 199,069 200,447 174,189

No. 10.—TOTAL GROSS AMOUNT of the PUBLIC REVENUE and EXPENDITURE in each of the Years ended 31st March, 1907, 1908, and 1909.

	_			1907.	1908.	1909.
					Years ended 31st March	i.
Revenue		 	 	 £ 8,495,062	£ 9,154,295	£ 9,109,341
Expenditure		 •••	 	 7,778,303	8,238,730	8,797,927

Note.—These figures are exclusive of receipts and payments on account of loans.

No. 11.—Gross Amount of the Various Branches of the Public Revenue and Expenditure during the Year ended 31st March, 1909.

BRANCHES OF REVENUE.	GROSS AMOUNT.	BRANCH OF EXPENDITURE,	Gross Amount.
	£		
Customs Duties	2,801,248	The Governor	£
	116,214	Miles and Calada and Allian	7,000
Excise Duty on Beer Stamps (including postal and telegraph cash	110,214		
	1,591,327	[T., t.,	
		Audit Donouturant	
	604,901		
	321,044		8,044
Railways	2,918,507		66,454
Receipts for use of Water-power Pilotage Rates, Harbour Dues, &c	2,612	Legislative	
Pilotage Rates, Harbour Dues, &c	43,815	Customs	
Interest:	00 505		67,692
On Public Moneys	93,527	Stamp Department	
On Government Leans to Local Bodies Fees and Fines:	91,239	Labour Department	
	** ***	Printing and Stationery	
Slaughtering and Inspection	11,114	Valuation Department	35,451
Registration of Births, Marriages and Deaths	12,500	Territorial Expenditure :	
Land Valuation	23,899	Crown Lands and Survey Department	202,961
Inspection of Sheep and Cattle	838		316
Machinery	8,592		28,556
Chinese Immigrants' Act	23,600		26,962
Other (see also Revenue collected on behalf			5,124
of Local Bodies)	35,657	Registration Department:	
Territorial Revenue:		Departmental Expenses	9,088
Land Sales:			26,063
For Cash	55,380		233,976
On Deferred Payments	1,782	Public Instruction (a)	874,818
Pastoral Rents	44,562	Judicial and Legal :	
Perpetual Leases and Small Grazing Runs	91,900		170,654
State Forests	32,619		46,566
Other	29,233		31,620
			117,616
		Lunatic Asylums	90,482
			157,931
		Agricultural Department	168,422
			14,663
		1 Mr N.J	11,570
Carried forward	8,956,110	Carried forward	2,716,729

(a) Including expenditure on school buildings, amounting to £82,073.

No. 11.—Gross Amount of the various Branches of the Public Revenue and Expenditure during the Year ended 31st March, 1909—continued.

Branches of Revenue.	GROSS AMOUNT.	Branches of Expenditure. Gross Amoun £	
Brought forward	8,956,110	Brought forward 2,716,72	9
•	9,478 20,777 17,400 27,722 164 5,029 35,035 30,239 7,392	Public Health Department	13557066 2283509 6 77 112 6 8 9 3 8 2 2 4 9 6 6 6 7 112 6 8 9 3 8 2 2 4 9 6 6 7 1 1 2 6 8 9 3 8 2 2 4 9 6 7 1 1 2 6 8 9 6 7 1 1 2 6 8 9 1 1 2 6 8 9 1 2 6 8 9 1 1 2 6 8 9 1 1 2 6 8 9 1 1 2 6 8 9 1 1 2 6 8 9 1 1 2 6 8 9 1 1 2 6 8 9 1 1 2 6 8 9 1 1 2 6 8 9 1 1 2 6 8 9 1 1 2 6 8 9 1 2

 ⁽a) Sums collected for and paid over to Counties which have no local authorities raising revenue.
 (b) Exclusive of debentures issued and sold for redemption and renewal of other debentures or for conversion into inscribed stock.

No. 12.—Summarised Statement of Expenditure chargeable to Loan Account in each of the Years ended 31st March, 1907, 1908, and 1909.

	.	Amou	NT EXPENDED FROM	Loans.		
BRANCHES OF EXPENDITURE.	-	1907.	1908.	1909.		
		Years ended 31st Murch.				
Immigration		£ 14,353 1,845,749 — 114,068 226,918 547,867 8,866 16,710 395,029 4,504 11,064 14,874 695 42,271 9,147 5,605 4,664	£ 9,131 1,280,217 ————————————————————————————————————	. 15,077 1,356,996 933,759 163,033 285,521 659,042 8,866 24,512 535,948 19,217 32,859 10,766 27 24,285 5,765		
Payments to Local Bodies Charges and Expenses of raising Loans	***	133,629 10,660	136,420 5,027	192,186 6,654		
TOTAL		2,906,673	3,318,650	4,294,005		

⁽a) Inclusive of the sums paid over to local boiles, and expended on roads to open up Crown Lands.

219

	NATURE,					RATE OF	Amount of Public Debt Outstanding on 31st March.			
						Interest.	1907.	1908.	1909.	
Funded Debt: Debentures and	Stock					Per cent. Nil	£ 3,200	£ 3,000	£	
**	"	•••	••			3	9,805,194	9,858,670	9,793,670	
"	"			•••	•••	31/2	14,440,279	16,945,170	20,426,047	
"	**					34	349,000	349,000	349,000	
**	**	•••	•••	•••		4	39,147,967	38,868,957	39,940,717	
12	••	•••		•••		$4\frac{1}{2}$	52,900	52,900	52,900	
**	**	•••	•••			5	325,300	321,000	321,000	
17	**				•••	6	55,200	55,200	55,200	
:	COTAL F	'undei	о Девт	·			64,179,040	66,453,897	70,938,534	
Unfunded Debt: Treasury Bills	•••	•••	•••	•••		Not stated	550,000	400,000	250,000	
Amount of Sinkin	g Fund	for Re	duction	of De	bt	_	2,902,498	2,928,936	2,932,995	

No. 14.—RECEIPTS and EXPENDITURE of COUNTIES, BOROUGHS, and ROAD and TOWN DISTRICTS in each of the Years ended 31st March, 1907, 1908, and 1909.

		Amount.			. Амоинт.			
REVENUE AND RECEIPTS.	1907.	1908.	1909.	EXPENDITURE.	1907.	1908.	1909.	
	Years e	nded 31st	March.		Years e	Years ended 31st March.		
Counties (outside Road Districts):	£	£	£	COUNTIES (OUTSIDE ROAD DISTRICTS):	£	£	£	
Rates	416,273	456,673	467,044	Public Works	565,124	635,858	740,079	
Rents, Tolls, Licences, &c	62,226	60,780	63,576	Charitable Aid, Hospitals, &c.	53,131	53,902	59,836	
	478,499	517,453	530,620	Management	76,237	79,385	85,925	
Receipts, not Revenue	220,066	208,255	276,851	Grants to Road, Town, or River Boards.	8,881	5,787	5,588	
TOTAL	698,565	725,708	806,971	0.1 B 21	84,446	87,410	92,387	
From Government (a)	120,633	129,631	142,970	Other Expenditure	01,110	01,110	2,001	
Total	819,198	855,839	949,941	Тотац	787,819	862,342	983,815	
Boroughs: Rates	562,119	639,482	661,055	Boroughs: Public Works	1,037,804	1,274,652	1,113,002	
Rents, Tolls, Licences, &c	613,121	716,289	809,535	Charitable Aid, Hospitals, &c.	40,143	46,898	50,289	
	1,175,240	1,355,771	1,470,590	Management	93,882	100,548	102,222	
Receipts, not Revenue	721,118	785,564	775,368	Other Expenditure	714,435	809,440	1,028,915	
Тотац	1,896,358	2,141,335	2,245,958					
From Government (a)	42,455	48,864	46,925					
Тотац	1,938,813	2,184,699	2,292,888	Тотаь	1,886,264	2,231,038	2,294,428	

(a) Including Gold Fields Revenue and Duty collected by the Government and paid over to the Local Authorities. See Table No. 11 on previous page.

No. 14.—RECEIPTS and EXPENDITURE of COUNTIES, BOROUGHS, and ROAD and TOWN DISTRICTS in each of the Years ended 31st March, 1907, 1908, and 1909—continued.

		Amount.			AMOUNT.			
REVENUE AND RECEIPTS.	1907.	1908.	1909.	Expenditure,	1907.	1908.	1909.	
	Years e	nded 31st	March.		Years ended 31st March.			
	£	£	£		£	£	£	
ROAD AND TOWN DISTRICTS:				ROAD AND TOWN DISTRICTS:				
County Council Grant	8,612	7,363	5,586	Public Works	178,289	183,013	169,726	
Rates	131,728	138,410	143,070	Charitable Aid, Hospitals, &c.	8,491	9,347	11,172	
Rents, Tolls, Licences, &c	21,868	23,235	23,990	Management	19,274	21,243	22,003	
1	162,208	169,008	172,646	Other Expenditure	26,878	33,651	34,394	
Receipts, not Revenue	62,242	41,747	35.348					
TOTAL	224,450	210,755	207,994					
From Government (a)	27,461	29,126	33,515					
TOTAL	251,911	239,881	241,509	TOTAL	232,932	247,254	237,295	

⁽a) Including Gold Fields Revenue and Duty collected by the Government and paid over to the Local Authorities. See Table No. 11, p. 218.

Mo. 15.—Receipts and Expenditure of Harbour Boards in each of the Years ended 31st December, 1906, 1907, and 1908, and of River, Water Supply, and Drainage Boards in each of the Years ended 31st March, 1907, 1908, and 1909.

	1906.	1907.	1908.		1906.	1907.	1908.	
REVENUE AND RECEIPTS.		ears ende t Decemb		Expenditure.	Years ended 31st December.			
HARBOUR BOARDS: (a)	£	£	£	HARBOUR BOARDS: (a)	£	£	£	
Wharfage Dues, &c	527,327	578,338	633,617	Public Works and Maintenance	265,077	274,694	324,183	
Rates	60,011	52,607	52,543	Pilot and Harbour Master's Departments.	40,764	43,698	47,805	
Rents and other Sources	60,498	62,111	68,483	Office Expenses	19,614	21,406	23,995	
	647,836	693,056	754,643	Other Expenditure	341,006	361,380	390,941	
Receipts, not Revenue	177,574	296,683	257,995		666,461	701,178	786,924	
		•		Expenditure from Loans (b)	146,557	220,764	267,293	
Тотац	825,410	989,739	1,012,638	Тотац	813,018	921,942	1,054,217	
	1907.	1908.	1909.	•	1907.	1908.	1909.	
	Years e	nded 31st	March.		Years 6	nded 31st	March.	
RIVER, WATER SUPPLY, AND DRAINAGE BOARDS: (c)	£	£	£	RIVER, WATER SUPPLY, AND DRAINAGE BOARDS: (0)	£	£	£	
From Government	332	65		Public Works	65,497	99,675	99,572	
Rates	62,918	69,085	66,986	Management	11,047	9,006	11,589	
Other Sources	8,141	9,278	9,106	Other Expenditure	33,821	42,063	48,754	
	71,391	78,428	76,092	,				
Receipts, not Revenue	46,472	78,745	95,684		. ,			
TOTAL	117,868	157,178	171,776	Total	110,865	150,744	154,915	

⁽a) In a few cases the particulars are for the 12 months ended 30th September of the years stated, and 31st March of the years following these stated.

(b) For the most part upon Public Works.

(c) Particulars for the Hobson's Bay Watershed Sewerage Board are for the calendar year 1906 and for the 12 months ended 31st March 1908 and 1909. In other cases, the figures are for the 12 months ended 31st March 1907, 1908 and 1909 respectively.

221

No. 16.—Amount of Debt incurred by various LOCAL Bodies outstanding on 31st March, 1907, 1908, and 1909.

			τ.	CAL B		,				LOANS OUT	LOANS OUTSTANDING ON 31ST MAROH (a)			
			LO	CAL B	ODIES.	1907.	1908.	1909.						
Counties								•••		£ 31,678	£ 37,138	£ 56,534		
Boroughs	••		•••		•••		•••	•••		5,920,305	6,540,071	7,016,926		
Town Boards .	••	•••	•••			•••	•••		!	7,154	14,839	25,967		
Road Boards .	••		•••						•••	66,090	72,540	70,640		
Drainage Boards Christchurch Other	: 		···	···						247,900 210,300	286,400 232,500	308,200 288,360		
Water Supply Bo	ard	•••			•••	•••		•••		21,200	21,200	21,200		
River Boards .	••		•••							29,870	29,670	27,350		
Harbour Boards	(b)	•••	•••	•••			•••			4,676,551	4,877,676	5,052,845		

⁽a) Exclusive of loans repayable to the General Government, amounting to £1,647,273 in 1906-7, £1,691,083 in 1907-8, and £1,889,017 in 1908-9.

(b) Loans outstanding on 31st December 1906, 1907 and 1908 respectively.

No. 17.—Number and Tonnage of British and Foreign Vessels, engaged in the Foreign Trade, Entered and Cleared in each of the Years 1906, 1907, and 1908.

						Foreign	TRADE.	·				
W			ENTE	RED.					CLEA	RED.		
YEARS.	Br	ітівн.	Fore	eign.	То	TAL,	Bri	ITISH.	Fore	ign.	То	TAL
	Vessels.	Tons.	Vessels.	Tons.	Vessels.	Tons.	Vessels.	Tons.	Vessels.	Tons.	Vessels.	Tons.
1906	560	1,090,413	69	153,239	629	1,243,652	562	1,083,520	69	154,694	631	1,238,214
1907	59 4	1,185,372	51	68,894	645	1,254,266	568	1,162,241	47	63,141	615	1,225,382
1908	612	1,313,572	46	47,475	658	1,361,047	603	1,278,375	53	52,930	656	1,331,305

No. 18.—Number and Tonnage of Sailing and Steam Vessels, engaged in the Foreign Trade, of Each Nation Entered and Cleared during the Year 1908.

						Foreign	TRADE.					
Nationality			ENT	ERED.	-				CLEA	ARED.		
OF Vessels.	SAIL	ING.	STE	AM.	То	TAI	SAIL	ING.	Ste	AM.	To	TAL,
	Vessels.	Tons.	Vessels.	Tons	Vessels.	Tons.	Vessels.	Tons.	Vessels,	Tons.	Vessels.	Tons.
British: United Kingdom Colonial Norwegian German French Spanish Italian American TOTAL	11 145 22 1 - - 2 2 2	13,400 57,019 17,330 87 — 2,552 1,665 92,003	10 3 3 3 -	670,744 572,409 7,650 6,113 4,606 7,522 — 1,269.044	32 4 3 8 2 2	684,144 629,428 24,980 6,150 4,606 7,522 2,552 1,665	11 148 29 1 - - 2 2 2	15,253 57,223 23,878 87 — 2,056 1,665	183 260 11 3 3 3 - -	667,104 587,619 8,229 6,113 4,606 7,522 — 1,231,193	40 4 3 3 2 2	682,357 504,842 32,107 6,150 4,606 7,522 2,056 1,665

Note.—There are slight discrepancies in the original returns between the Country and Nationality Tables as regards the number and tonnage of British and Foreign vessels oleared in 1908.

No. 19.—Number and Tonnage of British and Foreign Vessels, engaged in the Foreign Trade, Entered and Cleared from and to each Country, with Cargoes and in Ballast, during the Year 1908.

						Foreign	TRADE,					
COUNTRIES FROM AND TO		WITH C	argoes.			In Ba	LLAST.		With (ARGOES A	and in B	LLAST,
WHICH ENTERED OR CLEARED.	Bru	risn.	Fobi	EIGN.	Barr	usu.	Fore	IGN.	Bri	rish.	Fori	eign.
	Vessels.	Tons.	Vessels.	Tons.	Vessels.	Tons.	Vessels.	Tons.	Vessels.	Tons.	Vessels.	Tons.
			•			ENTE	ERED.					
United Kingdom	89	395,957	-		1	556	- !	_	90	396,513	_	_
British Possessions: Cape of Good Hope	_	-	_		_	-	1	874		_	1	874
Singapore	1	2,111	-	-	-	-	-		1	2,111	-	-
Seychelles	-	-	1	695	-	-	-	-	_	-	1	695
India	5	16,469	-	_	-	-	-	_	5	16,469	-	_
Commonwealth of Australia: Western Aus- tralia. South Australia	11 8	20,608 4,653	5	6,547 —	2	 2,093	-	-	11 10	20,608 6,746	5	6,547 —
Victoria	64	143,930	_	_	ő	3,484		_	69	147,414	_	
New South Wales.	293	430,725	13	12,382	14	38,380	4	8,479	307	469,105	17	20,861
Queensland	_	-	-	-	2	8,839	-	-	2	8,839	-	_
Tasmania	15	8,699	-	-	-	-	1	699	15	8,699	1	699
Fiji	30	52,554	-	-		-	-	-	30	52,554	-	-
Norfolk Island	2	806		-	-	-	-		2	806	-	-
Ocean Islands	-	-	1	714	-	-	-		-	-	1	71-
Malden Island	1	785	4	2,298	-	-	-		1	785	4	2,29
Dominion of Canada. King Edward VII. Land.		16,051 	-	1	- 1	— 663	-	-	5 1	16,051 663	-	
Foreign Countries: New Britain	_		_	_	-	-	1	699	_	-	1	69
Java	1	2,629	-	-	-	-	-	-	1	2,629	-	_
France	-	-	2	2,552		-	-	-	_	-	2	2,56
New Caledonia		-	-		-	-	2	1,524	_		2	1,52
Réunion		-	-	· 🗕	_	_	1	688	_	-	1	68
Japan	1	1,737	_	_	-	_	_	_	1	1,787	_	_
Friendly Islands	11	21,152	_	_	-	_	_	_	11	21,152	-	_
Surprise Islands	1	236	ι	662	_	_]	_	_	1	236	1	66
Navigator Islands			1	162	_	_	1	37	_	_	2	19
United States	45	131,369	3	4,747	_	_	1	989	45	131,369	4	5,73
Sandwich Islands		_	_		_	_	1	988	_	_	1	98
San Salvador	_	_	_	_	1	787	_	_	1	787	_	_
Peru		_	_		1	2,522	_		1	2,522	_	_
Ohili		_			2	5,777	1	1,040	. 2	5,777	1	1,04
Argentine Republic	_	_	-	_			1	699		_	1	69
TOTALS OF BRITISH }	583	1,250,471	31	30,759	29	63,101	15	16,716	612	1,313,572	46	47,47
${\color{red}\textbf{ToTAL}} \left\{ \begin{matrix} \textbf{Vessels} \\ \textbf{Tons} \end{matrix} \right.$	-	1,281	614 ,280			 79,	44 817		658			

No. 19.—NUMBER and TONNAGE of BRITISH and FOREIGN VESSELS, engaged in the FOREIGN TRADE, ENTERED and CLEARED from and to each COUNTRY, with CARGOES and in BALLAST, during the Year 1908—continued.

						Foreign	TRADE,	***************************************				^
COUNTRIES FROM AND TO		WITH C	ARGOES.			In Ba	LLAST.		With (CARGOES	AND IN B.	ALLAST.
WHICH ENTERED OR CLEARED.	BRIT	rish.	Fore	IGN.	Bri	rish.	For	MON.	BRIT	rish.	Fort	non.
	Vessels.	Tons.	Vessels.	Tons.	Vessels.	Tons.	Vessels.	Tons.	Vessels.	Tons.	Vessels.	Tons.
						CLEA	RED.		·	<u>'</u>		
United Kingdom	88	384,274	5	3,625	_	_	_	_	88	384,274	5	3,625
British Possesions:	1	3,684	_		_	_	_	_	1	3,684	_	_
Commonwealth of Australia: Western Aus- tralia.	_	_		-	-		1	902	-	_	1	902
South Australia	9	6,165	1	315	3	7,026	1	1,030	12	13,191	2	1,345
Victoria	97	168,515	2	1.728	3	1,024	1	1,099	100	172,539	3	2,827
New South Wales.	255	388,026	15	13,525	74	186,117	5	5,747	329	574,143	20	19,272
Queensland	2	4,392	-		5	17,725	-		7	22,117	_	_
Tasmania	9	6,552	-		3	1,167	1	1,202	12	7,719	1	1,20
Fiji	22	37,876	-		3	3,856	_		25	41,732	_	
Norfolk Island	2	806	-		-		-	_	`2	806	_	_
Ocean Island	1	2,262	-		-			~	i	2,252	-	
Malden Island	-	-	1	118	1	785	2	915	;	785	3	1,03
Dominion of Canada.	1	3,116	-	-	-	-	_	-	1	3,116	_	_
West Indies	-		-			-	1	918		_	I	918
Foreign Countries : New Britain	_	-	3	2,387	_	_		-	-		3	2,38
New Caledonia	1	286	1	762	-		3	4,637	1	296	4	5,89
Navigator Islands	-	-	2	861	-	-	i –	-	-	-	2	86
Caroline Island	-	-	2	1,831	-	_	-	_	-	-	2	1,83
Friendly Islands	10	20,035	1	37	-	-	-		10	20,035	1	3'
Surprise Islands	-	-	-	_	-	-	1	1,066	-	_	1	1,06
United States	3	. 8,988	-		-		_	_	8	8,988	_	
Philippine Islands	2	5,448	-	_	-	-	-		2	5,443	_	_
Guam	-	-	-		1	556	-	_	1	556	-	-
Sandwich Islands	1	3,768	-	-	-	-	-	_	1	3,768	_	-
Uruguay	1	2,185	-	_	-	-	_	_	1	2,185	-	_
Chili	4	8,295	1	2,703	1	2,501	3	7,522	5	10,796	4	10,22
TOTALS OF BRITISH AND OF FOREIGN	809	1,054,618	34	27,892	94	223,757	19	25,038	603	1,278,375	53	52,930
$_{\textbf{Total}} \left\{ \begin{matrix} \textbf{Vessels} \\ \textbf{Tons} \end{matrix} \right.$		548 1,082,510			113				656 1,331,305			

No. 20.—Number and Tonnage of Vessels, engaged in the Foreign Trade, Entered and Cleared at each Port, with Cargoes and in Ballast, during the Year 1908.

				***************************************			Foreign	TRADE					
			***********	ENTE	ERED.	a garanga mandanda ota a			~~	CLEA	RED.		
Ports.		WITH C	ARGOES.	In Ba	LLAST.	To	ral.	With C	ARGOES.	In Ba	LLAST.	To	ral.
		Vessels.	Tons.	Vessels.	Tons.	Vessels.	Tons.	Vessels.	Tons.	Vessels.	Tons.	Vessels.	Tons.
Auckland		287	590,422	6	7,285	293	597,707	199	309,278	26	54,158	225	363,436
Bluff Harbour	•••	68	159,957	_	-	68	159,957	61	156,137	8	16,603	69	172,740
Dunedin	•••	24	58,631	3	7,426	27	66,057	2	4,483	39	104,458	41	108,941
Greymouth	•••	7	1,708	2	563	9	2,271	32	19,835	_	-	32	19,835
Kaipara		12	5,461	3	1,409	15	6,870	65	40,373		-	65	40,373
Lyttelton		32	35,822	2	1,923	34	37,745	13	51,619	12	25,740	25	77,359
Napier	•••	5	3,849	-		5	3,849	5	8,616	-	-	5	8,616
Nelson		1	1,070		_	1	1,070		_	_		_	_
New Plymouth		2	486	2	7,654	4	8,140	ı	3,934	_	-	1	3,934
Oamaru		3	885	2	7,106	5	7,991	_ `	-	2	598	2	598
Picton		2	1,546	1	4,564	3	6,110	3	9,620	_		3	9,620
Poverty Bay		8	3,415	-		8	3,415	2	12,022			2	12,022
Timaru		2	2,304	_		2	2,304	1	988	2	4,741	3	5,729
Wairau		2	5,652	-		2	5,652	_	_	_	_	_	_
Wanganui		15	2,854	_	_	15	2,854	13	6,679	1	118	14	6,797
Wellington	•••	148	406,968	14	32,899	157	439,867	122	429,369	22	39,857	144	469,226
Westport		1	200	9	8,988	10	9,188	24	29,557	1	2,522	25	32,079
Тотац	;••	614	1,281,230	44	79,817	658	1,361,047	543	1,082,510	113	248,795	656	1,331,305

No. 21.—Number and Tonnage of Sailing and Steam Vessels engaged in the Coasting Trace, Entered and Cleared in each of the Years 1906, 1907, and 1908.

						Coasting	TRADE,		,			
			ENT	ERED.					CLE	ARED.		
Years.	SAII	ING.	ST	EAM.	т	OTAL.	Sali	JING.	Si	TEAM.	T	OTAL.
	Vessels.	Tons.	Vessels.	Tons.	Vessels.	Tons.	Vessels.	Tons.	Vessels.	Tons.	Vessels.	Tons.
1906	4,650	800,948	20,475	11,024,818	4 25,125	11,331,761	4,625	295,468	20,379	11,026,854	25,004	11,321,822
1907	4,479	260,028	20,794	10,981,579	25,273	11,241,607	4,402	255,532	20,695	10,913,497	25,097	11,169,029
1908	4,448	251,988	21,259	11,825,857	25,707	12,077,840	4,379	256,188	21,170	11,795,607	25,549	12,051,740
<u> </u>	<u> </u>		<u> </u>						ll .	i L	li .	

DOMINION OF NEW ZEALAND.

No. 22.—Number and Tonnage of Sailing and Steam Vessels engaged in the Coasting Trade, Entered and Cleared at each Port during the Year 1908.

						COASTING	TRADE.					
Ports.			ENT	ERED.					CLE	CARED.		
FORTS.	SAIL	ING.	ST	EAM.	To	OTAL.	SAIL	ING.	ST	EAM.	То	TAL.
: 	Vessels.	Tons.	Vessels	Tons.	Vessels.	Tons.	Vessels.	Tons.	Vessels.	Tons.	Vessels.	Tons.
Auckland Coromandel Dunedin	2,403 42 35	97,956 1,463 7,590	4,378 387 648	898,762 - 31,969 967,783	6,781 429 683	996,718 33,432 975,373	2,396 39 36	111,868 1,399 5,374	4,434 382 627	1,117,753 31,684 912,185	6,830 421 663	1,229,621 33,083 917,559
Greymouth Hokianga Hokitika Invercargill	32 60 -	6,381 13,047 — 954	686 110 43 460	338.320 15 143 3,673 398,299	718 170 43 464	345,201 28,190 3,673 399,253	25 51 — 5	3,103 6,896 2,583	673 103 43 460	325,261 10,284 3,673 394,464	698 154 43 465	328,364 17,180 3,673 397,047
Kaipara Lyttelton Mongonui	77 182 15	19,530 11,679 1,749	53 1,451 137	2!,810 2,039,115 28,964	130 1,633 152	41,340 2,041,794 30,713	43 184 15	5,097 15,492 1,749	35 1,454 137	6,671 1,986,729 28,638	78 1,638 152	11,768 2,002,221 30,387
Napier Nelson New Plymouth Oamaru	1 294 1 1	289 7,155 96 98	734 1,449 527 202	815,476 893,455 257,240 184,918	735 1,743 528 203	815,765 400,610 267,336 185,016	290 1 3	327 7,061 96 672	728 1,450 527 204	799,669 393,952 267,240 191,841	729 1,740 528 207	799,996 401,013 267,336 192,513
Onehunga Patea Picton	-1 1 103	2,888 ——————————————————————————————————	568 238 744 457	207,429 18,256 447,963	591 238 745	210,317 18,256 447,984	23 1	2,920 — 21	560 238 743 455	204,272 18,284 453,132	583 238 744 563	207,192 18,284 453,153 670,847
Russell Tauranga Thames	10 102 334	3,056 15,683	169 248 666	669,571 57,729 41,040 102,180	560 179 350 1,000	679,944 58,599 44,096 117,863	108 12 98 319	12,202 1,383 2,832 11,799	169 235 669	658,645 57,729 41,040 102,800	181 333 988	59,112 43,872 114,599
Timaru Wairau Waitara Wanganui	12 7 1 9	1,835 166 98 1,037	342 347 255 568	430,123 23,395 99,185 127,942	354 354 256 577	431,958 28,561 99,283	13 7 1 10	1,921 166 98 1,096	341 347 253 562	423,102 23,395 99,066 127,414	354 354 254 572	425,023 28,561 99,164 128,510
Wellington Westport Whangarei	60 10 621	7,356 1,159 38,317	3,257 1,111 808	2,461,733 580,529 111,784	3,317 1,121 1,429	128,979 2,469,089 581,688 150,101	79 10 601	23,382 1,359 34,100	3,231 1,097 798	2,397,750 556,100 112,297	3,310 1,107 1,399	2,421,132 557,459 146,397
Whangaroa Total	4,448	1,137 251,983	216 21,259	50,571 11,825,857	224	51,708 12,077,840	4,879	1,137 256,133	21,170	50,537 11,795,607	25,549	51,674 12,051,740

No. 23.—Number and Net Tonnage of Sailing and Steam Vessels added to, and deducted from, the Register in each of the Years 1906, 1907, and 1908, and of those remaining on the Register on the 31st December of each of those Years.

			AD	DED TO TI	IE REGISTE	R.	DEDUCT	ED FROM		ING ON EGISTER
*******			New V	essels.	То	tal.	THE RE	GISTER.	on 31st D	
			Vessels.	Tons. (Net.)	Vessels.	Tons. (Net.)	Vessels.	Tons. (Net.)	Vessels,	Tons. (Net.)
						19	06.	•		
Sailing Vessels Steamers	•••	•••	4 11	367 4,368	15 23	8,637 5,245	35 4	8,327 379	316 292	41,427 81,333
TOTAL	•••	•••	15	4,735	38	8,882	39	3,706	608	122,760
						19	07.			
Sailing Vessels Steamers		•••	5 15	2,102 6,978	17 21	5,092 7,922	10 8	2,552 626	823 305	43,967 88,629
Тотаь	•••	•••	20	9,080	38	13,014	18	3,178	628	132,596
					<u> </u>	19	108.			
Sailing Vessels Steamers	•••	•••	. 14	188 12,958	19 81	5,177 19,667	27 11	4,778 978	315 325	44,366 107,323
TOTAL		•••	21	13,091	50	24,844	38	5,751	610	151,689

Nate.—The number and tonnage of Vessels Built in the Dominion in each year cannot be stated. Particulars of vessels built "at Ports in British Possessions" (exclusive of vessels built in the United Kingdom) and registered in the Dominion were as follows:—

-			19	06.	10	07.	. 19	08.
Sailing Vessels . Steam Vessels .	::	::	Vessels,	Tons (Net.) 367 518 885	Vessels. 4 8 12	Tons (Net.) 232 67 299	Vessels. 7 10 17	Tons (Net.) 133 402 535

16189.

No. 24.—Total Value of the Imports and Exports of Merchandise and of Bullion and Specie in each of the Years 1906, 1907, and 1908.

	•	•					IMPORTS.			EXPORTS.	:
		YE	ARS.			Merchandise.	Bullion and Specie.	TOTAL.	Merchandise.	Bullion and Specie.	TOTAL.
1906 1907 1908				•••	•••	£ 14,306,058 16,540,454 17,249,533	£ 905,345 762,407 221,751	£ 15,211,403 17,302,861 17,471,284	£ 15,577,927 17,864,667 13,894,985	£ 2,517,210 2,204,290 2,422,509	£ 18,095,137 20,068,957 16,317,494

No. 25.—Value of the Imports and Exports (including Bullion and Specie) at the several Ports in the Dominion in each of the Years 1906, 1907, and 1908:

_		Ímports.			EXPORTS.	
Ports.	1906.	1907.	1908.	1906.	1907.	1908.
Auckland New Plymouth Waitara Wellington Napier Nelson Lyttelton and Christchurch Dunedin Invercargill and Bluff Harbour Hokitika Greymouth Oamaru Kaipara Poverty Bay Wanganui Wairau and Picton Westport Timaru Patea	\$ 3,591,342 92,068 4,760,435 338,224 134,998 2,585,039 2,295,864 422,418 12,471 76,946 62,312 67,23 68,879 183,561 32,457 34,442 240,604 21,375 2,137	£ 4.533,999 116,220	4,671,295 122,110 5,040,901 467,637 140,856 2,627,623 2,499,019 521,480 22,096 109,590 66,323 14,966 139,714 259,428 32,205 63,590 317,114 259,904 11,152	\$ 3,168,927 482,728 189,143 3,405,008 1,406,362 70,281 2,837,953 1,607,362 978,708 33,660 395,557 260,884 161,428 874,258 874,258 576,937 1,102,719 363,039	£ 3,472,405 627,917 286,172 3,919,002 1,784,885 79,341 1,538,415 1,180,867 31,213 343,890 249,628 125,487 993,367 468,307 309,923 49,903 1,216,642 524,359	£ 2,900,551 437,865 284,315 2,924,727 77,937 2,072,382 1,281,602 1,072,349 31,531 368,076 204,937 143,628 865,159 368,770 257,907 55,438 900,201 500,588
Parcels Post	219,108 ; -15,211,403	310,219 -17,302,861	323,481 17,471,284	21,540 18,095,137	27,395	37,109 16,317,494

No. 26.—TOTAL VALUE of IMPORTS and EXPORTS (including BULLION and SPECIE) from and to EACH COUNTRY, distinguishing the EXPORTS of DOMESTIC and OTHER PRODUCE; during the Year-1908.

			1 2		Type with a second seco	Exports.	
	COUNTRIES.	•		Imports.	Produce of New Zealand.	Produce of other Countries.	TOTAL.
United Kingdom British Possession		ar ,		0,441,837	13,112,892	£ 30,887	£ 13,143,780
Gibraltar	,	· · · · · · · · · · · · · · · · · · ·		.1	12,752		12,752
Malta	•••	•••		682	17	10	27
St. Helena	•••	•••	:	. 2	- },	`i	
Cape Colony		•••		5,085	31,562	8	31,570
Natal		•••		371	54,663	· 19 ·	54,682
British East A	lfrica	•••	ward or		5 12	<u> </u>	5
Transvaal		•••		∘38	200	2:	202
Orange River	Colony	i		<u></u>	11	<u> </u>	11 :
Rhodesia	· · · · · · · · · · · · · · · · · · ·			′ شش	25	· 1	26
Mauritius	***, ***	••• ••• •	· ·	. 50	1		1 .
Seychelles	***	•••	"	3,288		·	2
Aden	*** ***	•••		267			الهواليون بلاي ت .
India	*** 5***	•••		361,362	645	270	915
Ceylon	_ ••• <u></u>			210,675	106,231		106,231
Straits Settler		****	;	54,152	38	· , — .	: 381
Christmas Isla	and	•••		3,250	; <u></u>	_	
Hong Kong				17,394	6,273	729	7,002
Commonweal		a:	5		: 111	1 (3
Western				159,035	17.324	- 336	17,660
South Au	stralia	***		62,174	35,843	281	36.124
Victoria		***	13	895,257	731,880	32,374	764.254
New Sout		•••	7 64 S	1,658,498	1.194.416	60,567	1,254,983
Queenslar	ıd		.X	3,908	8.249	1.034	9,283
Tasmania			: " !"	62.554	16.652	4,205	20.857
Fiji				557.709	50.186	21.952	72.138
Malden Islan	d			8.430	350	191	L. Strett v 94
Norfolk "	(() 9 8 9 1 1 2 1 1 1 1 1 1 1 1 1 1 1 1 1 1 1 1	, (ess		188	501	666/ 1	1,167
Banks		***			129	-125	254
. Ocean			£	4,689	1 ≥		: - <u>L</u> TA
Fanning Isla	nd ba		-33 4	1 200	N ≅≟ √ 3	8	â
Dominion of	Canada		303	268,259	22.343	1.708	24.051
British West	Indies			1.121		2:43	3
King Edward				. <u>. 25</u> 470	P 至	34	346
4. 1-2 1, 7247		***	1	A Control of the Cont	" atta water		1. 1. 1. 1. 1. 1. 1. 1. 1. 1. 1. 1. 1. 1
Тот	L BRITISH I	Possessions		4,338,439	2,289,998	124,523	2,414,521
	, ,		15.6	MITTER WATER	The Addition of the Control	27.7. No 40.264 ///	and the state of the state of
Tor.	al British 1	EMPIRE	i [14,780,276	15,402,891	155,410	15,558,301
	The second second	************		3.8324.42.27	ALLTERDITATE	La mar contract of the contract	· The walk of the control of the

See note (a) on the next rage.

No. 25.—TOTAL VALUE of IMPORTS and EXPORTS (including Bullion and Specie) from and to EACH COUNTRY, distinguishing the EXPORTS of DOMESTIC and OTHER PRODUCE, during the Year 1908—continued.

	•					!			EXPORTS.	
COUNTRIES.							IMPORTS. (a)	Produce of New Zealand.	Produce of other Countries.	Total.
tal British l	Empire	-Bro	ight fo	orward	·		£ 14,780,276	£ 15,402,891	£ 155,410	£ 15,558,301
reign Coun							-10		1	_
Russia Sweden	•••`	•••	•••	•••	•••	•••	516 14,748	7 13		7 13
Norway		•••	•••	•••	•••	•••	11,930	15		15
Denmark	٤	•••	***	•••	•••		4,147	. 19	l l	19
Germany		•••	•••.	•••	***	•••	389,531	39,751 2,757	140 186	40,191
New Bri Caroline		•••	•••	•••	•••	•••		1,863	186	2,943 1,913
Holland		•••	•••	•••	•••	•••	44,017	1,005	_ "	. 8
Java	•••	•••	•••	•••	•••		97,059	1	-	1
Sumatra		•••	•••	•••	•••	•;•	503	12,221	_	12,221
Belgium France	•••	•••	•••	•••	•••	•••	104,647 103,204	12,221	- 91	12,221
Madagas		•••	•••		•••	•••	27	l		
Algeria	•••	•••	•••	•••	•••			3	-	3
Low or l				•	•••	•••	4 791	1.538	I,	1 -00
New Cal Society			•••	•••	•••	• • •	4,72 1 . 7,68 1	18,669	51 11,235	1,589 29,904
Portugal		•••	•••	•••	•••	•••	3,871			
Spain	•••	•••	•••		•••	•••	5,786	I -	-	_
Canary 1	slands		•••	•••	•••	•••	118	I	-	÷ "^
Italy Switzerl	ond bre	•••	•••	•••	•••		22,581 15,507	76 27		76 27
Austria-	auu Hungar	ν	•••	•••	••	•••	12,044	300	-	300
Greece		•••	•••	•••		;	18,891	l –	-	_
Turkey	•••	•••	•••	•••	•••	•••	2,772	I -	-	
· Asia Mir		•••	•••	•••	•••	•••	31,040 931	- ,		- 7
Egypt Arabia	•••	•••	•••	•••	•••		1,306	l – '		_ '
Persia	•••		•••		•••	•••	571	_] -	_
Borneo	•••	•••	•••	•••	•••	•••	128		1	
China	•••	•••	••••	•••	•••	•••	7,005 88,211	85 73	7 75	92 148
Japan Pacific I	elande :	•••	•••	•••	•••	•••	00,211	1 "	"	. 148
Frie	ndly Is		•••		••• *	.:.	29,426	32,595	16,966	49,561
Nav	igator	**	•••	•••	•••	•••	3,452	29,639	10,745	40,384
	Hebri mon Is		•••	••• _.	•••	•••	$\frac{2}{2}$	1,252 287	252 458	1,504 745
	mon 18 prise		•••	•••	•••	•••	4,461	959	.56	1,015
' New	Guine	,, a	•••		:	•••	.1	_	-	
United S	tates	•••	•••	•••	•••	•••	1,644,012	325,490	925	326,415
Philippi		ads	•••	•••	•••	•••,	12,945 80	3,705 209	53	3,758 211
Sandwic Mexico			••••		·/··		_ 55	203		1
Foreign ⁱ	West In	ndies	•••			•••	3,050	_	-	
South A	merica	:						ł	1	:
Per		•••	••••	•••	•••	•••	_ 34	5,383	225,921	231,304
	guay entine	Repub	lic		•••,	•••	- 5	752	220,321	781
Chi	li		•••	•••	•••,	***	5	2,301		2,301
Bra			•••	•••	•••	•••	31	1,115	12	1,127
		٠.	•				ľ		·	
	TOTAL	For	ign (Count	ries	•••	2,691,008	491,639	267,554	759,198
	TOTAL	,	••••			•••	17,471,284	15,894,530	422,964	16,817,494

(a) Preferential treatment was accorded to certain goods, when the produce or manufacture of some part of the British Dominions, under the New Zealand Tariff Act of 1907, on importation into the Dominion during the year 1908. For details, see Table No. 29, pp. 241-3.

· Certain goods, the produce or manufacture of British South Africa, were also admitted into New Zealand at special preferential rates of duty in 1908. See note (a) page 243.

No. 27.—QUANTITIES and VALUE of PRINCIPAL ARTICLES (including BULLION and SPECIE) IMPORTED from VARIOUS COUNTRIES during the Year 1908.

ARTICLES, AND COUNTRIES WHENCE IMPORTED.	Quantities,	Value.	ARTICLES, AND COUNTRIES WHENCE IMPORTED.	Quantities.	Value.
Acids and Alkalies: United Kingdom Commonwealth of Australia:	·	£ 35,661	Bark for Tanning: United Kingdom Commonwealth of Australia:	Tons. 55	£ 968
Victoria	-	4,128	South Australia	556	6,002
New South Wales Other British Possessions	_	3,925 207	Victoria New South Wales	1,947 88	20,323 1,018
Germany		2,341	Tasmania	788	7,211
France Other Foreign Countries	_ _ _ _	4,139 672	Other British Possessions Foreign Countries	46	110 630
			Foreign Countries		
Total	_	51,073	Total	3,485	36,262
•			Beer: United Kingdom	Gallins. 277,313	52,607
Apparel and Slops (see also "Hosiery"):			Commonwealth of Aus-	4,852	1,042
United Kingdom		700,688	tralia S	5,288	1,136
Commonwealth of Aus-		• 00,000	Other Foreign Countries	944	180
tralia: Victoria		12,591	Total	288,397	54,965
New South Wales		11.753	Belting of all kinds:	200,001	
Dominion of Canada Other British Possessions		1,725 222	United Kingdom	_ '	26,151
Germany	<u> </u>	7.325	Commonwealth of Aus-	_	2,436
Belgium	_	13,334	Dominion of Canada	_	168
United States		1,730 25,273	Foreign Countries		1,281
Other Foreign Countries	- 1	187	Total		30,036
Total		774,828	Bicycles and Tricycles,		· ·
rms and Ammunition (see also "Dynamite and Blasting Powder"): Cartridges: United Kingdom			(see under "Carriages, &c.," for Motor Cycles): United Kingdom Commonwealth of Aus-		116,961
United Kingdom	No. 5,259,982	17,716	tralia:		
British Possessions	1,950,940	927	Victoria	_	55,630 2,670
United States Other Foreign Countries	12,345,290 69,800	9,417	New South Wales Tasmania	=	2,679 19
m., .			Dominion of Canada		1,112
Total	19,626,012	28,120	Germany United States	= 1	3,501 2,995
			Other Foreign Countries		1,120
Cartridge Cascs:	No.		Total	,	184,017
United Kingdom United States	230,375 1,700	333	·, ·		
	232,075	343	Books: United Kingdom	_ '	146,493
Total	252,075	243	Commonwea h of Australia: Victoria		25,869
Firearms (including parts):	1	100 254	New South Wales	- 1	24,032
United Kingdom British Possessions	= 1	20,174 392	Other Commonwealth		100
Belgium	-	1,445	Other British Possessions	= 1.1	1,500
Other Foreign Countries	= +	6,670 592	United States Other Foreign Countries	= +	8,643 645
· ;		<u> </u>]		
Total		29,278	Total		207,282
ags and Sacks : Corn Sacks :	Dozens.		Boots and Shoes : United Kingdom Hong Kong	Doz. Prs. 93,924 18	214,029 23
United Kingdom	325,021	107,078	Commonwealth of Aus- tralia:		man and a second
'Uommonwealtn or Aus.		,	Victoria	4,193	20,667
tralia : South Australia	104	29	Dominion of Canada	1,819 3,213	4,213 8,815
Victoria	36,015	9,891	United States	7,570	27,047
New South Wales	88,909	25,659	Other Foreign Countries	1,035	1,684
Total	450,272	142,715	Total Brushware and Brooms,	111,772	276,428
All ather hinds for star			including Materials:		
All other kinds (see also Woolpacks, &c."):	Dozens.		United Kingdom	-	45,169
United Kingdom	3,272	786	Commonwealth of Aus-	-	4,007
India Commonwealth of Aus-	70,834	13,941	Other British Possessions	-	171
tralia }	24,976	3,501	Germany United States	= 1	2,422 3,703
Other Foreign Countries	2,964	856	Other Foreign Countries	-	1,268
Total	102,046	18,584	Total		56,740
		-	Total		30,120

No. 27.—QUANTITIES and VALUE of PRINCIPAL ARTICLES (including Bullion and Specie) Imported from various Countries during the Year 1908—continued.

ARTICLES, AND COUNTRIES WHENCE IMPORTED.	Quantities.	Value.	ARTICLES, AND COUNTRIES WHENCE IMPORTED.	Quantities.	Value.
Candles : United Kingdom	. Lbs	£ 26,847	Clocks:		£
India	1 471.248	8,792	United Kingdom British Possessions	`	5,516 233
Other British Possessions	15.064	421	Germany United States		2,901
Foreign Countries	648	32	United States Other Foreign Countries	-	12,015
: Total	. 1,989,065	36,092		- -	210
Canvas : United Kingdom			Total	·	20,875
Commonwealth of Aus.		58,130			
Commonwealth of Aus-	_	1,988	Coal:	Tons.	250
Dominion of Canada	-	974 4,465	United Kingdom Commonwealth of Aus-	270	256
Surprise Islands		4,103	tralia:		
Total		65,599	Victoria New South Wales	287,535	13 274,336
		00,000	Total	287,808	274,605
arpeting and Drugget- ing:		,		201,000	211,000
United Kingdom	<u> </u> :::	68,444	,		
British Possessions Foreign Countries	· =	1,656 375	Coke:	Tons.	•
1. N. 1.	<u> </u>		United Kingdom New South Wales	147	564
Total	_	70,475		3,749	6,619
Carriages and Carts:			Total	3,896	7,183
Motor Cars, Motor Cycles,	 :				
for Motor Cars:	į.		Cocoa Beans:	Lbs.	
for Motor Cars: United Kingdom Commonwealth of Australia Dominion of Canada	i -,	162,383	United Kingdom Commonwealth of Aus- (110,239	4,248
tralia	··· —	10,481	tralia	30,645	1,330
		10,244	Other British Possessions	52,333 37,488	2,518 [,] 1,464
Belgium		819 10,683	United States	35,899	1,516
France		7,386	United States Navigator Islands Other Foreign Countries	50,711	1,845 448
Total		201,996		;	
Materials for Automobiles,			Total	332,326	13,864
So.:	,	, .			• • • • • • • • • • • • • • • • • • • •
United Kingdom		36,657	Cocoa and Chocolate:	Lbs. 361;566	
Commonwealth of Aus-	· :: - :	5,206	United Kingdom British Possessions Holland	22,152	37,783 1,978
Dominion of Canada	·	78	Holland	155,107	18,286
United States	() —	2,677 1,784	Other Foreign Countries	10,665	706
Other Foreign Countries	· · -	1,581	Total	549,490	58,753
Total	-	47,933			
All other Garriages and		. ,	Coffee, Raw and Roasted:	72.	
Carts (including Materials):			United Kingdom	Lbs. 25;168	1,178
United Kingdom Commonwealth of Aus-		57,324	United Kingdom Commonwealth of Aus-	195,943	6,562
Commonwealth of Aus-			tralia Other British Possessions	36,870	1,089
New South Wales	_	,9,800	Foreign Countries	5,403	166
Other Commonwealth	· 🗕	2,510	Total	263,384	8,995
States Dominion of Canada	. ∸	. 1,248			
United States Other Foreign Countries	l	26,821 610	Confectionery (including Fancy Chocolete):		
1	<u> </u>		United Kingdom	_	68,608
Total	·	97,808	Commonwealth of Aus-		2,871
ement:	Barrels,		Other British Possessions	<u> </u>	289
United Kingdom New South Wales	152,528 6	68,458 9	Switzerland United States	· <u></u> ·	2,669 3,749
United States		. ,6	Other Foreign Countries	=	1,673
Total	152,543	68,468	Total		79,859.
thing Porcelain, and					,
Parianware (see also	·		Copper, Pig, Bar, Sheet, and Tube :	Cwts.	
	`	38,355	United Kingdom	5,081	22,830
British Possessions	_ :	371	Commonwealth of Aus-	2,396	9,863
Germany		7,506	Germany	362	1,699
Other Foreign Countries		1,721 680	Germany Other Foreign Countries	177	885
Total		43,633	Total	8,016	84,777
errett Englishin		****) · · · · · · · · · · · · · · · · · · ·		

No. 27.—QUANTITIES and VALUE of PRINCIPAL ARTICLES (including BULLION and SPECIE) IMPORTED from VARIOUS COUNTRIES during the Year 1908—continued.

ARTICLES, AND COUNTRIES WHENCE IMPORTED.	Quantities,	Value.	ARTICLES, AND COUNTRIES WHENCE IMPORTED.	Quantities.	Value.
Cordage and Twine: (a)		£	Drugs, Chemicals, and Druggists' Wares—cont.		£
United Kingdom Commonwealth of Aus-		56,532	Skeep Din:		
tralia (-	2,798	Skeep Dip: United Kingdom		40,095
Other British Possessions United States		1,018 1,315	Commonwealth of Aus-	·	864
Other Foreign Countries	_	632	United States	-	4
Total		62,295	Total	_	40,963
Cotton, Raw: United Kingdom	Lbs. 20	1	Other: United Kingdom Commonwealth of Aus-	_	41,270
Cotton Piece Goods: United Kingdom Commonwealth of Aus-	-	696,503	tralia: Victoria New South Wales Other British Possessions		6,025 18,7 99 61
tralia : Victoria	_	12,941	Sweden	= 1	2,344
New South Wales	_	51,592	Germany		4,882 7,007
Other Commonwealth	_	1,830	Other Foreign Countries	. =	3,717
States } Dominion of Canada Other British Possessions		1,820 13	Total		84,105
Germany Holland		2,784 2,363			
Belgium	'	1,448	Dynamite and Blasting		. ,
United States Other Foreign Countries		38,915 1,192	Powder (including Lithofracteur and Cor- dite):	Lbs.	٠,
Total		811,896	United Kingdom New South Wales	1,155,931 3,240	31,477 92
Drapery (including Tailors' Trimmings, Lace, and			Total	1,159,171	81,569
Ribbons): United Kingdom Commonwealth of Aus-		497,761	Earthenware (see also "Chinaware"):		-
tralia : Victoria		9,294	United Kingdom	-	96,122
New South Wales	· ·	11,874	"Chinaware"): United Kingdom Commonwealth of Australia	٠	3,228
Other British Possessions Germany	=	669 4,921	Other British Possessions	,	70
Japan		3,866	Germany	 . ,	5,427
United States Other Foreign Countries	-	2,237 1,428	France Other Foreign Countries	:	5,760 2,898
Total		582,050	Total	· · · · ·	113,000
Drugs, Chemicals, and Druggists' Wares. (See also" Acids and Alkalies.")					
Gream of Tartar: United Kingdom	Lbs.		Fancy Goods and Toys:		١
United Kingdom Commonwealth of Aus-	118,868	4,435	United Kingdom Commonwealth of Aus-	; · `	157,202
- tralia }	129,971	4,561	tralia		1.
Dominion of Canada Germany	1,904 82,544	8,136	tralia Victoria New South Wales	·	6,001 80,770
France	930,494	33,999	New South Wales Other British Possessions	 	608
Other Foreign Countries	39,200	1,586	Germany France		82,419
. Total	1,802,981	47,783	Japan		2,576 5,817
Cyanide of Potassium and			United States Other Foreign Countries	=	14,054 979
Sodium:	Tons.	g : 000	matal .		050 404
Victoria Germany	4,027	54,928 158 12	Total	-	250,426
Total	4,029	. 55,098	Fish, Potted and Pre-		1 94 9 5 4 9 74 9
Medicines, Patent and Pro-			served: United Kingdom	Lbs. 1,401,064	28,581
prietary: United Kingdom Commonwealth of Aus-		. 79,815	Commonwealth of Aus- tralia Dominion of Canada	164,702 887,460	5,507 23,560
, tralia :			Other British Possessions	8,726	1 989
Victoria New South Wales		{ 6,601 } 45,599	Norway	113,606 ¹¹ 60,149	4,303
Other British Possessions		2,009	Germany Portugal	47,740	2,450 1,564
Germany United States	= '	1,640 29,646	United States Other Foreign Countries	289,044 23,801	6,239
Other Foreign Countries		961	Osnor Poteign Connertes	20,001	901
Total	-	166,271	Total	2,946,292	73,358

⁽a) Inclusive of textile Hawsers and Nets and Netting, but exclusive of Iron and Steel Cordage, for which see p. 232.

DOMINION OF NEW ZEALAND.

No. 27.—QUANTITIES and VALUE of PRINCIPAL ARTICLES (including Bullion and Specie) imported from Various Countries during the Year 1908—continued.

· t					
ARTIOLES, AND COUNTRIES WHENCE IMPORTED.	Quantities.	Value.	ARTIOLES, AND COUNTRIES WHENGE IMPORTED.	Quantities.	Value.
Flour,:	Centals.	£	Glass and Glassware .		£
United Kingdom Commonwealth of Aus- tralia:	23	36	Bottles, Empty: United Kingdom Commonwealth of Aus-	-	39,038
South Australia Victoria New South Wales	48,147	23,598 88,016	tralia:	1	6,949
New South Wales	192,315 47,644	23,152	Victoria New South Wales	=	12,104
Other British Possessions United States	661 1,736	315 941	Other British Possessions Germany	_	412 9,570
			United States	- - - -	5,215 759
Total	290,526	136,058	Other Foreign Countries		74,047
Fruit : Bottled and Preserved :			Total	_	
United Kingdom	- 1	230	Plate Glass: United Kingdom Commonwealth of Australia		28,729
Singapore Commonwealth of Aus-	- i	10,073	Commonwealth of Aus-		616
tralia Other British Possessions	_	13,736 345	tralia }		7,034
United States	=	12,464	Belgium Other Foreign Countries		1,565
Other Foreign Countries		176	Total		37,944
Total		37,024			
Dried:	71.		Window Glass: United Kingdom		20,608
Currants and Raisins: United Kingdom	Lbs. 221,074	3,000	Commonwealth of Aus \		178
Commonwealth of Australia:		•	Belgium		15,190
·Victoria	977,915	13,460	Other Foreign Countries		707
New South Wales Other British Possessions	183,385 30,626	2,570 440	Total		36,683
Spain	60,404	1,319	Other Glass and Glassware:		
Greece Turkey	1,652,819 101,041	17,773 1,352	United Kingdom Commonwealth of Aus-	-	32,749
Asia Minor	1,711,620	20,514	tralia :	•	4 101
Other Foreign Countries	966,225 111,094	15,582 1,328	Victoria Other Commonwealth)	_	4,134
	6,016,203	77,338	l States		1,100 14,588
Total		******	Germany Belgium	<u> </u>	3,880
Other:	Lbs.		Belgium United States Other Foreign Countries	_	13,813 1,589
United Kingdom Commonwealth of Aus-	1,403,598	12,621	}		71,853
tralia }	840,849	4,540	Total		
Other British Possessions	45;238 691,631	416 7,645	Grain:		
Greece	102,617	927	Oats: United Kingdom	Centals,	38
United States	163,262 1,446,510	1,285 21,863	United Kingdom Cape of Good Hope Commonwealth of Aus-	8,329	3,053
Other Foreign Countries	262,453	2,769	tralia:		
Total	, 4,456,158 ·	52,066	Victoria Other Commonwealth }	20,779 3,948	8,454 1,305
Fresh: (a). Commonwealth of Aus-			States f		
tralia:	_	2,496	Total	33,100	12,850
Victoria		12,415	Rice:	Crots.	16
New South Wales Tasmania		52,114 7,353	United Kingdom Singapore	10,168	4,815
Fiji	·	59,182	British India Hong Kong	3,246 6,398	1,655 4,391
Other British Possessions	=	2,008 674	Commonwealth of Aus-	, ,,,,,,	, ,,
Italy South Sea Islands (Native)		1,087 29,117	tralia : Victoria	19,210	13,715
United States	_	15,420	New South Wales	28,991 400	16,340 290
Total ·		181,861	Other British Possessions Japan Other Foreign Countries	4,626 2,572	3,424 1,745
Furniture, Cabinetware,					46,391
and Upholstery: United Kingdom		26,315	Total	70,627	70,071
Hong Kong Commonwealth of Aus.	=	1,686 4,179	Grindery: United Kingdom		30,020
Dominion of Canada	_	18,317	Commonwealth of Aus-		13,1.24
Other British Possessions	-	126	tralia : Victoria	— .	6,565
Germany	= '	2,779 5,927	New South Wales	_	8,374 148
Austria-Hungary			Other British Possessions		
Austria-Hungary	1	1,775	.United States		7,620
Austria-Hungary Japan United States Other Foreign Countries	- <u>-</u>	1,775 12,839 506	.United States Other Foreign Countries	=	7,620 294 48,016

⁽a) Exclusive of Lemon and Orange Peel in brine, and Frait-pulp.

No. 27.—QUANTITIES and VALUE of PRINCIPAL ARTICLES (including BULLION and SPECIE) IMPORTED from VARIOUS COUNTRIES during the Year 1908—continued.

ARTICLES, AND COUNTRIES WHENCE IMPORTED.	Quantities.	Value.	Artioles, and Countries whence Imported.	Quantities.	Value.
Haberdashery : (a) United Kingdom Hong Kong		£ 135,850	Iron and Steel—cont. Hoop (not Galranized): United Kingdom	Tonis. 2,610	£ 24,537
Commonwealth of Australia:		0.010	New South Wales Foreign Countries	34	47 422
Victoria New South Wales Germany	Ξ	2,212 4,119 1,586 4,132	Total	2,647	25,006
United States Other Foreign Countries		1,174	Pipes and Fittings: United Kingdom	Tons. 15,668	189,729
Total	_	149,074	Commonwealth of Aus-	715	12,108 2,987
Hardware, Hollow-ware, and Ironmongery: (b) United Kingdom Commonwealth of Aus-	-	367,237	Domit.ion of Canada United States Other Foreign Countries	173 145	2,550 2,030
tralia : Victoria New South Wales	_	3,724 6,192	Total	16,875	209,404
Other British Possessions Germany	=	854 13,570 59,817	Plate and Sheet (not Gal- vanized): United Kingdom	Tons. 7,511	69,335
Other Foreign Countries		1,212	Commonwealth of Aus-} tralian Dominion of Canada	272	3,363 34
Total, Hats and Caps :		452,606	Foreign Countries Total	7,822	73,244
United Kingdom	=	98,444 32	Fencing Wire (including		
Commonwealth of Aus-} tralia	_	4,813 2,913	Barbed Wire): United Kingdom Commonwealth of Aus-	Tons. 7,664	90,775
United States Other Foreign Countries		1,574 1,591	tralia } Sweden Germany	120 1,783	395 2,147 15,473
Total	_	109,867	Belgium United States	138 6,424	1,279 69,161
Hatters' Materials: United Kingdom Commonwealth of Aus-		17,489 2,727	· Total	16,114	179,230
tralia } Other British Possessions Foreign Countries	=	1,620 950	Wire Netting: United Kingdom Commonwealth of Aus-	_	40,912 1,028
Total		22,736	Foreign Countries		42
Hosiery: United Kingdom		187,114	Total ·		41,982
British Possessions Germany Other Foreign Countries	=	1,293 2,261 928	Wire, Telegraphic and Tele- phonic: United Kingdom	Tons. 358	16,679
Total		191,596	New South Wales Total	358	16,698
Iron and Steel:	Tons.				
United Kingdom India Commonwealth of Aus-\	8,017 1,185 2,081	34,903 4,330 8,752	Cordage: United Kingdom Commonwealth of Aus-	Civits. 14,460 2,504	80,408 6,299
tralia f	11,283	47,985	tralia S Foreign Countries	142	206
Bar, Bolt, and Rod: United Kingdom	Tons,		Total	17,106	36,908
Commonwealth of Aus- (901	187,332 7,838	Galranized: Corrugated Sheet: United Kingdom	Cwts. 266,367	222,236
Foreign Countries Total	22,669	1,313	Commonwealth of Aus-		789
Bolts and Nuts: United Kingdom	Cwts.		Total	267,157	222,975
Commonwealth of Australia	364	32,795 444	Plain Skeet: United Kingdom		60,954
United States Other Foreign Countries	1,706 23	2,290 38	New South Wales Foreign Countries	198	83 164
Total	33,462	35,567	Total	70,940	61,201

No. 27.—QUANTITIES and VALUE of PRINCIPAL ARTICLES (including BULLION and SPECIE) IMPORTED from VARIOUS COUNTRIES during the Year 1908—continued.

ARTICLES, AND COUNTRIES WHENCE IMPORTED.	Quantities.	Value.	ARTIOLES, AND COUNTRIES WHENGE IMPORTED.	Quantities.	Value.
Iron and Steel-cont.			Linen Piece Goods:		£
Railway and Tramway Plant:			United Kingdom	-	55,206
	No.	g i	Commonwealth of Aus-	-	9,120
Locomotives:	1	484	Other British Possessions	- 1	174
			Foreign Countries		467
71 - 27	Tons.		Total	- 1	64,967
Rails: United Kingdom	17,297	125,846	T		
New South Wales	22 97	226 1,951	Live Stock: Horses:	No.	
United States Other Foreign Countries	4	40	United Kingdom	9	2,800
•	17.490	100.000	Commonwealth of Aus-	82	6,869
Total	17,420	128,063	tralia J Norfolk Islands	2	50
Other Railway and Tram-			Total	93	9,719
way Plant:		00.745	Total	0.,	0,120
United Kingdom Commonwealth of Aus-		89,545	Machinery and Ma-		
tralia		2,131	chines:		
Foreign Countries		2,237	Agricultural (including Agricultural Imple-		
Total		93,913	ments): (a)		40,263
			United Aingdom Commonwealth of Aus-	_	20,203
Transle (C-H D)	Cwts.		tralia :		0.010
Kapok (Cotton Down): United Kingdom	2	11	Victoria New South Wales	_	9,618 4,313
India	3,168 2,327	8,294 6,975	Other Commonwealth		182
Singapore Commonwealth of Aus-	85	268	States } Dominion of Canada	_	26,793
tralia ∫		33,165	United States	_	67,080
Java Other Foreign Countries	11,403 227	55,165 573	Other Foreign Countries		83
· ·	17.010	40.000	Total	_	148,332
Total	17,212	49,286	Dairying (including En-		
•			gines):		
Lamps, Lanterns, and]		United Kingdom Commonwealth of Aus-	_	5,399
Lampwick:	_	29,934	tralia:		ł
United Kingdom British Possessions	-	1,899	Victoria		11,663 3,630
Germany	=	8,596 13,284	New South Wales Other British Possessions	_	3,030
United States Other Foreign Countries	_	1,283	Sweden	_	5,457
		54,996	Denmark Germany		2,086 1,576
Total		01,000	United States	-	5,416
Lead, in pigs, bars,			Other Foreign Countries		361
Lead, in pigs, bars, pipes, and sheet: United Kingdom		5,012	Total	-	35,624
Commonwealth of Aus-	_	0,012			.
tralia :		31,143	Dredging: United Kingdom		5,898
New South Wales Other Commonwealth)	-	2,470	Victoria	-	331
States	_	1	United States		558
Dominion of Canada United States	=	2,720 2	Total		6,787
		41 047			
Total	1 -	41,347	Electric: United Kingdom	_	162,618
		 	Commonwealth of Aus-	1	İ
Leather, Unmanufac-			tralia : Victoria	l _	9,316
tured (except Chamois): United Kingdom		47,098	New South Wales	-	19,945
Commonwealth of Aus-			Other British Possessions Germany	=	8,069
tralia : Victoria	195,314	39,408	Belgium	-	15,017
New South Wales	76,979	18,394	United States Other Foreign Countries	=	42,966 865
Other British Possessions United States	1 101 000	2,377 28,631	1		.
Other Foreign Countries	12,083	3,307	Total		258,851
Total	855,336	139,215	Engines, Gas and Oil:		go 00=
]			United Kingdom Commonwealth of Aus-	-	70,905
1				_	2,562
Chamois Leather: United Kingdom	_	1,204	tralia) Dominion of Canada	_	1,788 1,498
Commonwealth of Aus-	1 _	, 27	Belgium France	=	1,761
	/I		United States	-	20,258
tralia	1 —	1 876	Il Other Persian Countries		
Foreign Countries Total		1,606	Other Foreign Countries Total		1,798

(a) See also under "Tools and Implements."

H 5

No. 27.—QUANTITIES and VALUE of PRINCIPAL ARTICLES (including BULLION and SPECIE) IMPORTED from VARIOUS COUNTRIES during the Year 1908—continued.

		JUB COUNTRI		1	
ARTICLES, AND COUNTRIES WHENCE IMPORTED.	Quantities.	Value.	ARTICLES, AND COUNTRIES WHENCE IMPORTED.	Quantities.	Value.
Machinery and Ma- chines—cont. Engines, Portable, Steam, and Traction (including Boilers): United Kingdom Commonwealth of Aus-		£ 47,610	Manures of all kinds: United Kingdom India Seychelles Singapore Christmas Island Commonwealth of Aus-	Tons. 10,775 11,548 1,150 3,655 1,195	£ 39,270 63,782 3,288 11,356 3,250
tralia United States		3,138 815	tralia: Victoria New South Wales	7,886 11,650	27,324 48,669
Total	-	51,563	Other Commonwealth States Malden Island	1,674 3,064	1,705 8,430
Gas-making: United Kingdom Commonwealth of Aus- tralia		10,665	Ocean Island Dominion of Canada Germany Belgium Japan South Sea Islands (Native)	1,338 98 4,447 770 3,171 3,356	4,683 567 17,451 2,849 12,604 8,622
Total		10,743	Other Foreign Countries	65,828	204
Mining (including Engines and Boilers for Mining):			Matches and Vestas	Gross boses.	201,001
United Kingdom Commonwealth of Aus- tralia Germany		15,498 7,543 319	(wax): United Kingdom Commonwealth of Aus-	76,320 180	14,132 92
United States Total		14,060 37,420	Germany Belgium	9,669	161 1,675
			Total Mats, Matting, and Rugs:	86,819	16,060
Printing: United Kingdom Commonwealth of Australia Dominion of Canada	<u>-</u>	39,271 3,448 79	United Kingdom India Other British Possessions Japan Other Foreign Countries	=	26,929 3,982 2,027 1,764 480
United States Other Foreign Countries		5,904 762	Total	_	35,182
Total	-	49,464	Millinery: United Kingdom		60,771
Sewing: United Kingdom Commonwealth of Australia	<i>No.</i> 4,064 9 29	18,341 4,715	Commonwealth of Australia } Other British Possessions Foreign Countries	1	4,901 9 163
Dominion of Canada Germany United States Other Foreign Countries	1,085 1,316 5,255 125	8,632 4,971 16,960 557	Total Motor Cars (see under "Carriages" &c.).		65,844
Total	12,774•	49,176	Musical Instruments :	No. 2,448	59,928
Typewriters: United Kingdom Commonwealth of Aus-	No. 326 159	5,075 2,518	United Kingdom British Possessions Germany Other Foreign Countries	13 1,960 80	533 43,814 1,065
tralia	42 10	598 132	Total Other kinds, including	4,451	105,340
United States Total	1,119	8,697	Parts: United Kingdom Commonwealth of Aus-}		12,424
Other Machines and Ma-			tralia } Dominion of Canada Germany United States		2,192 1,975 6,305 8,882
chinery, including parts (For Locomotives, secunder "Iron, &c.—Rail way Plant"):			Other Foreign Countries		26,862
Plant"); United Kingdom Commonwealth or Australia;	-	100,163	Nails: United Kingdom	Crots, 22,923	17,327
Victoria New South Wales Other British Possessions	=	6,759 19,620 1,008	Commonwealth of Aus- tralia Dominion of Canada Germany	490 21,228 11,856	625 12,542 6,650
Germany United States Other Foreign Countries	=	3,871 87,036 1,270	Bolgium United States Other Foreign Countries	1,980 46,085 463	1,075 29,038 709
Total	_	169,227	Total	105,025	67,966

DOMINION OF NEW ZEALAND.

No. 27.—QUANTITIES and VALUE of PRINCIPAL ARTICLES (including Bullion and Specie) Imported from various Countries during the Year 1908—continued.

			s during the fear 1906-		
ARTICLES, AND COUNTRIES WHENCE IMPORTED.	Quantities.	Value.	ARTICLES, AND COUNTRIES WHENCE IMPORTED.	Quantities.	Value.
Oil: Kerosene: United Kingdom Commonwealth of Australia United States Total	Gallons. 6,450 266,851 5,019,507	£ 530 11,223 181,855 193,608	Plate and Plated-wares: United Kingdom Commonwealth of Australia Other British Possessions United States Other Foreign Countries	_ _ _	£ 84,004 4,308 58 1,685 901
			Total	– i	90,956
Other Mineral Oils: United Kingdom Commonwealth of Aus-} tralia Other British Possessions United States Other Foreign Countries Total	Gallons. 128,919 324,018 1,688 1,323,413 1,885	8,486 20,466 94 61,340 146 90,532	Potatoes (including Seed Potatoes): United Kingdom Commonwealth of Australia: Victoria New South Wales Tasmania Norfolk Island	Tons. 8 232 344 794 1	(a) 101 1,108 1,951 4,164 4
T:	Gallons.		United States Total	1,379	(a) 7,329
Linxeed: United Kingdom India Commonwealth of Australia Foreign Countries	313,552 13,030 4, 42 9 1,790	37,799 1,758 572 264	Railway Plant (see under "Iron, &c."). Rice (see under "Grain").		
Total	332,801	40,393	Saddlery and Harness		
Oil Cloth and other Floor Cloth: United Kingdom British Possessions Foreign Countries Total		121,855 1,184 622 123,661	(in cluding Whips, Saddlers' Ironmongery and other Materials): United Kingdom British Possessions United States Other Foreign Countries		68,010 878 3,406 138
	·		Total	-	(b) 72,432
Paints and Colours (ece also "Turpentine" and "Varnish"): United Kingdom Commonwealth of Australia Dominion of Canada Germany Holland United States United States Other Foreign Countries	Cwts. 80,234 1,075 6 1,057 278 436 4,028 51	100,170 1,939 20 1,645 1,196 1,503 10,191 66	Sago and Tapioca: Singapore	Cuts. 13,884 2,607 1,788 33	9,706 1,886 1,212 27 12,831
Total	87,165	116,730	Salt (including Rock Salt): United Kingdom	Tons. 6,994	18,930
Paper: Hangings: United Kingdom Commonwealth of Aus- tralia Dominion of Canada Germany		38,999 264 1,060 2,692	Common wealth of Australia	12,129 4 893 53 20,078	22,910 12 1,829 194 43,875
United States Other Foreign Countries	_	2,652 1,882	Secás:		
Total		42,549	Grass and Clover: United Kingdom Commonwealth of Aus-	Crots. 16,688 1,899	48,892 7,222
Printing: United Kingdom Commonwealth of Australia Dominion of Canada United States Other Foreign Countries	Civits. 92,203 2,256 112,630 12,440 1,745	86,172 1,871 72,104 7,950 1,506	tralia	605 7,614 1,449 4,414 46 82,745	2,897 26,068 3,487 10,115 41 98,172
Total	221,274	169,603			
Writing: United Kingdom British Possessions Germany United States Other Foreign Countries Total	28,448 695 1,043 2,163 576	\$6,295 1,139 1,305 3,071 926 52,730	Other kinds: United Kingdom Commonwealth of Australia Other British Possessions Holland Other Foreign Countries Total	=	40,532 8,264 218 1,984 1,280 47,278
		- 	-	-	

⁽a) Including 8l, the value of a quantity for which the weight was not stated.
(b) Excluding Harness Oil, Composition, and Leather Dressing valued at £1,582.

H 6

No. 27.—QUANTITIES and VALUE of PRINCIPAL ARTICLES (including BULLION and SPECIE) IMPORTED from VARIOUS COUNTRIES during the Year 1908—continued.

			1		
Articles, and Countries whence Imported.	Quantities.	Value.	Articles, and Countries whence Imported.	Quantities.	Value.
Silk Manufactures: United Kingdom Commonwealth of Australia:	_	£ 29,925	Stationery (a) (see also "Paper"): United Kingdom Commonwealth of Aus-	_	£ 160,263
Victoria New South Wales Other British Possessions	_	3,597 2,554 482	tralia: Victoria New South Wales	_	11,923 9,921
Japan Other Foreign Countries	=	22,568 1,218	Other British Possessions Germany United States	_	200 9,537 15,587
Total	_	60,844	Other Foreign Countries		3,573 211,004
Soap (including Soap Powder):			Sugar:		
United Kingdom Commonwealth of Aus- tralia:	_	22,126	Raw: Fiji Java	Crots. 761,470 118,104	492,895 63,285
Victoria	=	2,978 23,816 37	Total	879,574	556,130
United States Other Foreign Countries Total		12,720 417 62,094	Refined: United Kingdom	Cwts. 535	360
Spirits:			Commonwealth of Australia: Victoria	7,574	6,375
Brandy: United Kingdom Cape Colony	Gallons. 38,965 84	20,053 39	New South Wales Other British Possessions China	28,627 329 1	21,924 171 1
Commonwealth of Aus-	15,795 26,750	6,370 1 2,12 8	Total	37,066	28,831
Other Foreign Countries Total	81,895	38,738	Su_gical and Dental Instruments: United Kingdom		16 690
Geneva and Gin,			Commonwealth of Aus-	_	16,632 3,659 10
Unswectened: United Kingdom Commonwealth of Aus-	Gallons. 52,274 6,636	11,049 2,485	United States Other Foreign Countries	Ξ	12,310 881
tralia S Germany Holland	10,242 33,114	3,907 8,445	Total	_	33,492
Other Foreign Countries Total	104,648	26,830	Tea: United Kingdom India	<i>Lbs.</i> 4,918 549,531	251 19,346
Whiskey: United Kingdom	Gallons.		Ceylon Commonwealth of Aus- tralia:	5,082,999	199,843
Commonwealth of Aus-	593,056 12,555	216,461 4,418	Victoria New South Wales Other British Possessions	492,754 302,857 17,505	18,879 12,434 719
Dominion of Canada Foreign Countries	799 1,506	406 801	China	6,471,965	873 252,845
Total	607,915	222,086	Textile Piece Goods,		200,010
Spirits of Wins (including Methylated): United Kingdom	Gallons, 332	61	other than Silk, Cotton, Linen, or Woollen:		
New South Wales Other British Possessions Germany	83,879 1,254 2,440	6,328 101 137	United Kingdom Commonwealth of Aus- tralia	_	296,430 31,110
Total	87,905	6,627	Other British Possessions Germany Japan	=	443 3,254 14,175
All other kinds of Spirits	T	-	Other Foreign Countries Total		1,250 346,662
(including Bitters and Liqueurs): United Kingdom	_	15,024	Tin Place.		
Commonwealth of Australia	_	1,968 1,192	Tin, Block: United Kingdom Commonwealth of Australia:	Custa. 534	3,814
France United States Other Foreign Countries	=	1,814 944 1,079 498	Victoria New South Wales	1,108 1,626 140	7,695 11,574 971
CATAL TALONER CONTINUES		100	Tasmania	140	911

(a) Inclusive of Playing Cards and Writing Ink.

237

DOMINION OF NEW ZEALAND.

No. 27.—QUANTITIES and VALUE of PRINCIPAL ARTICLES (including BULLION and SPECIE) IMPORTED from VARIOUS COUNTRIES during the Year 1908—continued.

· · · · · · · · · · · · · · · · · · ·		11			
ARTIOLES, AND COUNTRIES WHENCE IMPORTED.	Quantities.	Value,	ARTIOLES, AND COUNTRIES WHENCE IMPORTED.	Quantities.	Value.
Tinned Sheets: United Kingdom	Cwts. 72,330	£ 60,591	Tools and Implements—		£
Commonwealth of Aus- tralia	2,533	2,471	All other Tools and Imple- ments:		
Total	74,863	63,062	United Kingdom Commonwealth of Aus- tralia:	_	69,104
Tinware:			Victoria New South Wales	=	1,396 2,292
United Kingdom	-	13,281	Other British Possessions Germany	_	414 1,916
British Possessions United States	=	1,267 1,190	United States Other Foreign Countries	=	86,538 310
Other Foreign Countries		208	-		161,970
Total	-	15,946	Total		
Tobacco: Unmanufactured:	Lbs.		Tramway Plant (see under		
Commonwealth of Aus-	3,788	218	"Iron, &c.")		
tralia J United States	17,746	903	Turpentine, Terebine,		
Total	21,534	1,121	and Driers: United Kingdom	Gallons. (b) 23,045	4,900
	•		Commonwealth of Aus-	262	87
Manufactured:	Lbs. 262,505	30,205	Germany	182	17 12 650
United Kingdom Commonwealth of Aus- tralia:			United States Total	92,512 (b) 116,001	13,659
Victoria New South Wales	932,890 45,781	97,589 5,233	1001	(0) 110,001	10,000
Other British Possessions United States	2,561 889,681	236 88,462	Umbrellas and Parasols		
Other Foreign Countries	45	5	(including materials for): United Kingdom		23,486
Total	2,133,463	221,730	Commonwealth of Aus-		1,602
			Fiji	-	15
Cigars, Cigarettes, and Snuff: United Kingdom Commonwealth of Aus-	-	90,072	Foreign Countries Total		25,261
tralia : New South Wales	-	5,744			
Other British Possessions Germany Foreign West Indies	- - - -	1,514 1,898	Varnish and Gold Size: United Kingdom	Gallons. 37,172	17,590
Foreign West Indies United States	_	3,034 32,339	Commonwealth of Aus-	2,707	1,423
Philippine Islands Other Foreign Countries	_	2,196 2,626	United States Other Foreign Countries	11,396 425	4,389 310
Total		138,918	Total		23,712
Tobacco Pipes and Cases, &c.:			Watches:	No.	
United Kingdom British Possessions		31,498 509	United Kingdom	34,296	15,826 904
Germany		1,638 2,433	United States	25,030	6,255 850
France Other Foreign Countries		638	Other Foreign Countries	2,765	
Total		86,716	Total	66,532	23,835
m to and townships		2 	Wax, Paraffin :	Lbs.	
Tools and Implements: Engineer's Machine Tools:			United Kingdom India	2,035 499,493	7,355
United Kingdom Commonwealth of Aus- \	_	31,094 6,508	Other British Possessions Germany	53,743 28	787
tralia J United States		0,008 14,460	United States	1,236,408	15,614
Other Foreign Countries		414	Total	1,791,707	23,813
Total	-	52,476	Wing		
Scythes, Spades, Shovels,			Sparkling:	Gallons.	18.000
and Forks: (a) United Kingdom	_	14,117	United Kingdom Commonwealth of Aus-	9,584 1,856	17,022 2,505
British Possessions United States	=	16 4,812	tralia France	3,452	6,132
Other Foreign Countries		63	Other Foreign Countries	723	1,823
Total	-	19,008	Total	15,115	26,982
			-		

 ⁽a) Ploughs and Harrows and certain other Agricultural Implements are included under "Machinery, Agricultural."
 (b) And 1,076 cwts, the value of which is included above.

¹⁶¹⁸⁹

No. 27.—QUANTITIES and VALUE of PRINCIPAL ARTICLES (including BULLION and SPECIE) IMPORTED from VARIOUS COUNTRIES during the Year 1908—continued.

ARTIOLES, AND COUNTRIES TO WHICH IMPORTED.	Quantities,	Value.	ARTIOLES, AND COUNTRIES TO WHICH IMPORTED.	Quantities.	Value.
Wine—cont. Other kinds: United Kingdom Commonwealth of Australia:	Gallons. 47,314	£ 15,461	Wool—cont. Scoured and Washed: United Kingdom New South Wales	<i>Lbs.</i> 5,697 8,215	£ ` 270 420
South Australia Victoria	29,221 29,143	9,839 10,492	Total	13,912	690
New South Wales Other British Possessions France Portugal Other Foreign Countries	13,136 5,853 3,141 4,446 4,457	6,123 2,874 1,047 1,458 1,756	Woollen Manufactures: Blankets: United Kingdom New South Wales United States	Pairs. 14,361 1 25	6,070 1 7
Total	136,711	49,050			
Wood and Timber: Logs: United Kingdom	_	69	Total	14,387	6,078
Commonwealth of Australia: Western Australia New South Wales Other British Possessions	_	48,020 114,775 1,270	Piece Goods: United Kingdom Commonwealth of Australia:		305,316
United States		266	Victoria New South Wales Other British Possessions	=	2,634 8,717 38
Total		164,400	Germany Other Foreign Countries	=	1,576 415
Sawn, Undressed: United Kingdom Commonwealth of Australia:	Sup. Ft. 49,196	882	Total	_	318,696
Western Australia Victoria New South Wales Tasmania Dominion of Canada Other British Possessions United States Other Foreign Countries	12,742,499 639,801 3,541,760 4,391,807 11,572,878 29,645 4,166,629 16,583	109,361 7,187 42,565 24,841 47,558 930 21,985	Woolpacks and Woolpockets: United Kingdom India Commonwealth of Australia Total	Dozons. 400 46,648 189	314 54,868 286 55,468
Total	37,150,798	255,436			
Woodenwares (see also "Furniture, &o."): United Kingdom Commonwealth of Australia:	_	8,137	Bullion and Specie: Bullion: Silver: United Kingdom New South Wales	<i>Oza.</i> 800 756	97 91
Victoria New South Wales Other British Possessions United States Other Foreign Countries	= '	1,706 2,388 1,174 25,014 1,030	Total	1,556	188
Total		39,449	Gold: New South Wales	_	187,800
Basketware and Wicker- ware: United Kingdom	·	2,453	Silver: Commonwealth of Australia		31,400
British Possessions Germany Japan Foreign Countries	=	330 1,609 2,570 145	Fiji South Sea Islands		1,380
Total	_	7,107	Total		33,763
Wool: In the Grease: United Kingdom British Possessions Society Islands	79,540 887	31 1,696 20	TOTAL VALUE OF ALL ARTIOLES IMPORTED (INCLUDING BULLION AND SPECIF): Under the General Tariff Under the Preferential	16,	£ 576,277
Total	92,627	1,747	Tariff (a)		895,007

⁽a) i.e., Foreign goods imported from all Countries that were subject to additional rates of duty. See note (a) p. 243.

No. 28.—QUANTITIES and VALUE of PRINCIPAL ARTICLES of DOMESTIC PRODUCE (including Bullion) Exported to various Countries during the Year 1908.

ARTIOLES, AND COUNTRIES TO WHICH EXPORTED.	Quantities.	Value.	ARTIGLES, AND COUNTRIES TO WHIGH EXPORTED.	Quantities.	Value.
Bacon and Hams: United Kingdom India Commonwealth of Aus-}	Cwts. 2	# 3 1	Flax (Phormium): United Kingdom Commonwealth of Australia:	Tons. 13,402	£ 303,438
tralia \$	1,034	3,642	South Australia	· 228 2,030	5,072
Fiji South Sea Islands	594 354	2,587 1,411	Victoria New South Wales	970	46,609 22,100
Total	1,984	7,644	Dominion of Canada Germany United States	87 132 554	2,002 3,235 13,832
Beans and Peas : United Kingdom	Bushels. 76,681	17,245	Total	17,403	396,288
Commonwealth of Aus-	13,230	4,003	Tow:	Tons.	
tralia } Other British Possessions South Sea Islands	808 32	154 13	United Kingdom Commonwealth of Aus- \talia	2,842 954	17,909 5,952
Total	90,751	21,415	Foreign Countries	50	371
Duddon.	Cwts.		Total	3,846	24,232
Butter: United Kingdom	211,242	1,067,109	Grain:	D., .1 .1.	
Cape Colony Natal	5,39 4 9,052	29,415 50,373	Barley: United Kingdom New South Wales	Bushels.	2
Commonwealth of Aus.	2,441	13,400	New South Wales Other British Possessions	47,753 271	12,125
Fiji Other British Possessions	781 110	4,414 583	Foreign Countries	347	75
South Sea Islands	951	5,888	Total	48,375	12,278
Total	229,971	1,171,182	Oats: United Kingdom	Bushcls. 306,246	30,880
Chaff:	Tons.	240	Commonwealth of Aus- tralia:		
United Kingdom Commonwealth of Aus-	149	643	New South Wales Other Commonwealth	491,621	57,766
tralia:	2,271	11,250	States	163,337	18,877
New South Wales	10,613	53,410	Other British Possessions South Sea Islands	10,429 1,263	1,244 280
Other British Possessions South Sea Islands	35 74	168 484	Total	972,896	108,997
Total	13,142	65,955	Gum (Kauri): United Kingdom	Tons. 1,799	123,011
			Commonwealth of Aus-	155	6,458
Cheese: United Kingdom	Cwts. 276,212	769,540	Dominion of Canada	21	1,646
British South Africa Commonwealth of Aus-	1,401	3,878	Germany United States	667 2,855	23,841 215,291
tralia	2,907 165	9,176 536	Other Foreign Countries	33	2,551
Other British Possessions Foreign Countries	113	289	Total	5,530	372,798
Total	280,798	783,419	Hides, Raw: United Kingdom Commonwealth of Aus-	No. 2,529	2,274
Coal:	Tons.		tralia : Victoria	93,176	91,480
United Kingdom Commonwealth of Aus-	48,458	47,843	New South Wales Other Commonwealth !	78,675	65,889
tralin:	11,586	7,803	States \$	1,757	2,274
Other Commonwealth	16,913	11,414	Dominion of Canada France	7,626 102	6,005 36
States)	7,495	6,257	Total	178,865	167,458
Dominion of Canada Chili	825 2,658	825 2,283	Hops:	Civta,	
South Sea Islands Other Foreign Countries	10,867 1,700	7,721 1,700	United Kingdom Commonwealth of Aus-	100	319
Total	100,502	85,846	tralia : Viotoria	362	1,559
Fish:		\ <u></u>	New South Wales Other Commonwealth \	820	3,432
Dried, Frozen, or Potted			States 5	222	956
and Preserved: United Kingdom	_	157	Fiji South Sea Islands	10	12
Commonwealth of Australia:			Total	1,518	6,327
Victoria		9,413	_		.,
New South Wales Other Commonwealth (7,226 2,210	Leather, Unmanu- factured:	Cwts.	
		2,210	United Kingdom	5,848 145	37,282 1,147
States States States			British Possessions	. 170	, 1,14/
Other British Possessions Foreign Countries		522	South Sea Islands	14	101

No. 28.—QUANTITIES and VALUE of PRINCIPAL ARTICLES of DOMESTIC PRODUCE (including Bullion) Exported to various Countries during the Year 1908—continued.

ARTICLES, AND COUNTRIES TO WHICH EXPORTED.	Quantities.	Value.	ARTICLES, AND COUNTRIES TO WHICH EXPORTED.	Quantities.	Value.
Live Stock: Horned Cattle: British Possessions South Sea Islands Total	.Vo. 39 144 183	£ 545 1,341 1,886	Ores: Auriferous: United Kingdom New South Wales Total	Tons. 8 646 654	£ 108 6,883 6,993
Horses: United Kingdom Commonwealth of Australia: Victoria New South Wales Other British Possessions South Sea Islands	No. 6 205 123 63 4	305 14,244 23,053 1,209 88	Scheelite: United Kingdom Commonwealth of Aus-\tralia Germany	Tons. 15 3 50	950 132 4,973 6,035
Total Sheep: Commonwealth of Australia: Victoria New South Wales Fiji Other British Possessions Uruguay Other Foreign Countries	No 682 - 3,000 1,893 - 62 93 - 586	2,034 8,675 2,271 247 2,963 1,229	Sausage Skins: United Kingdom Commonwealth of Aus- tralia Germany Total	Cwts. 13,096 852 83 14,031	59,666 1,782 209 61,657
Total Meat: Frozen or Chilled Beef: United Kingdom Gibraltar South Sea Islands	6,316 Cuts. 343,063 6,041 3	17,419 411,152 8,215 8	Seeds, Grass, and Clover: United Kingdom Commonwealth of Australia: Victoria New South Wales Taemania	Cwts. 4,003 6,181 2,963 1,917	13,471 11,149 5,736 3,681
Total Frozen or Chilled Mutton and Lamb: United Kingdom	349,107 	2,677,727	Other British Possessions Foreign Countries Total	189 143 15,396	390 454 34,881
British Possessions Brazil Total Rabbits and Hares (Frozen in the Skins):	3,348 70 1,669,570 ————————————————————————————————————	2,682,364	Skins: Rabbit: United Kingdom Commonwealth of Aus- tralia	<i>Lbs.</i> 1,063,354 46,445	63,789 2,740
United Kingdom Brazil Total	79,735 13 79,748	57,493 15 57,508	Total Sheep, in the Wool: United Kingdom	1,109,799 ———————————————————————————————————	66,529 126,266
Other Frozen or Chilled Meat: (a) United Kingdom Commonwealth of Australia: New South Wales	 s	25,802 2,475	Hong Kong Commonwealth of Aus- tralia } Dominion of Canada	4,878 230,850	92 6,133 3,730
Other Commonwealth i States } Total		29,270	Sheep, without Wool:	Lbs. 11,174,874	270,477
Beef, Salted: United Kingdom British Possessions South Sea Islands	Cwts. 20 905 8,077	20 1,305 9,788	Commonwealth of Australia: New South Wales Other Commonwealth States	863,805 104,817	26,906 2,659
Total Potted and Preserved Meat: United Kingdom Commonwealth of Aus-	9,002 Crots. 16,294	11,113 =================================	Belgium , United States	1,350 2,318,058 14,462,904	82,368 382,475
tralia: Western Australia Victoria Other Commonwealth States Other British Possessions South Sea Islands Total	869 1,913 809 3,948 135 9,253	3,722 4,841 3,477 10,569 603 23,721 78,496	Other kinds of Skins: United Kingdom Commonwealth of Aus-tarlia f Dominion of Canada France		608 10,766 3,631 4

(a) Including frozen pork, poultry, veal, and kidneys.



No. 28.—QUANTITIES and VALUE of PRINCIPAL ARTICLES of DOMESTIC PRODUCE (including Bullion) Exported to various Countries during the Year 1908—continued.

ABTIOLES, AND COUNTRIES TO WHICH EXPORTED.	Quantities.	Value.	ARTICLES, AND COUNTRIES TO WHICH EXPORTED.	Quantities.	Value.
Sugar: Refined: British Possessions South Sea Islands Total	Lbs. 6,919 562,227 569,146	£ 54 3,825 3,879	Wool: In the Grease: United Kingdom India Commonwealth of Australia Dominion of Canada	Lbs. 131,154,967 7,384 238,426 78,661	£ 4,105,727 219 6,177 2,665
Tallow: United Kingdom British Possessions South Sea Islands	Tons. 16,991 54 6	425,929 1,627 149	Germany Belgium France United States Total	185,455 355,569 285,317 304,513	2,065 6,229 10,050 9,444 11,891
Total Mutton Stock (Oleomarga-	17,051	427,705			
rine): United Kingdom New South Wales	Tons. 1,566 9	53,395 235	Scoured, Sliped, and Washed: United Kingdom Foreign Countries	Lbs. 29,897,295 10,894	1,179,697 682
Total	1,575	53,630	Total	29,908,189	1,180,379
Wood and Timber: Sawn, Dressed: United Kingdom Fiji Other British Possessions Germany South Sea Islands Total	Sup. Ft. 6,090 246,899 30,950 1,500 248,797	32 3,275 354 16 3,028	Bullion: Gold: United Kingdom Commonwealth of Australia: Victoria New South Wales	O-s. 271,776 92,643 141,962	1,067,427 363,575 578,797
Sawn, Undressed: United Kingdom Commonwealth of Australia:	Sup. Ft. 3,129,858	20,131	Total	506,381	2,004,799
South Australia Victoria New South Wales Other Commonwealth States	5,742,688 24,638,941 48,630,650 666,039	26,021 107,369 204,865 3,475	Silver: United Kingdom Cerlon New South Wales	Ozs. 444,889 1,051,815 234,632	46,768 105,129 23,440
Fiji Other British Possessions	334,653 3,646	1,938 32	Total	1,731,336	175,337
Austria-Hungary South Sea Islands Total	21,001 639,709 83,807,185	136 3,765 367,732	TOTAL VALUE OF ALL ABTICLES OF DOMESTIC PRODUCE EXPORTED (INCLUDING BULLION)	£15,	394,530

No. 29.—RATES and AMOUNT of CUSTOMS DUTIES levied on PRINCIPAL DUTIABLE ARTICLES IMPORTED, and on ALL DUTIABLE ARTICLES EXPORTED, during the Year 1908.

	RATES OF DUTY LEVIED DURING THE YEAR 1908.			
Articles.	General Tariff.	Preferential Tariff (Additional Duties (a)).	AMOUNT	
IMPORT DUTIES.			£	
Ale and Beer: In bottle per Gall. { In wood	2x.	_	27,178	
Apparel and Slops ad val.	If made to the order of residents, 40%; Otherwise 25%	<u> </u>	194,607	
Bicycles and Tricycles, and parts thereof: Finished or partly ,} finished, and ma-	20°/ ₀	10%	14,115	
chine parts J	Free. Part 6d, to 1s. 6d. per pair, with	20% (b). Part 3d. to 9d. per pair, with		
Boots and Shoes	15% ad val.; Part 221% ad val.	71°/, ad val.; Part 111°/, ad val. (c).	78,251	
Candles per Lb. Carpeting and Druggeting d ral.	11 <i>d</i> , 20°/ ₀	₹d.	11,968 13,800	

⁽a) See note (a) to this Table on p. 243.
(b) Rubber tyres, cover and inner tubes, Free.
(c) Children's 0 to 6 sizes, Free.

No. 29.—RATES and AMOUNT OF CUSTOMS DUTIES levied on PRINCIPAL DUTIABLE ARTICLES IMPORTED, and on ALL DUTIABLE ARTICLES EXPORTED, during the Year 1908—continued.

	RATES OF DUTY LEVIED	DEDING THE VELT 1000	Ī
Articles,	MATES OF DUTY LEVIED	DURING THE LEAR 1908,	AMOUNT
	General Tariff.	Preferential Tariff (Additional Duties (a)).	RECEIVED
IMPORT DUTIES—cont.			£
Carriages, &c: Automobiles, Motor)			
Cars, and Motor Cycles (including Materials)	Chassis and wheels for motor vehicles and engines for bicycles, Free; Other, 20°/ _o	Motor engines for bicycles 20%	7,771
Cartridges {	10 to 24-bore, 2s. 6d. per 100; Other, 20% ad val.	10 to 24-bore, 1s. 3d. per 100; Other, 10% ad val. (b)	8,954
Cement per Barrel China, Porcelain, and ad val.	28.	25.	14,321
Parianware (an tat. Clocks and Watches ,	20°/ _o 20°/ _o	10%	10,202
Cocoa and Chocolate per Lb.	3d.	Clocks 10°/ _o	10,395 7,354
Confectionery {	Chocolate in plain trade packages, 3d. per lb., in retail fancy packages 20% ad val.; Other Confectionery, 2d. per lb.	Chocolate in plain trade packages $\frac{3}{2}d$. per lb., in retail fancy packages 4° , ad val.; Other	18,245
Drapery {	Tailors' trimmings, Free; Other,	Confectionery \$d. per lb. (b)	89,726
Drugs and Druggists' Wares (including Medicines)	Soda Crystals, 2s. per cwt.; Acetic Acid, 11d. per lb.; Other, 20% ad val. (c)	Soda Crystals, 44d. per cwt.; (b) Acetic Acid, Nil; Other 10°/, ad val. (b)	37,627
Earthenware, Glass and $ad\ val.$	Plate glass, bevelled or silvered, 25%; Other plate glass and crown, sheet, and common window, Free; Other, 20% (d)	[Plate glass, bevelled or silvered, 12½%; Earthen ware and Glarware, 10%; Firebricks, drainage pipes, filters, flooring, wall, hearth, garden, and drainage tiles, 10%, (b)	39,335
Fancy Goods Fish, Potted and Preserved per Lb.	20°/。 2d.	10% 1d.	60,750 23,586
Bottled and Preserved ad val.	25°/ _o (e)	12½°/ ₀ (e)	10,483
Dried per Lb. } Fresh ,,	Figs, currants, raisins, dates and prunes, Free; Other, 2d. Apples, pears (f), plums, cherries, peaches, nectarines, mediars, apricots, quinces, tomatoes, and grapes, 1d.; Currants, raspborries, gooseberries, blackberries, strawberries, and	} -	5,487 8,538
Furniture and Upholstery ad val.	lemons, $\frac{1}{2}d$.; Other, Free. $25^{\circ}i_{\circ}(g)$	121%	17,789
Haberdashery and Millinery ,, {	Haberdashery, $20^9/_{\circ}(h)$; Millinery, $25^9/_{\circ}$.	} _	20,575
Hardware, Hollowware, Tinware, and Iron- mongery	Tacks, and nails, 1 in. and under, Free; Other nails, 2s. per out.; Wire, Free; Tinware, 25% ad val.; Other, 20% ad val.;	Nails over 1 in. 1s. per owt.; Tin- ware 12½% ad val. (b); Hard- ware, iron mongery, and hollow-ware,10% ad val.	114,732
Hats and Caps ad val. Hosiery ,,	25°/, 25°/,		27,282 47,866
Iron and Steel:			
Galvanized Sheet, Corrugated per Cwt.	28.	▶ 4 ⁴ / ₅ d, (b)	26,510
Galvanized Sheet, Plain "	1s. 6d.	$3\frac{3}{5}d.(b)$	5,482
Pipes and Fittings ad val.	Wrought, not exceeding 6 in. internal diameter, Free; Other, 20%.	Wrought, not exceeding 6 in. internal diameter, and cast, not exceeding 9 in. internal diameter 20%. Other 10%	2,577
Lamps, Lanterns, and Lamp. \ wick "	20%	(diameter, 20%, ; Other 10%, 10%,	13,055
Machines and Machinery ad val.	Agricultural and dairying, Free; Gas and oil, also portable and traction Engines, Free; Sewing, knitting, and kilting machines and typewriters, Free; Mining and Gold-saving Machinery, part, Free, part, 5°(,; Flour-milling, oil-refining, boring, refrigerating, dredging, woolien and paper milling machinery, 5°(,; Electric, 10°(,; Other, Free, 5°(,), and 20°(,).	Gas and oil Engines, 20°/o; Dairying and fire ongines; engines and machinery for mining and gold-saving; steam engines; printing presses, and other machinery, 10°/o (b). Electric, 5°/o aā vul. (5)	} 56 ,948

⁽a) See note (a) to this Table on the next page.
(b) From 1st April, 1908.
(c) Tartaric noid, Gream of Tartar, and Bicarbonate of Soda, Free.
(d) Bottles, empty, plain stone; bottles, empty, glass, not being cut or ground; jars containing free goods, or goods subject to a fixed rate of duty; glass plates engraved, for photo-lithographic work; and roofing tiles of glass or earthenware. Free. ware, Free.

(c) Fruits preserved in juices or syrups fortified with alcohol to any extent exceeding \$3°/6 of proof spirit, were charged, in addition, 16s. per proof gallon on such juice or syrup.

(f) The duty on apples and pears from 14th July to 31st December of each year is not to exceed \(\frac{1}{4}d\), per \(\frac{1}{1}b\),

(g) Webbing, kapoe, hair seating, gimp and cord of wool, cotton, or silk, and tufts and studs, Free.

(h) Tapes, buttons, sowing cottons, silks, and threads, Free.

(i) Metal fittings for portmanteaux, leggings, bags, and satchels, Free.

No. 29.—RATES and AMOUNT of CUSTOMS DUTIES levied on PRINCIPAL DUTIABLE ARTICLES IMPORTED, and on ALL DUTIABLE ARTICLES EXPORTED, during the Year 1908—continued.

A DOLLAR 199	RATES OF DUTY LEVIED I	ED DURING THE YEAR 1908.		
ARTIOLES,	General Tariff.	Preferential Tariff (Additional Duties (a)).	AMOUNT RECEIVE	
IMPORT DUTIES—continued. Musical Instruments ad val. Oil:	20% (b) Crude petroleum, orude residual oil, once-run shale and petroleum oil, ½d.; Other, 6d. (c) 20%. Ground in oil or turpentine, 2s. 6d.	Other than crude petroleum, &c., $1\frac{1}{3}d$. (d) Ground, &o., 6d. per out. (d);	£ 32,527 7,566 24,656	
Paints and Colours — { Perfumery — { Plate and Plated Ware ad val. Potatoes per ton Saddlery and Harness Silk Manufactures	per cut.; mixed ready for use, 5s. per cut.; Other, Free. Perfumed spirits, 30s. per gal.; Other, 25% ad val. 20% (Materials, Free) 20% (for flour dressing, Free) Common yellow and blue mottled, 5s. per cut.: Powder and extracts, and dry, soft, and liquid soaps, 20% ad val.; Other, 25% ad val.	mixed, 1s. per vot. (d); Other, 10° at val. (d) Toilet Preparations 12½°; (d) 10° io 10° io Common yellow, &c., 1s. per out.; other, 12½° io at val. (d).	7,896 18,356 1,336 7,436 11,436 15,746	
Brandy per proof Gall. Gin and Geneva " Rum " Whiskey " Other (except Methy- lated), including Cordials, Bitters, and Liqueurs "	. 168,	_ {	56,76 69,83 12,93 441,60 14,04	
Starch $per Lb$. Stationery $-$ Sugar: Glucose $per Lb$.	2d. (e) Handbills and circulars, 3d. per lb.; Other Free, 20%, and 25% ad val., (f) (Playing cards, 6d. per pack; School requisites and book- binders' materials, Free). 1d.	Handbills, &c., \(\frac{2}{3}d\). per lb.; material for cardboard boxes, \[\begin{cases} 20\circ\) ad val.; other 10\circ\), or \[12\frac{1}{2}\circ\]_0 ad val.	7,97 38,83 4,55	
Tea per Lb. { Textile Piece Goods, other than Silk, Cotton, Linen ad val.	In packages of 5lb. or over, net, free; Other, 2d. (g).	2d. 3d. (d) —	68,80	
or Woollen) Tobacco per Lb. { Cigars, Cigaretes, and	Unmanufactured, for manufacture in the Dominion, 2s.; Other, 3s. 6d. (h). Cigars and Snuff, 7s. per lb.; Cigarettes, 17s. 6d. per 1,000, not	} -	391,55	
Snuff Per Lb.	exceeding 2½ lbs.in weight; other cigarettes, 7s. per lb. 1d. Wines containing not more than		168,74 7,59	
Wine per Gall.	40% of proof spirit: Australian, 5s	} -	42,79	
Wood and Timber: Timber, Sawn per 100 Sup. Ft, Woollens (including) Blankets) ad val.	Dressed, 4s.; Other, 2s. 20%		31,87 65,59	
	IMPORTED: Under the General! Under the Prefere	Tariff	2,812,91 90,17	

Free.
(*) Tobacco for sheepwash or for insecticides, rendered unfit for human consumption, Free.

⁽a) Under the provisions of the "New Zealand Tariff Act of 1907" (which came into force on 17th July, 1907), additional duties were levied during the year 1908 under the Preferential Tariff on certain articles not being the produce or manufacture of some part of the British Dominions.

By an Order in Council issued under the "New Zealand and South African Customs Duties Reciprocity Act, 1906," as continued indefinitely by Act No. 2 of 1907, provision was made for the admission into New Zealand, from 1st January, 1907, of all goods (except spirits) the produce or manufacture of British South Africa at special preferential rates of duty.

(b) Action work and keys for manufacture of organs, harmoriums and pianos, and organ pipes and stop-knobs, Free.

(a) Rofined mineral cils not exceeding in specific gravity '870 at 60 deg. Fah., when in vessels capable of containing one gallon or more, Free; all cils in vessels having a lesser capacity than one gallon, 20°/1, ad val.

(d) From 1st April, 1908.

(e) Confectioners' moulding starch, Free.

(f) Book or writing paper of sizes not less than "demy," when in original wrappers, Free.

(g) Tea grown in any part of the British Dominions (except when imported in packages of less than 5 lbs. net weight), Free.

No. 29.—RATES and AMOUNT of CUSTOMS DUTIES levied on PRINCIPAL DUTIABLE ARTICLES IMPORTED, and on ALL DUTIABLE ARTICLES EXPORTED, during the Year 1908—continued.

Artioles.	RATES OF DUTY LEVIND DURING THE YEAR 1908.	AMOUNT RECEIVED.
EXPORT DUTIES.		
Gold (North Island) { per Oz. Troy (20 carats fineness) } Oysters (North Island) per Cwt.	2s. 6d.	£ 22,148 7,300
Timber: White pine and Kahikatea timbers: Logs, round per 100 " cut in half sup. ft. } " squared with axe or saw, 10 × 10 ins., or its equi- valent or over Flitches:	3s. to 1st Nov., 1908, then 5s.	
Exceeding 14 ins. wide and 6 ins. thick, but not ex- ceeding 10 ins. thick. Exceeding 12 ins. in	2s, to 1st Nov., 1908, then 3s. to 17th Dec., 1908.	
width and 4 ins, in thickness or its equivalent, and less than the equivalent of 10 ins, in width and 10 ins, in thickness (a).	3s. from 17th Dec. 1908.	431
Kauri timber: Logs, round ,, ,, out in half ,, , squared with axe } or saw. } Flitches: Exceeding 30 ins. in }	3s. to 1st Nov. 1908, then 5s.	
width and 9 ins. in thickness or its equivalent.	2s. ,, ,, ,3s.]
	TOTAL AMOUNT OF DUTY RECEIVED ON ALL ARTICLES EXPORTED	29,879

⁽a) Provided that no duty is leviable on flitches, unless they exceed 4 inches in thickness.

No. 30.—NATURE and AMOUNT of the AVERAGE LIABILITIES and ASSETS of the BANKS in New Zealand, in respect of their transactions within the Dominion, together with the Amount of Capital and Profits, in each of the Years 1306, 1307, and 1308.

				1	1906.	1907.	1908.
Liabilities	to the Pui	blic.•			£	Æ	£
Notes in Circulation Bills in Circulation Balances due to other Banks Deposits—Government , Not bearing Interest , Bearing Interest	•••		•••		1,574,254 91,969 54,542 2,220,168 10,838,957 9,868,128	1,644,644 97,727 74,865 2,184,771 11,662,688 9,669,658	1,615,109 93,300 81,741 1,302,857 10,752,346 9,766,550
Coined Gold and Silver and ot Gold and Silver in Bullion or Notes and Bills of other Banks Balanoes due from other Bank Landed Property Notes and Bills Discounted Colonial Government Securitic Dobts due to the Banks (a) Other Securities	Bars	d Metals	***		4,377,338 210,616 212,082 55,988 439,167 2,088,404 1,121,120 14,580,925 760,293	4,669,891 166,827 235,987 58,045 421,581 2,014,848 1,285,789 16,499,107 1,257,174	4,721,711 119,281 229,055 59,086 437,989 2,285,209 1,268,754 18,937,600 1,094,934
Capital a Capital paid up Amount of last Dividends deel Amount of Reserve Profits at t	ared	••• •••	 f Divid	 lends	7,475,000 338,500 4,322,966	7,900,400 441,385 4,913,873	7,975,000 455,750 5,431,867

⁽a) Exclusive of Debts abandoned as bad.

245 165

No. 31.—Number of Joint Stock Companies Registered under the Companies Act, 1903, in each of the Years 1906, 1907, and 1908, and Amount of Nominal Capital thereof.

		Joint Stoc	COMPANIES.
,	lears.	Number Registered.	Amount of Nominal Capital.
		 	£
1906		 263	5,175,515
1907		 290	6,405,295
1908		 283	4,364.952

No. 32.—AMOUNT DEPOSITED in, and WITHDRAWN from, the POST OFFICE and other SAVINGS BANKS in each of the Years 1906, 1907, and 1908, with the NUMBER of DEPOSITORS and AMOUNT standing to their CREDIT at the end of each of those Years.

						AMOUNT			
Descrii Of Savings		.		Yea	RS.	Number of Depositors at End of Year.	Deposited.	Withdrawn.	Standing to Credit of Depositors atend of Year (including accrued Interest).
							£	£	Æ
			٢	1906		298,746	7,907,155	6,907,104	9,953,266
Post Office	•••	•••	{	1907	•••	319,773	9,351,664	8,125,123	11,523,231
			l	1908	•••	342,077	9,674,075	9,417,821	12,159,294
			٢	1906	•••	42,368	1,013,571	947,988	1,216,759
Other	•••	•••	{	1907	•••	44,649	1,036,568	993,841	1,301,832
			l	1908		46,868	1,124,510	1,121,286	1,352,972
			٢	1906		341,114	8,920,726	7,855,092	11,170,025
TOTAL	•••	•••	ł	1907		364,422	10,388,232	9,118,964	12,825,063
			l	1908	•••	388,945	10,798,585	10,539,107	13,512,266

No. 33.—REVENUE and EXPENDITURE of the Post and TELEGRAPH DEPARTMENT in each of the Years ended 31st March, 1907, 1908, and 1909.

		A MOUNT.	•		AMOUNT.		
Revenue.	1907.	1908.	1909.	Expenditure.	1907.	1908.	1909.
	Years e	nded 31st	t March.		Years e	nded 31st	March.
	£	£	£	9-1	£ 373,708	£ 418,743	£ 470,061
Stamps for Postage	397,459	441,776	480,958		148,258	148,536	173,680
Money Order and Postal Note Commission.	26,086	25,079	19,231	Money Order Commission \ Credited to Foreign Offices	1,852	1,889	2,115
Paid Telegrams	202,301	222,926	233,517	Maintenance of Telegraph Lines	24,521	45,867	40,900
Telephone Exchanges	100,814	116,853	131,249	Miscellaneous	70,782	93,990	120,897
Miscellaneous	19,590	16,005	49,040				
TOTAL	746,250	822,639	913,995	TOTAL	619,121	709,025	807,653

No. 34.—Number of Post Offices and of Letters, Letter Cards, Post Cards, Books, News-Papers, and Parcels Dealt With, in each of the Years 1906, 1907, and 1908.

_	NUMBER OF POST OFFICES		Con	RESPONDENCE	DEALT WITH. ((a)	
Years.	AT END OF YEAR.	Letters.	Letter Cards.	Post Cards.	Books and Packets.	Newspapers.	Parcels.
		No.	No.	No.	No.	No.	No.
1906 (a)	1,984	77,402,197	1,682,369	5,792,808	23,894,209	23,716,431	448,171
1907	2,064	159,68	30,654	12,549,498	42,729,008	38,862,863	1,457,463
1908	2,133	175,44	10,111	13,866,515	49,242,841	41,358,913	1,790,647

⁽a) The number of letters, &c., posted in the Dominion plus the number received from abroad is given for 1906. In 1907 and 1908, the number of letters, &c., posted and delivered is given.

No. 35.—NUMBER and Amount of Money Orders Issued and Paid, and Amount of Commission Received, in each of the Years 1906, 1907, and 1908.

'Money Orders.	1	906.	1	907.	1908.		
MONEI ORDERS.	Number.	Amount.	Number.	Amount.	Number.	Amount.	
ISSUED IN THE DOMINION: Paid— In the Dominion In the United Kingdom and Foreign offices. In Australia and Other British Possessions.	301,650 60,120 77,250 439,020	£ 1,312,271 186,903 187,057	305,424 58,565 77,498	£ 1,389,800 193,356 190,435	338,752 67,384 81,948 488,084	1,611,968 226,408 212,308 2,050,684	
PAID IN THE DOMINION: Issued In the Dominion In the United Kingdom and Foreign Offices. In Australia and Other British Possessions.	301,650 10,314 20,462 332,426	1,312,271 50,560 75,091 1,437,922	305,424 10,315 21,697	1,389,800 55,082 77,119	338,752 10,970 21,886 371,608	1,611,968 58,500 80,500	
Commission Received	_	18,279		18,847		12,556	

No. 36.—Government Telegraphs and Telephones: Number of Telegraph Offices, Length of Lines, &c., Number of Private and Government Telegrams Transmitted, and Amount of Receipts and Working Expenses, in each of the Years ended 31st March, 1907, 1908, and 1909.

			Number	LENGTH OF.		Telegr	AMS TRANSM	TTED.	Recei	Working Expenses		
	RS ENDE		OF TELE- GRAPH	TELEGR	APH (a).	TELEPHONE,	Private (including	Government		Tele-	Tele-	
			OFFICES,	Line.	Wire.	Line.	Press Telegrams),	Telegrams.	Тотаь.	graph.	phone.	TOTAL.
			No.	Miles.	Miles.	Miles.	No.	No.	No.	£	£	£
1907	•••	•••	1,446	8,958	27,031	947	6,160,080	236,252	6,396,332	206,707	100,814	291,360
1908	•••	•••	1,611	9,656	29,343	1,039	6,958,279	84,644	7,042,923	227,398	116,853	357,581
1909	•••	•••	1,764	10,404	32,654	1,167	7,388,017	87,676	7,425,693	238,104	181,249	394,650

⁽a) Excluding Railway Telegraph and Cable Lines.
(b) Including "Miscellaneous" Receipts, but excluding £17,487 in 1906-7, £4,499 in 1907-8, and £4,822 in 1908-9, value of Government Telegrams sent.

No. 37.—Number of Pensions Granted and Annual Liability under the Old Age Pensions Acts in each of the Years ended 31st March 1907, 1908, and 1909, together with the Number of Pensions in Force at the end of each of those Years.

LIABILITY.
DIABILITY.
£ 26,084
3,340 3,343
:

Note.—The "Old Age Pension Act of 1898," provided for the payment out of the Consolidated Fund of £18 per annum to persons over 65 years of age without contribution by the beneficiaries. This amount was increased from September 1st, 1905, to £26 per annum, or 10s. per week.

No. 38.—STATISTICS of STATE RAILWAYS for each of the Years ended 31st March 1907, 1908, and 1909.

Grand Bassara	1907.	1908.	1909.			
STATE RAILWAYS.	3	Years ended 31st Ma	171 2,674 716 10,457,144 176 5,185,408 274 7,458,236 978 1,011,658 876 187,040			
LENGTH OF LINE: Open for traffic on 31st March	2,456	2,171	2,674			
Passengers carried No.	9,600,786	9,756,716	10,457,144			
GOODS AND LIVE STOCK CARRIED Tons	4,824,563	5,070,176	5,135,408			
Thain Miles Run Miles	6,755,454	7,051,274	7,458,236			
RECEIPTS: Passenger Traffic £	892,053	912,978	1,011,658			
Mails, Parcels and other Coaching Traffic,	151,913	176,876	187,040			
Goods and Liv : Stock ,,	1,498,686	1,582,328	1,630,704			
Other Receipts ,,	81,948	89,756	100,124			
TOTAL RECEIPTS ,,	2,624,600	2,761,938	2,929,526			
Working Expenses: Maintenance of Way and Works ,,	613,890	638,560	656,154			
Locomotive Power ,,	522,100	572,586	628,411			
Carriages and Waggons (Repairs),	135,794	160,818	165,849			
Traffic Expenses ,	494,942	534,634	605,940			
Lake Wakatipu Steamers ,,	5,082	5,377	5,091			
Other Charges ,,	73,376	76,082	92,445			
	1,845,184	1,988,057	2,153,890			
Less Credit Recoveries ,,	32,702	38,298	39,075			
TOTAL WORKING EXPENSES "	1,812,482	1,949,759	2,114,815			
NET EARNINGS ,,	812,118	812,179	814,711			
Receipts per Train Mile	7s. 9d.	7s. 9.75d.	7s. 10d.			
Working Expenses ,,	5s, 4·21d,	5s. 6·18d.	5s. 7.89d.			
Rolling Stook: Locomotives	398	410	452			
Carriages ,,	966	1,002	1,116			
Waggons, &c ,,	14,605	15,475	16,476			
ESTIMATED CAPITAL EXPENDITURE ON OPEN LINES &	23,504,272	24,365,647	27,762,592			

Note.—There were also 113 miles of private railway lines open on 31st March of 1907 and 1908 and 29 miles on 31st March, 1909. Particulars of the receipts and expenses of these private lines cannot be stated.

No. 39.—EXTENT of CROWN LANDS DISPOSED of by SALE or otherwise, and AMOUNT RECEIVED from SALES thereof, with the EXTENT held under PERPETUAL, PASTORAL, AGRICULTURAL, MINERAL, and other Leases, and Rent derived therefrom, in each of the Years ending 31st March, 1907, 1908, and 1909.

		1907.	1908.	1909.
			Years ended 31st March	1.
TOTAL AREA OF THE DOMINION	Acres	66,861,440	66,861,440	66,861,440
CROWN LANDS ALIENATED. (a)				
UNCONDITIONALLY: Sold for Cash or Scrip—Extent Amount received	Aore* £	20,356 19,154	28,519 20,386	42,177 41,689
Granted, &c. without Sale: Reserved for Public Purposes Granted under Native Land Acts	Aores	115,029 45	417,106 79	186,809 131,963
Under Deferred Payment System: Taken up during the Year Finally alienated during the Year Total Area so alienated to 31st of March of each Year.	Aeres v	8,118 962,010	8,061 970,070	7,604 977,674
OCCUPATION WITH RIGHT OF PURCHASE: Number of Holdings taken up during the Year.	No.	412	354	382
Area of Holdings taken up during the Year.	Acres	215,530	187,799	-123,116
Average upset Rent obtained Total Area held on 31st March of each Year.	Per Aore Aores	$4\frac{2}{5}d$. to $11\frac{2}{5}d$. 1,454,983	4d. to 5*, 4.45d. 1,579,103	1,656,309
TOTAL ABEA ALIENATED, by Sale or otherwise, to 31st of March of each Year.	"	27,161,877	27,633,242	30,238,028
CROWN LANDS HELD UNDER LEASES.				,
PERPETUAL: Number of Holdings taken up during the Year.	No.	-	-	
Area of Holdings taken up during the Year.	Aores		_	
	Per Aore Aores	105,521	92,628	86,909
LEASES-IN-PERPETUITY: Number of Holdings taken up during the Year.(a)	No.	597	427	193
Area of Holdings taken up during the Year.(a)	Acres	154,237	98,367	106,184
	Per Aore Aores	4d. to 14s. 2,074,851	3 _{fo} d. to 41s. 3d. 2,167,683	2,229,415
PASTORAL (excluding small grazing runs): Number of Runs held on 31st March of	No.	878	908	999
each Year. Extent of Runs held on 31st March of	Aores	11,216,881	11,069,320	11,100,212
each Year (approximately). Rents paid during the Year	£	69,932	75,632	75,007
Agricultural.: Extent held on 31st March of each Year Rents paid during the Year	Aores £	514 15	521 22	521 23
SPECIAL SETTLEMENT ASSOCIATIONS: Extent held on 31st March of each Year Rents paid during the Year	Aores £	116,271 6,097	116,137 6,092	117,846 6,286
IMPROVED-FARM SETTLEMENTS: Extent held on 31st March of each Year Rents and Interest paid during the Year		74,396 4,707	67,916 4,801	73,126 5,830
SMALL GRAZING RUNS: Extent held on 31st March of each Year Rents paid during the Year	Aores £	1,661,150 62,622	1,831,824 66,366	1,846,215 68,506
MINERAL, &c. (except for Gold-mining): Extent held on 31st March of each Year Annual rental		788,751 17,628	826,669 19,205	802,96 4 18,798

Note.—Particulars of land disposed of for "village settlements" are not included in the above table. The area of such land held on 31st March, 1909, was 42,402 acres, whilst 22,005 acres had been made freehold up to that date.

(a) Exclusive of exchanges from other tenures,

DOMINION OF NEW ZEALAND.

No. 40.—AGREAGE under various kinds of CROPS, according to RETURNS collected in October, 1906, 1907 and 1908.

,		ACREAGE.	
DESCRIPTION OF CROP, &c.	1906.	1907.	1908.
Frain and Pulse Crops :			1
Wheat	212,090	193,889	253,229
Barley	36,688	41,235	52,566
Oats (sown for Grain)	372,929	386,890	407,037
Maize	10,729	10,967	14,093
Rye	2,668	4,339	6,709
Poss and Beans	18,899	10,180	8,691
Total Grain and Pulse Crops	649,003	647,500	742,325
Green Root and other Crops:		-	
Oats (sown for Green Food or Hay)	260,350	294,638	339,683
Potatoes	31,289	27,154	30,039
Turnips or Rape	651,705	712,913	750,876
Mangold, Beet, and Carrots	8,647	11,697	14,303
Норв	1,011	865	688
Sown Grasses:	-,	1	
For Hay	70,201	80,435	86,567
Not for Hay	12,648,330	13,045,318	13,536,961
Barden or Orchard	46,560	46,828	48,572
Other Crops	10,132	14,825	12,716
TOTAL UNDER GREEN CROPS, GRASSES, &c.	13,728,225	14,234,678	14,820,405
Plantations of Forest Trees	57,079	67,943	65,063
Land broken up, but not under Crop	52,119	49,272	52,150

Note.—The acreage of the corn crops given in the table shows the area of those crops sown for grain, but cut for threshing, chaffing, ensilage, and feeding stock.

No. 41.—ESTIMATED PRODUCE of WHEAT, BARLEY, OATS, MAIZE, RYE, and POTATOES, and AVERAGE YIELD per ACRE, in each of the Years ended 31st March, 1907, 1908, and 1909.

	<u> </u>					<u> </u>	
	YEARS ENDED 31ST MAROH	WHEAT.	BARLEY.	OATS.	Maize.	Rye.	POTATOES.
Estimated Produce	{1907 1908 1909	Bushels. 5,605,252 5,567,139 8,772,790	Bushels. 1,035,346 1,163,406 1,938,452	Bushels. 11,201,789 15,021,861 18,906,788	Bushels 406,491 503,301 718,838	Bushels. 41,586 70,702 91,156	Tons. 169,875 142,999 195,206
Average yield per Acre(a)	{ 1907 1908 1909	27·18 28·84 34·75	31·08 32·15 39·67	31·83 38·82 46·46	45·83 56·74 61·95	32·00 23·90 26·00	5·43 5·27 6·52

(a) Based upon the acreage cut for threshing only.

No. 42.—Number of various kinds of Live Stock (a) (inclusive of Stock owned by Maoris) in each of the Years 1906, 1907, and 1908.

DESCRIPTION OF LIVE STOCK.		1906.	1907.	1908.
Othon Woman		906,160	No. 36,851 315,981	No. 34,863 328,396
Total		342,608	352,832	363,259
Mules and Asses		451	425	519
Horned Cattle: Breeding Cows Other Cattle		1 010 102	241,821 1,574,478	229,436 1,543,890
Total '		1,851,750 ·	1,816,299	1,773,826
Sheep: Breeding Ewes Other Sheep and Lambs	•••	0,600,004	10,736,846 · 10,246,926	11,244,041 11,205,012
Total (0)	,,,,	20,108,471	20,983,772	22,449,053
Pigs	•••	242,278	241,128	245,092

⁽a) Exclusive of Live Stock on the Chatham and adjacent islands, numbering according to the cersus of 1891—Horses, 717; Mules and Asses, 34; Horned Cattle, 1,919; Sheep, 92,906; and Pigs, 430.

(b) Mares, with foal at foot, or to foal during the season.

(c) The figures given for sheep are for April of the year stated.

No. 43.—Number of the Principal Manufactories and Works in Operation in New Zealand as enumerated at the Census of March 1906, together with the Number of Persons Employed and Approximate Value of Machinery, &c., during the Year 1905.

		Han	DS EMPL	OYED.	Appro	XIMATE VAL	UE OF
Manufactories, &c.	Number of Works.	Males.	Females.	Тотац.	Lands (ex- cept Crown) and Buildings,	Machinery and Plant.	Output (including Repairs) in 1900.
Printing, Bookbinding, and Paper-ruling	239	No.	No.	No.	. £ .	£	£
Establishments. (a)		3,238	660	3,898	50 7, 256	412,766	1,067,827
Agricultural Implement Manufactories	29	788	5	793	58,669	36,798	199,741
Coachbuilding and Painting Works	183	1,465		1,465	214,154	37,563	294,818
Ship and Boat Building Works Furniture Manufactories Woollen Mills	30 172 10	237 1,435 715	93 834	237 1,528 1,549	9,398 198,339 119,300	5,324 41,036 188,459	66,572 328,185 397,348
Boot and Shoe Factories	72	1,518	688	2,206	96,579	57,412	501,065
Saddlery and Harness Works	106	514	30	544	101,592	7,082	140,813
Tailoring Establishments	308	1,233	1,764	2,997	361,209	10,817	578,416
Clothing Factories Flax Mills	23 240 10	375 4,076 195	1,539	1,914 4,076 195	75,478 236,222 14,890	15,163 119,618 55,205	308,943 557,808 100,758
Ham and Bacon-curing Establishments Cheese and Butter Factories	52 264 21	210 1,456	14 28 3	224 1,484	56,228 271,186	22,738 345,080	253,937 2,581,639
Fish-curing and Preserving Establish- ments. Confectionery and Sugar-boiling Works	36	304	267	106 571	12,710 49,494	7,662 34,258	28,109 138,635
Grain Mills	77	534	6	540	232,669	178,889	1,058,686
	24	174	137	311	30,849	11,468	98,032
	123	563	23	586	109,211	57,259	189,561
Breweries Bisouit Factories	72	720	11	731	239,131	95,800	572,579
	12	379	208	587	68,571	52,795	225,476
	56	3,227	88	3,260	858,976	644,631	4,928,545
ing Works. Soap and Candle Works Fellmongering, Tanning, and Wool-	19	215	23	238	36,980	31,586	178,556
	9 9	1,334	2	1,336	128,766	53,916	1,836,310
scouring Works. Cooperage Works	22	114	2	116	17,483	9,253	38,124
	444	9,098	13	9,111	555,212	649,631	2,128,766
Gasworks	88 125 20	937 1,254 280	17 —	954 1,254 280	268,107 179,368 41,104	1,107,134 94,463 75,642	386,920 216,550 107,675
Iron and Brass Foundries 'Engineering Works (a) Tinware Factories	71	1,814	24	1,838	155,243	129,632	376,527
	61	1,846	22	1,868	130,174	119,827	437,036
	54	469	4	473	60,449	19,821	127,150
Cycle Works	97	436	16	452	71,684	11,982	75,991

Note.—Later particulars are not available.

(a) Exclusive of the Government establishments.

No. 44.—QUANTITY and VALUE of the MINERALS PRODUCED in each of the Years 1906, 1907, and 1908.

[Extracted from the "Production" Part of the Statistics of New Zealand.]

							QUANTITY,			VALUE.	
MI	NER!	AL OR	МЕТА	L,		1906.	1907.	1908.	1906,	1907.	1908.
Gold					Gross	Ozs, 563,843	Ozs. 508,210	Ozu. 506,423	£ 2,270,904	£ 2,027,490	2,004,925
Silver		•••	•••			1,390,536	1,562,663	1,731,336	143,572	169,484	175,337
Coal					·	Tons. 1,729,536	Tons. 1,831,009	Thus. 1,860,975	(a) 916,562	(a) 965,766	(a) 966,082
Manganese (Ore					16	5	!	40	26	-
Copper Ore		•••	•••	•••		. —	56	18	-	595	275
Other Miner	rals	•••	•••	•••	•••	1,297	1,590	1,696	18,421	32,571	16,256

Note.—For the number of persons employed in gold and coal mines, see the next Table.

(a) These figures represent the approximate average selling prices at the port of shipment.

DOMINION OF NEW ZEALAND.

No. 45.—Number of Persons Employed in the Gold and Coal Mines in each of the Years 1906, 1907, and 1908.

						NUMBER OF PE	RSONS EMPLOYI	ED	
	YE.	ARS.		I	N GOLD MINES	3.		In COAL MINE	s.
				Europeans.	Chinese.	TOTAL.	Above Ground.	Below Ground,	TOTAL.
1906				 8,383	694	(a) 9,039	1,174	2,518	3,692
1907	•••	•••	•••	 8,514	624	9,138	1,143	2,767	3,910
1908	•••			 8,163	522	8,685	992	2,902	3,894

⁽a) Revised figures, but details for Europeans and Chinese are not separately stated in the original returns.

No. 46.—Average Prices of Various Articles of Use or Consumption in the Provincial District of Auckland in each of the Years 1906, 1907, and 1908.

												Av	ERA	GE	PRI	CES	IN	A	UCI	(LA	ND	Dis	rri	CT.			
			ARTIC	LES.						19	906						19	07.						19	08.		
Bacon Beef						•••	per Lb.		s. 0 0	7	to	0	s. 0	10		«. 0 0	8		0		d. 9 5	0	%. 0 0	7	to	0	8. 0:
Beer : English,	hot+lad		•••		A1	or D	zen Quarts	۵	13	0		0		0	0	13	0	"	ı	4	0			12) .	
Colonial	DOUGU	•••	•••	•••	p		per Hhd.		Õ	ŏ	"		10			12	^	"	i		Ğ	4	4	0	"		0
read	• •	•••	•••	•••	•••	p	er 4lb. Loaf	0	0	6	"	0	0	7	0	0	$7\frac{1}{2}$		-	_		0	0	7	17	0	0
utter: Fresh		•••				•••	per Lb.	0	0	91	••	0	1	1	0	0 1	10					0	1	0	,,	0	
Salt	•••	•••	•••		•••		"	ŏ	ŏ	8	"		ō:		Ō	0	0		•	-	-	0	0	9	"	0	0
andles heese :	•••	•••	•••	•••	•••	•••	,,	0	0	5}	"	0	0	8	0	0	6	to	0	0	8	0	0	6	"	0	0
Imported	1	•••	•••	•••	•••	•••	,,	0	1	0	,,	0	2	0	0	1	0	٠,	0		0	0	1	0	,,	0	2
Colonial		•••	•••	•••	•••	•••	•	0	0	7	"	0	0	9	0	0	6	**	0		9	0	2	61	"	0	
oal offee	•••	•••	•••	•••	•••	•••	per Ton per Lb.	1 0	1 1	0 3	"	0	7		0	1	4	"	0		8	0	1	6	"	Ô.	2
			•••				•							- 1						ı	- 1		1			0	
ggs	•••	•••	•••	•••	•••	•••	per Dozen	U	0	10	"	0	1	2	U	0	ıv	"	U	١	2	U	1	Ü	**	U	1
lour : Wholesal	lo.	•••	•••	•••	ver 2	Ton of	2000 Lbs.	8	10	0		10	10	0	12	10	0		14	0	0	10	12	0	••	12	5
Retail	•••	•••	•••				of 50 Lbs.		4		"	0	6	3		6		"	0	7	6	0	6	9	,,	0	7
rain :					4141	Darak	of 47 Lbs.	0	3	0		0	4	9	0	4	0	,,	o	5		0	4	3	17	0	5
Barley Maize	•••	•••	•••	•••	per 1	1)	56 ,,	١ŏ	3	3	"	ŏ		ŏ		ì	6	"		5	3	ŏ	i	9	"	ŏ	5
Oats		•••	•••	•••		"	40 ,,	١ŏ	2	6	"	0	3	6	Û	3	6	"		4	6	0	2	0	"	0	4
Wheat	•••	•••	•••	•••		"	60 ,,	0	8	6	"	0	5	0	0	5	8	,,	0	6	6	0	5	0	"	0	6
łay		•••	•••	•••	•••	•••	per Ton	3	10	0	,,	ŏ	0	0	4	0	0	"	6	0	U	3	0	Û	,,	5	10
live Stock Horned	: Cattle:	-Fat	h Cov	···	•••	•••	Each	6 5	10 0	0	"	7	15 10	0	7 5	0	0	"	10	0	0	6 5	0	0	"	8	10 0
Horses	-Drau		•••	•••	•••	•••	**	25		ñ	11 17	10 18	0	0	25 10	0	0	"	50	0	0	25 12	0	0		50 30	0
Sheep,		•••	***	•••	•••	•••	31 11		16	ŏ	"	1	2	ŏ		19		"	ì	į	ŏ		16	ŏ	"	ì	2
lilk	•••	•••	•••	•••	•••	•••	per Quart	0	0	21 4	,,	0	0	4		0	3 4	"	0	0	4	0	0	34	"	0	0
futton	•••	•••	•••	•••	•••	•••	per Lb.				"	v	U	"		•		"	٠	•	"				"		
Pork Potatoes, I	 Retail	•••	•••	•••	•••	•••	per Cut.		$^{0}_{12}$	6	12	0	15	0		0 12	6	,,	υ	18	0	0	9	5 0	"	0	$\frac{0}{12}$
lice	***			•••		•••	per Lb.	0	_		"			3	0	0	2	"		0		0	0	2	"	۸	
Balt	•••	•••	•••	•••	•••	•••	•	0	0	03			0	1		0	1	•		_		o	0	1			_
Boap Spirits :	•••	•••	•••	•••	•••	•••	por Cuot.	1	12	0	"	1	8	0	ŀ	10	0	17		16		1	0	0	11		16
Brandy	•••	•••	•••	•••	•••		per Gallon	1 1		6	"	1	8	6	1	6	0	"	1	16 16	0	1	4	0	"		18 10
Gin Rum	•••	•••	•••	•••	•••	•••))))	li		ŏ	"	-	7	0	1	5	0	"	1	11	0	1	4	0	"	1	12
Whiskey		•••	•••	•••	•••	•••	"	1		0		- 1	8	0	1 0	5 0	0 2	"	0	16 0	0 21	1 0	5 0	0	"	1	13
Sugar	•••	•••	•••	•••	•••	•••	per Lb.	0	0	24	"	0	Ú	8	۱ '	U		"			•				,,		
rea robacco	•••	•••	•••	•••	•••	•••	1) 1)	0	1 5	3 3	"				0	1 5	8	"	0	2 3	6	0	1 5	9 3	"	0	
Wine : Europea	n	•••	. •	•••	•••		per Gallon	1	0	0	11	1	4	0		18		,,	1	16	0	0	15	0	,,	1	2
														ŏ							0						18

No. 47.—AVERAGE RATES of WAGES for VARIOUS DESCRIPTIONS of LABOUR in the PROVINCIAL DISTRICT of AUCKLAND in each of the Years 1906, 1907, and 1908.

[From "Trade and Interchange,"—Part III. of the Statistics of New Zealand.]

.	Description							RAT	res	OF	WAGE	8 1	n A	.vok	LANI	Dis'	rric	or.			
	DESCRIPTION .	OF LABO	ик.			. 1	1906	i.					1907			1		190	8.		
Farm Labourers, Ploughmen	with Board		per Wcek	1 1		0	to			<i>d</i> , 0	£ s. 1 0 1 5	d, 0	to	1 6	d. d.	1	0 5	d. 0 to	, 1	5 10	d. 0 0
Harvesters	**		,,	1	0	0	,,	1	7	0		1	5.	0		$\begin{cases} 1s. \end{cases}$	per boar		ır v	rith	out
Shepherds Stockkeepers Station Labourers Shearers Men Cooks on Stat	"		per Annum per Week per 100 Sheep per Week			0	to ,,	1		0	52 0 52 0 1 0 0 17 1 0	0 0 0 6 0	to	55 C	0 0	65 65 1	0 0 0 0	0 to 0 ; 0 ; 0 ;	, 78 , 1	0 5 2	0
Artisans:— Bricklayers Carpenters Masons Plusterers Painters Smiths Wheelwrights			per Day " " " " "	0	12 10 12 8 9		10s	0 1 0 1 0 1	4	0 0 0	0 12 0 10 0 10 0 12 0 9 0 9	0 0 0 0 0 0	"	0 14 0 12 0 14 0 13 0 10 0 11	0 0 0	0	10 10 12 9	0 ;: 0 ;: 0 ;: 0 ;: 0 ;: 4 ;;	0000	14 12 12 14 10 11	0 0 0
	les (without	Family),	with per Annum	70	0	0		75	0	0	75 O	0	,, (35 C	0	75	0	0,	, 85	0	0
Cooks	Board ,, Servants, wi		Board	1 0	15 12 12 5	0 0 0 0 0	£70 to "" "" "" ""	1 1 1 1 1 1	5 5 0 5 8	000000	0 15 1 0 1 0 0 15 0 12 0 5 0 2	0 0 0 0 0 0 6	£70 to ""	1 5 1 2 1 10 1 0 0 15 0 10	6 0 0 0 0	1 0 1 0 1	0 0 15 12 5	£ to 0 to 0 0 0 0 0 0 0 0 0 0 0 0 0 0 0 0	1, 1, 1, 1, 1, 0, 0	10 0 0 10	0 0 0 0
Miscollaneous:— General Labou Stonebreakers Seamen, with Miners Dressmakers Milliners Storekeepers'	Board		per Day per Cubic Yard per Month per Day per Week "	0 0 5 0 0 1 1	0 8 18	0 3 0 0 0 0))))))))))	0 0 7 0 2 2 3	4 10 9 10	0 0 0 0 0 0	0 6 0 3 5 0 0 8 1 4 1 10 1 4	8 0 0 0 0))))))))))	0 8 0 4 6 10 0 10 2 0 2 1	0 0 0 0 0 0	0 1 1	8 0 8 0	0 ,	, 2	0 10 10 10	0 0 0 0

⁽a) Without board and lodging, but lunch always provided.

FIJI.

No. 1.—Area, and Population of each Sex according to the Census taken in each of the Years 1891 and 1901, and as estimated on 31st December, 1908.

	Anni	YEARS.		Population.	
	AREA.	I EARS.	Males.	Females.	Total.
,	Sq. Miles. 7,740	1891 (Census) 1901 ,, 1908 (Estimated)	66,367 66,874 74,022	54,813 53,250 56,869	121,180 120,124 130,891

No. 2.—Number of Births, Deaths, and Marriages in each of the Years 1906, 1907, and 1908.

			1906.			1907.	-		1908.	
		BIRTHS.	DEATHS.	Marriages.	Births.	DEATHS.	Marriages.	Births.	DEATHS.	MARRIAGES.
Europeans	•••	81	40	20	88	41	27	70	49	43
Fijians	•••	3,291	3,259	1,084	3,310	3,407	992	3,327	3,242	1,089
Indians		1,021	603	379	1,195	647	406	1,284	623	516
Rotumans		138	120	81	112	126	26	121	97	24
Others	•••	82	56	45	105	119	29	116	58	21
TOTAL	•••	4,613	4,078	1,559	4,810	4,340	1,480	4,918	4,069	1,696

No. 3.—Number of Indian and Polynesian Labourers Arrived and Departed from Fiji in each of the Years 1906, 1907, and 1908.

			37			Indian and Polyn	ESIAN LABOURERS.
			YEARS	•		Arrived.	Departed.
190)6	•••		••		No. 2,760	No. 438
190	7	•••	•••	•••	•••	3,038	. 711
196	8	•••	•••	***	•••	2,468	782

No. 4.—NUMBER of GOVERNMENT, STATE-AIDED and PRIVATE PRIMARY SCHOOLS, and of SCHOLARS in AVERAGE ATTENDANCE, in each of the Years 1906, 1907, and 1908.

	,				PRIMARY SOH	ools.		G
		YEARS.	· . ·	Government.	State-aided.	Private,	. TOTAL.	SOHOLARS IN AVERAGE ATTENDANCE. (a)
	1906	• • • • • • • • • • • • • • • • • • • •		No.	No. 2	No. 1,303	No. 1,305	No. 19,485
1	1907	•••	•••	, 1	. 2	1,264	1,267	19,224
	1908	•••	•••	, 1	, 2	1,180	1,183	21,648

Note.—Most of the above private schools are Wesleyan Mission Native Schools, (a). The sex of the scholars in average attendance at all schools cannot be stated.

254 FIJI:

No. 5.—Number of Persons Apprehended or Summoned, Convicted, and Acquitted in each of the Years 1906, 1907, and 1908.

Number of Persons	Apprehe	NDED OR S	gumnoned				{ 1906 1907 1908	7,898 7,391 6,700
			Nu	BER OF P	ERSONS CONVIC	red.	,	,
	YEARS.	For Larceny.	For other Offences against Property.	For Offences against the Person.	For Offences against Masters and Servants Acts, including Acts relating to Indentured Coolies.	For other Offences.	TOTAL.	Number of Persons Acquitted or Discharged.
In Inferior Courts (a)	1906 1907 1908	460 289 259	265 151 237	721 507 534	3,741 2,144 1,717	1,264 2,147 2,298	6,451 5,238 5,045	1,353 2,074 1,608
In Superior Courts	1906 1907 1908	. 1 -	5 12 3	37 37 28	=	8 1 23	51 51 54	(b) 43 28 38

⁽a) Including Provincial Courts held under "Native Regulations."

No. 6.—TOTAL NET AMOUNT of the PUBLIC-REVENUE and EXPENDITURE in each of the Years 1906, 1907, and 1908.

 	1906.	1907.	1908.	
 REVENUE EXPENDITURE (a)	£ 158,387 149,374	£ 174,105 156,811	£ 178,015 197,799	

⁽a) Inclusive of Payments made towards the Redemption of Debt.

No. 7.—NET AMOUNT of the VARIOUS BRANCHES of the PUBLIC REVENUE and EXPENDITURE during the Year 1908.

Branches of Revenue.		NET Amount.	Branches of Expenditure. Net Amount;
1		£	<u></u>
Customs : Import duties		106,596	2000
Warehouse Rents	•••	569	0-1
**************************************	•••	7,338	1 20 00
Pilotage, Light, and Shipping Dues	•••	2,727	m
General Licences	•••	8.815	4,000
5T	-::		
	•••	16,156 966	
Fees of Court (including sale of seizures)	•••		
	• •	3,399	Medical (including Hospital and Lunatic and 27,261
Officers' overtime and other fees	•••	2,420	Leper Asylums).
Registration Fees	•••	714	Judicial and Legal Departments 12,092
Patent, Marriage, and Divorce Fees	•••	245	Native Constabulary 10,297
Stamp Duty	•••	1,817	Prisons 5,413
Postal	•••	4,885	Native Department 8,462
Telegraph Réceipts	•••	317	Immigration Department 7,783
Rent of Government Property	•••	1,789	Education ,, 2,440
Contribution to Provincial Hospitals	•••	· 790	Postal Department 8,536
Polynesian Labour Department	•••	426	Printing , 2,614
Hospitals and Lunatic Asylum	•••	2,281	Charges on account of Public Debt 13,228
Water Rate (including supply to Shipping).	•••	2,763	Transport 5.111
Printing and sale of Gazettes	•	491	Works Department 2,506
Interest on fixed deposits	•••	5,042	Public Works :
Indian Return Passages withdrawn		958	Recurrent 12,370
Poundage on "Native Dept. Deposit Account."	,	300	Extraordinary 39,004
Land Sales	•••	3,200	Agricultural Department 3,055
Miscellaneous	•••	3,011	Rifle Association 1,768
1		- ,,,	Pensions 4,516
· '			Miscellaneous 3,386;
i			
TOTAL	•••	178,015	TOTAL 197,799
		•	

No. 8.—Total Amount of Public Debt Outstanding at the end of each of the Years 1908, 1907, and 1908, with the Rate of Interest payable thereon.

	RATE OF INTEREST.		: !	AMOUNT OF P	BLIC DEBT OUT	}
\$1 × *		•		1906.	1907.	1908.
	aying interest			€ 60,815 82,600	£ 55,815 78,100	£ 50,815 73,300
Тот		•••	*** ***	143,415	133,915	124,115

⁽b) Including 1 person found to be insane.



No. 9.—Number and Tonnage of British and Foreign Vessels Entered and Cleared in each of the Years 1906, 1907, and 1908.

	ENTERED.											CLEARED.					
	YEARS.					ITISH.	For	Foreign.		Total.		British.		Foreign.		TAL,	
					Vessel	s. Tons.	Vessels.	Tons.	Vessels.	Tons.	Vessels	Tons.	Vessels.	Tons.	Vessels	Tons.	
1906 1907 1908	•••		:::	 	144 151 130	210,137 228,121 242,042	4 4	2,928 2,137	148 151 134	213,065 228,121 244,179	137 144 127	203,863 226,332 233,396	2 1 3	1,162 776 1,464	139 145 130	205,025 227,108 284,860	

No. 10.—Total Number and Tonnage of Sailing and of Steam Vessels of each Nation Entered and Cleared during the Year 1908.

				ENTERED.							CLEARED.					
NATIONALITY OF VESSELS.			SAILING.		ST	STEAM.		TOTAL.		SAILING.		STEAM.		TAL.		
				Vessels.	Tons.	Vessels.	Tons.	Vessels.	Tons.	Vessels.	Tons.	Vessels.	Tons.	Vessels.	Tons	
British American		•••		4	508 2,137	126	241,534	130	242,042 2,137	5 3	1,181 1,464	122	232,215	127	233,39 1,46	
TOTAL	••	•••	•••	8	2,645	126	241,534	134	244,179	8	2,645	122	232,215	130	234,86	

No. 11.—NUMBER AND TONNAGE of BRITISH and FOREIGN VESSELS ENTERED and CLEARED from and to EACH COUNTRY, with CARGOES and in BALLAST, during the Year 1908.

					ind in				ſ			
Countries		WITH C	ARGOES.			ln Ba	LLAST.		WITH C	CARGOES .	AND IN B	ALLAST.
FROM AND TO WHICH ENTERED OR CLEARED.	Brit	rish.	Fore	ngn.	Brit	ish.	For	EIGN.	Brit	rish.	Fori	eigy.
	Vessels.	Tons.	Vessels.	Tons.	Vescels.	Tons.	Vessels.	Tons.	Vessels.		Vessels.	Tons.
	İ					ENTE	ERED.	_				
British Possessions: Dominion of Canada British India Gilbert and Ellice Islands Solomon Islands Very South Wales Queensland Dominion of New Zealand Foreign Countries: New Hebrides Wallis Island Samoa United States	18 2 2 2 48 13 36	54,242 6,698 597 843 72,587 40,596 63,414 157 2,060 848	1 3	678		1111111 11111			18 2 2 2 48 13 36	54,242 6,698 597 843 72,587 40,596 63,414 157 2,060 848		678
OF FOREIGN	130	242,042	- 4	2,137	_	_	-	_	130	242,042	4	2,137
TOTAL {Vessels Tons		244,	134 179			•				244.	134 179	:
						CLEA	RED.					
British Possessions: Dominion of Canada British India Gilbertand Ellice Islands Fanning Island Solomon Islands New South Wales Queensland Dominion of New, Zealand Foreign Countries: Wallis Island United States TOTALS OF BRITISH AND OF FOREIGN TOTAL Vessels	15 — 2 1 1 · · 3 · · 3 · · 3 · · 1 1 3 · · 4 4 · · 6 · — 123		1 124	376	-1 1 	3,349 370 	- 2	1,088	15 1 3 1 3 41 13 44 6		3 3	1,464
Tons (Tons		226,	031	-		8,	829		234,860			

256 FIJI.

No. 12.—TOTAL NUMBER and TONNAGE of VESSELS ENTERED and CLEARED at EACH PORT, with CARGOES and in BALLAST, during the Year 1908.

				ENTE	RED.		CLEARED.						
Ports.		WITH CARGOES.		IN BALLAST.		TOTAL,		WITH CARGOES,		IN BALLAST.		TOTAL.	
		Vessels.	Tons.	Vessels.	Tons.	Vessels.	Tons.	Vessels.	Tons.	Vessels.	Tons.	Vessels.	Tons.
Levuka Suva Lautoka		27 77 30	41,078 156,814 46,287	= ;	=	27 77 30	41,078 156,814 46,287	28 75 21	34,151 159,735 32,145	1 5 —	562 8,267	29 80 21	34,713 168,002 32,145
TOTAL		134	244,179	- :		134	244,179	124	226,031	6	8,829	130	234,860

No. 13.—TOTAL VALUE of the IMPORTS and EXPORTS of MERCHANDISE and of BULLION and SPECIE in each of the Years 1906, 1907, and 1908.

				IMPORTS.		Exports.				
	YEA	ıs.	Merchandise.	Bullion and Specie.	TOTAL.	Merchandise.	Bullion and Specie.	TOTAL.		
1906 1907 1908			 £ 609,496 639,990 657,093	£ 58,721 54,517 33,631	£ 668,217 694,507 690,724	£ 603,409 881,364 878,393	£ 325 2,300 1,856	£ 603,734 883,664 880,249		

No. 14.—TOTAL VALUE of IMPORTS and EXPORTS (including BULLION and SPECIE) from and to EACH COUNTRY, distinguishing the EXPORTS of DOMESTIC and OTHER PRODUCE, during the Year 1908.

		Exports.				
Countries.	Inports.	Produce of Fiji. oth	Produce of ner Countries.	TOTAL		
United Kingdom	£ —	£ 518		£ 518		
British Possessions: India	27,218 532,235 80,065 34,394 1,060 775 43 214	276,720 546,848 55,296 126 10		276,720 546,848 55,296 126 10		
TOTAL BRITISH POSSESSIONS	676,004	879,000		879,000		
TOTAL BRITISH EMPIRE	676,004	879,518		879,518		
Foreign Countries: New Caledonia	10 204 9,676 230 4,600	37 11 683 731		37 		
Тоты	690,724	877,332	2,917	880,249		

⁽a) The exports of Fijian produce to various countries is not summarised in the original trade returns.

No. 15.—TOTAL VALUE of IMPORTS and EXPORTS (including BULLION and SPECIE) and AMOUNT of IMPORT and EXPORT DUTIES COLLECTED at EACH PORT during the Year 1908.

Por	rts.	Imports.	Exports.	IMPORT DUTIES COLLECTED.	EXPORT DUTIES COLLECTED.
Levuka Suva Lautoka Port not stated	 	 £ 124,748 422,872 143,109 ————————————————————————————————————	\$99,228 370,391 408,774 (a) 1,856	£ 20,655 68,524 17,416 106,595	

⁽a) Bullion and specie exported.

I. 257 - 1

No. 16.—TOTAL VALUE of PRINCIPAL ARTICLES (including Bullion and Specie) Imported during the Year 1908.

,	Pi	RINCIPA	L ART	ioles.			VALUE.	PRINCIPAL ARTICLES. VALUE
Bacon and Han Bags and Sack Beer in Wood Books Boots and Shoe Bran Breadstuffs and Gutter and Gh Cement Coal and Coke Copra Cordage Cutlery Tholl and Gra	ns s and Bo s es d Biser ee						VALUE. £ 2,784 26,515 1,356 6,720 6,478 51,015 114,222 7,191 19,790 3,662 3,570 3,119	Live Stock 11,38 Machinery: Agricultural 5,19 , Sewing Machines 1,64 , Other kinds 44,57 Manure 4,47 Matches 2,81 Meats (see also Bacon and Hams) 15,30 Nails 2,24 Oil: Kerosene 10,16 , Other 9,71 Paints 3,90 Ship-chandlery 1,90 Spirits, other than Methylated 8,01 , Methylated 14
Drapery Drugs Fish			•••		 	•••	117,566 6,560 10.808	Sugar 4,17 Timber, Rough, Dressed, and "Case" 39,11
Furniture Glassware and Grain: Rice Grease	Crock		•••	•••	•••		4,293 3,486 11,216 3,975	Cigarettes 1,660 Umbrellas and Parasols 1,560 Vegetables and Green Fruit, including Beans, 1 Pease, and Peasemeal
Hardware (see Hollow-ware Iron: Bar, Ro Galvania	 d, She	et, Rail	 s, and	•••	•••	") 	46,801 690 7,763 17,678	Wines 2,78 Woodenware (See also "Furniture") 1,63 Bullion and Specie 33,63 TOTAL VALUE OF ALL ARTICLES
Jewellery Leatherwares			•••	•••	•••	•••	3,662 5,855	IMPORTED (INCLUDING BULLION 690,72 AND SPECIE).

Note.—The Countries from which the articles were imported cannot be stated.

No. 17.—QUANTITIES and VALUE of PRINCIPAL ARTICLES (including Bullion and Specie) Exported to various Countries during the Year 1908.

ARTICLES, AND COUNTRIES TO WHICH EXPORTED.	Quantities.	Value.	Articles, and Countries to which Exported.	Quantities.	Value.
Beche-de-mer : New South Wales	Cwts. 44	£ 176	Molasses: New South Wales Dominion of New Zealand	Gallons. 17,070 169,217	£ 383 2,952
Cocoanuts: New South Wales Dominion of New Zealand Dominion of Canada Total		1,578 224 39 1,841	Total Sugar: New South Wales Dominion of New Zealand Dominion of Canada Fanning Island	186,287 Thnx. 10,556 50,036 5,549 1	3,335 102,241 490,263 54,709 7 86
Copra: United Kingdom New South Wales Dominion of New Zealand Dominion of Canada Total	Tons. 44 11,351 1,623	518 133,553 21,477 1	Foreign Countries Total Tea : New South Wales Dominion of New Zealand Samoa	66,149 Lbs. 20,848 944 230	957 45 12
Cotton, Kidney: New South Wales Dominion of Canada Total	Lbs. 100 3,160 3,260	5 184 189	Total Tortoise Shells: New South Wales Dominion of New Zealand Total	22,022	1,014 1,573 174 1,747
Fruit, Green: New South Wales Dominion of New Zealand Queensland Fanning Island Total		33,010 29,158 48 1	Bullion and Specie: Specie: Silver: Dominion of New Zealand Samoa Total	<u>-</u> -	1,280 576 1,856
Hides and Pelts: New South Wales Dominion of New Zealand Total	-	1,093 3 1,096	TOTAL VALUE OF ALL ARTICLES EXPORTED (INCLUDING BULLION AND SPECIE)	£88	0,249

16189

No. 18.—RATES and AMOUNTS of CUSTOMS DUTIES levied upon PRINCIPAL DUTIABLE ARTICLES IMPORTED, and on all DUTIABLE ARTICLES EXPORTED, during the Year 1908.

Ar	TIOLES.			RATES OF CUSTOMS DUTY LEVIED DURING THE YEAR 1908.		MOUNT DEIVED.
IMPOR	T DUTIES.					£
Bacon and Hams			per Lb.	2d.	ĺ.	581
Beer and Ale		{ <i>P</i>	per Doz. Ots. per Gallon	2s.	1}	2,245
Biscuits			per Chillon per Lb.	Sweetened and Fancy, 1d.; Other, ½d.	l '	2,615
Boots and Shoes		•••	per Pair	121% ad val.		848
Butter and Ghee (a)		•••	per Lb.	1d. Flour, 30s, per ton (2,000 lbs.) to 14th May, 1908.	١,	1,352
Breadstuffs		•••		then 20s.; Other, 12½% ad val.	}	4,983
Dholl and Gram			per Ton	31.		984
Drapery		•••	ad. val.	15% to 14th May, 1908, then 121%.		14,082 756
Drugs (other than Opium	1)	•••	ad val.	12½% ad val. [Dried, Salt, Preserved and Chilled, 1d. per lb.;	h	2,693
Fish		•••	••• •••) Other, 12½% ad ral.	Ĵ	,
Grain, Rice		•••	per Ton	2l.	١,	2,134
Hardware, Cutlery, and I Bolts, and Nuts)	Iollow-ware	e (incl	luding Nails.	Copper and Muntz, 3s. per ewt.; Other 12½%		6,575
Iron:				2		343
Bars, Rods and Sheets	• • • • • • • • • • • • • • • • • • • •	•••	per Ton	Galvanized, 3l.; Black, 30s. (Wire, Free;	١,	949
30 0 1 1				Tanks:	11	2,535
Manufactures (c)	••• ···	•••	•••	Galvanized, 10s. each; Black, 5s. each; Other	l (2,000
				Manufactures, 12½°], ad val. Dried, Salt, Preserved, and Chilled, 1d. per lb.;	1	
Meats (see also "Bacon ar	nd Hams")	•••		Other, 12½% ad ral.	}	2,737
Oil (d):						
Kerosene : Under 100° closed, i	1h ++		per Gallon	10d. to 14th May. 1908, then 8d.;	h	
100°, or over, closed		•••	per traction	6d. to 14th May, 1908, then 4d.	}	4,634
Other oils	,	•••	"	Benzine, Gasoline, &c., 4d.; in bulk, 9d.; Other	[]	2,805
		n	D C. 17	12½° ad val. 14s. (Under proof, 14s. per liquid gallon).)	11,878
Spirits (other than Methy Sugar	yiatea)	Per.	Proof Gallon per Lb.	145. (Under proof, 14s, per eigen gutton).		656
m. i	•••	•••	po. 220.	Dressed, 2s. per 100 sup. ft. (e); Undressed, 1s. 6d.	1	5,802
	•••	•••	•••	per 100 sup. ft. (r) (f); Sandalwood, Free.) i	,50=
Tobacco: Unmanufactured			per Lb.	1*.		15
Manufactured (include	ling Cigars	and	per 230.			
Cigarettes)		•••	"	Cigars and Cigarettes, 5s.; Other, 3s.	l	11,012
Wine: Sparkling		an ai~	manutad Ota	6*.	1	
•	p	or new	reputed Qts.	(Bordeaux (Claret), Hock, and Australian, 2s.;	}	680
Other	•••	•••	per Gallon	Other, 4s.	1	
•	Тот	al A	MOUNT OF I	OUTY RECEIVED ON ALL ARTICLES IMPORTED	1	106,595
**	- D			,		
	T DUTIES.			British, 21 per cent. ad val. to 14th Mny, 1908,	,	
Silver Coin over 10l.				the presentation of the control of the presentation of the present	n t	Nil.

SAVINGS BANK.—A Government Savings Bank was established at Suva on 13th February, 1908. At the end of that year there were 75 depositors with the sum of £1,516 standing to their credit.

No. 19.—Number of Post and Telegraph Offices, and Revenue and Expenditure of the Postal and Telegraph Departments, in each of the Years 1906, 1907, and 1908.

	¥			Number	Number of	Revi	enue.	Expen	DITURE
	YEARS	•		Post Offices.	Telegraph Offices.	Post Office.	Telegraphs.	Post Office.	Telegraphs.
1906				55	2	£ 4,259	£ 250	£ 8,170	£ 174
1907	•••			54	2	4,411	547	8,772	174
1908	•••	•••	•••	51	2	4,885	317	8,536	150

⁽a) Including steamship subsidies for Canadian-Australian and Inter-insular Steam Services.

 ⁽a) The importation of oleomargarine, butterine, or similar substitutes for butter is prohibited.
 (b) Bolts and nuts imported with, and belonging to, steel railway sleepers, and iron and steel rails and fish plates,

Free.
(c) Machinery of certain kinds; iron drums, cylinders, and tanks for exporting molasses and spirits; and cylinders for importing gas, ammonia, or sulphuric acid, Free.
(d) The importation of all refined mineral oils (except gasoline or painters' spirit) which give off an inflammable vapour at a temperature of less than 78° Fah, is prohibited.
(e) The duty on timber to be computed on a thickness of 1 inch and to be in proportion for any greater thickness. Any thickness under 1 inch to be reckoned as 1 inch.
(f) Timber cut for cases not exceeding 3 feet in length, for exporting fruit, Free.
(g) Only British coins are current at their sterling value.

I. 259

No. 20.—ESTIMATED NUMBER of LETTERS, NEWSPAPERS, &c., RECEIVED FROM and DESPATCHED to PLAGES ABROAD in each of the Years 1906, 1907, and 1908.

Delivery,	YEARS.	LETTERS AND CARDS,	NEWSPAPERS, BOOK PACKETS, AND CIRCULARS.	PARCELS.	TELEGRAMS.
Internal	1906 1907 1908	No. 640,885 678,069 749,181	No. 341,325 285,790 297,807	No. 2,473 2,014 1,887	No. 5,717 6,063 6,475
External (from and to places outside the Colony).	1906 1907 1908	425,488 614,468 478,152	232,392 260,452 257,112	5,346 5,352 8,644	= =
TOTAL {	1906 1907 1908	1,066,373 1,292,537 1,227,333	573,717 546,242 554,919	7,819 7,366 10,531	5,717 6,063 6,475

No. 21.—NUMBER of MONEY ORDER OFFICES, and AMOUNT OF MONEY ORDER TRANSACTIONS between the COLONY and PLACES ABROAD in each of the Years 1906, 1907, and 1908.

					AMOUNT OF M	ONEY ORDERS.		
YEAT	ne	NUMBER OF MONEY ORDER		ED IN THE CO	LONY.	Pai	D IN THE COLO	DNY.
IBA	KS.	OFFICES.		Paid in			Issued in	
			United Kingdom,	Other Countries.	All Countries.	United Kingdom.	Other Countries.	All Countries.
1906	•••	7	£ 2,838	£ 9,930	£ 12,768	£ 369	£ 1,142	£ 1,511
1907		7	4,546	13,394	17,940	397	1,862	2.259
1903	•••	7	4,611	14,727	19,338	494	2,143	2,637

Note.-British Postal Orders were issued and paid, as follows:-

		 		 -	 		 	1907.	1908.
Issued		 		 	 		 	£ 456	1,196
Paid	••	 	••	 	 	••	 	68	123

TELEGRAPHS AND TELEPHONES.—A telegraph line, worked by the Colonial Government, is open between the towns of Suva and Levuka—a distance of 54 miles (including a cable line of 12 miles), and a telephone line, worked by the Colonial Government and two private Companies, from Suva to Lautoka—a distance of 125 miles.

RAILWAYS .- There are no railways in the Colony.

No. 22.—EXTENT of CROWN LANDS GRANTED and SOLD in each of the Years 1906, 1907, and 1908, and TOTAL EXTENT ALIENATED up to the end of each of those Years.

			1906.	1907.	1908.
Extent granted		Acres	5,881	9,347	23,817
sold		,,		 	
TOTAL AREA ALI	ENATED AT E	ND OF YEAR "	450,427	(a) 459,780	483,597

(a) Sic in original,

Production of the Control of the Con

1 2

FIJI. 260

No. 23.—APPROXIMATE ACREAGE and PRODUCTION of PRINCIPAL CROPS (exclusive of those owned by Natives) in each of the Years 1906, 1907, and 1908.

YEARS.	Bananas.	Cocoa.	Cocoa- nuts.	COTTON.	M	AIZE.	Rice.	Rubber.	Suga	r Cane.	т	EA.	Тов	ACCO.
1906	Acres. 3,919	Aores.	Acres. 27,477	Acres.	Acres. 1,003	Bushels. 17,771	Acres. 3,932	Acres.	Acres. 40,519	Owts. of Sugar. 837,980		Lbs. 35,827	Acres. 281	Lbs.
1907	3,427	387	28,634	13	1,623	25,401	6,295	566	39,465	1,366,686	200	50,000	42	44,000
1908	4,037	380	29,036		1,192	14,564	4,800	771	48,052	(a)	200	60,000	239	38,340

Note.—The above figures, which are taken from the Fijian Annual Blue Books, are exclusive of the extent of land under Native cultivation. They are approximate only, as it is stated in the original returns that "some planters refuse to furnish particulars of their cultivation."

(a) The quantity of sugar produced in 1908 cannot be stated, but 12,156,200 cwts, of sugar cane were obtained in that year.

No. 24.—NUMBER of VARIOUS KINDS of LIVE STOCK (exclusive of stock owned by Natives) in each of the Years 1906, 1907, and 1908.

Y	EARS.		Horses and Mules.	Horned Cattle.	Ѕнекр.	Pigs.	GOATS.
1906			No. 5,031	No. 34,793	No. 1,595	No. 4,260	No. 15,945
1907	•••		4,857	30,392	1,007	4,450	10,817
1908	•••	•••	4,950	36,385	2,971	,3,716	19,446

No. 25.—AVERAGE PRICES of VARIOUS ARTICLES of USE or CONSUMPTION in each of the Years 1906, 1907, and 1908.

						i		AVERAGE PRICES.	
		ARTI	OLES,				1906.	1907.	1908,
Wheat		·		•••	ver I	np, Bushel.	7s. 6d.	88.	7s; 6d.
Wheaten Flour		•••	•••			er 100 Lbs.	14s. 6d.	16s.	158.
Wheaten Bread			•••	•••		ver Lb.	2d.	$2\frac{1}{2}d$.	2\frac{1}{d}.
Horned Cattle	•••	•••		•••		Each.	51.	51.	5l.
Horses	•••	•••				,,	201.	201.	201.
Sheep	•••				•••	"	30s.	308.	308.
Joats	•••	•••			•••	"	68.	68.	68.
Swine	•••	•••				- 1	508.	50s.	50%.
Eggs	•••	•••				per Boz.	1s. 6d.	1s. 6d.	1s. 6d.
Milk		•••	•••			per Quart	31d.	3½d.	31d.
Butter, Fresh			•••		•••	per Lb.	1s. 8d.	1s. 8d.	1s. 8d.
" Salt	•••		•••			- 1	1s. 3d.	1s, 3d,	1s. 4d.
Cheese	•••	•••	•••			"	18.	15.	18.
Potatoes	•••	•••	•••	•••		per Cut.	14s, 6d.	15s, 6d.	158.
Bacon and Ham		•••	•••	•••	•••	per Lb.	1s. 1d.	18. 1d.	18, 1d,
Beef, Salt	•••	•••	•••			- 1	5d.	5d.	5d.
" Fresh		•••	•••	•••		"	7d.	7d.	7d.
Mutton	•••	•••		•••		"	84.	84	8d.
Pork	•••			•••	•••	,,	84.	84.	8d.
Rice	•••	•••	•••			"	3d.	3 <i>d</i> .	3d.
" Coolie	•••					,,	21d.	2 jd.	2 ld.
Coffee	•••			•••		"	1s. 9d.	18. 90.	18.9d.
Tea	•••					"	1s. to 2s. 9d.	1s. to 2s. 9d.	28.
Sugar (White)				•••		"	3d.	3d.	3d.
Salt	•••	•••		•••	•••	"	1d.	1 <i>d</i> .	1d.
Wine (Port and	Sherry			•••	•••	per Gall.	1 <i>l</i> . 4s.	11. 48.	12. 48.
Brandy				•••		- 1	11. 10s.	12. 108.	12. 108.
Beer		•••		•••		"	6s, 3d.	6s. 3d.	68. 3d.
l'obacco		•••	•••	•••		per'Lb.	78.	68. 6d.	68. 6d.
Fijian			•••		•••	- 1	1s. 3d.	18. 6d.	28.
Cigars, Imported		•••	•••	•••	•••	"	71. per 1000	16s. per 100	17s. 6d. per 100
J,Poroc.	- ***	•••	•••	•••	•••		*** por 1000	1 100. per 100	1 15. 0a. per 100

FIJ1. 261 E

No. 26.—AVERAGE RATES of WAGES for VARIOUS DESCRIPTIONS of LABOUR in each of the Years 1906, 1907, and 1908.

						RATES OF WAGES.	
Desc	RIPTION (OF LABO	JR.		1906.	1907.	1908.
Prædial (Plantation w Polynesians Indians Fijians Domestic: Polynesians Indians Fijians				per Annum per Annum	10l. to 24l. 1s. 7l. to 10l. 14l. to 24l. 18l. " 30l. 12l. " 24l.	12l. to 18l. 1s. 9l. to 12l. 16l. to 33l. 12l. ,, 24l. 10l. ,, 13l.	15l. to 16l. 1s. 7l. to 13l. 8l. to 24l. 8l., 30l. 9l., 18l.
Trades: Carpenters Blacksmiths Painters , Native Tinsmiths Native Sailors	•••))))))	12s. to 14s. per Day. 4l. 10s. per Day. 4s. 12s. 2l.	3l. 12s. 4l. 3l. 1l. 4s. 3l. 10s. 2l.	3l. 12s. 4l. 3l. 1l. 4s. 3l. 2l.

FALKLAND ISLANDS.

No. 1.—ESTIMATED AREA, and POPULATION of EACH SEX according to the CENSUS taken in each of the Years 1891 and 1901, and as estimated on 31st December, 1908.

ESTIMATED	V		Population.	
AREA.	YEARS.	Males,	Females.	TOTAL.
Square Miles.	1891 (Census)	No. 1,086	No. 703	No. 1,789
6,500	1901 (,,)	1,203	840	2,043
	1908 (Estimated)	1,321	968	2,289

No. 2.—Number of Births, Deaths, and Marriages in each of the Years 1906, 1907, and 1908.

YEARS.	BIRTHS.	DEATHS.	Marriages.
1906	56	17	Not stated.
1907	53	21	10
1908	56	12	19

No. 3.—Number of Government and Private Schools, Number of Scholars of each Sex on the Rolls, and Number in Average Daily Attendance, in each of the Years 1906, 1907, and 1908.

Dro	CRIPTION O	n Carr			Number of	Sone	OLARS ON THE F	COLI.	AVERAGE O	
DES	CRIPITON O	r sch	ors.		SCHOOLS.	Males.	Females.	TOTAL.	SCHOLARS.	
						`	1906.			
Governm Private:	ent	•••	•••	•••	2	72	67	139	108	
Roman	Catholic	•••	•••	•••	1 Not stated.	35 23	30 32	65 55	46 Not stated.	
	TOTAL	•••	•••	•••		130	129	259	-	
	•				•		1907.			
Governm Private :		•••		•••	2	66	51	117	88	
	Catholic	•••	•••	•••	Not stated.	50 78	42 68	92 146	Not stated.	
	TOTAL	•••	•••	•••		194	161	355	-	
							1908.	·		
Governm Private:		•••		••	2	73	55	128	99	
	Catholic	•••	···	•••	l Not stated.	34 9	67 12	101 21	70 Not stated.	
	TOTAL	•••	•••	•••		116	134	250		

Note.—There were also Government and private educational camps—the particulars for which were as follows:—

	19	06.	19	07.	1908.		
	Number of	Number of	Number of	Number of	Number of	Number of	
	Travelling	Scholars on	Travelling	Scholars on	Travelling	Scholars on	
	Teachers,	the Roll.	Teachers.	the Roll,	Teachers.	the Roll.	
Government Camps	5	137	2	37	5	132	
	2	32	2	14	2	36	

10100

FALKLAND ISLANDS.

No. 4.—Number of Persons Apprehended or Summoned, Convicted, and Acquitted in each of the Years 1906, 1907, and 1908.

NUMBER OF PERSONS APPRI	enended or S	UMMONED	•••		{ 1906 1907 1908	57 2 1 11
. 1		N	UMBER OF PER	sons Convicte	D	Number of Persons
·	YEARS.	For Offences against Property.	For Offences against the Person.	For other Offences.	Тотац	ACQUITTED OR DISCHARGED.
ſ	1906	1	3	29	33 -	22
In Inferior Courts	1907	1	2	20	23	1
l _;	1908	2	4	29	35	9
(1906	_	2		2	1
In Superior Courts	1907	_		_	_	_
l ·	1908	-	_	_		

No. 5.—TOTAL AMOUNT of REVENUE and EXPENDITURE in each of the Years 1906, 1907, and 1908.

		2001, 4114 2000	•		
1		1906.	1907.	1908.	
^					
:		£	£	£	
	REVENUE (a)	15,822	17,430	17;775	
	EXPENDITURE	15,692	16,054	19,767	

Note.—The above figures are exclusive of the receipts and expenses of the Stock Ordinance. New the next Table.

(a) Exclusive of revenue from land sales; see note (a) to the next Table.

No. 6.—Gross Amount of the various Branches of the Public Revenue and Expenditure during the Year 1908.

Branches of Revenue.	Gross Amount.	BRANCHES OF EXPENDITURE.	GROSS AMOUNT
Justoms: Import Duties Export " ort, Harbour, and Tonnage Dues icences and Internal Revenue	5,268 Co. 1,394 Pc. 1,394 Pc. 1,303 Pc. 1,303 Pc. 1,303 Pc. 1,304 M. 186 Ec. Pc. Tr. Say	overnor clonial Secretary's Department casury ort and Marino oldit ost Office and Conveyance of Mails lice and Prisons cdical cucation colesiastical masions cansport vings Bank bublic Works Recurrent Extraordinary arrenoy Note Fund clonial Engineer rawbacks and Refunds scellaneous secolaneous secolaneous casury	892 833 102 19 8301 8381 838 2200 1,475 1,327 4,082 1,116 246
TOTAL	17,775:	TOTAL	. 19,767
Land Sales (a)	5,293 St	cook Fund (b)	. 602

(a) The proceeds from the vales of Crown lands are invested, and only the interest from the investments is credited

(b) The receipts collected under the Live Stock Ordinance are carried to a Spreial Stock Fund, and payments made therefrom for the purpose of eradication of scab, &c.

PUBLIC DEBT.—There was no Public Debt in 1906 and 1907. In 1908, a debt of £2,500 was incurred at 3% per annum Interest for the improvement of the sanitation of

No. 7.—Number and Tonnage of British and Foreign Vessels Entered and Cleared in each of the Years 1906, 1907, and 1908.

						ENTE	RED.			CLEARED,						
	YE	ARS.	ı,	BRIT	BRITISH. FOREIGN.		Тот	TOTAL.		Ввітівн.		EIGN,	TOTAL.			
<u> </u>				Vessels.	Vessels. Tons.		Tons.	Vessels. Tons.		Vessels.	Tons.	Vessels.	Tons.	Vessels.	Tons.	
1906	•		•••	43	127,383	14	10,087	57	137,470	44	130,933	11	9,615	55	140,548	
1907				39	132,848	27	12,848	66	145,696	38	132,771	31	14,961	69	147,732	
1908	•			46	46 147,747		7,864	63	155,611	40	140,323	15	9,709	55	150,032	

No. 8.—Number and Tonnage of Sailing and Steam Vessels of each Nation Entered and Cleared during the Year 1908.

N' a my	Nationality		!		ENTE	ERED.		CLEARED.						
NATIONALITY OF Vessels.		SAILING.		STEAM.		TOTAL.		Sailing.		STEAM.		TOTAL.		
			Vessels.	Tons.	Vessels.	Tons.	Vessels.	Tons.	Vessels.	Tons.	Vessels.	Tons.	Vessels.	Tons.
British Norwegis Danish German French Chilian	 		8 2 2 3 -	7,951 2,406 657 3,003	38 4 — 4	139,796 1,026 — — — 733	46 6 2 3 -6	147,747 3,432 657 3,003 - 772	4 2 2 2 1	2,345 2,406 657 2,943 1,944	36 4 — — 4	137,978 1,0 2 — — — — 733	40 6 2 2 1 4	140,323 3,432 657 2,943 1,944 733
	TOTAL		17	14,056	46	141,555	63	155,611 ·	- 11	10,295	44	139,737	55	150,032

No. 9.—Number and Tonnage of British and Foreign Vessels Entered and Cleared from and to Each Country, with Cargoes and in Ballast, during the Year 1908.

Countries from		With (Cargoes.			In Ba	LLAST.		Wı		OES AND LAST.	IN
AND TO WHICH ENTERED OR CLEARED.	Bri	TISH.	Fori	eign.	BRIT	nsh.	Fore	eign,	Brit	пан.	Fori	EIGN.
i	Vessels.	Tons.	Vessels.	Tons.	Vessels.	Tons.	Vessels.	Tons.	Vessels.	Tons.	Vessels.	Tons.
						ENT	ERED.					
United Kingdom British Possessions :	18	7essels. Tons. Vessels. Ton 18 74,864 3 3,5 258 — — — — — — — — — — — — — — — — — — —			-		-	_	18	74,364	3	3,540
Dominion of Canada Newfoundland			-	-	-	-	-	_	3 1	258 17	-	_
South Shetlands Foreign Countries :			3	1,675	=	_	=	=	2	1,562	8	1,675
Norway			4	1,827	-		-	-	1	39	4	1,827
Holland Chili			7	822	=	_	=	_	1 20	1,378 70,129	7	822
TOTALS OF BRITISH }	46	147,747	17	7,864					46	147,747	17	7,864
TOTAL { Vessels Tons							_			155,	63 611	,
·					CLEARED.							
United Kingdom British Possessions :	18	65,484	2	657	_	-	-		18	65,484	2	657
Newfoundland "Shetlands"	2 1	1,562 17	-	1,827	=	_	=	_	2 1	1,562 17	-	1,827
Foreign Countries:		_	.2	1,605	_		_		_ 1		2	1,605
Mexico	1 '	2,087	- 1		-	_	-	-	1	2,087	_	-
Chili	18	5,788 65,127	-6	3,676	=	_	=	_	2 13	5,788 65,127	6	3,676
Uruguay "Scaling Voyage"	3	258	1	1,944	=	_	=	_	3	258	1 -	1,944
TOTALS OF BRITISH AND OF FOREIGN	40	140,323	15	9,709					40	140,323	15	9,709
TOTAL { Vessels Tons		150,	55 032							150,08	5 2	

No. 10.—Number and Tonnage of Vessels Entered and Cleared at each Port, with Cargoes and in Ballast, during the Year 1908.

					ENTERED.				CLEARED.						
Ports		WITH CARGOES.		IN BALLAST.		TOTAL.		WITH CARGOES.		In Ballast.		TOTAL.			
		Vessels. Tons.		Vessels.	Tons.	Vessels.	Tons.	Vessels. Tons.		Vessels.	Tons.	Vessels.	Tons.		
				,						i					
Fox Bay	•••	3	1,118	-	-	3	1,118	2	1,058	_	-	2	1,058		
Port Edgar	•••	3	1,675	-	-	3	1,675	3	1,675	<u>-</u>		3	1,675		
Stanley	•••	57	152,818			57	152,818	50	147,299	_	_	50	147,299		
TOTAL	•••	63	155,611	_		63	155,611	55	150,032	_	_	55	150,032		

No. 11.—TOTAL VALUE of the IMPORTS and EXPORTS of MERCHANDISE and of BULLION and SPECIE in each of the Years 1906, 1907, and 1908.

	Veade						IMPORTS.		Exports.				
		YEARS	3.			Merchandise.	Bullion and Specie.	TOTAL.	Merchandise.	Bullion and Specie.	TOTAL.		
						£	£	£	£	£	£		
1906			•••		•••	65,933	500	66,433	185,227	_	185,227		
1907				\	•••	70,017	3,602	73,619	246,435	_	246,435		
1908	•••	•••	•••	••• • ••	•••	71,062	2.000	73,062	189,972		189,972		

No. 12.—TOTAL VALUE of IMPORTS and EXPORTS (including Bullion and Specie) from and to EACH COUNTRY, distinguishing the EXPORTS of DOMESTIC and other PRODUCE, during the Year 1908.

			·		
			Exports.		
Countries.	Imports.	Produce of the Falkland Islands.	Produce of other Countries.	Total.	
United Kingdom	£ 65,744	£ 137,321	£ 446	£ 187,767	
British Possessions : Dominion of New Zealand	150	_	-	_	!
Total of British Empire	65,894	187,321	446	137,767	
Foreign Countries : Norway	16	46,200	_	46,200	
Portugal	187	-		-	:
United States of America	50	-	-	-	
Chili	4,503	5,985	20	6,005	l
Uruguay	1,770	-	_	-	i
Argentine Republic	642	-			
TOTAL FOREIGN COUNTRIES	7,168	52,185	20	52,205	ļ Ī
TOTAL	73,062	189,506	466	189,972	

16189

1210

No. 13.—QUANTITIES AND VALUE of PRINCIPAL ARTICLES (including Bullion and Specie) IMPORTED from VARIOUS COUNTRIES during the Year 1908.

ARTIOLES, AND COUNTRIES WHENOE IMPORTED.	Quantities. (a)	Value.	ARTICLES, AND COUNTRIES WHENCE IMPORTED.	Quantities. (a)	Value.
Annoral Westing.		£	Groceries :		£
Apparel, Wearing: United Kingdom		4,081	United Kingdom	'	16,815
United Kingdom Chili		67	Portugal		41
··· ··· ···			Chili		432
Total		4,148	Uruguay		373
			Argentine Republic	-	544
			Total		18,205
Bear:			Total		10,200
United Kingdom	_	2,312			
Chili	_	7	Hardware and Ma-		
m>		2,319	chinery : United Kingdom		5,356
Total		2,010	Chili	_	211
95 - 15 54 · · · · · 98 - 4 - · · f - 5 · · · · ·					
Building Materials (see			Total		5,567
alse Timber): United Kingdom		1,245			
Chili		15			
OHIH			Live Stock:		
Total		1,260	United Kingdom	_	582
			Dominion of New Zealand		150
Canvas, Rope, &c.:		- 	Portugal		108
United Kingdom		7,256	Chili	_	1,247 2
Chili	-	130	Uruguay	_	3
Other Foreign Countries	_	81	Total		2,089
			10tal	_	2,000
Total	_	7,467			
			Saddlery, and Boots		
Chemicals:			and Shoes:		
United Kingdom	_	1,226	United Kingdom	_	2,481
Argentine Republic	_	1 80	Chili	_	74
Chili	_	80			
Total		1,307	Total		2,555
1041	-	1,001			
Coal:		:			
TT *4 3 TE1 3		1,583	Spirits:		
Chili	_	7	United Kingdom	_	1,664
		·			
Total	l –	1,590			
			Timber:	ļ	0.000
Corn and Fodder:			United Kingdom Chili	_	2,090
United Kingdom	 	391	Chili		1,841
Portugal	-	187	Total		3,931
Chili	-	59			0,504
Uruguay		512 94		[
Argentine Republic		34			
Total	_	1,243	Tobacco and Cigars:	1	
2000 111 411			United Kingdom	_	1,217
Dranery, Haberdashery			Chili		78
Drapery, Haberdashery and Fancy Goods:		1	1		
United Kingdom	_	8,496	Total	_	1,295
Ohili	i –	12			
Uruguay	-	6			
gr- a . t		0.514	Wine:		, ,,,
Total	-	8,514	United Kingdom		481
			Chili		! 8
Fruit and Vegetables:	l	100	Total	_	492
United Kingdom	-	198 38			!
Portugal Chili	1 =	98	Wire Fencing and		
Uruguay		241	Rigging:		
Argentine Republic	_	3	United Kingdom	-	1 777
		<u> </u>			
_		578			
Total	-	1 010			ł
Total		010	Bullion and Specie:		i .
Total Furniture, Stationery,			Bullion and Specie:		,
Furniture, Stationery,	_	:			2,000
Furniture, Stationery, &c.: United Kingdom		3,561	Specie:		2,000
Furniture, Stationery, &c.: United Kingdom United States		3,561 50	Specie: United Kingdom	<u> </u>	2,000
Furniture, Stationery, &c.: United Kingdom		3,561	Specie: United Kingdom TOTAL VALUE OF ALL)		2,000
Furniture, Stationery, &c.: United Kingdom United States Other Foreign Countries		3,561 50 29	Specie: United Kingdom Total Value of all Articles Imported		:
Furniture, Stationery, &c.: United Kingdom United States		3,561 50	Specie: United Kingdom TOTAL VALUE OF ALL)		2,000

⁽a) The quantities of various articles imported were not shown in the original trade returns for 1908,

No. 14.—QUANTITIES and VALUE of PRINCIPAL ARTICLES of DOMESTIC PRODUCE EXPORTED to VARIOUS, COUNTRIES during the Year 1908.

ARTIGLES, AND COUNTRIES TO WHICH EXPORTED.	Quantities.	Value.	ARTICLES, AND COUNTRIES TO WHICH EXPORTED.	Quantities.	Value.
Hides: United Kingdom Chili Total	No. 524 45 569	£ 455 48 503	Skins—cont. Sheep-skins: United Kingdom Chili	No 74,203 1,482 75,685	£ 11,860 235 12,095
Oil: Whale: United Kingdom Norway Total	=	10,500 46,200 56,700	Tallow: United Kingdom	Lbs. 510,360	6,298
Seal: Chili Skins: Seal (Fur): United Kingdom	No. 547	1,649	Wool: United Kingdom Chili Total	Lbs. 4,215,860 185,229 4,401,089	105,495 4,691 110,186
Seal (Hair): Chili	No. 334	84	TOTAL VALUE OF ALL ARTICLES OF DOMESTIC PRODUCE EXPORTIC	£189,	506

No. 15.—RATES of CUSTOMS DUTIES levied on ALL DUTIABLE ARTICLES IMPORTED and EXPORTED, and TOTAL REVENUE from CUSTOMS according to the Treasury Statement, during the Year 1908.

Articles.												RATES OF DUTY LEVI DURING THE YEAR 19				
						IMPOI	er Du	TIES.						£	8,	d.
Spirits (a)	•••	•••	•••	•••	•••	•••	•••	•••	•••	p	r proo	f gallon (b).	0	12	0
Wines : In b	ottle	8.	•••	•••	•••	•••	•••	•••	•••	•••	per	Dozen	rep. Quarts	0	4	6
" (asks	•••	•••	•••	•••	•••	·	•••	•••	•••	•••	•••	per Gallon	0	2	0
British V	irit d	uty	•••	•••		**** *	nd un	exempt	ed be	rerage			rop. Quarts (ð	3	0
Malt liqu In b	nor, 1 ottle	num, 8	spruo	e, cider	, and	perry :		•••	•••	•••	per	Dozen	rep. Quarts	0	1	0
" c	asks	•••	•••	•••	•••	,	•••	•••	·	•••	•••		per Gallon	0	0	6
Tobacco Ciga	: Arb	•••	•••	•••	•••	•••	•••	•••	•••	•••	•••	•••	per Lb.	0	5	0
Ciga	rette	s, out	and r	nanufa	tured	tobacc	0, and	l snuff	•••	•••	•••	•••	,,	0	8	0
A11	other	uner	empt	ed tobac	000 (0) ·	•••	•••	•••	•••	•••	•••	"՝	0	2	0
Seal skir	18 (fo	r trai	nshipr	nent or	expo	rtation)		·	•••	•••	•••	•••	E ach	0	1	0
			•			Expor	r Du	TIES.						A.	8,	d,
Wool	•	•••	•••	•••	•••	•••	•••	•••	•••	. •••	•••	•••	per Lb.	0	0	0.0
Sheep Sl	cins	•••	•••	•••	•••	•••	•••	•••	•••	•••	•••	•••	Each	0	0	01
Live She	ep	•••	•••	•••	•••	•••	•••	•••	•••	•••	•••	•••	"	0	0	01
Hides	,	•••	•••	•••	•••	•••	•••	•••	•••	•••	•••	•••	,,	0	0	8
	Тот	AL RI	RVENT	JE FROI	e` Ove	томв (: ACCOE	DING T	го тн	e Tre	ASURY	STAT	ement &		5,26	18

⁽a) Perfumed spirits and Cologne water, and naphtha, or methylic alcohol in a crude state and not fit for use as a potable spirit or for admixture with a potable spirit, Free.

(b) No allowance for underproof.

(c) Tobacco forming an ingredient in sheep wash, or hop powder manufactured in bond in the United Kingdom, Free.

No. 16.—Amount Deposited in, and Withdrawn from, the Government Savings Bank in each of the Years ending 30th September, 1906, 1907, and 1908, with the Number of Depositors and Amount standing to their Credit at the end of each of those Years.

	YEARS ENDED NUMBER OF DEPOSITORS ON 30TH SEPTEMBER. OF EACH YEAR.		Amount.							
			30TH SEPT.	Deposited. (a)	Withdrawn.	Standing to Credit of Depositors on 30th Sept. (a)				
1906				- 351	£ 10,682	£ 8,244	£ 52,661			
1907	••	•••		373	12,419	6,448	58,632			
1908	•••	•••		386	11,913	8,439	62,106			

Note.—The above figures include deposits in the Private Penny Savings Bank.

(a) Including accrued Interest.

No. 17.—NUMBER of POST OFFICES, ESTIMATED NUMBER of LETTERS, &c., DEALT WITH between the Colony and Places abroad, and Amount of Revenue and Expenditure, in each of the Years 1906, 1907, and 1908.

			NUMBER OF		NCE DEALT WITH				
Years.			POST OFFICES.	LETTERS AND POST CARDS.	NEWSPAPERS, BOOK PACKETS, SAMPLES, AND CIECULARS.	Parcels.	REVENUE.	EXPENDITURE, (a)	
			No.	No.	No.	No.	£	£	
1906	•••	•••	2	49,951	28,819	4,431	1,129	3,207	
1907	•••	•••	2	52,400	30,920	4,534	1,145	3,457	
1908	•••	•••	2	59,935	45,084	4,641	1,303	3,301	

(a) Including cost of conveyance of mails beyond the Colony.

No. 18.—Number of Money Order Offices, and Amount of Money Order Transactions between the Colony and Places Abroad, in each of the Years 1906, 1907, and 1908.

		-	Amount of Money Orders									
YEARS. NUMBER OF MONEY ORDER OFFICES.			Issued in T	HE COLONY		PAID IN THE COLONY.						
		Payal	ole in	•	Issued in							
		United Kingdom.	British Possessions.	Foreign Countries.		United Kingdom,	British , Possessions.	Foreign Countries.	. Ali Countries			
·			£	£	£	£	4	£	£	£		
1906		2	8,056	17	128	8,201	123	9 .	106	238		
1907		2	7,647	20	250	7,917	260	56	22	338		
1908		2	8,308	22	242	8,572	83	7	74	164		

TRLEGRAPHS.—There are no telegraph lines in operation in the Colony. Telegrams are sent and received by post, via Montevideo.

RAILWAYS .- There are no railways in the Colony.

269

AGRICULTURE.—Statistics of the acreage and production of various crops cannot be given. For quantities and values of principal pastoral products exported, see Table No. 14, p. 267.

No. 19.—Number of various kinds of Live Stock in each of the Years 1906, 1907, and 1908.

	Drec	1010TI	N 00	Live	STORE			NUMBER OF LIVE STOCK.			
	•	,,,,,,,,,,,,,,,,,,,,,,,,,,,,,,,,,,,,,,	on or	MI V E	SIUUR	•		1906.	1907.	1908.	
Horses	•••						 	3,000	3,000	3,314	
Horned Cattle	•••	•••		•••	•••	•••	 •••	4,500	4,500	5,382	
Sheep	•••	•••	•••	•••	•••	•••	 •••	702,696	695,747	688,705	
Pigs		•••	•••	•••	•••		 	100	100	72	

Note.—The figures given for horses, horned cattle, and pigs are only approximate. The returns for sheep are annually furnished under the provisions of the Live Stock Ordinance.

No. 20.—Average Prices of various Articles of Use or Consumption in each of the Years 1906, 1907, and 1908.

					ARTIC	ules					AVERAGE PRICES.
											1906–7–8.
Wheaten 1	Flour								per B	ag of 100 Lbs.	18s. 6d.
,, 1	Bread	•••		•••	•••	•••	•••	•••	·	per Lb.	2\d.
Horses	•••	•••	•••	•••	•••	•••	•••	•••	•••	Èach	141.
Horned Ca	attle	•••		•••	•••	•••	•••	•••	•••	"	2l. to 5l.
Sheep	•••		•••	•••	•••	•••	•••	•••	•••	"	10s.
Milk (the	supply	is lim	ited)	•••	•••	•••	•••	•••	•••	per Quart.	8d.
Butter, Fr	esh	•••	•••		•••	•••	•••	•••	•••	per Lb.	1s. 9d. in 1906 and 1907; 2s. in 1908
	lted	•••	•••	•••	•••	•••	•••	•••	•••	22	2s. in 1906 and 1907; 1s. 9d. in 1908
Cheese	•••	•••	•••	•••	•••	•••	•••	•••	•••	**	1s. 4d.
Beef	•••	•••	•••	•••	•••	•••	•••	•••	•••	>2	5d.
Mutton	•••	•••	•••	•••	****	•••	•••	•••	•••	17	2d.
Pork	•••	•••	•••	•••	•••	•••	•••	•••	•••	22	9d.
Rice	•••	•••	•••	•••	•••	•••	•••	•••	•••	27	21d.
Coffee	•••	•••	***	•••	•••	•••	•••	•••	•••	"	1s. 9d. (a)
Tea	•••	•••	•••	•••	•••	•••	•••	•••	•••	**	23.
Sugar	•••		***	•••	•••	•••	•••	•••	•••	27	3d.
Salt, Com	mon	•••	•••	•••	•••	•••	•••	•••	•••	22	2d.
Wine	•••	••	•••	•••	•••	•••	•••	•••	•••	per Gallon	18s. to 22s. in 1906 and 1907; 18s. to 20s. in 1908.
Brandy			•••	•••	•••	•••	•••	•••	•••	22	458.
Beer, Bott	led	•••	•••	•••	•••	•••	•••	•••	•••	per Quart	10.
Tobacco	•••	•••	4	•••	•••	***	•••		••	per Lb.	5s. 6d. to 7s.

(a) Per tin.

No. 21.—AVERAGE RATES of WAGES for VARIOUS DESCRIPTIONS of LABOUR in each of the Years 1906, 1907, and 1908.

	·	RATE	TES OF WAGES.			
DESCRIPT	ION OF LABOUR.	1906.	1907-8.			
Praedial: Shepherds (with location mutton) Boys (in training) Labourers	ging, horse, and per Annu		60 <i>l</i> . to 72 <i>l</i> . 3 <i>l</i> . to 5 <i>l</i> . 6 <i>l</i> . to 7 <i>l</i> . 10 <i>s</i> .			
Domestic Servants	,,	11. 10s. to 21.	11. 10s. to 21. 10s.			
Trades (in Stanley): Blacksmiths Joiners Shipwrights Stone Masons	per Day	88, 4d,	8s. 4d. in 1907, 16s. 8d.;in 1908 (a) 8s. 4d.			

(a) Sic in original. It is stated in the Falkland Islands Blue Book for 1908 that the rate for overtime is 2s. 6d. per hour.

16189

THIS VOLUME, IS TIGHTLY BOUND



NATAL.

No. 1.—AREA, and POPULATION of each Sex according to the CENSUS taken in each of the Years 1891 and 1904, and as ESTIMATED on 31st December, 1901 and 1908.

					,		P	OPULATIO	N.				
	AREA.	Years.	Wn	ITES.		NS AND ATICS.	NAT	IVES.		D AND IERS.	то	TAL.	TOTAL.
			Males.	Females.	Males.	Females.	Males.	Females.	Males.	Females.	Males.	Females.	
Natal Proper Natal (including)	Sq. miles. 17,979 { 28,441 {	1891 (Census) }	25,787 34,520	21,001 29,301	25,686 45,014	15,456 29,371	216,589 370,903	239,394 416,009	} the pr	ded in { eceding { imns.	268,062 450,437	275,851 474,681	543,913 925,118
Zululand)(a) Natal (including Zululand and Northern Ter- ritories)(b)	35,371	(estimated) (c) } 1904 (Census) } 1908 (cstimated) }	58,758 49,654	40,351 41,789	63,497 73,451	37,421 43,228	426,766 485,760	477,275 525,118	3,810 3,783	3,076 3,603	550,631 592,648	558,123 613,738	1,108,754

No. 2.—Total Number of Births, Deaths, and Marriages (among the Population subject to European Law) in each of the Years 1906, 1907, and 1908.

			BIRTHS. (a)			DEATHS. (a)		
YEAI	RS.	Maleš.	Females.	Total.	Males.	Females.	Total.	MARRIAGES.
		No.	No.	No.	No.	No.	No.	No.
1906		2,644	2,568	5,212	1,040	731	1,771	. 2,004
1907		2,899	2,520	5,419	972	680	1,652	1,926
1908	•••	2,678	2,536	5,214	881	717	1,598	1,942

⁽a) Excluding births and deaths among Natives subject to Native Law.

No. 3.—Number of Passengers Entering and Leaving the Colony by Sea at Port Natal (Durban), in each of the Years 1906, 1907, and 1908.

			v,		Im	MIGRANTS BY SI	EA.	Ем	IGRANTS BY SE	Δ.
NA7	MONA	LITIES			1906.	1907.	1908.	1906.	1907.	1908.
Europeans	: •••	•••	•••		No. 16,080	No. 11,364	No. 11,958	No. 16,514	No. 14,939	No. 13,903
Natives	•••	•••	•••		267	188	176	265	393	316
Indians: Free Indentured	···	•••	•••		8,616 11,641	1,675 6, 4 86	3,088 3,174	3,686	8,014	6, 69 8
Chinese		•••	•••		9,824	2,247	7	3,917	16,709	25,109
Other	•••	•••	•••		181	4		. 78		
T	OTAL	•••	•••	•••	41,609	21,964	18,403	24,460	40,055	46,026

Note.—The above figures are exclusive of the Military, Aliens, and Refugees.

(a) Zululand (with an area of 10,461 sq, miles) was annexed to Natal on December 30th, 189.

(b) Inclusive of the area (6,931 sq, miles) and population (114,896 persons at the end of 1908) of the Northern Territories of Vryheid, Utrecht, Paulpietersburg, Ngotshe and Babanano folined to Natal on January 27th, 1903.

(c) No Census of the population was taken in 1901, owing to the War.

⁽b) By Christian rites.

No. 4.—Number of Government and State-Aided Schools under Inspection, and Number of Scholars on the Registers and in Average Attendance, in each of the Years ended 30th June, 1906, 1907, and 1908.

Description of Schools.		Number of Schools under	Number	OF SCHOLARS REGISTERS.	ON THE	Number of Scholars
		Inspection.	Males.	Females.	Total.	IN AVERAGE ATTENDANCE,
				1905-6.		
European: Farmhouse (State-aided)		163	248	3	491	465
Other (Government and State-aided)		136	6,170	5,538	11,708	9,747
Native (State-aided)		165	4,256	6,815	11,071	7,851
Indian (Government and State-aided)		33	3,041	355	3,396	2,428
Coloured (" " ")		17	364	279	643	498
TOTAL	. [514	14,079	13,230	27,309	20,989
				1906-7.		
European:		155	212	220	432	412
Other (Government and State-aided)		146	6,459	5,613	12,072	10,226
Native (State-aided)		170	4,774	7,472	12,246	8,256
Indian (Government and State-aided)		33	2,837	337	3,174	2,285
Coloured (" " ")		19	501	422	923	729
TOTAL		523	14,783	14,064	28,847	21,908
		-		1907-8.	, ,	
European : Farmhouse (State-nided)	•••	164	230	247	477	451
Other (Government and State-aided)	•••	140	6,491	5,469	11,960	9,982
Native (State-aided)	•••	168	5,745	8,311	14,056	9,234
Indian (Government and State-aided)	•••	31	2,741	347	3,088	2,299
Coloured (,, ,, ,,)	••	21	571	446	1,017	832
Total	•••	524	15,778	14,820	30,598	22,798

Note.—There were 366 teachers in the Government schools in 1908. The number in the State-aided schools cannot be stated.

No. 5.—MAGISTRATES' COURTS.—Number of Persons Charged, Convicted, and Acquitted in each of the Years 1906, 1907, and 1908.

Number	or Persons	CHARGED IN	Ma gistrate	es' Courts			$$ ${1906 \atop 1907 \atop 1908}$	66,779 64,419 70,887
			Number	or Person	CONVICTED.			
YEARS.	For Offences Ord		For	ror	For Offences against the Master	ror		NUMBER OF PERSON ACQUITTED
	Municipal Bye-Laws, Breaches of.	Other,	Offences against Property,	Offences against the Person.	and Servants Law and Indian Immigration Act.	Other Offences. (a)	Total,	OR DIS- CHARGED.
1906	6,786	6,755	3,388	3,618	10,145	22,776 .	53,418	6,862
1907	5,510	6,620	3,310	3,508	11,197	20,648	50,793	5,666
1908	5,455	6,831	3,419	3,523	10,489	23,483	53,200	5,992

(a) Inclusive of the number of persons convicted for various offences under the Code of Native Law, numbering 4,472 in 1906, 4,089 in 1907; and 4,196 in 1908,

272 NATAL.

No. 6.—Superior Courts.—Number of Persons Charged, Convicted, and Acquitted in each of the Years 1906, 1907, and 1908.

						Number	Num		sons Convict	ED.	NUMBER OF PERSONS
		YEAR	s.			OF PERSONS CHARGED.	For Offences against Property.	For Offences against the Person.	For other Offences.	Total.	ACQUITTED OR DISCHARGED.
								Suprem	E Court.		
1906	•••	•••	•••			61	14	16	2	32	29
1907	•••	•••	•••			91	15	19	5	39	52
1908		•••				37	17	8 .	2	27	. 10
							·	Circui	T Courts.		· · · · · · · · · · · · · · · · · · ·
1906					•••	192	66	58	. 9	128	64
1907		•••			•••	196	48	60	12	120	76
1908		•••	•••			217	53	80	2	135	82
							"	NATIVE F	HIGH COURT.		"
1906	•••	•••	•••			642	29	·64	320	413	223
1907	•••	•••	•••	•••	•••	260	21	69	100	190	64
1908	•••	•••	•••	•••	•••	141	17	61	33	111	27

No. 7.—TOTAL AMOUNT of PUBLIC REVENUE and EXPENDITURE in each of the Years ended 30th June, 1906, 1907, and 1908.

### ### ##############################					1	YEARS ENDED 30TH JUNE.						
REVENUE 3,665,989 3,471,932 3,510,350	·	-	-			1906.	1907.	1908.				
						£	£	£				
EXPENDITURE 3,670,608 3,681,914 3,689,752	REVEN	UE	•••	•••		3,665,989	3,471,982	3,510,350				
	EXPEN	DITURE	•••	•••		3,670,608	3,681,914	3,689,752				

Note.—The above statement does not include receipts or payments from loans.

For particulars relating to the year ended 30th June, 1908, see the next Table.

No. 8.—Total Amount of the various Branches of the Public Revenue and Expenditure . during the Year ended 30th June, 1908.

Second	Branches of	REVEN	UE.		AMOUNT.	Branches of Expenditure.	AMOUNT,
Dustoms					-		
Excise	Q					O	
Port and Harbour		•••	•• •••				
Land Revenue : Sales and Interest		•••	•• •••	•••			
Sales and Interest		•••		•••	120,932		
Mines						Legislative Council and Assembly	
Agriculture		•••	•• •••	•••			6,986
Other 12,272 Native Affairs 16,740			•• •••	•••			
Stamps	Agriculture			•••			5,564
Transfer Dues	Other			•••	12,272		16,740
Transfer Dues	Stamps				57,566	Civil Commissioner (native affairs), Zululand	2,362
Hut Tax	Transfer Dues				25,673		
Poli Tax						333 11	
Dog Tax	D.11 M	•••					
Chebr Dues						Public Health Department	
Fines, Forfeitures, &c. 33,032 Police and Gaols 300,389 Port and Harbour Department 61,400 Agricultural Department 180,317 Post Office and Telegraph Service 175,564 Immigration 3,610 Survey Department 180,317 Survey Department 22,031 Arms and Ammunition 3,713 Superannuation 6,759 Sundry Receipts 63,955 Mines Department 21,987 Ministor of Railways and Harbours 4,471 Harbour Works Department 25,530 Railways 1,891,186 Miltita Department 61,252 Rifle Associations 6,099 H.M. Navy and Imperial Troops 38,940 Control and Sale of Arms and Ammunition 2,387 Stationery and Printing 12,410 Pensions and Gratuities 43,128 Public Debt, Charges on account of 865,775 Miscellaneous 63,141 Total 3,510,350 Total 3,689,752 Total 3,689,752 Expenditure from Loans : Bethlehem-Kroonstad Railway (Act No. 2) of 1905 Other Railways 191,794 Other Public Works and Services 63,294 Native Rebellion (Acts Nos. 4 and 47 of 1906) 106,239						Hospital and Asylum	
Fees of Office 20,988 Education 14,861 14,861 Railways 175,564 Railways 2,019,526 Interest 22,031 Arms and Ammunition 3,713 Superannuation 65,759 Sundry Receipts 63,955 Railways 1,991,186 Militia Department 21,987 Ministor of Railways and Harbours 4,471 Harbour Works Department 22,533 Railways 1,891,186 Militia Department 61,526 Railways 1,891,186 Militia Department 61,526 Railways 1,891,186 Militia Department 61,526 Railways 1,891,186 Militia Department 61,526 Railways 1,891,186 Militia Department 61,526 Railways 1,891,186 Militia Department 61,526 Railways 1,891,186 Militia Department 61,526 Railways 1,891,186 Militia Department 61,526 Railways 1,891,186 Militia Department 61,526 Railways 1,891,186 Militia Department 61,526 Railways 1,891,186 Militia Department 61,526 Railways 1,891,186 Militia Department 61,526 Railways 1,891,186 Militia Department 61,526 Railways 1,891,186 Militia Department 61,400 Railways 1,891,186 Militia Department 61,400 Railways 1,891,186 Militia Department 12,987 Railways 1,891,186 Militia Department 61,526 Railways 1,891,186 Militia Department 61,526 Railways 1,891,186 Militia Department 61,526 Railways 1,891,186 Militia Department 1,2987 Railways 1,891,186 Militia Department 1,2987 Railways 1,891,186 Militia Department 1,2987 Railways 1,891,186 Militia Department 1,2987 Railways 1,891,186 Militia Department 1,2987 Railways 1,891,186 Militia Department 1,2987 Railways 1,891,186 Militia Department 1,2987 Railways 1,891,186 Militia Department 1,2987 Railways 1,891,186 Militia Department 1,2987 Railways 1,891,186 Militia Department 1,2987 Railways 1,891,186 Militia Department 1,2987 Railways 1,891,186 Militia Department 1,2987 Railways 1,991,186 Militia Department 1,2987 Militia Depa							
Education			•			Post and Carbon Description	
Post Office and Telegraph Service						1 4 1 1 1 1 1 1 1 1 1 1 1 1 1 1 1 1 1 1	
Railways				•••			
Interest		1 Servic	:е	•••			
Arms and Ammunition		•••	•••	•••			8,013
Superannuation		•••		•••			6,785
Rarbour Works Department				•••		Public Works Department	121,987
Rarbour Works Department	Superannuation		•••		6,759	Minister of Railways and Harbours	4.471
Railways	Sundry Receipts				63,955	Harbour Works Department	25,530
Militia Department					•		1.391.186
Rifle Associations	· '						
H.M. Navy and Imperial Troops	1						
Control and Sale of Arms and Ammunition	!						
Stationery and Printing	1					Control and Sale of Arms and Ammunition	
Pensions and Gratuities	1						
Public Debt, Charges on account of	1						
Miscellaneous	1						
Total 3,510,350 Treasury Bills issued	Į.					***	
Expenditure from Loans :	I					miscenaneous	68,141
Expenditure from Loans :					0.710.050	-	0.000.220
Treasury Bills issued 575,000 Bethlehem.Kroonstad Railway (Act No. 2	TOTAL	•••	•••	•••	3,510,350	TOTAL	3,689,752
Treasury Bills issued 575,000 Bethlehem.Kroonstad Railway (Act No. 2	1					=	***************************************
of 1905) f 2,632 Other Railways 191,794 Other Public Works and Services 63,294 Native Rebellion (Acts Nos. 4 and 47 of 1906) 106,239	1					Expenditure from Loans :	
Other Railways	Treasury Bills issued			•••	575,000	Bethlehem-Kroonstad Railway (Act No. 2)	9 709
Other Public Works and Services 68,294 Native Rebellion (Acts Nos. 4 and 47 of 1906) 106,239	1						•
Other Public Works and Services 68,294 Native Rebellion (Acts Nos. 4 and 47 of 1906) 106,239	I					Other Railways	
Native Rebellion (Acts Nos. 4 and 47 of 1906) 106,239	1					Other Public Works and Services	63,294
· · · · · · · · · · · · · · · · · · ·	1						
Тотаь 364,119	1 .						
, we will all the state of the	1					Тотац	364,119
. I	1					1	

No. 9.—TOTAL AMOUNT of PUBLIC DEBT OUTSTANDING on the 30th June, of each of the Years 1906, 1907, and 1908, together with the RATES of INTEREST payable thereon and the AMOUNT of ACCUMULATED SINKING FUNDS in each of those Years.

_	AMOUNT OF PU	BLIC DEBT OUTSTANDIN	g on 30th June.
RATES OF INTEREST.	1906.	1907,	1908.
FUNDED DEBT: 3 per cent 3½ " 4 " 5 ", 5 ",	£ 6,000,000 8,714,917 8,397,326 758,700 148,200	6,000,000 9,439,917 3,397,326 758,700 78,200	6,000,000 9,439,917 8,897,326 758,700 78,200
UNFUNDED DEBT (Treasury Bills): (a) 4 per cent	465,000	928,727	1,350,500
TOTAL DEBT	19,484,143	20,597,870	21,024,643
Amount of accumulated } Sinking Funds	758,185	796,121	920,326

⁽a) Including temporary loans obtained by arrangement with the London and Westminster Bank pending the issue of $4^{\circ}_{l_0}$ Treasury Bills.

No. 10.—Total Amount of the Revenue and Expenditure of Boroughs and Townships in each of the Years ended 31st December, 1906, 1907, and 1908.

	1906.	1907.	1908.
BOROUGHS AND TOWNSHIPS. REVENUE EXPENDITURE	£ 565,455 (a) 624,649	£ 541,195 (a) 603,008	. £ 523,023 540,812

(a) Including "Capital" Expenditure.

274 NATAL.

No. 11.—Amount of the various Branches of Revenue and Expenditure of Boroughs and Townships during the Year ended 31st December 1908.

BRANCHES OF REVE	NUE,		AMOUNT.	Branches of Expenditure.	AMOUNT,
General Rates		 	£ 137,953 28,467 71,776 98,616 8,494 9,875 100,066 67,776 £523,023	Administration Expenses	24,410 41,018 16,503 28,847 13,001 50,907 160,561 205,565

No. 12.—Total Amount of the Debt of Boroughs and Townships in each of the Years 1906, 1907, and 1908.

	1906.	1907.	1908.
BOROUGHS AND TOWNSHIPS. Amount of Debt	£	£	£
	3,53 3, 398	3,548,226	3,733,366

SHIPPING AND TRADE.—The Returns for 1908 were compiled by the South African Customs Statistical Bureau for British South Africa as a whole, via various routes, as well as for the several States.

For details, see under "British South Africa," p. 321 et seq.

No. 13.—Amount of Capital, Reserve and Pension Funds, Liabilities, and Assets of Banks in Natal on 31st December, 1906, 1907, and 1908.

			T						Oı	n 31st December	·
			ITEM	В,					1906.	1907,	1908.
CAPITAL: Authorised Subscribed Paid-up				•••			•••		£ 16,000,000 12,835,260 4,548,525	£ 16,000,000 12,835,260 4,548,525	£ 16,000,000 12,835,260 4,548,525
RESERVE FUND	•••	•••	•••	•••	•••	•••	•••		3,222,050	2,980,000	2,980,000
PENSION FUND	•••	•••	•••	•••		•••	•••		39,026	45,019	45,106
LIABILITIES: Notes in Circul Bills in Circul Balances due to Deposits: Fixed Floating	tion	Banks	and F	 Branches		•••	•••	`	178,548 5,689 2,129,286 1,120,275 2,723,208	184,858 12,558 1,893,086 1,344,089 2,307,022	163,764 2,900 1,629,527 1,371,483 2,201,610
ASERTS: Coin in Bank C Drafts, Notes, a Landed Propor Bills of Exchat Balances due f Sundry Invest Notes, Bills, Le	nd Che ty, Ban age on rom oth ments	k Pres hand her Ba Br and Se	mises, i nks anches curitie	Furnitu or Hea	re, &o	30	•••		1,008,566 19,387 266,042 418,715 40,651 1,125,014 251,542 3,849,842	978,977 19,588 278,999 308,151 26,119 1,222,509 260,023 8,494,400	840,667 20,105 280,493 267,479 45,781 1,187,108 260,023 3,313,738
		T	OTAL A	Assets	•••	•••	•••		6,996,062	6,583,764	6,215,389

Note.—The figures given in the Table for Capital represent the Total Capital of the Banks transacting business in the Colony.

No. 14.—NUMBER of BRANCHES OPEN, AMOUNT DEPOSITED in and WITHDRAWN from the GOVERN-MENT SAVINGS BANK in each of the Years ended 31st December, 1906, 1907, and 1908, with the NUMBER of DEPOSITORS, distinguishing EUROPEANS, INDIANS, and NATIVES, and the TOTAL AMOUNT standing to their CREDIT at the end of each of those Years.

		N	T					AMOUN	T.		
YEARS.	Number of Savings	NUMI		PEPOSITO YEAR.	RS AT	De-		Standing to of Year (o credit o	f Deposit	tors at end oredited).
	BANK BRANCHES.	Europeans.	Indians.	Natives .			WITH- DRAWN,	Europeans.	Jndians.	Natives.	Total.
						£	£	£	£	£	£
1906	36	18,996	1,806	382	21,184	367,513	383,316	461,133	40,205	7,917	509,285
1907	56	19,246	1,847	432	21,525	340,690	347,302	457,458	36,955	8,260	502,673
1908	59	19,643	2,043	504	22,190	311,035	324,717	437,841	41,760	9,391	488,992

Note.—The amounts deposited and withdrawn in each year by Europeans, Indians, and Natives respectively, cannot be stated.

No. 15.—NUMBER of POST OFFICES, NUMBER of LETTERS, &c., RECEIVED, and AMOUNT of REVENUE and EXPENDITURE in each of the Years ended 31st December, 1906, 1907, and 1908.

		Number of Post		Сов	RESPOND	ence Rece	IVED.		Revenue.	Expenditure,
YEAR	RS.	OFFICES AND AGENCIES.	Letters.	Post Cards.	Parcels.	Book and Sample Packets.	News- papers.	Тотаі.	Post Office and Tele- graphs (a).	Post Office and Tolegraphs.
1906		No. 356	No. 15,140,788	No. 1,166,880	No. 168,584	No. 2,682,472	No. 3,408,028	No. 22,566,752	£ 238,401	£ 196,156
1907	•••	380	14,329,068	1,005,368	179,452	2,130,804	3,234,764	20,879,456	222,485	187,985
1908	•••	Not stated.	14,881,744	1,026,792	186,784	2,226,416	3,215,784	21,037,520	212,986	185,499

Note.—For Telegraph statistics, see Table No. 17 below.

(a) Inclusive of the Value of Government Postal work, indirect credits, &c.

No. 16.—NUMBER and AMOUNT of MONEY ORDERS ISSUED and PAID in each of the Years ended 31st December, 1906, 1907, and 1908.

					Money	ORDERS.	
	3	YEARS.		Issued in T	HE COLONY.	PAID IN T	HE COLONY,
				Number,	Amount.	Number.	Amount.
1906				 81,509	£ 355,087	48,102	£ 222,662
1907	•••	•••	,,,	 70,215	310,548	46,006	225,296
1908	•••	•••	•••	 54,499	268,815	38,227	209,163

Note .- Further details of Money Orders as to Countries of issue and Payment are not available.

No. 17.—TELEGRAPH STATISTICS in each of the Years ended 31st December, 1906, 1907, and 1908.

	YEAR	.		TELEGRAPH	LENGTH OF	TELEGRAPH		Mess	BAGES	
	IKAR	5 ,		OFFICES.	Line.	Wire.	Forwarded.	Received.	Transmitted.	Total.
1906	•••		•••	No. 213	Miles. 1,945	Miles. 6,726	No. 666,265	No. 704,809	No. 1,039,586	No. 2,410,660
1907	•••	•••	•••	213	1,964	6,779	531,917	581,682	930,924	2,014,523
1908	•••	•••	•••	212	1,976	6,909	509,757	559,088	898,606	1,967,451

Note.—The Telegraph receipts and expenses are included with the Postal revenue and expenditure. See Table No. 15 above.

276 NATAL.

No. 18.—MILEAGE of TELEPHONE LINE and WIRE in each of the Years ended 31st December, 1906, 1907, and 1908.

			LENGTH OF	TELEPHONE.		
DESCRIPTION OF LINE.		Line			Wire.	
	1906.	1907,	1908.	1906.	1907.	1908.
Telephone:	Miles.	Miles.	Miles.	Miles.	Miles.	Miles.
Public Wires	141	144	144	2,129	2,111	2,146
Private "	32	37	42	184	204	235
TOTAL	173	181	186	2,313	2,315	2,381

No. 19.—Statistics of Government Railways in each of the Years ended 31st December, 1906, 1907, and 1908.

		RAIL	WAYS.					1906.	1907.	1908.
	Le	ength o	of Line	? .	٠					
Length of Line of	pen for	Traffic				(a)	Miles	935	976	976 976
Average Length o	or mine (open <i>Tra</i>	 4r.	•••	•••	•••	" -	880	96i	
.								2 402 242	2 22 2 22	2 222 122
Passengers carrie Goods carried	d (exclu	sive of	f season	n ticke	t holde	ers) 	No. Tons	2,639,348 2,383,152	3,035,100 2,5 7 7,879	2,680,426 2,676,748
Capital invested	on open	Lines					£	13,536,535	13,794,696	13,989,202
		Reve	nue.				-			
Passenger Traffic	(includ	ing sea	ason tic	ckets)	•••	•••	£	424,705	418,263	393,571
Parcels Traffic Goods (including	T.i.m 04	 ank\	•••	•••	•••	•••	,,	41,487	41,325	42,326 1,352,246
Rents, Mails, &c.		•••	•••	•••	•••	•••	"	1,300,081 70,643	1,319,913 58,203	44,719
Тота	L REVE	HUE	•••		•••	•••	,,	1,836,916	1,837,704	1.882,862
		Ewpend	diture.				-			
Maintenance Dep	artment	• •••					£	164,176	211,523	190,313
Locomotive	**	•••	•••	•••	•••	•••	,,	619,814	634,761	653,303
Traffic Expenses Compensation	•••	•••	•••	•••	•••	•••	,,	359,652	887,268	334,758
General Charges	•••	•••	•••	•••	•••	•••	"	5,391 60,790	5,028 59,885	4,886 49,213
Special Expendita	ire:			•••	• • • •	•••	"	00,730	00,000	20,210
Additions and	mprove	mente	10 131	maing	s, Way	ys, }	,,	17,067	15,644	5,780
Railway Police	•••				•••	•••	,,	(b) 9,721	4,589	2,066
Тота	L Expe	NDITU	RE	•••	•••	•••	,	1,236,611	1,268,143	1,240,319
m r 3613 .							-			
Train Miles run	•••	•••	•••	• •••	•••	•••	•••	4,628,958	4,855,764	4,844,858
Receipts per Trais Expenses	n Mile	•••	•••	•••	•••	•••		7s, 11·24d. 5s, 4·12d.	7s, 6.83d, 5s, 2.68d,	78, 6:79d; 5s, 1:44d,
neformaco H	,,	•••	•••	•••	•••	•••	" -	118, 7 14,1.	UA, 2 UUII,	100, 3 440,
Rolling	g Stook e	effectiv	e at the	e end o	f Year					
Locemotives	•••	•••		•••	•••		No.	888	886	336
Carriages Trucks	***	•••	•••	***	•••	•••	,,	501	476	. 460 3,591
Trucks	•••	•••	•••	•••	•••	•••	>2	3,589	3,463	9,091

Note.—There were also 8 miles of private railway lines in each of the above-mentioned years, but no details as to traffic are available.

(a) Exclusive of the Van Reenen-Bethlehem Section (88 miles) in the Orange River Colony worked by the Natal Government under agreement on behalf of the Central South African Railways Administration in each of the above-mentioned years, but inclusive of the Bethlehem-Kroonstad Section (89 miles) in that Colony owned and worked by the Natal Government.

(b) Inclusive of £5,501 for the pay of men on active service.

277

No. 20.—EXTENT of LAND GRANTED and SOLD, and PURCHASE PRICE, in NATAL PROPER (a), in each of the Years ended 31st December, 1906, 1907, and 1908, with the TOTAL EXTENT of LAND ALIENATED, in PROCESS of ALIENATION, and remaining UNALIENATED at the end of each of those Years.

	1906.	1907.	1908.
NATAL PROPER (a).			
Extent of Land: Granted	11,635	11,062	7,928
Sold at conditional rates (village and rural lands) "	82,153	38,559	169,184
Sold otherwise ,,	24,006	54,234	36,149
Amount of Annual instalments payable in respect of lands } purchased at conditional sales £	3,552	Not stated	Not stated.
Amount for which lands "Sold otherwise" were purchased "	16,290	30,080	23,348
Total Area of Land in Natal Proper: Alienated at end of each year	8,735,666	8,800,962	8,845,049
In process of alienation at end of each year ,	1,855,408	1,898,983	2,081,415
Unalienated at end of each year ,,	962,533	853,662	627,143
TOTAL ABBA OF NATAL PROPER (a) ,,	11,553,607	11,553,607	11,553,607

⁽a) i.e. exclusive of Zululand and the Northern Territories, annexed to Natal in 1897 and 1903 respectively. The approximate extent of land granted and leased in Zululand and the Northern Territories was 4,417,000 acres up to the end of 1908.

No. 21.—EXTENT of LAND CULTIVATED belonging to EUROPEANS, NATIVES, and INDIANS, under the PRINCIPAL KINDS OF CROPS, and PRODUCE therefrom, in each of the Years ended 31st December, 1906, 1907, and 1908.

•		1906.			1907.	;		1908.	
	В	elonging to)	В	elonging to)	В	elonging to	•
Crops.	Europeans.	Natives.	Indians.	Europeans.	Natives.	Indians.	Europeans,	Natives.	Indians.
		· · · · · · · · · · · · · · · · · · ·	AGREAGE CULTIVATED. (a)						
Wheat	Aores, 628 112,487 7,208 976 565 1,699 5,570 1,442 1,377 95 (b)40,904 121 4,287 17 212 464 13,441 536 83,786 1,876 70,815	Information not available.	Acres.	Acres. 370 117,750 6,768 515 639 1,575 5,342 1,363 1,295 118 (b) 51,260 25 206 601 12,822 2637 35,686 984 89,928	Acres, 101,025 51,659	Aores. 21,571 38 4,057 211 98 - 91 - 2,833 - 322 181	Acres. 381 139,414 6,486 562 634 2,232 5,542 1,571 1,248		Aores.

⁽a) The figures given above for 1906 and 1907 are stated to represent the acreage reaped in those years.

The total area of the Colony, including Zululand and the Northern Territories, is 22,637,440 acres.

⁽b) Exclusive of 1,272 acres of sugar-cane grown for fodder in 1906, 1,276 in 1907, and 1,459 in 1908.

278 NATAL.

No. 21.—EXTENT of LAND CULTIVATED belonging to EUROPEANS, NATIVES and INDIANS, under the PRINCIPAL KINDS OF CROPS, and PRODUCE therefrom, in each of the Years ended 31st December, 1906, 1907, and 1908—continued.

		1906.]	1907.			1908.	
Crops.	E	Belonging t	0	E	Belonging to	0	F	selonging to	0
	Europeans.	Natives.	Indians.	Europeans.	Natives.	Indians.	Europeans.	Natives.	Indians.
			·	•	PRODUCE.	•	<u> </u>		•
Wheat Muids (a) Mealies " Kafir Corn " Oats " Barley " Beans " Potatoes, Common " Sweet " Turnips and Sweets (1121bs.) Sugar Cane { Cots. (1121bs.) Coffee Lbs. Tea " Pepper, Cayenne " Pepper, Cayenne " Tobacco " Hay (meadow and veldt) Tons. Green Crops " Orchards Value, & Pumpkins (b) Tonso Wattle Plantations { Tonsof Bark	2,559 568,041 27,142 2,213 1,502 5,060 137,730 9,544 10,822 40 419,589 31,152 1,508,455 7,614 19,865 217,970 19,941 23,768 489 (c)32,071 5,984 10,729	590,000 460,000 —————————————————————————————————		1,058 555,432 28,424 1,590 1,729 4,588 143,433 46,810 4,801 321 484,464 28,200 2,965,838 12,199 15,935 301,599 17,202 19,248 482 (c) 41,115 6,135 11,846	331,116 198,277 — 3,276 4,205 272,785 — — — — — — — — — — — — — — — — — — —	77,583 154 — 7,436 3,010 1,962 — — — — — 2,444,009 — — (d) 2,707 118	1,093 664,271 26,782 1,986 2,231 6,125 152,436 60,190 4,731 — 639,857 19,454 3,278,464 15,950 19,080 304,916 17,745 22,934 701 (c)56,360 5,939 14,758	700,000 450,000 450,000 6,200 270,000 — — — — — — — — — — — ———————————	120,000 270 — 7,500 8,200 1,800 — — 2,650,000 — — (4) 16,000

No. 22.—ESTIMATED NUMBER of VARIOUS KINDS of LIVE STOCK in the possession of EUROPEANS, NATIVES and INDIANS, on 31st August of each of the Years 1906, 1907, and 1908.

Live Sto	OCK BELO	ngi	1G TO-		Horses.	Mules and Donkeys.	Horned Catile.	Sheep.	Goats.	Pigs.	Ostriches
-					•			1906.			
Europeans Natives Indians	•••		•••	 	27,839 22,000 401	3,965 — —	243,857 387,000 8,690	600,055 200,000 35	118,202 600,000 8,226	23,877 48,000 387	878
	Total		•••		50,240	3,265	684,547	800,090	724,428	71,764	878
								1907.			
Europeans Natives Indians	•••	 	•••		30,344 9,108 837	4,755 4 154	227,748 186,213 2,566	661,466 92,221 72	131,811 284,123 4,447	24,922 20,188 826	876
	а дтоТ	•‹•	•••		39,789	4,913	416,527	753,759	420,881	45,381	876
						<u> </u>		1908.			
Europeans Natives Indians				•••	32,177 25,000 500	9,644 222	220,418 315,000 3,000	765,877 180,000 100	68,427 720,000 15,100	25,677 44,000 980	961
	TOTAL	•••	•••	•••	57,677	9,866	588,418	945,477	803,527	70,657	. 961

Ncte.—It is stated in the original returns that, in the case of crops belonging to Europeans, the particulars are not always complete as regards production for the acreage given.

The figures given for production of crops owned by Natives and Indians are estimates only in some cases.

(a) One muid — about 3 imperial bushels.

It is stated in the Statistical Year Book for Natal for 1908, that the "muid" is an uncertain measure, but in Natal it is generally considered to contain 200 lbs, of grain other than oats, 180 lbs. of oats, and 150 lbs. of polatoes.

(b) Inclusive of pumpkins grown with mealies.

(c) Value of fruit sold, canned, preserved or made into jams and jellies.

(d) Value of Fruit sold.

No. 23.—Number of various Kinds of Manufactories, Works, &c., in Operation and Number of Workpeople employed therein, together with the Approximate Value of Land, Buildings, Machinery, &c., and of the Articles produced, during the Year 1908.

	Number		of Work Mployed.	PEOPLE	Appro	KV STAMI)	LUE OF
NATURE OF INDUSTRY.	OF ESTABLISH- MENTS,	Europeans or Whites.	Others.	TOTAL.	Land, Buildings. and Improve- ments.	Machinery and Plant.	Articles produced.
Animal Matter: Tannery, Woolwashing and Soap Works Bone and Manure Works	8 2	15 3	106 12	121 15	£ 16,610 2,198	£ 31,390 2,670	£ 41,284 1,962
Chemicals: Match, Chemical and Oll Factories	5	51	191	242	17,510	12,390	74,288
Dress: Dressmaking and Millinery Establishments Bootmaking Establishments Tailoring Establishments Steam Laundries	28 7 21 11	225 26 68 16	60 43 30 66	285 69 98 82	53,680 9,736 43,234 9,590	486 1,563 482 3,865	42,495 5,749 27,620
Drinks and Stimulants: Aërated Water and Ice Manufactories Breweries and Distilleries Tobacco, Cigar and Snuff Factories	51 13 27	106 83 74	327 227 201	493 310 275	161,460 115,530 30,587	86,874 89,940 5,750	97,488 192,364 30,093
Fibrous Materials : Tent and Sail Makers	7	9	18	27	6,033	1,195	2,542
Food: Tea and Coffee Factories	12 34 4 9 54	38 172 7 18 200	954 7,966 18 45 494	992 8,138 25 63 694	185,100 910,650 4,965 22,485 196,890	75,440 358,910 4 100 12,770 18,200	111,735 421,248 3,084 49,145 262,340
Works. Corn Mills Jam Factories	59 3	119 17	441 39	560 56	196,610 7,030	57,960 1,636	361,098 9,899
Furniture : Cabinet Works, Upholstery, Bedding, Undertakers	22	50	60	110	93,720	4,374	27,474
Gold, Silver, and Precious Stones: Manufacturing Jewellers	12	5	17	22	8,501	263	7,447
Houses, Buildings, &c. : Builders, Carpenters and Contractors	44	393	527	920	184,520	27,460	319,380
Lighting Establishments: Electric Light Factories	13	137	189	326	71,110	187,760	97,292
Machines, Tools and Implements : Iron Foundries, Mechanical Engineering Works, Tin and Coppersmiths, Plumbers and Glaziers.	46	329	519	818	145,545	89,791	95,824
Mines and Diggings : Coal Mines Other Mines and Diggings	27 5	483 22	7,870 47	8,362 69	932,960 —	336,440	737,169 3,794
Printing, Books and Stationery: Printing Establishments, Bookbinders, Manufacturing Stationers, and Stamp Makers.	45	395	376	771	140,460	09,742	164,392
Saddlery and Harness	22	55	98	148	26,220	3,187	18,380
Ship and Boat Builders, Salvage, &c	6	14	23	87	4,168	16,470	8,486
Stone, Clay and Earthenware: Brick and Tile Yards Quarries and Stonebreaking Works, Lime Works, and Concrete Block Factories. Stonecutting, Polishing and Monumental Works	i	92 93 49	1,712 1,167 122	1,804 1,260 171	70,480 26,140 35,090	64,380 21,742 6,495	67,180 104,253 24,286
Vegetable Matter: Saw Mills	28 26	194 47	217 573	351 620	33,060 245,150	23,190 15,480	87,483 81,284
Wagon and Carriage Builders : Coach, Wagon, Cart and Carriage Factories, Blacksmiths, Farriers, &c.	96	549	522	1,071	121,220	33,280	147,483

Note.—The figures in the above Table are applicable to all Industrial Institutions at which goods to the value of \$100 and upwards were manufactured during the year.

280 NATAL.

No. 24.—COAL MINING STATISTICS for each of the Years ended 31st December, 1906, 1907, and 1908.

[Extracted from the Annual Statistical Year Books of Natal.]

			Avı	erage N	UMBER O	r Perso	NS EMPLOY	ED IN CO	AL MINE	:s.	PRODUCTION OF COA		
Y	EARS			Below G	round.		Abo	re and be	low Grou	nd.		Value at	
			Europeans.	Natives.	Indians.	TOTAL.	Europeans.	Natives.	ndians.	TOTAL.	Output.	Pit's Mouth.	
1906	•••	•••	131	2,514	1,578	4,223	321	3,342	2,893	6, 556	Tons of 2,240 lbs. 1,238,713	£ 524,296	
1907 1908	•••	•••	132 156	2,895 3,645	1,646 1,799	¹ 4,678 5,600	334 398	3,715 4,685	3,130 3,270	7,179 8,353	1,530,043 1,669,774	690,391 737,170	

No. 25.—QUANTITY and VALUE of GOLD PRODUCED in each of the Years ended 31st December, 1906, 1907, and 1908.

į

GOLD MINES.	1906.	1907.	1908.
Quantity Fine Ozs		878 8,730	442 1,878

No. 26.—Average Prices of various Articles of Use or Consumption in the Colony in each of the Years ended 31st December, 1906, 1907, and 1908.

		A 110	ioles.		_		AVERAG	E PRICES.
		ARI	TULES	•		1906 an	d 1907.	1908.
,, Bread Mealies Mealie Meal Oatmeal Milk ,, Condensed Butter, Fresh Salt Cheese					per 100 lbs per lh. per 100 lbs per lb. per bottle per lt per lb per lb.	8. 13 0 6 7 0 0 0 2 1	d. 0 21 0 0 0 5 4 6 0 6 3	7. d. 18 0 4d. por 4 lb. loaf. 6 6 7 0 0 5 0 4½ 0 6 1 10 1 6 1 3
Eggs Bacon Beof : Colonial	•••	•••	•••		per dozen per lb.	2 1 0	6 3 9	2 6 1 3 0 8
Frozen Mutton : Colonial Frozen		•••	•••		,,	0 0 0	9 8 7	0 7 0 8 0 7
Pork, Colonial Rice Coffee	•••	•••	•••	•••	,,	0 0 1	10 21 4	0 10 0 21 1 4
Tea, Colonial Sugar Salt Potatoes	•••	•••	•••	•••	per 100 lbs.	1 0 5 9	3 31 0 0	1 8 0 8½ 5 0 9 0
Fruit, dried Wine (Cape) Brandy, Cognac Beer, Colonial	•••	•••	•••	•••	per lb. per bottle	1 2 9 0	3 0 0 9	1 8 2 0 9 0 0 9
Tobacco ,, Candles Parafilu	•••	•••	•••	··· 1	per lb.	2 0 1	0 8 8	2 0 0 8 1 3

No. 27.—AVERAGE PRICES of VARIOUS ARTICLES of CLOTHING in the COLONY in each of the Years ended 31st December, 1906, 1907, and 1908.

			A nome	.ar na				AVERAGE	PRICES
			ARTI	CLES.				1906	-7-8.
Boots Suits, Men's	•••	•••			•••	•••	per pair	s. 16	d. 0
Ready-ma	de		•••	•••	•••	•••	each	45	0
Made to n Hats:	aeasure		•••	•••	•••	•••	"	80	0
Felt	•••	•••	•••	•••	•••	•••	,,	8	6
Straw Shirte:	•••	•••	•••	• • •	•••	•••	••	6	6
Soft		•••	•••	•••	••	•••	,,	6	0
Starched	•••	•••	***	•••	•••	•••	12	6	6
Socks	•••	•••	•••	•••	•••	•••	per pair	. 1	6
Trousers	•••	•••	•••	•••	•••	•••	11	15	0
Calico	•••	•••		•••	•••	•••	per yard	0	53
Flannel	•••	•••	•••	•••	•••	•••	"	1	6
Print	•••	•••	•••	***	•••	•••	**	0	8
Handkerchi		•••	•••	•••	••	•••	cach	0	7
Ladies' Cost	umes	•••	•••	•••	•••	•••	17	40	0

No. 28.—Average Rates of Wages for Various Descriptions of Labour, Average Cost of Board and Lodging, and Average Rent of Cottage in each of the Years ended 31st December, 1906, 1907, and 1908.

[Extracted from the Annual Statistical Year Books of Natal.]

							Avi	RRA	GE RA	tes of V	VAG	ES.
		*****					1906 a	nd	1907.		1908	·.
Domestic Servant Males :	s (witl	Board	and	Lodging	g) :		£	х.	d.	£	<i>s</i> .	d.
European						per month	١,	10	٥	1 .	10	ó
Coloured	•••	•••	•••	•••	•••	ber moure	ľ	0	ŏ		18	ŏ
Females :	***	•••	•••	•••	•••	n	1			1		
European		•••	•••	•••	•••	17	2	10	0		10	
Coloured	•••	•••	•••	•••	•••	"	0	17	6	0	17	6
		_				**	1			1		
Trades (without	•	•	ans:				l		e.	1 .	٠.	6
Bookbinders	•••	•••	***		•••	per day		11 11	6		11	0
Brickmakers	•••	. •••	•••	•••	***	**		13	6		13	6
Compositors	- "	` •••	•••	***	•••	11						
Carpenters and	Joiner	8	•••	•••	•••	17		12	6		12	6
Masons and Br.	icklaye	2.4	***	•••	***	11		11	0		14	0
Minors	***	•••		•••	•••	• • • • • • • • • • • • • • • • • • • •		15	0		16	
Painters	•••	***	•••	•••	•••	**		11	0		11	0
Saddlers	•••	***	•••	•••	•••	>>		13	6		12	
Sawyers	•••		•••	•••	149	11		12	0		· 12	
Stoneoutters	•••	•••		•••	•••	11		14	0		14	0
Tailors and She	oeun k e	rs		•••				12	0		11	
Tanners	***	•••	***	•••		,,		12	0		12	0
Tinsmiths	•••	•••	•••	••	***	,,		12	0		13	
Waggonmakers	and I	lacksm	ithn	•••		1)	U	13	0	0	15	0
***							1			ł		
Waggon Drivers						manak		5	0	١,	15	0
European	•••	***	•••	•••	***	per month	8 2			1 :	15	U A
Coloured	•••	•••	•••	•••	•••	1)	1 2	1)	U	1 ,	10	U
Labourers :							1			i		
European (with	hout fo	al)		•••		per day	6	d	6	1 0	6	6
Coloured (with			•••		•••		ő	ï	3	l ŭ		š
Ž213		" \	•••	•••	•••	37	1 6	ż	ŭ	l ŏ		ő
" (witi	iout	")	•••	•••	•••	11	1 "	-	•	1 "		٠
AVERAGE COST	or Bo.	ARD AN	o Le	DOING	•••	per month	6	0	0	. 5	10	0
AVERAGE RENT	or Co	TTAGE	•••	•••		**	1	10	0	4	10	0

CAPE OF GOOD HOPE.

No. 1.—AREA, and POPULATION of each Sex, according to the CENSUS taken in each of the Years 1891 and 1904, and as Estimated at 31st December, 1907.

				Popul	ATION.			
AREA. (according to the latest Returns.)	YEARS.	EUROPEAN OR WHITE.		OTHER	RACES.	To	TOTAL.	
		Males.	Females.	Males.	Females.	Males.	Females.	
Sq. Miles.								
276,995 {	1891 (Census) 1904 ,, 1907 (Estimated) (a)	195,956 318,544 610,	181,031 261,197 680	571,371 900,396 1,89	578,866 929,667 6,820		759,897 1,190,864 7,500	1,527,224 2,409,804 2,507,500

Note.—The figures for 1891 are exclusive of the population of Pondoland (annexed in September, 1894) and British Bechuanaland (annexed in November, 1895). At the census of 1904 the populations of these two districts were 202,757 and 84,472 respectively.

No census of the population was taken in 1901, owing to the War.

(a) Later particulars respecting the population are not available.

No. 2.-Number of Births, Deaths, and Marriages of Europeans and of Natives, REGISTERED in the COLONY in each of the Years 1906, 1907, and 1908.

		· · · · · · · · · · · · · · · · · · ·	BIRTHS			-	:	DEATHS	S.	2	(g)
	EURO	PEANS.	Coro	URED.	TOTAL.	EUROI	PEANS.	Coro	URED.	TOTAL.	Манніасев (в),
	Males.	Females.	Males.	Females.	IOIAL.	Males.	Females.	Males.	Females.	IUIAL.	МАВ
		<u></u>				1906.		·		,	
The Colony proper Bechuanaland Native Territorics and Walfish Bay "At Sea"	9,284 213 282 4	8,821 211 280 2	15,354 664 3,625	14,908 636 3,586	48,367 1,724 7,773	3,417 54 101 26	2,837 45 82 4	11,646 412 3,260 5	10,352 399 2,969	28,252 910 6,412 35	11,052
Total	9,783	9,314	19,643	19,130	57,870.	3,598	2,968	15,323	13,720	35,609	11,052
						1907.					
The Colony proper Bechuanaland Native Territories and Walfish Bay "At Sea"	9,507 186 258	8,958 224 271	16,400 679 3,705	15,992 660 3,574	50,857 1,749 7,808	3,293 62 93 28	2,679 52 54 9	11,494 388 3,313 17	10,662 361 2,984	28,128 863 6,446 54	10,554
Totál	9,952	9,453	20,784	20,226	60,415	3,478	2,794	15,212	14,007	35,491	10,554
	•		-			1908.					
The Colony proper Bechuanaland Native Territories and Walfish Bay "At Sen"	9,206 199 } 291	8,604 = 210 272 1	16,837 705 3,581	16,384 655 8,626	50,981 1,769 7,770	3,122 49 100 16	2,567 39 64 7	10,872 418 3,070	10,402 368 2,863	26,963 874 6,097	9,446
TOTAL	9,699	9,087	21,123	20,615	60,524	3,287	2,677	14,869	13,634	33,967	9,446

Note.—The registration of births and deaths amongst the natives in Bechuanaland and the Native Territories is stated to be imperfect.

(a) The figures are exclusive of marriages of Natives by native custom as such marriages are not registered:

. .

ِ'ەر

No. 3.—Number of Immigrants and Emigrants, by SEA, from and to various Countries in each of the Years 1906, 1907, and 1908.

			19	907.			19	908.		
Countries.	1906. (a)	Males.	Females.	Children.	Total.	Males.	Females.	Children.	TOTAL.	
	Immigrants.									
United Kingdom Natal British India Other British Possessions Foreign Countries Total	21,598 5,029 131 1,005 6,278	9,107 2,876 409 397 4,359	6,745 1,150 — 156 491 8,542	3,398 387 - 98 194 - 4,077	19,250 4,413 409 651 5,044	\$,257 3,170 298 327 3,622 15,674	5,966 1,276 15 193 387 7,837		17,525 4,873 315 592 4,193 27,498	
	,				EMIGRANTS.		A			
United Kingdom Natal British India Other British Possessions Foreign Countries	22,409 4,604 627 4,396 8,144	12,753 2,981 699 3,437 4,425	5,979 1,215 ·7 1,265 593	4,322 426 9 1,030 409	23,054 4,622 715 5,732 5,427	10,364 5,047 901 2,173 3,190	5,103 1,219 12 948 522	4,050 396 17 666 321	19,517 4,662 930 3,787 4,033	
Total	40,180	24,295	9,059	6,196	39,550	19,675	7,804	5,450	32,929	

(a) For particulars as to the sexes of the Immigrants and Emigrants in 1906, see the previous issue of this Volume.

No. 4.—NUMBER of SCHOOLS and COLLEGES, SCHOLARS on the ROLLS, AVERAGE DAILY ATTENDANCE, and AMOUNT of STATE EXPENDITURE on EDUCATION in each of the Years ended 30th June, 1906, 1907, and 1908.

·		Schools.		. COLT	eges.	STATE
YEARS ENDED 30TH JUNE.	Number of Schools at The close of The Year.	Number of Scholars on the Rolls at close of Year.	AVERAGE Number in' Daily Attendance,	Number of Colleges.	Number of Students.	EXPENDITURE.
1906	3,291	171,021	1'43,919	5	590	£ 482,672
1907	3,750	178,116	150,017	5	700	537,836
1908	3,726	174,709	149,521	5	809	578,528

(a) Including Government expenditure on "Higher Education," which amounted to £27,537 in 1905-6, £23,456 in 1906-7, and £22,924 in 1907-8.

No. 5.—Number of Cases tried in Resident Magistrates' Courts, together with the Number of Persons Accused, Convicted, &c., during the Year 1908.

.*		NUMBER OF PERSONS ACCUSED.						Number of Persons			
NATURE OF OFFENCE. CAS	OF CASES TRIED.		nites.	Black or Coloure Person		Total:	Con-	Ac- quitteu, Dis- missed or Dis-	Whose Cases were sent on to Superior	Whose Cases were with- drawn or otherwise	
	\ \ !:.	Males.	Females.	Males.	Females.		n zn.	charged.	Courts.	disposed of.	
Offences against the Person Offences against the Person and Property.	7,213 1,907	1,197 172	48	7,528 1,240	791 78	9,564 1,486	6,198 843	2,177	582 301	607 139	
Offences against Property Offences against Good Order Offences relating to carrying	8,374 24,326 1,016	1,018 5,514 270	68 259 11	9,045 22,636 839	1,051 5,168 108	11,182 33,577 1,228;	8,060 28,722 944	2,169 2,872 150	'316 73 · 29	637 1,910 105	
out Laws. Forgery, and Offences against the Currency and against the Revenue.	587	360	16	253	20	649	467_	76	, 31	75	
Offences against Public Welfare.	11,316	2,614	. 69	10,393	1,083	14,159	10,512	2,144	27	1,476	
TOTAL { 1908 1907 1906	53,839 56,555 55,013	11,145 12,702 12,625	472 493 566	51,934 52,975 49,965	8,294 8,228 8,061	71,845 74,398 71,217	55,746 58,962 55,548	9,791 9,899 9,418	1,359 1,169 1,442	4,949 4,868 4,814	

Note.—The accused is on the preferment of every fresh charge counted anow, and in the event of being accused simultaneously of the commission of two or more distinct species of crime is separately counted for each.

No. 6.—Number of Cases tried before Special Justices of the Peace, together with the Number of Persons Accused, Convicted, &c., during the Year 1908.

		Nt	MBER OF	PERSO	ns Acou	SED.		Number	of Perso	NB
NATURE OF OFFENCE.	NUMBER OF CASES		1ites.	Col	ack or oured sons.	Total.	Con-	Ac- quitted, Dis- missed	on to Resident	Whose Cases were with- drawn or
	TRIED.	Males.	Females.	Males.	Females.		violed.	or Dis- charged.	Magis- trates' Courts.	otherwise disposed of.
Offences against the Person	148	30	2	120	19	171	132	37	1	1
Offences against the Person	1	_	_	1	-	1	-	-	_	1
and Property. Offences against Property	94	7	1	82	14	104	68	23	2	11
Offences against Good Order	335	59	-	344	45	448	377	63	_	8
Offences relating to	1	_	-	1	_	1	-	1	_	-
carrying out Laws. Offences against the	1	1	-	_	-	1	1	-	-	-
Revenue. Offences against Public Welfare.	147	8	_	134	13	155	137	14	_	4
TOTAL { 1908 1907 1906	727 737 520	105 82 61	3 4 5	682 740 491	91 87 104	881 913 661	715 754 558	138 133 88	3 1 6	25 25 9

Note.—The accused is on the preferment of every fresh charge counted anew, and in the event of being accused simultaneously of the commission of two or more distinct species of crime is separately counted for each.

No. 7.—Number of Persons Accused before the Superior Courts, and Number Convicted, Acquitted, and otherwise Disposed of during the Year 1908.

		Number of Persons.					
NATURE OF OFFENCE.		Convicted.	Acquitted.	Dismissed or Discharged, not Tried, Postponed, &c.	Total Accused.		
Offences against the Person		285	114	5	404		
Offences against the Person and Property		222	39	13	274		
Offences against Property		218	64	15	297		
Offences against Good Order		4	1	3	8		
Offences relating to carrying out Laws		4	9	2	15		
Forgery, and Offences against the Currency and Revenu	ıe	13	1	1	15		
Offences against Public Welfare		3	8	-	6		
TOTAL 1	1908 1907 1906	749 700 700	281 178 227	39 67 56	1,019 945 983		

No. 8.—Number of Insolvencies (distinguishing Compulsory Sequestrations from Voluntary) Surrenders), and Amount of Assets and Liabilities in each of the Years 1906, 1907, and 1908.

	Сомг	ULSORY SEQUESTR	ATIONS.	Aór	UNTARY SURRENI	ERS.			
YEARS	Number.	Assets (estimated). (a)	Liabilities (estimated). (a)	Number.	Assets (declared).	Liabilities (declared),			
1906	196	\$80,558	£ 548,613	576	624,329	948,621			
1907 ,	175	\$40,789	613,794	602	881,494	1,342,295			
1908	154	259,958	376,958	730	795,511	1,288,276			

·	1906.	1907.	1908.
	, ,	Years ended 30th June	
REVENUE (a)	£ 8,236,880	£ 7,701,192	£ 6,981,873
Expenditure (a)	8,231,719	8,349,316	7,973,727

Note.—The figures in this table are exclusive of loans raised and repaid, and of expenditure from loans. See the next Table.

(a) Exclusive of the share of Customs duties collected in the Cape of Good Hope, but paid over to other Governments under the South African Customs Union Convention.

No. 10.—Gross Amount of the various Branches of Public Revenue and Expenditure during the Year ended 30th June, 1908.

Branches	or R	EVENU	JE.		GROSS AMOUNT.	BRANCHES OF EXPENDITURE.	Gross Amount £
Customs:					<u></u>	Legislative	46,77
Import Duties (a)	•••				1,542,808	Civil Establishments (including Revenue	•
Warehouse Rent	•••		•••	•••	280	Services)	311,13
Excise Duty				•••	287,216	Pensions (except railway pensions)	154,36
	٠	•••		•••	116.311	Indicial	179,00
Permits to fell Timb	er Gra	za Cati	tle &c	• • • • • • • • • • • • • • • • • • • •	1,286	Police, Convicts and Gaols	617,22
Forest Revenue	.,			,	26,127	Police, Convicts and Gaols Hospitals and Poor Relief	249,84
ncome Tax		•••	•••	,	443,967	Education (excluding Native Education and	•
fines:	• • • • •	•••	•••	***	10,000	Railway Schools)	544,97
Diamond Registratio	n Fees				21,244	Public Worship	2,91
Other Receipts (Lice	nces R	oveltic	 	• • • •	2,878	Crown Lands, Agriculture, Forests (except)	-,
lents (exclusive of La	nd)	•••		•••	12,699	railway forest plantations), Irrigation, and	272,69
Iut-tax; -including				τα)	•	Harbours	-,-,-,
Locations)				,, ,	106,176	Railways:	
ransfer Dues		•••	•••	•••	106,269	Working Expenses	2,397,41
Succession Dues	•••		•••	•••	28,374.	Manufacture of Sleepers	38,30
tamps and Stamped I		··· ·	•••	•••	422,421	Pensions	28,8
Sees of Office (except			on Fee	۵)	820	Forest Plantations	7,7
Sank Notes Duty		Tiocani	 011 F 66		11,135	Schools	4,9
Poetal Ravenna	•••	•••	•••	•••	339,214	Telegraphs maintenance	189,6
Postal Revenue Telegraphs	•••		•••		167,764	Post Office and Mails	356,90
ines and Forfeitures	•••	•••	•••	•••	43,886	Buildings, Roads, and Bridges	62,58
sale of Government Pr				(head		Native Affairs (including Education of Natives)	304,5
Reimbursements:	obern	Conner	onten 1		00,000	Defence	-210,50
~					9,613	Contribution to Royal Navy	50,00
Other	•••	•••	•••	•••	10,452	Refunds of Revenue	31,29
nterest on Mortgage I	ebens	•••	•••	•••	25,231	Public Debt:	0.,0
nterest on mortgage i Other Interest and Pre		•••	•••	•••	67,260		1,644,9
Railways (actual recei			•••	•••	3,094,444		173,8
tanways (actual received to spital Tax			•••	•••	00040	Sinking Funds Miscellaneous	93,3
Miscellaneous	***	•••	•••	***	1,251	, Miscontantous	vojo
TIBOCIIANCOUS	•••	•••	•••	•••-	1,201	<u> </u>	
TOTAL (a)	•	•••	•••	•••	6,981,873	Тотац (а)	7,973,73
101111 (4)	•••	•••	•••	•••	0,000,000	20122 (1) 111	
_		•		*		· ·	
·						December of the Control of the Contr	
						EXPENDITURE UNDER LOAN ACTS:	26,3
						Buildings	13,6
						Telegraphs	202,9
						Railways: Government	26,7
•						Loans for Local Works and Irrigation	67,4
••						Loans for Schools	43.4
						Irrigation Works	22,8
,						Excise Loans (Brandy)	22,8
•						Fencing	317,2
•		•				War Losses—Compensation	
•						Roads and Bridges	16,4: 50.5
		•				Farmers' Co-operative Associations	65 65
•						Compensation to Occupiers of Location Lands	
						Forest Plantation Extensions, &c	5,20
	•					Survey of Native Location, Mission, and	10,1-
						other Lands	•
•						mom. ·	8010
						TOTAL	804,2
•						_	
•							
•							
Loans Issued	•••	•••		•••	3,222,745	Treasury Bills repaid	8,517,8
oans Issued Pressury Bills Issued	•••	•••		•••	3,222,745 6,671,030	Treasury Bills repaid Payments to Harbour Boards	8,517,8 10,33

⁽a) Exclusive of the share of Customs duties collected in the Cape of Good Hope, but paid over to other Governments under the South African Customs Union Convention.

House of Commons Parliamentary Papers Online. Copyright (c) 2006 ProQuest Information and Learning Company. All rights reserved.

No. 11.—TOTAL AMOUNT of PUBLIC FUNDED DEBT OUTSTANDING on 31st December in each of the Years 1906, 1907, and 1908, with the RATES of INTEREST payable thereon.

			Amount o	F PUBLIC DEBT OUT	STANDING.	
	RATES OF INTEREST.	YEARS.	For the service of the General Government.	For Public Works (Harbour Boards) under the manage- ment of Corporate Bodies under the guarantee of the Colonial Revenue.	TOTAL DEBT OUTSTANDING AT THE END OF THE YEAR.	
		Ī	£	£	£	
		r 1906	8,500	100	8,600	
_	Nil (a)	{ 1907	7,500		7,500	
	, ,	1908	7,300		7,300	ĺ
		(1906	6,956,817	1,159,400	8,116,217	
	3 per cent	{ 1907	6,953,745	1,159,400	8,113,145	
	, per 2	1908	6,953,157	1,159,400	8,112,557	
		(1906	12,605,242	2,566,339	15,171,581	
	31,	1907	13,455,292	2,710,239	16,165,531	
	og "	1908	14,475,992	2,710,239	17,186,231	
					10 000 010	·•
	4	1906	16,547,492 18,651,478	1,983,321 1,253,735	18,530,813 19,905,213	
	* ,,	1908	19,887,839	1,253,774	21,141,613	
			, ,		, ,	ŀ
		1906	1,445,588	126,200	1,571,788	
	44 ,	1907	1,372,988	121,800	1,494,788	l
		1908	1,286,588	116,400	1,402,988	İ
j		(1906	337,587	243,526	581,113	
	5 "	{ 1907	337,587	243,526	581,118	ĺ
	·	1908	337,387	243,726	581,113	
		(1906	37,901,226	6,078,886	43,980,112	
	TOTAL DEBT	{ 1907	40,778,590	5,488,700	46,267,290	1
		U 1908	42,948,263	5,483,539	48,431,802	
				l		

Note.—In addition to the debt stated above, there were on the 31st December, 1908, outstanding Treasury Bills to the amount of £4,721,378.

(a) Debentures drawn for payment but not presented.

No. 12.—Total Amount of the Receipts and Payments of Municipalities in each of the Years 1906, 1907, and 1908 (a).

•		1906.	1907.	1908.	
	Municipalities,	£	£	£	
	RECEIPTS (a)	1,338,864 (0)	1,221,941	1,259,802	
•	PAYMENTS (b)	1,753,421 (0)	BUEA 1,589,652	1,885,231	

⁽a) Exclusive of Loans raised, amounting to £184,544 in 1906, £208,848 in 1907, and £65,282 in 1908.
(b) Inclusive of Loans repaid.
(c) Revised figures.

No. 13.—RECEIPTS and PAYMENTS of MUNICIPALITIES during the Year 1908 (a).

BRANCHES OF RECEIPTS.	AMOUN	T. BRANCHES OF PAYMENTS.	AMOUNT.
Water and other Rates and Taxes Market Dues Pound Fees and Sales, &c. Registration and other Fees, Fines, & Licences (Trades, Grazing, Timber, & Land Sales, Rents, Leases, &c. Lacan repaid, Interest received, and Debi	.), 18,4 95.1	Waterworks, Roads, Streets, Bridges, Materials, &c. Fire-engine Establishment Interest and Repayment of Debt Rent Contribution in aid of Police Miscellaneous (including Refunds)	£ 141,715 688,564 18,542 350,693 6,690 925 128,102
TOTAL	1,259,8	-	1,335,231

Note:—The total amount of loans of Municipalities outstanding on 31st December, 1908, was £6,492,885, including £322,095 bank overdraft. The amounts (including bank overdrafts) owed by the Municipalities of Cape Thinh and of Port Elicabeth were £2,965,796 and £785,338 respectively.

(a) The returns included for the Municipality of East London are for the year ended 28th February 1909.

307

No. 14.—TOTAL AMOUNT of the RECEIPTS and PAYMENTS of DIVISIONAL COUNCILS in each of the Years 1906, 1907, and 1908.

						1907.	1908.
Division Receipts (a)	MAL C	oungii	.s.		£ 231,992	£ 269,298	£ 305,331
PAYMENTS (a)	•••	•••	•••	•••	257,986	282,363	309,840

⁽a) Exclusive of loans raised and repaid. See the next Table

No. 15.—RECEIPTS and PAYMENTS of DIVISIONAL COUNCILS during the Year 1908.

BRANCHES OF RECEIPTS.	AMOUNT.	BRANCHES OF PAYMENTS.	AMOUNT.
Rates (Road and Special Health) and Taxes School Board Rates and Revenue Tolls and Ferries Interest received Subscriptions for road purposes, and Grants Miscellaneous	£ 227,874 40,481 8,746 2,273 5,988 19,969	Salaries and Allowances	38,015 64,126 152,107 2,448 53,144
TOTAL	305,331	TOTAL	309,840

Note.—The total amount of loans raised by Divisional Councils outstanding on 31st December, 1908, was £24,112. excluding bank overdrafts.

SHIPPING AND TRADE.—The returns for 1908 were compiled by the South African Customs Statistical Bureau for British South Africa as a whole, viâ various routes, as well as for the several States.

For details, see under "British South Africa," p. 321 et seq.

No. 16.—AMOUNT of CAPITAL and RESERVE FUND, and of the ASSETS, and LIABILITIES to the Public, of BANKS in respect of their transactions within the COLONY, on 31st December in each of the Years 1906, 1907, and 1908.

· .	Iteńs.					1906.	1907,	1908.
OAPITAL:					j	£	£	£
Subscribed	•••	•••	•••	•••	•••	11,510,900	11,510,900	11,510,900
Paid up	•••	`••		•••		4,456,925	4,456,925	4,456,925
RESERVE FUND	, ,	•••	***	•••		2,960,418	2,960,418	2,733,613
Assets:								
Coin and Bullion					!	2,359,605	2,645,128	2,560,791
Drafts on Treasury		***	***	•••		-,,	160	
Colonial Government Securi		•••	•••			2,543,128	2,533,880	2,629,175
Notes and cheques of other			***			152,164	83,237	152,835
Landed property, including.	bank premi		***	•••		502,502	534,829	565,202
Balances due from other bar	ks. &o		•••			1,129,971	1,065,666	955,358
Bills and notes under discou	nt and not	vet due	•••			4,082,891	3,316,332	3,232,529
Bills and notes overdue and	unpaid	` •••	•••	•••		149,263	112,400	178,976
Accounts overdrawn	***	•••	•••	•••		271,025	239,002	175,153
Loans and advances	***	•••	•••			6,494,147	5,964,198	5,524,078
Other debts not included in		•••	•••	•••		395,813	387,716	302,379
								
LIABILITIES TO THE PUBLIC:								
Notes outstanding	••••					1,111,170	920,021	984,729
Deposits fixed		•••	***	•••		5,257,305	5,303,651	4,232,386
Deposits floating	***	•••	***	***	•••	6,373,615	6,064,421	6,044,507
Balances due to other banks	. &o	•••	•••	***		5,030,095	4,307,748	4,817,620
Bills payable	,	•••	•••	•••		26,561	24,491	19,196
Liabilities other:than the fo		•••	•••	***		267,363	264,315	210,633
	-1.4	***						

Nata - The figures given in the Table represent the Total Capital of the Banks transacting business in the Colony.

No. 17.—Number of Depositors' Accounts opened and closed and Amount Deposited and Withdrawn at the Government and Private Savings Banks in each of the Years 1906, 1907, and 1908, with the Number of Accounts remaining open, and the Amount standing to the Credit of Depositors at the end of each of those Years:

			Number o	O.R.	Amount.			
SAVINGS BANKS.	NGS BANKS. YEARS.		Accounts opened during the Year. Accounts closed during the Year.		Deposited during the Year.	Withdrawn during the Year.	Standing to Credit of Depositors (including Interest credited).	
Post Office Savings Bank (Years ended 30th { June).	1906 1907 1908	21,659 20,660 18,478	20,026 18,899 18,667	99,961 101,722 101,533	£ 1,606,164 1,515. 42 2 1,415,694	1,706,500 1,587,756 1,572,692	£ 2,229,608 2,220,685 2,125,382	
Cape of Good Hope Savings Bank (Years ended 31st December).	1906 1907 1908	} Not st	tated.	6,950 6,962 6,944	88,132 77,975 69,980	83,993 81,654 77,927	240,545 245,581 242,949	
King William's Town Savings Bank (Years ended 31st December).	1906 1907 1908	Not at	ated. {	1,885 2,112 2,098	26,576 25,801 36,050	25,082 29,294 27,426	81,571 81,605 93,773	

No. 18.—Number of Post Offices, Number of Letters, Despatched from Cape Town to England, &c., and Postal Revenue and Expenditure in each of the Years 1906, 1907, and 1908.

	YEARS.			Number of	from Genera	ned to England Il Post Office, Fown.	Registered Letters dealt with in the General	Postal		
	. 1		POST OFFICES.	Letters.	Papers and Books.	Post Office, Cape Town.	Revenue.	Expenditure.		
1906 1907 1908				1,060 1,087 1,065	No. 6,377,280 6,516,720 6,432,800	No. 3,035,760 2,842,140 2,421,980	No. 518,369 436,237 360,561	£ 357,625 348,969 380,707	\$82,296 \$81,500 427,368	

No. 19.—Amount of Money Orders Issued and Paid in each of the Years 1906, 1907, and 1908.

			AMOUNT OF MONEY ORDERS.													
			ISSUED IN T	HE COLONY.		PAID IN THE COLONY,										
YEARS.			Payal	le in		Issued in										
		United Kingdom (a).	British Possessions.	Foreign Countries.	All Countries.	United Kingdom (a).	British Possessions,	Foreign Countries.	All Countries.							
1907		£ 859,283 257,074 159,116	£ 1,051,785 1,009,280 780,567	£ 29,008 24,773 20,562	£ 1,440,076 1,291,127 960,245	£ 45,638 41,141 39,080	1,179,266 1,117,340 942,004	47,890 48,952 55,674	1,272,794 1,207,433 1,036,760							

⁽a) Including some money orders paid and issued in a few British Possessions and Foreign Countries, particulars of which are not separately stated in the original returns.

No. 20.—Number and Amount of Postal Orders Issued and Paid in each of the Years 1906, 1907, and 1908.

		POSTAL ORDERS.							
	YEARS.	Issu	ED.	PA					
•		NUMBER.	AMOUNT.	Number.	AMOUNT.				
••	1906 1907	304,183 477,367 738,221	£ 145,566 242,313 416,708	287,806 425,121 087,907	£ 186,235 209,817 374,352				

289

		Number	Leng	гн ог	Number of	ACTUAL COST	Re	VENUE,	ACTUAL
У ЕА	RS.	OF Offices.			MESSAGES TRANSMITTED. (a)	of Con- struction.	Cash. Value of Government Traffic.		NET Expendi- ture.
			Miles.	Miles.		£	£	£	£
1906	•••	590	8,189	31,741	2,949,127	879,496	199,706	65,611	252,271
1907	•••	595	8,221	31,802	2,511,145	914,653	180,261	(b)	237,182
1908	•••	586	8,221	31.836	2,279,260	931,106	166,658	_	220,743

No. 22.—STATISTICS of GOVERNMENT RAILWAYS for each of the Years 1906, 1907, and 1908.

	GOVERN	м тВ	AILW.	AYS.				1906.	1907.	1908.
Length of line open	on 31st I	December	r				Miles	3,191	3,254	3,265
Average length of li	ine open o	luring t	he yea	r	•••		,,	3,074	3,227	3,262
Capital expended to	end of ye	ar		•••			£	31,276,196	31,919,340	32,155,156
Number of passenge	rs convey	ed (a)		•••	•••	•••	No.	20,691,686	18,067,524	16,251,695
Tonnage of Goods co	•	` '			Tons	of 2,00	0 1bs.	1,716,682	1,539,263	1,215,969
Train miles run			•••	•••		•••	No.	9,207,725	8,347,000	7,160,728
										
RECEIPTS: Coaching traffic Goods Miscellaneous		***	•••	•••	•••		£ ,.	1,807,878 2,821,684 143,218	1,193,450 2,121,384 154,871	1,031,034 1,643,748 175,357
	TOTAL	RECEIP	TS	•••		•••	,,	3,772,770	8,469,705	2,850,139
Earnings per averag receipts) Earnings per train		en (incl	uding 	railwa	y teleg 	raph }		" 1,227 8s. 2·3d.	1,078 8s. 3·8d.	883 7s. 11·5d.
Working Expensi Maintenance of w Locomotive charg Traffic expenses Cartage Railway Sick Fur Now works and r Other charges	ray, work	•••	•••	ld lines			£ , , , , , , , , , , , , , , , , , , ,	446,996 1,228,937 681,799 84,384 32,350 64,591 199,792	409,525 1,132,796 641,788 78,782 32,481 55,105 222,162	399,408 965,468 570,904 69,160 28,574 40,412 172,960
	TOTAL	Worki	ng Ex	(PENSES	·		,,	2,728,849	2,572,634	2,246,881
Expenses per averag	ge mile o	pen			•••		£	888	779	696
" " train	mile	• •••	•••		•••	•••	•••	5s. 11·1d.	6×. 2d.	6s, 3·3d,
Rolling Stock in us Locomotives Carriages	.,		er: 	•••	•••	•••	No.	652 741	638 763	628 756
Trucks and other	vehicles		•••	***	•••	•••	1)	10,481	10,347	9,225

⁽a) Excluding duplicate and triplicate entries of traffic carried over two or more systems.

⁽a) Including Government messages.
(b) In 1907, the value of railway and other Government telegrams was credited to "Appropriations-in-aid," and is now taken into account under the head of "Actual Net Expenditure."

PRIVATE RAILWAYS.—In addition to the above Government Railways, there were 472 miles of private railway lines open for traffic at the end of 1906, 468 miles at the end of 1907, and 492 miles at the end of 1908. No complete particulars as to traffic, &c., are available.

No. 23.—Number of Titles to Land issued, net Extent of Land alienated and Amount of Purchase Money paid and of Annual Quit Rent payable in each of the Years 1906, 1907, and 1908; and Extent of Crown Land remaining unalienated at the end of each of those Years.

	Yes	Titles to Land issued.			Net Extent of Land alignated.	Purchase Money paid.	Annual Quit Rent Payable,	Extent of Land unalienated at end of Year (including Native Reserves and Commonages, &c.). (a)		
1906 .				No. 3,532	Acres. 727,897	£ 20,635	£ 3,195	Acres. 44,844,411		
1907 .				4,835	602,736	44.621	4,111	43,568,697		
1908 .	•••			3,110	663,009	26,938	2,681	42,210,382		

⁽a) Including the extent of farms transferred to, resumed by, and surrendered to the Government.

No. 24.—ESTIMATED PRODUCE of the PRINCIPAL CROPS, &c., for each of the undermentioned Years (so far as can be stated).

											PRODUCE.	
			PRINC	IPAL (Crops,	&c.				Year ended 31st March, 1904	Years ended	l5th February
!						٠.				(Census).	1908.	1909 (a).
Wheat				•••	•••				Bushels	1,701,800	1,857,621	2,188,014
Oats	•••	•••		•••		•••			•,	2,427,007	2,516,334	3,938,673
Barley			•••	•••	•••				,,	920,464	736,368	816,012
Rye				•••	•••			•••	,.	281,426	307,350	397,719
Maize (M	(ealies	•••							"	3,395,126	853,878	445,845
Kafir Cor	n		•••	•••	•••		•••	•••	;;	975,589	Cannot	be stated.
Potatoes ((other	than	Sweet 1	otato:	es)			•••	11	1,882,934	699,864	569,079
: Sweet Po	tatoes	•••	•••	•••	•••	•••	•••	•••	"	420,577)	
Tobacco		•••	•••	•••	•••	•••	•••	•••	Lbs.	5,309,389	} Cannot	be stated.
Brand Vinego	ocks (Red and y or other ar (from s	her S n Wi	pirits ne)						No. Gallons " Lbs.	77,893,187 5,686,672 1,534,070 114,015 1,838,825	Cannot 5,960,448 1,365,544 88,836 2,541,613	be stated. 5,431,424 1,062,752 108,378 2,198,089
Mohair	•••	•••	•••	•••	•••	•••	•••		"	8,956,629	1	
Ostrich F	cathers		•••		•••	•••	•••		**	389,051	Cannot	be stated.
Wool	•••		•••	•••	•••	•••	•••	•••	,,	42,244,781	J	

Note.—The area under the various crops cannot be stated. Crop statistics for the years 1905 and 1906 are not available.

(a) Production of crops (except vines) between 1st July, 1908, and 15th February, 1909.

No. 25.—Number of Various Kinds of Live Stock in each of the undermentioned Years (so far as can be stated).

į						Nu	MBER OF LIVE S	TOOK.	
DES	RIPTIC	OK OF	Live	STOCK	•	March, 1904 (Census).	1907.	1908.	
Horses Mules and Cattle Sheep Goats Pigs Ostriches	Asses					255,060 164,903 1,954,390 11,818,829 7,162,463 985,945 957,970 389,918	Cannot be 17,153,013 8,699,414 Cannot be	17,306,461 7,832,847	

Note.-Live Stock figures for the years 1905 and 1906 are not available.

No. 26 .- MINERAL STATISTICS for each of the Years 1906, 1907, and 1908.

		Mi	ERAL	s.	,	1906.	1907.	1908.
Assessos: Number of White	Emp	loyees :				15	14	22
Native	•••	•••			}	180	205	715
Produce			•••		(2,000 lbs.)	522	601	1,267
COAL: Number of	Empl	lovces :			(£;	9,600	9,060	19,436
White Native	·					123 1,833	153 1,888	168 1,940
Produce COPPER:		•••	•••		{ (2,000 lbs.) } £ (a)	142,877 117,852	144,040 118,776	122,865 91,619
Number of White	Emp	loyees	:			347	352	374
Native	•••	•••	•••	•••		2,189	2,223	2,101
Produce DIAMONDS: Kimberley			•••		{ (2,240 lbs.) } £ (b)	85,353 496,812	78,935 601,824	108,708 430,995
	of Mi	ines in Numb	he Ki er of	mberle Employ	y Division	4	4	4
White Native Weight o	 f Dia	 monds	 produ	ced		3,085 15,339 2,641,261 6,600,297	2,971 13,992 2,469,126 5,935,208	1,617 6,771 1,464,769 2,685,150
Gold:	,	**	"	•••		, ,	, ,	1
Produce	***	•••	•••	•••	} Ozs.	263 1,117	562 2,386	392 1,664
TIN: Produce	•••	•••		•••	(2,240 lbs.)		161 14,400	44
•	_		-		, ~		11,100	4,000

⁽a) Value at the pit's mouth.

No. 27.—AVERAGE MARKET PRICES of PROVISIONS, LABOURERS' CLOTHING, &c., at the CAPE, EAST LONDON, and KIMBERLEY, in each of the Years 1906, 1907, and 1908.

[Compiled from returns furnished by the Civil Commissioners to the Cape Government.]

Progressive Company to		Cá	PE.		EAST 1	LONDON.	1	Кімві	RLEY.
. Provisions, Clothing, &c.	1906.	1907.	1908.	1906.	1907.	1908.	1906.	1907.	1908.
PROVISIONS, &c. Bacon per Lb.	s. dd dd l	1 1 0 9 1 6 0 4 6 0 0 2 1 8 1 6 0 7 0 10 0 7 10 0 5 1 0 7 1 10 0 7 1 10 0 7 1 10 0 8 1 10 0 8 1 10 0 8 1 10 0 8 1 10 0 8 1 10 0 8 1 10 0 8 1 10 0 8 1 10 0 8 1 10 0 8 1 10 0 8 1 10 0 8 1 10 0	10d, to 1s. 6d. 4d. to 1s. 4d. to 1s. 24d. to 3d. 23d. to 3d. 1s. 9d. to 3d. 1s. 9d. 5d. 7d. to 8d. 1d. to 1s. 4d. 6d. to 9d. 2½d. 6d. to 7d. 5d. n 6d. 3d. n 44d. 3d. n 9d.		1 0 3 1 3 0 9 6 6 6 0 2 2 4 0 11 0 6 6 1 3 0 4 1 0 6 1 0 6 1 0 6 1 0 6 1 0 8 0 2 1 0 0 8 0 2 1 0 0 8 0 0 8 0 2 1 0 0 8 0 0 8 0 2 1 0 0 8 0 0 0 8 0 0 0 8 0	5d, to 6d, 4d, to 8d, 2½d, to 3d, 4d, to 6d,	s. d. d. d. d. d. d. d. d. d. d. d. d. d.	1 3 0 8 1 6 1 0 10 6 0 2½ 1 6 1 3 0 7 1 3 0 8 0 3 0 4 4 0 7 0 8	1s, to 1s, 4d. 10d. 6d. 2s, to 4s, 6d. 3d. 1s, 6d. to 2s. 7d. to 8d. 1s, 3d. 7d. to 1s, 4d. 2\frac{1}{2}d. 6d. to 7d. 9d. 3d. 10d. 3d.
LABOURERS' CLOTHING, &C.			(128,6d, to)						
Blankets per Pair	18 0	15 0	16s. 6d.	25 0	1	8x, 6d. to 21x.		15 0	10s, to 30s.
Boots, Men's (Rlucher's) ,,	6 6	8 6	68. 6d. to 1 10s. 6d.	7 6	7 9	$\begin{cases} 8s, 9d, \text{ to} \\ 12s, 6d, \end{cases}$	9 0	9 0	10s. 6d. to 15s
" Women's "	8 3	7 6	{ 4s, 6d, to { 6s, 6d, }	lg 6	12 6	78. 6d. to 278. 6d.	5 0	15 0	12s. 6d. to
Counterpanes* Each	4 6	4 9	4s. to 5s. 6d.	8 11	4 9	3s. 6d. to 21s.	4 0	_	3x, 9d, to 10s.
Hats, Men's "	5 0	1 6	3s. 6d.	4 6	4 6	{ 4x. 6d. to } 12x. 6d. }	5 0	5 0	2s, 6d, to 5s.
, and Bonnets, Straw (untrimmed)	3 0	2 6	2*. to 28. 6d,	26	4 6	1s. to 10s. 6d.	2 6	-	2s. to 4s.
Jackets, Corduroy or } Moleskin } "	13 0	13 0	13s, 6d.	12 6	8 6	{ 7s, 6d, to } } 10s, 6d. }	76	7 6	12s, 6d, to 15s
Shirts, Flannel ,,	4 6	6 0	4s, 6d.	5 6	6 0	{ 4s. 6d. to } Ss. 6d.	6 0	7 6	3s, to 5s.
Socks, Merino por Pair Trousers, Corduroy or)	0 9	1 0	ls.	1 0	-0 9	1s. to 2s. 9d.	0 9	1 0	9d, to 1s.
Trousers, Corduroy or ; Moleskin ; Waistcoats, Corduroy or ;	9 0	0_0	98.	8 0	8 6	73, 6d.	10 0	7 6	{ 8s, 6d, to { 17s, 6d.
Moleskin } Each	5 0	6 0	Ďs.	4 6	4 6	2s. to 2s. 6d.	8 6	2 6	4s. to 6s.

⁽a) The prices given for 1908 relate to Colonial Brandy.

⁽b) Approximate "local value"

No. 28.—Average Rates of Wages for various Descriptions of Labour in the Colony in each of the Years 1906, 1907, and 1908.

[Compiled from returns furnished by the Civil Commissioners to the Cape Government.]

		EUROPEAN,			Colou: JD.	
DESCRIPTION OF LABOUR.	Maximum.	Minimum.	Average.	Maximum.	Minimum.	Average.
			19	06.	·····	
Prædial: Farm Overscers, &c., with { Per } Board and Lodging { Month } Farm Servants " Day Labourers, with Food Per Day	120s. 50s. 4s.	30s. 15s. 1s. 6d.	82s. 32s. 2s. 5d.	40s. 30s. 2s.	15s. 10s. 1s.	37s. 20s. 1s. 6d.
Domestic (with Board and Lodging): Males { Per Month Females , , , , , , , , , , , , , , ,	120s. 60s.	15s. 10s.	52s. 4d. 32s. 9d.	50x. 30s.	10s. 7s. 6d.	24s. 10d. 14s. 9d.
Trades (without Food): Carpenters and Joiners Per Day Masons and Bricklayers Tailors " Wagonmakers "	20s. 17s. 6d. 20s. 20s.	8s. 8s. 6s. 6d. ₂ 6s.	10s. 8d. 10s. 9d. 9s. 4d. 10s. 6d.	}	Not stated.	
			19	07.		
Prædial: Farm Overseers, &c., with { Per Board and Lodging { Month } Farm Servants , , , , , , , , , , , , , , , , , , ,	120s. 50s. 3s. 6d.	20s. 20s. 1s. 6d.	72s. 30s. 2s. 5d.	50s. 20s. 2s.	10s. 10s. 9d.	29s. 16s. 1s. 5 d.
$\begin{array}{cccccccccccccccccccccccccccccccccccc$	80s. 50s.	20s. 12s. 6d.	53s, 5d, 31s, 8d,	40s. 20s.	10s. 7s. 6d.	23s. 5d. 14s. 8d.
Trades (without Food): Carpenters and Joiners Per Day Musons and Bricklayers ,, Tailors ,, Wagonmakers ,,	13s. 6d. 13s. 6d. 12s. 6d. 20s.	7s. 7e. 5s. 6s.	10s. 2d. 10s. 9s. 3d. 10s.	}	Not stated.	•
			190)8.		
Prædial: Farm Overseers, &c., with { Por } Board and Lodging } Month }	160s.	15s.	71s. 7d.	33s. 4d.	58,	14s, 9d,
Fario Servants: Male ,, Fomale ,, Day Labourers, with Food Por Day				40s, 3s, 40s,	3s. 4d. 3s.	15s. 1e. 4d. 11s. 5d.
Domestic (with Board and Lodging): Males { Per Month Females ,	} C	annot be state	d. ,	80s. 40s.	40. 48.	28s. 17s.
Trades (without Food): Carpenters and Joiners Per Day Masons and Bricklayers , Tailors , Wagonmakers ,	20s. 20s. 20s. 15s.	3s. 2s. 3s. 2s. 6d.	9s. 9d. 8s. 7d. 8s. 8d. 8s. 9d.	}	Not stated.	

Note.—The average monthly rental of a labourer's cottage with garden, and of a town lodging for a mechanic's family, was as follows:—

	37	_		Monthly I	RENTAL OF .
	YEAI	18.	ľ	Labourer's Cottage (with garden).	Town Lodging.
1008	••	••		s. d. 33 5	s. d. 63 7
1997		••		31 10	57 3
1908	••	••		32 1	50 11

BASUTOLAND.

No. 1.—Area, and Population of each Sex, according to the Census taken in each of the Years 1891 and 1904, and as Estimated on 31st December, 1907.

				Popul.	ATION.			
AREA.	YEARS.	Wh	ite.	Cole	ured.	Ton	PAL.	TOTAL.
		Males.	Females.	Males.	Females.	Males.	Females.	
Sq. Miles.	[1891 (Census)	343	235	105,205	113,119	105,548	113,354	218,902
10,293	{ 1904 (,,)	520	375	163,353	184,600	163,873	184,975	348,848
	[1907 (Estimated) (a)	1,	000	350	,000	351	,000	351,000

Note.—No Census of the population was taken in 1901, owing to the War.

(a) Later particulars respecting the population are not available.

No. 2.—Number of Schools and of Scholars on the Rolls and in Average Attendance, together with the Expenditure of such Schools, in each of the Years ended 30th June, 1907 and 1908, and in the nine months ended 31st March, 1909.

	Number of	Number of	Numbér of	SCHOLARS.	
YEARS.	Schools.	TEACHERS.	On the Rolls.	In average attendance.	Expenditure.
1907 \ (Years ended 30th \ 1908 \ June) \ (Nine months ended \ 31st March)	246 241 248	 361	12,275 11,680 12,195	9,454 9,249 9,498	£ 14,001 11,962 (a) 10,681

(a) For the Year ended 30th June 1909.

No. 3.—TOTAL GROSS AMOUNT of the PUBLIC REVENUE and EXPENDITURE in each of the Years ended 30th June, 1906, 1907, and 1908.

	1906.	1907.	1908.
		Years ended 30th June).
Revenue	98,515	£ 111,904	£ 116,530
EXPENDITURE	98,834	108,833	126,604

No. 4.--Gross Amount of the various Branches of the Public Revenue and Expenditure during the Year ended 30th June, 1908.

BRANCHES OF	REV	enue.		Gross Amount.	Branches of Expenditure.	Gross Amount.
Customs: Import Duties, &c. Hut Tax Post Office Licences Fees of Court or Office Interest Miscellaneous			 •••	£ 87,054 65,456 3,177 8,736 311 5,316 1,480	Civil Establishment (including Office Contingencies and Revenue Services) Post Office Education Police Judicial Agriculture Agriculture Allowances to Chiefsand Headmen (percentage on Hut Tax) Public Works Hospitals and Medical Expenses Audit Transport Rowards for special services	£ 15,932 3,993 11,962 17,662 223 1,917 10,527 5,801 46,211 7,868 241 352
		- :	<u>.</u> .	· .	National Council	586 8,201 126,604

PUBLIC DEBT--1906-7-8 ... I

TRADE.—The Returns for 1908 were compiled by the South African Customs Statistical Bureau for British South Africa as a whole, viâ various routes, as well as for the several States.

For details, see under "British South Africa," p. 324 et seq.

No. 5.—STATISTICS FOR THE GOVERNMENT SAVINGS BANK for each of the Years ended 30th June, 1907 and 1908, and during the year ended 31st March, 1909.

,		Name of		Amount.	
YEARS.		Number of Depositors at End of Year.	Deposited.	Withdrawn.	Standing to Credit of Depositors at end of Year (including accrued Interest).
1907 } (Years ended 30th June) 1908 (Year ended 31st March)	{	Cannot be stated	£ 2,346 2,512 3,457	£ 1,272 2,349 2,773	Cannot be stated.

No. ô.-Postal Statistics for each of the Years ended 30th June, 1906, 1907, and 1908.

YEARS ENDED	Number		PONDENCE DEALT WILLIAM AND DESPATO		Revi	enue.	Expenditure.	
30TH JUNE,	OF POST OFFICES.	Letters and Cards.	Newspapers, Book Packets, and Circulars.	Parcels.	Post Office.	Tele- graphs.	Post Tele- Office. graph	
/		and another de - an amplifordation and	· C		£	£	£	
1906	10	674,206	Cannot be sta	, tod	3,374	1,102	4,190	,
1907	· 10	745,212	Citation be sea)	2,359	1,094	4,188	
1908	10	695,254	70,909	9,425	2,232	945	8,993	

No. 7.—Number and Amount of Money Orders and Postal Notes Issued and Paid in each of the Years ended 30th June, 1907, 1908. and during the year ended 31st March, 1909.

•	Issu	ED.	PA.	ID.
YEAR	Number.	Amount.	Number.	' Amount.
`		Money (Orders.	
1907 { (Years onded 30th June) { 1908 } 1909 (Year ended 31st March)	5,593 3,949 2,578	# 16,279 19,881 12,750	2,984 2,861 2,957	£ 13,208 12,808 14,317
		Postal	Notes.	
1907 1908 (Years ended 30th June) { 1909 (Year ended 31st March)	1,960 5,641 (a) 9,835	621 2,672 (a) 5,612	2,681 4,285 6,082	1,180 1,967 3,921

⁽a) Includes Cape Postal Notes, which were withdrawn from sale on 31st December, 1907.

315

RAILWAYS.—A railway forming part of the Central South African Railway system was opened for traffic on December 18th, 1905, which connects Maseru (in Basutoland) with Marseilles (in the Orange River Colony). The total length of line from Maseru to Marseilles is 16 miles, but only 3 miles of line are situated in Basutoland.

For detailed information respecting the Central South African Railways, see under the Transvaal, Table No. 15, p. 308.

No. 8.—Number of Various Kinds of Live Stock according to the Census of 17th April, 1904.

OMNED BY		Horses.	Horned Cattle,	Sheep.	Goats.	Pigs.
Europeans		No. 944	No. 3,478	No. 2,794	No. 1,625	No. 476
Natives	•••	68,677	209,883		Not stated.	
TOTAL	•••	64,621	213,361	_	-	_

Note-Later particulars are not available.

16189 K 4

ORANGE RIVER COLONY ..

No. 1.—ESTIMATED AREA, and POPULATION of each Sex, according to the CENSUS taken in each of the Years 1890 and 1904, and as estimated on 31st December, 1908.

					Populatio	אכ		
ESTIMATED AREA.	YEARS.	Wi	nite.	Cold	oured.	То	TAL.	TOTAL.
		Males.	Females.	Males.	Females	¹ Males.	Females.	10141.
Sq. Miles.	1890 (Census)	40,571	37,145	67,791	! 61,996	108,362	99,141	207,503
50,392	1904 " (a)	81,571	61,108	128,524	116,112	210,095	177,220	387,315
	1908 (Estimated)		Not s	tated.	•	250,960	215,920	466,880

Note.—No Census of the population was taken in 1901, owing to the War.
(a) Including the Military population of 13,048 persons (11,732 males and 1,316 females).

No. 2.—Number of Births and Deaths Registered in each of the Years 1906, 1907, and 1908.

YEA	ars en	DED 3	lst D	ECEMB	ER.	Вівтнѕ.	DEATHS.	
1906						5,887	1,493	
1907	•••					6,179	1,324	
1908	•••	•••	. 	•••		5,908	1,245	

Note.—The Registration law applies to Europeans only.

No. 3.—Number of Government Schools and of Scholars on the Rolls in each of the Years ended 30th June, 1906, 1907, and 1908.

[Extracted from the Report of the Director of Education, 1907-8.]

YEAR	S EN	DED 3	Отн Л	UNE.	NUMBER OF SCHOOLS.	NUMBER OF SCHOLARS ON THE ROLLS.	
1906	•••					16,338	
1907		•••	•••	•••	302	17,201	
1908	•••	••	•••	•••	377	19,502	

No. 4.—Number of Persons Convicted before Inferior and Superior Courts during the Year 1908.

[Extracted from the Supplement to the Statistical Register of the Cape of Good Hope, 1908].

		ST MAGISTRATE FERIOR COURTS		Su	PERIOR COURTS	
	Europeans or Whites.	Other Nationalities.	TOTAL.	Europeans or Whites.	Other Nationalities.	Тотаь,
Persons Convicted :	·					
For Offences against the Person	230	798	1,028	14	110	124
""", Property …	178	1,099	1,277	23	72	95
" Other Offences	1,966	11,001	12,967 ·	8	17	25
Тотат	2,374	12,898	15,272	45	199	244

No. 5.—TOTAL GROSS AMOUNT of PUBLIC REVENUE and EXPENDITURE in each of the Years ended 30th June, 1906, 1907, and 1908.

	1906.	1907.	1908.
	`	Years ended 30th June).
Levenue Expenditure	£ 759,307 759,178	£ 787,328 774,586	£ 740,452 727,626

No. 6.—Gross Amount of the Various Branches of the Public Revenue and Expenditure during the Year ended 30th June, 1908.

BRANCHES OF REVENUE.	GROSS AMOUNT.	BRANCHES OF EXPENDITURE.	GROSS AMOUNT.
Customs Duties	£ 285,077	Lieutenant Governor and Councils Colonial Secretary's Department District Administration Treasury Customs Audit Department Master of the High Court Administration of Justice Prisons Revenue Services Medical Education Post Office and Telegraphs Survey and Mines Printing and Stationery Prublic Works Recurrent Extraordinary Deeds Office Agriculture Land Settlement Courtibution to Revenue of Inter-Colonial Council (a) Pensions and Grants Refunds Miscellaneous	727,626
TOTAL	740,452	Тотаі,	727,626

Note.—Further details of revenue and expenditure are not yet available.

Public Debt.—There was a debt of 373,720% outstanding at the end of 1908, exclusive of the share (amounting to 7,682,108%) of the Transvaal and Orange River Colony 3 per Cent. Loan of 35,000,000% raised in 1903.

TRADE.—The Returns for 1908 were compiled by the South African Customs Statistical Bureau for British South Africa as a whole, via various routes, as well as for the several States.

For details, see under "British South Africa," p. 324 et seq.

No. 7.—AMOUNTS DEPOSITED and WITHDRAWN at the POST OFFICE SAVINGS BANK each of the Years ended 30th June, 1906, 1907, and 1908, with the NUMBER of ACCOUNTS remaining open and the AMOUNT standing to the CREDIT of DEPOSITORS at the end of each of those YEARS.

[Extracted from the Annual Re ...! the Postmaster-General.]

							DEPOSITORS' ACCOUNTS.		AMOUNT.		
	YEARS ENDED SOTH JUNE.						Remaining open at the end of each Period.	Deposited.	Withdrawn. Standing Credit of Depositors a end of each Peric (a)		
1906	•••	•••			•••	•••	Ño. 6,120	£ 164, 262	£ 175,995	£ 158,500	
1907	•••	•••	•••	•••	•••	••• ,	6,433	147,31	147,779	158,061	
1908	•••	•••	•••	•••	•••	•••	6,826	142,974	185,067	165,968	

16189

⁽a) See note (a) to Transvaal Table No. 8, page 305.

⁽a) Including Interest credited.

No. 8.—POSTAL STATISTICS for each of the Years ended 30th June, 1906, 1907, and 1908.

YEARS	Númber of Post		RRESPONDENC RECEIVED AN			Revi	ENUE.	Expeni	OITURE.
ENDED 30TH JUNE.	Offices (includ- ing Agencies).	Letters	Newspapers, Books, Packets, and Circulars.	Parcels.	Telegrams.	Post Office.	Telegraphs.	Post Office.	Telegraphs.
	No.	No.	No.	No.	No.	£	£	£	£
1906	214	26,888,114	12,290,962	191,741	895,099	59,085	24,332	78,979	34,864
1907	229	25,465,986	9,270,284	216,659	838,473	58,293	22,539	78,726	36,282
1908	229	22,191,594	9,250,708	194,105	802,973	59,329	21,012	77,012	35,105
<u> </u>					1	<u> </u>			

No. 9.—Number of Money Order Offices and Number and Amount of Money and Postal Orders Issued and Paid during each of the Years ended 30th June, 1906, 1907, and 1908.

[Extracted from the Annual Reports of the Postmaster-General.]

					М	ONEY ORDER	s.		Postal	Orders.
l .	EARS 30TH	ended June.		NUMBER OF MONEY ORDER	Issued in t	HE COLONY.	PAID IN TI	ie Colony.	Issued. (a)	PAID.
	-			Offices Open on 30th June,	Number. Amount.		Number.	Amount.	Amount.	Amount.
1906				55	58,580	£ 254,829	25,723	£ 114,676	£ 70,541	£ 24,460
1907	•••	•••	•••	57	44,439	208,544	23,911	115,720	102,988	3 ,792
1908	•••	•••	•••	58	38,874	191,436	21,084	111,198	126,217	49,978

(a) Including British Postal Orders issued.

No. 10.—Number of Telegraph Offices, and Length of Telegraph and Telephone Lines open in each of the Years 1906, 1907, and 1908.

			Years			NUMBER OF TEL ON 30TH		LENGTH OF LINE.		
	•					Post Office.	Railway (a).	Telegraph (b).	Telephone.	
1906 .	•••	•••	•••			 52	48	Miles. 4,006	Miles. 126	
1907 .	•••	•••	•••	•••	•••	 54	46	6,658	227	
1908 .	•••	•••	•••	•••	•••	 58	47	6,708	240	

Note.—For further telegraph statistics, see Table No. 8 above.

(a) i.e. Railway Offices undertaking public paid traffic,

(b) Including railway telegraph lines.

RAILWAYS.—For detailed information respecting the Central South African Railways, see under Transvaal, Table No. 15, p. 308.

ال وو

No. 11.—MINERAL STATISTICS for each of the Years ended 30th June, 1906, 1907, and 1908 (so far as can be stated).

[Extracted from Annual Reports of the Department of Mines.]

Ī	Minerals.	Years ended		JOTION.	NUMBER OF PERSONS EMPLOYED.		
		30th June.	Quantity.	Value.	White.	Coloured.	Total.
	Coal \ \begin{cases} Tons. \ (2,000 lbs.) \end{cases}	{ 1906 1907 1908	263,232 499,590 524,487	£ 85,303 139,674 145,373	77 70	1,334 1,432	1,411 1,502
	Diamonds (including) Carats.	{ 1906 1907 1908	289,470 398,703 505,452	902,727 1,222,202 1,069,942	1,208 931	6.311 5,913	7,519 6,844
	Salt Lbs.	1906 1907 1908	22,221,800 22,791,600 42,695,800	16,115 13,660 32,000	}	Not stated.	

Note.—No other minerals were produced in the Colony during the above-mentioned years, but some prospecting has taken place for gold and other minerals.

No. 12.—AREA under YARIOUS CROPS in the year ended 30th June, 1908.

[Extracted from the Report of the Department of Agriculture for 1907-8.]

	CROPS.	•		1907-8.	
Wileat Barley Oats Mnize Peas and Beans Lucerne Rye Kaffir Corn Turnips Potatoes Tobacco Vines	 		 	 Morgen (a) 73,967 6,449 83,922 345,218 2,555 2,634 3,416 76,226 1,603 6,435 735 482	

Notes.—It is stated in the Report for 1907-8 that the above returns must be considered as approximate only, as it was found impossible to enumerate the statistics for all Districts.

No later information is available.

(a) A Morgen = 2.11° acros.

No. 13.-Number of various kinds of Live Stock in the year ended 30th June, 1908.

[Extracted from the Report of the Department of Agriculture for 1907-8.]

	YEAR.	Horses.	Donkeys.	Mules.	CATTLE.	Ѕнеер,	GOATS.	Pigs.
1907-8		No. 127,579	No. 5,323	No. 4,674	No. 585,077	No. 8,020,308	No. 1,251,308	No. 62,439

Note.—It is stated in the Report for 1907-8 that the particulars are approximate only, no details for urban or municipal areas being available; the number of horses and mules is, in consequence, materially understated.

No later information is available.

16189

No. 14.—Approximate average Market prices for various Agricultural Products and Stock at Bloemfontein in each of the years 1906 and 1907.

[Extracted from the Annual Reports of the Department of Agriculture].

	D	RODUC	n ta			Avera	AGE MARKET P	RICES AS BLOE	MFONTEIN.
	I.	RODUC	E, &U.				1906	190	7
Bran Oats (forage)	 			 	per 100 lbs. per 150 lbs. ag (100 lbs.) each " per doz. per lb. hind gtr. per lb. " each " "		s. d. 7 3 6 6 per bale. 12 0 14 6 0 0 0 0 0 0 0 0 0 0 0 1 6 1 6 1 6 1 6 2 0 3 0	# 8. 8. 0 8 0 7 0 14 0 16 22 0 0 15 0 0 10 10 10 10 10 10 10 10 11 0 11 0 11 0 11 0 11 0 11 0 11 0 11 0 11 0 1 0	d. 0 6 per 100 lbs. 0 0 0 0 0 0 0 0 0 6 6 6 6 6 9

Note.—Later particulars as to market prices of agricultural products are not available. For retail prices of various articles of use or consumption, see the next table.

No. 15.—Average Retail Prices of Articles of Use or Consumption at Bloemfontein during the Year 1909.

[Extracted from the Orange River Colony "Handbook" issued by the Emigrants' Information Office, London, in July 1909].

				ARTIC	LES.				AVERAGE RETAIL PRICES AT BLOEMFONTEIN.		
									1909.		
			•								
Bacon	•••	•••	•••	•••	•••	•••	•••	per lb.	1s. 3d.		
Beef	•••	•••	•••	•••	•••	•••	•••		8d. to 10d.		
Bread	•••	•••	•••	•••	***	•••	•••]	per 2-lb.loaf	6d.		
Butter	•••	•••	•••	•••	•••	•••	•••	per lb.	8d. to 1s. 9d.		
Candles	•••	•••	•••	•••	•••	•••	•••	,,	9 <i>d</i> .		
Cheese	•••	•••	•••	•••	• •••	•••	•••	,,	1s. 3d.		
Coals	•••	•••	•••	•••	•••	•••	•••	per ton	26s.		
Coffee	•••	•••	•••	•••	•••	•••	•••	per lb.	1s. 2d.		
Eggs Flo u r	•••	•••	•••	•••	•••	•••	•••	per dozen	1s. 6d. to 2s. 6d.		
Flour	•••	•••	•••	•••	•••	•••	•••	per lb.	3d.		
Milk	•••	•••	•••	•••	•••	•••	•••	per 🖁 quart	4d. to 6d.		
Mutton	•••	•••	•••	•••	•••	•••	•••	per lb.	7d. to 10d.		
Sugar	•••	•••	•••	•••	•••	••		- ,,	$3\frac{1}{2}d$.		
Tea	•••	•••	•••	•••	•••	•••	***	,,	1s. 9d.		

No. 16.—APPROXIMATE RATES OF WAGES paid for VARIOUS DESCRIPTIONS of LABOUR in each of the Years 1907, 1908 and 1909.

[Extracted from the Orange River Colony "Handbooks" issued by the Emigrants' Information Office, London, in July, 1907, June, 1908 and July, 1909].

Desc	RIPTIO	NS OF	T.AR	OTIP		RATES OF WAGES,
		02	2.1.2	0011,		1907-8-9
Domestic: Female servants Trades: Blacksmiths Bookbinders Plasterers Bricklayers and mas Carpenters Painters Plumbers General labourers	ons	•••			 per month per week n per hour n per day	3l. to 4l. 5l. 10s. to 6l. 4l. 10s. 6l. 10s. to 6l. 2s. to 2s. 6d. 2s. 2s. 6d. 8s.

Note.—It is stated that the usual hours of labour in the "building trades" are 51 on Saturdays, and 81 on other week-days.

BECHUANALAND PROTECTORATE.

[Proclaimed a British Protectorate in 1885.]

The limits of the Protectorate were defined by Order-in-Council dated May 9th, 1891, and the Protectorate has been governed as a separate territory from November 15th, 1895.

No. 1.—Area, and Population of each Sex according to the Census of 17th April, 1904, and as Estimated on 31st December, 1908.

			POPULATION.									
AREA.	YEAR	RS.	WHITE.		Coloured.		TOTAL.		m			
			Males.	Females.	Males.	Females.	Males.	Females.	TOTAL.			
Square Miles. 275,000 {	1904 (Censu	s)	657	347	58,917	60,855	59,574	61,202	120,776			
2.5,000	1908 (Estim	ated)	Not stated.				65,600	68,500	134,100			

Note.-No census of the population was taken in 1901 owing to the war.

No. 2.—NUMBER of PERSONS CONVICTED before INFERIOR and SUPERIOR COURTS during the Year 1908.

[Extracted from the Supplement to the Statistical Register of the Cape of Good Hope, 1908.]

		T MAGISTRATE FERIOR COURTS		Superior Courts.			
	Europeans or Whites.	Other Nationalities.	Total.	Europeans or Whites,	Other Nationalities.	TOTAL.	
Persons Convicted :				!			
For Offences against the Person	6	51	57	–	14	14	
" " " Property …	2	57	59	_	_	-	
,, , , , the Person and Property	} -	9	9	_	1	1	
" Other Offences	37	145	182 ·	1	8	9	
TOTAL	45	262	307	1	23	24	

No. 3.—TOTAL GROSS AMOUNT of PUBLIC REVENUE and EXPENDITURE in each of the Years ended 31st March, 1907, 1908, and 1909.

	1907.	1908.	1909.	
	Y	ears ended 31st March		•
Revenue (a)	£ 29,047	£ 31,563	£ 42,050	
Expenditure (b)	77,111	75,851	75,801	

(a) Exclusive of contributions from the Imperial Government.
(b) Inclusive of the annual payment of a railway subsidy amounting to £20,000 in 1906-7, £15,000 in 1907-8, and £8,338 in 1908-9.

16189

K 7

No. 4.—Gross Amount of the various Branches of the Public Revenue and Expenditure during the Year ended 31st March, 1909.

	BRAN	CHES	or	Revent	JE.	Gross Amount.	В	RANCH	es o	P EXPE	ENDIT	JRE.	Gross Amount
Hut Tax (a) .	 ips nment	•••	 erty			 8,972 25,656 2,912 385 3,074 64 987	Resident Com Legal District Admi Post Office Customs Police Public Works Recurrent Extraordim Medical Veterinary Locust Destri Railway Subs Pensions Education Miscellaneous	inistrat	ion	 ayment			 # 3,854 1,780 3,584 2,492 270 39,559 2,081 3,877 696 1,039 581 8,333 908 1,000 5,807
Imperial Gran	nt-in-a	id		•••		 39,000		Ţот	L		•••		 75,801

⁽a) The hut tax was increased, with effect from 1st April, 1908, from 10s. to 1l. in respect of each hut used as a dwelling place.

PUBLIC DEBT.—It is stated in the Report for the Bechuanaland Protectorate for 1908-9 that there is no public debt, the annual deficiency being met by an Imperial grant-in-aid.

TRADE.—The Returns for 1908 were compiled by the South African Customs Statistical Bureau, for British South Africa as a whole, viâ various routes, as well as for the several States.

For details, see under 'British South Africa,' p. 324 et seq.

No. 5.—POSTAL STATISTICS for each of the Years ended 31st March, 1907, 1908, and 1909.

V 1	EARS 1	ENDED		NUMBER OF	Corres (i.e., Reci	PONDENCE DEALT	Revenue.	Expenditure.	
YEARS ENDED 31st March.			POST OFFICES.	Letters and Cards.	Newspapers and Circulars.	Parcels.			
1907				12	395,326	81,354	2,249	£ : 3,349	£ 2,546
1908	•••		•••	16	333.913	51,078	1,612	3,238	2,500
1909	1 .		•••	16	419,380	57,044	, 1,526	3,074	2,492

TELEGRAPHS AND RAILWAYS.—Both the telegraphs and railways are under the control of the Rhodesian Administration—for which see Tables Nos. 9 and 10, p. 318.

AGRICULTURE.—There are no agricultural statistics available. It is stated in the Report for the Bechuanaland Protectorate for 1908-9 that the Protectorate enjoyed a heavier rainfall during that year than had been experienced for many years, and as the success or failure of the crops depends almost entirely on the amount of rain, the natives obtained such a harvest as they have long been unaccustomed to. Mealies (but of a poor quality unfit for oversea export) and Kafir corn were reaped in abundance.

No. 6.—QUANTITY and VALUE of GOLD and COPPER ORE PRODUCED in each of the Years ended 31st December, 1906, 1907, and 1908.

		Gold		Çopper (ORE	
	YEAR.	Quantity produced.	Value.	Quantity produced.	, Value.	
_	1906	Ozs. 4,421	£ 18,732	Tons of 2,240 lbs.	£	
	1907	4,788	20,406	1,125	1,005	, ,
	1908	5,010	(a) 21,216		:	

⁽a) Includes the value of 586 ozs. of silver.

b * [*

. 20

TRANSVAAL.

No. 1 .-- AREA, and POPULATION of EACH SEX, according to the CENSUS of April 17th, 1904 and as estimated on 30th June, 1908.

			:	POPULATION.									
AREA.	Area. Years.		Wì	nite.	Coloured.		То						
			Males	Females.	Males.	Females.	Males.	Females.	Total.				
Square Miles.	1000 47 11 11 12		178,244 326	119,033 ,660	524,325 (b) 8	448,349 86,530	702,569 (b)1,2	567,382 13,190	(a) 1,269,951 (b) 1,213,190				

Note.—No census of the population was taken in 1901, owing to the war.

(a) Including the military population, of which 8.215 persons were "soldiers."

(b) Excluding alien natives in labour districts.

No. 2.—NUMBER of BIRTHS, DEATHS, and MARRIAGES of the WHITE and COLOURED POPULATION REGISTERED in each of the Years ended 30th June, 1906, 1907, and 1908.

[Extracted from the "Statistics of the Transvaal Colony for the Years 1903-8."]

	YEARS 1	ENDED			BIRTHS.			DEATHS.		Marriages.
	30тн Ј	UNE.		Males.	Fomales.	TOTAL.	Males.	Females.	TOTAL.	MARRIAGES.
1906		•••		9,253	8,648	17,901	11,369	3,306	14,675	5,586
1907	•••	•••		9,568	8,960	18,528	10,416	3,414	13,830	5,284
1908	•••	•••	•••	9,130	8,741	17,871	10,383	3,012	13,395	5,122

Note.—The figures as regards births and deaths of the coloured population in rural areas are incomplete, as the Law makes no provision for the registration of native births and deaths occurring outside municipal and special registration

No. 3.—Number of Assisted Immigrants in each of the Years ended 30th June, 1906, 1907, and 1908, and Number of Chinese Indentured Immigrants during each of those years.

[Extracted from the "Statistics of the Transvaal Colony for the Years 1903-8."]

ĺ							Assisted I	umigrants.		
	YEAI	RS ENI	DED 80	тн Ји	NE.	Wana samina	Reduced and A	ssisted Passages.		CHINESE INDENTURED IMMIGRANTS,
			Wage-earning Women, (u)	Adults.	Children,	Тотаь.	(b)			
١	1906	•••	•••	•••		175	163	185	528	10,642
1	1907	i.	•••	•	•••	162	166	265	593	5,858
,	.1908	•••,	•••			79	41.	60	180	

(a) Chiefly domestic servants.
 (b) There were 21,460 indentured Chinese immigrants on the Witwatersrand on 30th June, 1908.

K 8

No. 4.—Number of Elementary and Secondary Schools, Average Enrolment of Scholars and Average Attendance during each of the Years ended 30th June, 1906, 1907, and 1908.

DESCRIPTION OF SCHOOL,	Numb	ER OF S	CHOOLS.		E YEARLT T OF SOHO		Average Yearly Attendance.		
	1906.	1907.	1908.	1906.	1907.	1908.	1906.	1907.	1908.
ELEMENTARY. Town and Village Schools Farm Schools TOTAL ELEMENTARY	117 300 417	(c) 152 344 496	(c) 151 473 624	19,717 9,940 29,657	(<i>o</i>) 23,752 10,009 33,761	(c) 27,437 14,884 42,321	16,948 8,173 25,121	(a) 20,535 8,092 28,627	(c)24,142 12,726 36,868
SECONDARY. (a) Provincial Schools Preparatory Schools High Schools TOTAL SECONDARY	8 4 6 18	(o) (o) 7	(c) (o) 7	650 219 879 1,748	(o) (o) 755	(c) (o) 1,035	588 197 801 1,586	(o) (o) 711	(c) (c) 977

Note. - In addition to the above schools, there were also the following Native Schools: -

					NATIVE SCHOOLS.						
Ye	ars er	ided 3	Oth Ju	ne.	Number of Schools Registered.	Enrolment.	Daily Attendance.				
1906	••	••		•••	 184	9,951	8,555				
1907				٠.	 199	11,730	9,896				
1908					 212	12,091	10,332				

⁽a) Exclusive of the Normal College at Pretoria.
(c) Secondary schools (except high schools), are included with town and village schools in 1907 and 1908.

No. 5.—NUMBER of PERSONS ACQUIED, CONVICTED, and ACQUITTED in the MAGISTRATES' COURTS and before NATIVE COMMISSIONERS in each of the Years ended 30th June, 1906, 1907, and 1908 (Criminal Cases only).

(Criminal Cases of									
Number of Persons Accused: Magistrates' Courts					···	•••		1905-6 1906-7 1907-8	77,941 79,637 86,174
Native Commissioners						1906-7	7,448 7,533 6,997		
		Number of Persons Convicted.							
 ·	YEARS ENDED 30TH JUNE,	For Offences against the Person.	For Offences against Property.	For Offences against Masterand Servants Law.	For Offences against Native Pass Laws.	For Offences against the Liquor Law.	For other Offences.	Total.	Number of Persons Acquitted
٥	1905-6	4,003	3,742	2,491	20,056	9,589	18,190	58,071	(a) 11,070
In Magistrates' Courts {	1906-7	4,495	4,030	3,718	22,030	9,875	16,954	61,102	(a) 9,666
. (1907-8	3,787	4,431	1,817	30,821	5,545	23,322	69,723	(a) 9,840
· 1	1905-6	888	311	439	1,266	111	4,061	6,521	713
Before Native Com-	1906-7	332	266	619	712	68	4,808	6,805	556
	1907-8	337	355	357	982	50	4,295	6,326	505

⁽a) Including persons whose cases were withdrawn or who escaped from oustedy,

305 375

No. 6.—NUMBER of PERSONS DEALT WITH, CONVICTED, and ACQUITTED in the SUPREME and CIRCUIT COURTS and the WITWATERSRAND HIGH COURT in each of the Years ended 30th June, 1906, 1907, and 1908 (Criminal Cases only).

NUMBER OF PERSONS DEALT WITH: Supreme and Circuit Courts Witwatersrand High Court					\begin{cases} 1905-6 \\ 1906-7 \\ 1907-8 \\ \begin{cases} 1905-6 \\ 1906-7 \\ 1907-8 \end{cases}	203 273 344 427 469 618
	YEARS ENDED 30TH JUNE.	Numbi	Natives.	Indians and Chinese.	Total.	Number of Persons Acquitted (a).
Supreme and Circuit Courts	1905-6	30	79	35	144	59
	1906-7	49	124	33	206	67
	1907-8	52	200	6	258	86
Witwatersrand High Court	1905-6	120	88	90	293	129
	1906-7	122	131	87	340	129
	1907-8	154	212	76	442	176

(a) Including persons whose cases were withdrawn.

No. 7.—TOTAL AMOUNT of the PUBLIC REVENUE and EXPENDITURE in each of the Years ended 30th June, 1906, 1907, and 1908.

	YEARS ENDED 30TH JUNE,				
	1906.	1907.	1908.		
REVENUE	£ (b) 4,670,230	£ (a) (b) 4,480,265	£ 4,670,218		
EXPENDITURE	(c) 4,953,496	(c) 4,802,750	4,314,316		

(a) Excluding one-half of the Government's share of profits derived from the diamond mines (amounting to 171,267l.), which was reserved for the redemption of loans.

(b) Exclusive of appropriations-in-aid, and also in 1906-7, of 492,106l. collected in previous year. 3, but not brought to account until that year.

(c) Exclusive of expenditure from appropriations-in-aid.

No. 8.—TOTAL AMOUNT of the VARIOUS BRANCHES of the PUBLIC REVENUE and EXPENDITURE during the Year ended 30th June, 1908.

BRANCHES OF REVENUE.		AMOUNT.	BRANCHES OF EXPENDITURE. AM	ount.
		£	ORDINARY EXPENDITURE.	£
Customs:		20		16.412
D., 41		1,542,457		19,000
0.1	•••	3,987	Legislative Council and Assembly	34,726
	•••	26,356	I T i ' 15 11 11 11 11 11 11 11 11 11 11 11 11	4.612
Mining Revenue :	•••	20,000		3.632
n 8 m / 11 to 1		739,786		69,064
231	•••	65,674	13.1	98,838
m " m " m m m m m m m m m m m m m m m m	•••	3,825		02,480
		44,911		99,477
Foreign Labour Passports	•••			
Licences and Miscellaneous Dues	•••	214,447		52,654 50,306
Post Office	•• •••	244,748		
Telegraphs and Telephones	• • • • • • •	135,151		40,454
Licences and Trade Taxes :		41 004		51,291
Trading and Professional Licences	•••	61,084		18,072
Liquor Licences	•••	65,414		28,001
Auction dues	•••	315		18,093
Other Licences	•••	23,217		75,288
Native Revenue:				22,074
Commuted tax	•••	394,484		10,901
Passes and Miscellaneous Receipts		268,793		65,994
Estaté duty	•••	30,578		17,540
Transfer Duty		142.896		02,110
Stamp Duties		135,993		55,259
Companies' Capital Duty		17,284		48,593
Bank-note Duty		1,485		51,382
Land Revenue:		-		04,704
Farm and Erf Taxes		24,087	Contribution to Revenue of Inter-Colonial (50,000
Township Stand Licences		45,714	$\{ Council(a) \dots \dots \dots \}$	•
Fines and Court Fees		43,008		86,111
Department of Agriculture and Fores	ts	39,909		87,269
Public Works		44,944	Dircount, &c., on Treasury Bills	8,166
Guardians' Fund		26,634	Foreign Labour	29,670
Johannesburg Market Concession, Sl		10,325	Selati Railway	32,920
Profits	}	10,520		61,252
			Miscellaneous	9,978
Carried forward		4,397,506	Total Ordinary Expenditure 4,1	18,848

(a) It is provided by an Order-in-Council of May 20th 1903 that any deficiency of the Revenue at the disposal of the Inter-Colonial Council, after payment of the annual charge, for interest and sinking fund on the Transval Guaranteed Loan of 1903, is to be met by contributions from the Transval of the Transval and Orange River Colony. For contributions from the Transval River Colony in 1907-8, see Table No. 6, p. 297.

No. 8.—Total Amount of the various Branches of the Public Revenue and Expenditure during the Year ended 30th June, 1908—continued.

BRANCHES OF REVENUE. AMOUNT.	BRANCHES OF EXPENDITURE.	AMOUNT.
£ Brought forward 4,397,506 Rents:	Ordinary Expenditure—Brought forward	£ 4,118,848
Government Houses and Buildings	EXTRAORDINARY EXPENDITURE. Public Works Telegraph and Telephone Reconstruction Extirpation of Cattle Disease Compensation for loss of Concession Rights Salaries and Allowances, S.A.R. Officials Advances to Surveyors for Survey Costs Burgher Land Settlements Redemption of Selati Railway Debentures Preservation of order on the Witwatersrand Construction of Irrigation Works Purchase of Hypothecated Properties bought in by the Investment Board Relief Works for Unemployed Pretoria Mint	11,906 15,196 39,654 1,782 2,682 2,682 2,000 4,988 6,302 7,930 38,602 26,175 38,557
	Total, Extraordinary Expenditure	195,468
. Total Revenue 4,670,218	Total Expenditure	4,314,316
Loans (Inter-Colonial Council under Loan { 223,3.58 Ordinance No. 31 of 1903) } 223,3.58 Treasury Bills under Act No. 8 of 1907 500,000	Imperial Grant-in-Aid for Natives Expenditure from Loans: (b) Land Settlement Public Works Transvaal Land and Agricultural Bank Agricultural Settlement and Development	80,075 109,283 500,000 8,219

No. 9.—AMOUNT of PUBLIC DEBT OUTSTANDING in each of the Years ended 30th June, 1906, 1907 and 1908.

PURPOSES OF LOAN.	RATE OF	AMOUNT OF P	UBLIC DEBT OUTSTANDING O 30TH JUNE.	
,	INTEREST.	1906.	1907,	1908.
Discharging existing liabilities of the Transvaal and Orange River Colonies, Acquisition of Railways, Repatriation, and New Development in these Colonies (a)	3% 4% Not stated	£ 35,000,000 1,500,000 —	£ 35,000,000 855,600 —	£ 35,000,000 786,600 (a) 500,000

ADE.—The Returns for 1908 were compiled by the South African Customs Statistical Bureau for British South Africa as a whole, via various routes, as well as for the several States.

For details, see under 'British South Africa,' p. 324 et sey.

No. 10.—AMOUNT DEPOSITED in and WITHDRAWN from the POST OFFICE SAVINGS BANK in each of the years ended 30th June, 1906, 1907, and 1908, with the NUMBER of DEPOSITORS and the TOTAL AMOUNT standing to their CREDIT at the end of each of those Years.

		Number of		AMOUNT.	
	YEARS ENDED SOTH JUNE.	DEPOSITORS AT END OF YEAR,	Deposited (a).	Withdrawn.	Standing to Credit of Depositors at End of Year (a),
:	1906	47,092	£ 1,468,045	£ 1,254,510	1,287,120
	1907	51,022	1,412,854	1,855,880	1,843,644
	1908	55,105	1,348,950	1,218,041	1,474,558

⁽a) Including accrued interest.

A State of the second

sum of 870% was recovered from advances previously made.

(b) Exclusive of expenditure from loans on construction of Railways, which are administered by the Inter-Colonial Council.

⁽a) The Transvaal portion of this Loan is 27,317,892l. For details of the purposes to which the Loan of 35,000,000l, was applied, are the previous issue of this Volume.

(b) The Transvaal Government has undertaken the redemption of debentures (originally amounting to 1,500,000l.) which were issued by the Franco-Belgian Northern Railway Company of the South African Republic (Selati Railway), and guaranteed by the late South African Republic.

(c) Treasury Bills.

No. 11.—NUMBER of POST OFFICES and the POSTAL REVENUE and EXPENDITURE in each of the Years ended 30th June, 1906, 1907, and 1908.

NUMBER OF POST OFFICES.			FIOES.		REVENUE.		Expenditure.				
	JUNE		Head, Branch and Sub-Offices.	Agencies.	Total.	Post Office.	Tele- graphs.	Tele- phones.	Post Office.	Tele- graphs.	Tele- phones.
1906	•••		117	249	366	£ 264,319	£ 93,239	£ 54,583	£ 203,538	£ 140,764	€ 67,434
1907 1908			}	90 50	420 450	256,184 244,748	80,234 69,546	59,186 65,604	208,645 206,662	154,759 147,865	46,678 67,547

No. 12.—ESTIMATED NUMBER of LETTERS, &c., and TELEGRAMS DEALT WITH in each of the Years ended 30th June, 1906, 1907, and 1908.

1	YEARS ENDED 30TH JUNE.	LETTERS, POST CARDS AND REGISTERED PAUKETS.	Newspavers, Eook Packets, &c.	Parcels.	Teles rams.	
	1906	27,944,893	11,360,557	408,917	3,594,835	
	1907	v6,569,306	13,395,100	380,801	3,441,864	•
	1908	36,175,740	11,325,280	400,007	3,148,585	

No. 13.—Amount of Money Order Transactions in the Colony in each of the Years ended 30th June, 1966, 1907, and 1908.

				A	rnorny of y	Ioner Orbei	18.			
Yпан	lis	Issued in the Colony, Paid in						ie Colony.		
ande 30th J			Payar	ole în			Issue	d in		
		United Kingdom (a)	British Possersions.	Foreign Countries.	All Countries.	United Kingdom (a)	Britisk Possessions,	Foreign Countries.	All Countries	
		£	£	£	£	£	Æ	£	e	
1906	•••	526,119	811,272	32,993	1,370,228	35,087	421,469	4,515	461,020	
1907		413,500	.818,067	38,286	1,285,548	34,418	400,848	6,508	501,274	
1908	•••	395,261	784,822	58,448	1,141,631	32,936	449,725	9,131	491,79	

(a) Including some Blowy Orders gold and issued in a fay British Possessions and Foreign Countries.

No. 14.—Number of Telegraph Offices and Length of Telegraph and Telephone Line Open on 30th June, 1906, 1907, and 1908.

	!	- Жембья ор			Lugo	TH OP	
On 30th June.	Therebarn Oppions.			Taleg	raph,	Tele	phone.
	Postal.	Ballway.	Total,	Lina	Wire	Line (a).	Wire.
Marketine Andrews (Marketine Marketine Marketine Marketine Marketine Marketine Marketine Marketine Marketine M Marketine Marketine Marketine Marketine Marketine Marketine Marketine Marketine Marketine Marketine Marketine M Marketine Mar		-		Miles.	Miles.	Miles.	Milce.
1906	120	ist	371	2,441	9,738	553	16,892
1997	-126	120	264	2,441	10,194	480	28,249
1908	124	342		2,448	10,278	795	28,616

Note.—For further Telegraph perticulars, and Tables Nos, 12 and 12 and vo.

Ì

No. 15.—STATISTICS of the CENTRAL SOUTH AFRICAN RAILWAYS (a) for each of the Years ended . 31st December, 1906, 1907, and 1908.

[Extracted from the Annual Reports of the General Manager of the Central South African Railways.]

			YEA	RS ENDED Sist Deci	ember.
Railways,			1906.	1907.	1908.
LENGTH OF LINE OWNED AND BY THE CENTRAL SOUTH AFRIC, WAYS ADMINISTRATION AND O TRAFFIC AT END OF YEAR	AN RAIL-	Miles	1,811	2,204	2,364
Average length of Line open for 'end of Year	j	` "	1,689	2,049	2,882
Number of Passengers carried (lo	j	100.	7,312,847	7,433,491	7,642,846
Tonnage of Goods carried (loc through)	al and	Tons of 2,000 lbs.	4,660,289	4,686,888	4,827,961
I m	••• •••	No. €	7,002,020 22,049,5 4 5	6,572,389 23,817,959	6,493,355 25,282,541
Parcels		£ ,	1,157,244 102,034 92,060 3,151,188 279,523 4,782,049	1,134,629 87,051 92,962 2,792,341 187,161 4,294,144	1,105,122 87,849 120,957 2,809,766 94,603
Earnings per train mile			18s. 7·9d.	13s. 0·8d.	12s, 11·9d,
Working Expenses: Maintenance: Permanent Way Works and Tele	,	£	100 111	N77 000	200 011
	 Rrabus	~ ,	428,414 164,147	377,209 196,911	399,215 192,029
a , a ,		,,	75,619	65,519	78,373
Goods Stock Running Expenses :		12	129,705	121,454	100,626
Locomotives		,,	494,671	376,173	367,991
		2)	27,311	24,031	18,176
	••	"	640,965 134,104	632,627 127,855	618,153 131,101
Contributions to fund for renew	als (i.e. 1	"	•	1 '	1 ' 1
depreciation)	` }	"	(b) 680,710	356,280	426,733
Special Expenditure for improvement charged to working		,,	485	1,940	189
)	,,	102,632	89,877	87,610
TOTAL WORKING EXPENSES .		,	2,878,713	(a) 2,489,545	(e) 2,420,540
Expenses per train mile			8s. 2·7d.	7s, 5·1d.	7s. 5·5d.
Locomotives		No.	490	488	482
A 1 7 W 1 01 1 17 1 1 1 1 1		"	449	491	522
Goods and Live Stock Vehicles .	•• •••	"	7,404	7,428	7,564

(a) In addition to the system forming the Central South African Railways, there were also the following lines open for traffic in either the Orange River Colony or the Transvaal in 1906, 1907, and 1908:—

Dellacon	Leng	th of Line open for	Trafile,
Railways,	1906.	1907.	1908.
Private lines worked by the Central South African Railways Administration	Miles, * (c) 172	Miles, (c) (d) 23	Miles. (c) 23
Government lines connecting the Natul System; Owned by the Central South African Railways Administration, but worked by the Natal Government (Van Responser Bubble Natal)	88 ['] .	88	88
Government (Van Reenen to Bothlehem) Owned and worked by the Natal Government (Bethlehem to Kroonstad)	àv	80	80
Total	(c) 349	(c) 200	(c) 200

⁽⁵⁾ Including £149,825, in respect of the half-year ended 31st December, 1905.
(6) Excluding 37 miles—the length of the Pankop light railiony (3 ft. gauge) which was opened on June 21st, 1906,
(d) The private line from Kierksdorp to Fourteen Streams (14 miles in length) was acquired by the Administration on 0th April, 1907.
(c) Revisedatotals (as given in the Report for 1909)—details of which are not available.

[Extracted from the "Annual Reports of the Government Mining Engineer."]

					GOLD.	
GOLD MINES,				1906.	1907.	1908.
				Yea	rs ended 30th	June.
AVERAGE NUMBER OF STAMPS AT WORK				6,742	7,782	8,202
ORE MILLED (EXCLUDING DRY CRUSHING)		Tons of	2,000 Lbs.	12,546,138	15,335,943	17,293,981
ORE CRUSHED BY DRY CRUSHING	•••	1,	1)	53,101	32,059	35,841
PRODUCTION OF FINE GOLD: Quantity produced: From Mills			Fine Ozs.	3,273,101 1,869,556 42,567 13,018 853 840 5,199,935	4,024,758 2,202,758 32,234 9,044 1,446 1,409 6,271,698	4,314,905 2,350,316 27,875 15,800 2,220 2,321 6,711,437
From Mills "Chemical Treatment			£ "" "" "" "" "" "" "" "" "" "" "" "" ""	13,903,248 7,941,393 180,815 55,293 8,619 3,569	17,096,088 9,356,788 137,133 38,412 6,141 5,983	18,328,551 9,988,504 118,406 58,620 9,429 9,858
TOTAL VALUE OF PRODUCTION		•••	3)	22,087,937	26,640,490	28,509,888

Note .- For the number of persons employed in gold mining, see Table No. 18 on the next page.

No. 17.—QUANTITY and VALUE of various MINERALS (other than GOLD) PRODUCED in each of the Years ended 30th June, 1906, 1907, and 1908.

[Extracted from the "Annual Reports of the Government Mining Engineer."]

	19	106.	19	07.	19	08.
Minerals.			Years endo	l 30th Juno.		
	Quantity.	Value.	Quantity.	Value.	Quantity.	Valuo.
Asbestos Tims of 2,000 lbs.	_	£	88	£ 3,655	880	£ 11,502
Coal: Sold Tons of 2,000 lbs. Mined "	2,761,136 3,712,889	837,176 Not stated.	2,912,083 3,969,884	796,361 Not stated.	2,892,214 4,006,388	778,659 Not stated.
Diamonds: Mines Carats Alluvial	742,600 15,806	983,509 84,720	1,522,403 32,933	2,157,539 45,973	2,165,762 18,728	1,867,277 22,274
Total Diamonds "	758,406	968,229	1,545,886	2,293,511	2,184,490	1,879,551
Silver Ozs.	574,186	70,704	690,732	92,874	857,364	90,175
Copper Ore Ibns of 2,000 lbs.	226	11,011	784	36,708	1,183	32,400
Tín Ore, ,,	40	4,474	625	27,184	1,460	81,677
Lead ore (Galena) ,, ,,	238	2,704	1,400	18,584	2,254	21,761
Magnesite ,, ,,	258	506	1,040	4,106	282	900
Zine " "	_	-		-	627	5,837

Note,-For the number of persons employed in coal and diamond mines, see the next Table.

No 18.—Number of Persons Employed in Gold, Coal, and Diamond Mining in June of each of the Years 1906, 1907, and 1908.

[Extracted from the 'Annual Reports of the Government Mining Engineer.']

YEARS.		GOLD MINES.		COAL 1	Mines,	DIAMON	d Mines.
	Whites.	Coloured.	Chinese.	Whites.	Coloured.	Whites.	Coloured.
			Number	Employed 12	n June.		
1906	18,028	91,227	52,352	461	10,076	664	5,837
1907	17,274	112,489	51,517	498	10,387	802	10,227
1908	18,359	148,492	21,460	435	8,772	786	7,692
	A	VERAGE NUM	IBER at work	DURING THE	YEAR ENDI	D 30TH JUN	Е
1905-6 Below ground Above and below ground.	7,461	58,222	34,253	119	5,607	113	2,26 1
	/ 17,944	88,409	42,356	499	8,817	603	4,5 4 7
Below ground Above and below ground.	7,856	64,210	40,606	129	5,914	184	3,688
	17,379	93,578	48,876	494	9,070	708	6,687
Below ground 1907-8 Above and below ground.	8,014	87,511	26,829	122	5,265	169	5,638
	17,533	120,489	32,290	4 77	7,972	808	7,696

No. 19.—AGRICULTURAL STATISTICS according to the Census taken in April, 1904, and as estimated, for each of the Years ended 30th June, 1907, and 1908 (so far as can be stated).

[Extracted from the 'Annual Reports of the Department of Agriculture, &c.']

	0			1904 (CENSUS).	1	907.	1908 (c).
	Crop	s.		Produce.	Area.	Produce (a).	Produce.
Wheat Barley Oats Maize (Mealies Kaffir Corn Rye Potatoes Turnips and M Cotton Grape Vines	•••	 	 	Lbs. 15,305,794 960,722 3,917,412 265,381,088 102,912,068 60,900 37,064,160 3,226,467 3,148,000 No. 430,383	Morgen. 10,166 875 7,374 349,374 107,088	Lbs. 15,998,091 1,588,128 13,119,570 556,243,174 98,858,740 32,958,694 5,076,682 tated. (b) 1,250	Bushels. 364,977 Not stated. 6,550,000 Not stated. 518,570 Not stated.

No. 20.—Number of the Various Kinds of Live Stock according to the Census of April, 1904, and as estimated in each of the years 1906, 1907, and 1908.

YEARS.	но	ORSES. (a)	HORNED CATTLE.	Ѕнеер.	Pigs.	GOATS.	OSTRICHES.
1904 (Consus) 1906 (Estimated) 1907 " 1908 "		No. 129,325 103,902 104,055 91,454	No. 553,388 444,780 513,468 662,383	No. 846,939 No returns. 2,008,363 3,011,906	No. 160,186 147,479 111,910 167,879	1,169,535	No. stated. 1,502 stated.

⁽a) Including mules and asses.

Note.—A morgen=2-116 acres.

(a) It is stated in the Agricultural Report for 1906-7 that the majority of the crops in a few of the districts were damaged by locusts in 1907.

(b) Approximate figures, being the produce of 12 morgen only.

(c) Further crop particulars than those given for 1908, which were specially furnished by the Transvall Government, cannot be given, but it is stated in the Agricultural Report for 1907-3 that all crops suffered severely from drought during the season, whilst the mealie crop also suffered from insect pests.

No. 21.—Average Market Prices of various Articles of Produce at Johannesburg, in each of the Years ended 30th June, 1905, 1906 and 1907.

[Extracted from the 'Annual Reports of the Department of Agriculture.']

		Average	Market Pric	CES AT JOHA	NNESBURG.	
Articles.	190	1-5.	190	5-6.	190	6-7.
	Maximum.	Minimum.	Maximum.	Minimum.	Maximum.	Minimum.
Wheat per 200 Lbs.	£ s. d. 1 7 6	£ s. d. 1 2 0	£ s. d. 1 10 6	£ s. d. 0 18 9	£ s. d. 1 5 0	£ s. d. 0 6 0
Oats (Colonial) per 150 Lbs.	0 15 6	0 10 6	0 17 6	0 13 0	0 16 6	0 12 6
Mealies per 200 Lbs.	0 15 0	0 8 3	0 15 6	080	0 15 6	0 8 9
Boermeal (good) ,,	1 9 6	1 1 0	186	1 5 0	1 15 0	100
Milk per Gallon	0 4 6	0 2 0	0 3 0	0 1 6	0 3 0	0 1 6
Eggs (new laid) per Dozen	0 4 6	0 1 6	0 2 6	0 1 6	0 3 0	0 1 6
Beans (green) per lut	0 3 0	0 1 6	0 2 9	0 1 6	0 3 0	0 1 3
Salt per 200 Lbs.	0 7 0	0 6 3	0 6 9	0 5 9	0 7 9	0 5 6
Potatoes (best) per 160 Lbs.	1 10 0	0 10 0	2 3 0	0 7 0	0 19 0	086
Onions (Colonial) per 125 Lbs.	1 19 0	0 9 0	150	0 4 9	0 19 0	080
Tobacco, leaf per Lb.	0 0 9	0 0 2	0 0 9	0 0 6	008	0 0 5
" rolls per Roll	0 2 0	0 0 3	0 2 6	0 0 3	016	0 0 3
" cut <i>per Lh</i> .	0 2 6	006	0 0 10	0 0 2	0 0 8	0 0 3

Note.—Later particulars as to the market prices of agricultural produce are not available. For retail prices of various articles of use or consumption, see Table No. 23 on the next page.

No. 22.—AVERAGE MARKET PRICES of LIVE STOCK at JOHANNESBURG, in each of the Years ended 30th June. 1905, 1906 and 1907.

[Extracted from the 'Annual Reports of the Department of Agriculture.']

								Av	ERA	GE I	IARK	ET	Pric	ES A	тЈ	она	NNE	SBU	RG.			
Kin	D OF	Livi	e Stoc	к.			190	4-5.		1			190	5-6.					19	06-7.		
					Max	cim	um.	Mir	im	um.	Max	im	um.	Mir	im	um.	Ma	xiu	um.	Mi		um
Oxen : Slaughter . Trek			p	er 100 lbs. Each	£ 2	0	d. 0 0		#. 15 0	d. 0 0		3. 10 0	d. 0 0	£ 2 10	s. 0 0	d. 0 0		2 7		1	12	. d.
~ :	···		···	"	35 14		0	25 10			35 18	0	0	25 12	0	0	40			25 11		0 0
Horses (a)	•••	•••	•••	,,	30	0	0	15	0	O			2	šl.					:	231.		
Mules	•••	•••		,,	27	10	0	12	0	0	35	0	0	12	0	0	30) (0	14	0	0
Sheep	•••	•••		17	1	10	0	1	0	0	1	5	0	0	18	0		1 8	0	0	16	6
Goats (Afrik	ande	r)	•••	"	1	2	0	1	1	U	1	0	0		_		:	1 0	0	0	15	(
Pigs (full gr	own)	•••	•••	,,	4	0	0	2	0	0	5	0	0	2	0	0		5 (0	1	10) (
	•••	•••		"	0	4	0	0	1	6	0	6	6	0	1	0	(9	G	0	1	. (
Ducks	•••		•••	11	0	6	0	0	3	0	Ú	8	9	0	1	9	(9	9	0	2	: {
Geese	•••	•••	•••	,,	0	9	6	0	8	6	0	8	9	0	4	9	() 5	6	0	4	:
TT	•••	•••	•••	12 12	1 0	2 12	6	0	10 5		1 0	5 11	0		10 4		} () 17	6	0	4	•

Note.—Later particulars as to market prices of live stock are not available.

(a) It is stated that good hacks and carriage horses are considerably dearer than the prices given above for "useful animals."

No. 23.—Average Retail Prices of Various Articles of Use or Consumption at Johannesburg during the Year 1909.

[Extracted from the Transvaal 'Handbook,' issued by the Emigrants' Information Office, London, in July, 1909.]

	Δ	RTICL	re		AVERAGE RETAIL PRICES AT JOHANNESBURG.
	Α.				1909,
Bacon Beef Bread Bread Butter Candles Cheese Coffee Flour Jams (Colonial) Mutton Oatmeal Paraflin oil Pork Potatoes Rice Sugar Tea	 			 per lb. per 2lb. loaf per lb. per 100 lbs. per it. per 2 lbs. per 10 bs. per 10 lbs. per 10 lbs. per 2 lbs. per 10 lbs. per 10 gall.case per lb. """""	s. d. 1s. to 1s. 9d. 8d. to 10d. 0 6 1s. 3d. to 2s. 0 9 1s. 3d to 2s. 6d. 2 6 1s. 9d. to 2s. 6d. 0 4 9d. to 1s. 9d. to 10d. 3 0 15 0 1 0 2d. 4d. to 5d. 4d to 9d. 2s. 6d.

No. 24.—Average Rates of Wages for various Descriptions of Labour in Johannesburg and Pretoria (except where otherwise stated) in each of the Years 1908 and 1909.

[Extracted from the Transvaal 'Handbooks,' issued by the Emigrants' Information Office, London, in July, 1908 and 1909.]

					Average Ran	res of Wages.
	OCCUPA'	rions,	ke.		1908.	1909.
Domestic Servants (w				per month	£ s. d. 3 0 0 (and upwards)	£ s, d. · 3 0 0 (and upwards)
Dressmakers and Mill		n cnarg	е)	• ,,	£20 to £25	£20 to £25
Shop Assistants	•••	•••	•••	. ,,	20 0 0	20 0 0
Typists	•••	•••	•••	• ,,	20 0 0	20 0 0
Trades (without food):					
Blacksmiths	•••	•••	•••	. per weck	6 0 0	6 0 0
Bookbinders	•••	•••			5 15 0	5 10 0
Bricklayers	•••	•••			1 0 0	100
Carpenters	•••	•••		. ,	1 0 0	1 0 0
Coachbuilders	•••	•••			5 10 0	5 10 0
Engineers	•••	•••	•••		6 0 0	6 0 0
Masons	•••	***	•••	<i>"</i> ,	1 2 0	1 2 0
Painters	•••	•••			. 0 16 8	0 18 8
Plumbers	•••	***			1 0 0	1 0 0
Printers:	•••	•••	•••	• "	1 0 0	1 0 0
Compositors				man anaali	£5 10, to £2 15;	£5 10+ +0 00 15-
Machinemind	minders 5 15 0 5 15 0 4 10 0 4 10 0 ers: Underground {about 10} 0 17 10 0 17 10 Surface hauling (hours) 1 0 2 1 0 2 0 19 10 0 19 10 0 19 10 0 19 10 11 7 0 19 2 1 11 7					
A 111	:18		•••	• "		
Mines:	•••	***	•••	• 11	4 10 0	4 10 0
		0.13.5		7:00		
Gold (Witwatersrai	ia goia .	nerga):				
Engine urivers : C	naergro	ouna	1			
		ızuling	••• (hours)		
	•••	•••	•••	. "		
	•••	•••	•••	• " 1		0 19 10
	•••	•••	•••	• "	0 19 2	0 19 2
Machinemen:	•••	•••	•••	• "	, <u></u>	0 19 2
		***		. "	, <u></u>	• • •
Machinemen : Stoping		•••		. "	1 11 7	• • •
Machinemen : Stoping Developing		***		. "	1 11 7	1 11 7
Machinemen: Stoping Developing Hand-men:		:::		• "	1 11 7 1 15 10	1 11 7 1 15 10
Machinemen: Stoping Developing Hand-men: Stoping	•••			• "	1 11 7 1 15 10 1 1 10	1 11 7 1 15 10 1 1 10
Machinemen: Stoping Developing Hand-men: Stoping Developing	•••	•••		· " · " · "	1 11 7 1 15 10 1 1 10 1 6 8	1 11 7 1 15 10 1 1 10 1 6 8
Machinemen: Stoping Developing Hand-men: Stoping Developing Shift bosses				· " · " · " · " · " · " · " · "	1 11 7 1 15 10 1 1 10 1 6 8 1 4 8	1 11 7 1 15 10 1 1 10 1 6 8 1 4 8
Machinemen: Stoping Developing Hand-men: Stoping Developing Developing Shift bosses Pumpmen	•••			· '' · '' · '' · '' · '' · '' · '' · ''	1 11 7 1 15 10 1 1 10 1 6 8 1 4 8 0 19 2	1 11 7 1 15 10 1 1 10 1 6 8 1 4 8 0 19 2
Machinemen: Stoping Developing Hand-men: Stoping Developing Shift bosses Pumpmen Banksmen and On	 	•••		· "" · "" · "" · "" · "" · "" · ""	1 11 7 10 1 10 1 6 8 1 4 8 0 19 2 0 15 9	1 11 7 1 15 10 1 1 10 1 6 8 1 4 8 0 19 2 0 15 9
Machinemen: Stoping Developing Hand-men: Stoping Developing Shift bosses Pumpmen Banksmen and On Shovellers and Tr	 setters	•••		·	1 11 7 1 15 10 1 1 10 1 6 8 1 4 8 0 19 2	1 11 7 1 15 10 1 1 10 1 6 8 1 4 8 0 19 2
Machinemen: Stoping Developing Hand-men: Stoping Developing Shift bosses Pumpmen Banksmen and On Shovellers and Tr Diamond (near Pre	 setters animers storia) :	•••		· 11 · 11 · 11 · 11 · 11 · 11 · 11 · 11	1 11 7 1 15 10 1 1 10 1 6 8 1 4 8 0 19 2 0 15 9 0 15 6	1 11 7 1 15 10 1 1 10 1 6 8 1 4 8 0 19 2 0 15 9 0 15 6
Machinemen: Stoping Developing Hand-men: Stoping Developing Shift bosses Pumpmen Banksmen and On Shovellers and Tr Diamond (near Pre	setters ammers storia):			· 11 · 11 · 11 · 11 · 11 · 11 · 11 · 11	1 11 7 1 15 10 1 1 10 1 1 6 8 1 4 8 0 19 2 0 15 9 0 15 6	1 11 7 1 15 10 1 1 10 1 6 8 1 4 8 0 19 2 0 15 9 0 15 6
Machinemen: Stoping Developing Hand-men: Stoping Developing Shift bosses Pumpmen Banksmen and On Shovellers and Tr Diamond (near Pre Shift bosses Hand-men (st	 setters animers storia) :			· 11 · 12 · 13 · 14 · 15 · 17 · 17 · 18 · 19 · 19 · 19 · 19 · 19 · 19 · 19 · 19	1 11 7 1 15 10 1 1 10 1 6 8 1 4 8 0 19 2 0 15 9 0 15 6	1 11 7 1 15 10 1 1 10 1 6 8 1 4 8 0 19 2 0 15 9 0 15 6
Machinemen: Stoping Developing Hand-men: Stoping Developing Shift bosses Pumpmen Banksmen and On Shovellers and Tr Diamond (near Pre Shift bosses Hand-men (s' Coal (mainly near	 setters animers storia) :			· 11 · 12 · 13 · 14 · 15 · 17 · 17 · 18 · 19 · 19 · 19 · 19 · 19 · 19 · 19 · 19	1 11 7 1 15 10 1 1 10 1 6 8 1 4 8 0 19 2 0 15 9 0 15 6 1 4 4 0 18 4	1 11 7 1 15 10 1 1 10 1 6 8 1 4 8 0 19 2 0 15 9 0 15 6 1 4 4 0 18 4
Machinemen: Stoping Developing Hand-men: Stoping Developing Shift bosses Pumpmen Banksmen and On Shovellers and Tr Diamond (near Pre Shift bosses Hand-men (st	setters animers storia): coning)			· 11 · 12 · 12 · 13 · 14 · 15 · 17 · 17 · 18 · 19 · 19 · 19 · 19 · 19 · 19 · 19 · 19	1 11 7 1 15 10 1 1 10 1 1 6 8 1 4 8 0 19 2 0 15 9 0 15 6	1 11 7 1 15 10 1 1 10 1 6 8 1 4 8 0 19 2 0 15 9 0 15 6

Note.—It is stated in the 'Handbook' that the usual working hours are 48 per week.

(a) Rates for white employees.

.:..

SWAZILAND.

[Note.—Provision was made in an Order-in-Council issued in June, 1903, for the administration of Swaziland by the Governor of the Transvaal. On the grant of responsible Government to the Transvaal, the administrative control of Swaziland was transferred by a Proclamation (No. 4 of 1907) issued in March, 1907, under an Order-in-Council, dated December 1st, 1906, from the Governor of the Transvaal to the High Commissioner for South Africa.]

No. 1.—AREA, and POPULATION of each SEX, according to the CENSUS of April 7th, 1904, and as estimated on 31st December, 1907.

				1	OPULATION	i.		
AREA.	YEARS.	Wh	iite.	Colo	ured.	То	tal.	
		Males.	Females.	Males.	Females.	Males.	Females.	TOTAL.
Sq. Miles			1		1		!	
6,536	1904 (Census) 1907 (Estimated)	582 S	308	36,889	000	37,471	48.020 ,890	\$5,491 90,890

Note.-Later population figures are not available.

No. 2.—Number of Persons Convicted before Inferior and Superior Courts during the Year ended 31st March, 1909.

[Extracted from the Supplement to the Statistical Register of the Cape of Good Hope, 1908.]

		ENT MAGISTRAT		. Su	PERIOR COURT	s.
	Europeans or Whites.	Other Nationalities.	TOTAL.	Europeans or Whites.	Other Nationalities.	TOTAL.
Persons Convicted :						
For Offences against the Person	4	148	152	_	4	4
", ", Property	6	90	96	_	1	1
" Other Offences	18	2,968	2,986	_	_	-
TOTAL	28	3,206	3,234	_	5	5

No. 3.—TOTAL AMOUNT of PUBLIC REVENUE and EXPENDITURE in each of the undermentioned

_	Nine months ended 31st March. (a).	Years ended	31st March.
	1906-7.	1907-S.	1908-9.
REVENUE (b)	£ 44,922	£ 39,529	£ 46,484
EXPENDITURE (c)	74,845	57,568	91,127

(a) The end of the financial year was changed from June to March in 1906.
(b) Exclusive of loans raised.
(c) Including "special" expenditure, amounting to 52,511l. in 1906-7, 18,094l. in 1907-8, and 49,874l. in 1908-9.

0

No. 4.—TOTAL AMOUNT of the VARIOUS BRANCHES of the PUBLIC REVENUE and EXPENDITURE during the year ended 31st March, 1909.

BRANCHES OF	Revende.			Амоинт.	BRANCHES OF EXPENDIT	JRE.	AMOUNT.
Post and Telegraphs Licences				£ 5,706 1,260 1,555 28,437 519 1,859 392 2,227 3,349 328 852	Establishments Transport Allowances to Native Chiefs Administration of Justice Police Education Medical Souther Sou		# 8,745 786 1,074 2,467 1,154 1,252 1,824 384 3,670 713 1,619 1,034 1,034 4,183 42,115 1,519
Тотац		•••	···	46,484	TOTAL	• •••	91,127
Loan from Basuteland (a)	•••	•••		45,000			

⁽a) A loan of 40,000*l*. was obtained in order to meet the compensation awarded by the Concessions Commission for the expropriation of the monopolies of Swaziland Corporation, Ltd., and a further loan of 5,000*l*, was borrowed to meet the extraordinary expenditure incurred in the delimitation of native areas, &c., under the Partition Proclamation of 1907.

No. 5.—Amount of Public Debt Outstanding on 31st March, 1907, 1908, and 1909, and the RATE of Interest payable thereon.

1907 4°/ _o 20,000 1908 4°/ _o 35,000 1909 not stated. 80,000	YEARS :	ended	31sr	MAR	эн.	RATE OF INTEREST.	AMOUNT OF PUBLIC DEBT OUTSTANDING.		
	1						20,000		
			•		- 1				

TRADE.—The Returns for 1908 were compiled by the South African Customs Statistical Bureau for British South Africa as a whole, viâ various routes, as well as for the Several States.

For details, see under "British South Africa," p. 324 et seq.

No. 6.—QUANTITY and VALUE of GOLD and TIN ORE PRODUCED in each of the undermentioned Years.

[Extracted from the "Report of the Transvaal Mining Engineer for 1905-6," and from the "Cape Statistical Registers for 1907 and 1908."

Years.	Gor	īD.	TIN ORE,		
I EARS,	Quantity.	Value.	Quantity.	Value.	
1906 (year ended 30th June)	Fine ozs. 2,491	£ 10,582	Imperial tons.	£	
-1907 (,, ,, 31st December)	565	2,197	409	40,864	
1908 (,, ,, 31st March	6,749	28,669	. 526	42,005	

555

TERRITORY ADMINISTERED BY THE BRITISH SOUTH AFRICA COMPANY.

[The Company was incorporated by Charter granted on October 29th, 1889.]

RHODESIA.

[Compiled from information supplied by the British South Africa Company.]

No. 1.—ESTIMATED AREA and APPROXIMATE POPULATION OF RHODESIA in each of the Years 1901, 1904, and 1908.

	_		APPROXIMATE POPULATION.								
	AREA (according to the latest Returns),	YEARS.	European.			Colonial Natives and Asiatics.			Native.	Total.	
			Males.	Females.	TOTAL.	Males.	Females.	TOTAL.			
Southern Rhodesia : Mashonaland Matabeleland	Sq. Miles.	,,,,	3,030 5,080	991 1,931	4.021 7,011	851 2,482	165 1,323	1,016 3,805	327,900 159,312	332,937 170,128	
TOTAL—Southern } Rhodesia }	148,575	1901 {	8,110	2,922	11,032 (a)	3,333	1,488	4,821 (a)	487,212	503,065	
7° 17		1904(b) 1908		<u> </u>	12,623 Cannot	_ be state 	d. !	1,944	591,250 682,500	605,817 697,600	
North-Eastern Rhodesia	109,000 {	1904 1908	_	-	250	Canno	t be state	d.	316,000	346,250 406,625	
North-Western Rhodesia } (Barotseland) }	182,000 {	1904 1908	_	_	600	Canno	be state	d. —	400.000	400,600 500,650	
Total (approximate)	439,575 {	1904 1908			13,473	Cannot	be stated	1,944	1,337,250	1,352,667 1,604,875	

(a) According to an informal census taken on 31st May, 1901.
 (b) According to the census taken on 17th April, 1904.

No. 2.—NUMBER of GOVERNMENT-AIDED SCHOOLS, and of SCHOLARS on the ROLLS, &c., in SCHOOLS (other than native) in SOUTHERN RHODESIA in each of the Years ended 31st March, 1907, 1908, and 1909.

	,								
	YEARS ENDED S1st MARCH.		NUMBER OF SCHOOLS AIDED BY GOVERNMENT,		NUMBER OF SCHOLARS ON THE ROLLS.	GOVERNMENT GRANTS,			
1907 1908 1909					***	 18 30 35	57 not stated. {	801 841 1,013	£ 5,372 7,914 11,173

Note.—There were 50 native schools receiving grants in 1908, with 4,319 scholars on the rolls; of this number 2,594 scholars made the number of attendances sufficient to earn the grant.

There were also 8 schools in which 192 girls qualified for the special grant for efficiency in domestic work in 1908.

House of Commons Parliamentary Papers Online. Copyright (c) 2006 ProQuest Information and Learning Company. All rights reserved. No. 3.—Number of Persons Convicted before Inferior and Superior Courts in Southern RHODESIA during the Year 1908.

. [Extracted from the Supplement to the Statistical Register of the Cape of Good Hope, 1908].

		ENT MAGISTRAT NFERIOR COURT		Superior Courts.			
	Europeans or Whites.		TOTAL.	Europeans or Whites.	Other Nationalities.	TOTAL.	
Persons Convicted: For Offences against the Person, Property, the Person and Property, Good Order, Other Offences	Not dist	inguished.	803 768 65 1,416 9,520	4 5 1 4	82 31 3 3 1	\$6 36 3 4 5	
Тотаь		_	12,572	14	120	134	

No. 4.—TOTAL AMOUNT of PUBLIC REVENUE and EXPENDITURE in each of the Years ended 31st March, 1907, 1908, and 1909.

			REVENUE.		Expenditube.		
	_	1907.	1908.	1909 (a).	1907.	1908.	1909 (b).
				Years ended	31st March.		
Southern Rhodesia North-Eastern Rhodesia North-Western Rhodesia		£ 544,937 26,534 62,374	£ 554,029 22,682 59,157	£ 5€4,399 22,446 64,195	£ 501,474 60,928 89,265	£ 543,597 46,095 92,147	£ 508,915 49,208 86,644

Note.—The particulars are exclusive of Head Office Revenue and Expenditure of the British South Africa Company.

(a) Exclusive of the sum of £79,418, received from mines, land, &c. in 'Rhodesia,' the receipts from such sources being included with those given for 'Southern Rhodesia' in Years prior to 1908-9. For details see note to Table No. 5 on the next page.

(b) Exclusive of certain departmental expenses, bad debts, &c., chargeable to 'Rhodesia' in the Finance Accounts, amounting to £103,694 in 1906-7, £39,300 in 1907-8 and £49,341 in 1908-9.

No. 5.—Amount of the various Branches of Public Revenue and Expenditure during the Year ended 31st March, 1909.

BRANCHES OF REVENUE.	AMOUNT.	Branches of Expenditure.	AMOUNT.
	Southern	RHODESIA.	
Customs Duty	£ 194,015 199,321 71,387 10,834 868 8,379 6,546 60,668 6,343 6,038	The Administrator, Legislative and Executive Councils and other Civil Expenses } Commandant-General, Police and Defence Customs Postal, Telegraphs, and Mails Hospital, Health, and District Surgeons Education Public Works Agriculture and Veterinary Printing and Stationery Grants, Pensions, and Miscellaneous	£ 159,729 171,902 10,706 46,096 24,086 14,918 22,985 26,766 8,264 23,463
Total Bevenue, Southern Rhoi	DESIA 564,899	TOTAL EXPENDITURE, SOUTHERN RHODESIA	508,915

RHODESIA.

No. 5.—Amount of the various Branches of Public Renenue and Expenditure during the Year ended 31st March, 1909—continued.

BRANCHES OF REVENUE.	AMOUNT.	BRANCHES OF EXPENDITURE.	
N	ORTH-EASTE	RN RHODESIA.	
Customs Duty Native Tax Stamps and Licences Postal Survey Fees and Charges Undicial Fines and Fees Pension and Widows' Guarantee Funds Income from Property of the Company :— Land Rents Profit on Cotton and Cattle Accounts Interest and Miscellaneous Miscellaneous	£ 1,366 14,079 2,467 610 675 416 577 236 395 456 1,169	The Administrator, Treasurer, Secretary, High Court, Lands and Mines Native Affairs and District Courts Sleeping Sickness Defence and Police Postal Medical Public Works Printing and Stationery Agriculture and Veterinary Pension and Widows' Fund Decrease in Stock and Depreciation of Movable Assets Miscellaneous	£ 9.811 17,180 2,308 10,784 2,098 2,075 1,870 1,004 480 221 879
TOTAL REVENUE, NORTH - EASTERN RHODESIA	22,446	TOTAL EXPENDITURE, NORTH-EASTERN RHODESIA ,	49,208
Customs Duty	£ 12,651 41,506 4,192 2,708 593 243 1,572 730	The Administrator. Treasurer, Secretary, High Court, Lands and Mines Defence and Police Percentage of Taxes paid to King Lewanika and Barotse Trust Fund	£ 11,346 17,831 4,751 28,625 2,098 1,141 5,243 4,417 1,742 865 3,074 1,100
TOTAL REVENUE, NORTH - WESTERN RHODESIA }	64,195	Total Expenditure, North-Western) Rhodesia (86,644

Note.—The above figures are exclusive of the Revenue and Expenditure of the Head Office of the British South Africa Company in London and also of expenditure on account of loans, &c., payable in London.

In addition to the items shown in the above Table, the following sums were also brought to account for "Rhodesia" in the Finance Accounts for 1908-9:—

Receipts.	Expenditure.			
Mines	Mining Engineer's Department . 5.73 Estates Office 15.281 Tobacco Warehouses			
Total 79.418	Total 40,341			

TRADE.—The Returns for 1908 were compiled by the South African Customs Statistical Bureau for British South Africa as a whole, viâ various routes, as well as for the several States.

For details, see under "British South Africa," p. 324 et seq.

No. 6.—Statistics relating to the Post Office Savings Bank in Southern Rhodesia in each of the Years 1906, 1907, and 1908.

	Number							
YEARS,	OF DE- POSITORS AT END OF YEAR.	Deposited (including interest).	Withdrawn,	Standing to Credit of Depositors at end of Year. (including interest).				
1906	1,176	£ 43,391	£ 32,078	£ 38,614				
1907	1,503	48,872	37,524	44,962				
1908	1,911	60,088	51,662	53,389				

318 RHODESIA.

No. 7.—POSTAL STATISTICS of SOUTHERN RHODESIA for each of the Years 1906, 1907, and 1908.

Number				RESPONDENC			Rev	VENUE.	Expenditure.	
YEARS.		of Post Offices.	Letters and Cards.	Newspapers, Book Packets, and Circulars.	Parcels. Telegran		Post Office.	Telegraphs.	Post Office.	Telegraphs.
1906 (a)	;	73	3,876,522	1,434,602	30,108	574.873	£ 24,391	£ 28,021	£ 22,487	£ 21,755
1907		70	4,039,012	1,657,095	36,959	575,300	24,968	27,723	23,094	23,827
1908	1	76	1,740,060	1,699,152	38,402	635,068	27,802	30,085	22,993	24,409

(a) For the 12 months ended 31st March, 1907.

No. 8.—Amount of Money Order Transactions in Southern Rhodesia in each of the Years ended 31st March, 1905, 1906, and 1907.

					AMOUNT OF MONEY ORDERS.										
						Issued in	S. Rhodesia.		PAID.						
YEARS ENDED 31ST MARCH			CH.		Payable in										
			United Kingdom. and other places oversea.	Total.	In Southern Rhodesia.										
1905					£ 57,113	£ 26,055	£ 21,961	£ 105,129	£						
1906		•••	•••		53,851	20,220	26,935	101,006	35,143						
1907					54,740	5	5,740	110,480	39,184						

Note.—There were 23 Money Order Offices in operation at the end of 1908. Further details are not available.

No. 9.—LENGTH of the TELEGRAPH and TELEPHONE LINES in operation on 31st March of each of the Years 1907, 1908, and 1909.

	Lines.	LENGTH	of Line on 31st	MARCH.
		1907.	1908.	1909.
	Telegraphs (a)	 Miles. 4,264	Miles. 4,300	Miles, 4,462
•	Telephones	 (b) 254	(b) 254	187

Note.—For further particulars regarding Telegraphs, see Table No. 6 on the previous page.

(a) Part of the telegraph lines are in British Bechuanaland and in the Bechuanaland Protectorate, but are under the administration of S. Rhodesia.

(b) For police and private lines.

No. 10.—RAILWAY STATISTICS for each of the Years ended 30th September 1906, 1907, and 1908.

YE	ARS EI SEPT	NDED ;		LENGTH OF LINE OPEN AT THE END OF THE YEAR.	Revenue.	Working Expenditure.	NET EARNINGS.
					RHODESIA RAIL	WAYS, LIMITED.	
1906 1907 1908			···	 Miles. 1,302 1,392 1,392	. £ 544,033 492,153 525,779	£ 344,062 319,724 299,650	£ 199,971 172,429 226,129
					MASHONALAND RAIL	LWAY COMPANY, (a)	
1906 1907 1908	•••			 751 751 751	285,070 249,896 260,686	161,848 176,054 150,550	128,222 • 78,842 • 110,186

(a) Inclusive of the Beira and Beira-Junction Railways (Umtali to Beira) which are worked by the Mashonaland Railway Company.

フラン フライ

AGRICULTURE—Complete statistics are not available. It is stated in the Report of the Directors of the British South Africa Co. for 1908-9, that, in Southern Rhodesia, the acreage of crops under cultivation has largely increased during the year. It is further stated that there is every prospect of a considerable increase in the production of tobacco. Increased attention is also being given to the cultivation of citrous fruits.

In Northern Rhodesia, it is pointed out, that the completion of the northern extensions of the railway has made it possible for the development of the cotton industry, where the soil and climate are believed to be peculiarly suitable for the production of Egyptian and American upland cotton. Upwards of 300 bales were shipped during the year. Rubber is grown, but its collection and export is, at present, prohibited.

No. 11.—Number of various Kinds of Live Stock owned by the Native Population in Rhodesia in each of the Years 1906, 1907, and 1908 (so far as can be stated).

[Extracted from the Annual Reports of the Directors of the British South Africa Co.]

		YEARS			LIVE STOCK OF	VNED BY THE NATIO	E POPULATION.
EN	DED	3187	Marci	1.	Horned Cattle.	SHEEP.	GOATS.
						Southern Rhodesia	
1906 1907 1908					No. 164,000 180,000 204,000	No. 167,000 190,000 202,535	No. 507,000 562,000 593,860
					Non	TH-WESTERN RHODE	SIA.
1907					106.600	14,000	_
1908						Not available.	•
					Nor	TH-EASTERN RHODE	SIA.
1906 1907 1908		·	 		(a) 13,891 (a) 17,691 (a) 18,912	Not av.	ailable.

(a) Including cattle owned by Europeans.

No. 12.—QUANTITY and VALUE of VARIOUS MINERALS PRODUCED in SOUTHERN RHODESIA in each of the Years ended 31st December, 1906, 1907, and 1908.

MINERALS.	1906.	1907.	1908,
Gold { Ozs.	551,895	612,052	606,962
, t	1,985,100	2,178,886	2,526,006
Silver 1 Ozs.	110,575	147,324	283,424
, £	14,253	20,199	29,426
Copper \(\begin{cases} Tons of \ 2,240 lbs. \end{cases}	44	72	85
· · · · · · · · · · · · · · · ·	3,509	6,756	5,351
Chrome Iron Ore \ \ \frac{Tons of}{2,240 lbs.}	3,257	7,158	11,927
£ ,	10,375	20,467	37,024
Lead \{\frac{Tons of}{2,240 lbs.}	582	675	951
Conl:	10,075	13,745	13,035
Raised (a) $\begin{cases} Tons \ of \\ 2.240 \ lbs. \end{cases}$	92,681	102,744	146.530
Sold \ \ \frac{Tons of}{2,240 lbs.}	-	68,385	105,817
(£	56,143	55,759	61,907
Diamonds	7,805 (b)	20,193	3,053

Note.—In North-Eastern Rhodesia, 1,073 ozs. of gold, valued at 4,506L, were produced in 1907-8.

(a) The value of coal raised is not stated in the Rhodesian Mineral Returns.

(b) For the twelve months ended 31st March of the year following that stated.

320 RHODESIA.

No. 13.—AVERAGE PRICES of VARIOUS ARTICLES of USE or CONSUMPTION at SALISBURY (SOUTHERN RHODESIA) in each of the Years 1908 and 1909.

[Extracted from the "Circular (No. 3)" for Southern Rhodesia issued by the "Emigrants Information Office," London, on January 1st, 1909 and 1910.]

]	Princi	PAL A	R'TICLF	es.		AVERAGE PRICES AT SALITBURY.
							1908-9.
Bacon						Per lb.	9d, to 1s, 3d,
Beef		•••	•••	•••	•••	,,	9d. to 1s.
Bread .	•••	•••	•••			Per 2 lb. louf	3°5d.
Butter (fresh		•••				Per lb.	1s. 3d. to 2s. 9d.
Cheese		•••	•••		•••	,,	1s. 3d. to 1s. 6d.
Coffee		•••	•••	•••	•••	,,	1s. 6d. to 2s. 6d.
Eggs		•••	•••		•••	Per dozen	2s. to 6s.
Flour	• • • •	•••	•••	•••	•••	Per 100 lbs.	20s. 6d. to 32s. 6d
Milk	•••	•••	•••	•••	•••	Per quart	3d. to 9d.
Mutton	•••	•••	•••	•••	•••	Per lb.	9d. to 1s. 6d.
Oil (paraffin)		•••	•••	•••	•••	Per gall.	2s. to 6s.
Pork	•••	•••	•••	•••	•••	Per lb.	6d. to 1s. 3d.
Potatoes	•••	•••	•••	•••	•••	,,	2d. to 4d.
Sugar	•••	•••	•••	•••	•••	"	3d. to 8d.
Tea	•••	•••	•••	•••	•••	,,	2s. 3d. to 3s.
Tobacco (Col-	mial)	•••	•••	•••	٠	!	2s. to 4s. 6d.

No. 14.—APPROXIMATE RATES of WAGES paid to EUROPEANS for VARIOUS DESCRIPTIONS of LABOUR in SOUTHERN RHODESIA in each of the Years 1908 and 1909.

[Extracted from the Circular (No. 3) for Southern Rhodesia issued by the "Emigrants Information Office," London, on January 1st, 1909 and 1910.]

Description	ons of I	Laboui	₹.		APPROXIMATE RATES OF WAGES PAID TO EUROPEANS IN SOUTHERN RHODESIA.					
					1908.	1909.				
Domestic servants (a):										
Male	•••	•••		Per month	81.	81.				
Female	· ·	•••	•••	,,	3l. to 5l.	3l, to 5l.				
Clerks	•••	•••	•••	,,	From 15 <i>l</i> .	From 151.				
Trades:						ł				
Blacksmiths and Fitters		•••	•••	Per day	22s. 6d. to 25s.	22s. 6d. to 25s.				
Bricklayers and Masons	•••	•••	•••	,,	20s. to 35s.	20s. to 30s.				
Carpenters and Joiners	•••	•••	•••	,,	20s. to 30s.	20s. to 25s.				
Miners	•••	•••	•••	,,	25s.	25*.				
Painters	•••	•••	•••	,,	17s. 6d. to 25s.	17s. 6d. to 25s.				
Plumbers		•••	•••	.,,	15s. to 25s.	15*. to 25*.				
Printers	•••	•••	***	Per weck	110s.	110s.				
Rivetters	• • • • • • • • • • • • • • • • • • • •	•••	•••	Per day	258.	25s.				
Shoemakers	•••	•••	•••	,,	20s. to 25s.	20x. to 25x.				
Tailors	•••		•••	,,	20». to 25»	20s. to 25s.				

(a) With board and lodging.

-41

BRITISH SOUTH AFRICA.

[The Shipping and Trade Returns are compiled by the South African Customs Statistical Bureau at Cape Town for the various South African Colonies, &c., and also for British South Africa as a whole, distinguishing the various routes.]

No. 1.—NUMBER and TONNAGE of BRITISH and FOREIGN VESSELS ENTERED and CLEARED in the FOREIGN TRADE (exclusive of Inter-State Shipping), in each of the Years 1906, 1907, and 1908.

					F	REIGN T	ŔADE.							
			ENTI	ERED.			CLEARED.							
YEARS.	Bri	TISH.	Foreign.		То	TAL.	Вилтіви.		Foreign.		TOTAL.			
	Vessels.	Tons.	Vessels.	Tons.	Vessels.	Tons.	Vessels.	Tons.	Vessels.	Tons.	Vessels.	Tons.		
1906	1,016	3,992,085	379	831,759	1,395	4,823,844	999	4,028,538	377	803,055	1,376	4,831,593		
1907	1,012	3,081,287	362	726,221	1,374	3,807,508	984	2,967,804	339	660,150	1,323	3,627,954		
1908	951	2.937,306	314	683,592	1,265	3,620,898	902	2,803,799	289	637,020	1,191	3,440,819		

Note.—The gross tonnage of steam vessels entered and cleared at ports in the Cape of Good Hope was given in 1906, and not net tonnage, as in later years. In all other cases net tonnage was given for all years.

No. 2.—NUMBER and TONNIGE of BRITISH and FOREIGN VESSELS ENTERED and CLEARED, in the COASTING TRADE in each of the Years 1906, 1907, and 1908.

	1				ec	ASTING	TRADE.							
	-	. •	ENT	ered.	•	1 40	CLEARED.							
Years.	BRI	тіѕн.	For	EIGN.	TOTAL.		British.		Foreign.		TOTAL.			
	Vessels.	Tons.	Vessels.	Tons.	Vossels.	Tons.	Vessels.	Tons.	Vessels.	Tons.	Vessels.	Tons.		
1906	1,772	7,654,433	269	956.281	2,041	8,610.714	1,310	7,595,119	272	979,693	2,082	8,574.81		
1907	1,879	5,008,574	362	757,610	2,241	5,767,184	1,925	5,106,364	390	830,411	2,315	5,986,76		
1908	1,830	4,754,469	830	820,828	2,160	5,275,245	1,885	1,398,405	340	840,959	2,225	5,745,86		

No. 3.—Number and Tonnage of Sailing and Steam Vessels of each Nation Entered and Cleared in the Foreign Trade (excluding Inter-State Shipping) during the Year 1908.

		•		•		FOREIG:	TRAD	Е.				
NATIONALITY		a silica.	EN	TERED.					CLEA	RED.		
of Vessels.	SAI	LING.	STEAM.		Тотат		Sailing.		STEAM.		TOTAL.	
•	Vessels.	Net Tons.	Vessels.	Net Tons.	Vessols.	Net Tons.	Vessels.	Net Tons.	Vessels.	Net Tons.	Vessels.	Net Tons.
British: United Kingdom Colonial Russian Swedish Norwegian Danish German Dutch Belgian French Portuguese Spanish Ltalian Austro-Hungarian Japanese American	21 2 12 12 48 1 5 - - 2	25,980 384 15,866 65,000 607 7,489 	928 	2,911,042 - 4,488 55,856 22,460 10,771 374,447 3,772 4,977. 18,663 80,860 2,655 - 9,063 7,646	949 2 14 26 68 6 140 1 17 28 1 2 3	1,409	20 3 11 41 1 2 - 2; - - - - - - - - - - - - -	24,787 852 14,414 46,778 607 2,903 2,074 2,907 — 3,328 — 3,136	878 1 1 22 16 8 132 1 14 28 1 	2,778,614 46 2,244 47,767 22,172 6,111 387,583 3,772 2,903 18,007 2,655 	122 222 57 4 134 1 2 16 28 1 2 3 3 2	2,803,401 908 16,658 47,707 68,950 6,718 860,491 3,772 4,977 20,998 80,860 2,655 3,928 9,063 7,647 3,136
TOTAL	98	114 198	1,167	3,706,700	1,265	3,620,898	88	101,375	1,103	3,339,444	1,191	3,440,811

16189

No. 4.—Number and Tonnage of British and Foreign Sailing and Steam Vessels Entered and Cleared in the Coasting Trade during the Year 1908.

							COASTING	G TRAD	E.				
NATIONALITY	,			ENT	ERED.			CLEARED.					
OF VESSELS,		SAII	ANG.	Syr	EAM.	То	TAL.	Sailing.		STEAM.		TOTAL.	
		Vessels.	Net Tons.	Vessels.	Net Tons.	Vessels.	Net Tons.	Vessels.	Net Tons.	Vessels.	Net Tons.	Vessels.	Net Tons.
British		11	7,381	1,819	4,747,075	1,830	4,754,459	12	8,285	1,873	4,890,120	1,885	4,898.40
Foreign		6	5,683	324	815,143	330	820,826	6	5,843	334	841,116	340	846,95
TOTAL		17	13,067	2,143	5,562,218	2,160	5,575,285	18	14,128	2,207	5,731,236	2,225	5,745,36

No. 5.—Number and Tonnage of British and Foreign Vessels Entered and Cleared, with Cargoes and in Ballast, from and to each Country, in the Foreign Trade (excluding Inter-State Shipping), during the Year 1908.

					F	OREIGN	TRADE.					
Countries		WITH C	ARGOES.			In Ba	LLAST.		With (CARGOES A	ND IN B.	ALLAST.
PROM WHICH ENTERED,	Bri	тіѕн.	For	EIGN.	Brit	eish.	Fort	EIGN.	Bri	тівн.	For	EIGN.
	Vessels.	Net Tons.	Vessels.	Net Tons.	Vessels.	Net Tons.	Vessels.	Net Tons.	Vessels.	Net Tons.	Vessels.	Net Tons.
t .						ENTI	ERED.					
United Kingdom	432	1,515,281	20	30,901	7	15,224	4	1,658	439	1,530,505	24	32,559
British Possessions: Tristan d'Aounha Walfish Bay Zanzibar British East Africa Crozet Islands Mauritius Scychelles India Ceylon Straits Sottlementa Hong Kong Western Australia South Victoria New South Wales Dominion of Canada	28 1 45 4 4 10 52 61 9 4 18	167 		1,060 1,417 1,457 1,520 3,826 5,850 34,578 1,846 2,293	1 2 1 3 	33 2,899 2,869 6,282 	1	383	1 1 2 1 31 1 45 4 4 10 52 61 9 4 18	167 83 2,899 2,869 92,390 1,654 86,997 7,045 11,273 29,248 220,560 189,204 28,898 11,287 47,851	1 2 1 1 1 1 1 2 2 1 1 1 1 1 1 1 1 1 1 1	1,060 1,800 1,457 1,520 3,923 5,350 34,578 1,646
Foreign Countries : Russia Sweden Norway Germany German South-West	_ _ 	32,927	1 18 15 47 23	958 35,540 28,664 147,097 43,318	 1		= = =			35,828	1 18 18 47 23	956 35,546 28,749 147,095 48,318
Africa. Dutch Possessions Belgium Madagascar Portugal	_1 	3,928 — — —	3 28 12 2	3,907 78,194 8,541 6,275	1111		= 1	3,005	= 1	3,923 — —	3 28 13 2	3,90 78,19 11,54 - 6,27
Portuguese Possessions: Delagoa Bay Other Italy United States Ohili Brazil Ärgentine Republic Islands in the Pacific Whale Fisheries	89 24 1 104 3 - 5 2	241,588 41,070 2,140 292,616 3,907 ————————————————————————————————————	47 13 — 17 4 3 10 2 2	134,691 38,199 44,398 6,141 5,897 11,722 5,412 679	9 7 1 1 1 1 2	17,689 15,146 	3 2 - - - - - 1	4,018 200 — — — — — — 365	98 31 1 105 3 5 2 2	259,277 56,216 2,140 295,959 3,907 	50 15 17 4 2 10 2 3	198,700 93,890 44,398 6,141 5,897 11,722 5,412 1,044
Totals of British and of Foreign	917	2,871,240	299	673,878	34	66,066	15	9,714	951	2,937,306	314	683,59
$ \begin{array}{c} \textbf{ToTAL} \ \end{array} \left\{ \begin{array}{c} \textbf{Vessols} \\ \textbf{Tons} \end{array} \right. $			1,216 5,118		**************************************	71	49 5,780				1,265 0,898	



No. 5.—NUMBER and TONNAGE of BRITISH and FOREIGN VESSELS ENTERED and CLEARED, with CARGOES and in BALLAST, from and to EACH COUNTRY, in the FOREIGN TRADE (excluding Inter-State Shipping), during the Year 1908—continued.

	008-00	FOREIGN TRADE.									************						
Countries		WITH C	ARGOES.		1	In Ba	LLAST.		With	CARGOES A	and in I	BALLAST,					
TO WHICH CLEARED.	Br	ITISH.	For	REIGN.	BRI	itish.	For	EIGN.	British,		Foreign.						
	Vessels	Net Tons.	Vessels	Net Tons.	Vessels	Net Tons.	Vessels.	Net Tons.	Vessels.	Net Tons.	Vessels	Net Tons.					
						CLEA	RED.		·								
United Kingdom	256	986,013	1	3.026	5	8,760	1	1,853	261	994,773	2	4,879					
British Possessions: Crozet Islands	_	_	_	_			1	1,060		į							
Tristan d'Acunha	1	167	_	_	_	_		1,000	-,	167	1	1,060					
Zanzibar	4	10,431	l –	_		_	_			10,431	_						
British East Africa	_	_	1	997		-	_	_	_		1	997					
Mauritius	6	15,387	2	3,461	2	2,757	_	-	8	18,144	2	3,461					
Seychelles	_		-	-	ī	46	1	1,166	1	46	1	1,166					
India	29	56,290	1	743	7	17,747	1	1.152	36	74,037	2	1,895					
Ceylon	11	22,193	-	-	10	21,719	-	-	21	43,912	 -	-					
Straits Settlements	11	29,650	3	7.468	_	-	1	167	11	29,650	4	7,635					
Labuan	1	2,346	_	-		-	_	-	1	2,346	-	-					
Hong Kong Western Australia	3 27	8,279	-	00.000			- _.		3	8,279	_	-					
0	35	143,126	30 2	86,233	6	11,145	6	8,864	33	154,271	36	95,097					
77	26	132,405 93,563	26 26	4,189	8	14,296	13	17,383	43	146,701	15	21,572					
New South Wales	2	6,055	1	71,230 2,887	4	12,901	٠		30	106,469	26	71,230					
Tasmania	24	133,207		2,001	'	11,829	3 1	5,389 1,395	9	17,884	4	8,276					
Dominion of New Zea-	12	56,911			_		1	874	24 12	183,207	1	1,395					
land					_			1		56,911		874					
Dominion of Canada British West Indies		0.507	1	1,846	1	2,872	4	4,104	1	2,872	5	5,950					
British Guiana	i	2,597	_	-	1	2,824	8	7,850	2	5,421	8	7,850					
	. '	2,151		-		-	_		1	2,151	-	-					
Foreign Countries : Norway	_ 1		1	1,060			1	39									
Germany	9	21,816	2	3,552					9	21,816	2 2	1,099 3,552					
German South West	17	27,746 2,803	36	90,220		-	_	-	17	27,746	36	90,220					
Dutch Possessions	21	58,812	-6	18,174	- 6	19.016	-,		1	2,803		10.010					
Belgium	18	47,486	7	18,797		13,016		668	27 18	71,828	7	18,842					
France	4	10,870	'	10,70	_		_	_	4	47,486 10,870		18,797					
French Possessions	6	11,134	7	5,261			3	782	6	11,134	10	6,043					
Portuguese Possessions:	-	13,121	·	.,,		-	Ů	.02	"	11,101		0,01.					
Delagon Bay	194 10	493,454	62	166,655	5	12,409	7	10,233	199	505,868	69	176,888					
Other Canary Islands	16	13,970 44,066	20 1	49,080	4	7,585	1	33	14	21,555	21	49,118					
74-1-1	2	2,929		2,044	_	_			16 2	44,066 2,929	1	2,014					
China	24	70,525	3	8,811	- 5	14,409		_	29 29	2,020 84,034	3	8,811					
Japan	6	18,127	1	3,824			_	_	6	18,127	1	3,824					
Hayti						_	-1	787			1	787					
United States	9	22,247	3	1,732	1	2,870	7	9,030	10	25,117	10	10,762					
Philippine Islands	6	15,084	-		1	878			7	15,962							
Cuba	_	_		_			1	1,058		_	1	1,058					
Chili	-		· - ·	٠ ـــ ا			1	607		_	1	607					
Brazil	-	_	1	. 3,823	8	6,877	-	-	3	6,877	3	3,823					
Uruguay	5	13,206	_	-	1	3,828	-	_ I	6	17,034		ľ – I					
Argentine Republic	17	42,216	1	1,094	6	14,965	ı	2,287	23	57,181	2	3,381					
Guam	-	-	1	1,457	1	2,619	1	1,032	1	2,619	2	2,489					
Islands in the Pacific		- 1	1.	813		-	- 1	- [-		1	813					
Whale Fisheries			. 1	865	2	180	1	865	2	180	2	730					
Totals of British) and of Foreign)	815	3,617,267		558,842	87	186,532	67	78,178	902	2,803,799	289	637,020					
(Vessels	1,087			1,087				154			154			1,191			
TOTAL {	3,176,109				264,710												

16189 L 2

No. 6.—Number and Tonnage of Vessels Entered and Cleared, with Cargoes and in Ballast, at each Port, in the Foreign Trade (excluding Inter-State Shipping) during the Year 1908.

						F	OREIGN	TRÁĎE										
				ENT	ERED.					CLEA	RED.							
Ports.			DARGOES.	In Ba	IN BALLAST.		WITH CARGOES AND IN BALLAST.		WITH CARGOES.		In Ballast.		CARGOES BALLAST,					
		Vessels.	Net Tons.	Vessels.	Net Tons.	Vessels.	Net Tons,	Vessels.	Net Tons.	Vessels.	Net Tons.	Vessels.	Net Tons.					
Cape Colony : Cape Town		467	1,697,834	9	11,228	476	1,709,062	374	1,556,106	29	44,718	403	1,600,824					
East London		29	60,588	1	2,857	30	63,445	17	45,564	34	69,982	51	115,546					
Knysna		1	607	2	287	3	894	_	-	2	1,485	2	1,48					
Mossel Bay		10	25,520	1	331	11	25,851	_~		r	933	1	933					
Port Elizabeth		19	30,527	_	_	19	30,527	31	83,619	10	17,338	41	100,957					
Port Nolloth		52 -	- 82,191	_	_	52	82,191	49	64,509	10	15,623	50	80,13					
Simon's Town		8	18,610	_	_	8	18,610	1	3,796	4	9,550	5	13,346					
Natal : Durban	•••	630	1,629,241	38	61,364	668	1,690,605	574	1,422,515	64	105,081	638	1,527.59					
TOTAL		. 1,216	3,545,118	51	76,067	1,267	3,621,185	1,037	3,176,109	154	264,710	1,191	3,440,81					

Note.—There is a slight discrepancy in the original returns between the Country and Port Tables, as regards the number and tonnage of vessels entered in bullast during the above-mentioned year.

No. 7.—TOTAL VALUE of the IMPORTS (on Private and Government Account) and EXPORTS of MERCHANDISE and of BULLION and SPECIE into and from BRITISH SOUTH AFRICA, as a whole (excluding INTER-STATE TRADE), in each of the Years 1906, 1907, and 1908.

· · · · · · · · · · · · · · · · · · ·				(exclud	IMPORTS ling Inter-State	Trade).	(exclud	EXPORTS ing Inter-State	Trade).			
	YEARS	. !		Merchandise.	Bullion and Specie. (a)	ŢOTAL.	Merchandise.	Bullion and Specie.	TOTAL. (b)			
1906				£ 31,619,240	£ 730,831	£ 32,350,071	£ 17,398,132	£ 26,516,475	£ 43,914,607			
1907	•••	 ,	··· .	27,459,736	829,720	28,289,456	18,700,041	29,692,337	48,392,378			
1908	; •••	•••	:	25,239,121	963,734	26,202,855	13,584,942	32,291,772	45,876,714			

(a) Exclusive of copper specie.
(b) Exclusive of merchandise exported Overland to German South-West Africa, except removals in bond.

No. 8.—TOTAL VALUE of the IMPORTS and EXPORTS (including BULLION and SPECIE, but excluding INTER-STATE TRADE), into and from BRITISH SOUTH AFRICA, via various ROUTES, in each of the Years 1906, 1907, and 1908.

	Routes.		IMPOR	State Trade).	Exp (excluding Inte	orts r-State Trade).
· ·			1906. 1907	1908.	1906. 19	07. 1908.
•	Viâ Cape of Good Hope		£ 18,134,641 15,599	655 13,767,158	40,497,904 44,5	£ £ 36,729 42,140,459
	" Natal"	* *** ****	8,924,976 7,737			93,875 8,159,523 96,889 280,079
7 , 5	Beira:		4,691,675 4,258 574,487 670	,606, 4,616,398° ,505: 758,747	1 A W. 11 A	96,839 280,079 53,320 265,156
7.1 7.1	" Feira and Overland (a	* * 1		.931 26,13 0	937	1,615 31,497 92,378 45,876,714
ua tar	.)	1.01.00 100		,45626,202,855 previous Table.	48,914,607	Futh total in and
	63 454	. –			etantin	rear land

4.6

BRITISH SOUTH AFRICA.

NO. 9.—TOTAL VALUE of IMPORTS and EXPORTS (including INTER-STATE TRADE) into and from the various STATES of BRITISH SOUTH AFRICA in each of the Years 1906, 1907, and 1908.

States.			s by Sea and ug Inter-State			EXPORTS BY SEA AND LAND (including Inter-State Trade).				
	ũ	1906.	1907.	1908.	19 0 6.	1907.	1308.			
Cape of Good Hope		£ (a) 47,129,882	£ (a) 49,276,224	£ (a) 49,639,917	£ 49,769,614	£ 53,222,146	£ 50,519,099			
Natal		(a) 11,128,984	(a) 10,262,042	(a) 9,325,225	10,577,947	10,049,132	9,622,474			
Basutoland		243,153	210,599	240,130	194,155	270,452	208,522			
Orange River Colony	•••	3,860,503	3,672,591	2,945,860	3,334,518	3,751,049	3,558,373			
Bechuanaland Protector	rate	118,322	105,716	90,838	60,376	67,381	64,538			
Transvaal		17,699,234	15,760,987	16,196,692	27,206,453	31,268,276	33,323,590			
Swaziland		38,189	42,405	39,866	· _	(b) 43,585	56,074			
Southern Rhodesia		1,340,687	1,487,844	1,818,372	2,107,286	2,474,236	2,735,685			
North-Western Rhodesi	a	187,565	114,987	120,029	109,326	95,500	118,326			

Note.—The figures in the above Table show the actual trade, viû various routes, of each State, including trade with other South African Colonies, &c. The import figures for the Coast Colonies (Cape of Good Hope and Natal) include the value of goods in transit for the interior.

For the trade of British South Africa, excluding Inter-State trade, viû various routes, see the preceding Table.

(a) Inclusive of the value of diamonds and raw gold in transit from the interior for export from the State, viz.:-

STATES.							1908.	1908. 1907.			
Cape of	Good	Норе					£ 26,843,270	£ 31,251,175	£ 33,508,655		
Natal	••	••	••	••	••	••	1,150,233	1,200,596	194,566		

(b) For the six months ended 31st December, 1907.

No. 10.—TOTAL VALUE of PRIVATE and GOVERNMENT IMPORTS (including BULLION and SPECIE but excluding INTER-STATE TRADE) into BRITISH SOUTH AFRICA, via various ROUTES, distinguishing the principal COUNTRIES of ORIGIN, during the year 1908.

			TOTAL IMPO	RTS (excluding	g Inter-State	Trade), viâ	
COUNTRIES OF ORIGIN.		Cape of Good Hope.	Natal.	Delagoa Bay.	Beira.	Feira and Overland.	All Routes.
United Kingdom		£ 8,218,652	£ 3,894,896	£ 1,861,352	£ 456,408	£ 1,398	£ 14,432,706
British Possessions : North-Eastern Rhodesin		_	_		5,699	15,111	20,810
Mauritius		242,226	26,433	18,571	411	-	287,641
British India		212,344	401,216	162,455	30,890	_	806,905
Straits Settlements		5,272	2,489	2,321	248	_	10,330
Ceylon	•••	69,145	54,649	18,628	1.614	_	144,036
Ĥong Kong	•••	6,119	951	_	_		7,070
Commonwealth of Australia	•••	1,028,012	761,867	248,094	6,172	2	2,044,147
Dominion of New Zealand	•••	28,211	82,258	953	21	_	111,449
Dominion of Canada	•••	219,529	114,605	81,159	10,556	_	425,849
West Indies	•••	2,205	4,777	901:	42	_	7,927
Other British Possessions (a).		2,505	18,741	2,909	388		24,54
Total British Possessions		1,815,568	1,467,986	535,991	ō6,041	15,118	3,890,699
Total-British-Empire	•••	10,034;220	5;862,882	- 2,397;343	512;449-	16;511	18,323,40

(a) Further details cannot be given.

No. 10.—Total Value of Private and Government Imports (including Bullion and Specie but excluding Inter-State Trade) into British South Africa, viâ various Routes, distinguishing the principal Countries of Origin, during the year 1908.—continued.

Q		_				TOTAL IMP	ORTS (excludi	ing Inter-State	Trade), viâ	
Countrie	8 OF	ORIG	IN.		Cape of Good Hope.	Natal.	Delagoa Bay.	Beira.	Feira and Overland.	All Routes.
Foreign Countries Russia	3 : 	•••			£ 15,231	£ 13,672	£ 1,014	£ 275	£	£ 30,192
Sweden					166,496	122,530	75,936	11,092	5	376,059
Norway	•••	•••	•••		47,781	24,377	32,294	1,698	_	106,150
Denmark			•••		11,122	6,920	1,371	364	7	19,78
Germany			•••	•••	774,624	395,097	885,005	85,715	115	2,140,55
German East	Africa				81	375		_	3,340	3,79
German South	-West	Afric	a		26,228	-	-	45	_	26,27
Holland	•••		•••	•••	232,691	87,821	41,708	7,536	_	369,75
Dùtch East Inc	lies			•••	37,475	14,966	50,131	582	_	103,15
Belgium		•••	•••	•••	145,118	70,812	55,563	16,647	_	288,14
France					222,638	137,395	27,569	9,978	8	397,58
Portugal	•••	•••			15,608	9,845	7,178	1,854	9	34,49
Madeira		•••	•••		4,200	761	143	113	_	5,21
Portuguese Ea	st A fr	ica			266	5,540	531,510	25,610	125	568,05
Portuguese We	st Af	rica			92	28	787	_	_	90
Spain			•••		15,648	10,320	4,668	4,653	_	35,28
Canary Islands	3		•••		1,172	498		_	_	1,67
Switzerland	•••	•••	•••		69,034	15,384	3,328	1,181	_	88,92
Italy	•••	•••	•••	•••	83,831	34,080	22,792	3,082	36	143,82
Austria-Hungs	rv	•••			69,398	24,556	23.767	2,938	14	120,67
Greece	•••	•••	•••		7,081	4,948	2,955	648	_	15,63
Turkey					21,448	7,070	2,928	396		31,84
Egypt	•••				2,507	2,477	685	566		6,23
Persia	•••				2,107	2,447	138	6	_	4,69
Siam	•••				14,201	6,734	2,924	58		i i
China	•••		•••		9,650	21,913	2,324	e 88	_	23,91
Japan			•••		19,198	18,011	1	549	_	81,91
United States	•••	•••	•••		1,149,083	451,433	1,149 352,834		10	38,90
Cuba	•••	•••	•••		12,938	•	801	67,819	10	2,021,17
Philippine Isla	···	•••	•••		· 1	8,563 626		350		22,65
Chili	uus	•••	•••		3,161		31	7	_	3,82
·-	•••	•••	•••		125,564	18,944	47,715	2	_	192,22
	•••	•••	•••		268,061	33,195	36,147	418	••••	387,82
Uruguay		•••	•••		2,798	6,164	2,494	446		11,89
Argentine Rep		····	۰۰۰		148,882	97,865	302	1,011		248,060
Other Foreign				•••	7,530	16,173	2,926	571	5,950	33,150
Total Fore	ign Uc	ountri	es		3,732,938	1,671,540	2,219,055	246,298	9,619	7,879,450
Total: On Priva	ate Ac	count	· .		13,440,138	6,765,458	4,425,532	728,592	18,460	25,378,180
On Gove	rnme	nt Ac	count		327,020	268,964	190,866	30,155	7,670	824,67
	ma.	T	MPORT		13,767,158	7,034,422	4,616,398	758,747	26,130	26,202,855

(a) Further details cannot be given.

327) 4

No. 11.—TOTAL VALUE of EXPORTS (including Bullion and Specie, but excluding Inter-State Trade) from British South Africa, vià various Routes, distinguishing the Exports of Domestic and other Produce—to each Country—during the Year 1908.

			Exports	(excluding l	nter-State Tr	ade), viâ	
COUNTRIES OF DESTINAT	ion.	Cape of Good Hope.	Natal.	Delagoa Bay.	Beira.	Feira and Overland.	All Routes.
			Domestic P	RODUCE (i.e.,	Produce of S	outh Africa).	
United Kingdom		£ 40,208,216	£ . 1,663,794	£ 180,590	£ 258,533	£	£ 42,311,133
British Possessions :		24					24
St. Helena		229	- 5	_	_	_	234
Tristan d'Acunha		38	_			_	38
North-Eastern Rhodesia		7	_	_		9	16
Zanzibar		_	511	_	_	-	511
British East Africa		1,250	1,862	2,530		-	5,642
Nyasıland Protectorate		-	67	3	_	-	70
Mauritius		23,451	15,416	_	_	_	38,867
Aden	••• •••	356			_	_	356
British India Straits Settlements		16,890	63,483	8	_	_	80,381
0.1.	•••	266	16,014 14,676	_	_	_	16,014 14,942
Hong Kong			14,676			_	14,942
Commonwealth of Australia		104,672	25,348	_	3		130,023
Dominion of New Zealand		2,437	6	_		_	2,448
Dominion of Canada			1,086	347	_		1,433
TOTAL BRITISI: POSSESS	ions	149,620	18,486	2,888	3	9	291,006
				<u>-</u>		9	
TOTAL BRITISH EMPIRE	•••	40,357,836	1,802,280	183,478	258,536		42,602,139
Foreign Countries :							
Russia		_	7,259				7,259
Sweden		_	18	-	_		18
Denmark		_	10	-	_	_	10
Germany	•••	757,767	398,453	4,117	382	_	1,160,719
German South-West Africa		(a) 80,895	1,155	-	-		82,050
" East Africa	••• •••	30	1,185	38		_	1,258
Holland Dutch East Indies	•••	48,576 55	7,379	776	2	_	56,731 3,430
Belgium		283,163	3,375 99,833	_	_	_	332,996
Congo Free State		17	-		_	389	400
France		16,987	12,428	_	_	_	29,415
Réunion			1,885	_	_	_	1,88
Madagascar		-	5,482	-	-	-	5,482
French West Indies		_	360	-	-	-	360
Portugal		35	_	80	_	-	116
Madeira			3,768		_	_	3,768
Portuguese West Africa		4,278	3,062	79			7,414
" East " Canary Islands	•••	3,118 162	15,678	65,120	431	702	85,039 3,077
Switzerland	•••	102	2,915 7		_	_	3,077
Italy		7,507	4,233	_	_		11,740
Austria-Hungary		-	1,551	10	_	_	1,561
Egypt	•••	16	ō	_			21
Ohina		-	10	-	_	_	10
Japan		-	14	_	-	_	14
United States	••• •••	207,958	363	_	_	_	208,316
Argentine Republic	·		9,323				9,323
Total Foreign Coun	TRIES	1,360,549	579,746	70,220	815	1,091	2,012,421
Ships, Stores		22,029	572,948	_			594,977

(a) See note (a) on p. 329.

L 4

No. 11.—Total Value of Exports (including Bullion and Specie, but excluding Inter-State Trade) from British South Africa, via various Routes, distinguishing the Exports of Domestic and other Produce to Each Country, during the Year 1908—continued.

		Exports (excluding Int	er-State Trad	le), viû.	
Countries of Destination.	Cape of Good Hope.	Natal.	Delagoa Bay.	Beira.	Feira and Overland.	AII Routes,
	Prop	uce of Othi	er Countries	s (i.e., other t	han Soùth Af	rica).
Inited Kingdom	£ 183,132	£. 47,282	£ 2,201	£ 2,763	£	£ 235,37
British Possessions:						
Ascension St. Helena	5 327	_	_	_		32
Tristan d'Acunha	165		_		_	16
North-Eastern Rhodesia	97	4			2,361	2,46
Zanzibar	35	233	-		-	26
British East Africa	509	330	823	· <u> </u>	-	1,66
Nyasaland Protectorate	6	571	8	-	- 1	58
Mauritius	2,936	2,805	14		_	5,75 29
Aden	275	96 900		15		107,75
British India Straits Settlements	10,830 6,662	96,900	20			6,66
Ceylon	- 0,002	322		_	_	32
Hong Kong	_	151	_		-	15
Commonwealth of Australia	3,467	2,338	_		_	5,80
Dominion of New Zealand	125	119		_	-	24
Dominion of Canada	1,059	735	38	_	-	1,83
British West Indies		4				
TOTAL BRITISH POSSESSIONS	26,498	104,516	908	15	2,361	134,29
TOTAL BRITISH EMPIRE	209,630	151,798	3,109	2,778	2,361	369,67
Foreign Countries:						
Russia	- 0.	20	_			36
37	95	266 878	_	_	_	87
Denmark	1	191	2			19
Germany	8,767	1,639	2,443	1,800	_	14,64
German South-West Africa	(b) 78,119			_		73,11
" East Africa	292	147	217	-	-	68
Holland	241	101	1,658		-	2,00
Belgium	3,504	105	13		-	3,62
Congo Free State	641		-		5,913	6,54 1,57
France	568	791 284	211	5		1,5
Portugal	42	201	"	_		-
Portuguese West Africa	10,605	420	4	_	356	11,3
" East "	8,091	22,215	16,190	815	21,766	69,0
Canary Islands	_	20		_		:
İtaly	1,820	2,590	1,861		_	6,27
Austria-Hungary	ō	ō		-	-	
Palestine	-		58	-	_	
Egypt	82	180	_	_		20
China		4 377	386	_		70
Japan	1 _	-011	1		-	l '`
United States	3,176	2,972	3	-	<u> </u>	6,17
TOTAL FOREIGN COUNTRIES	111,049	33,200	28,044	2,620	28,035	197,9
Parcel Post (a)	44,397	5,760	228	407	13	50,79
Ships' Stores	34,969	18,791			, ·	48,76
• • • • • • • • • • • • • • • • • • • •	1	- ",,]) 	<u> </u>
TOTAL PRODUCE OF OTHER (400,045	204,549	26,381	5,805	80,397	667,17

 ⁽a) Inclusive of some articles of South African Produce, the exact value not being ascertainable.
 (b) See note (a) on the next page.

NO. 11.—TOTAL VALUE of EXPORTS (including Bullion and Specie, but excluding Inter-State Trade) from British South Africa, viā various Routes, distinguishing the Exports of Domestic and other Produce to each Country during the Year 1908 continued.

		Exports	excluding	Inter-State Tr	rade) riâ			
COUNTRIES OF DESTINATION.	Cape of Good Hope.	Natal.	Delagoa Bay.	Beira.	Feira and Overland.	All Routes.		
		TOTAL OF DOMESTIC AND OTHER PRODUCE.						
United Kingdom	£ 40,391,348	£ 1,711,076	£ 182,791	£ 261,296	£	# # * * * * * * * * * * * * * * * * * *		
	10,001,010		102,731	201,230		42,546,511		
British Possessions:	29					29		
St. Helena	556	5	_		_	561		
Tristan d'Acunha North-Eastern Rhodesia	203		_	_		203		
Zanzibar	104 35	4 744		_	2,370	2,478 779		
British East Africa	1,759	2,192	3,353	_	_	7,304		
Nyasaland Protectorate	6	638	11	_		655		
Mauritius	26,387	18,221	14	- ,.	_	44,622		
British India	631 27,720	160,383	33	15	I =	650 188,136		
Straits Settlements	6,662	16,014	[_		22,676		
Ceylon	266	14,998	-	_	-	15,264		
Hong Kong	108,139	163 97 690	_	,	_	163		
Commonwealth of Australia Dominion of New Zealand	2,562	27,686 125		_ 3	=	135,828 2,687		
Dominion of Canada	1,059	1,821	385			3,265		
British West Indies		. 4	-	_	_	4		
. Total British Possessions	176,118	243,002	3,796	18	2,370	425,304		
TOTAL BRITISH EMPIRE	40,567,466	1,954,078	186,587	261,314	2,370	42,971,815		
Foreign Countries :								
Russia		7,279	_	_	_	7,279		
Sweden	95	284		_	_	379		
Norway	- ,	873		_	-	873		
Denmark	766,534	201 400,092	6,560	2,182		204 1,175,368		
German South-West Africa	(a) 154,014	1,155		-,102	_	155,169		
East Africa	322	1,332	255		_	1,909		
Holland Dutch East Indies	48,817	7,480	2,434	2	_	58,733		
Belgium	236,667	3,375 99,938	- ₁₃	_	_	3,430 336,618		
Congo Free State	658	_	_	_	6,302	6,960		
France	17,555	13,219	211	5	-	30,990		
Reunion		1,885 5,766	- 2		_	1,885		
French West Indies		360		_	=	5,768 360		
Portugal	77	_	80			157		
Madeira	14.000	3,768		_		3,768		
Portuguese West Africa East Africa	14,878 11,204	3,482 37,888	83 81,310	1,246	356 22,468	18,799 154,116		
Canary Islands	162	2,935			-2,200	3,097		
Switzerland	_	7				7		
Italy	9,827	6,823	1,861	_	_	18,011		
Austria-Hungary Egypt	98	1,556 185	_ 10	=	=	1,571 283		
Palestine	_ "		53	_	l –	53		
Malay States (Foreign)	_	4	_	-	-	4		
China	_	387	386		l -	778		
Japan	211,129	14 3,335	1 3	1 =	=	15 214,467		
Argentine Republic		9,323	– – –	_	-	9,328		
TOTAL FOREIGN COUNTRIES	1,471,598	612,946	93,264	3,435	29,126	2,210,369		
Parcel Post	44,397	5,760	228	407	1	50,793		
Ships' Stores	56,998	586,739	_			643,737		
TOTAL EXPORTS	42,140,459 (a)	3,159,528	280,079	265,156	31,497	45,876,714 (a)		

Note.—The particulars given above have been extracted from returns compiled by the South African Customs Statistical Bureau and represent the Exports of British South Africa, as a whole.

(a) Exclusive of Merchandise Exported Overland from the Cape of Good Hope to German South-West Africa, except Removals in Bond.

No. 12.—Total Value of Merchandise entered for Home Consumption, distinguishing the Value of Merchandise, the Produce or Manufacture of the United Kingdom, Dominion of Canada, Commonwealth of Australia, and Dominion of New Zealand, Accorded Preference, together with the Amount of Rebate Granted under South African Customs Union Tariff, during the Year 1908.

	Value	of MERCHAN the PRODUC	DISE ENTERE E or Manufa	D for Consum	PTION	TOTAL	Total Consumption
Principal Articles.	United Kingdom.	Dominion of Canada.	Common- wealth of Australia.	Dominion of New Zealand.	Total.	AMOUNT REBATED.	IN BRITISH SOUTH AFRICA.
(i.) Accorded Preference.	£	£	£	£	£	£	£
Apparel and Slops	1,384,725 129,107 114,703 1,467,942 343,076	256 377	290 — 1 2,799 183,174	23 — 2 182 65,108	1,385,042 129,107 114,703 1,468,201 346,434 253,376	41,551 7,772 3,186 44,046 10,371 5,270	1,605,629 218,837 136,158 1,847,685 665,239 350,938
Butter	778 130,033 27 469	4,321 41,056 186,093	12,882 553,705 401,827	299	143,214 594,788 587,889	4,919 12,364 14,815	173,674 819,811 666,040
Beef	1 153,959 235,935 218,655 1,007,691	18,141 694 5,137	48,466 58,241 847 2 727 220	- - 11 - 9 60	48,467 58,252 172,947 236,631 224,528 1,007,985	4,780 5,964 5,491 6,877 6,735 30,239	109,876 64,253 183,796 834,325 294,011 1,420,425
machines)	611,489 162,026 667,473 973,112 1,297,278 124,565 67,604 211,930	6,182 13 782 1,298 7,614 20,591	939 2 	- 55 - 1 74 25	618,665 162,041 668,255 (a)1,033,317 (a)1,308,660 145,161 68,276 213,993	18,560 4,861 20,047 30,998 39,258 4,355 2,049 7,096 7,428	985,173 174,690 806,354 1,136,982 1,900,816 215,248 151,443 224,811
Stationery (including Typewriters) Vehicles of all kinds (including Bioycles) Woollen Manufactures	246,637 180,559 512,428	386 6,341 —	1,247 2	303	247,618 188,147 512,733	5,645 15,382	320,679 261,095 579.622
Total	12,358,030	391,336	1,370,718	73,535	14,193,619	430,017	20,515,470
(ii.) Not accorded Preference.	966,722	1,302	217,898	1,404	1,187,326		3,828,317
GRAND TOTAL	13,324,752	392,638	1,588,616	74,939	15,380,945	430,017	24,343,787

LNote.—For particulars respecting the Rebates allowed on articles accorded preferential treatment, see Table No. 15, p. 362.

(a) Sie in original.

No. 13.—QUANTITIES and VALUE of PRINCIPAL ARTICLES (including Bullion and Specie, but excluding Inter-State Trade) Imported on Private Account into British South Africa, via various Routes—distinguishing the Principal Countries of Origin of the Goods—during the Year 1908.

ARTICLES AND COUNTRIES	VIÂ CAPR OF GOOD HOPE,		VIÂ NATAL.		VIÂ DELAGOA BAY.		VIÂ BEIRA.		VIÂ FEIR OVERL	A AND AND.	Тота	L.
of Origin.	Quantities.	Value.	Quantities	Value.	Quantities.	Value.	Quantities.	Value.	Quantities.	Value.	Quantities.	Value
ON PRIVATE ACCOUNT.; Apothecary Ware:	v -	£		. £,		£		£		Ę		£
United Kingdom	-	32,960	- 1	33,677	-	1,664	-	1.509	-	<u></u>	-	69,90
British Possessions		5 45	-	1,258	-	61	-	32	- 1	. T .	; , , -	1,89
Germany	-	4,568	-	5,358	-	384	-	40	-		-	10,35
Franco		1,039		1,019	-	32	-	21	-	_	-	2,14
Greece		866	-	563	_	18	_	152	_	_	-	1,59
United States	-	3,678		1,939	_	42	`	33	-	-	-	5.60
Other Foreign Countries	_	1,323	-	810		286	_	26	-		-	2,44
Total	_	44,979		44,651		2,487		1,903			_	94,02
						=====						





No. 13.—QUANTITIES and VALUE of PRINCIPAL ARTICLES (including BULLION and SPECIE, but excluding INTER-STATE TRADE) IMPORTED on PRIVATE ACCOUNT into BRITISH SOUTH AFRICA, VIÂ VARIOUS ROUTES—distinguishing the PRINCIPAL COUNTRIES of ORIGIN of the Goods—during the Year 190b—continued.

ARTICLES AND COUNTRIES	VIÀ U of Good	APE HOPE.	VIÂ NA	ATAL.	VIÂ DEL BAY	AGOA	Viâ Be	IRA.	VIÂ FEIR. OVERLA	A AND .ND.	Tora	L.
of Origin.	Quantities.	Value.	Quantities.	Value.	Quantities.	Value,	Quantities.	Value.	Quantities.	Value.	Quantities.	Value.
Apparel and Slops: United Kingdom '	_	£ 1,137,798		£ 298,455	_	£ 30,265	_	£ 24,844		£		£ 1,489,380
India	_	1,085	_	4,155	_	286	_	9	_		!	5,535
Other British Possessions	_	36	_	443	_	26	_	12	_			517
Germany	_	31,141	_	11,602	_	3,258	_	605	_	_		48,606
Holland	_	1,878		1,298	_	260	_	205			_	3,641
Belgium	_	588	_	2,040	_	208		21	_	_	_	2,855
France	_ }	5,691		1,936		580		60	l _ '		_	8,267
Italy	_	1,917	_	1,854	_	625	_	1,047	_	l _		5,443
Austria-Hungary	_	1,168	_	2,275	_	1,758	_	30	_			5,231
Switzerland	_	1,242	_	600	_	75	_	41	l _	l _		1,958
China	_	4	_	1,408	_	_	_		l _	۱ _	_	1,412
Japan	_	475		1,122	_	103		93	l _	l _		1,793
United States	_	21,027		6,594	_	340	_	566	_	_	_	28,527
Other Foreign Countries		189	_	49	_	145	_	485	_		_	868
Total		1,204,239		331,831		37,927		28,018		18		1,602,033
Arms and Ammunition: Cartridges (Full): (a) United Kingdom	No.		No.		No.		No.		No.	1	No.	
	6,543,673	19,580	1,699,565	4,299	502,390	1,510	478,933	1,861	_	_	9,224,501 15,000	27,250
Dominion of Canada	15,000	18		_		_	-			Ι	1,150,527	18
Germany	960,567	3,710	122,760	250	51,500	162	15,000	75	700	4	1,225,715	4,201
Other Foreign Countries	578,515	835 24,143	636,700	442	400	4	10,100	23	700		11,615,803	1,304 32,773
Total	8,097,755	24,143	2,459,025	4,991	554,290	1,676	504,033	1,959				32,113
Detonators and Fuse: United Kingdom		9,598	-	49,586	-	4,253	-	4,026	-		_	67,463
Norway	-	1,153	-	-	_	-	-	_	-	-	-	1,153
Germany	-	10,236	-	2,417	-	46,521	-	4,110	-	-	-	63,284
Belgium	-	2,086	-	-	-	-	-	_	-	-	-	2,086
Other Foreign Countries		436		500								936
Total		23,509	_	52,503	-	50,774		8,136				134,922
Guns, Pistols, and Revolvers: United Kingdom		15,768		4,253	_	824		1,279	_	7	_	22,131
British Possessions	_	11	_	16	 	_	_	_	_	_	_	27
Germany	_	4,447	_	605	_	440	_	124	_	} _	-	5,616
United States	_	787	_	551	∥ _	16	-	12	_	_	_	1,346
Other Foreign Countries	_	525	_	522	-	67	_	12	-	_	-	1,126
Total		21,518		5,917		1,347		1,427		7		30,246
Gunpowder (including Pow-												
der contained in cartridges): United Kingdom	Lbs. 36,161	3,851	Lbs. 9,508	1,305	Lbs. 3,238	402	Lbs. 2,544	313	Lbe. 3		Lbs. 51,453	5,871
Dominion of Canada ·	60	6				_		_	_	_	60	6
Foreign Countries		580	1,214	152	158	18	115	15	-	_	6,868	765
Total	41,603	4,437	10,722	1,457	3,396	420	2,659	328	2	_	58,381	6,643
Bacon and Hams: United Kingdom	Lbs. 2,191,485	72,761	Lbs. 1,717,720	56,560	Lbs, 524,104	17,634	Lbs. 184,578	6,350			1,bs. 4,617,887	153,305
Commonwealth of Aus-	2,101,100	12,101	5,728	205		11,001	101,010		l _	_	5,728	205
tralia. Dominion of Canada	306,789	8,997	387,640	11,495	l	_	1,573	35		_	695,801	20,537
Denmark	130,459	3,935	159,417	5,143		_			_		289,876	9,078
United States	34,545	818	39,423	1,082	42	ı	1,003	29	_	_	75,012	1,930
Other Foreign Countries	7,461	266	2,323	85	564	23	200	4	-	_	10,517	377
Total	2,670,739	86,777	2,312,250	74,570	524,710	17,657	187,152	6,418			5.694,851	185,422
Rags (excent of Leather							<u> </u>					
or Paper): United Kingdom	' _ '	21,544	_	5,494	_	1,239	∥ _ ∣	1,440	_	_	-	29,717 ;
Mauritius		13	-	-	_		-	_	-	_	-	13 3
India	-	90,100	-	90,933	-	34,170	- 1	8,612		_	=	223,815 { 1,547 {
United States Other Foreign Countries	_	1,491		23	-	2	_	54 107	=	_	_	213
Total		113,228	 	96,449	I	35,415		10,213				265,305

(a) The value given for "Cartridges (full)" is exclusive of the value of the Gunpowder therein,

No. 13.—QUANTITIES and VALUE of PRINCIPAL ARTICLES (including Bullion and Specie, but excluding Inter-State Trade) Imported on Private Account into British South Africa, via various Routes—distinguishing the Principal Countries of Origin of the Goods—during the Year 1908—continued.

ARTICLES AND COUNTRIES	VIÂ C. OF GOOD	АРЕ НОРЕ.	VIÂ NA	TAL.	VIÂ DEL BAY	AGOA	VIÂ BE	IRA.	VIÂ FRIR OVERL		TOFA	L.
of Origin.	Quantities.	Value.	Quantities.	Value.	Quantities.	Value,	Quantities.	Value.	Quantities.	Value.	Quantities.	Value,
Beer, Ale, and Stout: United Kingdom	Gallons. 73,790	£ 12,025	Gallons. 57,964	£ 11,697	Gallons, 18,022	£ 3,881	Gallons. 14,124	£ 2,933	_	£	Gallons, 183,900	£ 30,538
Germany	56,878	7,255	7,582	1,287	4,477	788	8,034	1,235	-	_	76,971	10,565
Other Foreign Countries	1,108	128	11	2	128	16	1,666	217	-	_	2,913	363
Total	131,776	19,408	65,557	12,986	22,627	4,085	23,821	4,385			243,784	41,464
Bicycles, Tricycles, and parts thereof: United Kingdom	_	70,428	_	35,922		751	_	2,780	_	- ===	-	109,881
British Possessions	_	11	_	11	_	_ !	_	_	_		l – i	22
Germany	_	3,954	_	1,636	! _ !	287	_	61	_	_	_	5,933
Other Foreign Countries	_	1,640	_	357	i	36	_	64	_	_		2,097
Total		76,033		37,926		1,074		2,905				117,938
			=					2- 				
Motor Bicycles and parts thereof:		2200		2 400		150		1.57				0.000
United Kingdom	-	3,102	_	3,422	-	162	-	147	_	_		6,823
Germany		553	_	1,920	<u> </u>	335	_	_	_	_	-	2,808
Other Foreign Countries		523		628								1,150
Total	_	4,177	_	5,970	-	487		147		_		10,781
Biscuits: United Kingdom	Lbs. 1,197,406	27,649	<i>Lbs.</i> 654,861	14,198	Lbs. 333,090	7,794	Lbs. 74,179	2,310	_	_	Lbs. 2,259,536	51,951
British Possessions	3,333	35	2,139	53	48	1	-	-	-	-	5,520	89
Foreign Countries	19,020	505	2,337	122	7,467	217	2,265	63			31,089	907
Totai	1,219,759	28,189	659,337	14,373	340,605	8,012	76,144	2,373		_	2,200,145	52,947
Books, Printed: United Kingdom	_	136,474	-	30,275		18,236	_	553	_	_	_	191,538
British Possessions	-	967	_	476	-	62	-	-	-	-	-	1,505
Germany	-	4,248	_	700	_	488	_	19	∥	_	-	5,455
Holland		4,233	_	1,490	l _	116	_	4		_	l _	5,843
United States	_	3,048		917	_	75		8	_	l _	l _	4,048
Other Foreign Countries	_	301	_	571		n	_	_ "	I _	_	_	883
Total		149,271		40,429	╢──_	18,988	 	581	 -		 	209,272
		=======================================				10,000	ļ					***********
Brushware: United Kingdom	_	18,477	-	7,985	-	2,493	_	900	∥ _	_	_	29,855
British Possessions	_	296	_ :	433	_	_	_	8	_	_		787
Gormany,	_	2,518	_	1,206	_	425	_	101	_	_		4,250
France		996		156	_	2	_	50	_	_		1,204
United States		3,323	_	1,487	1 _	327	l _	145		_	l _	5,282
Other Foreign Countries	_	1,042		1,247	1 _	236	_	42		_		2,507
Total		26,652	<u> </u>	12,514	<u> </u>	3,483		1,246	<u> </u>		 	43,595
Butter and Butter Sub- stitutes:						1,100		1,510	-		1	43,000
Butter: United Kingdom	I,bs. 56,877	2,743	I.bs. 14,027	743	Lbs. 760	24	I.bs. 1,653	95	I.bs	_'	Lbs. 73,917	3,004
Commonwealth of Aus-	1,934,743	03,309	1,613,215	83,981	1,608	87	554	36	_	_	3,550,118	177,113
tralia. Dominion of New Zealand	493,096	24,837	1,462,565	76,109	-	-	_	_	_		1,965,661	101,036
Dominion of Canada	99,637	5,273	14,007	689	_	_	_	_	_	_	118,604	5,983
Russia	77,024	3,718	113,636	5,762	_	_	_	_	_		190,680	9,480
Holland	80,214	1,770	19,229	1,130	40,429	2,903	40,807	2,805		_	138,679	8,617
France	141,038	7,921	326,968	18,672		-,000	20,007	=,000	1	_	468,004	26,5937
Argentine Republic	463,374	24,224	447,420	23,168	_] _	19,230	200	-	-	ſ	1 : :
Othor Foreign Countries	17,125	1,017	8,471	401	367		11	960	-		930,024	48,361
(0-4-)	3,313,176	164,820	-	·		17	866	46	100	7	26,929	1,518
10141	0,010,110	103,020	4,010,538	210,805	40,162	3,031	63,110	3,951	100	7	7,445,098	582,6146
Ghee: British East Africa	Lbs.	-	Lhs. 320	13	I.bs.] _	1,bs.		-	_	Lbs. 320	18;
India	78,114	2,614	568,011	20,008	173,167	6,395	10,313	518	-	-	829,000	30,525
Foreign Countries	833	15	20	1	-	_	-		-	_	- 853	46,
Total	78,947	2,689	568,351	20,082	173,167	8,895	10,313	518	1		830,778	30,58
i	-	(=====				-		-		-	.	

No. 13.—QUANTITIES and VALUE of PRINCIPAL ARTICLES (including Bullion and Specie, but excluding Inter-State Trade) Imported on Private Account into British South Africa, via various Routes—distinguishing the Principal Countries of Origin of the Goods—during the Year 1908—continued.

ARTICLES AND COUNTRIES	OF GOOD	APE HOPE.	VIÂ NA	ATAL.	VIÂ DE	LAGOA Y.	VIÂ BI	BIRA.	VIÂ FEIR OVERL	A AND	Tota	AL.
of Origin,	Quantities.	Value.	Quantities.	Value.	Quantities.	Value.	Quantities.	Value.	Quantities.	Value.	Quantities.	Value.
Butter and Butter Sub- stitutes-cont.:												
Margarine and other Sub- stitutes: United Kingdom	Lbs. 190,747	£ 3,600	Lbs. 130,305	£ 2,444	Lbs. 56,452	£ 1,124	Lbs. 1,082	£ 18	_	£	<i>Lbs.</i> 378,586	£ 7,186
British Possessions	-	-	94	3	-		-	-	-	-	94	3
Holland	407,244	9,334	275,617	6,405	29,452	627	391	8	-	-	712,704	18,374
Other Foreign Countries	12,958	332	8,526	209	112	3	324	7			21,920	551
Total	610,949	13,266	414,549	9,061	86,016	1,754	1,797	33		_	1,113,304	24,114
Candles: United Kingdom	Lbs. 2,227,300	34,594	Lbs. 1,177,922	17,560	Lbs. 3,751,518	54,690	. Lbs. 322,460	5,000	Lbs. 200	4	Lbs. 7,479,400	111,848
India	97,305	1,667	33,425	592	348,293	3,466	511,869	7,836	_	_	990,892	13,561
Belgium	98,382	1,478	6,375	105	15,131	223	239,526	4,000	_	_	359,414	5,800
United States	34,643	515	6,000	92	40,584	518	-	-	-	_	81,227	1,125
Other Foreign Countries	1.227	34	2,297	64	8,390	153	859	14			12,773	265
Total	2,458 857	38,288	1.226,019	18,413	4,163,916	59,050	1,074,714	16,850	200	4	8,920,706	132,605
Canvas and Duck: United Kingdom	_	19,078	_	4,221	_	2,013		569	_	_		25,881
Dominion of Canada	_	997	_	356	_	_	_	17	_		_	1,370
United States	-	1,882	_	262	_	69	_	179	-	_	_	2,392
Other Foreign Countries	-	360	_	128	_	13	-	2	-	_	-	503
Total		22,317		4,967	_	2,095	-	707	-	~		30,146
Carriages and Carts, and												~
parts thereof: United Kingdom	-	2,376	-	3,639	-	594	-	108	-	-		6,711
Commonwealth of Australia.	-	109	-	767	-	51	-	-	-		-	987
Dominion of Canada	-	733	-	684	_	27	-	-	_		-	1,444
United States Other Foreign Countries	_	9,329		7,783 40	_	1,789 9	_	1,035		_	_	19,882
Total		12,667		12,912		2,417		1,148				29,144
						-						
Motor Cars and parts thereof: United Kingdom	-	35,254	-	17,130	-	665	-	542	-	-	-	53,591
Dominion of Canadá	-	614	-	4,706		-	-	-	-	_	- 1	5,350
Germany	-	1,378	-	5,020	-	401	-	7	-	-	-	6,806
Bolgium	-	5,480	-	540	_	166		_			_	6,026 11,847
France		5,869 799		5,812 397	_	6	_	- 1	_	_	_	1,203
Other Foreign Countries	_	947	_	112	_	_ "	- 1	_ `	-	_		1,059
Total		50,371	-	83,723		1,238		550				85,882
Coment:	I.bs.		Ihs.		Lbs.		Lbs.				Lbs.	
United Kingdom	65,476,817	35,062	15,330,060	8,913	14,038,610	0,466	1,642,000	2,095	-	-	81,488,117	55,536
Sweden	`4,269,600	2,301	40,000	23	23,400	14	800	1	_	- 1	4,333,800 17,085,936	2,338 12,211
Germany Belgium	2,210,000	1,499	3,515,116	2,153	10,763,620	7,760 765	597,200 208,100	790 148		_	17,127,800	11,581
Other Foreign Countries	2,776,000 210,200	1,570 135	13,060,200	9,098	44,800	28	200,400	130	_	-	234,800	163
Tetal	64,912,417	40,567	29,974,078	\$0,186	25,923,680	18,033	3,448,400	3,043			123,289,453	81,829
	***********			-20-48							Lbs.	
Choese: United Kingdom	J.hs. 63,943	1,933	Lbr. 37,207	1,258	<i>I.bs.</i> 1,458	62	Lbs. 7,442	341	-		99,410	3,594
Dominion of New Zealand	33,889	900	132,574	3,513	-		-	-	-	-	166,463	4,413
Dominion of Canada	•	4,379	129,060	4,138	-	-	2,796	143	-	-	278,611	8,580
Other British Possessions		25)	8,334	259	-	-	-	• ***	-	-	17,324	510
Holland	2,139,601	64,720	1,318,550	31,588	325,861	8,039	50,907	1,624		_	3,734,923 32,585	98,571 1,247
France	6,235	260	28,232	984	11.001		48 30	3		_	76,866	2,604
Italy Other Foreign Countries	36,733	1,125	28,233	.887	11,881 8,856	589 300	9,308	60		_	53,272	1,711
	23,940	64311	13,108	43,126	318,059	9,590	70,531	2,183	<u>-</u>		4,459,453	110,210
Total												

16189

No. 13.—QUANTITIES and VALUE of PRINCIPAL ARTICLES (including BULLION and SPECIE, but excluding Inter-State Trade) Imported on Private Account into British South Africa, via various Routes—distinguishing the Principal Countries of Origin of the Goods—during the Year 1908—continued.

ARTICLES AND COUNTRIES	VIÀ C OF GOOD	APE HOPE.	Viâ N	ATAL.	VIÂ DE BA	LAGOA Y.	VIÂ BI	SIRA.	VIÂ FEII OVERL	A AND	Tota	\L.
of Origin,	Quantities.	Value.	Quantities,	Value.	Quantities.	Value.	Quantities.	Value.	Quantities	Value.	Quantities.	Value,
Clocks and Watches:		£		£		£	1	£		£		£
United Kingdom	-	15,175	_	2,421		29	-	49	-		-	17,674
British Possessions	-	-	-	18	-		-	_ '		-	-	18
Germany	-	4,070	-	1,227	-	183	-	116	-	1	-	5,606
Franco	-	778		277	-	_	-	-	-	- ,	-	1,053
Switzerland	-	3,017	-	2,144	-	9	-	225	-	-	-	5,395
United States	-	4,669	~	2,685	-	89	-	138	-	_	-	7,581
Other Foreign Countries		132		40		20						192
Total	-	27,848	-	8,812	-	330	-	528		1 		37,519
Coal, Coke, and Patent Fuel:	Tons of 2,000 lbs.						Tons of 2,000 lbs.	1			Tons of 2,000 lbs.	
Fuel: Coal: United Kingdom	73,879	45,070	_	_	_	1	58	36	_	_	73,937	45,107
Commonwealth of Aus-	56	28	_	_		_	_	_	_	_	56	28
tralia Foreign Countries	833	779	_	_	_ '	-	_	_	-	_	833	779
Total	74,768	45,877				1	58	36			74,826	45,914
Coke and Patent Fuel: United Kingdom	Tons of 2,000 lbs. 25,275	26,481	Tons of 2,000 lbs. 2,201	1,813	Tons of 2,000 lbs. 2,258	3,946	Tons of 2,000 lbs. 323	57 3		_	Tons of 2,000 lbs. 30,057	32,813
Germany	68	69	142	208	2,304	4,074	67	111	_	_	2,571	4,462
Other Foreign Countries	100	123	177	161	27	55	_	_	_	_	304	338
Total	25,443	28,672	2,520	2,182	4,589	8,075	380	684			32,932	37,613
Cocos and Chocolste, Un-								-				
sweetened: United Kingdom	Lbs. 15,016	1,203	Lbs. 9,373	729	Lbs. 2,251	169	1.l.s. 326	22		_	1,58, 26,966	2,123
British Possessions	7,391	256	_		48	4	36	1		_ :	7,475	261
Holland	111,462	12,569	106,142	11,388	40,441	1,875	6,328	811		_	264,373	20,613
Other Foreign Countries	5,361	376	447	31	17	1			_	_	5,825	408
Total	139,230	14,404	115,962	12,148	42,757	5,049	8,690	834	- <u>-</u>		304,630	32,435
Coffee :												
Raw:	Lbs.		Lbs.		Lbs.	200	Lbs.				IJя.	
British Possessions	5,662	130	9,328	173 332	32,047	609	3,358	89	-	-	50,295	1,001
Gormany Holland	-		17,212 71,089	1,447	114,667 51,892	2,053 977		-	-	_	131,000 123,881	2,385
Dutch East Indies	511,144	11,545	61,829	1,389	289,583	5,990	1,027	32	-	_	893,583	2,421
Belgium	011,141		3,268	62	66,189	1,004	7,021	_ "-	-	_	69,457	18,056 1,156
Costa Rica	51,964	1,264	371,570	9,115	132,656	2,365	442	19	_	_	558,632	12,763
Brazil	18,410,400	267,414	2,236,603	32,774	2,002,221	35,900	14,464	251	_	_	22,663,778	336,342
Venezuela	309,017	5,109	78,787	1,322	_	_	_	_	_	_	387,804	6,431
Other Foreign Countries	55,860	1,143	8,078	144	24,749	508	925	21	_		89,612	1,816
Total	19,373,047	286,605	2,858,784	40,758	2,714,004	49,496	20,216	415			24,008,051	383,274
										~		aranea m.
Roasted, Ground or Mixed: United Kingdom	Lbs. 27,261	1,233	Lbs. 3,830	165	1,555	55	Lbs. 22,710	1,203	_	-	1,bs. 55,356	2,050
British Possessions	303	8	55	5	1,349	60	037	33	-		2,614	106
Germany	40,301	672	4,008	160	8,018	340	1,232	-15	-	_	65,059	1,217
Holland	135,673	4,452	12,320	345	49,428	1,615	1,000	-13	-	-	198,410	6,455
Other Foreign Countries	22,787	586	3,613	135	11,600	407	5,280	180	-		43,280	1,308
Total	226,325	6,951	24,728	810	72,548	2,477	31,159	1,504		÷	354,758	11,742
Collodion and Gun	Lbs.		Lbs.		Lbs.						Lbs.	
United Kingdom		-	36,641	1,504	296,949	12,537	-		-	-	333,590	14,011
Germany	237,449	18,620			181,778	7,280					419,227	23,900
Total	237,449	18,620	36,641	1,504	478,727	18,817					752,817	37,941
;							1	1	1 1		100,000	0,,011



No. 13.—QUANTITIES and VALUE of PRINCIPAL ARTICLES (including Bullion and Specie, but excluding Inter-State Trade) Imported of Private Account into British South Africa, via various Routes—distinguishing the Principal Countries of Origin of the Goods—during the Year 1908—continued.

ARTICLES AND COUNTRIES OF ORIGIN.	OF GOOD	Hope.	VIÂ N.	ATAL.	VIÂ DE BA	LAGOA Y.	Viâ Bi	BIRA.	VIÂ FRII OVERL	RA AND AND.	Тота	λL.
OF ORIGIN,	Quantities.	Value.	Quantities.	Value.	Quantities.	Value.	Quantities.	Value.	Quantities.	Value.	Quantities.	Value
Confectionery: Manufactured Sweets: United Kingdom	Lbs. 1,041,535	£ 42,134	Lbs. 738,142	£ 29,262	Lbs. 326,280	£ 11,765	Lbs. 45,051	£ 1,972		£	Lbs.	£
British Possessions	1,494	28	4,056	74	1,316	30	241	1,872	_	-	2,151,011	85,13
Germany	106,977	5,809	22,517	1,322	8,393	291	1		-	_	7,107	14
er. 11 1	97,905	4,952	95,606	4,139	1		144	10	-	_	138,031	7,43
	36,885	1,824	20,795	1,022	1,101	73		01	-	-	194,612	9,46
France	43,031	3,297	1	1,305	6,080	267	1,392	91	_	-	65,152	3,20
77-14- 1 Ct-1	61,797	1,357	16,734		16,690	1,297	2,398	215	-	-	78,853	6,11
		193	13,563	510	10,270	241	187	13	-	_	85,817	2,12
Other Foreign Countries	3,372		1,898	131	8,750	229	719	15			14,739	
Total	1,392,996	59,594	913,311	38,065	378,880	14,196	50,135	2,324		_	2,735,322	114,17
Cordage and Rope: United Kingdom	Civts. 10,076	17,161	Cwts. 3,480	7,155	Cwts.	3,563	Cwts. 550	1,123	_		Cwts.	29,00
British Possessions	130	171	146	235		42	- !	1	_	_		45
United States	193	356	57	164	Not	520	1	1	-	_	Not	1,04
Other Foreign Countries	367	458	249	330	stated.	63	1	3	_	_	stated.	85
Total	10,772	18,149	3,932	7,884	IJ (4,188	552	1,128	_) ()	31,34
Cotton Manufactures: (See also " Hoslery.")			 -	-								
Piece Goods : United Kingdom	-	707,445	-	113,881	-	25,077		21.206	_	838	_	868,44
British Possessions	-	255	-	1,760	-	161	-	65	-	-	-	2,24
Germany	-	94,324	- I	23,251	-	15,366	-	5,212	-		-	138,153
Holland		4716	-	619	-	19	-	129	-	-	-	5,51
Belgium	-	6,301	-	497	-	77	-	291	-	-	-	7,16
Franco	-	21,188	-	1,207	-	78	-	73	_	_	-	22,54
Switzerland	-	6,578	-	204		-	-	21	_		_	6,80
Italy		1,750	-	986	_	567	-	43	- 1	_	_	3,34
Austria-Hungary	-	644	- 1	485	_	_	- 1	-	_ !	_	_	1,12
United States	-	861	-	707	-	_	-	_	- 1	_	-	1,56
Other Foreign Countries	-	1,255	-	133	_	12	-	_	_		_	1,40
Total		815,317	-	143,760		41,355		27,040	-	838		1,058,31
Blankets and Ruys: United Kingdom	-	124,102		63,113	_	9,398		1,975				188,68
British Possessions	_	17	_	325	_	255	_	12		_	_	60
Germany	_	8,101		5,273	_	642	_	3,860	_	_	_	17,87
Belgium	_	31,739	_	23,160		3,464	_	6,653	_		_ 1	65,310
Franco	_	1,063	_	768	_	78	_	995	_			2,900
Other Foreign Countries	_	1,124	_	739		96	_	380	_		_	2,33
Total		166,146		83,676		13,931		13,875				277,62
Shawls and Shawling: United Kingdom		19,851		9,675		1,104		1,403		 281		32,32
India	_	_	_	4,025	_	58	_	12				-
Other British Possessions	_		_	17	_	_ ~		_ **	_	_		4,09
Germany	_	2,275	_	1,731		186	_	342		_	_	1
Other Foreign Countries	_	767	_	550		18	_	13	_			4,53
Total		22,800		15,998		1,364		1,770		284		1,34 42,31
Other Cotton Manwactures												
Other Cotton Manufactures (except Wick and Waste): United Kingdom	_	110,552	_	14,866		5,300	_	6,492	_	102	_	137,31
India	_	85	_	432	_		_	282	_ i		_	700
Germany	_	10,279	_	613	_	474	_	353	_	8	_	11,75
France		3,174	_	17		37	_	23		_ [_	3,25
Switzerland	_	1,693	_	21		8	_	32	i	_		1,751
Japan	_	844		405	_	7		35	_	_		1,351
Other Foreign Countries	_	2,199	_	457	_	26		315		_ [_	2,00
Total		128,825		16,901		5,850		7,531		108		169,216
Cutlory (see under "Hard-				-0,001		17,020					-	scorpiili
Autiory (see uniter "110141-1												

No. 13.—QUANTITIES and VALUE of PRINCIPAL ARTICLES (including BULLION and SPECIE, but excluding Inter-State Trade) Imported on Private Account into British South Africa, via various Routes—distinguishing the Principal Countries of Origin of the Goods—during the Year 1908—continued.

ARTIOLES AND COUNTRIES	VIÂ O. OF GOOD	APE Hope.	VIÂ NA	TAL.	VIÂ DEI BAY	AGOA	VIÂ BE	IRA.	VIÂ FEIR OVERL	A AND	TOTA	L.
of Origin.	Quantities.	Value.	Quantities.	Value.	Quantities.	Value.	Quantities.	Value.	Quantities.	Values.	Quantities.	Value.
Cyanide of Potassium : United Kingdom	Lbs. 9,978	£ 334	Lbs. 20,328	£ 644	Lbs. 277,240	£ 7,792	Lbs. 218,868	£ 7,150	_	£	<i>Lbs.</i> 526,414	£ 15,920
Germany	55	3	113,120	3,008	1,264,734	34,502	337,982	9,181	_	_	1,715,891	46,694
Other Foreign Countries	_ "	_	22,400	589	100	2		_	_		22,500	591
Total	10,033	337	155,848	4,241	1,542,074	42,296	550,850	16,331		_	2,264,805	63,205
			====									
Cyanide of Sodium:	Lbs.		Lbs.		Lbs.		Lbs.				Lbs.	
United Kingdom	-	_	342,780	13,958	2,591,998	95,476	117,412	4,322	-	-	3,052,190	113,756
Germany	280		6,720	230	4,316,000	144,942	391,900	13,165			4,714,900 7,767,090	158,348
Total	280	11	349,500	14,188	6,907,998	240,418	509,312	17,487			1,101,000	272,104
Drugs and Chemicals: (a) (See also "Sheep Dip")												
United Kingdom	_	59,479	_	23,525	_	27,687	_	3,643	-	-	_	114,334
Commonwealth of Aus-	-	159	_	1,731	_	-	_	19	-	_	-	1,909
tralia Other British Possessions	-	283	-	678	-	102	-	0	-	_		1,072
Sweden	-	8,309		2,507	-	5,788	-	808	i -	-	-	17,412
Norway	-	1,058	_	2,996	_	90	-	148	-	-	-	4,292
Germany	-	7,303	_	4,118	-	4,489	_	917	-	-	-	16,827
United States		6,318 2,156	•-	1,366 612	_	1,120 1,611	_	50 34	_	_	_	8,854 4,413
Other Foreign Countries Total		85,065		37,533		40,887		5,628	<u> </u>			169,113
						20,001						
Blasting Compounds (see also "Collodion												
and Gun Cotton").	<i>Ibs.</i> 3,039,000	100,107	Lbs. 450,550	13,913	Lbs. 250	12	I.bs. 100,000	3,690	 _	_	Lbs. 3,589,800	117,722
Norway	225,000	9,000		_			_	_	_	_	225,000	9,000
Germany	1,060,050	38,621	_	_	_	_	501,150	16,198	-	_	1,504,200	₹,810
Other Foreign Countries	50,000	1,275	45	1	_	-	-	_	-	-	50,045	1,276
Total	4,374,050	149,003	450,595	13,914	. 250	12	601,150	19,888	_	_	5,429,045	182,817
								*****			ļ	
Earthenware and China- ware: United Kingdom		38,719	_	26,982	_	6,389	l _ '	1,505	_	1	١_	73,596
British Possessions	_	6	_	60	_	-	_	11	I _	-	l _	77
Germany		13,400	_	5,730	_	1,972	 	377	_	_	_	21,378
Austria-Hungary	_	670	 	740	-	315	 -	5	-	-	-	1,730
Japan	_	368	-	615	-	24	-	14	-		_	1,021
Other Foreign Countries	-	1,120		• 642	-	202		28				. 2,063
Total	-	54,283	_	34,769	_	8,992	-	1,840	I -	1	-	99,886
Eggs, Fresh: United Kingdom	No. 2,759,598	6,023	No. 4,536	20			No. 1,320	7	_	_	No. 2,765,454	0,050
British Possessions	13,474	32		_	_	_			_	_	13,474	32
Russia	1,500,580	4,292	93,150	329	_	_	-	-	-	-	1,593,730	4,621
Denmark	1,383,078	4,771	49,080	228	-	_	-	-	-	-	1,432,158	4,999
Holland	451,190	1,511	135,734	560	<u>-</u>	-	-	-	-	-	580,924	2,071
Madeira	514,050	1,471	-		-	_	-	-	-	-	514,050	1,471
Italy	7,172,002	25,448	874,010	3,632	-	-	-	-	-	-	8,048,102	20,078
Other Foreign Countries	250,550	832	268,516	1.051			3,090	26	<u> </u>		-523,065	1,000
Total	14,044,612	44,378	1,435,026	5,920	_		5,319	33			15,474,967	50,231
Electrical Materials: United Kingdom												
	-	30,794	-	65,023	-	6,373	-	1,443		_	I -	103,633
India		13 11,941	i	7 12,683		65,581	_	82		_	_	90,292
Germany United States	1	4,544	I _	6,830	-	56	I _	59	_	_	-	10,465
	_	719	_	2,296		1,127	_	_"	1 _	_	_	4,143
Other Foreign Countries												
Other Foreign Countries Total		48,011		85,850	_	73,107	 	1,584	╢─=	-		208,553

(a) Including Disinfectants and Germicides.

BRITISH SOUTH AFRICA.

No. 13.—QUANTITIES and VALUE of PRINCIPAL ARTICLES (including Bullion and Specie, but excluding Inter-State Trade) Imported on Private Account into British South Africa, via various Routes—distinguishing the Principal Countries of Origin of the Goods—during the Year 1908—continued.

	VIÂ CA OF GOOD	APE HOPE.	VIÂ NA	TAL.	VIÂ DEL BAY	AGOA	VIÂ BE	IRA.	VIÂ FEIR. OVERL	A AND	Тотаі	
ARTICLES AND COUNTRIES OF ORIGIN.	Quantities.	Value.	Quantities.	Value,	Quantities.	Value.	Quantities.	Value.	Quantities.	Value.	Quan tities, V	alue.
Farinaceous Prepara-						'			'			
Oatmeal:	Lbs.	£	Lbs.	£	I.bs.	£	Lbs.	£		£	Lbs.	£
United Kingdom	1,801,618	16,824	757,180	7,144	553,210	5,217	106,670	1,006	_	-	3,218,678	30,191
Dominion of Canada	1,237,143	10,814	445,356	3,897	160,466	1,650	2,664	27	_		1,851,629	16,288
United States	665,354	5,598	249,547	2,161	91,464	878	30,778	329		-	1,037,143	8,966
Other Foreign Countries	3,575	26	150	5	5,974	51	1 - 1	_	· –	-	9,699	82
Total	3,707,690	33,262	1,452,233	13,207	817,114	7,696	140,112	1,362	_	_	6,117,149	55,527
All other kinds:									=		i	
77143 TP13	_	10,622		8,542	_	3,446	_	770	_	1		23,381
Political Documentons	_	59		34		27		4		_ 1		124
Germany	_	845	_	451	_	335		40		_		1,071
Holland	_	2,848		715	_	926	_	24	_	_	_	4,513
France	_	902	_	395		457	_	31	_	_		1,785
Italy	_	1,370	l _	214	l _	1,434	_	66	-		_	3,084
United States	_	6,575] _	2,297	_	1,114	_	226	_	_	_	10,212
Other Foreign Countries	_	434	1 -	525	-	205	-	202	1 -	_	-	1,366
Total		23,655		13,173		7,014		1,363		1	1	46,136
Fish:					¦	<u>'</u>					-	·
Dried or Cured:	Lbs.		Lbs.		Lbs.		Lbs.			}	Lbs.	
United Kingdom	665,036	0,153	1,195,515	17,653	9,770	150	4,172	53	_		1,875,093	27,008
India	4,646	32	185,147	1,485	22,461	340	1,150	11	_	_	213,404	1,868
Other British Possessions	6,742	290	821	38	120	2			_	_	7,683	330
Holland	216,420	1,673	58,735	176	3,001	33	_	_	_	_	278,156	2,182
Portuguese East Africa		-	1,000	2	816	16	98,519	1,126	_	_	100,335	1,144
Other Foreign Countries	6,010	100	10,822	261	828	20	4,667	62	-		22,337	443
Total	899,454	11,247	1,452,040	19,915	38,998	561	108,508	1,252	_	-	2,496,008	32,975
		-										
Preserved:	I.bs.		Lbs.		Lbs.		Lbs.		1.68.		Lbs	
United Kingdom	705,065	14,537	564,226	11,583	271,392	5,978	1	4,025	7	1	1,757,773	36,024
Dominion of Canada Other British Possessions	304,340	10,833	177,076	0,701	148,284	5,804	1	1,555	-	-	608,545	24,958
Varman	196,149	7,227	1,860 117,275	5,016	1,509 78,318	3,063	11		-	_	4,291	119 15,937
Germany	61,935	3,193	6,141	315	H	1,241		631	łi –	_	409,149 92,216	3,783
Holland	133,373	1,380	20,838	208	11	1,241	1)	16	11	I _	172,291	1,841
Belgium	07.010	1,977	3,534	115	13	674	B	60	11	_	96,059	2,832
France	En 130	4,150	4	2,919	11	2,629	11	1,008	И	_	160,377	10,708
Portugal	047.011	10,315	1	1 1	1	6,224	1	1	H	_	769,299	22,814
United States	383,111	8,525	1	1	li	2,888	1)	608	1)	-	701,348	15,739
Other Foreign Countries	21,961	973	6,661	420	15,077	794	ii .	i	11		45,298	2,255
Total	2,275,320	62,145	1,342,860	37,745	926,948	28,380	337,509	8,761	7	1	4,882,644	137,035
Flour, Wheaten and Wheaten Meal:												
•	I,bs.	1	1.58.		Lbs.	1	Lbs.	1	1		I.bs.	
United Kingdom	03,614	457	1	ì	11	23	li .	1	1)	-	73,543	555
India	1	8	1	1	8	1	11	}	M .	-	51,810	322
Commonwealth of Aus- tralia. Dominton of Canada	1	63,249	11	1	1 -	1	1	1	1 .	-	00,439,760	423,270
	1,,	71,804	11	1	11	1	11	8,557	11	-	31,248,705	190,223
United States Other Foreign Countries.	7,300,009 9,505	35,539	11	1	1	5,365	1	3,162))	-	13,947,301	71,147
	ļ	78		-		11	-∥	3	-	 -	20,189	137
Total	85,237,139	171,135	47,014,303	218,205	54,031,816	281,813	2,501,140	13,510	-		138,784,398	084,663
1	l	J	il.	1	Ü	;	ij.	Į.	11	I	J	

No. 13.—QUANTITIES and VALUE of PRINCIPAL ARTICLES (including BULLION and SPECIE, but excluding Inter-State Trade) Imported on Private Account into British South Africa, via various Routes—distinguishing the Principal Countries of Origin of the Goods—during the Year 1908—continued

ARTICLES AND COUNTRIES	VIÂ O. OF GOOD	APE HOPE.	VIÂ NA	TAL.	VIÂ DEI BAY	AGOA	VIÂ BE	IRA.	Viâ Frir Overl	A AND	Тота	.L.
of Origin.	Quantities.	Value.	Quantities.	Value.	Quantities.	Value.	Quantities.	Value.	Quantities.	Value.	Quantities.	Value
Fruits ·												
Dried, including Dates :		£		£		£		£		£		£
United Kingdom		487	-	492	-	125	-	53	-	_	-	1,1
British Possessions		387	-	1,287	-	220	-	14	-	_	- 1	1,9
Germany	_	286	_	328	-	350	-	-	-	-	- 1	9
Spain	_	1,254	_	1,550	-	227	-	143	-	-	-	3,1
Greece	_	5,723	-	4,170	_	2,585	-	294	-	-	-	12,7
Turkey	_	8,786	_	3,159	_	1,625	- 1	269	- 1	-	-	13,8
Persia	_	1,323	_	263	_	125	_	6	_	-	l – I	1,7
United States	_	2,335	_	1,588	_	698	_	436	_	_	_	5,0
Other Foreign Countries	_	662	_	321	_ :	313	_	49	_	_		1,5
								1,264				41,9
Total		21,243		13,158		6,268		1,201				
Bottled and Tinned:	Lbs.		Lbs.		Lbs.		Lbs.		Lbs.		Lbs.	
United Kingdom	107,681	2,151	103,597	2,139	34,404	735	10,760	224	34	1	256,476	5,
Commonwealth of Aus-	57,691	717	130,963	1,668	91,058	1,225	9,890	123	-	-	289,602	3,
tralia. Other British Possessions	15,525	103	1,401	19	412	4	6,991	62	l –	-	24,332	
France	20,889	642	11,991	344	4,441	138	666	24	-	-	37,987	1,
United States	64,212	1,418	53,173	1,150	33,445	715	38,067	861	-	-	188,897	4,
Other Foreign Countries	22,530	491	19,112	413	13,097	299	3,767	77	-		58,506	1,
Total	288,528	5,522	320,237	5,733	176,857	3,116	70,144	1,371	34	1	855,800	15,
PI				 			. 					
Fresh:		450				2	1 _	ا _	_	_	l _	1
United Kingdom	_	478	-	76	-	-		l _	_	_	1 _	1,
British West Africa			_	1,664	-	! -	1 -		_	_	1 _	2
Commonwealth of Australia.	-	1,173	-	1,339	-	-	1 -	_	_	l _	! _	2
Fiji	-		_	2,902	-	-	-	-	_	١ _	l _	3
Dominion of Canada	-	2,806	-	1,048	-	-	-		l .	_	1 _	2
Other British Possessions	-	81	-	2,005	H -			33]]	1 _		2
Portuguese East Africa	_	. 3	-	1,292	_	39	_	1,328	ll .	l _		2
Spain	-	619	-	1,655	_	-	-	3	B	-	-	
Italy	-	765	-	881	1 -	215	-	20	ii .	-	-	-1
Other Foreign Countries.		916		109	-	81	-	2	-	 -	╁╌	21
Total		6,841		12,971		337		1,386		-	-	-
Furniture and Cabinet- ware:	1				•	İ					l	
Bedsteads: United Kingdom	_	22,419	_	9,384	_	1,871	. -	822	-	-	-	34
British Possessions	. –	-	-	5	:	4	-	-	-	-	-	
Foreign Countries		411	-	158	-	137	-	84				_
Total	. –	22,830	_	9,547	_	2,012	-	906	-	_		35
Carpets:		 	1	1	=							
United Kingdom		16,994	1 –	3,226	₃∥ –	357	rl —	164	·	-	-	20
		407	li	775	ll .	146	3 -	-	-	-] -	1
] _	583	11	217	11	10	H	3:	ı∥ –	-	-	
-	1	360	11	733	8		H	40	ij	-		1
Other Foreign Countries.	1	1,327	11	38	H	14	l l	1 :	li l	-		1
Total	:	19,671	-1	5,33		66		240			 	21
		- 10,011		-	-	-	-	-	-	-		+
Linoleum and Floorcloth:	1	1	1		.	1	.	ro.		_	1 =	4
United Kingdom	· -	27,880	H	114,70	N	2,07	lt .	58	11	1.7	1 _	1
5 <u>1</u>									—			
Foreign Countries Total	: - <u>-</u> -	28,586		15,29		2,25		61	_			40

No. 13.—QUANTITIES and VALUE of PRINCIPAL ARTICLES (including Bullion and Specie, but excluding Inter-State Trade) Imported on Private Account into British South Africa, via various Routes—distinguishing the Principal Countries of Origin of the Goods—during the Year 1908—continued.

ARTICLES AND COUNTRIES	OF GOOD	мре Норк.	VIÂ NA	ATAL.	VIÂ DEI BA	LAGOA Y.	VIÀ BE	IRA.	VIÂ FEIR OVERL	A AND AND.	Тота	L.
of Origin.	Quantities.	Value.	Quantities.	Value.	Quantities	Value,	Quantities.	Value.	Quantities.	Value.	Quantities.	Value.
Furniture and Cabinet- ware-cont.												
All other kinds (a)		£		£		£		£		£		£
United Kingdom	-	84,680	-	42,224	- :	4,915	-	4,523	-	83	-	136,420
India	-	2,157	-	2,808	-	1,715	-	225	-	-	-	6,90
Ceylon	-	2,003	-	615	- 1	556	-	23	-	-	- !	3,19
Dominion of Canada	-	4,474	-	264	-	_	-	71	-	-	-	4,80
Other British Possessions	-	121	-	381	-	38	-	-	-	_	- :	Ši
Germany	-	9,969	-	4,160	-	1,341	- 1	350	i -	_	- 1	15,82
France	-	1,407	-	625	- 1	48	-	31	-		- !	2,111
Madeira	i - 1	976	-	384	-	23	-	76	-	_	- 1	1,45
Austria-Hungary	-	1.548	-	1,957	-	977	-	279	- I		-	4,76
China	-	123	-	1,726	_	14	-	1	-	-		1,86
Japan	-	1,079	-	1,862	_	15	-	35	_	_		2,99
United States	-	13,810	-	5,763	_	882	_	584	1 - 1	_	_	21,03
Other Foreign Countries	_	2,490	-	1,272	_	281	_	157	_	• _	_	4,200
Total	-	124,837	_	64,041		10,805		6,355	I	83	<u> </u>	206,12
				====								
Glassware:	(-	-									
Bottles and Jars (empty): United Kingdom	· _	15,572		11,314		2110						***
īndia		10,012	_	. 1	_	3.448	_	507	- 1	-	_	30,841
Sweden	l , _	4,507	_		_	-	_	_	-			
C		-		2,684	-	33	-	-	-		-	7,22
Tal-form	-	7,400	_	892	-	1,509	-	20	-		-	9,811
Panaga	-	482	-	2,240	-	165	-		-	-	-	2,887
W 4: 4 m	-	831		370	-	124	-	1	-	_	-	1,326
	-	2,432	-	2,843	-	681	-	2	-	-	-	5,958
Other Foreign Countries		1,179		86		57		75				1,397
Total		32,403	-	20,420	-	€,017	-	605	-	-	-	59,445
Other Glass and Glassware:												
United Kingdom		12,552		10.850								
British Possessions			_	10,759	-	732		737	-	_	-	24,780
Garman		3	_	8	_	1	-	7	-	~	-	19
D-1-t	-	5,614	-	3,170	-	810	-	212	-	_	-	9,806
17	-	9,703	-	6,337	i – i	1.270	-	214	-		-	17,524
Amataia TTonnasa	-	478		205	-	161	-	17	-	_	-	859
	-	772	-	561	-	68	-	129	-	_	-	1,530
Other Foreign Countries		803		601	<u> - </u>	76		141				1,621
Total		29,923	-	21,641	-	3,118	-	1,457	-		-	56,139
Grain:												
. Waire .	Lbs.		Lbs.				·					
United Kingdom	1,936	. 7	1.08.		Lbs.		Lbs.	-	Lbs.	_	Lbs. 1.938	7
Dominion of Canada	-	-	530	2	_	_	_		-		530	2
Portuguese East Africa	65,600	38	-	-	68,352	258	1,307,927	3,368	1,200	. 3	1,443,079	3,667
Argentine Republic	5,914.620	15,978	-	 '			_	_	_	_	5,914,620	15,978
Other Foreign Countries	5,147	38	875	7	_	_	_	_	_	_	6,022	45
. Total	5,987,303	16,061	1,405	9	68,352	258	1,307,927	3,368	1,200	3	7,366,187	10,600
•				-	00,002		1,001,001	3,300			1000,101	10:000
Qats:	_										l i	
United Kingdom	Lbs. 12,506	33	Lbs. 73,139	363	Lbs. 8,400	42	Lbs.		_ !	_	I.bs. 94,045	438
Dominion of New Zealand		118	127,237	513	13		-				361,040	1,430
Other British Possessions	1	542	4,368		198,474	799			-			1,450
Foreign Countries	24,800	202	246,410	10	18,059	103	487	2	-		171,931	. op/
			<u>-</u>	7_	108	2	296	2			271,614	
Total	221,852	895	451,154	1,599	225,041	- 946	783	4	II - I	_	898,630	3,44
					220,011	010	""	•	1			

⁽a) Including Coir Fibre, Flock, Horschair, Picture-frames, and Billiardware.

No. 13.—QUANTITIES and VALUE of PRINCIPAL ARTICLES (including Bullion and Specie, but excluding Inter-State Trade) Imported on Private Account into British South Africa, via various Routes—distinguishing the Principal Countries of Origin of the Goods—during the Year 1908—continued.

Anticles and Countries	VIÂ C OF GOOD	APE HOPE.	. VIÂ N	ATAL.	VIÂ DEI BA		VIÂ BI	RIRA.	VIÂ FEII OVERL	RA ÁND AND.	Тота	L.
of Origin.	Quantities.	Value.	Quantities.	Value.	Quantities.	Value.	Quantities.	Value.	Quantities,	Value.	Quantities.	Value,
Grain -cont.	Lbs.	£	Lbs.	£	Lbs.	£	Lbs.	£		£	Lbs.	£
Wheat: United Kingdom	1,216	. 8	3,685	18		_	112	1		_	5,013	27
India		_ "	3,091	17		_	_	•_		_	3,001	17
Commonwealth of Aus-	145,742,458	540,904	8,950,751	32,895	291,877	1,191		_			154,984,886	574,990
tralia. Dominion of Canada	8,476,648	38,913	1,787,540	8,954	-	_	_	_		_	10,284,188	47,867
United States	36,690,219	133,336	100	1	10	-	_	_	_	_	36,690,329	183,337
Argentine Republic	25,266,746	98,034	1,971,200	7,493	_		-	_	_	-	27,237,946	105,527
Other Foreign Countries	13,952	85	2,372	9	540	3	-	-	-	_	16,864	97
Total	216,191,239	811,280	12,718,739	49,387	292,227	1,194	112	1	_		229,202,317	861,862
Glycerine for Manufac- turing purposes:	Lbs.		Lbs.		Lbs.						Lbs,	-
United Kingdom	2,805,832	66,633	336,353	7,701	589,031	13,862	-			_ :	3,731,216	88,196
Victoria	_	_	58	2	_		-	_	_	-	56	2
Germany	243,123	4,996	112	3	929,899	19,865	-	-	-	-	1,173,134	24,864
Holland	3,147,171	72,045	-	_	_	_	-	-	-	-	3,147,171	72,045
France	-	_	-	_	86,086	1,447		_			86,086	1,447
Total	6,196,126	143,674	336,521	7,708	1,605,016	35,174		_	-		8,137,603	186,554
Haberdashery :												
United Kingdom	_	593,208	_	479,029	-	11,610	_	7,878	_	1	_	1,091,726
India	_	272	_	7,883	-	365	-	112	_	–	_	8,632
Other British Possessions	-	41	-	696	-	_	_	66	-	-	-	803
Germany	-	98,397	_	69,496	_	2,411	-	1,016	_		- 1	171,320
Holland	-	1,423	-	781	-	12		-	-	-	-	2,216
Belgium	-	5,676	-	1,642	-	69		67	-	-	-	7,454
France	-	50,228	-	28,247	-	681	-	531	-	-	_	79,690
Switzerland		37,763	-	7,914	_	409	-	314	_	-	-	46,430
Italy	-	5,965	-	1,139	_	83	_	163	-	-	-	7,350
Austria-Hungary	-	7,270	-	1,366	-	197	_	74	-	-		8,907
Japan	-	1,747	-	3,410	-	148	-	19	-	-	-	5,324
United States	-	3,846	-	2,105	-	61		84	-	-	-	6,076
Other Foreign Countries		938		1,274		158		- 6				2,376
Total	-	806,774	_	605,012	_	16,204	_	10,313		1		1,438,304
Hardware and Cutlery:								————— 				
Axles, Bushes and Springs: United Kingdom	_	17,546	_	6,040	_	1,070	_	31	_	_	_	24,687
British Possessions	-	52	_	_	_		-	_	-	-	_	52
United States	_	1,350	_	1,350	_	202	-	5	-	-		2,907
Other Foreign Countries	_ i	111	-	11	-	4	∥ –	13	-	_		139
Total		19,059		7,401	_	1,276	-	49			-	27,785
. Bolts, Nuts, and Rivets : United Kingdom		9,990		6,972	_	15,539		1,584	_			34,085
Dominion of Canada			_	3	_	-	II -		_	_	l _	3
Germany	_	132	l _	195		1,394	_	16	_		_	1,737
United States	_	1,605	_	1,050	_	251	_	35	1 -	_	_	2,941
Other Foreign Countries	1	105	_	72	 	1	_	2	_	_	_	180
Total	_	11,832		8,292	l	17,185		1,637	-			38,946
Cuttern			-	-					 	=		
Cutlery: United Kingdom	-	24,660	-	12,320	-	2,665	-	1,354	-	-	-	40,090
British Possessions.;	-	1	I -	23	-	-	-	-	-	-	-	, 24
Germany	-	5,329	-	6,421	-	543	-	982	-	-	-	.13,275
United States	1	3,329	-	1,858	-	81	-	195	-	-	-	5,463
Other Foreign Countries		332		482	<u> </u>	70		13				897
Total		33,651		21,104	-	3,359		2,544		_		60,658
				-	 					 	l	

No. 13.—QUANTITIES and VALUE of PRINCIPAL ARTICLES (including BULLION and SPECIE, but excluding Inter-State Trade) Imported on Private Account into British South Africa, via various Routes—distinguishing the Principal Countries of Origin of the Goods—during the Year 1908—continued.

ARTICLES AND COUNTRIES	VIÂ C of Good	APE Hope,	VIÂ N.	ATAL.	VIÂ DEI BA	AGOA Y.	Viâ Bi	EIRA.	VIÂ FEIR OVERL	A AND AND,	Тота	L.
of Origin.	Quantities.	Value.	Quantities.	Value.	Quantities.	Value.	Quantities.	Value.	Quantitles.	Value.	Quantities.	Value.
Hardware and Cutlery- cont. Fencing Wire, Wire Netting,		£		£		£		£				£
and other Fencing Material: United Kingdom	_	60,107	_	17,269	_	3,719		1,137	_		_	82,232
Dominion of Canada	_	5,707	_	696	-	21.,	_	-	_	_	_	6.613
Other British Possessions	_	51:		108	_	- !	_	_	_	_		621
Germany	-	25,844	-	6,952	_	2,421	-	228	_	_	_	35,445
Belgium	-	27,148	-	6,664	_	1,568		227	-	-	_	35,607
United States	-	45,766	-	18,760	-	2,739	-	202	-	-	_	67,467
Other Foreign Countries		. 224		92								316
· Total		165,309	_	50,541	_	10,657	-	1,794	-	_	-	228,301
Nails and Screws:				====								
United Kingdom		9,767	_	5,306	_	3,267	_	705	ii B	_	_	19,045
British Possessions	_ '	_	_	63	_	_	_		_	_		63
Sweden	-	1,260	_	632	_	457	_	-	-	_	_	2,349
Germany ••	-	1,590	-	2,226	_	3,593	_	307	_	_	_	7,716
Belgium ∴	-	L,262	-	1,042	_	1,14	-	126	_	_	-	3,570
United States	-	2,344	-	843	-	523	-	152	-	_	-	3,802
Other Foreign Countries		132		142		2	_	57	-	-		333
Total	-	16,355	-	10,254	-	8,982	_	1,347	_	_	-	36,938
Stoves:												·
United Kingdom	_	7,777	_	5,759	_	1,453		445				15 191
Dominion of Canada	l _	n	_	1	_							15,434 12
Sweden	_	2,295	_	1,324		225	_	6	_	_	_	3,850
Germany	_	1,348	_	442	_	129	_	81	_	l _	_	2,003
United States	_	4,450	_	4,961	l –	2,018		124	l _	_	_	11,553
Other Foreign Countries		342	-	351	-	_	 -	1	i –		_	694
Total		16,223		12,838		3,825		660	-	_		33,546
m1			-						- 			- F70
Twols: United Kingdom	_	5,861	ļ	5.047		5 101		1 0 400	1			10.100
British Possessions	_	16		5,947	-	5,191	-	2,463	-	_	-	19,402 33
Germany	_	941	_	602	_	411		110		_		2,064
United States	-	9,713	_	6,157	_	3,054	_	1,965	_		_	20,889
Other Foreign Countries		528	-	278	-	73	_	6	_		_	885
Total		17,059	_	13,001	 -	8,720	ii <u>-</u>	4,514	l			43,333
Ì			-				- 					12.22.23 .27
Wire Rope:	,	0.000				1	Ϊ				1	
United Kingdom	1	8,032	1	39,845	-	28,146	-	1,752	-	-	-	78,075
Dominion of Canada Foreign Countries	i	2 84	1	1 205	-	1107	-		-	-	_	9
Total		8,118	-	1,395 41,210	<u> </u>	29,633	 -	1,761	<u> </u>	<u> </u>	 	2,675 80,752
		17110		11,210		20,000	-	1,701				00,103
All other Kinds:							,	1	1		l	
United Kingdom	-	152,032		80,816	-	55,781	ll –	10,988	-	-	-	200,617
British Possessions	-	213		657	-	51	-	16	-	-	-	937
Germany	-	32,449		9,494	-	7,542	-	1,066	-	-	-	50,551
Holland	1	1,045	1	302	H -	226	-	9	-	-	-	1,582
Belgium	1	1,283	1	567	-	248	-	77	-	-	-	2,175
France	1	2,057	1	1,048	-	153	-	14	_	_	_	3,801
17-14-1 24-1	1	545 21,845	1	103	-	378 4,040	-	1,160	_	_	_	1,030
Other Foreign Countries	1	758		13,814 382	_	183	_	26	-	_	1 -	41,759 1,317
		, ,,,,		, ,,,,,,,,,,,,,,,,,,,,,,,,,,,,,,,,,,,,,			,, –		14	i		11016
Total		212,225	·	107,213	Ĭ	69,501	II	13,390		_	 	102,329

No. 13.—QUANTITIES and VALUE of PRINCIPAL ARTICLES (including Bullion and Specie, but excluding Inter-State Trade) Imported on Private Account into British South Africa, via various Routes—distinguishing the Principal Countries of Origin of the Goods—during the Year 1908—continued.

ARTICLES AND COUNTRIES	VIÁ C OF GOOD	APE HOPE.	VIÂ NA	ATAL.	VIÂ DEI BAY	AGOA	VIÂ BI	SIRA.	VIÂ FEIR OVERL	A AND	Тота	LL.
OF ORIGIN.	Quantities.	Value.	Quantities.	Value.	Quantities.	Value.	Quantities.	Value.	Quantities.	Value.	Quantities.	Value,
Hats and Caps: United Kingdom	_	£ 137,276	_	£ 24,989	_	£ 2,400	_	£ 3,497	-	£	-	£ 168,169
British Possessions	_	226		260	_	81	_	38	_		_	608
Germany	_	1,763	_	335	_	30	_	75	_	_	_	2,203
Belgium	_	629		106	_	44	_	116	_	_	_	898
Italy		1,183		232	_	26	_	133	_	8		1,582
Austria-Hungary	_	509		183	_	9	_	142		14		857
United States	_	1,418		353	_	60	_	327		_		2,158
Other Foreign Countries	_			243		8		33	<u>.</u>	_	_	1,357
-		1,073		26,701	- <u>-</u> -	2,658		4,361				177,819
Total		144,077		20,701		2,000		Thou				111,010
Hops: United Kingdom	Cwts. 1,531	6,285	Cwts. 1,137	3,228	Cwts. 438	1,673	Cwts.	56		-	Cwts. 3.120	11,242
British Possessions	44	64	_	_	_	_			_		44	64
Germany	501	1,363	124	378	427	1,750	31	147	_	_	1,083	3,638
Austria-Hungary	72	317	332	1,655	70	412	1	3	_	-	475	2,387
Other Foreign Countries	107	373	27	68	10	3	_ `		_	_	135	444
Matel.	2,255	8,402	1,620	5,329	934	3,638	48	206		~	4,857	17,775
	2,200	0,402	1,020	التدري	034	3,670	10	200			4,007	21,116
Hosiery: Cotton: United Kingdom	_	226,382	_	38,686	_	6,384	 -	5,568	_	_		277,020
British Possessions		16	_	366	-	_	l -	78	_	-		460
Germany	-	20,483	_	6,593		1,038	l -	1,105	_	13	_	29,232
Holland	_	1,255		352	_	160	_	272		_	_	2,036
Spain	_	489	_	289	l _	33	l _	737	_	_	_	1,546
Italy		1,744	_	7,858	_	1,443	l _	546	l _	_	_ '	11,591
Japan		2,023	_	2,194		254		203	_			4,674
United States		6,423		1,391		61		74	 	l _		7,951
	_	2,725	_	1,244	-	296	1 _	276		_		
Other Foreign Countries Total		261,539		58,976	<u> </u>	9,669	<u> </u>	8,859	<u> </u>	13	 _ _	339,056
Linen:		201,030		50,010	-	5,000		0,008				338,000
United Kingdom	-	6,140	<u> </u>	2,321	-	177	-	37	-	-	-	8,670
Foreign Countries	_	273		306	<u> </u>	25	-	14				610
Total		6,413	-	2,627	-	202	_	51	-	-		9,29
Silk:											·	
United Kingdom	_	754	_	696	 	4	-	41	-	_	-	1,490
India	_	_	-	2	-	114	-	-	-	-	-	110
Foreign Countries		104		134		10	-					248
Total	-	858	_	832	-	128	-	41			-	1,850
Woollen: United Kingdom	_	39,160		4,041		172		77				12.15
British Possessions		35,105	_	3,011				77		_	I -	43,456
Carmann		3,742		669	-	154	-		1 _	<u>-</u>	-	100
Italy	_	109	_	939	-	1	-	60	1 _	_	I -	4,63
Other Foreign Countries		1,431			-	48	-	15		I _	_	1,10
mate!		44,466	<u> </u>	450 8,101	 -	104 476	 	39	 	 -	<u> </u>	2,024
		24,400		0,101	<u> </u>	4/6		200				51,24
Implements: Agricultural: United Kingdom		90.00-	l	,,,,,,								
B	-	39,903	-	15,326	-	3,075	-	3,150	-	-	_	61,45
Dominion of Canada	-	1,120	-	1,941	-	_	-	1	1 -	-	-	3,06
ommonwealth of Australia.	_	280	_	477	-	-	I -	-	-	-	-	757
Denmark	-	1,145	_	514	-	-	-	93	-	-	-	1,75
Sweden	-	3,981	-	3,421	-	1	-	4	-	-	-	7,407
Germany	-	12,774	-	10,214	-	2,668	-	176	-	-	-	25,83
Belgium	-	1,950	-	813	-	-	-	-	-	-	-	2,76
United States	-	54,199	-	21,490	-	4,966	-	3,640	-	-	-	84,290
Other Foreign Countries		385		28		2		7			<u> </u>	424
Total	_	115,737	I -	54,224		10,712		7,071	-	-		187,744
20		į .	11	1	H		11		11	1	1	1

No. 13.—QUANTITIES and VALUE of PRINCIPAL AI ICLES (including BULLION and SPECIE, but excluding INTER-STATE TRADE) IMPORTED on PRIVATE ACCOUNT INTO BRITISH SOUTH AFRICA, VIA VARIOUS ROUTES—distinguishing the PRINCIPAL COUNTRIES of ORIGIN of the Goods—during the Year 1908—continued.

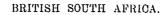
ARTICLES AND COUNTRIES	VIÂ C OF GOOD	APE HOPE,	VIÂ NA	TAI.	VIÂ DEI BAY	VOOV	Viâ Bi	EIRA.	VIÂ FEIR OVERL	RA AND AND,	Тота	.L.
or Origin.	Quantities.	Value.	Quantities.	Value.	Quantities.	Value.	Quantities.	Value.	Quantities.	Value.	Quantities,	Value
Implements—cont. Kajir Hoes and Picks:		£		£		£		£		£		£
United Kingdom	-	2,106	_	3,571	-	2,001	_	706	_		-	8,38
Foreign Countries		2,244		3,740		2,051		1,022		47	<u> </u>	1,42 9,81
Total								1,120			·	6,01
iron : Bar, Bolt, and Rod : United Kingdom	Cwts. 55,813	19,370	Civts. 31,999	11,043	Cwts. 75,883	27,371	Cwts. 3,273	1,249	_	-	Cwts. 166,463	59,03
Germany	-	-	2,779	817	1,189	311	99	35	-	_	4,067	1,16
United States	1,518	474	-	-	1,641	558	- 1	_	-	-	3,159	1,03
Other Foreign Countries	428	160	1,150	317	832	203	352	107			2,762	78
Total	57,759	20,004	35,928	12,177	79,545	28,443	3,724	1,391	_	-	176,958	62,0
Girlers, Beams, and Columns for Iron Buildings:		0.100		0.500		£ 000						20.0
United Kingdom	-	8,162	-	2,766	-	5,280	_		-			16,20
Dominion of Canada	-	461 6	_		_	343 26,100	_	-	_	_	_	90.1
Germany	_	250		124	_	-0,100	_	_		_		26,16 3
Belgium		405		923	_	6.267	_	1		_		7,59
Total		9,284		3,813		37,990		1				51,0
Pipes and Piping: United Kingdom		52,199		24,670		85,492		1,001		_		163,36
Commonwealth of Aus-	_		_	123	_		_		_		_	105,50
tralia. Germany	_	1,956	_	1,214	_	25,995	_	1,135		_		30.30
Belgium	_	69	_	23	_	71	_		_	_	_	18
United States	_	3,642	_	478	_	0,098	_	_	_		_	10,21
Total		57,886		26,508		117,656		2,136	-		-	204,18
Plate and Sheet, Plain: United Kingdom	Civts.		Cicts.		Cwts.		Cwts.				Cwts,	
	15,818	10.329	17,574	11,683	7,128	4,183	1,452	1,098	-	_	41,972	27,29
Foreign Countries	213	88	75	36	375	138	15	18			078	28
Total	16,031	10,417	17,649	11,719	7,503	. 4,321	1,407	1,116			42,650	27,57
Plate and Sheet, Corrugated: United Kingdom	Civts. 130,665	75,423	Cwts. 111,222	66,696	Cwts. 115,889	70,814	Cwts. 24,103	13,545	_	_	Custs. 381,879	226,30
Dominion of Canada	-	_	_	_	748	422	_	_			746	42
Germany	72	33	-	_	2,483	2,094	3	2	-		2,567	2,13
United States	12,445	6,827	4,467	2,580	1,573	916			-		18,485	10,3
Total	143,182	82,282	115,689	69,276	120,691	74,076	24,105	13,547	-		403,667	239,1
Jams and Jollies: (a)	Lbs. 574,006	10145	Lbs. 480,485	*******	Lbs.	10.513	Lbs. 81,078	0.000	Lbs.		Lbs. 1,536,974	49.4
United Kingdom	99,511	16,145	397,305	12,788 5,730	400,325 314,851	10,541 4,630	9,780	2,002 143	180	4	821,477	41,4 11,8
tralia. Other British Possessions	- 50,011	1,311	108	2	314,031	1,000	63	1	_	_	206	11,0
Foreign Countries	1,262	21	4,813	88	10,641	226	51	2	_	_	10,767	3
Total	674,809	17,616	882,711	18.608	725,853	15,398	91,872	2,148	180	4	2,375,424	53,8
Jewellery :												
Jewellery: United Kingdom		88,075	-	8,381	-	63	-	1,334	-	-	-	97,8
British Possessions		8	-	63	1 -	-	-	2		-	-	
Germany	-	1,128	_	348	-	80	_	88	-	_	-	1,0
Other Foreign Countries		1,080		392		— _		73				1,5
Total ;		90,291		0,181		143		1,497				101,11
Lamps and Lampware: United Kingdom		5,802	_	4,700	_	557	_	457	_	_	_	11,6
British Possessions	_	_	-	3	-	_	-	3	-	_	-	
Germany	-	5,483	-	5,414	-	768	-	355	-		-	12,0
United States	-	3,193	-	1,963	-	306	-	104	-	-	 -]	5 ,6
Other Foreign Countries		545	<u> </u>	1,153	<u> </u>	173		47				1,8
												31,2

(a) Including Jolly and Custard Powders.

No. 13.—QUANTITIES and VALUE of PRINCIPAL ARTICLES (including Bullion and Specie, but excluding Inter-State Trade) Imported on Private Account into British South Africa, viâ various Routes—distinguishing the Principal Countries of Origin of the Goods—during the Year 1908—continued.

ARTICLES AND COUNTRIES	OF GOOD	APE HOPE.	VIÂ N	ATAL.	VIÂ DE BA	LAGOA Y.	VIÂ B	EIRA.	Viâ Fbii Overi	RA AND	Тот	AL.
of Origin.	Quantities.	Value.	Quantities.	Value	Quantities.	Value.	Quantities.	Value,	Quantities.	Value.	Quantities.	Value.
Lard: United Kingdom	Lbs. 101,187	£ 2,135	Lbs. 150,432	£ 3,925	Lbs. 24,336	£ 749	Lbs. 25,701	£ 754	_	<u>£</u>	Llus. 301,656	£ 7,583
British Possessions			259	10	288	7	480	12	_	_	1,027	29
United States	1,127,970	22,705	323,960	6,503	198,617	4,346	50,516	1,156	–	_	1,701,063	34,710
Other Foreign Countries	4,861	90	8,610	190	2,208	60	_	_	_	_	15,879	340
Total	1,234,018	24,930	483,261	10,628	225,449	5,162	76,697	1,922	_		2,019,425	42,642
Leather and Leather Manufactures: Enamelled, Morocco and												
Enamelled, Morocco and Patent, in the Picce: United Kingdom	Lbs. 7,604	1,499	Lbs. 3,486	397	Lbs. Not stated.	96	Lbs. 203	14	-	_	Not stated	2,006
Commonwealth of Aus-	200	35	_	_	_	-	_	-	_	-	200	35
tralia. United States	34,623	4,992	3,386	630	Not stated.	209	_	_	_	_	Not stated	5,831
Other Foreign Countries	394	58	241	33	_		_	_	_	-	545	91
Total	42,731	6,584	7,113	1,060		305	203	14				7,963
Other kinds, in the Piece : (a)										! I		
United Kingdom	Lbs. 528,445	38,188	Lbs. 277,209	20,540	Lbs.	1 000	Lbs. 5,882	412		_	Lbs. 825,991	E0 900
Commonwealth of Aus-	850,981	41,541	127,330	6,587	14,455 12,897	1,060 6 93	443	28		_	991,651	58,200 48,819
tralia. Dominion of Canada	20,293	878	493	21	325	18	445	_ 20	_		21,111	
77-14-3 01-1-	44,446	2,575	6,527	504	1	22	200	26	_			915
Other Foreign Countries	5,394	633	14,251	968	483 805		897		_	_	51,656	3,127
Total	1,449,559		425,810			128		72			21,347	1,801
1000	1,710,000	81,815	920,610	28,620	28,965	1,919	7,422	538	-		1,911,756	112,892
Boots and Shocs : (b) United Kingdom	-	622,026	-	198,299	-	24,824	-	8,215		5	_	853,369
British Possessions		797	-	344	-	24	-	35	-	-	- 1	1,200
Germany	-	7,643	-	600	-	174	-	50	-		-	8,476
France	-	878	_	405	·	47	-	37	-	4114	-	1,367
Switzerland	-	1,108	-	1,000	-	115	_	_	-	_	-	2,223
Austria-Hungary		15,351	-	3,951	-	470	- 1	194	_	_	-	19,968
China	-	11	_	2,560	_	_	-	_	-	-	_	2,571
United States	-	26,687		4,554	-	398	-	32	-	_	- 1	31,671
Other Foreign Countries	~	633	_	123	l - i	89	-	7	- 1	-	-	852
Total		675,134		211,830	_	26,141	_	8,570	-	5	-	021,695
Saddlery and Harness: United Kingdom		20,828	_	10,341	_	771	_	803	_		_	82,743
British Possessions.	_	15	_	120	_	6	_	_ 003	_	-		141
7	_	396	_	266	_	35		30				727
Total		21,239		10,727		812		833				33,611
Other Manufactures :												
United Kingdom British Possessions	-	34,212	-	9,400	_	989	_	1,004	_	_	-	48,505
Germany	_	479 6,933	_	30 1 2,791	_	61 15	_	112		_	_	570 9,851
United States	_	679	_	428	_	1	_	5	_ !		_	1,113
Other Foreign Countries.	_	440	_	271	_	129	_	- 52		_		893
Total		42,743		12,920		1,195		2,073				58,931
		44,145		12,020		1,110		2,013	ا- مسد		_	10,031
Linen Manufactures: (See also "Hosiery.") Piece Goods:	1			,								1
United Kingdom	-	4,569	-	457	-	150	-	3	-	-	-	5,185
Foreign Countries		305	[13	_	6	1	2				326
Total		4,874		470	_	163		Б		_	_	5,511
Other Kinds: . United Kingdom	_	21,240	-	3,376		520	_	343	_	-	_	25,479
British Possessions	- 1	20	-	71		-	-	8	- }	-	' -	94
Germany	-	934	-	144	_	97		-	_	·- 1	-	1,175
Other Foreign Countries	-	692	-	115	-	72	-	25	-	1	_	100
Total		22,886		3,700		689		971			=	27,652
-		[+4		

⁽a) Exclusive of Pigskin, valued at £416, the quantity for which is not stated in the original returns.
(b) Including Slippers, Plimsolls, and Chinese Footwear.





No. 13.—QUANTITIES and VALUE of PRINCIPAL ARTICLES (including BULLION and SPECIE, but excluding INTER-STATE TRADE) IMPORTED on PRIVATE ACCOUNT into BRITISH SOUTH AFRICA, VIA VARIOUS ROUTES—distinguishing the PRINCIPAL COUNTRIES of ORIGIN of the Goods—during the Year 1908—continued.

ARTICLES AND COUNTRIES	VIÂ C OF GOOD	APE Hope,	VIÂ NA	TAL.	VIÂ DEI BAY	AGOA K.	VIÂ BI	RRA.	VIÂ FRII OVERL	A AND	Torz	L.
of Origin,	Quantities.	Value.	Quantities.	Value.	Quantities.	Value.	Quantities.	Value.	Quantities.	Value.	Quantities.	Value.
Live Stock:	No. 101	£	No.	£	No.	£		£		£	No.	£
United Kingdom	101	15,205	87	8,045	8	260	-	-	- 1	_	196	23,60
Commonwealth of Australia.	425	150	28	1,050	_	_		-	_	-	30	1,20
Argentine Republic	i l	4,734			_	_	_	-	_	-	425	4,7
Other Foreign Countries	533	20 210	115	9,095	8	260					5	1:
Total	033	20,310				200					656	29,6
Mules: German South-West	No. 69	708	_	_	_		_		_	_	No. 69	7
Africa Argentine Republic	78	1,180	_			_	_		_	_	78	1,1
Total	147	1,888							<u>-</u> -		147	1,8
Sheep and Lambs:	No. 26	211	No 25	352	No.			Parties.	No.		No.	
United Kingdom Commonwealth of Aus-	199	2,056	1		- ,,	- 00	_	_	-	-	51	5
tralia Other British Possessions	38	34	6,707	13,584	16	80	_	_	- 000	-	6,922	15,7
United States	. 77	760	67	905		_	- 1	_	630	157	668	1
Other Foreign Countries	64	1,002	61	559				_	_	_	144	1,6
Total	404	4,063	6,880	15,400	16	80			630	157	7.910	1.5
										101	7.010	18,7
Machines and Machinery: Agricultural: United Kingdom	_	18,946		15,388		755		1,281				
Commonwealth of Aus-	_	96		926			_	1,201	_	-		36,3
tralia Dominion of Canada		1,691		4,961		_	_	114	_	_		1,0
Germany	_	259		335		4,457		103	_	_	-	6,7
United States	_	14,770		9,833	i _	74		301	_	_		5,1 24,9
Other Foreign Countries	_	97	l _	29	 			165				29,0
Total		33,859	<u> </u>	31,471	<u> </u>	5.286		1,964				74,5
Bands and Belting for			<u> </u>									
Machinery: United Kingdom	_	52,637	_	24,986		4,938		4,223				
United States	-	2,211		5,145		7,978		29	_	-	-	86,7
Other Foreign Countries	_	38	_	20		572	_	7		_		15,3
Total		54,886		30,151	I	13,488	<u>-</u>	4,259				102,7
Electrical:					 	<u> </u>						100,1
United Kingdom	-	14,940	-	57 522	_	49,658	-	871	-	_	-	122,9
India	_	2.000	_	10.50	_	6 00 270	-		-	-	-	
Germany United States		3,588 32,744	_	10,565	_	93,779	_	145	_	-	_	108,0
Other Foreign Countries	_	324		2,961 203	_	121 723	_	0	_	-	-	36,3
Total		51,596	 -	71,251		144,287		1,524				1,2
			<u> </u>	12,61/1		471,401		4,0164				268,0
For Manufacturing Purposes: United Kingdom	-	25,921	-	47,574	-	3,467	-	303	_	_	-	77,2
British Possessions	-	50	l –	201.	 -	-	-	_	_		-	1
Norway	-	-	-	2,026	-	-	-	_	_	-	-	2,0
Germany	-	3,410	-	3,424	-	1,271	-	38	-	-	-	7,1
France	-	275	-	288	-	680	-	_	_	-	-	1,5
United States	-	3,849	-	676	-	3,830	-	31	-	-	-	8,8
Other Foreign Countries		537		703		286		18		_		1,
Total		34,042	-	53,982	-	9,534	-	390	-	-	_	97,9
Mining: United Kingdom	_	110,073		110,854		202,916		20 958		-	_	E10 1
Commonwealth of Aus.	ł		_	321	_	202,810	_	32,355 1,691		_	_	518,1 2,0
tralia Germany		2,646	_	3,291	_	86,408	_	1,451		_	_	93,
Belgium		7	_	90	_	2,367	_	103		_		3,0
Austria-Hungary	-	968	_	-	* -			177	_	_	_	1,1
United States	_	63,840		8,296	_	13,529		19,225	_	-	_	98,
Other Foreign Countries	-	25	_	226	_	801	_	20		_		1,0
Total		177,059	 	123,084		360,031		40,022				715,1
	<u> </u>		 	and the latest the lat								

No. 13.—QUANTITIES and VALUE of PRINCIPAL ARTICLES (including BULLION and SPECIE, but excluding Inter-State Trade) Imported on Private Account into British South Africa, via various Routes—distinguishing the Principal Countries of Origin of the Goods—during the Year 1908—continued.

Machines and Machinery -cont. Water Boring: United Kingdom	Quantities.				1		}}		Overi.		}	\ L.
—cont. Water Boring: United Kingdom		Value.	Quantities.	Value.	Quantities.	Value.	Quantities.	Value.	Quantities,	Valuo.	Quantities.	Value.
Water Boring: United Kingdom												
i	_	£ 26,761	_	£ 9,218	_	£ 13,438	_	£ 3,281	_	3		£ 52,678
British Possessions	_ [483	_	8	_·	58	_	595	_	_		1,142
Germany	_ [1,136	_	515	_	911	_	.`42	_		_	2,304
Belgium	_	131	_	5	_	2,038	_					2,174
United Status	_ 1	35,975	_	14,272	_	4,161		3,877	_		_	58,285
Other Foreign Countries	_	_ }	_	66	_	27		28	·		_	121
Total		64,486		24,084	_	20,631		8.103				117,364
Sewing Machines: United Kingdom		13,172		12,083		20		109				25,384
British Possessions	_	_	_	21	_	_			_	_	_	21
Germany	_	6,266	' -	2,270	_	853		84	_	_	-	0,473
United States	_	614	_	570	_	44		31	-	_	- 1	1,289
Other Foreign Countries	-	166	_	33		_	-	_	_		~	199
Total		20,248		14,977		917		224				36,366
All other Machines and Ma-										=		
United Kingdom	-	66,922	-	133,008	-	73,471	~	41,954	-	-	-	315,415
British Possessions	- 1	127	-	573	- [- [-	85		-	- 1	785
Germany	-	2,860	-	8,695	-	20,008	-	744	-	10	_	32,317
Franco	-	1,580	-	508	-	147	-	- (-	-	-	2,235
Austria-Hungary	-	1,518	-	25	-	_	-		_		-	1,643
United States	-	18,754	-	15,469	-	4,590	-	1,795	-	-		40,608
Other Foreign Countries.		563		937		168		325				1,093
Total		02,324	_	159,275	_	98,381		44,903	_	10	-	304,896
Malt:	Lbs.		Lbs.		Lbs.		Lbs.				I.bs.	
	2,677,959	16,757	4,204,444	26,102	1,265,580	7,887	13,608	116	-	_	8,161,591	50,881
Germany	365,853	2,779	110,550	859	2,832,457	16,502	100,388	866	-	-	2,915,247	21.006
Austria-Hungary	- d 400		481,098	3,582	496,626	4,354	9,570	84	_	_	967,292 14,650	8,020
Other Foreign Countries.	3,050,211	19,576	4,778,090	30,543	4,102,913	28,809	129,566	1,005			12,058,780	79,993
ļ		10,070	4,110,000			20,000						10,000
Manures: United Kingdom	-	14,536	-	16,766	-	390	-	11	-	-	-	31,703
India	-	- 1	-	5,967	-	-	-	-	-	~	-	5,967
Soychelles	-	- 1	-	2,887	-	-	-	-	- 1	-	-	2,887
Germany	-	1,201	-	5,274	- 1	- j	-	-	- :		-	0,535
Holland	-	9,682	-	108	-	-	-	-	-	- 1	-	0,770
Belgium	-	1,627	-	281	-	-	-	-	-		-	1.608
Argentino Republic	-	-	-	4,043	-	-	-	- [-	-	-	4,943
Other Fereign Countries.		1,073		441								1,513
Total		28,158		30,087		390		11				65,226
Moat: Fresh or Frozen:												
Beey's Commonwealth of Aus-	Lbs. 593,819	0,685	7.5s. 3,910,170	39,264	_	_		_ [_ [1.bs. 4,509,989	45,949
tralia. Argontino Republie	219,795	1,918	5,884,320	51,533	_	_	_	_	_	_	6,104,115	63,451
Uruguay	_	_	442,371	3,085	_	_	_ `	_	_	- 1	442,871	3,685
Total	813,614	9,603	10,242,801	94,482						-	11,056,475	103,085
-												
Mutton: Commonwealth of Aus-	I.bs. 444,066	4,197	6,280,026	68,490	-	_	Lbs. 1,094	11	-	- [5,734,186	72,698
tralia. Argentino Republic	35	1	520,553	1,781	-	-	_ [- 1	-	-	520,588	4,785
Total	444,101	4,198	6,809,579	73.374	-		1,094	11			7,254,774	77,483
Pork:	Lbs,		Lbs.								Lbs.	
Commonwealth of Aus-	-	-	7,600	160	-	-	-	-	-	-	7,860	160
United States	84,973	1,648	200	3							85,178	1,649
Total	84,973	1,646	7,809	163			-				92,842	1,809

(a) Including typowriters, traction engines, fire engines and appliances, cranes, elevators and lifts, mining buckets, fruit driers and evaporators, printing and bookbinding machines, sawing machines, wool, hay and wine presses, and pumps.

No. 13.—QUANTITIES and VALUE of PRINCIPAL ARTICLES (including Bullion and Specie, but excluding INTER-STATE TRADE) IMPORTED on PRIVATE ACCOUNT into BRITISH SOUTH AFRICA, VIA VARIOUS ROUTES—distinguishing the PRINCIPAL COUNTRIES of ORIGIN of the Goods—during the Year 1908—continued.

ARTICLES AND COUNTRIES	VIÂ O OF GOOD	APE HOPE.	VIÂ NA	ATAL.	VIÂ DEI BAY	AGOA	VIÂ BE	IRA.	VIÂ FEIR OVERL	A AND AND.	Тота	L.
of Origin.	Quantities	Value.	Quantities.	Value.	Quantities.	Value.	Quantities.	Value.	Quantities.	Value.	Quantities.	Value
Mest-cont.	Lbs.	£	Lbs.	£		£	I.bs.	£		£	Lbs.	£
Poultry and Game: United Kingdom	18,817	688	26,615	1,119	_	_	_		_	_	45,462	1,80
Commonwealth of Aus-	30,252	814	63,316	1,815	_		653	15	_	_	94,221	2,64
tralia. Russia	37,805	1,013	211,216	6,518	_	_		_	_	_	249,021	7,56
W. H. J. Chatan			27,000	900			_	_	_	_	27,000	96
	749	53	i i	361	_	_	237	- 10	_	_		42
Other Foreign Countries			9,260					10			10,246	
Total	87,653	2,598	337,407	10,713			890	25		_	425,950	13,3
Tinned, or similarly Pre-	Lbs.		Li s.		Lbs.		Lbs.		Lbs.		Lbs.	
served: United Kingdom	1	9 004	11	2 2 4 5	il .	1	i) :	3 400	1.03.		į	101
	75,453	3,884	58,786	3,345	30,111	1,412	37,259	1,460	-		201,609	10,1
Commonwealth of Australia.	43,858	922	47,491	1.200	312,723	5,230	47,272	1,118	_		351,342	8,4
Other British Possessions	10,121	477	10,811	479	4,741	187	72	4	-	_	25,775	1,1
Germany	9.773	596	4,729	312	4,948	242	1,859	65	-	_	21,309	1,2
Holland	3,149	177	9,599	431	9,176	427	96	5	-	-	22,020	1,0
United States	181,226	15,161	360,032	10,550	316,629	8,885	401,957	10,311	480	10	1,563,324	44,9
Uruguay	42,352	2,562	35,398	2,123	40,433	2,345	7,420	406	-		125,603	7,4
Other Foreign Countries	13,838	761	11,478	337	24,497	975	1,395	85		_	51,208	2,1
Total	682,768	24,543	538,354	18,777	643,258	19.703	497,330	13,454	480	10	2,362,190	76,4
Medicinal Preparations:										1134P		-
United Kingdom		33,352	_	21,995	l _	2,592	l _	1,360	_	1	_	59,3
British Possessions	_	118	_	565	! _	4	_	_	_			6
Germany		1,703	_	1,480	_	190	_	24	l _	_		3,4
France		675	_	820	_	39	_	12	l	_		1,5
United States	_	15,336		10,217		675		217				20,4
Other Foreign Countries	_	373		95	-	49		2				50,5
Total	- <u>-</u> -	51,557	<u> </u>	35,178		3,549	<u> </u>	1,615	<u> </u>			91,9
							ļ	-				
Milk, Condensed:	Lbs.	ļ	Lbs.		Lbs:		Lbs.				Lbs.	
United Kingdom	7,928,809	135,825	3,317,594	53,499	2,687,465	45,878	327,923	6,515	-	_	14,161,791	241,7
British Possessions	13.160	274	26,148	595	10,627	353	-		-	_	65,935	1,9
Norway	503,609	8,901	435,568	8,088	731,535	13,020	38,809	812	-	_	1,709,521	30,8
Germany	133,905	2,308	118,549	1,938	1,070,494	18,387	9,378	149	-	-	1,332,324	22,7
Holland	216,946	3,207	143,923	2,221	161,714	7,331	8,570	132	_	_	831,053	12,0
Switzerland	15,550	836	13,161	235	44,788	717	8,235	143	-	_	111,784	1,0
Austria-Hungary	129,108	2,039	48,759	837	121,358	2,170	225	3	-	_	302,450	5,0
United States	288,132	5,892	231,603	4,645	358,315	7,411	-	_	-	-	873,040	17,9
Other Foreign Countries	0,604	136	4,640	06	29,850	545	_	_	_	_	41,004	,
Total	9,263,823	159,401	4,239,744	72,197	5,520,146	95,824	393,138	7,751	-		19,422,851	835,1
Musical Instruments :	a										-	
United Kingdom	_	11 019		8,325		197	i _	452			l _	20,8
British Possessions	-	11,613	11	1	11	401	-	403		-		20,0
_	-	355	11	643	SI .		-	400	_	-	1 -	1
	-	23,960	li .	20,742	11	1,217	-	683	_	-	-	40,6
France	-	423	II.	1,252	#	18	-	_	_	-	_	1,0
United States	-	4,637	H	2,375	1	70	ii .	153	_	-	-	7.1
Other Foreign Countries.	<u> </u>	345		130		63	·II	24				
Total		44,233	_	33,466		1,885		1,312				80,8
Nitrates for Manufactur- ing Purposes:												
	J		I.ba.		I.b≠.				!	1	Lbs,	
United Kingdom	180	5	11	4	11	-	_	-	-	-	740	
Chili	27,038,507	125,491	11	18,526	10,288,070	47,455	-	-	-	-	41,636,689	191,4
					.,		U	1	15	I .	· = =0.000	i t
Other Foreign Countries			56,220	505	2,110	10					58,330	<u> </u>

No. 13.—QUANTITIES and VALUE of PRINCIPAL ARTICLES (including BULLION and SPECIE, but excluding INTER-STATE TRADE) IMPORTED on PRIVATE ACCOUNT into BRITISH SOUTH AFRICA, VIA VARIOUS ROUTES—distinguishing the PRINCIPAL COUNTRIES of ORIGIN of the Goods—during the Year 1908—continued.

OF ORIGIN.				'				1	l			
[Quantities.	Value.	Quantities.	Value.	Quantities.	Value.	Quantities.	Value.	Quantities.	Value.	Quantities.	Value.
Oilman's Stores: (a) United Kingdom	_ }	55,153	_	£ 23,185	_	£ 11,917	_	£ 1,704	_	_	_	£ 92,049
British Possessions	-	420	-	508	_	15	-	5	- 1	-	-	948
Germany		2,383	-	1,291	- 1	389	i – i	47	-	-	-	4,110
Belgium	- Ì	2,278	-	579	- 1	5	-	- [-	-	-	2,869
United States	· -	7,285	-	5,606	- :	1,474	-	170	-		-	14,535
Other Foreign Countries.		1,547		708		283		6				2,544
Total	-	69,088	_	31,877	-	14,083		2,022	_	_		117,048
Oils: Engine and Machine: United Kingdom	Gallons. 61,668	4,880	Gallons. 48,975	3,738	Gallons. 35,520	2,994	Gallons, 106,234	8,074	-	-	Gallons 252,397	19,680
British Possessions	56	7		-	_		1	1	-	-	57	8
United States	308,646	15,009	374,514	20,525	653,994	27,757	24,196	1,864			1,361,350	65.155
Other Foreign Countries.	1,065	158	4,329	290	23,887	695	455	25			20,736	1,160
Total	371,435	20,052	427,818	24,553	713,401	31,446	130.886	9,961		_	1,643,540	80,015
Linseed: United Kingdom	Gallons, 147,020	14,144	Gallons. 06,235	5,977	Gallons. 57,538	5,059	Gallons. 5,643	542	-	_	Gallons. 276,434	25,723
India	-	-	200	38	-	-	-	-	-		200	38
Foreign Countries	1,531	184	845	81	14,328	467	-	-	-		16,704	732
Total	148,551	14,328	67,280	6,088	71,864	5,526	5,643	542			293,338	26 493
Mineral (Paraffin): United Kingdom	Gallons. 84	2	Gallons.	1	Gallons.		Gallons.	4	_	_	Gallons 159	
Straits Settlements	- 1	-	- 1		31,018	551	_	_	- 1	-	31,018	65
Dutch East Indies	_]	-	280,289	6,586	120,637	2,621	-		-		400,926	9,207
United States	5,517,125	151,520	1,481,073	40,060	1,909,161	51,381	149,366	6,339	- 1	_	9.056,725	249,30
Other Foreign Countries	70	2					2,153	110			2,223	115
Total	5,517,279	151,524	1,781,366	40,647	2,060,816	54,55	151,590	0,453		_	9,491,051	259,180
Opium: United Kingdom	·Lbs. 41	44	Lbs. 59	48	Lbs.	1	-	-	_	_	Lbs. 101	95
Dominion of Canada	-	-	. 3	2	-	-	-	-	-	-	8	
Porsia	898	551	3,639	2,058	7	6	-	-	-	-	4,542	2,618
Other Foreign Countries	295	212	274	188	227	104					798	50
Total Paints and Colours:	1,232	807	3,976	2,206	235	111		-	_	_ ====================================	5,442	3,21
Ochre: United Kingdom	Lbs. 2,260,046	6,533	Lbs. 67.160	199	Lbs. 3,308	15	۰	_	_	-	I.bs. 2,330,514	0,747
France	3,576	8									3,576	
Total	2,263,622	6,541	87,160	100	3,308	15		-		_	2,834,000	0,750
Turpentine: United Kingdom	Gallons. 7,117	804	Gallons. 1,597	161	Gallons. 2,985	312	Gallons.	58	_	_	Gallons. 12,121	1,935
United States	49,979	6,838	25,494	3,543	22,455	3,200	1,829	289	_	-	, 99,757	18,870
Other Foreign Countries	228	24	50	6	80	0	600	73	_	_	958	119
Total	57,324	7,668	27,141	3,710	25,520	3,530	2,851	418	_	_	112,830	16,32
Varnish: United Kingdom	Gallons, 22,286	7,869	Gallons. 8,721	3,991	Gallons. 2,266	582	Gallons. 1,303	529	_	_	Gallons, 34,576	12,97
United States	2,205	509	1,307	847	271	114	_		_		3,783	870
Other Foreign Countries	1,762	530	227	34	135	39	_		_		2,194	60
Total	28,253	8,908	10,255	4,272	2,672	735	1,303	539			40,483	14,44
Water Alints (Distempers): United Kingdom	_	2,463	_	1,016		263		5	_	_		8,74
Commonwealth of Aus-	,	-	-	13	-	-	_	-	_	-		1
United States		1,311	-	1,072	-	765	-	-	-	-	-	8,14
			1	189	li	3	H		H	i .	1.	
Other Foreign Countries Total		3,818		2,290		1,033,		- 6				7,146

(a) Inclusive of blacking, blue, emery, glue, resin and starch.

No. 13.—QUANTITIES and VALUE of PRINCIPAL ARTICLES (including BULLION and SPECIE, but excluding INTER-STATE TRADE) IMPORTED on PRIVATE ACCOUNT into BRITISH SOUTH AFRICA, VIA VARIOUS ROUTES—distinguishing the PRINCIPAL COUNTRIES of ORIGIN of the Goods—during the Year 1908—continued.

ARTICLES AND COUNTRIES	VIÂ C. OF GOOD	АРЕ Норе.	VIÂ NA	ATAL.	VIÂ DEI BAY	YOBY	Viâ Bi	IRA.	VIÂ FEIR OVERL	A AND AND.	Tora	L.
of Origin,	Quantities.	Value.	Quantities.	Value.	Quantities.	Value.	Quantities.	Value.	Quantities.	Value.	Quantities.	Value.
Paints and Colours—cont. Other Paints and Colours: United Kingdom .:		£		£ 17,701		£ 10,304	_	£ 2,519	_	£	_	£ 60,653
	-	30,129 21	_ !	113		3	_	5,010	_	_	_	137
British Possessions.	_	324		833	_	585	_	153		_	_	1,900
Germany	_	1,374	_	164		533		10	_		_	2,081
Holland United States		2,722		2,728	_	542	'	158	_	_	_	6,150
Other Foreign Countries	_ !	216	_	125	_	83	_ ;	2	_	_	_	426
Total		31,786		21,664		12,050		2,847				71,347
Paper: Bags: United Kingdom		14,738	_	3,396	_	2,519	_	291	_	_		20,974
Dominion of Canada	_	23	_	-	_	_	_	_		_	_	23
United States	_	1,018	_	938	_	1,006	_	10		_	_	2,072
Other Foreign Countries	_	780	_	682		71	_	59	_	-	_	1,593
Total		16,559		5,016	<u> </u>	3,626		360			_	25,561
Hanging or Wall: United Kingdom		18,059		4,437	_	1,129	'i _	143	_			23,768
		1,801		909	_	178	_		_		_	2,888
Germany Other Foreign Countries		296	_	226	_	28	_	1	_	·	-	551
Total		20,150		5,572	<u> </u>	1,335		144				27,20
-			-									
Printing:			H .	,	H	١.		i •				24.00
Printing: United Kingdom	_	42,361	-	16,218	-	5,863	_	464	-	-	-	61,904
Dominion of Canada		19,629	-	14,744	-	336	-		-	-	-	"34,70t
Sweden	-	2,684	-	211	-	484	-	4	_	_	_	3,383
Germany		5,303	_	1,198	-	212	-	3		_		0,710
Belgium	-	1,264	-	028	-	102	-	1		_		, 2,200 1,740
Other Foreign Countries.		1,234	 -	494	 -	20	<u> </u>	471			 -	113,75
Total		72,478		33,793		7,017		4/1		-		
Wrapping:												1.00
United Kingdom :	·† -	9,475	1	8,400	-	1,118	-	270	_	_		14,27
British Possessions		10	1)	5	_	_	_	- ₌ ,	_	_		10,00
Sweden		10.188	1	3,789	_	2,966	_	54				2,95
Norway	. _	1,424	11"	1,282		246		64		_	l <u>-</u> :	7,70
Germany		4,490	li	2,049	11	1,191		1	_	_	_	1,39
Holland		1,240 2,613	11	118	11	1		l _ `	_		_	3,40
Belgium Other Foreign Countries.] _	802	li .	1 479		315		2	_	_	-	1,07
m.a.l	`	30,342	-	11,363	<u> </u>	5,005		400	 			17,90
Total		30,31		11,,00		0,000			-		-	
Ferfumery: United Kingdom			. [ann		473		١,	l _	10,46
	. -	11,490	1	6,875	11	630	13	1	[]	<u> </u>	1 _	8
_	' -	10	11	67	11	5	#	105	11	_	I _	2,65
	. -	2,172	l)	1,033	11	106	H	123	li	_	1 -	4,00
		2,059	li	1,065	jj	53	11	27	li .	_	_	4,10
Other Foreign Countries.] _	64	it	63	11	15	B	4	il	_	_	14
m-1-3		18,100		11,393	-	888		739	 	1		31,12
	`		-	=		-			<u></u>		=	├ ┈
Photographic Materials	:	1		1							1	22,06
United Kingdom	-	10,353	11	5,055	11	366	-	204	·I -	-		33,00
1 ''''	• !	1	11	8	1	-	-	-	. -	-	1 -	3,51
	• -	1,80	11	586	!!	97	(1	37	11	_	1 =	8,49
United States	·	4,725	il .	1,584	11	19	il	167	I I	_	1 -	91
Other Foreign Countries.		55		336		-		- 19	_	<u> </u>		32,0
Total -		23,44		7,57		489) II -	501				

No. 13.—QUANTITIES and VALUE of PRINCIPAL ARTICLES (including Bullion and Specie, but excluding Inter-State Trads) imported on Private Account into British South Africa, via various Routes—distinguishing the Principal Countries of Origin of the Goods—during the Year 1908—continued.

ARTICLES AND COUNTRIES	VIÁ O OF GOOD	APE Hope.	VIÂ N	ATAL.	VIÂ DRI BA	LAGOA Y.	Viâ Bi	eira.	VIÂ FEIE OVERI	RA AND AND.	Тот.	AL.
OF ORIGIN.	Quantities.	Value.	Quantities.	Value.	Quantities	Value.	Quantities	Value.	Quantities.	Value.	Quantities.	Value
Pickles and Sauces : United Kingdom	Lbs. 368,045	£ 11,389	Lbs. 229,395	£ 7,159	<i>Lhs.</i> 158,281	£ 4,950	Lbs. 47,130	£ 1,654	Lbs. 30	£	Lbs. 802,881	25,15
British Possessions	12,101	252	7,897	162	2,355	69	1,950	61	-	_	24,309	, ō
United States	12,118	489	5,494	212	9,265	328	592	35	1 - 1		27,469	1,06
Other Foreign Countries	7,500	110	27,036	267	2,207	71	737	.18			37 30	
Totál	399,761	12,240	269,822	7,800	172,108	5,418	50,415	1,771	30	2	892,139	27,2
Plate, Silver and Plated- ware: United Kingdom	_	51,525	_	22,420	_	261	_	960	_		_	78,10
British Possessions		33	_	213	_	-	-	9	-	_	-	. 2
Germany	-	3,553	_	3,048	-	419	-	54	-	_	-	7,0
United States	-	1,047	-	40	-	-	-	1	-	_		1,0
Other Foreign Countries	-	365	-	487	-	40	-	3	-			- 8
Total		59,523		26,208		723	_	1,027	-		-	87,4
Potatoes: United Kingdom	1,096,897	3,521	Lhs. 1,240,725	3,961	I,bs. 23,790	98	Lbs. 144,710	506	-		2,500,122	8,0
British Possessions	450	1	19,020	49	170	2	15,585	50	-	_	35,225	1
Germany	440,592	969	25,948	67	-	<u> </u>	20,510	80	-	_	493,050	1,1
France	5,726,350	12,998	1,292,183	3,599	32,700	95	22,400	60	-	_	. 7,073,583 ·	16,7
Other Foreign Countries .	494,969	1,194	170,724	506			48,560	321	-		714,253	2,0
Total	7,759,258	18,683	2,748,550	8,182	56,660	195	257,765	1,017		-	10,822,233	28,0
Railway Materials: Locomolines: United Kingdom		4,558	_	234			_	2,937	_	_	_	7,7
Germany	_	17	_	, 796	_	383	_	_	_	_	_ ^	1,1
	_	11		, 100	_	3,773	_	_	_			8,7
Total		4,575		1,030		4,156		2,937	_			12,6
Ratis					-	·						
United Kingdom 4	-	3,321	-	2,507	-	331	-	8,774	-	- ,	-	14,9
Germany	-	14	-	4,109	-	10,169	-	75	-	-		14,3
Bolgium								148			<u> </u>	1
Total	-	3,335	- 1	6,616		10,500		8,097		-	-	29,4
Holling Stock: United Kingdom		638	_	2,970		4,915	_	11,774	_	_		,20,2
	_	115	_	5,317	_	7,210	_	247			_	12,8
Trultad Pintos	_	39		9	_	_	-	46	_	_	_	
Total		702		8,296		12,125		12,069	_			33,2
Other Materials : United Kingdom		444		1,597		1,961		9,830			-	13,8
Commonwealth of Aus-	_		_	631	_	726	_		_	_	i 1	1,8
tralia. Germany	_	127	_	4,960	_	4,396	_	68	-	-	-	9,5
Dutch East Indies	_ 1	1,187	_		_	_	- 1	-	-			1,1
Other Foreign Countries	- 1	640	-	24	_	21	-	129	-			,, §
Total		2,318		7,202	-	7,107	-	10,027	-			26,6
toe : United Kingdom	7.bs. 116.078	. 734	1.hs. 319,798	1,611	I.bu. 43,450	270	I.bs. 9,630	70	Lbs.		1.bs. 489,554	- 2.69
India	18,014,851	68,422	32,107,851	100,730	11,711,173	54,043	2,204,305	11,293	- 1		69,638,080	202,49
Hong Kong	1002,848	4,115	352	1	_	_		- {	-	-	903,100	4,1
Other-British Possessions	199,375	402	_	_	240	3	-			- ·	99,515	41
Germany	141,434	673	156,786	657	23,181	168	2,750	15	-		'324,151	1,5
Holland	139,874	780	100,794	631	572,006	3,910	14,447	94	-		827,121	6,43
Dutch East Indies	1,201,949	8,120	103,547	638	636,826	4,179	7,330	67			2,012,052	11,20
Madagascar	- 1	-	1,472,085	5,455	-	-	98,000	492		- 1	1,568,055	5,9
Spain	_	-	1,584,036	6,682	-	-	[-	·'- \	1,581,030	6,6
Slam	2,796,760	13,558	-	. 17	485,028	3,024	9,632	. 58	-	· `	3,202,320	16,5
China	279,601	1,322	2,579,304	9,890	_	-	-	. –	1,850	17	2,800,947	ii,i
Other Foreign Countries.	7,710	72	2,192	15	20,945	184	-1,540	16		, - 1	32,387	26
Other Latertin Conferrout !					13,493,749	1 14 1 1	2,315,534				اختنبنا	

No. 13.—QUANTITIES and VALUE of PRINCIPAL ARTICLES (including Bullion and Specie, but excluding Inter-State Trade) Imported on Private Account into British South Africa, via various Routes—distinguishing the Principal Countries of Origin of the Goods—during the Year 1908—continued.

ARTIOLES AND COUNTRIES	VIÂ C OF GOOD	APE Hope,	Viâ N.	ATAL.	VIÂ DEI BA	AGOA 7.	Viâ Bi	EIRA.	VIÂ FEII OVERL	RA AND AND.	Тота	L.
of Origin.	Quantities.	Value.	Quantities.	Value.	Quantities.	Value.	, Quantities.	Value.	Quantities.	Value.	Quantities.	Value.
Sheep Dip: United Kingdom		£ 42,060	-	£ 7,724	-	£ 2,795	_	£ 292	_	£	_	£ 52,871
Commonwealth of Aus-	_ i	103	-	8	-	!	-	-	-	_	_	111
tralia. Germany	- ;	1,444	- '	-	- 1	-	-	-	_		_	1,444
Austria-Hungary,	_	5,264	-	1,020		-	_	_	_	-	_	6,281
United States	- 1	8,983	-	2,291	_ !	_	-	195		_		11,469
Other Foreign Countries		219	_ '	899	l _ i	_	_		_	_	l _	1,118
Total		58,073		11,942	<u> </u>	3,795		487			 	
Silk Manufactures:				,		2,100						73,297
(See also "Hosiory.") Piece Goods:												
United Kingdom	- ,	3,544	-	162	-	21	-	18	-	_	_	3,745
British India	_	174	_	118	- 1	11	_	131	-	_	-	431
France	_ ;	3,421	_	234	_	- :	-	_	_	_	l – i	3,655
Switzerland	- i	4,272	_	39	_	_	_	_	_	_	_	4,311
China	_ !	808	_	397	_	_	_,	_		_	_	1,203
Japan		5,078	_ !	2,062	_	14	_	_	_	_	_	7,154
Other Foreign Countries	· _	2,520	_	52	_						_	
Total		19,815	<u> </u>	3,064		46		140		<u> </u>		2,572
				0,001				140				23,074
Other Kinds: United Kingdom	_	10,776	- "	542	_	56	_	58	_	_		11,430
India		337	_	3,258		161		49	_	_	_	3,803
Other British Possessions	_	6	_	9		_					_	
France	_	1,274	_ ;	67		_	l _	12				15
		1,281		38		- 5	_			-	-	1,353
	_	- 1	_		_		_	1	_	_	-	1,305
Japan		3,558	_	2,155	_	220	_	85	_	_	-	6,018
Other Foreign Countries.		921		548		4		39				1,510
Total		18,133		6,613		446		242	_	-		25,434
Soap: Common, and Brown:	Lhs.		Lbs.		Lbs.		Lbs.	**************	Lbs.		Lbs,	
United Kingdom	10,728,154	94,473	3,319,671	34,781	4,609,655	48,640	496,384	•5,377	1,120	8	10,162,987	183,278
Commonwealth of Aus-	35,000	309	,253,000	2,244	-		-		-	_	288,000	2,553
other British Possessions	8,257	81	-	-	224	1	-	_	-	-	8,481	82
United States	161,078	1,034	33,700	217	1,095	13	233	3	-		197,006	1,297
Other Foreign Countries	5,452	102	9,045	118	29,429	384	10,810	108	-		61,745	712
Total	10,946,841	95,998	3,015,419	37,390	4,040,403	40,038	507,436	5,488	1,120	8	19,711,219	187,022
Tollet:							Lbs,					
United Kingdom	1.bs. 351,441	18,065	Lbs. 142,602	0,401	Lbs. 128,092	4,652	13,120	681	-		035,255	24,709
Commonwealth of Aus-	-		98	9	-	-	-	_	-		98	ů
United States	72,017	4,988	53,429	2,614	4,584	385	681	114	-	-	131,331	8,101
Other Foreign Countries	15,343	0.50	12,161	407	4,585	135	550	49	-	_	32,038	1,217
Total	439,430	18,670	208,290	9,431	137,241	5,172	14,351	844			700,312	84,126
Spirits:						-						
Brandy: United Kingdom	Gallons. 323	251	Gallone.	120	Gallons.	14	Gallons.			_	Gallons. 463	385
Commonwealth of Aus-	_ 040		20	11	_ "					_	20	1
tralia	15,729	13,549	1		12,020	8,841	1,847	1,020		_	58,220	11 <u>.</u> ໂເດລະ
Other Foreign Countries.	70	23	27,715	22,595 386	289	127	1,017	1,020			1,417	40,91 <u>4</u> 538
			1,053				<u></u>					
Total	16,123	15,823	28,898	23,112	13,252	8,082	1,853	1,931		_	66,125	47,848
Gin: United Kingdom	Gallons, 10,530	2,367	Gallons, 10,692	2,396	Gallons. 2,030	524	Gallons, 1,829	358			Gallons 25,081	5,618
Holland	14,248	1,875	68,566	8,273	13,837	1,807	788	133	_	_	97,437	12,088
Other Foreign Countries	348	137	586	207	173	18	34	14			2,141	376
man i	25,194	4,379		10,876	18,040	2,349	2,651	505	-		123,669	18,109
• •		41018	79,844	10,010	ll	6,010	l	000				<u> </u>
Whiskey United Kingdom	Gallons, 155,870	70,577	Gallons, 220,253	96,360	Gallons. 69,679	-83,033	Gallons. 33,261	14,998		-	Gallons, 479,062	215,868
Dominion of Canada	:560	289	876	448	35	18	30	16	_		1,501	789
Poreign Countries	244	1 140		, T	78	42	13	9			335	191
			1				·					
Total	156,674	71,006	. 231,128	: :96,806	69,792	33,993	33,304	15,033	l	1	480,898	216,828

No. 13.—QUANTITIES and VALUE of PRINCIPAL ARTICLES (including BULLION and SPECIE, but excluding Inter-State Trade) imported on Private Account into British South Africa, vià various Routes—distinguishing the Principal Countries of Origin of the Goods—during the Year 1908—continued.

of Ohioin. Spirits—cont. Other kinde: (a) United Kingdom British West Indies Other Foreign Countries	Quantities.	Value.	Quantities.	(
British West Indies			1 1	Value.	Quantities.	Value.	Quantities.	Value.	Quantities.	Value.	Quantities.	Value
British West Indies		£ 236	_	£ 422		£ 64	-	£ 72	_ [Ŧ.	_	£ 75
France	_	674		3,759		683		88	· _	_	_ ;	5,2
	(1,575		1,624	_	375	_ i	220			_ !	3,7
Other Foreign Countries		624		691	_	200	_	63	_	_	_	1,5
(0)1	 ,	3,109		6,496		1,322		443				11,3
Total		3,108		0,320			i:					
Sporting Goods: United Kingdom	_	38,502		14,597	_	581	- !	1,165	-	- 1	-	54,8
British Possessions	- ,	22	_	386	- 1	23	· _	36	_	- 1	-	4
France	_	1,073	_	267		11	. – į	'	: -	-	-	1,
United States		1,910	_ ;	362 '	!	- ;	_	1	-		-	2.5
Other Foreign Countries	- ;	529		370	: _	8 '		7	-	-	-	•
Total		42,036		15,962		623		1,209	_		_	59,
						 ;						
Stationery: (b)]	.=== !		22.00		7,938	' _ i	5,508	_	1	_	255,
United Kingdom	- !	178.851	-	62,905	-	27		13	_	_ '	_	
British Possessions	,	419	- :	462	-	18		3				1,5
Sweden	- 1	261	- 1	1,253	1	1,514		254	_		_	22,
Germany	-	14,615	:	5,925		123	_	1.		_	_	3,
Holland	-	2,111	- !	1,121	-	6					_	1,
Belgium	- ;	1,116	·	55	_		. –	_		_		2
France	- 1	1,168	-	1,055	-	144 (; -	5	, -			2,
Austria-Hungary	-	1.770	- i	438	-	9	-	62				15.
United States	-	11,539	-	3 269	-	429	_	151	_		_	13,
Other Foreign Countries		518		628		63		85				
Total	-	212391	-	77,111	_	10,271		6,082		1		305,
tearine, xcc under "Tallow" and "Wax."									-			
iteel: Bar, Block and Ingot:	Curts.		Cints.	12,033	Curts. 77,404	77,019	Cwts. 7.075	9,514		_	Cucts. 126,973	113,
United Kingdom	-14,440	15,143	28,054 41	26	1,812	1,263		_	ı _		3,459	4,
Sweden	1.606	3,021	186	236	9,148	3,361	_	_			9,462	3,
Germany	128	29	: 1	295	1,122	296	_	_	_	_	4,015	1,
Belgium	1,290	503	1,603	*	1,122		l _ i	_	_	_	48	
France	-	;	48	25	2004	962				_	3,736	1,
United States	103	47	9	6	3,624	82,901	7,075	9,514			147,693	123,
Total	17,567	18,743	29,941	13,621	93,110	02,001						
Plate and Sheet:	Curts. 6,547	3,170	Civts. 21,357	8,754	Cwts. 63,757	30,691	Cwts. 1,553	641	_	_	Cicts. 96,214	43,
United Kingdom		.,,,,,	_	_	1,522	881	_	-	-	-	1,522	
Sweden	4	2	1,680	576	32,236	9,285		_		_	33,920	9,
Germany	290	85	2,298	535	1 1	3,429	73	23	_	_	14,754	4,
Belgium	200	16	557	163	51,116	15,234	5	3	-	_	51,707	15
United States	6,870	3,273	25,892	10,028	163,721	59,520	1,631	667		_	198,117	73,
Total		0,210					7.2.0		Lbs.		J.hs.	
Sugar: United Kingdom	1.bx. 070.543	7,653	1.bs. 373,685	3,387	I.bs. 462,299	4,240	I.bs. 93,041	749	Lbs. 1,170	13	J.hr. 1,900,738	16
Mauritius	44,694,193	211,725	3,652,180	21,206	2,649,355	18,252	72,033	411		-	51,057,761	281
Commonwealth of Aus-	27,608,348	150,144	2,656,020	14,723	2,766.702	16,819	67,927	376	210	2	\$3,099,205	182
tralia. Other British Possessions	62,372	403	19,772	141	50,882	295	489	7	-	-	133,515	١
Germany	1,117,543	6,816	v3,200	632	145,370	4,139	1,068,741	6,450	-	-	2,724,854	18
Holland	583,154	3,540	10,322	81	21,113	143	2,240	14		ļ -	596,820	3
Dutch East Indies	200 320	1,680	1	3,987	87,800	491	74 340	415	- ~	-	1,188,256	6
Belgium	280,957	1,562	5.478	40	1,209	.11	-	-	<u> </u> -	.,	593,614	1
Austria-Hungary	215,099	1,288	5,712	34	224	2	132,190	743	-		\$53,195	.2
Other Foreign Countries	118,853	814	10,730	141	3,880	46	. 4,338	43		<u> </u> ,	137,801	3
Total	ar 260 010	.	7,551,057	44,371	6,188,834	44,438	1,515,309	9,208	1,380	. 15	:91,495,798	513

(a) Including sweetened spirits and liqueurs, but excluding methylated and periumed spirits.
(b) Including cardboa-1 boxes, playing cards, ink, and printed matter.

(b) Including defined to

No. 13.—QUANTITIES and VALUE of PRINCIPAL ARTICLES (including Bullion and Specie, but excluding Inter-State Trade) imported on Private Account into British South Africa, via various Routes—distinguishing the Principal Countries of Origin of the Goods—during the Year 1908—continued.

ARTICLES AND COUNTRIES	OF GOOD	APE HOPE.	VIÂ N.	ATAL.	VIÂ DEI BAY	AGOA	Viâ Bi	EIRA.	VIĀ FEII OVERL	RA AND AND.	Тотя	L.
op Origin,	Quantities.	Value.	Quantities.	Value.	Quantities.	Value.	Quantities.	Value.	Quantities	Value.	Quantities.	Value
Sugar—cont. Glucose:	Lbs.	£	Lbs.	£	Lbs.	£		£		£	Lbs.	£
United Kingdom	761,695	3,737	360,149	1,707	85,411	412	-	=	_	<u> </u>	1,207,235	5,85
Germany	1,221	6	2,352	9	-	- :	-	_	-	_	3,576	1
United States	841,553	4,210	169.896	757	<u>C68</u>						1,012,117	4,97
Total	1,604,472	7,953	532,397	2,473	86,079	416	-		-	_	2,222,948	10,84
Golden Syrup: United Kingdom	1.bs. 2,880,914	27,417	Lbs. 1,209,680	11,679	1.bs, 2,761,038	26,729	Lbs. 110,664	1,113	_	_	1,bs, 6,982,236	66,93
Mauritius	-			-	22,400	140	-	-	-	-	22,400	14
Foreign Countries	1,169	21	266	6	112	3					1,517	3
Total	2,882,083	27,438	1,209,946	11,685	2,803,550	26,872	110,664	1,113	-	-	7,006,243	67,10
Molasses and Treacle: United Kingdom	Lbs. 11,248	109	1.bs. 5,099	58	Lbs. 12,172	130	Lbs. 1,040	10	_	_	1.bs. 29,559	30
British Possessions	46,882	170	8,930	57	3,155	23	128	2	- 1	_	59,095	25
Foreign Countries	50	1	133	1								:
Total Tallow and Stearine Grease:	58,180	280	14,162	116	15,327	153	1,168	12			88,837	56
Tallow: United Kingdom	Lb*. 120,567	1,660	Lbs. 26,162	350	Lbs. 72,856	1,031	Lbs. 5,559	80	-	_	Lbs. 225,144	3,12
Commonwealth of Aus- tralia.	507,888	6,603	807,249	10,443	105,808	1,493	364	5	-	-	1,421,309	18,54
Dominion of New Zealand	-	-	11,984	163	-	-	- :	-	-		11,984	16
Foreign Countries	13,626	303			5,094	69			_	_	18,720	37
Total	642,081	8,566	845,395	10,956	183,758	2,593	5,923	85	-		1,677,157	22,20
Stearine Grease: United Kingdom	Lbs. 221	4	1.bs. 158,637	1,494	Dbs.	_			_		Lbx. 158,861	1,49
Holland	22,352	354	-	-	-	-	_	-	-	_	22,352	35
Belgium	66,000	1,131	-	-	228,480	3,963	- 1	-	-		294,480	5,09
United States	93,159	1,207	45,360	429	-	- 1	-	-	-		138,519	1,63
Total	181,735	2,696	203,997	1,923	228,480	3,963					614,212	8,58
Tea: United Kingdom	Lbs. 589,806	29,896	Lbs. 206,540	11,232	Lbs. 68,859	3,955	Lbs. 65,974	3,990	Lbs. 120	8	Lbs. 931,299	49,08
India	398,523	19,156	152,128	6,373	75,500	4,122	5,373	261	_	_	631,524	29,91
Ceylon	1,360,128	64,474	1,203,379	52,262	286,376	15,443	24,878	1,447	-	_	2,874,761	133,62
Other British Possessions	-	-	3,328	131	1,815	61	-	-	-	-	5,143	19
China	141,111	4,190	22,834	843	1,847	79	374	30	-	_	166,166	5,14
Other Foreign Countries	721	33	1,481	54	1,640	73	150	8	-	-	3,992	16
Total	2,490,289	117,749	1,589,690	70,895	436,037	23,733	96,749	5,730	120	8	4,612,885	218,12
Tin: Plate and Sheet: United Kingdom	Cwts. 22,321	13,809	Cwts. 9,104	5,546	Cwts.	593	Civts.	12	_	_	Cwts. 32,203	19,96
Germany	8	5	1	5	213	216	_	2	_	_	222	22
Total	22,329	13,814	9,105	5,551	975	809	16	14		-,	32,425	20,18
Manufactures: United Kingdom	-	8,009	_	9,002	_	1,025	-	827	_	_		19,46
British Possessions		75	-	7	-	-	-	13	-		-	ę
Germany	-	1,755	-	8,894	-	519	-	1,605	-	8	-	12,78
United States	-	4,032	-	208	-	7	-	4	-	-	-	4,25
Other Foreign Countries		116		535		75		295				1,0
Total	_	13,987	-	19,246	-	1,626	-	2,744	-	8	-	37,61
Tobacco: Unmanufactured: United Kingdom	Lbs. 77	5	Lbs.		Lbs.		I.bs.				Lbs. 77	
Nyasoland Protectorate	_ `	_	_	_	53,596	1,460		_			53,596	1,46
Other British Possessions	205	-39	15	_	29	52	_	_	_	_	339	1,2
Dutch East Indies	1,249	111	21,263	2,238	100	9	_		_		22,611	2,3
Turkey	108,153	8,732	2,381	224		_ `	4	1	_		110,538	8,9
United States	983,258	37,078	6,411	286	_	_	846	52	-	_	990,515	37,4
Other Foreign Countries	5,083	257	2,110	187	2,327	144	4,441	143	_`	_	13,961	.,,,,
Total	1,098,115	46,220	32,179	2,883	58,053	1,865;	5,291	196	<u> </u>		1,191,637	50,9
	1	1	1	-10017		-,,			§	ì	1	1 ~

No. 13.—QUANTITIES and VALUE of PRINCIPAL ARTICLES (including BULLION and SPECIE, but excluding INTER-STATE TRADE) IMPORTED on PRIVATE ACCOUNT into BRITISH SOUTH AFRICA, VIA VARIOUS ROUTES—distinguishing the PRINCIPAL COUNTRIES of ORIGIN of the Goods—during the Year 1908—continued.

ARTICLES AND COUNTRIES	VIÂ CA OF GOOD	АРЕ НОРЕ.	VIÂ NA	TAL.	VIA DEL BAY		VIA BE	IRA.	VIÁ FEIR OVERL	A AND	Тота	l
of Orioin.	Quantities.	Value.	Quantities.	Value.	Quantities.	Value.	Quantities.	Value.	Quantities.	Value.	Quantities.	Value.
Tobacco—cont. Manufactured:			1						s .			
Cigars: United Kingdom	Lbs. 5,197	£ 2,605	1,054	£ 706	1.bs.	£	Lbs. 51	£ 27	-	-	Lbs. 6,302	£ 3,33
India	1,845	353	4,125	776	128	20	320	75			6,416	1,22
Other British Possessions	42	11	126	76		-	13	8	-	-	181	ą
Germany	7,218	2,182	3,249	1,095	1,852	490	49	14	- :	. –	12,368	3,78
Holland	20,641	5,738	10,140	2,773	1,508	376	438	124	-	_	32,727	9,00
Cuba	14,944	12,923	10,246	8,547	756	801	472	278	-	-	26,418	22,51
Philippine Islands	27,297	3,068	1,321	427	271	31	13	7	-	_	28,902	3,53
Other Foreign Countries	1,570	664	3,166	1,277	1,695	204	54	42			6,485	2,18
Total	78,754	27,540	33,427	15,677	6,208	1,922	1,410	575			119,799	45,71
Cigarettes: United Kingdom	<i>I.bs.</i> 53,370	17,161	Lbs. 55,671	23,011	Lbv. 1,643	190	1,462	561	-	-	Lbs. 112,146	40,92
British Possessions	347	120	2,402	735	3,046	710	-	_	 	-	5,795	1,56
Turkey	3,773	545	3,997	1,309	573	122	59	44	i –	-	8,402	2,03
Egypt	4,108	1,855	4,181	2,008	717	336	160	66	-	-	9,256	4,20
Other Foreign Countries	3,932	597	2,509	517	1,197	129	85	33	<u> </u>		7,723	1,2
Total	65,620	20,278	68,760	27,580	,7,176	1,487	1,766	704			143,322	50,0
Goorac and Hookah: China	_	_	Lbs.	1	_		_	_	_	-	Lbs. 11	
Snuff:	Lbs.		Lbs.		Lbs.		Lbs.				Lbs. 373	
United Kingdom	277	62	96	15	_	_	- .	-	_	-		
India	_	-	12	l	- 400		3	١	_	_	15	-
Foreign Countries			35	5	406	15	3	$\frac{2}{2}$	 	 _	832	
Total	277	62	143	20	400	15				-	032	
Other Manufactured Tobacco : United Kingdom		1,902	I,bs. 12,254	1,694	Lhs. 400	98	Lbs. 440	98	-	-	Lbs. 25,741	3,7
British Possessions	180	29	83	5	12	-	-	-	-	-	275	
United States	26,752	1,147	9,784	483	-	-	372	23	-	-	36,908	1.6
Other Foreign Countries.	. 251	12	613	55	139	6	1,820	137			2,823	9
Total	39,830	3,090	22,734	2,237	551	104	2,632	258	-		65,747	5.0
Tobacconists' Wares: United Kingdom	. –	9,761	_	3,782	-	252	_	443	-	-	-	14,3
British Possessions		-	- •	45			-	8	11	-	-	
Germany	· -	3,854	-	1,165	_	285	ll .	202	H	-	-	5,6
France	. -	12,072	-	3,027	- (295	ll .	402	11	-	-	15,7
- Austria-Hungary	1	949	-	331	ii .	. 19	li .	58	3	-	-	1.3
Other Foreign Countries.	·	242		53		30		16			 	l:
. Total	·	26,878	ļ <u> </u>	8,393		884	<u> </u>	1,131	-			37.: 1
Toys and Fancy Goods: United Kingdom		15,159	-	16,661		477	_	300	·	-	-	32,0
British Possessions	. -	14	-	1,530	·	! -	-	135	s -	-	-	1.0
Germany	. -	18,086	-	13,133	· -	2,019	s -	351	·∥ –	-	-	33,
France	. -	582	-	1,991	· -	2:	:∥ –	33	3	-		2,
Japan		227	-	1,091	ι∥ –	310) -	1	ı∥ –	-	-	1,
United States		1,185	-	878	3 -	2	₃∥ –	25	³∥ –	-	-	2,
Other Foreign Countries.		287	<u> </u>	1,036			<u> </u>					1,
Total	-	35,540	-	36,32	-	2,74	-	863	-	_		75,
Tramway Materials: *Rails: United Kingdom		13	_	36	, _	340	3 _	_	_	_]
	_	l ii	11	_ "	1 _	23,42	11	92	, _	_		23,
P. Walter		56	11	_	1 _			70	1	_	1 _	
******		469	13	_	-	1,03	1	_ "	_	_	_	2
f		510	- ! 	- 3		24,60	_	99	7 -	-	 	28,
•				8 3	1		JI	.			1.	1

レ

No 13.—QUANTITIES and VALUE of PRINCIPAL ARTICLES (including BULLION and SPECIE, but excluding INTER-STATE TRADE) IMPORTED on PRIVATE ACCOUNT into BRITISH SOUTH AFRICA, VIA VARIOUS ROUTES—distinguishing the PRINCIPAL COUNTRIES of ORIGIN of the Goods—during the Year 1908—continued.

ARTICLES AND COUNTRIES	VIÂ C OF GOOD	APE HOPE,	VIÂ N.	ATAL.	VIÂ DE BA	LAGOA Y.	Viâ B	BIRA.	VIÂ FEII OVERI	RA AND	Тот.	AL.
of Origin,	Quantities.	Value.	Quantities.	Value.	Quantities.	Value.	Quantities.	Value.	Quantities.	Value.	Quantities.	Value.
Tramway Materials—cont. Rolling Stock:		£		£	*	£		£		£		£
United Kingdom	_	1,62 <i>0</i> 74	_	1,222	. –	1,891	_	8	-	-	-	4,748
Germany Other Foreign Countries	_	208	_	188	_	3,067	_	271		-	_	3,413
Total		1,911	·	1,410		4,958		20 297			<u> </u>	416
Other Materials: United Kingdom	-	2,145										8,576
Commonwealth of Aus-	_	2,140	_	2,750	_	1,795 35	_	53	-	_	-	6,743
tralia. Germany		173	_	- 8	_	7,513	_	424	-	_	_	35
Other Foreign Countries		419	_	271		45		8		-		8.118 743
Total		2,737		3,029		9,388		485				15,639
Turpentino, see under "Paints and Colours."					,		<u> </u>					
1					· ·							
Vernish, see under "Paints and Colours."				' i				:				
Vegetables: Tinned, or otherwise Pre-	'				İ		i	:			ì	1
served: United Kingdom	Lbs. 33,439	505	Lbs. 13,429	179	Lbs. 7,745	103	1.bs. 5,786	101	Lbs.		. Lbs. 60,390	893
British Possessions	12,336	100	4,198	77	28	2	_		_	_	16,862	179
Germany	38,025	786	30,277	725	42,338	1,010	1,242	37	144	2	112,026	2,560
Holland	40,650	510	21,658	255	35,167	395	340	5			97,815	1,165
Belgium	117,406	1,498	156,393	2,386	138,092	1,985	8,584	108	_		420,475	5,977
France	60,302	1,126	74,672	1.336	101,668	1,336	6,061	149	-	-	242,703	3,947
Italy	168,269	1,670	70,137	727	230,005	1,812	10,813	112	-	-	470,224	4,321
United States	144,554	1,295	61,034	463	23,801	238	1,048	23	_	-	230,437	2,019
Other Foreign Countries	24,343	305	40,397	456	9,861	118	4,010	48			78,611	927
Total Wax (for Candles):	639,324	7,795	472,495	6,601	588,705	7,001	37,834	583	144	2	1,738,552	21,988
Puragin: United Kingdom	Lbs. 186,601	2,126	Lbs, 114,058	1,119	Lbs. 46,301	448					Lbs. 346,903	3,693
India	310,800	4,477	480,200	6,575	1,675,182	23,177	_ !	_ !	_ 1	_	2,466,182	34,229
Germany	104,426	1,276	4,008	52	796,642	0,418		_	_		180.809	10,746
Belgium	44,704	731	_	-		_ 1		_	_	_	41,701	734
Austria-Hungary	1,437,360	17,162	- 1	-	220,690	2,611	- ;	_	_	_	1,658,050	19,806
United States	1,409,228	18,270	298,889	4,006	4,274,601	53,310	- 1	-	-	-	5.982,713	75,595
Total	3,493,122	44,045	898,143	11,752	7,013,416	89,006			_		11,404,081	144,803
Stearine: United Kingdom	Lbs. 5,023	53	1,68,		Lbs.	100					Lbs.	
Turition 1	0,023		158,800	2,055	11,400 928,642	123	-	_	-	_	16,423	176 12,365
Germany	_				332,626	10,310 5,740	_	_	_	_	1,685,412	5,740
Belgium	164,224	2,764	151,668	2,702	741,256	12,619	_	_	_	_	1,057,118	18,085
United States	46,770	561	206	3	_ 1		_	_		_	46,976	507
Total	210,017	3,381	308,674	4,760	2,013,021	28,792					2,538,615	30,933
Wines: Sparkling:	Gallons.		Gallons,		Gallons,		Gallons,	 "			Gattons.	
United Kingdom	19	20	4	7		-	-	-	-	-	23	36
Commonwealth of Aus-	-		1	1	-	-	-	-	-		1	1
Belgium	1,021	1,829	- 0.070	-					- 1	_	1,021	1,820
Other Foreign Countries.	4,241 157	7,317 131	6,378	11,258 59	1,099 72	1,077	1,256	2,353 8 i	_	_	12,974	22,905 257
Total	5,438	9,306	6,451	11,325	1,171	2,036	1,262	2,301			14,323	25,028
Other than Sparkling:	Gallons.		Gallons.		Gallons.		Gallons,		Gallons,		Gallons.	
United Kingdom	2,708	1,688	1,097	931	114	86	169	127	- "	-	4,178	2,835
Commonwealth of Australia.	4	3	10	4	-	-	-	-	-	-	14	0
Germany	745	411	555	297	548	201	80	39	-		1,728	1,011
France	6,345	1,971	9,241	2,810	2,243	761	1,432	453	48	17	19,204	6,021
Cno.l.	7,144	3,777	5,373	3,197	2,074	1,842	1,349	822	-	_	16,840	9,638
Other Foreign Countries	3,115 482	1,363 201	2,034	923 582	698 1,280	334 261	1,108	530 44	_	_	6,945 3,578	3,150 1,088
Total	20,533	0,413	20,015	8,756	7,057	3,548	4,234	2,015	43	17	52,489	23,749
				5,,50	-,,ω,	0,010	.,,,,,					
16189	•		•	1.	•	a		"	,	•	,	M 2

No. 13.—QUANTITIES and VALUE of PRINCIPAL ARTICLES (including Bullion and Specie, but excluding Inter-State Trade) Imported on Private Account into British South Africa, viâ various Routes—distinguishing the Principal Countries of Origin of the Goods—during the Year 1908—continued.

ARTICLES AND COUNTRIES	VIÂ C. OF GOOD	APE HOPE,	VIÂ NA	TAL.	VIÂ DEI BAY	AGOA	VIÂ BI	SIRA.	VIÂ FEIR OVERL	A AND AND.	Тотл	L.
of Origin.	Quantities.	Value.	Quantities.	Value.	Quantities.	Value.	Quantities.	Value.	Quantities.	Value.	Quantitles.	Value.
Wood and Timber: Teak: United Kingdom	Cubic ft.	£	Cuble ft.	£	Cubic st.	£	Cubic ft.	£			Cubic ft.	£
India	3,113	947	3,186	994	2.975	904	408	232	-		9,682	3,077
Commonwealth of Aus-		<u> </u>	_		9	1	_	_	-		9	1
trulia. Foreign Countries	2,765	651	_	_	_ ,	_	-		_		2,765	651
Total	5,878	1,598	3,198	997	2,984	905	408	232			12,468	3,732
												<u> </u>
Unmanufactured, other than	Cubic st.	i	Cubic ft.		Cubic ft.		Cubic ft.				Cubic ft.	
Teak: United Kingdom	12,369	1,521	3,495	577	7,136	914	5,800	275	-	-	28,800	3,287
Commonwealth of Aus-	51,124	3,865	85,155	4,623	44,587	3,229	156	10	-	-	184,002	11,727
trilia. Dominion of Canada	257,158	10,452	68,825	2,098	90,683	3,743	40	6	-	-	416,706	16,299
Other British Possessions	5,011	649	917	101	-	-	-	-	-	_	5,928	750
Russia	115,762	4,526	250	10	_	_	_	_	-	-	116,012	4,538
Sweden	818,161	13,082	1,451,257	62,763	814,775	41,048	107,490	5,212	-	-	3,221,683	152,105
Norway	92,195	5,578	66,236	3,139	223,851	10,687	628	55	-	-	382,910	19,459
United States	156,095	16,395	569,995	32,114	910,934	40,006	20,264	1,959	<u> </u>	-	1,657,288	90,174
Other Foreign Countries	18,366	1,137	1,048	151	7,046	165	21	5	l –	-	26,481	1,458
Total	1,559,241	87,205	2,247,178	105,576	2,098,992	99,792	134,399	7,522			6,039,810	300,085
												
Manal and Greened.	0.14.0		0.24.0		and a		Cublage				Cubic ft.	
Planed and Grooved: United Kingdom	Cubic_ft. 8,585	286	Cubic ft.	676	Cuble ft. 450	18	Cubic ft.	1	i –	-	1 1,409	981
Dominion of Canada	38,691	3,792	7,722	778	7,360	718	23	2	1 -	-	52,799	5,290
Other British Possessions	1,644	109	88	31	175	10	-	-	-	-	1,907	150
Sweden	555,232	32,432	344,005	18,303	208,377	12,990	45,880	3,278	-	_	1,153,494	67,000
Norway	160,271	10,547		_	73,426	4,333	-	_	_	_	233,697	14,88
United States	83,133	11,583	44,320	4,399	31,726	1,470	84	12	_	_	159,263	17,46
Other Foreign Countries	2,700	227	_	_	29	4		_	_	_	2,729	231
Total	850,259	58,978	400,505	24,187	321,543	19,543	45,991	3,293	<u> </u>		1,618,298	105,999
			100,000					-,				
Manufactured :												
Bores, Empty: United Kingdom	-	1,932	·-	3,750	_	741	-	144	-	-	-	0,56
British Possessions	-	602	-	339	-	1	l –	-	-	-	_	94:
Sweden	_	24,361	_	7,561	_	2,713	_	20	_	l –	_	34,655
Norway	_	561		_	l _	464		_	_	_	_	1,02
Germany	_	1,804	1 _	401	_	_	_		_	_		2,20
Other Foreign Countries	_	423	1 _	405	_	65	_	2	_	_	_	898
Total		29,686	 	12,549		3,984	 	166	 	<u> </u>	1	46,38
Houses and Frames :			1							1	1	
United Kingdom	-	8.720	-	575	_	520	-	741	-	-	-	10,55
Commonwealth of Aus-	-	-	-	. 34	_	-	-	-	_	-	-	3
Dominion of Canada	-	1,805	1	. 118	<u> </u>	- m	-		-	_	1 -	2,03
Sweden	-	4,022	-	2,109	-	1,696	-	855	-	-	-	8,68
United States	-	6,665	-	3,543	-	1,191	-	483	-	-	-	11,88
Other Foreign Countries.		94				409		37			<u> </u>	54
Total	-	21,306	-	6,379	-	3,927	-	2,116	-	-	-	33,72
				-	-	-	-	-	-	-	+	-
Woollon Manufactures: ("See also" Hosiery.") Cloth and Piece Goods:		l	1	1		1				1		
Cloth and Piece Goods: United Kingdom	. _	161,920	_	15,688	_	544		1 148	- 1	_	_	178,29
British Possessions	. _	46	1	11	il	_	_	21	R	_		1
Germany	1	8,057	li	787	1	16		1 _	_		_	9,75
Holland	1	1,129	11	30	H	"	1 _	I _	_	_	_	1,15
France		18,478	H	517	1	i		67		_		11,07
Other Foreign Countries.	1	1,101	ii .	Ī	11	10	H	1	II .	_		2,07
1		·	· ·	874		- 07	-	-	-	 	-	·
		191,631	II —	17,907	II —	666		235	il	· -	I	210,439
Total	·I	202,002	-		li	1	#	1	II	I	1	1

ARTICLES AND COUNTRIES	VIÂ C OF GOOD	APE HOPE.	VIÂ NA	ATAL.	VIÂ DE BA	LAGOA	VIÂ B	EIRA.	VIÂ FEII OVERL		Тотя	LL.
OF ORIGIN.	Quantities.	Value.	Quantities.	Value.	Quantities.	Value.	Quantities.	Value.	Quantities.	Value.	Quantit!es.	Valu
Woollen Manufactures-												
cont. Blankets and Rugs: United Kingdom		£ 169,326	_	£ 84,452	_	£ 5,689	_	£ 309		r.	!	£ 259,
	_	51		315		58	i _	_	- '		:	
		2,508	_	1,145		72	_	223		_		3
Germany Belgium		964		351	_	311	_	_	_		_	1
. •		543		929	_	_	_	95	_	_		1
France	_	1,560	_	423		82		1	_			2
Italy	_	341	_	54	_	151	_	5	_ !	_	_	
Other Foreign Countries		175.299		87,669		6,363		632			<u> </u>	289
Total											<u></u>	
Shawls and Shawling: United Kingdom	-	26,501	-	8,129	-	679	-	215	-	-	-	35
British Possessions	-	-	-	81	-	15	-	_	- 1	_	-	
Germany	-	4,509	-	1,593	-	22	-	65	-	-	-	€
Other Foreign Countries		571		373		49						
Total	-	31,581	-	10,176	-	765	-	280	- 1		-	42
Other Woollen Manufactures:	_	6,632		1,369	_	40	_	50	_		_	
United Kingdom					_		_	23		_	_	
India	_	1,806		975	_	30				_	_	2
Germany	_	398	_	101	_	91	_	3	_	_		•
Other Foreign Countries Total	 -	8,836		2,445		161		76				11
												==
Zinc, Unmanufactured: United Kingdom	Cuts. 1,018	1,526	Cuts. 256	421	Cwts.	219	Cuts.	86	_	_	Cwts 1,358	2
Germany	226	312	127	202	61,165	57,992	140	189	_	_	61,658	58
Belgium	1,490	1,718	753	887	12,428	14,342	2,840	3,586	-	_	17,511	20
	34	96		_	934	1,132	6	10	_		974	1
Other Foreign Countries	2	11	20	49	_		10	16		-	32	
Total	2,770	3,663	1,156	1,559	74,569	73,685	3,038	3,886			81,533	82
Bullion and Specie:	2,110											
Bullion: Gold: United Kingdom		610	_	_	_	-	-	_	_	_	-	
												
Gold (in transit): Produce of:			• _			_	Ozs. 1,498	5,699	0 8		Ozs. 1,498	5
North-Eastern Rhodesia	i - I	_	_	_			3,339	11,510		_	3,339	11
Portugueso East Africa	_	-	_	_	_	_ ,		-	1,476	5,904	1,478	5
Congo Free State							4,837	17,209	1,476	5,904	6,313	23
Total Silver:						_	7,007	17,200	7,310			
United Kingdom		20	_	74					-	-	-	
Germany		3									<u> </u>	
Total	-	23	-	74		_				_		
Specie:		110		90.000							-	20
United Kingdom	-	113	-	20,000	_				_		_	400
Commonwealth of Australia	_	100,000	_	300,000	_	505,500	_	4,150			_	510
Portuguese East Africa	<u>-</u>	100,113	<u> </u>	321,000	 -	505,500		4,150				931
Total		100,113		521,000			<u> </u>					
Silver: United Kingdom	-	1,472	-	-	-	-	-	-	-		-	1
Nyasaland Protectorate	- '	_	-	4,000	-	- !	-			-	- !	4
Belgium	_	640	-		_	-	-	-	-	-	-	
Portuguese East Africa	-		-	_		3,039						3
Total		2,112		4,000	=	3,039	-	-	-	-		0
Спррег			<u></u>	e.ee.ek								14.50
					_ 					7		·
TOTAL VALUE OF ALL ARTICLES I APORTED (IN- CLUDING BULLION AND			1			Ĭ		1			_	
	13,440	1199	6,765,	458	£ 4,425,	532	728,	592	£ 18,	160	25,378	,180
ON PRIVATE ACCOUNT				i		ļ					824,	
ON COLONIAL GOVERN- MENTS' ACCOUNT	327	,020	268,	064	190,	866	30,	155	7,1	370	024,	
GRAND TOTAL	13,767	1.158	7,034,	422	4,616,	398	758,	747	26,	130	26,202	855

No. 14.—QUANTITIES and VALUE of PRINCIPAL ARTICLES of DOMESTIC PRODUCE (including Bullion, but excluding Inter-State Trade) Exported to various Countries from British South Africa, via various Routes, during the Year 1908.

Exported.		HOPE,		ATAL.	BA	LAGOA Y.	Viâ Bi	EIRA.	VIÀ FEIR OVERL	AND.	Tota	AL.
	Quantities.	Value.	Quantities.	Value.	Quantities.	Value.	Quantities.	Value.	Quantities.	Value.	Quantities.	Value.
Asbestos, Raw: United Kingdom	Lbs. 593,756	£ 4,051	Lbs. 8,755	£ 179	Lbs. 20,000	£ 300	I.bs. 102,044	£ 1,052	_	£	Lbs. 724,655	£ 5,585
Germany	1,510,031	10,110	_		_	_	_	_	_	-	1,510,631	10,110
France	291,200	1,950	!	_				_	_		291,200	1,950
Italy	684,098	4,583	! _ !	_	_		_		_		684,098	4,583
Total	3,079,085	20,697	.8,755	179	20,000	300	102,044	1,052			3,209,884	22,228
Bark:	Lbs.		I he									====.4
United Kingdom	388,491	636	39,952,188	97.063	-	-	-	-	-		40,340,679	97,699
Commonwealth of Austrula.	-!	- 1	5,472,999	15,055	-	-	-	- 1	-	-	5,472,999	15,055
Other British Possessions	- i	-	10,960	83	-	-	-		-		10,960	83
Russia	- ;	- [2,703,837	6,370	- 1	-	- 1	[-	-	2,703,837	6,370
Germany	197,631	417	5,751,982	12,258	-	-	-	_	-		5,949,613	12,675
Austria-Hungary	- !	-	528,242	1,176	- 1	_	-	-	-		528,242	1,176
Other Foreign Countries	-	- 1	655,579	1,504	- 1	_	_	-	l - i	-	655,579	1,504
Total	586,122	1,053	55,075,787	133,509				_			55,661,909	134,562
Corninged and Couts											=== ==	
Carriages and Carts: British East Africa	-	401	_	663		800	-		-	-	-	1,884
Other British Possessions	-	-	-	172	-	-	-	-	-	-	-	172
German South-West Africa	-	2,431	-	-	-	- (-		-	-	-	2,431
Portuguese East Africa	- [70	-	1,614	- 1	181		-	-	287	-	2,152
Other Foreign Countries		471		376		30	-		i - l			877
Total	-	3,373	-	2,825	-	1,011	_	-	-	287	-	7,496
Coal, Coke, and Patent									2724	·		
Fuel: Bunker Coal: Ships' Stores	Tons. 19,815	21,968	Tons. 709,974	672,407			_	-		_	Tons. 729,789	594,375
Cargo Coal: United Kingdom	Tons.	3	Tons. 3,638	2,715	Tons.		_	-	_		Tons. 3,640	2,718
Mauritius	_	_ 1	23,630	14,791	1,355	347	_		_	_	24,985	15,138
India	_	_	81,402	62,720	11	3	_		1 _ 1	_	84,413	62,723
Ceylon	_	_	20,683	14,652	_ "	_ "	_		1 _ 1	_	20,683	14,652
Straits Settlements	_	_	22,487	16,009	_			_		_	22,487	16,009
Other British Possessions	_	_	1,715	1,230		_		_		_	1,715	1,230
German Possessions in	1	2	2,245	. 1	_	_			-		2,246	1,615
Africa.	_ 1		4,821 ;	1,613	_	_	_		- 1	_	4,821	3.375
French Possessions		-	1	3,375	_	- 1	_		-	_		
i	- !	-	10,530	7,645	-	-	-	- 1	-		10,530	7,645
Portuguese East Africa	_	-	8,282	5,156	100,843	29,537	-	- 1	-	_	109,125	34,693
Portuguese West Africa	- !	- 1	4,323	2,874	252	79	_	-	- 1		4,575	3,053
Argentine Republic	-	-	14,258	9,323	-	-	-	-	' -	_	14,256	9,323
Other Fereign Countries	5	5	86	60	254	76				_	345	141
Total	7	10	201,098	142,263	102,716	30,042	-			<u> </u>	303,821	172,315
Putent Fiel: United Kingdom	Tons.	,									Tonz.	
Bansima Garintalas	1	1 5	_	-	-	-	-	-	-	_	- 1	1 5
]-	<u>1</u>											6
Total		6	_	-	_			_	_		1	
Coffee, Raw and Roasted: United Kingdom	_ }		1,bs. 70	,	I.bz.				Lbs.	_	Lbs. 70	1
Dultinh Foot I fuine	_	_	26	1		_	_		_	_	26	1
Basalan Osmatalan	_	_	i i	474	- ,				-,,,	- 13	9,327	487
Watel -			9,166	474					160	13	9,423	489
1_			0,262	476	1	_			160	13	0,420	400
Copper: Ore:	Tons		Tons.		Tons.		Tons.				Tons.	
United Kingdom	8,162	81,015	9	61	956	49,645	195	6,511	-	-	. 9,322	137,222
		30-1		30	13	160	1		1 . 1		36	325
Germany Total	8,184	81,150	1 10	00		100					9,358	137,547

No. 14.—QUANTITIES and VALUE of PRINCIPAL ARTICLES of DOMESTIC PRODUCE (including BULLION, but excluding INTER-STATE TRADE) EXPORTED to VARIOUS COUNTRIES from BRITISH SOUTH AFRICA, VIA VARIOUS ROUTES during the Year 1908—continued.

COUNTRIES TO WHICH	OF GOOD	аре Норе.	VIÂ NA	ATAL,	VIÂ DEI BAY	AGOA	VIÂ BI	eira.	VIÂ FEII OVERL	RA AND AND,	Тота	L.
EXPORTED.	Quantities.	Value.	Quantities.	Value,	Quantities.	Value.	Quantities.	Value.	Quantities	Value.	Quantities.	Value.
Copper-cont.	Tons,	£		£		g.		£		£	Tons.	£
Regulus: United Kingdom	14,427	337,100	_		_				-		14,427	337,100
Cotton, Raw: United Kingdom	Lbs. 133	5	Lbs. 20,465	718	Lbs. 13,941	322	Lbs. 4,880	98	_	_	1.bs. 39,119	1,14:
Diamonds:	Carats.										Carate.	***************************************
United Kingdom	4,375,472	4,607,427	_	-	-	_	-	_	_	-	4,375,472	4,607,42
British Possessions	19	80	-	-	_	-	-	-	-	-	19	8
Holland	26,261	47,545	_	-	-	-	-	-	-	-	26,261	47,5
Belgium	42,686	135,985	-	-	-	_	-	-	_	_	12,686	135,98
United States	758	3,821	_	-	_	-	-	-	-	-	758	3,83
Other Foreign Countries Total	4,445,616-	1,797					<u> </u>	<u> </u> -			4,445,616	4,796,65
	¦						ļ					
Feathers, Ostrich:	Lbs.	1 593 000	Lbs,								ī.bs.	
United Kingdom Commonwealth of Aus-	599,327	1,531,066 3,529	_	1	_	-	-	<u> </u>	-	_	599,327	1,531,0
tralia. Other British Possessions	1,111	586	_	_	_		_	_	_	_	1,111 22	3,5
Germany	7,356	5,045	_	_		_		_	_	_	7,356	5,0
United States	29,930	197,266	_	_	_	_		_		_	29,930	197,2
Other Foreign Countries	68	897	1	2		_	_	_			69	81
Total	637.814	1.738,389	1	3							637,815	1,738,3
Fruits, Fresh:												
United Kingdom	_	29,850	_	1,971		_	_	_	_	_	_	31,9
British Possessions	_	169	_	18	_	1	_	_	_	_	_	1:
German South-WestAfrica	_	2,037	-	_	l –	-	_	_	_			2,0
Portuguese East Africa	-	162	_	117	_	2,265	 	_	-	1] _	2,5
Other Foreign Countries		783		в	-	-	l –	 	-	_	_	7
Total		33,101		2,112	_	2,268	-	_	-	1	-	37,4
Gold Slag (see also "Bullion, Gold"): United Kingdom	_	1,100	_	17,841		6,926	_	113,452		_	_	139,3
8							 -					
Grain : Naize :	Lbs.		Lbs.		Lbs.		!		Lbs.		Lbs.	
United Kingdom	2,722,995	5,490	20,329,122	44,226	4,920,072	9,680	ll –	-	-	-	27,972,189	59,3
Commonwealth of Australia.	2,219,012	5,675	3,399,664	7,264	-	-	l –	-	-	-	5,618,676	12,8
Other British Yossessions	9,100	30	588,319	1,298	4,905	12	-	-	-	-	602,321	1,3
Germany	1,109,310	2,361	17,551,549	39,481	724,957	1,434	-	-	-	-	19,385,816	43,2
German South-West Africa. Belgium	859,331 2,879,323	2,645 7,107	!}	01.445	-	-	-	-	-	-	859,331	2,6
Canary Islands		- 1,101	28,291,159 1,314,600	64,442 2,915	_	-	_	_	_	_	31,170,482	71,5
Madeira		_	1,021,470	3,768		_	_	_		_	1,314,600 1,621,470	3,7
Portuguese East Africa	_	-	26,043	108	1,097,601	9,292	-	_	10,652	57	4,134,299	9,1
Other Foreign Countries	20,000	65	_	-	-	-	I –	_	2,262	16	1	",
Total	9,819,071	23,373	73,121,926	163,500	9,747,538	20,418	-	-	12,914	78	92,701,440	207.3
	7										<u> </u>	i
Oats:	Lbs. 2,758,010	4,748	Lbs. 42,942	89	f.bs.	_	_		I _		Lbs. 2,800,952	4,8
United Kingdom	2,508,250	6,051	500	3	_	_	_	_		_	2,509,750	0,0
Mauritius		1		_ "	-	_	_	_	_	_	6,780,570	
Manuelation	6,780,570	16,641	17		1)	1	!!	1	ĮĮ.	1	1 .	1
Mauritius	6,780,570 31,234,820	77,169	1,306,845	2,794	-	-	li —	l –	11 -	-	32,547,665	79.9
Mauritius India			1,306,845 —	2,794 —	2,170	- 6	_	-	_	_	32,547,065 427,520	79,9
Mauritius	31,234,820	77,169	1,306,845 — —	2,794 — —	2,170 13,930	- 6 67	_ _ _	[- -			1

No. 14.—QUANTITIES and VALUE of PRINCIPAL ARTICLES of DOMESTIC PRODUCE (including Bullion, but excluding Inter-State Trade) Exported to various Countries from British South Africa, VIA VARIOUS ROUTES—during the Year 1908—continued.

COUNTRIES TO WHICH	VIÂ C OF GOOD	APE HOPE.	VIÂ NA	ATAL.	Aly DR	LAGOA Ľ.	VIÂ BI	EIRA.	VIÂ FEIR OVERL	AAND.	Тот	AL.
EXPORTED.	Quantities.	Value.	Quantities.	Value.	Quantities.	Value.	Quantities.	Value.	Quantities.	Values.	Quantities.	Value.
Hair, Angora: United Kingdom	Lbs. 16,760,093	£ 658,987	<i>Lbs.</i> 1,307,355	£ 46,976	_	£	-	£	-	_	<i>Lbs.</i> 18,067,448	£ 705,96
Germany	63,352	1,985	9,268	300	_	_	[-	_	-	-	72,620	2,28
France	41,541	1,637	-	_	' -	_	-		-	-	41,541	1,63
Other Foreign Countries	1,544	113	3,013	99							4,557	21:
Total	16,866,530	662,722	1,319,636	47,375		_	_			_	18,186.166	710,097
Hides and Skins: Ox and Cow: United Kingdom	<i>I.bs.</i> 3,758,450	90,079	Los. 5,408,218	113,662	-	_	Lbs. 38,775	550	-	_	<i>I.bs.</i> 9,205,413	204,291
Russia	-	-	49,828	838	-	-	-	_	-	-	49,828	838
Italy	6,020	150	28,232	900	-	_	-	_	-		34,252	1,950
Other Foreign Countries	20,425	600	47,347	1,273							67,772	1,873
Total	3,784,895	90,829	5,533,625	116,673	-		38,775	550	_	_	9,357,295	208,052
Goat Skins: United Kingdom	<i>Lbs.</i> 6,610,714	183,969	Lbs. 108,803	1,314	_	_	_	_	_	_	Lbs. 6,719,517	185,283
Germany	48,098	1,190	- 1	-	-	-	-	_	_	-	48,998	1,190
Belgium	-	-	2,395	50	-		-		-		2,395	50
France	62,451	1,833	-	-	-	-	-	-	-	-	62,451	1,883
United States	87,629	2,552									87,629	2,552
Total	6,809,792	189,594	111,198	1,364			-	_	_	_	6,920,990	190,958
Sheep Skins: United Kingdom	Lbs. 16,851,022	328,370	<i>Lbs.</i> 1,582,301	27,812	Lbs. 1,135	17	Lbs. 18,845	154	_	_	Lhs. 18,453,303	356,353
Germany	582,056	13,301		_		_ "	_	_	_		582,056	13,301
France	256,846	4,675	_	_	_	_	_	_	_	_	256,846	4,675
Other Foreign Countries	9,534	166	502	9	_	_	_	_	_	_	10,036	175
Total	17,699,458	316,512	1,582,803	27,821	1,135	17	18,845	154			19,302,241	374,501
Seal Skins: United Kingdom	Lbs. 67,349	5,147	_		_	_	_	_	_		Lbs. 07,349	5,147
Lead Ore and Bullion : United Kingdom				1 442		6344						7,587
Foreign Countries	_]	_	_	1,443		6,144 1,605			_	_		1,605
Total				1,443		7,749						9,192
Live Stock : Bulls, Oxen, Cows, and Caires:	No. 22				No.						No. 22	270
British East Africa	1	270	- •	-	-	- 1	-	-	_	-		1,382
German South-WestAfrica Portuguese Possessions in	137	1,382	_	_	- ,		_	_	_ [_	137	1,563
Africa Africa		110			1	30						
Total	163	1.767		-	1	30		_	-	_	164	1,797
Horses: -United Kingdom	No. 5	130	No.	_	No.			_	_		No. 5	136
British East Africa	6	130	1	25	38	820	_	_	_	_	45	975
Gorman South-WestAfrica	278	7,679	_]	_	_ "	_	_	_	_		278	7,079
Portuguese West Africa	69	2,025	_	_	_	_	_		_	-	69	2,025
Other Foreign Countries	-	- 1	25	510	10	283	_	-	-	-	35	793
Total	358	9,970	26	535	48	1,103					432	11,608
Tea: United Kingdom	Lbs.		Lbs. 271,931								Lhs. 271,946	9,197
D-Mal Danaston	15 1,588	42	271,931	9,197	<u>-</u>	_	_	_	_	_	1.764	48
Foreign Countries	1,000	_ "2	4,451	191	_	_	_	_	_	_	4,451	191
Total	1,603	42	276,558	9,394	-		- <u>-</u> -				278,161	9,436
Tin Ore:	Cwts.							==			Curte	
Tin Ore: United Kingdom	1,230	4,836	Civia.	20	Civts. 40,897	109,285	-	- 1	-	_	Civis. 42,168	114,141



No. 14.—QUANTITIES and VALUE of PRINCIPAL ARTICLES of DOMESTIC PRODUCE (including Bullion, but excluding Inter-State Trade) Exported to various Countries from British South Africa, vià various Routes, during the Year 1908.—continued.

COUNTRIES TO WHICH	VIÂ C OF GOOD	АРЕ ПОРЕ.	VIÂ N	ATAL.	VIÂ DEI BA	LAGOA Y.	VIÂ B	EIRA.	VIÂ FEII OVERL	RA AND AND,	Тот	AL.
Exported.	Quantities.	Value.	Quantities.	Value.	Quantities.	Value.	Quantities.	Value.	Quantities.	Value.	Quantities	Value.
Tobacco: Unmanufactured: United Kingdom	Lbs. 6,878	£ 255	Lbs. 5,803	£ 81	Lbs.	£	_	£		Ē	Lbs. 12,681	£ 336
Foreign Countries	75	3	_		4,620	107			_	_	4,695	110
Total	6,953	258	5,803		4,620	107					17,376	446
Dagga: German South - West Africa	<i>I.bs.</i> 1,851	40	-	- =	_		_		_	_	Lbs. 1,851	40
Manufactured. including Cigars and Cigarettes : United Kingdom	Lbs. 11,086	922	Lbs. 1,602	182	Lbs. 50	3	<i>Lb</i> v. 133	19	I.bs.	_	Lbs. 12,871	1,126
British Possessions	3,610	336	1,524	122	1,329	77	-	_	20	6	6,483	541
German South - West	14,092	1,204	-	-	-	_	-	-	-		14,092	1,204
Africa Portuguese East Africa	137	32	486	103	7,426	937	-	_	8	3	8,057	1,075
Other Foreign Countries	909	49	387	37	100	6			181	43	1,580	135
Total	29,834	2,543	3,999	444	8,905	1,623	133	19	212	52	43,083	4,081
Wool: In the Grease: United Kingdom	Lbs. 45,210,701	1,156,437	Lbs. 9,133,539	250,390	Lbs. 75,915	2,058	<i>I.bs.</i> 5,130	115	_		Lbs. 51,425,375	1,469,000
Germany	26,155,216	610,983	12,206,977	323,277	48,272	1,329	_	_	-	_	38,410,465	935,589
Holland		_	223,622	7,083	-	-	-	_	_		223,622	7,083
Belgium	3,592,781	73,328	1,460,455	31,514	_		_	_	_		4,963,236	104,842
France	- 232,303	4,392	417,948	11,412		_	_	_	' -		680,251	15,804
Italy	77,586	2,745	100,174	2,931	_	_		-	_	_	177,760	5,876
Other Foreign Countries	24,698	950	1,327	45	_	_		_	-		26,023	995
Total	75,203,373	1,848,835	23,574,042	626,652	124,187	3,387	5,130	115		_	98,906,732	2,478,989
						T						
Scoured: United Kingdom	<i>I.bs.</i> 2,738,105	143,631	Lb». 245,076	15,937	_	-	_	-	_	-	<i>Lbs.</i> 2,933,181	159,568
Germany	1,435,205	86,352	270,863	15,329	- 1	- 1	-	-	-		1,706,068	101,681
Belgium	263,590	15,233	24,896	1,392	-	-	- 1		- 1	-	288,486	16,625
France	15,914	772	-			-	-	-	_	-	15,914	772
Total	4,452,814	245,988	540,835	32,653	-		_				4,993,649	278,646
									=			
Washed: United Kingdom	Lbs. 220,830	7,191	Lbs. 2,30	170			_	_	_		Lbs. 223,133	7,361
Germany	134,312	3,205	_	-	_	_	-	_	-	-	134,312	3,205
Total	355,142	10,396	2,303	170			i		-	_	357,145	10,566
	**************************************						-					
Zinc Ore: United Kingdom		_	Tone,	69	Tons. 5,094	1,368			-		Tons. 5,188	1,437
Germany			_		1,835	320	_	_	_	_	1,835	320
Total			91	69	6,929	1,688				-	7,023	1,757
Bullion and Specie:				~ ~ ~ ~								
Bullion : Gold : United Kingdom	Ozs. 8,438,626	1	Oz«. 285,416	994,566	_	-	Ozs. 33,981	83,754			Ozs. 8,738,023	
Germany Total	8,439,083	1,721	205,416	994,586	- <u>-</u> -		33,981	83,754			8,738,480	1.721 32,047,344
			-57,140						<u> </u>			
TOTAL VALUE OF EXPORTS OF DOMESTIC PRODUCE (INCLUDING BULLION)	41,740,	114	£ 2,954,6	074	£ 253,0		259,5	: 151	1,1		£ 45,200	

No. 15.—RATES of CUSTOMS DUTIES LEVIED on PRINCIPAL DUTIABLE ARTICLES IMPORTED into BRITISH SOUTH AFRICA during the Year 1908.

	RATES OF IMPORT DUTY LEVI (South African Custom	ED DURING THE YEAR 1908. is Union Tariff (a).)
PRINCIPAL DUTIABLE ARTICLES.	Under the General Tarlif.	Rebate allowed on goods, the produce or manufacture of United Kingdom and reciprocating British Colonies (a).
Apparel and Slops	ad val. Of Blanketing or Baize, 25%;	3%
Bacon and Hams	per Lb. 64d. per Lb. to 22nd June; then— 61d. per Lb. or 25% ad val., whichever shall be the greater.	Ad per I.b. to 22nd June: then— Ad. per I.b. or 3% of ad val. as the
Beer, Ale, and Cider (a): In bottle		case may be.
In wood	28.	1½d.
Bicycles and Tricycles, including Accessories	ad val. 15%	3%
Boots and Shoes of Leather	,, 15% (b)	3%
	00 Lbs. 1s. 2d.	24.
	per Lb. 21d.	1 d.
0.11.4	(Church Furniture, Free; School	School Furniture, whole duty; Other, 3%.
	20.71	10d.
	Second-hand £10 per vehicle and	3% on the ad valorem duty.
Carts and Carriages	ad val. Second-hand £10 per vehicle and 16 % ad val. addition; Motor Cars, 16 %, Other, 25 %, Liquid, for tube mills, 3 %, ad val.; Other, 1s. 3d. per 400 hbs.	Liquid, whole duty: Other,
Cheese	ad val. 15%	3%
Chicory	per Lb. 2d.	-
Clocks and Watches	ad val. 15%	3,0/0
Coal, Coke, and Patent Fuel per Ton (2.0 Coffee: Raw	per Lb. dd.	_
	2,1	•••
Roasted, Ground, or Mixed	Cakes and Fancy Confectionery,	Cakes and Fancy Confectionery 3% ad tal.; Other, \(d. \) per Lb.
Cotton Manufactures: Pieco Goods:	25% ad val.; Other, 24d. per Lb.	
Plain	ad val. 15%	3 %
Printed and Dyed	,, 15%	3%
Blankets and Sheets	25%	3%
Cutlery (see under "Hardware").		
Dynamite and Blasting Compounds (a)	per l.b. 21d.	Id.
Earthenware, including Bricks and Tiles	ad val. { Jars (c) and Piping, 3%: Bricks (except Bath), 25%; Other, 15%.	Jars and Piping, whole duty Other, 3%.
Eggs	,, 15°/o	3 %
Extracts and Essences	,, 25 %	3°/o
Fish, Dried and Cured, and Preserved	per Lb. 11d.(d)	\d.
Flooreloths	ad val. 15%	3 %
Flour and Meal: Wheaten per	100 I.bs. 2s. 6d.	3d.
Mealie Meal	" 2s. 9d.	3d.
Fodder	- {2s. per 100 Lbs. (Molassine, 15% ad val.).	2d, per 100 Lbs. (Molassine, 3% ad val.).
Fruit: Dried	per Lb. Dates, id.; Other, 2id.	Other, id.
Preserved	" (Illuminated Windows, Free;	d. Bottles, empty, whole duty : Other
Glass and Glassware	- Bottles (c), empty, 3% ad val.; Other, 15% ad val.	3% ad val.
Dholl and Gram per	100 Lbs 2s.	2d.
Maize (in the grain)	., 25.	2d.
" (crushed or prepared)	" 2s. 0d.	3 <i>d</i> .
Oats (in the grain)	., 2s.	2d.
Rice	18.	_
Guns and Gun Barrels pe	Barrel Single, 1l. and 15% ad val.; Double and Other, 15s. and 15% ad val.	3% on ad val. rate of duty only.
Habordashery	ad val. 15%	3%
Hardware and Cutlery	" ling, and wire Rope, 3%; Other,	Wire, &c., for Fencing and Wire, Rope, whole duty; Other, 3%.
Hats	" 10 70	
Hosiery	,, 15%	3 %
Iron Sheets, Galvanized and Corrugated	30/0	Whole duty.
Nails	3%	Whole duty.
Rivets, Bolts, and Nuts	3%	Whole duty.

Note.—For amount of duty collected on various articles imported, see Table No. 17, p. 365.

(a) See note (a) on p. 364.

(b) With a minimum per pair of ... Men's, 9d. Women's, 6d., and Children's, 3d.

(c) Free when imported full of any article liable to a rated duty.

(d) Not being of South African taking.

No. 15.—RATES of CUSTOMS DUTIES LEVIED on PRINCIPAL DUTIABLE ARTICLES IMPORTED into BRITISH SOUTH AFRICA during the Year 1908—continued.

•								RATES OF IMPORT DUTY LE (South African Custo	VIED DURING THE YEAR 1908. oms Union Tariff (a).)
Pri	ncipa	ı, Du	TIABI	E AR	TICLE	s-co	nt.	Under the General Tariff,	Rebate allowed on goods, the produce or manufacture of United Kingdom and reciprocating. British Colonies (a).
Iron and Steel Pig-iron : I Materials graph Con	-cont. Bur, I for R struct	Bolt, ailwa	Rod : ay, Tr	Pipes amw	and iy, an I Chai	Pipii d Te n Cat	ng;} ele-} ad val	Anchors and Chain Cables, 15%;	Anchors and Chain Cables, 3 % Other, whole duty.
Ironmongery							"	15 %	3%
Jams and Jellic	es .						per D	. 23d.	↓ d.
Lard							"	1‡d.	₹d.
Leather Manus and "Saddles	lactur y and	es (se Har	e also ness")	" Boo	ts and	Sho	es"} ad va	. Part, 3 %; Part, 15 %	Part, Whole duty; Part, 3%.
Malt		••		••	••	••	per 100 Lb.	28.	2d,
Meat, Fresh, C	hilled	or F	rozen ((b)	••		per Li	. 1{d.	1d.
Meats, Preserv	ed	••	••		••	••	"	L∤d.	₹d.
Medicines, Pat	ent or	Prop	rietar	y		••	ad va		3%
Milk, Condens	ed							Full cream, 5s. 2d. per 100 Lbs.; Separated, 6d. per Lb.	Full cream, 1s. per 100 Lbs.
Musical Instru	ment		••	••	••		ad va	1	3%
Oil : (d) Essential ar	nd Per	fume	d				"	25%	3%
Linseed							"	15%	3%
Parailin				••			per Gallo	1 d.	_
Onions		••					per Il	. Ad.	_
Painters' Color	ırs, inc	eludir	g Tur	pentir	o and	Varn	ish adva	15 %	3%
Pickles and Sa	uces						per L	214.	₫d.
Plate and Jew	ellery				••		ad va	15%	3 %
Potatoes							per 100 Lb.	2×.	2d.
Saddlery and	Harne	88					ad va	25 %	3%
Soap								{4s. 9d. per 100 Lbs. or 25 % ad val., whichever shall be the greater	7d. per 100 Lbs. or 3 % ad val., as the
Spirits: (a) Brandy							}	(Perfumed, 11, 2s. 6d. per Imp. Gall.; Liqueurs and Cordials, exceeding 3% of proof spirit, 11. per Imp. Gall.; Other, exceeding	· ·
Gin			••					exceeding 3% of proof spirit, 1l.	
Whiskey							} _	3% of proof spirit, 19s. per Proof Gall.	<u> </u>
All other Sp	oirits	••	••		••	••)	(Atlaces Many and Picture books	Plain paper, 16 × 15 in. (e), Whole
Stationery		••	••	••	••			Free; Plain paper not less than 16 × 15 in. (c). 3 % ad val.; Other, 15 % ad val.	duty; Other, 3% ad val.
Sugar, Raw	••	••	••	••			per 100 Lb	3s. 6d. (f)	-
" Refined		••		••	••	••	**	ố∗. (ƒ)	-
Теа					••	••	per L	4d.	_

Note.—For amount of duty collected on various articles imported, see Table No. 17, p. 365.

(a) See note (a) on p. 301.

(b) The duty on fresh, chilled or frozen meat was suspended in the Transvaal and S. and N.W. Rhodesia in 1908.

(c) Church organs, free.

(d) Palm, palm kernel, and cotten seed and cocoa-nut (in bulk) for manufacturing purposes, free.

(e) Not including feint or ruled papers, or blotting, brown, cartridge, drawing, manifold, packing, or tissue papers.

(f) Additional duties were levied on bounty-fed sugar imported from the undermentioned countries in 1908, as follows:—

	Cou	NTRI	RS.			ON BOUN	DUTIES LEVIED TY-FED SUGAR END OF 1908.
						Raw Sugar.	Refined Sugar.
Commonwealth o	f Aus	tralia	ı	1	er 100 Lbs.	s. d. 3 0	sd.
Denmark	••				٠.	0 74	1 3
Spain					.,	9 81	0 81
Japan	••					_	0 114†
Argensine Republ	lic			••	٠,.	5 5	7 21
Roumania					.,	5 6	7 3
Russia						2 24	2 111
Chili					"	2 14	4 9
Nicarague		••	••		"	12 6	12 5
1							i

When produced by white labour from cane sugar grown in the Commonwealth.
 The additional duty was not levied on Australian sugar imported into Southern and North-Western Rhodesia.
 † For candied sugar only.
 ‡ Sugar candy, 3s. 9d. per 100 lbs.

No. 15.—RATES of CUSTOMS DUTIES LEVIED on PRINCIPAL DUTIABLE ARTICLES IMPORTED into BRITISH SOUTH AFRICA during the Year 1908-continued.

							RATES OF IMPORT DUTY LEVIED DURING THE YEAR 1908. (South African Customs Union Tariff (a).)					
PRINCIPAL D	UTIAI	BLE A	RTICL	ES-	cont.		Under the General Tariif,	Rebate allowed on goods, the produce or manufacture of United Kingdom and reciprocating British Colonies (a).				
Tobacco: (b) Unmanufactured						Per lb.	35.	_				
Manufactured	٠.		••		••	••	Goorak or Gooracco, and Hookah Mixture, 6s.; Other, 4s.	-				
Cigars						**	6s. and 15% ad val. in addition.	_				
Cigarettes			••			"	4s, &d. and 15 % ad val. in addition.	_				
Snuff							48.	_				
Toys and Fancy Ware	••	••				ad val.	15%	3%				
Vegetables, Preserved				••			15%	3%				
Wine				••	per In	ıp. Gall.	(Sparkling, 12s. 8d. and 15% ad val. in addition; Other, not exceeding 20% of proof spirit, 4s. and 15% ad val. in addition; exceeding 20% of proof spirit, 8s. and 15% ad val. in addition (c).	1)				
Wood						ad val.	(Unmanufactured; Planed and	Unmanufacturea; Planed an Grooved; Celling and Floo Boards, whole duty; Other. 3%				
Woollen Manufactures : Cloth						**	15%	3%				
Blankets and Rugs						1)	25 °/o	3%				
Shawls						.,	25 %	3%				

otherwise, tree.
(c) Wine exceeding 50% of proof spirit to be classed as spirit.

No. 16.—RATES OF CUSTOMS DUTIES LEVIED on all DUTIABLE ARTICLES IMPORTED into NORTH-EASTERN RHODESIA during the Year 1908.

Dutiable Articles.	RATES OF IMPORT DUTY LEVIED DURING THE YEAR 1908.
Firearms, Gunpowder and Ammunition ad ral.	10%
Alcohol and Liquids containing Alcohol: Ale, Porter and Beer	10°/ ₀ 10°/ ₀
Not being sweetened or mixed with any article so that the degree of strength cannot be ascertained by Sykes' hydrometer where the degree of strength does not exceed proof.	
per Imp.gall.or partthercof Being sweetened or so mixed that the degree of strength cannot be	12s. (a)
ascertained per Imp. gall. or partthereof	12s.

⁽a) With an additional duty of 1s. per Imperial gallon or part thereof for every degree or part of a degree over proof.

Note—For amount of duty collected on various articles imported, see Table No. 17 on the next page.

(a) The countries constituting the South African Customs Union were the Cape of Good Hope, Natal, Orange River Colony, Transvanl, Basutoland, Bechuanaland Protectorate, Swaziland, Southern Rhodesia, and North-Western Rhodesia. For the Import Tariff of North-Enstern Rhodesia, see the next Table.

Treferential treatment was accorded goods imported into British Gouth Africa, the produce or manufacture of the United Kingdom, Dominion of Canada, Commonwealth of Australia, and the Dominion of New Zealand during the year 1908.

Trovision was made in the turilis for Southern and North-Western Rhodesia to grant, upon all goods and articles, the growth, produce, and manufacture of any part of His Majesty's Dominions or of any British Protectorate, a rebate of the Customs Duties payable under the above turilis equal in amount to the difference between the said duties payable, as aforesaid, and the highest duties which it was permissible to impose under Clause 47 of the Southern Rhodesia Order in Council, 1898, or Clause 15 of the North-Western Rhodesia Order in Council, 1899, respectively. The effect of these clauses was to reduce the duties on some articles of British production imported into S, and N. W. Rhodesia to rates somewhat lower than those leviable under the South African Customs Union artiff.

All raw produce of South Africa imported overland, and all articles grown, produced, or manufactured within the Oustoms Union were free of duty, with the exception of blasting compounds, spirits and beer, and also, from 18th August, 1968, patent medicines and sulphuric acid should a duty be imposed under Article XVI. of the Convention 1960, as amended in 1969, under which a provision is made that an import duty may be imposed on these articles when the produce or manufacture of any other Colony or Territory within the Union, provided that such duty is not in excess of any excise duty leviable on them. Where an excise duty i



No. 17.—Gross Amount of Duty Collected on Goods Imported for Consumption in the Customs Union into the several States of the South African Customs Union during the Year 1908.

	·						Goods Impor Ms Union in	
Articles.				Cape of Good Hope.	Natal.	Orange River Colony.	Transvaal.	Southern Rhodesia.
IMPORTS. Apparel and Slops Bacon and Hams Beads, Kaffir Beer, Ale, and Cider Bicycles, Tricycles, and Parts (exception of the state of th	ot Moto	r Bioyele	 es)	£ 116,038 9,424 4,231 12,857 5,866 83,123	£ 41,699 5,395 6,159 4,917 1,534 27,879	£ 19,663 1,197 800 5,102 1,133 12,822	£ 97,561 10,392 2,932 8,463 10,029 56,745	£ 9,683 689 930 2,810 1,257 2,992
Butter and Butter Substitutes: Butter				23,859 926 5,132 21,015 5,376 1,655 8,847 9,165 8,338 3,423 11,930	13,043 4,790 1,518 8,663 2,515 1,536 13,327 4,254 3,874 1,345	1,568 1 549 3,430 897 1,336 740 1,035 1,692 928 21	27,952 2,488 4,956 14,130 10,942 1,389 3,975 6,394 2,636 2,756 233	1,945 105 111 1,671 1,266 636 403 598 174 426
Raw	 ts)	•••		62,549 1,826 13,391	7,819 140 6,133	9,941 149 2,270	14,423 982 10,091	468 398 946
Piece Goods Blankets and Rugs Shawls and Shawling Other (including Hosiery) Dynamite and Blasting Compounds Earthenware and Chinaware, inc Tiles.	luding	 Bricks	and	96,301 32,682 2,883 39,365 43,112 6,523	16,775 17,123 2,648 8,972 3,771 3,297	14,394 3,777 299 4,366 164 1,221	38,342 14,545 2,251 23,042 32,274 4,237	6,738 7,623 1,356 5,119 12,595
Eggs Extracts and Essences Fish :				6,263 4,616	851 1,929	224 511	4,467 3,158	24 581
Dried or Cured Preserved Flour and Meal :				3,511 11,000	4,775 3,988	614 1,957	6,014 8,772	68 1,180
Wheaten Flour and Meal (a) Maize Meal Fodder Fruit, Dried (including Dates) Bottled and Tinned Glass and Glassware		•••		29,607 35 400 11,590 1,878 4,491	45,386 12 500 6,828 2,320 2,291	9,678 	98,599 10 115 8,399 3,517 3,281	4}217 11 23 950 917 842
Grain and Pulse : Maize Oats Samp	•••	•••		158 580 21	346 —	1 29 4	348 —	_ ₁
Wheat	 and Ga	also "I	•••	107,542 10,407 7,552 88,817 33.705 14,097 295 4,622 14,480	6,525 18,741 1,306 67,247 16,658 3,180 77 6,016 4,138	25 839 2,338 28,714 7,612 1,617 22 913 1,305	156 9,182 4,282 70,055 27,619 8,430 98 10,494 6,255	1,819 1,348 4,485 4,242 1,239 17 1,251 681
and Shoes" and "Saddlery and I Malt Meat, Fresh or Frozen :	Iarness 	.")	•••	5,006	4,314	879	7,602	192
Beef				2,935 864 3,645 12,247 18,923 4,271 5,837	252 6,108 3,237 6,289 8,686 1,762 3,001	14 32 785 2,325 1,695 497 1,052	(b) (b) 5,861 8,382 17,324 9,532 3,856	(b) (b) 939 928 789 371 414
Oil: Engine and Machine Mineral, including Paraffin Pickles and Sauces Plate and Jewellery Potatoes Saddlery and Harness				2,373 21,946 3,197 19,398 7,444 4,112	3,045 6,986 1,828 7,518 2,435 1,974	463 2,584 554 8,530 618 1,631	7,181 10,728 3,081 15,991 746 1,671	484 820 695 3,252 481 278
Soap: Common Toilet and Extracts			•••	24,848 3,819	7,052 1,636	2,933 493	15,449 3,381	1,840 372
Spirits: Brandy	•••	•••		11,551 14,803 1,246 97,820 2,148 32,755	14,076 41,276 8,938 111,839 2,522 12,434	80,981 5,144 295 26,009 424 3,270	106,608 75,276 10,798 225,807 5,103 21,081	10,159 3,674 310 42,844 974 1,777

⁽a) Including duty collected on flour ground in bond from imported wheat and removed to other States of the South African Customs Union.

(b) Duty suspended.

16189

M 7

No. 17.—Gross Amount of Duty Collected on Goods Imported for Consumption in the Customs Union into the several States of the South African Customs Union during the Year 1908-continued.

				Amount of Duty Collected on Goods Imported for Consumption in the Customs Union into							
Articles,	Cape of Good Hope.	Natal.	Orange River Colony.	Transvaal.	Southern Rhodesia.						
IMPORTS—cont.				£	£	£	£	£			
Sugar	•••	•••	•••	133,521	12,677	7,007	14,535	4,920			
Tes	•••	•••	•••	40,177	12,590	5,329	29,077	3,140			
Tobacco:				1				- 66-			
Unmanufaciured	•••	•••	•••	153,029	. 24,603	10,442	61,702	5,861			
Cigars and Cigarettes	•••	•••		33,373	10,124	4,877	47,395	3,586			
Other Manufactured	•••	***		5,941	1,870	658	4,887	1,076			
Toys and Fancy Ware		•••	•••	4,333	3,695	850	3,264	280			
Vegetables, Preserved		•••	•••	1,198	560	204	1,892	15 4			
Wine	•••	•••	•••	12,390	10,428	2,639	18,948	5,216			
Wood and Timber:	•••	•••	•••	,	,	,	1				
Thuman of a stained				2,614	3,405	614	4,633	336			
Diameter and the second	•••	•••	•••	4,282	1,305	790	1,239	160			
Manufactured (other than Furn		•••	•••	11,174	6,894	1,626	4,113	656			
Woollen Manufactures:	oute	•••	• • • •	1, 1	0,001	-,020	-,				
D1-11-4 3 D				38,048	18,213	16,593	12,091	1,554			
M-11 3 No 1 A - 1 - 2 -	•••	•••	•••	21,581	1,353	1,604	7,606	187			
	•••	•••	•••	6,360	1,907	1,385	3,007	550			
Shawls and Shawling	•••	•••	•••	5,432	1,040	293	1,990	113			
Other (including Hosiery)	•••		•••	8,152	1,020	255	1,550	113			
	_		_								
TOTAL GROSS AMOUNT				1		1	1				
ALL DUTIABLE GO				1,935,630	860,750	6.314,145	1,620,156	200,936			
. FOR CONSUMPTION I	N THE	CUSTOR	18 [1,000,000	200,.00		_,,,,,,,,,,,,,,,,,,,,,,,,,,,,,,,,,,,,,,	1			
Union (see Note).)	Γ		1	1				
k				! !		<u> </u>	<u> </u>	·			

Note.—The figures given in the above Table for the several Colonies represent the amount of duty collected on the various articles "entered for consumption in the Customs Union."

The amount of duty collected on goods imported into Basutoland, Bechuanaland Protectorate, Swaziland, and North-Western Rhodesia, is not stated in the original returns.

For the actual amount of import Lucy paid into the Treasuries of the several South African Colonies, &c., see the Financial Statements shown separately under each Colony, &c.

No. 18.—RATES of CUSTOMS DUTIES LEVIED on all DUTIABLE ARTICLES EXPORTED from BRITISH SOUTH AFRICA, during the Year 1908.

DUTIA	BLE Á	BTICL	es.			_	BATES OF EXPORT DUTY LEVIED DURING THE YEAR 1908.
· CAPE O	r Go	ор Но	PE.				
Diamonds (Registration Fee) A	ct No	. 48 of	1882 (z)	•••	ad ral.	(£100 to 9th Sept.
Angora Rams and Ewes (b)	•••	•••	•••	•••	•••	each	1908, and thereafter prohibited.
Ostriches and their Eggs (b)	•••	•••	•••	•••	•••	17	Prohibited.
	NATA	L.					(£100 to 19th Oct.
Angora Rams and Ewes (b)	•••	•••	•••	•••	•••	**	1908, and thereafter
Ostriches and other Eggs (b)	•••	•••	•••	•••	•••	".	Prohibited.
- ORANGE	Rive	R COLO	NY.	•			£100 to 15th July
Angora Rams and Ewes (b)	•••	•••	•••	•••	•••	each	1908, and thereafte
Ostriches and their Eggs (b)	•••	•••	•••		•••	"	Prohibited from 16t July, 1908.
T	RANSV	AAL.					Ì
Diamonds (Registration Fee),	Gover	nment	Notice	No. 4	42 of	ad val.	£100 to 21st Augus
1903 (c). Angora Rams and Ewes (b).	•••	•••		•••	•••	each	1908, and thereafted
Ostriches and their Eggs (b)	•••	•••	•••	•••	•••	"	Prohibited.
BA	SUTO	LAND.					£100 to 24th Sept
Angera Rams and Ewes (b)	•••	•••	•••	•••	•••	"	1908; and thereafter
Ostriches and their Eggs (b)	•••	•••	•••	•••	•••	11.	Prohibited.
BECHUANALAND PRO	TECTO	RATE	AND S	VAZÍL	AND.		£100 from March 13t
Angora Rams and Ewes (b)	•••	•••	•••	•••	•••	each	1908 to 24th Sept 1908, and thereafte prohibited.
Ostriches and their Eggs (b)	•••	:		••••		91	Prohibited.
NORTH-EA	STER	n Rно	DESIA.			• :	
Rubber (other than from cultiv			trees a	ıd vin	es)	per lb.	4d.
Ivory, Elephant	•••	•••		••• *	•••	ń	0d.

 ⁽a) There was also a registration fee of \(\frac{1}{2} \) ad val. on imports of diamonds under the same Act. (No. 48 of 1882).
 (b) Except when experted to other South African Colonies, which have passed similar legislation.
 (c) A registration fee payable on the expert of diamonds.

NYASALAND PROTECTORATE.

Note.—The designation of the British Central Africa Protectorate was changed to that of the "Nyasaland Protectorate" by Order-in-Council, which came into force, by Proclamation, on October 21st, 1907.

[Proclaimed a British Protectorate on May 14th, 1891.]

No. 1.—AREA and ESTIMATED POPULATION of EACH DISTRICT in March, 1909.

		ESTIMATED POPULATION.									
District.	AREA.	EURO	European.		Asiatic.		Native.		AL.		
		Males.	Females.	Males.	Females.	Males.	Females.	Males.	Females.		
Marimba	Sq. Miles. 5,467	7	6	3	_	18,222	36,444	`18,232	36,450		
South Nyasa	3,712	25	6	18	_	33,611	40,772	33,654	40,778		
Central Angoniland	6,818	36	13	12	_	150,000	190,500	150,048	190,513		
Lower Shiré	671	21	1	42	1	10,500	11,302	10,563	11,304		
West Shiré	. 1,791	16	2	4	-	8,888	10,154	8,908	10,156		
Blantyre	1,635	171	76	184	6	47,100	53,796	47,455	53,878		
Upper Shiré	3,050	23	12	13	-	37,877	47,347	37,913	47,359		
Ruo	1,772	24	2	55	1	8,339	9,105	8,418	9,108		
M'Lanje	1,674	10	4	2	-	25,300	28,000	25,312	28,004		
Zomba	1,975	68	27	113	_	22,300	34,800	22,481	34,827		
West Nyasa	4,086	8	_	1	_	15,193	20,245	15,202	20,245		
Mombera	6,623	11	6	2	_	43,900	65,300	43,913	65,306		
North Nyasa	4,334	15	4	_		12,470	14,701	12,485	14,705		
		435	159	449	8	433,700	562,466	434,584	562,633		
Тотац	43,608	5	94	4	57	996	,166	997	217		

No. 2.—Number of Schools and of Scholars of Each Sex on the Rolls and in Average Attendance in each of the Years ended 31st March, 1907, 1908, and 1909.

		NUMBER OF SCHOLARS.						
DESCRIPTION OF SCHOOLS.	Number of Schools,		On the Roll	s.	In Average Attendance.			
		Boys.	Girls,	TOTAL.	Boys.	Girls.	TOTAL.	
				1906-7.				
Universities Mission to Central Africa Church of Scotland Mission Zambesi Industrial Mission Livingstonia Mission Nyasa Industrial Mission Dutoh Reformed Church Mission "White Fathers" Mission (a) Marist Fathers TOTAL	39 102 65 338 7 147 12 3	1,959 4,065 2,406 19,159 547 7,808 520 1,200	1,013 1,498 1,424 8,674 80 6,415 350 900	2,972 5,563 3,830 27,833 627 14,223 870 2,100	1,325 2,882 1,711 11,079 305 5,067 346 950	466 731 944 4,343 45 4,005 284 700	1,791 3,613 2,655 15,422 350 9,072 580 1,650	

(a) The particulars regarding the "number of scholars" are for the year 1905-6, details for 1906-7 not being available.

THIS VOLUME IS TIGHTLY BOUND



No. 2.—Number of Schools and of Scholars of Each Sex on the Rolls and in Average Attendance in each of the Years ended 31st March, 1907, 1908, and 1909—continued.

		Number of Scholars							
DESCRIPTION OF SCHOOLS.	Number of Schools.		On the Roll	8.	In Average Attendance.				
		Boys.	Girls.	TOTAL.	Boys.	Girls.	TOTAL.		
				1907-8.		·			
Universities Mission to Central Africa Church of Scotland Mission	59 89 64 402 11 155 38 3	2,217 2,851 2,466 19,208. 547 8,599 2,162 1,200 39,250	1,241 648 1,424 9,604 80 6,981 1,572 900 22,450	3,458 3,499 3,890 28,812 627 15,580 3,734 2,100 61,700	1,512 1,728 1,771 12,166 405 5,038 1,727 950 25,297	762 360 955 6,088 45 4,180 1,186 700	2,274 2,088 2,726 18,254 450 9,218 2,913 1,650 39,573		
				1908-9.			,		
Universities Mission to Central Africa Church of Scotland Mission Zambesi Industrial Mission Livingstonia Mission Myasa Industrial Mission Dutch Reformed Church Mission Whits Fathers' Mission Marist Fathers (a) Baptist Industrial Mission South Africa General Mission Soventh Day Adventist Mission Soventh Day Adventist Mission	61 104 73 518 21 193 49 3 22 4	2,357 3,660 2,705 24,472 1,163 11,016 2,702 1,200 813 92 300	1,981 774 1,520 16,714 614 9,021 1,965 900 750 68 172	3,738 4,434 4,225 41,186 1,777 20,037 4,667 2,100 1,563 160 472	1,707 2,167 1,925 17,224 840 6,712 2,174 950 645 46 194	846 425 19,530 350 5,589 1,513 700 590 83	2,553 2,592 2,920 30,754 1,190 12,301 3,687 1,650 1,235 79		
TOTAL	1,051	50,480	33,879	84,359	34,584	24,681	59,265		

 ⁽a) Particulars for 1906-7—later details not being stated.
 (b) There are in addition 23 schools for which no particulars are available.

No. 3.—Number of Persons Apprehended or Summoned, Convicted, and Acquitted in the Inferior Courts in each of the Years ended 31st March, 1907, 1908, and 1909.

Number of Persons Apprehend	ED OR SUMMON	ED	***	•••	{ 1906–7 1907–8 1908–9	1,924 2,122 2,138	
		' Nu	NUMBER OF				
	YEARS ENDED 31ST MAROH.	For Offences against Property.	For Offences against the Person.	For other Offences.	Total.	PERSONS ACQUITTED OR DIS- OHARGED.	
ſ	1907	445	528	645	1,618	257	
Inferior Courts	1908	417	660	731	1,808	312	
L	1909	421	-600	817	1,838	299	

Note.—The particulars of persons convicted, &c., in the High Court cannot be given.

No. 4.—Total Amount of Public Revenue and Expenditure in each of the Years ended 31st March, 1907, 1908, and 1909.

								:
					1907.	1908.	1909.	1h , y
					. 3	Cears ended 31st Marc	oh.	
					£	£	£	· :
	REVENUE (a)	•••	•••	•••	82,107	75,197	80,534	ş
•	Expenditure	•••		•••	111,564	105,587	103,032	

⁽a) Exclusive of contributions from the Imperial Government.

PUBLIC DEBT, 1906-7 to 1908-9.-Nil.

No. 6.—Shipping.—The shipping trade is confined to vessels trading on the Upper Shiré River, Lake
Nyasa, and on the Lower Shiré River, via the Zambesi to Chinde.
The following are the returns of navigation for each of the Years ended 31st March, 1908
and 1909:—

		190	78.	1908-9.		
Routes.		Number of Vessels.	Tons.	Number of Vessels.	Tons.	
LAKE TRAFFIC.				,		
Up and down Lake: British German Other Foreign	Sailing Steam Sailing Steam Sailing		1,010	2 6 1 -	920	
TRAFFIC ON UPPER SHIRE RIVE	Steam	1		1	,	
Up and down river: British	(Sailing) Steam	Not stated.	Not stated.	3 2	} 108	
TRAFFIC ON LOWER SHIRE RIVE	,		Tonnage of Goods.	_	Tonuage of Goods.	
From Chinde: To Chiromo and Port Herald (a)	Steam	22	5,777	22	4,679	
From Chiromo: To Port Herald and Chinde	Sailing Steam	214 63	332	123 41	394	
To Katunga, &c From Port Herald :	Sailing Steam Sailing	229 28 114	1,548	178 14 90	858	
To Chinde	Steam	71	845	80	1,615	

(a) The figures given represent the clearances from Chinde (Portuguese East Africa) to the Nyasaland Ports of Chiromo and Port Herald. The entrances at Chiromo and Port Herald are not stated in the original shipping returns.

No. 7.—Total Value of Imports and Exports of Merchandise and of Bullion and Specie in each of the Years ended 31st March, 1907, 1908, and 1909.

Value numan		Imports.			Exports.	
YEARS ENDED 31st March.	Merchandise.			Bullion and Specie.	Total,	
1907	£ 256,780	£ .26,411	£ 28,3,191	£ 72,085	£ 18,420	£ 90,505
1908	188,659	· — ·	188,659	77,512	14,233	91,745
 1909	152,893	2,205	155,098	J01 ,9 66	40,853	142,819

Note. -The figures are inclusive of transit trade in each of the above-mentioned years.

No. 8.—Total Value of Imports and Exports (including Bullion and Specie) from and to each Country, distinguishing the Exports of Domestic and other Produce, during the Year ended 31st March, 1909.

				EXPORTS.	
Countries.		Imports.	Produce of the Nyasaland Protectorate.	Produce of other Countries.	Total.
United Kingdom	•••	£ 113,399	£ 97,461	£ 3,985	£ 101,446
"South Africa" North-Eastern Rhodesia British India		31 374 2,806 10,236 93	1,330 — — —	 8,209 	1,330 8,209
TOTAL BRITISH POSSESSIONS		13,540	1,330	8,209	9,539
Total British Empire		126,939	98,791	12,194	110,985
German East Africa Holland	::	11,980 7,225	5,193	1,337	6,530
France Portugal and Portuguese East Africa United States		1,806 3,685 931 1,546	17,975	650	18,625
	••• •••	1,486	685	5,994	6,679
		28,159	23,353	7,981	31,834
TOTAL	•••	155,098	122,644	20,175	142,819

Note.—The figures are inclusive of transit trade, valued at 14,1821.

(a) Further details cannot be given.

No. 9.—VALUE of PRINCIPAL ARTICLES (including BULLION and SPECIE) IMPORTED (or in TRANSIT) from VARIOUS COUNTRIES during the Year ended 31st March, 1909.

Articles, and Countries whence Imported.	Value.	ARTICLES, AND COUNTRIES WHENCE IMPORTED.	Value.
Arms and Ammunition: United Kingdom	£ 1,692 . 383 37 2,112	Rubber: North-Eastern Rhodesia Portuguese East Africa Total	£ 516 262 778
Hardware: United Kingdom	11,732 214 2,347 861 1,110 16,264	:Soft Goods: (a) United Kingdom British India South Africa Germany and German East Africa Holland Other Foreign Countries	54,609 6,961 162 6,348 6,530 816
German East Africa Portuguese East Africa Total Provisions (including Wine and g. Beer):	516 753 3,361	Spirits of all kinds: United Kingdom Foreign Countries	2,089
United Kingdom British India	12,172 2,251 147 1,166 853 496 1,818	Total Bullion and Specie : 'United Kingdom	2,369
Other Foreign Countries Total	19,517	TOTAL VALUE OF ALL ARTICLES IMPORTED (INCLUDING BULLION AND SPECIE)	155,098

(a) Includes cotton piece goods, calico, coloured handkerchiefs, clothing, native cloths, and Manchester goods generally.

No. 10.—QUANTITIES and VALUE of PRINCIPAL ARTICLES of DOMESTIC PRODUCE EXPORTED to VARIOUS COUNTRIES during the Year ended 31st March, 1909.

ARTICLES, AND COUNTRIES TO WHICH EXPORTED.	Quantities.	Value.	ARTICLES, AND COUNTRIES TO WHICH EXPORTED.	Quantities,	Value.	
Bees-wax: United Kingdom Germany Other Foreign Countries Total	Lbs. 16,121 45,274 16,132	£ 806 2,264 806 3,876	Ivory: United Kingdom Germany : Total	Lbs. 4,547 551 5,098	£ 2,273 276 2,549	
Chillies: United Kingdom	Lbs. 46,819	780	Rubber: United Kingdom Germany Other Foreign Countries	Lbs. 13,068 1,445 902	2,614 289 180	
Coffee: United Kingdom South Africa Germany Other Foreign Countries Total	Lbs. 882,958 18,573 31,340 2,030	18,395 387 653 42 19,477	Total Strophanthus: United Kingdom Germany Portuguese East Africa Total	15,415 Lhs. 3,880 6,291 1,520 11,691	3,088 485 786 190 1,461	
Cotton, Raw: United Kingdom Portuguese East Africa	Lbs. 756,052 68	28,352	Tea: United Kingdom South Africa	22,828 1,120	571 28	
Total Grain: Rice: Portuguese East Africa	### 756,120 ### ################################	1,574	Total Tobacco: United Kingdom South Africa Foreign Countries	23,948 <i>Lbs.</i> 596,151 33,400 551	13,404 835 14	
Ground nuts: United Kingdom Germany Portuguese East Africa	Lbs, 9,849 40,324 51,146	62 252 319	Total	570,102	14,253	
Total	101,319	633	ARTICLES OF DOMES- TIC PRODUCE EX- PORTED	£122,644		

No. 11.—RATES and AMOUNT of CUSTOMS DUTIES LEVIED on PRINCIPAL DUTIABLE ARTICLES IMPORTED, and on all DUTIABLE ARTICLES EXPORTED, during the Year ended 31st March, 1909.

DUTIABLE ARTICLES.	RATES OF DUTY LEVIED DURING THE YEAR ENDED 318T MARCH, 1909.	AMOUNT COLLECTED,	
IMPORT DUTIES. Guns, Gunpowder, and Ammunition ad ral. Spirits and Liqueurs (a) per proof Gall. Wines, Alo, Porter, and Beer (a) ad ral. Provisions	10 per cent. 15s. (b) Agricultural implements, Free, other 10 per cent.	172 2,585 1,870 1,470 7,125	
EXPORT DUTIES. Gold	1e. 1d. 9d. 4d. 1e.	AMOUNT PAID INTO THE TREASURY.	

No. 12.—Number of Post Offices and Amount of Post Office Revenue and Expenditure in each of the Years ended 31st March, 1907, 1908, and 1909.

			•				NUMBER OF	Post (Office.
	YEA	RS ENI	DED 31	ST MA	ARCH.		Post Offices.	Revenue.	Expenditure.
1907	•••						24	£ 2,663	£ 4,470
1908	•••				•••	•••	23	3,003	4,264
1909	•••	•••	•••	•••	•••	•••	24	4,641	4,903

⁽a) Including the cost of conveyance of mails beyond the Protectorate.

No. 13.—POSTAL STATISTICS for each of the Years ended 31st March, 1907, 1908, and 1909.

				COBRESPONDENCE DEALT WITH (i.e., Received and Despatched).				
Pelivery.		YEARS E 31ST MA	Letters.	Post Cards.	Newspapers, Book packets, Samples and Circulars.	Parcels.		
Internal	{	1907 1908 1909	 238,037 706,478 743,173	7,348 18,381 23,643	32,612 92,247 289,093	1,229 1,327 6,736		
External (from and to places out the Protectorate)	eide {	1907 1908 1909	 196,089 160,154 156,971	12,550 13,507 10,377	120,767 105,865 101,999	3,576 3,751 3,456		
TOTAL	{	1907 1908 1909	 434,126 866,632 900,144	19,898 31,888 34,020	153,379 198,112 391,092	4,805 5,078 10,192		

No. 14.—Number of Money Order Offices and Amount of Money Order Transactions in each of the Years ended 31st March, 1907, 1908, and 1909.

		NUMBER				MOUNT OF A	IONEY ORD	ERS					
YEA End		OF MONEY	ISSUED IN THE PROTECTORATE. PAID IN THE PROTECTO										
S1ST MARCH.		ORDER OFFICES.		Paya	ble in			Issued in					
		(a)	United Kingdom.		United Kingdom.		British Possessions.	Foreign ALL Countries.		United Kingdom.	British Possessions.	Foreign Countries	ALL COUNTRIES,
1907		4	£ 1,641	£ 10,971	£ 642	£ 13,254	£ 270	£ 319	£ 1,038	£ 1,627			
1908	•••	4	890	11,301	486	12,627	304	446	495	1,245			
1909	•••	4	1,009	9,116	241	10,366	881	596	445	1,872			

⁽a) Money Orders are eashed at all Post Offices, for the number of which, see Table No. 12 above.

No. 15.—Number of Telegraph Offices and Length of Telegraph and Telephone Lines open at the end of each of the Years ended 31st March, 1907, 1908, and 1909.

	,	YEARS :	enden	ЗІВТ	Marci	ıı,	Number of Telegraph Offices.	Telegraphs. (a) Telephones.			
									Miles,	Miles,	
1907	•••	• ,•	•••	•••	• ••	•••	•••	9	780	59	
1908	•••	•••	•••	•••	•••			9	808)	
1909	•••	•••	•••	•••	•••	•••	•••	9	808	Not stated.	

Note.—With the exception of the Telegraph line along the Shiré Highlands railway, the Telegraph and Telephone systems are the property of the African Trans-Continental Telegraph Company.

(a) Inclusive of 128 miles of line connecting Domira Bay with Fort Jameson in North-Eastern Rhodesia.

No. 16.—RAILWAY STATISTICS of the SHIRE HIGHLANDS RAILWAY for each of the Years ended 31st March, 1907, 1908, and 1909.

	YEARS ENDED 31ST MARCH.						LENGTH OF LINE OPEN FOR TRAFFIC.	Receipts.	Working Expenses,
1907 1908 1909				•••			Miles. 70 113 113	£ 12,900 { Information	Charged to Capital. a not available.

Note.—The Railway is owned by a private company, and was opened for traffic on 1st September, 1904.

No. 17.—APPROXIMATE AGREAGE and PRODUCTION of the undermentioned Crops owned by EUROPEANS (a) in each of the Years 1906, 1907, and 1908.

			CROPS OWNED BY EUROPEANS, (a)													
		Coffee.		Сот	TON.	Сип	LIES.	То	BACCO.	r	EA.	Ru	BBER.	CANE	SUGAR.	
YEARS.		Planted.	In bearing.	Production.	Acreage under cultivation.	Production (unginned).	Acreage planted.	Production.	Acreage under cultivation.	Production.	Acreage planted.	Production.	Acreage planted.	Production.	Area under cufffvation.	Production.
1906		Acres. 5,505	Acres. 3,290	Lbs. 506,240	Acres. 7,017	Lbs. 1,105,440	Acres. 147	wts. 375	Acres. 2,330	Lbs. 1,037,120	Acres, 445	Lbs. 7,800	Acres. 1,636	Lbs. (b) 16,403	Acres.	Lbs. 2,000
1907	••	6,134	4,010	881,600	8,659	972,160	168	245	1,843	581,610	516	5,600	Not stated	(b) 15,533	20	1,500
1908	••	6,037	3,957	1,001,360	8,975	1,897,280	426	350	2,368	(6) 570,102	598	17,920	3,523	(b) 15,415	Not	stated

(a) Exclusive of crops owned by Natives, for which the following particulars are available:-

								CROPS OWNED BY NATIVES.						
		Yı	ears.				Сот	TON.	Rick.					
							Acreage.	Production.	Acreage.	Production.				
1906 1907 1938	::	::	::	::	::	::	Acres. Not stated { 1,000	1,bs, 137,040 00,563 216,818	Acres. Not stated {	Tons, 614 883 705				

(b) Domestic exports—complete production figures not being available.

No. 18.—Number of various kinds of Live Stock owned by Europeans and Natives in each of the Years ended 31st March, 1907, 1908, and 1909.

Lı	VE STOO	jk ov	YNED I	3 Y		Horses, Mules, and Donkeys.	HORNED CATTLE (including Buffaloes).	Зикер.	GOATS.	Pigs.
	1906-7.									
Europeans Natives			•••	•••		No. 231	No. 9,178 89,709	No. 2,415 12,282	No. 969 77,542	No. 466 1,711
	TOTAL	•••		•••		231	48,887	14,697	78,511	2,177
								1907-8.	*	
Europeans Natives		•••	•••	•••	:::	178	10,653 40,996	2,010 15,844	1,060 92,088	426 19,515
	TOTAL	•••	•••	•••		178	51,649	17,354	93,098	19,941
								1908-9.	}=	
Europeans Natives	•••		•••		:::	207	10,152 44,429	1,461 17,885	787 101,570	225 36,718
	TOTAL	•••	•••	•••		207	54,581	18,796	102,857	36,943

Note. - The particulars given in the Table for Live Stock owned by Natires are not, in every case, complete,

MINES.—There were no mines worked in the Protectorate up to the end of the year 1908.

No. 19.—Average Prices of Various Articles of Use or Consumption at Zomba in each of the Years ended 31st March, 1907, 1908, and 1909.

					AVERAGE PRICES.			
	ARTIC	LES.		1907.	1908.	1909.		
			-	Years ended 31st March.				
Wheaten Flour " Bread Horned Cattle Horses Sheep Goats Milk Butter, fresh Othesse Mutton Rice Coffce (in beau) Tea (Imported) " (Local) Salt Volume Salt Volume Fort Whisky Brandy Brandy Brandy Beer Tobacco (Imported " (Local)	d)		Per tin of 14 Lbs Per Lb Eack " " " Per Quart Per Lb "	£ s. d. 0 7 3 0 1 0 3l. to 5L. 40l. to 60l. 0 10 0 0 5 0 0 5 0 0 0 5 0 0 0 0 8 0 0 1 6 0 0 0 9 0 0 8 0 0 1 0 0 0 10 0 3 0 0 0 6 0 0 2 0 2 9 0 5 6 0 1 6 0 1 6 0 1 0 0 1 1	£ s. d. 0 7 6 0 1 0 3l. to 5l. 40l. to 60l. 0 8 0 0 5 0 0 5 0 0 0 5 0 0 0 9 0 0 8 0 0 1 6 0 0 0 9 0 0 8 0 0 1 6 0 0 0 2 0 0 6 0 0 0 2 0 2 9 0 5 6 0 6 6 0 10 0 0 1 4 0 6 0 0 1 0	£ s. d. 0 7 6 0 1 0 3l. to 5l. 40l. to 60l. 0 5 0 0 5 0 0 0 5 0 0 0 1 6 0 0 0 2 6 0 1 0 9 0 0 0 8 0 0 1 0 0 0 1 0 6 0 0 2 9 0 5 6 0 0 6 0 0 1 0 6 0 0 1 0 6 0 0 1 0 0		

Note.—The above prices are for Zomba Stores. Further north prices are higher, according to cost of freight.

No. 20.—AVERAGE RATES of WAGES for VARIOUS DESCRIPTIONS of LABOUR in each of the Years ended 31st March, 1907, 1908, and 1909.

	Average Rates of Wages.
DESCRIPTIONS OF LABOUR.	1907-8-9.
	Years ended 31st March.
Praedial: Native unskilled labourers: for cultivation purposes Per month Domestic: House Boys , Cooks ,	In Shiré Highlands: 4s. with food and housing. 6s. with food and housing (if engaged for 6 to 12 months). On Lower River: 6s. with food and housing. 5s. to 15s. 10s. to 25s.
Trades (Natives)	5s, to 30s, according to qualifications.

UGANDA PROTECTORATE.

[Proclaimed a British Protectorate on June 19th, 1894.]

No. 1.—APPROXIMATE AREA and POPULATION of various ADMINISTRATIVE DISTRICTS during the Year ended 31st March, 1909.

[Extracted from the Uganda Protectorate Blue Book for 1908-9.]

		ESTIMATED POPULATION.							
Administrative Districts.	APPROXIMATE AREA.	Wi	nite.	Coloured.		ALIENS AND	_		
	(a)	Males.	Females.	Males.	Females.	RESIDENT STRANGERS.	TOTAL.		
Buganda	Square Miles. 16,393	284	96	282,783	388,324	989	672,426		
Unyoro District	4,900	20	6	52,496	100,000	_ ;	152,522		
Toro " (b)	6,000	26	5	42,397	50,245	187	92,860		
Ankole "	4,800	12	3	120,000	130,000	50	250,065		
Busoga "	4,800	23	3	95,000	196,000	450	291,476		
Bukedi "	10,000	13	6	455,000	552,467	551	1,008,037		
Nile Province (c)	27,426	10		. 63,048	129,350	880	193,288		
TOTAL OF ABOVE } DISTRICTS	74,319	388	119 .	1,110,724	1,546,386	3,057	2,660,674		

Note.—No Census has, as yet, been taken in the Protectorate, and it is stated in the Uganda Blue Book for 1908-9, that it is at present impossible to arrive at any accurate figures with regard to population, the South and South-West portions of Ankolo being not yet under proper administrative control and the Western boundary being in dispute.

(a) It is stated in the Colonial Office List for 1909 that the area of the Uganda Protectorate up to "he parallel 5° N. Lat. (but exclusive of the portion of Lake Victoria which lies within the Protectorate) is estimated at 110,000 square miles, but pending the complete survey of the country it is not possible to give the correct area for the whole of the Protectorate. It is, however, estimated to be about 223,500 square miles.

(b) Exclusive of the population lying to the west of the Ruwenzori and the Semliki river (i.e., Buamba and the trans-Semliki Countries. (Mboga, &c).

(c) Exclusive of the population of the Eastern District of the Nile Province (Dodinga).

BIRTHS, DEATHS AND MARRIAGES .-- The registration of births and deaths of natives is not compulsory. No reliable records are available.

No. 2.—Number of Schools and of Scholars on the Rolls and in Average Attendance for the Year ended 31st March 1909 (so far as available).

	·NUMBER OF	Number of	Number of Scholaes		
Class of School,	Schools.	Mules.	Females.	Total.	IN AVERAGE ATTENDANCE.
Ohurch Missionary Schools: High Schools (Boarding)	2	182	75	207	207
Other ,,	58	5,062	3,756	8,818	5,128
King's School (Budo)	1	42	-	42	42

Note.—In addition to the above schools, it is stated that there are about 20,000 scholars (15,000 males and 14,000 females) under instruction in the various churches where there are no regular schools.

No. 3.—Number of Persons Apprehended or Summoned, Convicted, and Acquitted in each of the Years ended 31st March 1907, 1908, and 1909.

Number of Pere	Number of Persons Apprehended or Summoned										
				. 8	Number of						
			YEARS EADED 31ST MARCH.	For Offences against Property.	For Offences against the Person.	For other Offences.	TOTAL.	PERSONS ACQUITTED OR DISCHARGED.			
In Inferior Courts	•••	{	1906-7 1907-8 1908-9	300 277 440	107 93 106	279 334 392	686 704 938	154 225 282			
In Superior Courts	•••	{	1906-7 1907-8 1908-9	18 3 6	17 12 17	7 1 —	42 16 23	5 (a) 13 9			

⁽a) Including two prisoners found to be insane.

No. 4.—Total Gross Amount of the Public Revenue and Expenditure in each of the Years ended 31st March, 1907, 1908, and 1909.

			1907.	1908.	1909.
			Y	ears ended 31st Marc	eh.
REVENUE (a)			 £ 96,772	£ 111,883	£ 102,572
EXPENDITURE	•••	•••	 191,503	195,528	256,387

⁽a) Exclusive of contributions from the Imperial Government amounting to £112,000 in 1906-7, £85,000 in 1907-8 and £95,000 in 1908-9.

No. 5.—Gross Amount of the various Branches of Public Revenue and Expenditure during the Year ended 31st March, 1909.

Branohes o	or Revenue.	Gross Amount.	BRANCHES OF EXPENDITURE.	Gross Amount.
Customs: (a) Import Duties Export Hut and Poll Taxes Registration Fees (Native Documents) Fines Gody Wharfage, and Tray Stamp Duties Court Fees Transport Services (Gover Telegraph Stores Licences Market Dues, Slaughter Receipts Receipts Receipts Rote of Government Prof Intorest Post Office (b) Salo of Old Stores, &c. Land Sales Miscellaneous	rnment Vessels, &	} 1,087 584 4,671 350 1,082 c.) 1,902 2,585 4,087	The Governor , Secretariat Provincial Administration Audit Department Treasury, Customs and Savings Bank Medical Department (including Hospitals and Dispensaries Special Expenditure Gaols and Police Military Special Expenditure Special Expenditure Port and Marine Legal Department Special Expenditure Legal Department Legal Department Education Veterinary Department Exchange Transport Agricultural Department Botanical, Forestry and Scientific Department Public Works: Department Post Office and Tolographs Printing Department Municipal Expenses Municipal Expenses Pensions Usoge Famine Miscellaneous	2,327 17,326 1,415 5,148 0,978 11,7040 97,022 5,817 20,630 11,472 2,630 419 20,806 5,985 2,441 7,582 84,185 2,441 3,582 3,185 2,441 3,582 3,185 2,441 3,582 3,185 2,441 3,582 3,185
TOTAL		102,572	TOTAL	250,837
Parliamentary Grant	, in an	95,000	en en en en en en en en en en en en en e	. 10

⁽a) By an agreement between the British East Africa and Uganda Protectorates, all Import Duties collected at Mombasa on Uganda Imports were credited to East Africa in 1908-9, Uganda retaining her Expert Duties on goods entering the British East Africa Protectorate.

It is stated in the Uganda Report for 1907-3 that more than three-quarters of the Customs Duties levied on imports in Uganda were paid to the East Africa Protectorate at Mombasa during that year. Uganda only benefited by the duties levied on goods which entered the Protectorate by way of the Nile and the Congo border.

(b) Contribution made by the Government of the East Africa Protectorate as the share of the postal revenue enjoyed by the combined services of the two Protectorates.

PUBLIC DEBT, 1906-7-8.-Nil.

No. 6.—NUMBER and TONNAGE of VESSELS ENTERED and CLEARED at PORTS on LAKE VICTORIA NYANZA in each of the Years ended 31st March 1907, 1908, and 1909.

			Enterie	D.					CLEA	RED.		
	Briti	зн.	Fore	IGN.	Тот	A.L.	BRIT	ISH.	Fore	GN.	Тот	AL.
	Vessels.	Tons.	Vessels.	Tons.	Vessels.	Tons.	Vessels.	Tons.	Vessels,	Tons.	Vessels.	Tons.
			•			190	6–7.					
Sailing	60	1,341	6	200	66	1,541	64	1,430	6	200	70	1,630
Steam	214	50,263	-	-	214	50,263	200	49,818	_	-	200	49,818
Total	274	51,604	6	200	280	51,804	264	51,248	6	200	270	51,448
						1907	7-8.		!			<u></u>
Salling	86	1,708	-	_	86	1,708	86	1,880	_	-	86	1,830
Steam	137	68,197		-	137	68,197	144	68,823	_	-	144	68,823
TOTAL	223	69,905	_	-	223	69,905	230	70,653	_	_	230	70,653
					<u> </u>	190	8-9.	<u> </u>		! 	·	
Sailing	108	2,323	_	-	108	ā,828	160	2,484	_	_	100	2,484
Steam	142	79,175		_	142	79,175	148	79,682	<u> </u>		148	79,682
TOTAL	250	81,498			250	81,498	248	82,166	_		248	82,166

Note.—There were no vessels that entered or cleared in hallast during each of the above-mentioned years.

No. 7.—VALUE of IMPORTS and EXPORTS (including BULLION and SPECIE) in each of the Years ended 31st March, 1907, 1908, and 1909.

		YEAR	A.			Imports.			Exports.	
Ľ	N DIGI	o 31et		R.	Merchandise.	Bullion and Specie,	TOTAL.	Merchandise.	Bullion and Specie.	Total.
					£	Ŧ	£	£	£	£
1907		•••	•••		284,148	12,064	296,212	116,001		116,001
1908	**!		•••		- 315,059	56,508	371,567	178,381	227	178,608
1909	•••	÷	***		472,276	47,027	419,893	213,055	43,978	1257,028

No. 8.—TOTAL VALUE of IMPORTS and EXPORTS (including Bullion and Specie) from and to EACH COUNTRY, distinguishing the EXPORTS of DOMESTIC and other PRODUCE, during the Year ended 31st March, 1909.

						EXPORTS (a).	
Countr	RIES.			Imports.	Produce of the Uganda Protectorate.	Produce of Other Countries,	Total,
United Kingdom	•••		•••	 £ 183,231	£	£	£
British Possessions: British South Africa British East Africa British East Africa Mauritius British India Ceylon Commonwealth of Austra TOTAL BRITISH TOTAL BRITISH TOTAL BRITISH Foreign Countries: Russia Sweden Sweden Gormany Germany Germany Germany Germany France Portugual France Fronch Possessions Portugual Portugual Switzerland Italy Switzerland Switzerland Italy Congo Free State Arabia Congo Free State Arabia United States United States Other Foreign Countries	Poss			401 53,693 1,388 21,008 117 76,607 259,838 1,655 741 720 29,273 4,726 1,197 119 23,018 6,069 205 327 1 196 594 1,798 839 842 788 46,225 1,169 121 105 39,226	127,175	1 29,853	257,028
. Total Fo				 159,465]	•••	
TOTAL	•••	•••	,	 419,303	127,175	129,853	257,028

⁽a) Details of the country of destination of the articles exported cannot be stated. The destination of the greater portion of the Exports from the Uganda Protectorate is declared as the "East Africa Protectorate," as the ultimate destination is not known at the time of Export from Uganda. The destination of the goods is only decided on their arrival at Mombasa (British East Africa Protectorate).

No. 9.—QUANTITIES and VALUE of PRINCIPAL ARTICLES IMPORTED (including BULLION and SPECIE) from VARIOUS COUNTRIES during the Year ended 31st March, 1909.

ARTICLES, AND COUNTRIES WHENCE IMPORTED.	Quantities,	Value.	ARTIQUES, AND COUNTRIES WHENCE IMPORTED.	Quantities,	Value.
Ammunition: United Kingdom British Possessions Foreign Countries	. 111	£ 2,140 2 170	Bloyoles: United Kingdom British India Foreign Countries	= .	£ 3,566 9 122
Total	****	2,312	Total		. 3,697
Apparel: United Kingdom British Possessions Gormany Other Foreign Countries	1111	4,776 710 1,177 974	Cement: United Kingdom Earthenwars, Chinaware	Casks. 1,057	1,810
Total		7,687	and Glassware : United Kingdom		1,241
Beer and Ale: United Kingdom Germany Other Foreign Countries	-	286 572 60	British Possessions Germany Other Foreign Countries		237 123
Total		918	Total	-,	1,685

ARTICLES, AND COUNTRIES WHENCE IMPORTED.	Quantities.	Value.	ARTICLES, AND COUNTRIES WHENCE IMPORTED.	Quantities.	Value.
Firearms: United Kingdom British Possessions Foreign Countries	No. 704 1 46	£ 3,785 10 352	Piece Goods—continued, Other Kinds of Piece Goods: United Kingdom British India Other British Possessions	=	£ 39,353 1,974 5
Total Flour: United Kingdom	Lbs. 14,883	226	Germany Belgium United States Other Foreign Countries	=	15,318 5,341 1,274 878
British India Foreign Countries Total	624,674 5,828 644,885	6,014 62 6,302	Total Provisions (a): United Kingdom British Possessions		64,143 13,177 1,556
Furniture: United Kingdom British Possessions Foreign Countries	=	2,077 321 115	Belgium Other Foreign Countries		3,717 1,376
Total Hardware and Cutlery United Kingdom		2,513 10,694 1,107	Rice: United Kingdom British India German East Africa	Lbs. 1,301 254,021 784,630	16 2,647 3,155
British Possessions Germany Other Foreign Countries Total	=	2,624 736 15,161	Congo Free State Total Rubber:	3,618 1,043,570 Lbs.	5,846
Iron, Corrugated: United Kingdom Germany	•	7,839 262	Congo Free State Salt : United Kingdom British India	11.476	1,530 524 403
Total	Lls,	8,101	Foreign Countries Total		984 1,911
Ivory: Egypt Congo Free State Total	305 128,108 128,418	105 48,699 48,804	Soap: United Kingdom British Possessions Foreign Countries	=	1,418 387 1,299
Leather: United Kingdom British Possessions Foreign Countries	-	2,802 107 216	Total Spirits and Wines: United Kingdom British India		7,441 17
Total Machinery :		2,625	France Other Foreign Countries		3,473 1,188 12,119
United Kingdom British Possessions Germany Belgium Other Foreign Countries	- 	8,926 110 464 11,602 197	Sugar: United Kingdom British India Mauritius Commonwealthof Australia	Lbs. 173,192 79,680 91,237 2,159	2,426 994 1,388 225
Total Oils:	-	. 21,299	Foreign Countries Total	387,505	(b) 5,385
United Kingdom British Possessions Russia United States Other Foreign Countries	<u>-</u>	1,184 306 1,581 8,046 161	Tea: United Kingdom British India Foreign Countries	Lbx. 8,429 13,030 870	466 868 · 51
` Total		6,228	Total Tobacco (including Cigars and Cigarettes):	22,320	1,385
Paper: United Kingdom British Possessions Foreign Countries	-	4,026 218 722	United Kingdom British Possessions Germany Other Foreign Countries	=	1,084 214 2,056 768
Total Piece Goods: "Americani" (Unbleached Calico):		4,966	Total Vehicles, Wheeled: United Kingdom		4,122 2,677
United Kingdom British India France Italy	548,202 ,108,750	8,794 1,786 87 787	British Possessions Foreign Countries		998 426 4,096
United States Total	2,252,808	34,428 45,832	Bullion and Specie : British South Africa Congo Free State		13,894 38,488
Bafta (long cloth): United Kingdom	1'dr. 679,885	11,606	Total		47,027

⁽a) No further classification of the articles included under the heading of "Provisions" is given in the original trade recurs.

(b) Sic in original.

No. 10.—QUANTITIES and VALUE of PRINCIPAL ARTICLES EXPORTED in each of the Years ended 31st March 1907, 1908, and 1909.

-				A RTIC	r pa					1907.	1908.	1909.
										Y	ears ended 31st M	farch.
Cattle Chillies Coffee		 		•••	•••	•••		· {	£ Lbs. £ Lbs.	5,645 3,289,440 19,736 12,320	3,251 374,304 845 13,440	Not stated. 278.768 725 21,728
	 Raw (gi ",	nned:	and un	ginne	 i) 	•••	•••	 }	£ Lbs. £	129 391,244 11,411 9,682 35,853	122 1,923,488 51,594 10,706 28,409	190 2,581,936 41,232 12,563 24,485
Hippo Rubber	ant (a) potamus and Spe					•••		;;; {	lbs. £	24,331 155 73,191 9,759	41,542 395 109,506 14,607 227	70,876 59,136 7,696 13,973
То	TAL VA	LDE 9	F ALL	ARTI	cles l	Expor:	red	•••	£	116,001	178,608	257,028

No. e.—No details of the ultimate destination of the various classes of goods exported are given in the original trade returns. All goods are consigned to Mombasa (British East Africa Protectorate), from which port they are finally exported.

(a) Under Ordinance No. 2 of 1905, dated March 27th, 1905, the exportation of male elephant tusks wenging less than 11 lbs., or any female tusk, is prohibited.

No. 11.—RATES of CUSTOMS DUTIES levied on ALL DUTIABLE ARTICLES IMPORTED and EXPORTED during the Year ended 31st March, 1909.

	DUTIABLE A	rticlės.						RATES OF DUTY LEVIED DURING THE YEAR ENDED 31ST MARCH, 1909,
	Імровт Да	TIES.	-			,		
Distilled liquors (other than drug cologne, and lavender water (a) Trees, plants, and seeds intended for Live stock for breeding purposes	or cultivation		• •••	dical p	ourpos	es), ear	de	2 rupees per gall. (b)
Tombstones and ornaments for gra Surgical and medical instruments Coal	ves imported by a		rrival fo	r his o	wn us		•••	
Books, maps, and printed matter Gold bullion and gold coins Coins admitted to circulation in the Agricultural implements				•••	•••	•••		Free.
Material for the construction and r	•••		trainway 	•••	•••	ad rale		10%
TOTAL AMOUN	T OF IMPORT	DUTIES PA	AID INTO	THE !	reas.	ury (đ)	£3,285
Service Control of th	EXPORT DU	TIES.		,			-	
Oloves (without distinction as to o Ivory (c) and gum copal Rubber, borities, hides, rhinoceros		opotamus	tceth, to	rtoise si	 hell,	ad vale	rem	30 % 15 %
Ebony and other fine woods, and collins stock.	wries and other	er sea shell		•••	•••	. 11. -11		10%
Camels		****	••• ••• •••		•••	Eacl "		21 Rs. 4 Rs. 2 Rs.
Тотац Амойх	T OF EXPORT	Duties e	ĄTĆĘ DĮA	ŢŖĘ.	TREA		•••	Ø38, 62

⁽a) The importation for consumption of distilled or alcoholic liquors is only allowed for the use of the non-native population, and, if for sale, by licence granted by the Cominissioner. The importation of arms and ammunition is also restricted.

(b) At 50 degrees of the Gay Lussac alcoholometer at a temperature of 15 degrees Centigrade. The duty is augmented or diminished proportionally for each degree above or below 50 degrees.

(c) The exportation of male elephant tusks weighing less than 11 lbs., or any female tusk, is prohibited under Ordinance No. 2 of 1905.

(d) For particulars respecting the collection of duties on goods passing in transit through the British East Africa Protectorate, see note (a) to Table No. 6; page 376:

381

No. 12.—Amount Deposited in and Withdrawn from the Treasury Savings Bank in each of the Years ended 31st March, 1908 and 1909, together with the Number of Depositors and Amount Standing to their Credit at the end of those years.

							Amount,	·
Years	Ende	D 31st	MARC	н.	NUMBER OF DEPOSITORS AT END OF YEAR.	Deposited (including interest credited).	Withdrawn.	Standing to credit of Depositors (including interest credited).
						£	£	£
1908	•••	•••			45	581	14 ⁻	567
1909	•••	•••		•••	123	2,401	697	2,271

Note.—The Treasury Savings Bank was established on 1st October, 1907.

No. 13 .- Number of Post and Telegraph Offices and Postal Revenue and Expenditure in each of the Years ended 31st March, 1907, 1908, and 1909.

							Numb	ER OF	Revi	enue.		DITURE. nated.)
			es eni Mar				Post Offices.	Telegraph Offices.	Post Office.	Telegraphs and Telephones.	Post Office.	Telegraphs and Telephones. (a)
									£	£		É
1907	•••	•••	•••	•••	•••	•••	14	7	1,667	905	5,	994
1908	•••	•••	•••	•••	•••	•••	14	9	1,978	1,091	5,	022
1909		•••	•••	•••			15	(b) 10	2,438	1,386	5,	248

Note.—The Uganda postal system is merged in that of the East Africa Protectorate. The above figures are, however, for Uganda only.

(a) Exclusive of cost of construction of telegraphs and buildings.

(b) Including two telephone offices.

No. 14.—ESTIMATED NUMBER of LETTERS, NEWSPAPERS, PARCELS, &c., DEALT WITH in each of the Years ended 31st March, 1907, 1908, and 1909.

							CORRESPONDENC (i.e. Received a	E DEALT WITH	
Delivery.			Year: 31st			Letters and Cards,	Newspapers, Book Packets, Samples and Circulars.	Parcels,	Telegrams.
		ſ	1906-7			90,044	10,809	1,063	8,887
Internal		-{	1907-8	•••		145,466	6,799	1,587	11,431
· · · · · · · · · · · · · · · · · · ·		l	1908-9	•••	.,.	145,977	8,255	1,885	15,040
4 2 Am 12 2 2 2 2 2 2 2 2 2 2 2 2 2 2 2 2 2 2	-	-{	_1906-7	•••		340,062	140,326	8,610	21,799
External (from and to places abroad)		- {	1907-8	•••		387,847	155,559	11,056	15,436
		l	1908-9	•••		356,457	157,011	13,842	17,118
·		ſ	1906-7	•••		430,106	151,135	9,673	30,686
TOTAL		- {	1907-8	•••		588,318	162,358	12,643	26,867
-		l.	1908-9		,	502,434	165,266	15,727	32,158

No. 15.—Number and Amount of Money Orders Issued and Paid in each of the Years ended 31st March, 1907, 1908, and 1909.

								Money	Orders.					•
Year		37		Iss	SUED IN T	THE COLO	NY.			I	PAID IN T	HE COLO	NY.	
endei 31st	ά	NUMBER OF MONEY ORDER			Paya	ble in					Issu	ed in		
MARCI		OFFICES.	,	ited dom.		her ries (a).		ll tries.		ited dom.		her ries (a).		ll tries.
			Number.	Amount.	Number.	Amount.	Number.	Amount.	Number.	Amount.	Number.	Amount.	Number.	Amount,
				£		£		£		£		£		£
1907		7	1,614	1,797	2,999	18,586	4,613	20,383	161	440	1,395	28,815	1,556	29,255
19 08		7	679	2,068	3,063	20,168	3,742	22,236	153	535	943	12,448	1,096	12,983
1909		8	581	2,045	4,029	27,210	4,610	29,255	204	745	1,286	12,555	1,490	13,300

⁽a) Mainly transactions with India and Zanzibar.

No. 16.—LENGTH of GOVERNMENT TELEGRAPH and TELEPHONE LINES in each of the Years ended 31st March, 1907, 1908, and 1909.

							LENGTH OF LINE OPEN.					
	YEAR	s endi	ED 318	T MA	RCH.		Government Telegraphs.	Government Telephone				
1907	•••				•••		Miles. 627	Miles.				
1908				•••			(a) 513	. 41				
1909	···	•••	•••	•••	•••	•••	(a) 728	41				

Note.—For the number of telegrams dealt with, see Table No. 14 on the previous page.

(a) Exclusive of a connecting line of 75 miles in the British East Africa Protectorate.

RAILWAYS,—For particulars respecting the Mombasa-Victoria (Uganda) Railway, see under the British East Africa Protectorate, Table No. 17, page 393.

AGRICULTURE.-

No complete statistics are available. The principal crops are ground nuts, cotton, coffee, plantains, bananas and sweet potatoes.
 Rubber is also grown in the Bukedi District.
 There were 1,805 tons of cotton produced from an area of 6,739 acres in the Bukanda District during the year ended 31st March, 1909. Complete particulars for other districts cannot be stated.

No. 17.—APPROXIMATE NUMBER OF VARIOUS KINDS OF LIVE STOCK in each of the years ended 31st March, 1908 and 1909.

	YEARS ENDED 318T MARCH.	Horses.	Horned Cattle.	Ѕнеер,	Pigs.	
•	1908	6 15	379,002 428,000 -	457,600 559,590	600 650	

383

No. 18.—Average Prices of various Articles of Use or Consumption in each of the Years ended 31st March, 1907, 1908, and 1909.

		1907.	1908.	1909.					
ARTIOLES	3.	Years ended 31st March.							
Wheaten Flour per Be "Bread" Horned Cattle Horses Sheep Goats Milk Butter, Fresh (Cheese Beef Mutton Rice Coffee (Imported) Tea Salt, Table Wine Brandy Tobacco (Imported)	arrel of 196 Lbs. per Lb. Each yer Quart per Lb. " per Quart per Quart	21. 13*. 4d. to 6l. 10*. 8d. 4d. 3l. to 5l. 50l. to 80l. 4s. to 6s. 8d. 4s. to 8s. 13d. to 4d. 1s. 4d. to 1s. 8d. 1s. 4d. to 1s. 8d. 1s. 4d. to 4d. 2d. to 8d. 2s. to 3s. 2s. to 3s. 2s. to 3s. 5d. to 8d. 8d. to 1s. 8s. 6d. to 1s. 8s. 6d. to 1s. 4s. to 2s. 6d. 4s. to 2s. 6d.	2l. 13s, 4d. to 6l. 7s. 4d. to 8d. 3l. to 6l. 40l. 3s. to 8s. 3s. to 7s. 2d. to 4d. per bottle. 1s. 8d. to 2s. 1s. 8d. to 2s. 1s. 8d. to 3d. 1sd. to 3d. 2s. to 3s. 4d. 2s. to 3s. 4d. 2s. to 3s. 4d. 1s. 4d. to 8d. 3s. 4d. to 8d. 4d. to 8d. 1s. 4d. to 5s. per bottle. 1s. 2d. to 2s. per bottle. 1s. 2d. to 2s. per bottle. 4s. to 12s.	21. to 61. 10x. 8d. 4d. to 8d. 1l. to 4l. 10s. 40l. 3s. to 8s. 3s. to 9s. 8d. 2d. to 4d. per bottle. 1x. 8d. to 2s. 1s. 8d. to 2s. 6d. 1\flacetd. to 3d. 1\flacetd. to 3d. 2\flacetd. to 8d. 2s. to 3s. 4d. 2s. to 3s. 4d. to 8d. 1s. 4d. to 3s. 3s. 4d. to 10s. per bottle. 6s. to 8s. 4d. per bottle. 1s. 4d. to 2s. per bottle. 1s. 4d. to 2s. per bottle. 1s. 4d. to 2s. per bottle. 1s. 4d. to 2s. per bottle. 1s. 4d. to 2s. per bottle.					

No. 19.—AVERAGE RATES of WAGES for various DESCRIPTIONS of LABOUR in each of the Years, ended 31st March, 1907, 1908, and 1909.

	1907.	1908.	1909.			
DESCRIPTION OF LABOUR.	Years ended 31st March.					
	In Uganda Kingdom.	a District.				
Praedial: Native, Unskilled Per Day Indian, Skilled (Overseers) , ,,	13d. 1s. 64d.	13d. 1s. 61d.	14d. 1s. 64d.			
Domestic: Native Cooks Por Annum Houseboys and Under Servants ,, Indian and Goanese Cooks ,,	} 37. to 277. {	9l. 2l. 16s. 36l.	9l. 4s, 2d, 2l. 16s, to 12l, 36l,			
Trades: Carpenters, Masons, and Blacksmiths: Indian	73 <i>l</i> . 10 <i>l</i> . Not stated.	2s. 11d. per day. 4d. ,, 4s. ,,	2s. 11d. por day. 4d. ,, 4s. ,,			

BRITISH EAST AFRICA PROTECTORATE.

[The Protectorate was proclaimed on 1st July, 1895.]

No. 1.—ESTIMATED AREA, and POPULATION in 1908.

;							ESTIMATED POPULATION.							
ADMI	NISTE	RED P	ROVING	ES.	:	ESTIMATED AREA.	w	hite.						
•						(a)	Males.	Females.	Coloured,	TOTAL.				
Seyidio	•••					Square Miles. 14,700	202	58	232,000	232,260				
Tanaland	•••	•••	•••	•••		27,445	18	6	88,000	88,024				
Jubaland		•••	•••	•••		15,000	16	2	50,000	50,018				
Ukamba	•••	•••	•••	•••	•••	26,450	1,	200	303,000	304,200				
Kisumu	•••	•••		•••		17,300	100	37	888,000	888,137				
Náivasha	•••		•••	•••	•••	68,262	252	154	55,000	55,406				
Kenya-	•••	•••	•••	•••		12,504	56	-86	890,000	890,092				
A company of the state of the s		Тотл	L (a)	•••	•••	181,661	2,	137	2,506,000	2,508,137				

⁽a) According to the British East Africa Protectorate Blue Book for 1908-9.

No. 2.—Number of Persons Apprehended or Summoned, Convicted, and Acquitted in each of the Years ended 31st March, 1907, 1908, and 1909.

Number of Persons	Apprehended	or Summon	ED	•••	•••	\begin{cases} \frac{1906-7}{1907-8} \\ 1908-9 \end{cases}	4,569 8,185 8,515				
	Water		Number of Persons Convicted.								
	YEARS ENDED 318T MARON	For Praedial Larceny.	For other Offences against Property.	For Offences against the Person.	For other Offences.	Total.	Persons Acquitted or Dis- onarged.				
	1907	85	910	442	2,371	8,758	778				
In Inferior Courts	1908	54	1,543	588	3,898	6,083	2,047				
1	1909	33	1,651	590	3,841	6,115	2,282				
	1907	_	1	4	13	18	21				
In Superior Courts	1908	-	18	14	9	36	(a) 18				
	1909 -		3	56	1	60	(b) 58				

⁽a) Exclusive of 1 person who failed to surrender to his bail.(b) Inclusive of one person found to be insane.

EDUCATION.—Complete returns of the Primary Schools, which were all connected with various missions, are not available.

There were 2 Secondary Schools, with an average attendance of 99 scholars in 1907-8, and 146 in 1908-9.

No. 3—TOTAL AMOUNT of the PUBLIC REVENUE and EXPENDITURE in each of the Years ended 31st March, 1907, 1908, and 1909.

· · · · · · · · · · · · · · · · ·			1907.	1908.	1909.					
			Years ended 31st March,							
Revenue (a)	•••	•••	 & 461,363	£ 474,760	£ 485,668					
Expenditure (b)	•••	•••	 616,089	691,677	703,103					
			•							

⁽a) Exclusive of the contributions from the Imperial Government amounting to £164,000 in 1906-7, £192,975 in 1907-8, and £138,000 in 1908-9.
(b) Including the payment of £17,000 in each year as rent and interest, to the Sultan of Zanzibar.

No. 4.—Gross Amount of the Various Branches of the Public Revenue and Expenditure during the Year ended 31st March, 1909.

Branches of Revenu	Ě,	GROSS AMOUNT.	Branches of Expenditure.	GROSS AMOUNT.
Customs: Import Duties		£	Survey Department	. 5,537 . 58,881 . 60,740 . 7,250 . 2,586 . 11,309 . 1,585 . 56,346 . 10,889 . 10,288 . 22,209 . 7,735 . 15,851 . 28,338 . 67,960 . 705 . 2,641 . 204,861 . 33,285 . 18,699 . 15,209 . 729
TOTAL		485,668	TOTAL	703,103
Parliamentary Grant		138,000		

PUBLIC DEBT, 1906-7 to 1908-9.-Nil.

No. 5.—Number and Tonnage of British and Foreign Vessels Entered and Cleared in the Foreign and Coasting Trades in each of the Years ended 31st March, 1907, 1908, and 1909.

			;	ENTE	RED.		OLEARED.						
Years Ended 31st March.		Brit		Foreign.		TOTAL.		British, (a)		Foreign,		TOTAL.	
		Vessels.	Tons.	Vessels.	Tons.	Vessels.	Tons.	Vessels.	Tons.	Vessols.	Tons.	Vessols.	Tons.
1907	•••	996	350,553	2,723	724,171	3,719	1,074,724	980	353,366	2,779	780,894	8,759	1,083,760
1908 (8)	•••,,	2,527	338,099	1,132	662,117	3,659	1,000,216	2,592	339,381	1,053	656,343	3,645	995,724
1909	•••	3,218	296,918	882	702,088	4,100	999,006	3,324	299,341	812	691,327	4,136	990,668

Note.—Dhows are included in the figures given in the above Table.

(a) Exclusive of "Indian" and "Zanzibarco" vessels—treated as Foreign vessels in the Protectorate shipping returns.

(b) The increase in the number of British vessels was counterbalanced by a corresponding decrease in the number of "Zanzibarco" vessels entered and cleared in 1907-8.

No. 6.—Number and Tonnage of Sailing and Steam Vessels of Each Nation Entered and Cleared in the Foreign and Coasting Trades during the Year ended 31st March, 1909.

¥		ENTERED.							CLEARED.						
NATIONALITY OF Vessels.		SAILING.		Steám.		Total.		SAILING.		STEAM.		TOTAL,			
	:	Vessels.	Tons.	Vessels.	Tons.	Vessels.	Tons.	Vessels.	Tons.	Vessels.	Tons.	Vessels.	Tons.		
British Indian (a) Zanzibaree (a) Norwegian Swedish German French Italian Arabian Persian		2,972 138 138 3 1 1 14 21 67 322 3	40,836 7,775 2,632 3,549 735 322 1,639 2,431 16,448 363	246 -7 - 142 25 - 1	256,082 2,310 566,365 97,219 300	3,218 138 145 3 1 156 46 67 328 3	296,918 7,775 4,942 3,549 735 566,687 98,858 2,431 16,748 363	3,079 118 127 3 1 1 15 24 57 290 3	43,510 6,831 1,941 3,549 735 356 1,978 1,970 13,650 265	245 -7 - 141 25 - 1	255,831 2.310 — 560,223 97,219 — 300	3,824 118 134 3 1 156 49 57 291	299,341 6,831 4,251 3,549 735 560,579 99,197 1,970 13,950 265		
TOTAL	٠	3,679	76,730	421	922,276	4,100	999,006	3,717	74,785	419	915,883	4,136	990,669		

⁽a) Treated as "Foreign" vessels in the Protectorate shipping returns.

No. 7.—Number and Tonnage of British and Foreign Vessels engaged in the Foreign and Coasting Trades Entered and Cleared from and to each Country, with Cargoes and in Ballast, during the Year ended 31st March, 1909.

,]	WITH C	argoes.			In BA	LLAST.		With 0	CARGOES .	and in B	ALLAST
COUNTRIES FROM AND TO WHIGH ENTERED OR CLEARED,	BRITISH.		For	EIGN.	Brit	rish.	Fori	ign.	Bri	тівн.	For	EIGN.
•	Vessels.	Tons.	Vessels.	Tons.	Vessels.	Tons.	Vessels.	Tons.	Vessels.	Tons.	Vessels.	Tons.
						ENT	ERED.					
United Kingdom	. 10	39,822			_	-	_	_	10	39,822	_	<u> </u>
British Possessions:	- -		1	1,088	_	_	_	_	_		1	1,088
Zanzibar and	224	83,567	214	259,493	30	711	91	3,816	254	84,278	305	268,309
Pemba } East Africa Pro-} tectorate	2,603	102,106	139	5,803	278	3,469	40	725	2,881	105,575	179	6,028
India	7	15,889	111	121,724		_	1	44	7	15,889	112	121,76
Common wealth)	_	_	1	1,531	-	_	_	-	-	-	1	1,58
Foreign Countries : Norway		_	1	980	_		_	_		_	1	980
Sweden	-	_	1	735	_	_	. — ·	<u></u>	_	_	1	78
Germany		_	33	183,021	_	_		_	_	_	33	183,02
German East Africa	28	2,779	28	9,822	7	160	6	547	30	2,939	34	10,36
Sumatra	1	8,450		-	_	_			1	3,450	٠. حــ	
France	-	-	12	46,791		_	_	· <u>-</u>	·	-	12	46,79
Madagascar		-	13	50,428	_		-	_	-	_	13	50,42
Portuguese East		_	1	6,400	_	_	_	_	- .	·_	1	6,40
Italian East Africa	6	184	35	1,581	-	_ `	1	14	6	184	36	1,59
. Arabia	25	35,477	143	7,609	2	19	9	454	. 27	35,496	152	8,06
Persia		_	1.	32	_	_	_	_		_	1	39
United States	2	9,285	_	-	_	_	-	_	2;	9,285		 ;
TOTALS OF BRITISH AND OF FOREIGN	2,901	292,559	734	696,488	317	4,859	148'	5,600	3,218	296,918	882	702,08
$ ext{Total} egin{cases} ext{Vessels} \ ext{Tons} \end{cases}$		3,0 989,0	635 047		•	468 9,959				4,1	100,	

No. 7.—Number and Tonnage of British and Foreign Vessels Engaged in the Foreign and Coasting Trades Entered and Cleared from and to each Country, with Cargoes and in Ballast, during the Year ended 31st March, 1909—continued.

		WITH C	ARGOES.			In Ba	LLAST.		With (CARGOES	and in B	ALLAST.
COUNTRIES FROM AND TO WHICH ENTERED OR CLEARED.	BRI	rish.	For	Foreign.		British.		sign.	BRI	rish.	Foreign.	
ON ODDINAD.	Vessels.	Tons.	Vessels.	Tons.	Vessels.	Tons.	Vessels.	Tons.	Vessels.	Tons.	Vessels.	Tons.
;					,	CLEA	ARED.					
British Possessions :									<u> </u>			
Zanzibar and } Pemba	274	103,568	292	309,325	42	419	13	398	316	103,987	305	309,723
East Africa Pro-	2,475	103,523	118	3,580	436	6,782	45	1,993	2,911	110,305	163	5,523
Natal	1	4,459	1	1,531	_	-		-	1	4,459	1	1,531
Mauritius	-	-	_	-	1	3,193	ا شا	٠ ــ ا	l	3,193	_	_
India	2	8,704	56	75,369	1	506	2	229	3	9,210	ñ8	75,598
Common wealth ? of Australia.	1	4,826	_	-	-	-	1	980	ı	4,826	1	930
Foreign Countries : Germany		_	. 33	181,617			_	_	_		33	181,617
German East (42	1,545	49	3,465	4	36	1	14	46	1,581	50	8,479
France	. —	-	13	50,428		-	-	-	-`	<u> </u>	13	50,428
Mådagascar			15	50,601	-	-	<u> </u>		-		15	50,601
Portuguese East Africa	-	-	3	3,398		-	ι	735	-	_	4	4,133
Italian East Africa	. 7	187	88	1,089		_	-	-	7	187	33	1,089
Arabia	38	61,593	102	5,427			34	1,248	38	61,593	186	6,675
TOTALS OF BRITISH AND OF FOREIGN	2,840	288,405	715	685,780	484	10,936	97	5 ₁ 547	3,324	299,341	812	691,327
TOTAL { Vessels Tons	,		,655 ,185				581 483				,136),668	

Note.—Indian and Zanzibaree vessels have been treated as 'Foreign' vessels in the Protectorate shipping returns.

No. 8.—Number and Tonnage of Vessels Engaged in the Foreign and Coasting Trades Entered and Cleared at each Port, with Cargoes and in Ballast, during the Year ended 31st March, 1909.

				ENTE	ered.			CLEARED.						
Ports.		WITH CARGOES.		IN BALLAST.		Т	TAL.	WITH CARGOES.		IN BA	LLAST.	TOTAL.		
		Vessels.	Tons.	Vessols;	Tons.	Vessels.	Tons.	Vessels.	Tons.	Vessels.	Tons.	Vessels.	Tons,	
Gazi	•••	54	747	20	879	74	1,126	58	1,097	. 28	267	81	1,36	
Kilifi	•••	285	18,040	29	259	314	18,299	311	18,150	. 2	.17	313	18,16	
Kismayu	• (•	163	55,690	4	56	167	55,746	162	55,475	. 7	103	169	55,57	
Lamu		1,015	112,161	4	238	1,019	112,399	1,021	110,648	25	3,312	1,046	113,96	
Malindi		292	24,503	254	5,063	546	29,566	262	20,626	232	4,778	494	25,40	
Mombasa	•••	1,450.	740,324	6	269	1,456	740,593	1,410	781,089	55	3,412	1,465	734,50	
fakaungu		161	4,152	30	477	191	4,620	86	2,011	127	2,906	213	į ,91	
Vanga	•••	113	1,625	16	228	129	1,853	. 125	1,779	. 24	373	149	2,15	
Vosin		102	31,805	102	2,990	204	84,795	120	33,310	86	1,315	206	34,62	
Тотац	* ***	3,635	989,047	465	9,959	4,100	929,006	3,555	974,185	581	16,483	4,136	990,66	

16189 N 2

No. 9.—Total Value of the Imports and Exports of Merchandise by Sea in each of the Years ended 31st March, 1907, 1908, and 1909.

<u> </u>	YEARS ENDED 31ST MARCH							Imports, (a)	Exports. (b)	<u></u>
	1907	•••	•••	•••	•••	•••		£ 753,647	& 440,705	
1:	1908	•••	•••	•••	•••	•••		799,717	515,052	
	1909	•••	•••	•••	•••	•••		797,158	436,313	

(a) Exclusive of merchandise and specie as follows :-

	1907.	1908.	1909.
	Ye	ars ended 31st Ma	rch.
Importations on behalf of the East Africa Administration " " " " Uganda " " " the construction and maintenance of the Uganda Railway. " of bullion and specie	\$2,612 19,922 72,187 126,065 172,216	£ 89,776 12,414 36,473 124,000 189,647	73,377 30,874 57,165 52,420 157,020
TOTAL	473,002	451,310	376,856

(b) Inclusive of the value of the exports carried coastwise to ports within the British East Africa Protectorate.

No. 10.—VALUE of IMPORTS and EXPORTS of MERCHANDISE by SEA from and to EACH COUNTRY distinguishing the EXPORTS of DOMESTIC and OTHER PRODUCE, during the Year ended 31st March, 1909.

•		Imports		Exports by Sea.	2
Countries,		BY SEA.	Produce of the British East Africa Protectorate.	Produce of other Countries.	Total,
United Kingdom	•••	£ 290,498	£ 25,049	£ 71,636	£ 96,685
British Possessions: British South Africa	***	8,932 1,638 2,559 2,617 193,885 3,463 46 1,705	519 23,658 26,001 4,710	14 12,776 318 — 14,519 —	538. 36,434 26,819 19,229
TOTAL BRITISH POSSESSIONS TOTAL BRITISH EMPIRE		214,895	79,937	99,263	179,200
Foreign Countries: Russia Sweden Germany Holland Belgium France Portuguese East Africa Italian East Africa Switzerland Austria-Hungary Other European Countries United States TOTAL FOREIGN COUNTRIES	*** *** *** *** *** *** *** *** *** **	11,430 4,342 60,502 10,488 47,978 2,668 15,613 387 694 4,986 2,044 9,088 19,779 19,359 64,103	12,895 1,410 1,952 68 18,182 23 408 894 183 1,059 12,890 10,695 60,479	33,916 1,672 2,986 34,283 48,382 3,506 1,984 8,926 3,309 57,446	46,811 2,982 4,938 34,351 66,564 347 3,914 834 2,167 9,985 16,139 68,081
Total'	•••	797,158	140,416	295,897	436,313

Note.—The figures given above are exclusive of transit trade, merchandise imported for the British East Africa and Uganda Administrations, &c., and of bullion and specie, as shown in note (a) to the preceding table.

(a) Coasting trade.

389

ARTICLES, AND COUNTRIES WHENCE IMPORTED.	Quantities,	Value.	ARTICLES, AND COUNTRIES WHENCE IMPORTED.	Quantities,	Value.
Agricultural Imple- ments: United Kingdom	_	£ 15,255	Firearms: United Kingdom Foreign Countries	No. 988 197	£ 8,823 1,113
British Possessions Germany Other Foreign Countries	=	5,259 3,318 1,339	Total	1,185	9,986
Total	_	25,171	Furniture : United Kingdom British India	=	10,628 1,211
Apparel : United Kingdom British India	=	11,517 4,126	Other British Possessions Foreign Countries		1,007
Other British Possessions Germany France	=	76 1,990 643	Total Grain and Pulse (includ-		13,240
Austria-Hungary Other Foreign Countries	=	1,068 1,027	ing Rice and Flour): United Kingdom British India	Cuct*. 828 171,125	676 89,666
Total	_	20,357	German East Africa Other Foreign Countries	15,202 4,659	6,620 2,511
Beads: United Kingdom Germany	Lbs. 182 39,094	8 1,189	Total Iron and Steel Wares :(a)	(b) 191,544	99,478
Italy Austria-Hungary	17,045 10,895	323 556	United Kingdom British South Africa British India	=	15,526 115 2,357
Total	66,716	2,076	Germany Austria-Hungary Other Foreign Countries	=	3,410 705 1,167
Beer and Ale: United Kingdom Germany	Gallons. 6,625 14,395	1,170 2,159	Total		(b) 23,272
Other Foreign Countries Total	25,615	4,139	Live Stook of all kinds: United Kingdom British South Africa	=	1,085 2,003
Boots and Shoes:	Pairs.		British India Other British Possessions	_	3,162 370
United Kingdom Zanzibar British India	24,312 59 5,228	7,187 8 1,388	Other Foreign Countries		1,191 2,872
Foreign Countries Total	29,997	8,696	Machinery, including		10,683
Brass and Copperwares:	rance or creases	. 192	parts: United Kingdom British Possessions	=	12,054 41
United Kingdom British India Germany Other Foreign Countries	_	3,426 1,541 3,401 77	Germany France United States	_	2,728 23 3,567
Total		8,445	Total		18,413
Building Materials: United Kingdom British Possessions	= =	28,444 725	Oil: Kerosine: British Possessions Russia	Gallons. 29,034 21,698	1,019 864
Foreign Countries		2,215	United States Other Foreign Countries	185,521 212,616	6,842 5,883
Coal : British South Africa	Tims,	65	Total Provisions:	448,869	14,108
Cotton Manufactures :	\ !		United Kingdom Uganda Protectorate British India	=	35,559 2,416 15,072
Parn: British India Foreign Countries	Lbs. 20,670 270	661 19	Other British Possessions Germany German East Africa	=	560 1,468 1,361
Total	20,940	680	France Switzerland Other Foreign Countries		2,139 5,475 8,885
Other Cotton Manufactures: United Kingdom British India		57,020 42,302	Total		72,935
Germany Holland Italy	=	13,760 38,713 2,099	Spirits and Liqueurs: United Kingdom British Possessions	Gallons. 87,249 207	19,073 76
Switzerland United States Other Foreign Countries	=	3,361 47,427 2,868	*Germany France	2,078 2,363 8,133	554 565 4,346
Total		207,545	Other Foreign Countries Total	680	24,923
	************		:		

⁽a) Further details cannot be given.(b) Sio in original.

16189

No. 11.—QUANTITIES and VALUE of PRINCIPAL ARTICLES IMPORTED by SEA from VARIOUS COUNTRIES during the Year ended 31st March, 1909—continued.

ARTICLES, AND COUNTRIES WHENCE IMPORTED.	Quantities.	Value.	ARTICLES, AND COUNTRIES WHENCE IMPORTED.	Quantities.	Value.
Sugar: United Kingdom Mauritius British India Germany Austria-Hungary Other Foreign Countries	Cwts. 203 2,492 17 12,199 14,203 17,052 960	£ 386 1,638 15 9,124 10,053 12,488 735	Wines: United Kingdom British Possessions France Other Foreign Countries Total	Gallons, 4,145 1,605 10,690 5,195	£ 8,470 225 4,013 2,026
Total	47,126	84,469	Total		0,104
Tea: British India Coylon Asiatic Ports	Lbs. 85,177 71,744 434	3,959 3,268 23	Woollen Goods: United Kingdom	<i>Yds.</i> 25,158	3,096
Total	157,355	7,250	British India Foreign Countries	11,359 3.077	928 201
Tobacco of all kinds: United Kingdom British Possessions Holland Other Foreign Countries	Lbs. 57,172 15,183 141,437 122,518	6,610 1,008 7,167 2,884	Total	39,594	4,225
Total	336,310	17,669	TOTAL VALUE OF ALL ARTIOLES IMPORTED BY SEA.	£797	7,158

Note.—The figures given above are exclusive of transit trade, merchandise imported for the British F st Africa and Uganda Administrations, &c., and of bullion and specie. For total amounts, see note (a) to Table No. 9, p. 388.

No. 12.—QUANTITIES and VALUE of PRINCIPAL ARTICLES of DOMESTIC PRODUCE EXPORTED by SEA to VARIOUS COUNTRIES during the Year ended 31st March, 1909.

		2121120 4411			
ARTICLES, AND COUNTRIES TO WHICH EXPORTED.	Quantities.	Value.	ARTICLES, AND COUNTRIES TO WHICH EXPORTED.	Quantities,	Value.
Borities (Rafters): Zanzibar British India "East Africa Protectorate Ports" } Foreign Countries Total	No. 10,419 44,555 76,755 295,890	£ 216 369 786 3,518 4,919	Hides and Skins: United Kingdom British Possessions Germany France United States Other Foreign Countries	Ctots. 1,085 570 578 2,159 1,138 852 6,377	£ 2,540 1,644 1,222 5,077 2,872 1,906
Copra: Zanzibar British India Franco Other Foreign Countries Total	Civts, 4,087 619 21,993 954 27,658	2,284 364 11,817 524 14,989	Ivory: United Kingdom Zanzibar British India Germany United States	Cwts. 75 134 30 8	4,711 6,814 1,462 919 5,248
Cotton: United Kingdom Zanzibar Total	2,085 2,085 159 2,244	5,698 214 5,907	Total ,	328	19,154
Grain: United Kingdom British South Africa Zanzibar "EastAfrica Protectorate Ports" Asiatic Ports Other Foreign Countries Total	Cueta. 1,118 88 7,747 72,658 16,163 2,433	590 44 2,661 18,551 6,041 655	Live Stock: United Kingdom Zanzibar "East Africal Protectorate Ports" British India Foreign Countries	2Vo., 3 1,672 1,500 1 180	13 1,547 950 13 1,817
Gum Copal: Zanzibar British India Foreign Countries Total	Cwts. 132 358 8 493	993 936 93 1,302	Mangrove Bark: British India Germany Other Foreign Countries 'Total	Tons. 55 5,246 214 5,515	44,196 172 4,412

No. 12.—QUANTITIES and VALUE of PRINCIPAL ARTICLES of DOMESTIC PRODUCE EXPORTED by SEA to VARIOUS COUNTRIES during the Year ended 31st March, 1909—continued.

ARTICLES, AND COUNTRIES TO WHICH EXPORTED.	Quantities.	Value.	ARTICLES, AND COUNTRIES TO WHICH EXPORTED.	Quantities.	Value.
Potatoes: British South Africa Zanzibar "East Africa Protectorate Ports" German East Africa Other Foreign Countries Total	Civits. 772 4,980 274 2,643 97	£ 286 1,775 91 895 35	Wax: United Kingdom Zanzibar Germany Holland France Other Foreign Countries	Cwts. 196 8 551 343 199 11	£ 1,096 46 3,109 1,936 1,112 61
Rubber: United Kingdom Zanzibar Germany France Total	Ctwts. 472 1 251 3	4,605 6 2,420 20 7,051	TOTAL VALUE OF ALL ARTICLES OF DO- MESTIC PRODUCE EXPORTED BY SEA	£140),{}6

No. 13,—RATES and AMOUNT of CUSTOMS DUTIES LEVIED upon PRINCIPAL DUTIABLE ARTICLES IMPORTED, and on all DUTIABLE ARTICLES EXPORTED, during the Year ended 31st March, 1909.

DUTIABLE ARTICLES. RATES OF DUTY LEVIED DURING THE YEAR ENDED 31ST MARCH, 1909.											
Beads Brass and Coppute Mate Curniture Frain:	lerwares	•••	Duti 	es. 			•••	Agricultural implements and materials £ 2,035 208 845 2,610 1,316			
l'extile Goods : <u>Cotton</u> Woollen Distilled Liqu ported for	and Flo ware ors (otl Medical	or the	oses),	Eau	or Med	licines	im-	for construction and maintenance of railways, tramways and roads, Free; Other 10% ad rai. 6,391 5,537 2,135 7,023 3,447 20,755 422			
Lavender Wa Beer, and Fern Cobacco Vine	ter (a) ented I	 Aquors	•••			•••	:::	2 rupeus por gallon (b) 6,581 10°/ _o ad val 414 10°/ _o ad val 1,767 10°/ _o ad val 973			
		таь А			Duty	REOEL	FED O	ALL ARTICLES IMPORTED , 77,296			
oritiós (ráfte	(a:	•••	•••			•••		10 per cent. ad ral			
Chillies Cowries and ot Noves (without Spony and oth	t distin	otion a	s to or		•••	•••	•••	5 " " 30 " "			
lum Conal	ros Hor	 n, cad	IZippo	potam	us Teel	 h,	:::	15 ", ",			
Hides, Rhinoce	•••	•••	•••	•••	•••	•••]	Not stated			
vory (d) dve Stock :					***	•••	:::	4 rupecs cach			
vory (d) dve Stock : Camels	***	***	***		2.2						
vory (d) dve Stock : Camols Donkeys Horses Ostrich Feathe	::: ra (e)	•••	•••	•••	•••	•••	:::	10 per cent. ad val			
Donkeys	***	•••	•••		•••	***	•••				

Note.—The rupee = 1s, 4d.

(a) The importation for consumption of distilled or alcoholic liquors is only allowed for the use of the non-native population, and, if for sale, by licence granted by the Commissioner.

(b) At 50 degrees of the Gay Lussac alcoholometer at a temperature of 15 degrees Centigrade. The duty is augmented or diminished proportionally for each degree above or below 50 degrees.

(c) From ports in the Dominions of His Highness the Sultan of Zanzibar.

(d) An Ordinance was passed in 1905 prohibiting the possession of and dealing in cow ivory, and the tusks of immature bull elephants.

(e) It is provided, under No. 8 of 1907, that the exportation of wild ostrich eggs and the feathers of any estrich is prohibited, except that registered estrich farmers (restricted to persons of European birth) may export, or sell for export to licensed morehants, feathers obtained from domesticated estriches.

16189

SAVINGS BANKS:—There was no Savings Bank established in the Protectorate up to the end of 1908.

No. 14,-Postal Statistics for each of the Years ended 31st March, 1907, 1908, and 1909.

	Number op Years Ended					espondence coived and De es within and Protectors	Reve	NUE.	Expenditure.			
ENDE 31st Marc	•	Post Post		Telegraph Offices.	Letters and Cards. Newspapers, Book Packets, Samples, and Circulars.		Parcels.	Tele- grams.	Post Office.	Tele- graphs.	Post Office.	Telegraphs.
									£	£		£
1907		32	28	18	1,272,856	394,229	16,476	75,627	8,255	4,907		14,809
1908		31	32	22	1,439,420	486,235	20,928	81,993	10;798	5,515		16,495
1909		34	29	23	1,641,770	447,551	23,740	80,852	10,224	5,680		17,436

⁽a) Exclusive of Telegraph Offices at railway stations, numbering 40 in 1907-8 and 1908-9.
(b) Exclusive of cost of construction of telegraphs, amounting to £1,342 in 1907-8, and £1,120 in 1908-9.

No. 15.—NUMBER and AMOUNT of Money Orders issued and Paid in each of the Years ended 31st March, 1907, 1908, and 1909.

						Money Orders.					
	EARS		DED ROH.		NUMBER OF MONEY ORDER OFFICES.		in the torate.	Paid in the Protectorate,			
					OFFICES.	Number.	Amount.	Number.	Amount,		
							s		£		
1907			***		18	20,970	117,654	6,835	36,034		
1908	•	••	•••	•••	19	21,959	116,980	7,148	47,700		
1909		••	•••	•••	21	20,638	106,483	8,185	51,908		

Note.-The above figures include Inland and Foreign Money Orders issued and paid within the Protectorate.

No. 16.—LENGTH of GOVERNMENT TELEGRAPH and TELEPHONE LINES open in each of the Years 1906, 1907, and 1908.

					LENGTH OF LINE OPEN,							
	YEAR	rs.		Govi								
				Railway Lines,	Other Lines in the Protectorate.	Total.,	TELEPHONES.					
				Miles.	Miles.	Miles,	Miles,					
1906		***		584	416	1,000	59					
1907	•••	•••	•••	584	428	1,012	59					
1908	•••	•••	•••	584	414	998	181					

⁽a) From Mombasa to Port Florence (on Lake Victoria).

393

No. 17.—STATISTICS of the MOMBASA-VICTORIA GOVERNMENT RAILWAY (a), in each of the Years ended 31st March, 1907, 1908, and 1909.

	Yea	RS ENDED 31ST MAR	OH.
	1907.	1908.	1909.
Length of line open at end of year Miles Total number of passengers carried No.	584 295,491	584 255,700	584 218,332
REOEIFTS :	48,817 164,348 591 27,956	232,070	232,661
TOTAL RECEIPTS "	241,212	232,070	232,661
WORKING EXPENSES: Maintenance of Way, Works, and Stations £ Locomotives. Carriages, and Wagons Traffic Expenses	55,514 55,148 21,603 32,183	167,357	167,883
TOTAL WORKING EXPENSES "	164,448	167,357	167,883
CAPITAL EXPENDITURE up to 31st March of the years stated £	5,335,602	5,868,837	5,390,314

Note.—Conversions into £ sterling have been made at the rate of 1s. 4d. per rapec.

(a) This railway connects Mombasa with Port Florence, on Lake Victoria. A portion of the line was originally in the Eastern Province of Uganda, which territory was transferred to the British East Africa Protectorate on April 1st, 1902.

No. 18.—ESTIMATED AGREAGE and PRODUCE of VARIOUS KINDS of Crops in each of the Years ended 31st March, 1905 and 1906.

			Aori	eage,	ESTIMATED PRODUCE. (a)				
DESCRIPTION OF	UROPS,	&c.	1904-5.	1905-6.		1904-5.	1905-6, .		
Wheat Malze Beans Coccanuts Coffee Cotton Ellensine and Millet Ground Nuts Sesama Tebacoc and Pananas Potatoes			Aores. 200 781,000 855,000 550,000 260 300 2,010,000 1,945,668 500	Acres. 200 781,000 394,600 550,000 280 1,980,000 2,865,608	Bushels Tons Yumber Libs. Tons "" "" "" ""	306 200,000 50,000 9,000,000 201,200 300,000 5,000 1,000 Not at	300 200,000 45,000 9,000,000 1,000 5,000 1,000 tated,		

Note.—It is stated in the Protectorate Blue Books for 1908-9 that 'accurate returns are unobtainable at present.'

(a) The produce is given for the Seyidie Province only.

No. 19.—ESTIMATED NUMBER of VARIOUS KINDS of LIVE STOCK in each of the Years ended 31st March, 1906, 1908, and 1909 (so far as can be stated).

EN:		ears 1st M	ARCH.	Йоьяга,	HORNED CATTLE.	Ѕнеер.	GOATS.	Pigs.
1906		•••		 (a) 164	297,000	2,100,600	1,150,000	
1908	•••	•••		 450		Cannot h	e stated.	
1909	•••		•••	 215	714,494	3,740,110	1,591,206	1,870

Note,—Particulars for 1907 cannot be given,
(a) Exclusive of Horses in the Province of Jubalaud.

N 3

No. 20.—Average Prices of Various Articles of Use or Consumption in each of the Years ended 31st March, 1907, 1908, and 1909.

							AVERAGE PRICES.	
	ARTI	CLES.				1906-7.	1907-8.	1908-9.
Wheaten Flour "Bread Horses Sheep Goats Swine Butter, Fresh "Salt Cheese Mutton Rice Coffee Tea Sugar Sugar Wine Brandy Beer Tobacco	 		per	Barre	of 196 Lbs. per Lb. Each "" per Lb. "" per Lb. "" "" "" "" "" "" "" "" ""	£ s. d. 1 15 0 0 0 3 (a) 3 5 0 50 0 0 0 7 0 0 6 0 1 0 0 0 1 10 0 1 8 0 1 6 0 0 4 0 0 3 0 1 10 0 1 10 0 1 10 0 0 1 0 0 1 0 0 1 0 0 0 4 0 0 3 0 1 10 0 0 0 3	£ x. d. 1 16 4 0 0 3 7 0 0 0 307. to 407. 0 6 8 0 5 4 1 10 0 0 1 8 0 1 0 0 1 8 0 1 0 0 1 8 0 1 10 0 1 10 0 1 10 0 1 10 0 1 10 0 1 10 0 0 3 0 0 11 0 0 1 10 0 0 3 0 0 11 0 0 6 0 0 6 0 0 6 0 0 0 1 0 0	\$\begin{array}{cccccccccccccccccccccccccccccccccccc

⁽a) For slaughter.

No. 21.—Average Rates of Wages for various Descriptions of Labour in each of the Years ended 31st March, 1907, 1908, and 1909.

	Average Rates of Wages.					
DESCRIPTION OF LAUOUR.	1906-7.	1907-8 and 1908-9.				
Praedial:	£ s. d.	£ s. d.				
Coast " " " " " " " " " " " " " " " " " " "	4id. to 5id. 0 0 8	41d. to 51d. 0 0 8				
Domestic: Ayans (Nurse Girls) and House Boys Per Annum Cooks: Swahili ,,	61. i 161.	e. d. to 20l. to 25l.				
Trades: ,, Carpenters: Swahili	8d. to	to 42l. 1s. 4d. 3 0				
Painters	4s. to	6s. 8d. 2 8				

⁽b) Per dozen bottles.

SOMALILAND PROTECTORATE.

[Proclaimed a British Protectorate in 1887.]

No. 1.—ESTIMATED AREA and POPULATION on 31st March, 1909.

ESTIMATED POPULATION.								
	WHITE.	Coronna						
Males.	Females.	Total.	COLOURED.	TOTAL.				
106	12	118	348,000	348,118				
		WHITE. Males. Females.	WHITE. Males. Females. TOTAL.	WHITE. COLOURED.				

Note.—No Census of the population has, as yet, been taken in the Protectorate, and no reliable data are consequently available. The above figures are taken from the Blue Book for the Somaliland Protectorate for 1908-9.

EDUCATION.—There were 3 Government and 2 Private Schools in the Protectorate in each of the years ended 31st March, 1908 and 1909, with an average attendance of 179 and 193 children respectively.

No. 2.—Number of Persons Apprehended by the Police or Summoned before the Police Magistrates at Berbera, Bulhar, and Zaila, and Number Convicted and Acquitted in each of the Years ended 31st March, 1907, 1908, and 1909.

				NUMBER OF	N	UMBER OF PER	sons Convicte	D.	Number of
	YEARS E 31ST MA		PEBSONS APPREHENDED OR SUMMONED.		For Offences against Property.	For Offences against the Person.	For other Offences.	TOTAL.	PERSONS ACQUITTED OR DISCHARGED.
1907	•••			1,827	252	344	923	1,519	304
1908	•••		•••	1,860	386	817	184	1,387	470
1909	•••	•••	•••	1,618	304	658	241	1,203	414

No. 3.—TOTAL AMOUNT of the PUBLIC REVENUE and EXPENDITURE in each of the Years ended 31st March, 1907, 1908, and 1909.

	1907.	1908.	1909.							
:		Years ended 31st March,								
;	38,388	£ 28,607	£ 30,326							
•••	107,104	105,201	184,534							
		38,888	Years ended 31st March. \$8,388							

(a) Exclusive of contributions from the Imperial Government.
(b) Inclusive of military expenditure, for which see the next Table.

N 6

16189

No. 4.—Gross Amount of the Various Branches of the Public Revenue and Expenditure during the Year ended 31st March, 1909.

Branches of Re	venue.	•	GROSS MOUNT.	BRANCHES OF EXPENDITURE,	Gross Amount.
Port and Harbour Dues Licences, Dues, and Taxes Postal and Telegraph Receipt Fees of Court and Office Interest	 ts 		 £_24,216 27,4 8,634 917 929 8 66 282	H.M. Commissioner and Secretariat Administration (Civil and Political) Treasury	2,418 2,418 18,617 1,354 399 2,207 1,389 1,696 106 875 1,682 2,950 2,037 3,058 188 236 32,954 236 1,185
Total (a) .			 30,326	TOTAL	134,534

⁽a) Exclusive of contributions from the Imperial Government.

PUBLIC DEBT, 1906-7 to 1908-9.—Nil.

No. 5.—Number and Tonnage of British and Foreign Vessels Entered and Cleared in the Foreign and Coasting Trades in each of the Years ended 31st March, 1907, 1908, and 1909.

Γ						ENTE	RED.			CLEARED.						
	YEARS ENDED 31st March.			BRI	rish.	FOREIGN.		TOTAL.		British.		Foreign.		TOTAL.		
ľ			Vessels. Tons.		Vessels.	Tons.	Vessels.	Tons.	Vessels.	Tons	Vessels.	Tons.	Vessels.	Tons.		
1907	; ;···			1,685	.67,741	561	15,880	2,246	83,621	1,698	67,516	547	16,942	2,245	84,458	
1908		•••,		1,497	54,568	421	10,965	1,918	65,583	1,498	51,456	418	10,049	1,916	64,505	
1909		•••		1,307	65,651	387	23,438	1,694	89,089	1,302	65,334	394	24,222	1,696	89,556	

No. 6.—NUMBER and TONNAGE of SAILING and STEAM VESSELS of EACH NATION ENTERED and CLEARED in the FOREIGN and COASTING TRADES during the Year ended 31st March, 1909.

,			,		ENTE	RED.	*		CLEARED.							
	nality F Bels.		SAIL	ING.	STEAM.		Tor	TAL.	· SAII	ING.	STE	AM.	· Total.			
	Vessels. Tons.		Vessels.	Tons.	Vessels. Tons.		Vessels.	essels. Tons.		Tons	Vessels.	Tons.				
British			1,066	_14,646	, 241	51,005	1,307	65,651	1,061	14,329	241	51,005	1,302	65,334		
German	•••	•••	_	-	48	9,162	3	9,162	-	-	3	9,162	3	9,162		
French	•••		6	659	1	15	7	674	7	814	1	15	8	829		
Italian	•••	•••	23	437	_		23	437	24	. 440	-	_ '	24	440		
Austro-H	ıngaria	n		-	1	3,727	1	3,727	-		1	.3,727.	1	. 3,727		
Turkish		•••	18	1,821	_	-	18	1,821	18	1,921	-	_	18	1,821		
Arabian	•••	•••	834	7,508	-	-	334	7,508	839	8,134	·	_	339	8,134		
Persian	•••	•••	1	109	_ `	-	1	109	1	109	_	_	1	109		
To	TAL	•••	1,448	25,180	246	63,909	1,694	89,089	1,450	25,647	246	68,609	1,696	89,556		

• 4

SOMALILAND PROTECTORATE.

No. 7.—NUMBER and TONNAGE of BRITISH and FOREIGN VESSELS ENTERED and CLEARED in the FOREIGN and COASTING TRADES from and to each COUNTRY, with CARGOES and in BALTAST, during the Year ended 31st March, 1909.

Countries		With C	ARGOES.			In Ba	LLAST.		Wr	TH CARG	OES AND	IN	
FROM AND TO WHICH ENTERED OR CLEARED.	Вигт	ush.	Fore	IGN.	Brit	rish. ,	Fore	IGN.	Brit	ISH.	Fore	IGN.	
	Vessels.	Tons.	Vessels.	Tons.	Vessels.	Tons.	Vessels.	Tons.	Vessels.	Tons.	Vessels.	Tons.	
						ENTE	ERED.						
United Kingdom British Possessions :	1	4,913	-		-	_	_	_	1	4,913	-	_	
Aden British East Africa Perim British India Somaliland Ports Foreign Countries :	327 1 15 12 501	22,759 2,970 180 18,466 9,841	101 - 5 2 60	4,793 30 332 877	-15 -24 -180	721 ————————————————————————————————————	15 1 5 - 78	1,119 3,692 25 — 1,187	342 1 39 12 681	23,480 2,970 437 18,466 13,066	116 1 10 2 138	5,912 3,692 55 332 2,064	
German East Africa Djibouti and Obock Cochin China	— 155	1,384		1,088	1 58	57 658	2 38 1	10 510 3,336	1 213	57 2,042	2 60 1	10 1,598 3,336	
Assab and Massowah Arabian Sea Ports Persian Gulf Red Sea Ports Italian Ports	- 8 - 3		18 1 1 4	125 50 82	- 3 - 2 1	 60 46 8	11 19 1 1 1	144 137 2,134 20 20	- 11 - 5	133 - 79 8	11 37 2 5 1	144 262 2,184 102 20	
Austria - Hungary TOTALS OF BRITISH } AND OF FOREIGN	1,023	60,619	213	7.377	284	5,032	174	3,727 16,061	1,307	65,651	387	23,438	
TOTAL (Vessels	1,236				<u> </u>	458 21,093					1,694 0,089		
					•	CLEA	ARED.		1				
British Possessions: Aden Bahrein Perim British India Somaliland Ports Zanzibar and Mombasa Penang Foreign Countries: Germany German East Africa Djibouti and Obock ; Aqabian Sea Ports Persian-Gulf	297 30 507 — — 197	22,096 330 10,666 1,587	53 1 5 - 66 - - - 2 - 20 18 8	1,601 191 30 — 867 — 5,470 — 280 394 1,845	24 	10,076 22 175 2,674 4,913 254 133 805	42 3 75 5 1 41 43 33 1	5,073 	321 32 1 694 — 1 — 221 11 12	32,172 352 175 13,340 — 4,913 — 1,791 133 305	95 15 3 141 5 — 2 1 61 51	6,674 191 30 3,849 1,852 457 — 5,470 109 928 1,069 2,148	
Red Sea Ports Italian Ports Totals of British)	4	53	3	977	8	11,806 294	16	95 373	8	11,859 294	16	1,072	
AND OF FOREIGN.	1,035	34,682	176	11,655	267	30,652	218	12,567	1,302	65,334	394	24,222	
TOTAL Vessels Tons			,211 ,837			4	485 8,219		1,696 89,556				

No. 8.—Number and Tonnage of Vessels Entered and Cleared at various Ports, in the Foreign and Coasting Trades, with Cargoes and in Ballast, during the Year ended 31st March, 1909.

	•			ENTE	ered.					CLEA	RED,		
Ports.		WITH CARGOES,		In Ba	In Ballast,		Total.		WITH CARGOES.		LLAST.	To	rat.
		Vessels.	Tons.	Vessels.	Tons.	Vessels.	Tons.	Vessels.	Tons.	Vessels,	Tons.	Vessels.	Tons.
Berbera Bulhar Zaila Hais		429 870 890 47	46,440 10,497 9,855 1,704 67,996	146 48 193 71 458	16,043 510 2,047 2,493 21,093	575 418 583 118	62,483 11,007 11,402 4,197 89,089	426 308 411 66 1,211	24,802 9,614 9,475 2,446 46,837	151 110 172 52 485	38,148 1,393 1,927 1,751 43,219	577 418 583 118 1,696	62,950 11,007 11,402 4,197 89,556

16189

No. 9.—Total Value of the Imports and Exports of Merchandise and of Bullion and Specie in each of the Years ended 31st March, 1907, 1908, and 1909.

							IMPORTS.			Exports.	
Ì	YEARS E	NDED	31st M	[ABCH.		Merchandise.	Bullion and Specie.	Total.	Merchandise.	Bullion and Specie.	Total.
1907	٠					£ 277,888	£ 12,679	. £ 290,567	£ 212,059	£ 9,197	£ 221,256
1908	•••	•••	•••	•••	•••	223,280	9,959	233 ,2 39	200,504	15,204	215,708
1909	•••	•••	•••	•••	•••	269,943	23,622	293,565	216,064	11,719	227,783

No. 10.—Total Value of Imports and Exports (including Bullion and Specie) from and to each Country distinguishing the Exports of Domestic and other Produce during the Year ended 31st March, 1909.

•			Exports.	
Countries,		Imports.	Produce of the Somaliland Protectorate. Produce of other Countries (a)	Total.
United Kingdom	··· ···.	£ 8,125	£	<u>£</u>
British Possessions : British East Africa Aden Perim	••• •••	21,922 218,315 117	1 221,444 1,904	1 221,444 1,904
India: Kurachi Calcutta Bombay Parcels Post		7,207 8,690 13,065 1,910		57 171
TOTAL BRITISH POSSESSIONS		271,226	220,725 2,852	223,577
TOTAL BRITISH EMPIRE	•••	279,351	220,725 2,852	223,577
Foreign Countries: Germany Djibouti and Obook Assab and Massowah Bunder Kassim Persian Gulf (Linjah, Busrah, &c.) Red Sea Ports (Mocha, Jedah, and Yakhtt Arabian Sea Ports (Mukalla, &c.)	a)	3,792 50 . 68 10,097 178 29	663 2,728 — — 341 65 409	663 2,728 — — 341 65 409
TOTAL FOREIGN COUNTRIES		14,214	4,124 82	4,206
TOTAL	·	298,565	224,849 2,984	227,788

⁽a) The re-exports to the various Countries are not separately shown in the original Trade Returns.

No. 11.—QUANTITIES and VALUE of PRINCIPAL ARTICLES (including BULLION and SPECIE)
IMPORTED from VARIOUS COUNTRIES during the Year ended 31st March, 1909.

ARTICLES, AND COUNTRIES WHENCE IMPORTED.	Quantities.	Value.	ARTICLES, AND COUNTRIES WHENCE IMPORTED.	Quantities.	Value.
Ammunition and Gun- powder: United Kingdom Aden British East Africa		£ 3 1,239 18,452 19,694	Dates: Aden Perim British India Bussorah Other Foreign Countries Total	Cwts. 56,048 6 3,714 91,554 62 91,379	£ 18,052 2 1,146 10,097 24 29,321
Brass and Copperwares: United Kingoom Aden British India Total	· 	8,110 84 168 8,862	Flour: Aden British India Djibouti Total	6wts, 4,528 692 4 5;224	2,570 369 22 2,941

419

SOMALILAND PROTECTORATE.

No. 11.—QUANTITIES and VALUE of PRINCIPAL ARTICLES (including BULLION and SPECIE) IMPORTED from VARIOUS COUTRIES during the Year ended 31st March, 1909—continued.

ARTICLES, AND COUNTRIES WHENCE IMPORTED.	Quantities.	Value.	Articles, and Countries whence Imported.	Quantities.	Value.
Furniture: Aden British India	=	£ 666 244	Textiles—cont. Yarn, Woollen: Aden	Lbs. 57	£
Total Grain: Jowaree:		910	Piece Goods: American Grey Sheeting: Aden	Yards, 4,096,466	49,936
Aden British India	60,480 10,148	17,746 2,946	Djibouti	68,750	853
Djibouti	452	138	Total	4,165,216	50,789
Total	71,080	20,830	Country Grey Sheeting: Aden Djibouti	Yards. 29,546 130	276 1
Rice:	Cwts.	01.001	m . 1	29,676	277
Aden British India Foreign Countries	95,274 44,054 53	91,291 18,249 21	Total European White Long Cloth:	Yards.	
Total	139,381	109,561	Aden Djibouti	821,804 2,120	9,973 27
All other kinds:	Cwts.		Total	823,924	10,000
Aden	8,022	3,022	Other Cotton Piece Goods:		
British India	11,167	4,676	Aden	· — ·	12.926
Total	19,189	7,698	British India Djibouti and Obcek	_	478 141
Machinery (including			Total	_	13,545
parts): Aden British India	=	1,580	Silk Piece Goods:	_	161
Djibouti	_	- 1	ar 11 m o 1		
Total		1,584	Woollen Piece Goods: Aden British India	= .	568 93
Oil, Petroleum:	Gallons. 72,764	2,850	Total		661
Saddlery:		1,434	Tobacco: Aden Djibouti	2,659	2,678 8
Aden British India		1,454	Total	2,667	2,686
Total	_	1,579	Wearing Apparel:		
Sugar of all kinds (in- cluding Sugar Candy):	Cwts.		Aden	- ·	1,039
Aden Djibouti	16,189 100	10,187 73	Woollen and Silk:		12
Total	16,289	10,260	Bullion and Specie:		=
Tea: Aden Djibouti	Lbs. 68,983 291	2,832	Aden Perim Djibouti and Obock, &c	l –	21,823 14 1,785
Total	69,274	2,341	Total		28,622
Textiles: Yarn, Cotton: Aden	Lbs. 2,763	106	TOTAL VALUE OF ALL ARTICLES IMPORTED (IN- CLUDING BULLION AND SPECIE)	000	3,565

No. 12.—QUANTITIES and VALUE of PRINCIPAL ARTICLES (including Bullion and Specie) Exported to Various Countries during the Year ended 31st March, 1909.

ARTICLES, AND COUNTRIES TO WHICH EXPORTED.	Quantities.	Value.	COUNTRI	CLES, A ES TO V PORTEI	VHIO	н	Quantities,	Value.
Coffee : Aden Foreign Countries	Cwts. 2,187	£ 6,394 6	Gums : Aden Linjah			:::	Cwts. 4,924 3	£ 8,890 6
Total	2,191	6,100		Total	•••		4,927	5,896
Feathers, Ostrich (Sec under "Ostrich Feathers").	V		Hides :				735	2,254
Thee: Aden Perim Djibouti Other Foreign Countries	Cwts. 2,570 295 208 42	8,955 1,026 679 147	Ivory : Aden Germany			 ,	Los. 43 27	15 8
Total	8,113	10,807		Total	•••,		70	23
i 6189			id			l		N 8

No. 12.—QUANTITIES and VALUE of PRINCIPAL ARTICLES (including BULLION and SPECIE) EXPORTED to VARIOUS COUNTRIES during the Year ended 31st March, 1909—continued.

ARTICLES, AND COUNTRIES TO WHICH EXPORTED.	Quantities,	Value.	Articles, and Countries to which Exported.	Quantities.	Value.
Live Stock: Cattle: Aden	No. 1,958	£ 3,924	Shells (Mother-of-Pearl): Aden	Cwts. 1,090	£ 2,814
Perim Total	2,074	4,170	Skins: Sheep and Goats: Aden Djibouti	No. 2,120,344 1,100	141,756
Sheep and Goats: Aden Perim British East Africa Foreign Countries	No. 83,393 1.779 2 551	27,798 593 1 183	Total Other kinds: Aden British India Foreign Countries	2,121,444 . No. 324 2 110	141,839 . 160 1 45
Total	85,725	28,575	Total	436	206
Ostrich Feathers:	Lbs. 2,836	4,297	Bullion and Specie: Aden Djibouti and Obock		10,547 1,172
Pearls (See also "Shells"): Aden Djibouti Total	=	911 152 1,063	Total Value of All Articles Exported (in- cluding Bullion and Specie)		11,719

No. 13.—RATES and AMOUNT of CUSTOMS DUTIES LEVIED upon PRINCIPAL DUTIABLE ARTICLES IMPORTED, and upon ALL DUTIABLE ARTICLES EXPORTED, at the undermentioned Ports of the SOMALILAND PROTECTORATE during the Year ended 31st March, 1909.

	D	UTIABL	n Anim	101 Pa					LEVIED DURING 31st March, 1909.	Amount
		UIIABL	Z ARI	IODES,				At Zaila.	At all other Protectorate Ports.	RECEIVED.
		MPORT	Durn	58.						£
Dates	• •••	•••	•••	•••	•••	•••	ad ral.	5%	7 %	2,028
Grain:								+ 0,	1	1,000
T) !	•••	•••	•••	•••	•••	•••	"	5 ° ° ° ° ° ° ° ° ° ° ° ° ° ° ° ° ° °	7 % 7 % 7 %	1,336 3,822
Other gra		•••	•••	•••	•••	•••	"	200	7 00	101
Sugar of all	kinds (in	cluding	Candy	'n	•••	•••	"	5 %	7 %	671
Textiles:			JJ	•	•••	•••	"	" 10	. 10	, , , , , , , , , , , , , , , , , , ,
Cctton Pic									1	
Amer	ican Gre	y Sheeti	ng	•••	٠	•••	,,	2 %	7%	2,490
Euro	pean Whi	ite Long	cloth	•••	•••	•••	"	2%	7 %	649
i Other	Cotton I	riece Go	ods (in	cludir	ng Cotte	on)				
re	udy - mad		el and	cour	itry gr	ey }	11	2 %	7%	662
sh	eetings)	•••	•••	•••	•••	,				,
	TOTAL .	AMOUN	r of D	UTY	RECEIV	/ED C	N ALL A	ARTICLES IMPORTED	·	18,517
	E	XPORT	DUTIE	8. (a)						J.
Live Stock:								Rupees, annas,	Rupees, annas.	£
Somali							nau kaad	100 0	100 0	, ·
	han Som		•••	•••	•••		per kead	20 0		11
Mules			•••	•••	•••	•••	17	8 0	20 0 8 0	l 1·
Camels, Bu	illocks, a	nd Östri	ches	•••	•••	•••	"	8 0 4 0	4 0	II.
, Goats and	Sheep	•••		•••	•••	•••	"	0 4	. 0 4	Not stated.
Donkeys		•••	•••	•••	•••	***	"	i ò	i i i	I (
All other a	mimals a			•••	•••	•••	ad ral.	1 101	7.01	l (
All merch	andiss (b)	•••	•••		•••	11	} 1%	7%.	V
1 4									1 .	

Note.—The importation for consumption of alcoholic liquors is only allowed at the Ports of Zaila, Berbera, and Bulhar by the express permission of the Consul-General, and then only for the use of the non-native population.

Firearms, ammunition, and explosives imported into the Protectorate must be deposited in a public warehouse. They can only be withdrawn by permit in writing signed by a Sub-Commissioner or District Officer.

(a) The following export duties were also levied by Regulation No. 1 of 1900 on all minerals, &c., removed from the Protectorate by persons holding prospecting, &c., licences or not:

Coal 10 at at al.

Gold and Silver ... 10 at at al.

Gold and Silver ... 10 at at al.

Gold and Silver ... 10 at at al.

Gold and Oil 100 metals and Oil 100 metals and Oil 100 metals and Oil 100 metals and Oil 100 metals and Oil 100 metals and oil 100 metals and ackings for re-import; returned stores and articles on which import duty has been paid; cargo kept in bord and transhipped without change of ownership; imachinery, watches and other articles exported for repair.

. 2: 1

SAVINGS BANK.—There was no Savings Bank established in the Protectorate up to the end of 1908.

No. 14.—NUMBER of POST OFFICES and POSTAL and TELEGRAPH REVENUE and EXPENDITURE in each of the Years ended 31st March, 1907, 1908, and 1909.

YEARS			Number of	Rev	enue.	Expeni	oiture.
ENDED 31ST M	ARCH.		POST OFFICES.	Postal.	TELEGRAPH.	Postal.	TELEGRAPH.
				£	£	£	£
1907	•••	••	4	2,191	1 62 (, 945	2,617
1908	•••		5	737	} (a) {	1,073	2,732
1909	•••	•••	5	779	138	1,032	2,026

⁽a) The telegraph line was maintained for military and political purposes only, and no revenue was collected.

No. 15.—ESTIMATED NUMBER of LETTERS, POST CARDS, NEWSPAPERS, &c., PARCELS, and TELEGRAMS DEALT WITH in each of the Years ended 31st March, 1907, 1908, and 1909.

·	YEARS ENDED 31ST MARCH.	Letters.	Post Cards.	Newspapers, Book Packets, Samples and Circulars.	PARCELS.	Telegrans.
, ,	1907	13,880	98	435	216	23,504
Internal	1908	14,110	96	614	278	23,500
l	1909	16,764	160	708	633	32,000
	1907	116,460	2,464	16,372	1;327	_
External (from and to places	1906	117,392	2,424	19,981	1,628	-
abroad)	1909	99,549	2,238	23,786	2,468	_
	1907	130,340	2,562	(a) 16,837	1,543	23,504
TOTAL	1908	131,502	2,520	20,595	1,901	23,500
· [1909	116,313	2,398	24,494	3,101	32,000

⁽a) Sic in original.

No. 16.—NUMBER of MONEY ORDER OFFICES and NUMBER and AMOUNT of MONEY ORDERS ISSUED and PAID in each of the Years ended 31st March, 1907, 1908, and 1909.

						A :	MOUNT OF M	ONEY ORDER	В.	
	·Year	a .		Number of	Issur	ED IN THE ÇO	LONY.	Paid	IN THE COL	.0NY.
[ENDED			H.	Money Order Offices.	,	Payable in		,	Issued in	
			,		United Kingdom.	Other Countries.	Ali Countries.	United Kingdom.	Other Countries.	All Countries
	;			•	Rupces.	Rupecs,	Rupeos.	Rupecs.	Rupecs.	Rupecs.
1907	, ,			8	1,386	(a) 696,070	697,456	3,382	7,781	11,163
1908				3	4,233	70,931	75,16 1	7,121	14,952	22,073
1909	•••			3	4,456	51,938	56,894	11,144	16,951	28,095

Note,-The following Money Orders were issued and paid locally in 1908-9 :-

	•			# 10 may			***	. LOUVI MON	EY ORDERS.
	,	rear e	nded !	31st M	arch.			Issued.	Paid.
1909	••		.,	••	••	••	•••	Rupees, 4,450	Rupees. 11,144

(a) Sie in original.

TELEGRAPHS:—There were 284 miles of telegraph line open in 1906, 303 in 1907, and 297 in 1908:

RAILWAYS:—There are no railways in the Protectorate.

AGRICULTURAL and LIVE STOCK STATISTICS:-Information not available.

No. 17.—AVERAGE RETAIL PRICES of VARIOUS ARTICLES of USE or CONSUMPTION in each of the Years ended 31st March, 1907, 1908, and 1909.

[From the "Somaliland Blue Books."]

						Average	PRICES.
•	. A 1	RTICLE	s			Years ended S	list March.
						1907 and 1908.	1909.
Wheaten Flou , Bree Horned Cattle Horses Sheep Goats Milk Butter, Salt Cheese Mutton Rice Ten Salt Sugar Wine Brandy					Barrel of 196 Lhs per Lh Each " per Quart per Quart per Lb "	£ s. d. 2 1 0 0 0 2½ 2l. to 3l. 6l. to 8l. 0 7 0 0 6 0 0 0 3 0 1 2 0 1 2 0 0 3 0 0 1½ 0 0 8 0 1 4 0 0 1 0 0 2 2 2 0 0 3 8 0 0 12 0 0 4 0	£ e. d. 2 9 0 0 0 3 2l. to 3l. 6l. to 8l. 0 7 0 0 6 0 0 0 3 0 1 2 0 0 1 2 0 0 0 3 0 1 4 0 0 1 1 0 0 2 2 0 0 3 8 0 0 12 0
Tobacco		•••	•••	•••	" per Lb.	0 4 0	0 4 0

No. 18.—Average Rates of Wages for various Descriptions of Labour in each of the Years ended 31st March, 1907, 1908, and 1909.

[From the "Somaliland Blue Books."]

,		•	AVERAGE RATES OF WAGES.
	. Des	CRIPTION OF LABOUR.	Years ended 31st March.
		•	1907-8-9.
	Domestic: Mon Boys Trades: Carpenters Masons Porters and Workm		ner Annum 12l. 12l. 4l. 136l. to 48l. 136l. to 48l. 13 9l. to 12l.
	.		•

ST. HELENA.

No. 1.—Area, and Population of each Sex, according to the Census taken in each of the Years 1891 and 1901.

	1	F	OPULATION	•			
Area.		c	ensus of 18	91.	C	ensus of 19	01.
		Males.	Females.	TOTAL.	Males.	Females.	TOTAL.
Square Miles. {	Civil Population Shipping and Garrison	1,775 211	2,102 28	3,877 239	1,584 1,748	1,808	3,342 (a) 1,853
	Тотаь	1,986	2,130	4,116	3,282	1,844	(a) 5,195

Note.—The estimated civil population (i.e. exclusive of the military and shipping) was 3,517 on 31st December, 1908.

There were also 25 Zulu prisoners and 2 warders, as well as 16 seamen in the Island on that date.

(a) Inclusive of 69 children (sex not distinguished) connected with the Garrison, but exclusive of 4,655 prisoners of war.

No. 2.—Number of Births, Deaths, and Marriages Registered in each of the Years 1906, 1907, and 1908.

Y	EARS.		Віктнѕ.	DEATHS.	Marriages.
1906			118	46	11
1907		•••	134	36	17
1908 •			. 84	97	19

No. 3.—Number of Immigrants and Emigrants in each of the Years 1906, 1907, and 1908.

	3	YEARS.				Immigrants.	EMIGRANTS.
1906		•••	•••	-		No. 38	:Sc 97
1907	•••	•••		•••		(a) 72	183
1908	•••	•••	•••	•••	.,,	55	72

(a) Inclusive of 25 Zulu prisoners and 2 warders.

.

No. 4.—NUMBER of GOVERNMENT and STATE-AIDED, &c. SCHOOLS, NUMBER of SCHOLARS of each SEX on the ROLLS, and AVERAGE ATTENDANCE of SCHOLARS in each of the Years 1906, 1907, and 1908.

DESCRIPTION OF		Number of	SCHOL	ARS ON THE	AVERAGE ATTENDANCE OF	
Songols.	YEARS.	Schools,	Males.	Females.	' Total.	SCHOLARS.
Government {	1906 1907 1908	3 3 3	120 121 138	161- 138 152	281 259 290	255 245 250
State-aided, &c. (a) $\left\{\right.$	1906 1907 1908	6 7 7	212 229 220	197 202 201	409 431 421	Cannot be stated.

(a) Inclusive of 1 Sunday school, with 65 scholars on the roll in 1906, 1907, and 1908.

No. 5.—Number of Persons Apprehended or Summoned, Convicted, and Acquitted in each of the Years 1906, 1907, and 1908.

NUMBER OF PERSON	в Арркен	ENDED OR	SUMMONED	· •••	• • • •	$\dots \begin{cases} 1906 \\ 1907 \\ 1908 \end{cases}$	139 115 122
	•		N	UMBER OF PER	SONS CONVICTE	ED.	Number of
		YEARS,	For Offences against Pro- perty.	For Offences against the Person.	For other Offences,	TOTAL.	PERSONS ACQUITTED OR DIS- CHARGED.
In Inferior Courts	•••	{	23 15 9	11 13 11	84 78 89	118 106 109	18 9 12
In Superior Courts	•••	{ 1906 1907 1908	<u>-</u>	1 1	, =	$\frac{2}{1}$	<u></u>

No. 6.—Total Gross Amount of the Public Revenue and Expenditure in each of the Years 1906, 1907, and 1908.

		1906.	1907.	1908.	
	REVENUE	£ 8,889	£ 7,207	£ 7,432	
,	Expenditure	10,280	8,057	8,105	

Note.—The amounts raised and expended by the Poor Relief Board are not included in the above table, viz. :-

And the second s	Yes	rs ended 31st M	irch.
	1907.	1908.	1909.
Receipts	£ 858	£ 790	£ 801
Expenditure	. 900	798	7 90

No. 7.—Gross Amount of the various Branches of the Public Revenue and Expenditure during the Year 1908.

BRANCHES OF REVENUE.	Gross Amount,	BRANCHES OF EXPENDITURE,	GROSS AMOUNT
Oustoms: Import Duties, &c Licences, Taxes, and Auction Dues	8,481 677	The Governor	£ 722 423 734 286
Fines, Fees of Court or Office, and Reimour ments-in-aid	1,290	Prison	490 117 1,197
Rents of Government Property	808	Post Office Public Works, Recurrent Pensions	409 1,170 601
Interest on Savings Bank Deposits invested Miscellaneous	725	Interest credited to Savings Bank Pepositors Miscellareous	443 553 315

Note.—Exclusive of receipts (from rates, dog tax, police fines, &c.) and expenditure of the Poor Relief Board, for which see the note to the previous Table.

Public Debt, 1906-7-8.—Nil.

No 8.—Number and Tonnage of British and Foreign Vessels Entered and Cleared in each of the Years 1906, 1907, and 1908.

,			ENT	ERED.		CLEARED.							
Ÿears.	BR	тівн.	Foreign.		То	Totai,		British.		EIGN.	To	TAL.	
•	Vessels.	Tons.	Vessels.	Tons.	Vessels.	Tons.	Vessels.	Tons.	Vessels.	Tons,	Vessels,	Tons.	
1906:	. 31	178,544	1	551	32	179,095	31	178,544	1	551	32	179,095	
1907:	28	160,100	1	255	29	160,655	28	160,400	1	255	29	160,655	
1908	077	155,510	1	972	23	156,482	27 .	155,510	1	972	28	156,482	

No. 9.—Number and Tonnage of Sailing and Steam Vessels of Each Nation Entered and Cleared during the Year 1908.

				Entr	RED.		CLEARED.						
Nationality of Vessels.			ING.	STEAM.		TOTAL.		SAILING.		STEAM.		TOTAL.	
		Vessels.	Tons.	Vessels.	Tons.	Vessels.	Tons.	Vessels.	Tons.	Vessels.	Tons.	Vessels.	Tons.
British		1	1,883	26	153,627	27	155,510	1	1,883	26	153,627	27	155,510
Norwegian		1	972	-	_	1	972	1	972	_	-	1	972
Total		2	2,856	26	153,627	28	156,482	2	2,855	26	153,627	28	156,482

No. 10.—Number and Tonnage of British and Foreign Vessels Entered and Cleared from and to each Country, with Cargoes and in Ballast, during the Year 1908.

COUNTRIES		WITH (ARGOES.			In Ba	LLAST.		WITH	Cargoes	AND IN B	ALLAST.				
FROM AND TO WHICH ENTERED OR	Bnr	гівн.	° For	EIGN.	BRIT	Виттви.		Fourign.		Виттен,		Foreign.				
CLEARED.	Vessels.	Tons.	Vessels.	Tons.	Vessels.	Tons.	Vessels.	Tons.	Vessels.	Tons.	Vessels.	Tons.				
		!	· · · · · · · · · · · · · · · · · · ·		•	ENT	ERED.									
United Kingdom British Possessions	13 14	82,788 72,772	1	972	=	=	=		13 14	82,738 72,772	1 _	972				
TOTALS OF BRITISH }	27	27 155,510 1	1	972	<u> </u>		_		27	155,510	1	972				
$\mathbf{Total} \left\{ \begin{aligned} \mathbf{Vessels} &: \\ \mathbf{Total} &: \\ \mathbf{Tons} &: \end{aligned} \right.$		156,	28 482							156	28 ,482	T.				
						OLEA	RED.									
United Kingdom British Possessions	14 13	72,772 82,738	<u>-</u>	972	=	_	=	_	14 18	72,772 82,788	<u>-</u>	972				
TOTALS OF BRITISH {	27	155,510	1	972	_		_		27	155,510	1	972				
$ ext{Total} egin{cases} ext{Vessels} \ ext{Tons} \end{cases}$		156,	28 482		\ \ \ \ \ \ \ \ \ \ \ \ \ \ \ \ \ \ \				28. 156,482							

Note.—Jamestown is the only port of entry or clearance within the Colony.

No. 11.—TOTAL VALUE of the IMPORTS and EXPORTS of MERCHANDISE, and of BULLION and SPECIE, in each of the Years 1906, 1907, and 1908.

	Imports.			Exports.			
YEARS.	Merchandise.	Bullion and Specie.	TOTAL.	Merchandise. Bullion and Specie.		Total.	
1906 1907 1908	£ 41,391 34,364 35,716	£ 1,250 500	£ 41,391 35,614 36,216	£ 447 1,787 4,585	8,815 2,917 2,100	9,262 4,704 6,685	

Notes.—The value of Stores imported by the Colonial Government is included in the Imports, but not the value of the Stores imported by the Imperial Government.

The figures in the table are exclusive of transhipments, the value of which cannot be given.

No. 12.—TOTAL VALUE of IMPORTS and EXPORTS (including BULLION and SPECIE) from and to EACH COUNTRY, distinguishing the EXPORTS of DOMESTIC and other PRODUCE, during the Year 1908.

		Exports.			
Countries,	Imports.	Produce of St. Helena.	Produce of other Countries.	Total,	
United Kingdom	£ 34,175	& 3,904 ·	£ 1,693	£ 5,537	
British Possessions: Acception Island South Africa British East Indies	1,242 767	348	800	348 800	
Total British Possessions	2,009	- 848	800	1,148	
TOTAL BRYTISH EMPIRE	36,184	4,252	2,438	6,685	
Foreign Countries: America China	27 5	=		-	
Total Foreign Countries	32			·	
TOTAL	86,216	4,252	2,433	6,685	

Note.—See the notes to the preceding table respecting Government Stores and transhipments.

No. 13.—QUANTITIES and VALUE of PRINCIPAL ARTICLES (including BULLION and SPECIE)
IMPORTED from VARIOUS COUNTRIES during the Year 1908.

Articles, and Countries whence Imported.	Quantities.	Value.	ARTIOLES, AND COUNTRIES WHENCE IMPORTED.	Quantities.	Value.
Beer : United Kingdom South Africa	=	& 539 18	Coal: United Kingdom	Tons. 1,121	£ 2,240
Total	-	557			
Beef and Pork: United Kingdom British Possessions America	3	515 8 21	Patent Fuel: United Kingdom	Tons. 309	620
Total	132	544	Drapery: United Kingdom	_	4,423
Butter: United Kingdom South Africa	ľ	1,970 42			
Total		2,013	Flour : United Kingdom	-	3,16 8

No. 13.—QUANTITIES and VALUE of PRINCIPAL ARTICLES (including BULLION and SPECIE) IMPORTED from VARIOUS COUNTRIES during the Year 1908—continued.

ARTICLES, AND COUNTRIES WHENCE - IMPORTED.	Quautities.	Value.	ARTIOLES, AND COUNTRIES WHENCE IMPORTED.	Quantities.	Value,
Furniture : United Kingdom	_	£ 173	Sugar: United Kingdom	Bags. 1,277	£ 2,035
Grain, &c.: Rice: United Kingdom British Possessions China Total	Bags. 1,079 748 6	1,205 750 5 1,960	Tea: United Kingdom South Africa Total		603 4 607
Other Grain and Oilcake: United Kingdom South Africa		2,512 283	Timber: United Kingdom		77
Total Leather, Boots, &c. : United Kingdom		2,795 850	Tobacco: Gigars and Cigarettes: United Kingdom British Possessions		526 4
Machinery, Hardware, &c.: United Kingdom	-	1,835	Total Other kinds: United Kingdom		241
Oil: Parafin: United Kingdom South Africa	Cuses, 500 1,390	220 772	South Africa Total	4,005	261
Total Oilmen's Stores:	1,890	992	Wine: United Kingdom	Gallons, 2,890	880
United Kingdom British Possessions America		6,552 20 6	South Africa Total	2,936	849
Total	-	6,578	Bullion and Specie:		
Spirits: United Kingdom	Gallons. 2,091	835	United Kingdom TOTAL VALUE OF ALE		500
Stationery: United Kingdom	_	495,	ARTIOLES IMPORTED (INCLUDING · BULLION AND SPECIE) (a)	£36	216

⁽a) See the notes to Table No. 11 respecting Government Stores and transhipments.

No. 14.—QUANTITIES and VALUE of PRINCIPAL ARTICLES EXPORTED (including Bullion and SPECIE) to VARIOUS COUNTRIES during the Year 1908.

ARTIOLES, AND COUNTRIES TO WHICH EXPORTED.	Quantities.	Value.	ARTIGLES, AND COUNTRIES TO WHICH ENPORTED.	Quantities,	Value.
Fibre (including Tow): United Kingdom	Tong. 169	£ 3,557	Wool: United Kingdom	Bales, 33	£ 205
Hides and Skins: United Kingdom	-	136	Bullion and Specie:		, .
Live Stock: Oxen: Ascension	No. 5	38	Specie: United Kingdom South Africa		1,300 800
Sheep: Ascension	No. 155	310	Total Total	-	2,100
Metal (old): United:Kingdom	Tons. 120	227	ARTICLES EXPORTED (IN- CLUDING BULLION AND SPECIE) (a)	£6,	685

(a) Exclusive of transhipments.

No. 15.—RATES and AMOUNT of CUSTOMS DUTIES levied on ALL DUTIABLE ARTICLES IMPORTED for HOME CONSUMPTION during the Year 1908.

DUTIABLE ARTICLES.	RATES OF DUTY LEVIED DUBING THE YEAR 1908.		AMOUNT RECEIVED.
IMPORT DUTIES. Beer	 19s. 1s. 10s. 1s. 6d. 2s. 6d.	ED.	\$ 98 1,045 302 2 367

EXPORT DUTIES.—A royalty of 10s. per ton is levied on exports of guano.

No. 16.—Amount Deposited in and Withdrawn from the Government Savings Bank in each of the Years 1906, 1907, and 1908, with the Number of Depositors and the Total Amount standing to their Credit at the end of those Years.

ŀ							Number of	Amount				
		YEARS. DEPOSITORS AT THE END OF THE YEAR.		THE END	Deposited.	Withdrawn.	Standing to Credit of Depositors at end of Year (including Interest credited).					
	1906	•••	٠				119	£ 3,386	£ 8,966	£ 21,162		
-	1907	•••	•••	•••	•••		138	1,443	3,553	19,646		
	1908			•••	•••	•••	145	2,241	4,871	17,532		

No. 17.—NUMBER of POST OFFICES and of LETTERS, &c., DEALT WITH, together with the Amount of Postal Revenue and Expenditure, in each of the Years 1906, 1907 and 1908.

D	YEARS.	Number of	LETTERS AND	NEWSPAPERS, BOOK PACKETS,	D	Post	Ořficě.
DELIVERY.	I Baits.	POST OFFICES.	Post Cards.	SAMPLES, AND CIRCULARS.	PARCELS.	Revenue.	Expenditure.
External (from and to places outside the Colony)	1906 1907	1	44,962 36,919 44,093	4,238 4,426 3,786	2,239, 2,908 2,625	£ 630 559 1,290	£ 362 328 409

Note.—There is no, "Internal" Delivery of Letters, &c.

No. 18.—Number of Money Order, &c., Offices and Amount of Money and Postal Order Transactions between the Colony and Places Abroad in each of the Years 1906, 1907, and 1908.

r					Amount o	F MONEY	AND POSTA	L ORDERS.		
		Number	Issued in the Colony.				PAID IN THE COLONY.			
Years,		of Money Order, &c., Offices.		Payabl	le in		Issued in			
	ì	0111020,	. United Kingdom.	British Possessions.	Foreign Countries.	TOTAL.	Unt. d Kingdom.	British Possessions.	Foreign Countries.	TOTAL.
1906		1	£ 4,954	.£ ,546	£ (a)	£ 5,500	£ 678	£ 679	£ (a)	£ 1,357
1907	•••	1	3,809	366	(a)	4,175	921	796	(a)	1,717
1908		1	3,569	487	(a)	4,056	1,561	684	(a)	2,245

(a) Included in the value shown for the United Kingdom.

TELEGRAPHS AND TELEPHONES.—There is a cable line, belonging to the Eastern Telegraph Co., connecting St. Helena with Ascension and Cape Town.

A telephone line, about 40 miles in length, was constructed by the Imperial Government in November, 1906, and on February 1st, 1907, was handed over for maintenance, for financial reasons, to certain Government, &c., officials.

RAILWAYS.—There are no railways in St. Helena.

No. 19.—Number of various kinds of Live Stock according to the Census taken in each of the Years 1891 and 1901.

YEARS (CENSUS).	Horses.	Asses.	HORNED CATTLE.	Ѕнеер.	GOATS.	Pigs.
1891	126	927	1,139	3,115	929	231
. 1901	120	774	1,014	2,094	1,001	280

Note.-Later information is not available.

No. 20.—AVERAGE PRICES of VARIOUS ARTICLES for USE or CONSUMPTION in each of the Years 1906, 1907, and 1908.

	PRICES.				
Anticles.	1906.	1907.	1908.		
Wheaten Flour per Barrel of 196 Lbs. Wheaten Bread per Lb. Horned Cattle Each Horses " Sheep " Goats per Lb. Swine, alive per Gallon Butter, Fresh per Lb. Salted " Cheese " Beef " Pork " Fork " Fork " Solted " Fork " Substantial produce) per Cwt. Rice " Tea " Sugar " Salt " Sugar .	£ s. d. 1 10 0 0 0 2 15l. to 30l. 15l. to 40l. 30s. to 40s. 5s. to 10s. 0 0 9 2s. to 3s. 2s. to 3s. 1s. to 1s. 6d. 1s. to 1s. 4dl. 0 0 10 8d. to 10d. 6s. to 16s. 0 0 2 1s. to 1s. 4d. 1s. to 3s. 2d. to 5d. 0 0 1 7s. to 60s. 20s. to 40s. 0 1 3 2s. to 5s.	£ s. d. 1 10 0 0 0 2 5t. to 15t. 15t. to 40t. 20s. to 30s. 5s to 10s. 0 0 6 0 2 0 0 2s. to 3s. 1s. 4d. to 2t. 1s. to 1s. 6d. 6d. to 9d. 8d. to 10d. 0 0 7 5s. to 10s. 1½d. to 2d. 1s. to 3s. 2d. to 5d. 1s. to 3s. 2d. to 5d. 0 0 1 7s. to 60s. 20s. to 40s. 0 1 3 2s. to 5s.	£ s. d. 1 10 0 0 0 152 51. to 151. 151. to 401. 20s. to 30s. 2s. 6d to 10s. 0 0 6 0 2 0 0 2 6 1s. 4d. to 2s. 1s. to 1s. 6d. 4d. to 8d. 8d. to 10d. 0 0 7 5s. to 10s. 11d. to 2d. 1s. to 1s. do. 1s. to 3s. 2d to 5d. 0 0 1 7s. to 60s. 20s. to 40s. 0 1 3 2s. to 5s.		

No. 21.—RATES of WAGES for each DESCRIPTION of LABOUR in each of the Years 1906, 1907, and 1908.

	RATES OF WAGES.				
DESCRIPTION OF LABOUR.	1906,	1907.	1908.		
Domestic, with Food per Annum Prædial, without Food per Day Trades, ,, ,, ,	5 <i>l.</i> to 35 <i>l</i> , 2 <i>s</i> . 3 <i>s</i> , to 6 <i>s</i> .	5l, to 35l, 1s. 6d, to 2s. 3s. to 5s.	5l. to 35l. 1s. 6d. to 2s. 3s. "5s.		

PROTECTORATE OF NORTHERN NIGERIA.

No. 1.—ESTIMATED AREA and POPULATION during the Year 1907.

	P	ROVIN	CE.	ESTIMATED AREA.	ESTIMATED POPULATION.		
Sokoto						Square miles. 35,400	600,000
Kano	•			•••		28.600	2,400,000
Bornu						32,800	460,000
Bauchi	•••	•••	•••	•••		23,200	709,100
Zaria		•••		•••		15,800	179,000
Kontagora	•••	•••		•••		27,000	75,500
Borgu				•••		Not stated.	22,000
Bassa			•••	•••		7,000	175,000
Nassarawa	•••	•••		•••		17,900	161,100
Muri	•••		•••			25,600	548,000
Yola				•••		15,800	30,000
Nupe	•••			•••		12,500	226,800
Kabba	•••	•••		•••		7,800	184,900
Ilorin			•••	•••		6,300	163,600
	Тота	ar (ap	proxin	nately)		255,700	5,935,000

Note.—The above particulars respecting area and population have been taken from the various Provincial Reports given in the Northern Nigeria Report for 1907-8.

It is stated in the Report for 1908-9 that the estimated total native population was 7,164,751. This estimate was arrived at from assessment returns, and a rough estimate made of the unadministered parts of the Protectorate, The average number of Europeans resident in the Protectorate during that year—excluding those engaged on the northern extensions of the Lagos Railway—was 499 (481 males and 18 females).

No. 2.—Total Gross Amount of the Public Revenue and Expenditure in each of the Years ended 31st March, 1907, 1908, and 1909.

							•	• •
						1907.	1908.	1909.
						3	***.	
				******	Ī	£	£ .	£
REVENUE (a)	•••		•••	•••,		532,087	508,005	538,444
EXPENDITURE		•••	`	•••		498,848	498,302	540,644

(a) Including contributions from the Imperial Government and from the Government of Southern Nigeria as follows:-

	1907.	>1008.	1909,		
	Years onded 31st March.				
Contributions from the Imperial Government Nigeria " " Government of Southern	315,000 75,000	£ 295,000 70,000	290,000 70,000		

No. 3.—Gross Amount of the various Branches of the Public Revenue and Expenditure during the Year ended 31st March, 1909.

Branches of Revenue.	Gross Amount.	Branches of Expenditure,	GROSS AMOUNT.
Customs	£ 20,255 130,055 15,658 8,597 2,513 1,366	Governor's Office Secretariat and Printing Political Judicial and Cantonment Magistrates and Freed Slaves' Home, Zungeru. Trensury Customs Postal and Telegraphs Medical Audit Police and Prisons Transport West African Frontier Force Public Works Department ", Recurrent ", Recurrent ", Extraordinary Marine ", Extraordinary Mines and Survey Tramway (Barijuko-Zungeru) Interest on loans from Southern Nigeria Miscellaneous	£ 6,799 7,352 70,534 6,031 7,058 1,455 14,191 30,930 24,962 26,250 152,812 10,228 3,802 42,596 1,002 2,505 2,092 7,635 27,913
Total	178,444	TOTAL	£540,644
Contributions from the Imperial Government Contributions from Southern Nigeria (a)	290,000 70,000		
TOTAL	£538,444		

⁽a) The Customs duties accruing on all sea-borne goods imported viâ Southern Nigeria are collected at the coast ports of entry and are included in the revenue accounts of the Government of Southern Nigeria. The Northern Nigerian Government, however, collect an extra duty on sea-borne salt imported from Southern Nigeria. In lieu of the payment of the Customs duties collected by the Southern Nigerian Government, an annual contribution is made to the Northern Nigerian Government by the Southern Nigerian Government.

PUBLIC DEBT.-Nil.

No. 4.—Total Value of the Imports and Exports of Merchandise and of Bullion and Specie, in each of the Years 1907 and 1908.

Ì					Imports. (a)		Exports.				
	YEARS.			Merchandise.	Bullion and Specie.	TOTAL.	Merchandise.	Bullion and Specie.	TOTAL.		
	1907 1908			 £ 422,569 598,520	£ 116,551 195,100	£ 539,120 793,620	£ 231,489 275,348	£ 3,999 38,850	£ 235,488 314,198		

⁽a) i.e. Via the River Niger and surrounding French and German Territories. The figures are exclusive of imports via Lagos and Ilorin—particulars of which are not available.

No. 5.—Total Value of Imports and Exports (excluding Bullion and Specie) from and to Principal and Other Countries during the Year 1908.

	Імрог	RTS. (a)	Exports.			
COUNTRIES.	Viâ the River Niger.	Viû the Surrounding Territories,	Domestic Produce,	Foreign Produce.		
United Kingdom	11,897 1,280	£ - - - 70,042	£ 248,004 20,500 2,794 735	3,315		
	528,478	70,042	272,033	3,315 •		
TOTAL (EXCLUDING BULLION AND SPECIE)	£598	5,520	£275,348			

⁽a) Exclusive of Imports via Lagos and Ilorin-particulars of which are not available.

No. 6.—Value of Principal Articles (including Bullion and Specie) Imported in each of the Years 1907 and 1908.

	D		4	RTICLI	70				Iz	1PORTS	. (a)
	r	RINCII	'ALL A	KTICLI	68.				1907.		1908.
Bags and S									£ 2,169	<u> </u>	£
Building M	aterials	· · ·	•••	•••	•••	•••			11,476	* []	
Coal Cotton Goo		•••	•••	•••	•••	•••	•••		2,935	i l	
Cotton (+00) Earthenwai		*** ?ma	1	•••	•••	•••	•••		132,072	- 11	
Barthenwai Hardware a					•••	•••	•••		1,204 12,093	- 11	Not stated
Haraware a Kola Nuts	ina out	-	•••	•••	•••	•••	•••		15,053	- 17	Not stated.
Provisions		•••	•••	•••	•••	•••			9,266	- 11	
Salt		···	•••		•••	•••			11,631	- 11	
Spirits	•••			•••	•••				5,488	- 11	
Sugar	•••	•••	•••	•••	•••	•••			1,100	- 11	
R a ilway mo	terials	•••	•••	•••	•••	•••		1	-	C.	79,507
Telegraph	"		. • • •	•••	•••	•••		}	Not stated.	3 :	6,728
Boats, Cano Bullion and	es, and Specie	Laun :	ches	•••	•••	•••		,		ď	28,588
Specie		•••	•••	•••	•••	•••			116,551		205,500
Total (incli	VALUE UDING						red }		539,120		804,020

(a) i.e. Viâ the River Niger and surrounding French and German Territories. The figures are exclusive of imports viâ Lagos and Ilorin—particulars of which are not available.

No. 7.-VALUE of PRINCIPAL ARTICLES EXPORTED in each of the Years 1907 and 1908.

							Ex	PORTS.
Pı	HNOH	AL A	1907.	1908.				
•			,				£	£
Rubber	•••	•••	•••	•••	•••		91,074	Not stated.
Ivory	•••	•••	•••	•••	•••		758	1)
Shea Nuts	•••	•••	•••	•••	•••	[41,364	69,404
Cotton, raw	•••	•••	•••	•••	•••	[4,372	Not stated.
round Nuts	•••	••	•••	•••	•••		14,414	1)
ums	•••	•••	•••	•••	•••	}	4,775	8,858
Palm Kernels	•••	•••	•••	•••	•••	•••	22,610	47,151
Potash	•••	•••	•••	•••	•••	•••	4,966	7,569
'in Ore	•••	•••	•••	•••	•••	•••]	13,832	69,215
pecie	•••	•••	•••	•••	•••		3,999	-
	•					-		
TOTAL		•••	•••	•••	•••		235,488	275,348

No. 8.—CUSTOMS TARIFF.—The rates of duty on goods imported into Northern Nigeria during 1908 were the same as those in force in Southern Nigeria (for which see Table No. 16, p. 424), except as regards spirits, firearms, and salt, on which the duties were as follows:—

Spirits (to 14th May				•0 ;,,			8.	d.
Unsweetened	•••	•,••	•••	per	imp.	gall.	3	
Sweetened	•••	•••	•••	-,,	_	"	3	0
Firearms (to 14th M	ay, 1	908)	•••		•••	each	2	6
Salt: If imported fro	m Sc	uthern	Nige	ria	per	cwt.	1	0

" elsewhere … On and after 15th May, 1908, the duties on spirits and firearms

On and after 15th May, 1908, the duties on spirits and firearms were made similar to those in force in Southern Nigeria.

The Customs duties accruing on all sea-borne goods entering the Protectorate of Northern Nigeria from Southern Nigeria are collected at the coast ports of entry.

All goods (except salt) on which duty has been paid at a British port in Southern Nigeria may be imported into Northern Nigeria free of duty. In the case of salt, an extra duty of 1s. per cwt. is levied on importations from S. Nigeria. (See Note (a) to Table No. 3 on the previous page.)

Provision is made in the "Forestry Proclamation, 1906," for the imposition of a royally on timber of 5% ad val. at the place of export.

of export.

YEARS.		ER OF ICES.	C((i.e.,	ORBESPONDENCE RECEIVED AND	DEALT WIT	H ED).	Post Office and Telegraphs,			
J BARD,	Post Office.	Tele- graph.	Letters and Cards.	Newspapers, Book Packets, and Circulars.	Parcels.	Telegrams.	Revenue.	Expenditure.		
1906 1907 1908	27 33 37 {	21 28 Not stated	256,000 290,000 } 331,350	78,500 79,570 97,330	14,180 18,960 21,700	121,264 122,210 135,380	£ 5,843 6,178 8,597	£ 12,118 13,846 14,191		

(a) For the 12 months ended 31st March of the year following that stated.

No. 10.—AMOUNT of MONEY ORDER TRANSACTIONS in each of the Years 1906, 1907, and 1908 (so far as can be stated).

				AMOUNT OF MONEY ORDERS.													
			Iss	UED IN THE	PROTECTORAT	E,	PA	AID IN THE	Protectorate	•							
Y	EAR	.		Paya	ble in		Issued in										
			United Kingdom.	Northern Nigeria.	Other British Possessions.	TOTAL.	United Kingdom.	Northern Nigeria.	Other British Possessions.	TOTAL.							
			£	£	£	£	£	£	£	£							
1906	•••	•••	12,758	1,829	10,422	25,009	379	-	499	878							
1907 1908	•••	•••	}		Informatio	on not avai	able. (a)		 								
			<u> </u>														

(a) It is stated in the Northern Nigeria Report for 1908-9 that "the total value of Money Orders showed an increase in 1908-9 of 1,241l. over the previous year. The value of Orders forwarded to Southern Nigeria decreased from 4,348l in 1907 to 832l. in 1908."

No. 11.—Telegraphs.—There were 2,200, 2,007, and 2,321 miles of telegraph lines open in the Protectorate at the end of 1906, 1907, and 1908, respectively.

No. 12.—RAILWAY STATISTICS for each of the Years 1906, 1907, and 1908.

		Years			LENGTH OF LINE OPEN FOR TRAFFIC.	Receipts.	Working Expenditure
					Miles.	, £	£
1906	•••	•••	•••	•••	 22	1,141	1,697
1907	•••	•••	•••	•••	 22	1,132	1,887
1908	•••	•••	•••	•••	 22	892	1,989

Note.—The above particulars relate to the Barijuko-Zungeru tramway (or light railway) of 2 ft. 6 in. gauge. Barijuko is the furthest navigable point of the River Kaduna to Zungeru.

A railway, of 3 ft. 6 in. gauge, is under construction from Baro, on the Niger River, via Zaria, to Kano—a distance of 400 miles. The Lagos Northern Extension Railway, via Ilorin, Jebba and Zungeru, will join this line at Minna, on the Baro-Kano Railway.

The extension of the Lagos Railway into Ilorin (Northern Nigeria) was officially opened on 27th August, 1908,

AGRICULTURE.—It is stated in the Report for 1908-9 that the British Cotton Growing Association have about 50 acres at Lokoja under cultivation for experimental purposes.

During the years 1906 to 1908 about 1,000 tons of cotton seed were handled

by that Association, who freely distributed selected lots to native growers, with a view to the improvement of native cotton.

Rubber is also grown in the Protectorate, but particulars of production are not available.

SOUTHERN NIGERIA.

[The designation of the Colony of Lagos was changed to "Southern Nigeria" by Letters Patent, dated February 28th, 1906—the provisions of which came into force on May 1st, 1906. From the latter date the Colony and Protectorate of Southern Nigeria were placed under the same administration and divided into three Provinces (viz., the Western Province which was formerly the old Colony of Lagos, and the Central and Eastern Provinces which embrace the boundaries of the Protectorate of Southern Nigeria).

No. I .- ESTIMATED AREA, and POPULATION of EACH SEX according to the CENSUS taken in each of the Years 1891 and 1901, and as estimated on 31st December, 1908.

ESTIMATED	Promise	YEARS.		Population.	
AREA.	Provinces.	Males.		Females.	TOTAL.
Sq. Miles. 77,260!(c)	Western	1891 (Census) 1901 ,, (a) 1908 (estimated) (b)	41,800 21,176 539	43,807 20,671 52	85,607 41,847 591
	Central and Eastern.	1901 (Census) (b) 1908 (estimated) (b)	258 614	32 77	290 691

Note.—The figures for area represent the total area of the Colony and Protectorate of Southern Nigeria according to the most recent computation. The total population for the whole Territory of Southern Nigeria was estimated to be about 6,500,000 persons at the end of 1908.

(a) Population of Lagos Island and Harbour and Ebute Metta only. A census of the several districts of the Colony was not taken in 1901 as this, it is stated in the Lagos Report on the Blue Book for 1902, "would have entailed a large expenditure of money." The population of the Western Province at the Census of 1901 was estimated at 1,388,847 persons.

(b) The white population only.

(c) It is stated in the S. Nigeria report for 1908 that of this area of 77,260 square miles, 10,906 square miles remained unexplored.

unexplored.

No. 2.-Number of Births, Deaths, and Marriages Registered in the Town and Island of LAGOS and in EBUTE METTA in each of the Years 1906, 1907, and 1908.

	·	Y	EARS.		Віктна,	DEATHS.	Marriages.			
	1906			•••		Cannot be stated.				
•	1907				 2,486	2,230	54			
	1908	•••		•••		Cannot be stated (a)				

(a) There were 18 deaths amongst the European population in S. Nigeria in 1908.

No. 3.-Number of Government and State-Aided Schools, and of Scholars of each Sex on the ROLLS and in AVERAGE ATTENDANCE, and REVENUE and EXPENDITURE in each of the Years 1906, 1907, and 1908.

	Years.		Number of		ER OF SC		Number of Scholars		Revenue	i.	EXPEN-	
			110.	SCHOOLS.	Males	Females.	Total.	AVERAGE Community Volunteers		DITURE (a)		
1906				 80	7,386	2,004	9,390	6,446	£ 8,499	£ 4,678	£ 1,646	£ 14,939
1907				 113	10,344	2,527	12.871	8,984	3,274	6,870	4,692	14,685
1908				 129	12,480	2,415	14,895	10,719	3,785	10,014	7,978	21,876

Note—In addition to the above there are a large number of mission and private schools which have not sought financial aid from the Government. Complete particulars are not available.

(a) The figures are only approximate as there were no financial returns for some of the assisted private schools.

NUMBER OF PERSONS A	APPREHENDED	or Summone	р			$\dots \left\{ \begin{matrix} 1906 \\ 1907 \\ 1908 \end{matrix} \right.$	5,740 b,307 7,631		
· ·		ŧ	Number o	F PERSONS C	ONVICTED.		NUMBER OF		
· :	YEARS.	For Cattle Stealing and Arson.	For other Offences against Property.	For Offences against the Person.	For other Offences.	TOTAL.	PERSONS ACQUITTED OR DIS- CHARGED.		
In Inferior Courts	1906 1907 1908 1906 1907 1908	54 69 84 (a) 4 (a) 6	996 1,114 1,321 52 58 72	549 645 711 129 139 164	2,687 2,736 3,340 20 35 18	4,286 4,564 5,456 205 238 254	1,090 1,323 1,705 185 (b) 153 (b) 230		

⁽a) Number of persons convicted for arson only.

No. 5.—Total Gross Amount of Public Revenue and Expenditure in the Years ended 31st December, 1906, 1907, and 1908.

	1906.	1907.	1908.
 	£ 1,064,417 1,056,290	£ 1,459,553 1,217,337	£ 1,387,975 - 1,357,763

⁽a) Exclusive of loans raised.

No. 6.—Gross Amount of the Various Branches of Public Revenue and Expenditure during the Year ended 31st December, 1908.

1:1	Branch	ES OI	REV	ENUE.	i		GROSS AMOUNT.	BRANCHES OF EXPENDI	TURE.			Gross Moun'
			_				· £					-£
Customs—I	mnort T	ntice					1,014,583	Governor's Office				9.19
	ees		•••				4,033	Political and Administrative				71.8
Harbour and						•••	1,947	Colonial Secretary's Office	•••			12.80
Warehouse	Donto	inale	Aina .	Dates	•••		3,285	Audit Department				6.3
Warenouse	Comes,	11101 u	uing .	remo.	•••	•••	0,200	Preasury and Customs Departmen			•••	39,8
leum and	Gunpov	vaer :	storag	e.				Ireasury and Oustons Departmen	78		•••	12.8
Licences :							0.001	Judicial, Legal and Registration			•••	
Liquor	•••	•••	•••	•••	•••	•••	8,664	Prisons Department			•••	29,2
Other	•••	•••	•••	•••	•••	•••	3,128	Police Department	•••		•••	37,9
Stamp Duti	98	•••	•••	•••	•••	•••	927	Volunteer Force	•••		• • •	1,7
Fines :								West African Frontier Force (S. 1	(. R.)	•••	•••	98,6
Court		•••	•••	•••	•••	•••	3,605	Education Department	•••	•••	•••	20,3
Other		•••		•••	•••		1,666	Government Chemists' Laboratory			•••	6
Fees of Cou	rt or Of	fice	•••			•••	4,737					59.6
Fees under							9,069	Forestry and Agricultural Depai	tments	3	•••	18,2
Hospital Fe						•••	1,316	Marine Department :				•
Land Sales	(includi	ne R	rvaltie	e)	•••	•••	2,994	Recurrent				118,7
Postal Recei	nta		•••			•••	9,872	Extraordinary			•••	20,4
Telegraph F	tooointa	•••	•••	•••			2,507	Land and Survey Department				11,8
Telephone F	tocointa	•••	•••	•••	•••		337	Compensation for Land Expropris	tion			22,5
Telebuane t	receipts	•••				•••	6,280					2,0
Electric Lig	nt Due	5 - T3		a	n	:	9,001	Mineral Survey Public Works :	•••	•••	•••	2,0
Interest on	Surpiu	s rui	ias un	(I-SHVI	ngs b	HIIK	9,001					18,1
deposits.							01 440	Departmental Expenses	•••		•••	48.6
Interest on	rogu t	unas	:::	. ::: -	::-	•••	21,469	Recurrent	•••		•••	
Refunds fro	m Gove	rnme	nt Yac	nt "Iv	У	•••	396	Extraordinary	•••	•••	•••	199,6
Refunds an	d Contri	ibutio	ns by	Native	Courts	· ···	8,484	Printing and Stationery	•••		•••	14,6
Refund of 1	Paymen	ts ma	de fro	m Sur	plus Fı	ınds	85,876	Post Office	•••	•••	•••	12,1
on Railwa	ıy and c	ther	Servic	es in 19	307, &c			Telegraphs	•••	***	•••	21,2
Sale of Gov	/ernmer	ıt Pr	operty	•••	•••		7,918	" Extraordinary	•••	•••	•••	17,9
Sale of Ice :	and also	Cold	Stora	ge Fee	3	•••	1,141	Railway and Tramway Departmen	ıt (a)	•••	•••	104,3
For	stry pro	duct	в	.	••	•••	564	Transport				62,5
Rent of Go	vernmer	it Pro	perty			,	2,068	Native Affairs	•••	•••		20,3
Railway and	1 Tramy	vav R	eceipt	8	•••		144,699	Rations for Native Staff Labourer	8			7
Transport S	ervice			•••	•••	•••	6.311	Expeditionary Works				3,7
Reimbursen	nents to	Edne	ation	Denart	ment	•••	2,812	Rent			•••	2,1
Profit on ise						•••	2,000	Pensions, Charitable Allowances,	and Gr			13.7
Miscellaneo		•••	***			•••	16,786	Contribution to Northern Nigeria	Protec	torate		70.0
***************************************	MO	•••	•••	•••	•••	•••	.0,.00	Interest on Public Debt				112,9
								Expenses in connection with Fran		ish Evi	ni.	1,6
								bition.	00-1111	741/11 CA		.,0
	•							Miscellaneous				12,8
		•	LOLYF		•••		1,387,975	Total			1	,357,7
											-	790,8

⁽a) Including incidental expenses (1,1831.) on Carter and Denton Bridges.

⁽b) Inclusive of two persons found to be insane.

⁽b) Exclusive of expenditure from loans.

No. 7.—Total Amount of Public Debt outstanding on 31st December, 1906, 1907, and 1908 with the Rates of Interest payable thereon.

AMOUNT	OF PUBLIC DEBT OUTS	TANDING.
1906.	1907.	1908.
£	£	£
2,000,000	2,000,000	2,000,000
	_	3,000,000
2,000,000	2,000,000	5,000,000
	1906. £ 2,000,000	£ £ 2,000,000 2,000,000 — —

⁽a) Convertible into 31 per cent. Inscribed Stock.

No. 8.—Number and Tonnage of British and Foreign Vessels Entered and Cleared in each of the Years 1906, 1907, and 1908.

					ENTI	ERED.					OLEA	RED.	RED.					
	YE	ARS,	Brit	British.		Foreign.		TOTAL.		rish.	For	EIGN.	TOTAL.					
١.			Vessels.	Tons.	Vessels.	Tons.	Vessels.	Tons.	Vessels.	Tons.	Vessels.	Tons.	Vessels.	Tons.				
1906 1907 1908	•••	•••	 301 310 302	506,206 506,107 492,172	166	209,938 206,477 250,695	476	716,144 712,584 742,867	299	445,265 486,089 487,711	160	213,762 197,634 249,464	445 459 480	659,027 683,723 787,175				

Note.—The above figures are exclusive of the number and tonnage of vessels trading between the various Provinces of Southern Nigeria.

No. 9.—Number and Tonnage of Sailing and Steam Vessels of Each Nation Entered and Cleared during the Year 1908.

					ENTE	RED.			OLEARED.							
NATIO OF VE			SAIL	ING.	NG. STEAU.		Tor	AL.	Sati	ING.	STEAM.		Тотаь.			
			Vessels,	Tons.	Vessels.	Tons.	Vessels.	Tons.	Vessels.	Tons.	Vessols,	Tons.	Vessels.	Tons.		
British			2	666	300	491,506	302	492,172	2	666	290	487,045	292	487,711		
German	•••	•••	_	_	182	250,481	182	250,481	_	-	181	249,250	181	249,250		
Dutch		•••	_	-	4	73	4	73	-	-	4	78	4	78		
French			_		1	5	1	5	-	-	1	5	1	. 2		
Spanish	•••	•••	_		2	136	2	136	_	-	2	136	2	136		
TOTAL			2	666	489	742,201	491	742,867	2	666	478	736,509	480	787,175		

Note .- See the Note to the preceding Table.

No. 10.—Number and Tonnage of British and Foreign Vessels Entered and Cleared from and to each Country, with Cargoes and in Ballast, during the Year 1908.

0		With (DARGOES.			In Ba	LLAST.		With C	ARGOES	AND IN B.	ALLAST.
COUNTRIES FROM AND TO WHICH ENTERED OR CLEARED.	Bri	rish.	For	EIGN.	Brit	nsu.	For	eign.	Bar	rish.	Fori	EIGN,
Onimical.	Vessels.	Tons.	Vessels.	Tous.	Vessels.	Tons.	Vessels.	Tons.	Vessels.	Tons.	Vessels.	Tons.
						ENTE	RED.		··			
United Kingdom	154	318,129	7	3,485	3	339	1	47	157	318,468	s	3,532
British Possessious: Gold Coast Cape of Good Hope	_ ⁷	5,496 —	1 1	3,486 1,456	_ 2	1,946 —	=	=	_ 9	7,442	1 1	3,486 1,456
Foreign Countries: Germany Cameroous Other German	40 35	66,850 75,817	41 26	76,699 67,101	=	=	- ₇	 1,496	40 35	66,850 75,817	41 33	76,699 68,597
West African }	2	731	10	33,739	2	2,340	õ	5,585	4	3,071	15	39,324
Porto Novo "Other French	49	9,038	69	11,824	-	-	1	5	49	9,038	70	11,829
West African Ports	4	6,022	11	27,058	-	_	_		4	6,022	11	27,058
Portuguese West	- 2	 4,798	4	10,972	-		- .		-	·	4	10,972
Congo United States	2	666	_ 3	7,606 —	=	_	- 1 -		$-\frac{2}{2}$	4,798 	3 -	7,606 —
Totals of British) and of Foreign (295	487,547	174	243,494	7	4,625	15	7,201	302	492,172	189	250,695
TOTAL (Vessels			469				22				491	
(Tons		731	,041			, 11	1,826			742	2,867	
·						CLEA	RED.					
United Kingdom	113	254,809	_	_	-	_	-		113	254,809		_
British Possessions: Siorra Leono Gold Coast Barbados Trinidad British Guiana		354 1,471 — —		2,865 — —	2 2 2 2 1 4	5,468 3,792 666 2,246 8,328	=		3 7 2 1 4	5,822 5,263 666 2,246 8,328	- 2 	2,865 — —
Foreign Countries: Germany Cameroons Lomé Holland	55 29 4	89,682 61,122 1,537	168 18 9	155,830 42,461 19,076	- 1 2		1 - 7	1,451 1,287	55 30 6	89,682 62,735 4,056	69 25 9	157,281 43,748 19,076
Porto Novo Other French	39	7,179		9,890	- 8	1,641	1 9	47 1,766	47	8,820	68	47 11,656
West African Ports	2	2,648	5	12,126	8	14,950	4	31	10	17,598	9	12,157
Canary Islands Fernando Po	2 10	1,335 20,768	_ 3	2,498 —	=	=	- 2	136	2 10	1,335 20,768	3 2	2,498 136
Argentine Republic United States	_	-	_	_	1	2,795 2,788	_	_	1	2,795 2,788		-
TOTALS OF BRITISH) AND OF FOREIGN	260	440,905	164	244,746	32	46,806	24	4,718		487,711	188	249,464
Vessels	<u> </u>		124				56	ر	480			
TOTAL Tons		68	5,651			ō	51,524			787	7,175	

Note. -- See the Note to Table No. 8 on previous page.

No. 11.—NUMBER and TONNAGE of VESSELS ENTERED and CLEARED, at EACH PORT, with CARGOES and in BALLAST, during the Year 1908.

•			Entered.						CLEARED.					
Ports.		WITH (CARGOES.	In Ba	LLAST.	То	TAL.	With (CARGOES.	In Ba	LLAST.	То	TAL.	
:		Vessels.	Tons.	Vessels.	Tons.	Vessels.	Tons.	Vessols.	Tons.	Vessels.	Tons.	Vessels.	Tons.	
Lagos	•••	419	657,251	12	6,214	431	663,465	397	657,245	26	6,552	423	663,797	
Forcados	•••	231	442,081	7	3,507	238	445,591	209	411.321	20	30,378	229	441,699	
Akarsa		· 14	24,239	-		14	24,230	13	22,638	1	1,592	14	24,230	
Brass		38	69,398		_	38	69,898	38	69,898	-	_	38	69,898	
Bonny		151	314,849	-	_	151	314,849	150	313.502	1	1,648	153	315,150	
Opobo		63	117,163	4	6,996	67	124,159	65	120,569	1	1,613	66	122,182	
Calabar		137	262,671	3	3,542	140	266,213	128	249,105	13	21,079	141	270,184	
lkang		12	17,391	_	-	12	17,391	12	17,391	-		12	17,391	
TOTAL		1,065	1,905,537	26	20,259	1,091	1,925,796	1,012	1,861,669	62	62,862	1,074	1,924,531	

Note.—The number and tonnage of vessels entering and clearing in the Foreign Trade at more than one Port in the Colony and Protectorate of Southern Nigeria are included in the figures given in the Table for each of such Ports.

No. 12.—Total Value of the Imports and Exports of Merchandise, and of Bullion and Specie, in each of the Years 1906, 1907, and 1908.

					Imports.			Exports.	
	YEAR	.s.		Merchandise.	Bullion and Specie.	TOTAL.	Merchandise.	Bullion and Specie.	TOTAL.
1906				£ 2,847,818	£ 300,951	£ 3,148,269	£ 2,950,392	£ 201,026	£ 3,151,418
1907	•••	•••	•••	3,839,341	599,566	4,438,907	3,863,332	339,372	4,202,704
1908	•••	•••	•••	4,046,572	238,258	4,284,830	3,335,911	73,377	3,409,288

Note—Exclusive of trade between the various Provinces of S. Nigeria, and also of Transit Trade. The particulars for the transit trade were as follows:

·							Tr	ANSIT TRA	DR,			
		_		м	ERCHANDIS	E,	Buli	ION AND SI	PECIE.		TOTAL.	***************************************
				1906.	1907.	1908.	1906.	1907.	1908.	1906.	1907.	1908.
				 £	£	2	£	3	£	£	a	£
Imports				 36,193,	62,723	54,433	 	-	_	36,193	52,723	54,433
Exports	••	••	••	 184,062	162,701	161,452	-	-	-	164,062	162,701	161,452
				 <u> </u>		<u> </u>))	<u> </u>	}	1)		ļ

419

_		_		Exports.	
COUNTRIES,		Imports.	Produce of S. Nigeria.	Produce of other Countries.	TOTAL.
United Kingdom	 .	£ 3,285,508	£ 1,622,856	£ 155,303	£ 1,778,159
British Possessions: Sierra Leone	•••	40,913	623	42,872	43,495
Gold Coast	•••	126,553	4,586	27,679	32,265
Gambia	•••	2	_	_	
TOTAL BRITISH POSSESSIONS	•••	167,468	5,209	70,551	75,760
TOTAL BRITISH EMPIRE	•••	3,452,976	1,628,065	225,854	1,853,919
Foreign Countries:		450,510	1,281,763	52,460	1,334,223
German Possessions		864	434	2,856	3,290
Holland	•••	304,468	133,612	10	133,622
France		_	50,519	6,253	56,772
Spanish Possessions		58,437	352	524	876
Other Foreign Countries (a)		17,575	7,389	19,197	26,586
TOTAL FOREIGN COUNTRIES		831,854	1,474,069	81,300	1,555,869
Тотац	•••	4,284,830	3,102,134	307,154	3,409,288

⁽a) Further details cannot be given.

No. 14.—QUANTITIES and VALUE of PRINCIPAL ARTICLES (including Bullion and Specie) Imported from various Countries during the Year 1908.

ARTICLES, AND COUNTRIES WHENCE IMPORTED.	Quantities.	Value.	ARTICLES, AND COUNTRIES WHENCE IMPORTED.	Quantities.	Value.
Aerated Waters: United Kingdom Germany Other Foreign Countries		£ 6,243 3,631 919	Arms and Ammunition —cont. Pistols and Revolvers: United Kingdom Foreign Countries	=	£ 1,197 58
Ale, Porter and Cider :			Total	-	1,250
United Kingdom Germany Other Foreign Countries Total		5,451 5,596 268 11,315	Gunpowder: United Kingdom Germany	Lbs. 953,932 284,604	15,521 4,698
			Other Foreign Countries	189	5
Apparel, wearing: United Kingdom British Possessions Germany Holland Other Foreign Countries	=======================================	62,539 662 9,395 2,782 954	Total Other Kinds: United Kingdom Foreign Countries	1,238,725	20,224 11,056 265
Total		76,332	Total		11,321
Uniforms and Accoutrements: United Kingdom Germany	-	15,598 6	Bags and Sacks: United Kingdom Sierra Leone Germany Other Foreign Countries	111	30,269 26 8,335 13
Total	_	15,604	Total		38,643
Arms and Ammunition: Guns: United Kingdom Gold Coast Holland Other Foreign Countries Total	_ _ _	8,118 194 1,727 357	Beads: United Kingdom British Possessions Gormany Other Foreign Countries	-	7,295 89 81,591 1,736
Total		10,336	· Total		10,001

Q 2

No. 14.—QUANTITIES and VALUE of PRINCIPAL ARTICLES (including BULLION and SPECIE) IMPORTED from VARIOUS COUNTRIES during the Year 1908—continued.

ARTICLES, AND COUNTRIES WHENCE IMPORTED.	Quantities.	Value.	ARTICLES, AND COUNTRIES WHENCE IMPORTED.	Quantities.	Value.
Beef and Pork :		£	Cordage and Twine :		£
United Kingdom Sierra Leone	_	19,286 4	United Kingdom British Possessions		14,824 11
Foreign Countries	_	470	Germany		2,359
(Date)		10.700	Other Foreign Countries	-	263
Total		19,760	Total		17,457
Bicycles: United Kingdom	No. 1,616	9,989	Cotton Manufactures :		
Gold Coast	1	354	United Kingdom	-	936,669
Foreign Countries	59	354	Gold Coast Sierra Leone	_	131 2,664
Total	1,676	10,345	Germany	-	29,959
			Holland Spanish Possessions	_	10,450 3,117
34			Other Foreign Countries	_	420
Boats and Canoes (see also "Steam Launches"):			Total		002 110
United Kingdom	_	18,998	Total		983,410
Gold Coast	-	91	Earthenware:		19 644
Germany Other Foreign Countries	=	1,932 31	United Kingdom British Possessions	=	13,644 59
			Germany	-	1,928
Total	- 1	21,052	Holland Other Foreign Countries	_	1,812 65
[ļ		
Books, Printed: United Kingdom		5,823	Total		(a) 17,608
Sierra Leone	_	1	United Kingdom		14,783
Foreign Countries		605	Gold Coast	-	2
Total		6,429	Foreign Countries		630
			Total		15,415
Bread and Biscuits:			Furniture:		10.00=
United Kingdom Foreign Countries	-	16,679	United Kingdom British Possessions	_	12,087 36
١		207	Germany		5,864
Total	_	16,886	Other Foreign Countries		363
Building and Roofing			Total		18,350
Materials: United Kingdom		214,132	Glassware: United Kingdom		2 784
British Possessions		22	British Possessions	_	25
Germany Holland		9,797 3,685	Germany	-	1,151
Spanish Possessions	_	3,707	Holland Other Foreign Countries	=	1,926 6
Other Foreign Countries	-	474			
Total		281,817	Total Grain :		5,892
			Rice :	Cwts.	
Canvas and Tarpaulins:			United Kingdom Siorra Leone	122,147 456	58,692 110
United Kingdom	_	7,608	Germany	13,226	6,375
Sierra Leone Foreign Countries	_	1 257	Other Foreign Countries	126	64
 Mada 1			Total	185,955	65,241
Total		7,866	Gunpowder (see under		
Ohemicals and Drugs:			"Arms," &c.)		
United Kingdom		19,006	Haberdashery:		
British Possessions Foreign Countries	_	12	United Kingdom	- 1	14,767
roreign Countries		1,870	British Possessions Germany		645 2,138
Total	-	20,388	Other Foreign Countries		760
O1 -			Total		18,810
Coai : United Kingdom	Tons. 36,993	42,822	Hardmore and Caller		
Germany	10,159	9,288	Hardware and Cutlery : United Kingdom		129,892
Other Foreign Countries	240	319	British Possessions	-	179
Total	47,392	52,429	Germany Holland	_	44,481 8,944
	,		Other Foreign Countries	_	524
Coopers' Stores :			Total		184,020
United Kingdom		99,780			
British Possessions Germany	=	288 10,214	Kola Nuts:	1.bs.	44.000
Holland	_	22,625	Sierra Leone	4,394,288 -82,356	64,862 547
Other Foreign Countries		1,547	Foreign Countries	98,374	1,929
Total		184,449	Total	4,525,018	66,838
	1		11	-,,	1,

(a) Sio in original.

No. 14.—QUANTITIES and VALUE of PRINCIPAL ARTICLES (including Bullion and Specie) Imported from various Countries during the Year 1908—continued.

ARTIOLES, AND COUNTRIES WHENCE EMPORTED.	Quantities.	Value.	ARTICLES, AND COUNTRIES WHENCE IMPORTED.	Quantities.	Value.
Leather Goods: United Kingdom Sierra Leone Germany Other Foreign Countries	<u>-</u>	£ 7,930 30 750 87	Silk Manufactures: United Kingdom Sierra Leone Germany	=	£ 35,273 234 6,670 355
Total		8,797	Other Foreign Countries Tetal		42,532
Machinery: United Kingdom		42,206	Soap: United Kingdom Foreign Countries	-	29,536 325
British Possessions Germany Other Foreign Countries	_	3,895 225	Total		29,861
Total		45,835	Spirits: Brandy: United Kingdom	Gallons, 1 579	1,585
Matches: United Kingdom	<i>Gross.</i> 93,893 1	4,093	Foreign Countries Total	1,963	$\frac{193}{1,778}$
Gold Coast Germany Holland Other Foreign Countries	114,386 67,865 64	5,604 2,099 23	Gin and Genera: United Kingdom	Gallons, 22,473	5,976
Total	276,209	11,819	Gold Coust Germany Holland	634,869 1,748,125	71,581 176,435
Oil, Kerosine and Lamp: United Kingdom Germany Spanish Possessions	Gallons, 70,203 428,422 904,325	2,344 16,509	Total	2,404,969	253,993
Other Foreign Countries Total	1,607,412	58,878 58,878	Liqueurs: United Kingdom Germany Other Foreign Countries	Gallons, 563 608 716	497 190 90
Perfumery:		2 000000000000000	Tetal	1,887	777
United Kingdom British Possessions Germany Other Foreign Countries	=	1,866 4 8,324	Rum: United Kingdom	Gallons, 115,427	8,044
Other Foreign Countries Total		6,493	Gormany Holland Other Foreign Countries	436,257 162,002 8,743	29,722 11,209 503
Provisions:			Total	722,429	49,478
United Kingdom British Possessions Foreign Countries		4,896 42 919	Whiskey: United Kingdom Foreign Countries	Gallons. 38,327 506	17,577 134
Total	— —	5,857	Total	38,833	17,711
Native: British Possessions Foreign Countries	=	685 14	Unonumerated: United Kingdom British Possessions	Gallons. 1,418 ————————————————————————————————————	1,189 1 6,481
Total	-	699	Germany Holland Other Foreign Countries	1,639 14	1,156 13
Other kinds: United Kingdom British Possessions		89,534 42	Total	65,585	8,840
Germany Holland Other Foreign Countries	=	7,201 1,406 527	#tationery: United Kingdom British Possessions Foreign Countries	=	19,632 63 806
Total		99,710	Total		20,501
Railway Materials: United Kingdom Germany Holland	=	285,339 7,303 1,280	Steam Launches (See also 'Boats and Canoes'):	No.	27,279
Total	_	293,922	United Kingdom		21,318
Salt: United Kingdom Germany	Ciote, 513,995 15,200	36,623 1,311	Sugar of all kinds: United Kingdom Germany Other Foreign Countries	Civits. 7,388 6,326 587	7,567 4,406 487
Total	529,195	87,984	Total	14,296	12,460

0 3

No. 14.—QUANTITIES and VALUE of PRINCIPAL ARTICLES (including Bullion and Specie) Imported from various Countries during the Year 1908—continued.

ARTICLES, AND COUNTRIES WHENCE IMPORTED.	Quantities.	Value.	Articles, and Countries whence Imported.	Quantities.	Value.
Tea: United Kingdom Sierra Leone Foreign Countries Total	Lbs. 32,329 3 378	£ 2,074 1 21 2,096	Umbrellas: United Kingdom British Possessions Germany Other Foreign Countries	·	£. 17,342 17 3,631 633
Telegraph and Telephone Materials: United Kingdom Holland		21,171 360 ———————————————————————————————————	Vehicles: United Kingdom Gold Coast Foreign Countries Total	- 	21,623 17,532 94 195
Tobacco: Unmanufactured: United Kingdom Sierra Leone Germany Other Foreign Countries	J,bs. 4,256,865 11,010 295,263 217 4,563,355	130,720 351 9,180 13	Wearing Apparel (Sec 'Apparel'). Wines: United Kingdom Sierra Leone Germany Other Foreign Countries	Gallons. 23,543 30 11,142 8,332 43,047	9,557 2 2,210 1,372 13,141
Cigars and Cigarettes: United Kingdom Germany Holland Other Foreign Countries Total	 	10,864 1,705 1,735 98	Woollen Goods: United Kingdom British Possessions Germany Other Foreign Countries Total		20,634 223 4,290 904 26,051
Other manufactured: United Kingdom Foreign Countries Total	Lbs. 8,746 548 9,294	1,352 20 1,372	Bullion and Specie: Specie: United Kingdom Sierra Leone Gold Coast German Possessions Spanish , Other Foreign Countries		143,058 32,200 56,800 250 4,450 2,000
Tobacco Pipes: United Kingdom Seria Leone Holland Other Foreign Countries Total	### Doz. 293,470 12 312,966 23,244 629,692	4,040 1 2,024 306 6,371	Total Total Value of all Articles Imported (including Bullion and Apecie)	£1,28	238,258

No. 15.—QUANTITIES and VALUE of PRINCIPAL ARTICLES of DOMESTIC PRODUCE EXPORTED to VARIOUS COUNTRIES during the Year 1908.

ARTICLES, AND COUNTRIES TO WHICH EXPORTED.	Quantities.	Value.	ARTICLES, AND COUNTRIES TO WHICH EXPORTED.	Quantities.	Value.
Benniseed : United Kingdom Germany	7,700	£ 2,402 22	Coffee: United Kingdom	Lbs. 37,479	£ 729
Total	703,606	2,424	Cotton, Raw (Lint): (a) United Kingdom	Lbs. 2,294,356	53,317
Cocoa: United Kingdom Germany	996,962	33,356, 17,231	Cotton Seed: United Kingdom Gold Coast	Lbs. 5,588,779 3,200	6,056 3
Total	3,060,609	50,587	Total	5,591,979	6,059

⁽a) The S. Nigerian Government states that the above exports of raw cotton include 110,452 lbs. (valued at 2,5151.) produced in Northern Nigeria, and exported via Forcados.

	. 1				
ARTICLES, AND COUNTRIES TO WHICH EXPORTED.	Quantities.	Value	ARTICLES, AND COUNTRIES TO WHICH EXPORTED.	Quantities.	Value.
Cotton Manufactures (Native): United Kingdom British Possessions	=	£ 145 593 694	Palm Kernels: United Kingdom Germany Holland	Tons. 21,590 106,186 8,782	£ -230,744 1,092,860 100,991
Foreign Countries			Total	136,558	1,124,595
Total		1,432			
Fibre: United Kingdom Germany		5,629 9	Palm Kernel Shells: United Kingdom	Tons. 782	2,093
Total		5,638			
Grain: Corn (Maize): United Kingdom British Possessions Germany Other Foreign Countries	Tons. 10,426 17 5,066 20	35,276 44 16,315 61	Palm Oil: United Kingdom Germany France Other Foreign Countries Total	Gallons. 15,279,867 2,228,937 819,336 756	974,406 129,956 50,519 52 1,154,933
Total	15,529	51,696			!
Ground Nuts: United Kingdom Sierra Leone	Cwt*. 31,843	14,280 1	Potash: British Possessions Foreign Countries		1,741
Foreign Countries	1,228	590	Total		1,803
Total	33,072	14,871		***************************************	
Gum Arabic: United Kingdom	<i>Lbs.</i> 1,104,809	9,089	Rubber, Raw: United Kingdom Germany	1,149,630 72,573 1,222,203	93,445 5,085 98,530
Hides and Skins: United Kingdom British Possessions Germany Other Foreign Countries	= = = = = = = = = = = = = = = = = = = =	7,165 47 1,943 42	Shea Butter: (a) United Kingdom Sierra Leone Gold Coast Foreign Countries	Tons. 188 3 115	2,857 60 2,402 318
		***	Total	320	5,637
Ivory: United Kingdom Germany	Zhs. 7,742 782	2,578 212 2,790	Shea Nuts:	Tons. 342	2,987
Total	8,524	2,790	Germany	3,625	32,621 ·
Kola Nuts: United Kingdom	Tons.	278	Total	3,968	35,612
Sierra Leone Foreign Countries Total	3 46 55	1,545	Tin: (b) Orc: United Kingdom	Tons. 1,163,310	78,195
Lumber: Mahogany: United Kingdom Germany		60,601 16,567	Block : United Kingdom	Tons. 38,970	2,604
Total		77,168	TOTAL VALUE OF ALL ARTICLES OF DOMESTIC PRODUCE EXPORTED.	£3,10	2,134

 ⁽a) A fatty substance obtained from the seed of the Bassia Parkii.
 (b) The S. Nigerian Government states that the above exports of tin represent the produce of Northern Nigeria exported via Forcados. No tin is produced in Southern Nigeria.

0.4

No. 16.—RATES and AMOUNT of CUSTOMS DUTIES LEVIED on PRINCIPAL DUTIABLE ARTICLES IMPORTED during the Year 1908.

PRINCI	PAL I	AITUC	вгк Уі	4TIOL	ES.		RATES OF DUTY LEVIED DURING THE YEAR 1908.	Amount Received
 	Tren	onn D	UTIES.				s. d.	£
Beads	•••	D	OTIES.		•••	ad val.	*. d. 10%	4,066
Beer and Malt Liqu In Bottles					21024	Doz. Qts.	0 9)
T	•••	•••	•••	•••		per Gall.	0 41	} 1,580
In Casks Chemicals and Drug	***	•••	•••	•••	•••	ad val.	10%	1.597
Cordage and Twine		•••	•••	•••				696
Cotton Goods (a)	•••	•••	•••	•••	•••	,,	10%	98.148
Carthenware		•••	•••	•••	•••	"	รักช์ใ	1.719
urniture	•••	•••	•••	•••	•••	,,	10%	1,473
Suns and Pistols	•••	•••	•••	•••	•••	 Each	5s. to 23rd January, 1908, then 10s.	7,067
	•••	•••	•••	•••	•••	ner Lb.	0 6	30,219
dunpowder Haberdashery	•••	•••	•••	•••	•••	ad ral.		1,805
Hardware and Cutl			Waa	himou		un cui.	(b) 10%	9,561
			_		y) ver	100 Lbs.	2s. to 23rd July, 1908, then 4s.	6,334
	•••	•••	•••	•••		per Lb.	0 1	2,477
	•••	•••	•••	•••	•••	ad val.	10%	1.182
	11 7	:1-	•••	•••	•••	per Gall.	0 2	12,939
Oil, Kerosene and a Perfumery	II IAM	b ons	•••	•••	•••	per Gau. ad val.		649
	.1. 0.1		•••	• ••••	•••	ver Cwt.	10%	26,531
Salt (other than tal		····	•••	•••	•••	per Cwi.		
	•••	•••	•••	•••	•••		10%	4,253
Soap Spirits :	•••	•••	•••	•••	•••	,,	10°/ _o	2,883
Unsweetened	•••			per	r Imp.	Gall. (c)	4 0	} 691,186
Sweetened	•••	•••	•••		per I	mp. Gall.	4 0	021,100
Stationery	•••	•••	•••		• •••	ad val.	10%	754
Umbrellas	•••	•••	•••	•••	•••	,,	10%	2,160
Wearing Apparel	•••	•••	•••	•••	•••	"	10%	7,476
Wines	•••	•••	•••	•••		per Gall.	Sparkling, 3s.: Claret, 1s.: Other, 2s.	3,681
Woollen Goods	•••	•••	•••	•••	•••	ad val.	10%	2,467
l'obacco:							10	1
Unmanufactured		•••	•••			ver Lb.	0 4	78,781
Cigars	•••	•••	•••	•••	•••	ver 50	0 6	598
Cigarettes	•••	•••	•••	•••	•••	,, 100	0 3	2,562
Other manufactu		•••		•••	•••	", Lb.	0 8	310
						-		1
TOTAL AMO	HNT .	or Di	TIES I	RECEI	TVED O	N AT.T. AT	TICLES IMPORTED	1,016,657

No. 17.—Amount Deposited in and Withdrawn from the Post Office Savings Bank in each of the Years 1906, 1907, and 1908, with the Number of Depositors and the Total Amount standing to their Credit at the end of each of those Years.

-				Number of		Amount.	
	YEARS.	. ,	•	DEPOSITORS AT END OF YEAR.	Deposited. (a)	Withdrawn.	Standing to Credit of Depositors at end of Year. (a)
1906	•••	•••		2,414	£ 17,470	£ 14,638	£ 28,016
1907	•••	•••		2,668	16,967	14,170	30,845
1908	•••	•••		8,104	24,023	21,856	33,012

Note.—The Government Savings Bank was transferred to the Post Office in 1903.

(a) Including accrued interest.

No. 18.—Number of Post Offices, and Postal and Telegraph Revenue and Expenditure in each of the Years 1906, 1907, and 1908.

	YEARS.					Number of	Rev	ENUE.	Expenditure,		
		1 6/		•		Post Offices.	Post Office.	Telegraphs.	Post Office.	Telegraphs.	
1906			•••	•••		17	£ 13,616	£ 1,317	₽ 13,484	£ 58,234	
1907	•••	•••		•••		19	15,834	2,083	11,730	16,440	
1908		•••	•••	•••		21	10,066	3,915	12,101	21,389	

⁽a) Including cost of construction.

Note.—There are no Transit or Export Duties levied in Southern Nigeria.

(a) No folded cotton woven goods (except handkerchiefs) are allowed to be imported into the Colony or Protectorate of Southern Nigeria anless folded in folds of not less than 36 inches in length, and each piece being marked with the number of yards and inches (if any) contained therein.

(b) Building materials and surgical, &c., instruments, Free.

(c) Not exceeding the strength of 50% by Trailes' hydrometer, and with an additional duty of 1d. per gallon for every degree or part of a degree in excess of 50% by Trailes' hydrometer.

ion

445

No. 19.—ESTIMATED NUMBER of LETTERS, NEWSPAPERS, PARCELS, &c., DEALT WITH in the COLONY and PROTECTORATE of SOUTHERN NIGERIA in each of the Years 1906, 1907, and 1908.

Delivery.	Years.	Letters.	POST CARDS.	NEWSPAPERS, BOOK PACKETS, SAMPLES, AND CIRCULARS.	PARCELS.	Telegrams.
Internal {	1906 1907 1908	No. 689,754 942,863 1,056,845	No. 8,563 11,179 14,796	No. 117,526 135,653 170,193	No. 9,090 26,590 20,605	No.
External (from and to Places abroad)	1906 1907 1908	569,186 721,821 785,946	57,155 62,445 66,317	259,282 359,129 325,653	26,546 31,460 38,570	separately.
· TOTAL {	1906 1907 1908	1,258,940 1,664,684 1,842,791	65,718 73,624 81,113	376,808 494,782 495,846	35,636 58,050 59,175	152,054 223,276 331,639

No. 20.—Number of Money Order Offices and Amount of Money Orders Issued and Paid in each of the Years 1906, 1907, and 1908.

							Money	ORDERS.					
			Number	Internal.		BETWEEN SOUTHERN NIGERIA AND PLACES ABROAD.							
1.		OF MONEY			ISSUED II	N SOUTHERN	NIGERIA.	PAID IN SOUTHERN NIGER					
			ORDER OFFICES.	Issued.	Paid.	Payable in		Issued in					
						United Kingdom.	British Possessions.	All Countries.	United Kingdom,	British Possessions,	All Countries		
1906			15	£ 12,826	15,546	£ 27,208		£ 41,432	£ 1,910	£ 11,965	£ 13,875		
1907	•		15	15,785	15,661	24,521	10,213	34,734	1,500	9,107	10,607		
1908	•		15	12,051	12,375	, 19,000	6,365	25,365	1,608	6,137	,7,745		

Note.—The following Postal Order transactions took place during 1908 :-

	Postal	ORDERS.	
Sol	i.	Pai	d.
Number.	Value.	Number,	Value.
69,619	47,870	19,180	£ 13,877

No. 21.—LENGTH OF GOVERNMENT TELEGRAPH and TELEPHONE LINES open at the end of each of the Years 1906, 1907, and 1908.

` ,		:	Vz	ARS.		LENGTH OF GOV	ERNMENT LINES.	
	. '			41110		Telegraph.	Telephone.	
,	1906				••••	 Miles, 1,128	Miles. 20	
	1907	•••	•••	•••	•••	 1,848	25	
	1908	•••	•••	···	•;•	 1,864	182	

Note.—Cable lines (56 miles in length in 1908), belonging to the African Direct Telegraph Company, connect the various provinces of Southern Nigeria with places outside the Colony and Protectorate.

No. 22.—STATISTICS of the GOVERNMENT RAILWAY for each of the Years ended 31st December, 1906, 1907, and 1908.

· · · · · · · · · · · · · · · · · · ·	YEARS.	LENGTH OF LINE OPEN AT END OF YEAR.	COST OF CONSTRUCTION.	RECEIPTS.	Working Expenses.	
	1906	Miles, 156	£ 1,230,940	84,663	£ 60,295	
awada to K	*000	188	1,593,349 2,291,482	139,747 146,882	74,435 103,425	. :

(a) Exclusive of cost of construction of tramway works, Carter and Denton Bridges and the new Iddo wharf, amounting to \$216,184 up to the end of 1908.

AGRICULTURE.—Reliable statistics of the acreage and production of various crops are not available.

Cassava, yams, maize, plantains, bananas and ground nuts are stated to be cultivated in large quantities by the natives, and constitute their principal food.

Cotton, maize, cocoa and coffee are cultivated for export.

For quantities and values of principal Colonial products exported, see Table No. 15, pp. 422–423.

LIVE STOCK.—Reliable particulars are not available.

No. 23.—AVERAGE PRICES of VARIOUS ARTICLES for USE or CONSUMPTION during the Year 1908,

					٠.	, ,,,,,			Average Pr	iões in 1908.
		:	A 1	RTIOLES,		····			Western Province.	Central and Eastern Provinces.
Wheaten Flo		•••	•••		•	per L	Barrel o	f 196 Lbs. per Lb.	12; 5s. to 21, 10s. 2d. to 4d.	1l. 15s. to 1l. 17s. 6d. 3d. to 5d.
Horses				•••		• • • • •	•••	Each	5l. to 40l.	71, to 201.
Horned Catt	••• la	•••	•••	•••		•••	•••		11. 10s. to 71. 10s.	2l. 10s. to 10l.
Sheep	•••		•••	•••	!	•••	•••	"	15s. to 4l.	8s. to 11.5s.
Goate	•••	•••	•••	•••	•••	•••	•••	"	10s. to 27. 10s.	10s, to 14s.
~ .	•••	•••	•••	•••	•••	•••	•••	"	10s. to 2l.	9s. to 2l.
35111	•••	•••	•••	•••	•••	•••	1102	large"Tin	6d, to 9d.	64.
Butter, Salte		•••	•••	•••	•••	•••		per Lb.	2s. to 2s. 3d.	2s. to 2s. 3d.
******		•••	•••	•••	•••	•••	•••	- 1	1s. 9d. to 2s.	1s. 6d. to 1s. 9d.
Cheese	•••	•••	•••	•••	•••	•••		"	1s. 3d. to 1s. 6d.	1s, 3d, to 2s, 6d,
Beef		•••	•••		•••	•••	···	ii	9d.:to:1s:	11d, to.1s.
Mutton	•••	•••	•••	***	•••	•••			9d. to 1s.	11d. to 1s.
2	•••	•••	•••	•••	•••	•••	***	"	9d. to 1s.	6d, to 1s, 1d,
D!	•••	•••	•••	•••	•••	••••	. 100.	ver Cwt.	12s, to 18s.	14s. to 18s.
Coffee, roast		•••	• • • •	• • • • • • • • • • • • • • • • • • • •	•••	••••	. 111.	per Lb.	1s. to 1s. 6d.	1s. 6d, to 2s, 3d,
Tea	•••	•••	•••		•••	•••	•••	<i>po.</i> 220,	2s. 6d. to 3s.	2s. to 2s. 6d.
~	•••	•••	•••	••••		•••	•••	"	2d, to 4d.	5d! to 6d.
Salt	•••	•••	•••	•••				of 90 Lbs.	2s. 9d. to 4s.	3s. 6d.
Wine	•••	•••		•••	::;	•		per at.	9d, to 10s, 6d,	2s. 6d; to 10s. 6d.
Brandy	•••	•••	****			•••	•••		6s, to 10s, 6d.	5s, 6d; to 7s, 6d.
Whisky			•••	• •••	•••	•••	•••	por bottle	2s: 6d; to 4s: 6d.	2s. 9d. to 4s. 6d.
n	•••	•••	•••	•••		•••	•••	per qt.	9d. to 1s. 6d.	8d. to 1s.
Tobacco, ma			•••	•••	•••	•••	•••	ver Lb.	4s. to 8s.	5s, to 10s.
Corn or Mai			•••	•••		•••		per bushel	1s. 6d. to 3s. 6d.	2s. 6d. to 12s.
		•••	•••	•••	•••	•••	•••	ner Doz.	2s. to 4s.	1s. to 5s.
	•••	•••	•••	•••		•••	•••	Each	6d. to 3i. 6d.	" 1s. to 2s. 6d.
Turkeys	•••	•••	•••	•••	•••	•••			4s. to 10s. 6d.	Re to 17
Ducks	•••	•••	•••	•••	•••	•••			1s. 6d. to 5s. 6d.''	2s. to 5s.
Pineapples	•••	•••	•••	•••	•••	•••	•••	·ner · Doz.	. 1s. to 2s. 6d.	.1s.6d. to.3s.
Pananas	•••							per Bunch .	, 2d, to 2s.	2d. to 1s.
Plantains		•••	•••	***		•••			6d, to 1s, 6d.	od. to le.
T III III III	•••	•••	•••	•••	***	***	•••	H. I.	Mr. 10 401,000	} · · · · · · · · · · · · · · · · · · ·

i

7. ...1

. 1.

No. 24.—Average Rates of Wages paid for various Descriptions of Labour it each of the Years 1906, 1907 and 1908.

_		r .			AVERAGE RAT	ES OF WAGES.
	ESCRIPTIO:	N OF LA	BOUR.		1906 and 1907.	1908.
:					£	£
] :				ſ	The village farms a	re cultivated on the ic system. No wages.
,				Ì	are paid, but the fa shared.	rm produce is equally
Praedial	•••		•••	{	of land:	employed by owners
: .	•			}	clothed at a	ats are housed, fed and cost of about 3d. per
					day. Labourers are of 6d. per da	paid an average · rate
	•			}	In native houses, dor	nestic servants (males e generally clothed,
Domestics	···.		•••	·}	In foreign houses, o	it no wages are paid. only male servants are are usually housed and
				1	fed, and paid wage downwards.	es from 4l. per month
Trades:					33 to 60	36 to 48
Carpenters an Masons		•••	•••	per Annum	42 , 54	36 ,, 48
Smiths		•••	•••	"	36 , 81	48 , 54
Coopers				"	30 ,, 36	2s. 6d. per day.
Painters				11	18 ,, 48	2x. 3d. to 4x. per day.
Engine Drive			•••	,,	24 ,, 204	42 to 150
Artificers or é	ngine fitte	rs	•••	37	36 ,, 102	36 ,, 102
Moulders	•••		•••	**	48 ,, 60	48 ,, 72
Boilermakers	•••		•••	**	36 , 84	36 ,, 84
Tailors		•••	•••	. ,,	36 ,, 60	36 ,, 60 24 ., 60
Sailmakers Labourers and			• •••	per day	24 ,, 60 9d. ,, 1s.	24 ,, 60 9d. ,, 1s.

Note.—The figures represent the maximum and minimum rates payable in all Provinces of Southern Nigeria,

16189

GOLD COAST.

No. 1.—APPROXIMATE AREA, and POPULATION of each SEX, according to the CENSUS taken in each of the Years 1891 and 1901.

	. ,			Popula	TION.		
Districts.	Approximate Area.	(Census of 1891		Census of 1901.		
		Males.	Females.	TOTAL.	Males.	Females.	TOTAL.
Eastern Wassaw Axim Chama, Sekondi and Dixcove Cape Coast Salt Pond Winnebah Accra Prampram Ada Kwitta Volta River Protected Territories (including Ashanti and the Northern Territories) (a)	Square Miles.	49,977 25,606 17,214 63,502 65,776 42,995 58,636 8,013 23,753 21,192 71,839 226,968	73,706 29,364 17,649 64,371 83,052 47,169 62,976 7,895 33,116 25,038 76,769 277,406	123,683 54,870 34,863 127,873 148,828 90,164 121,612 15,908 56,869 46,230 148,608 504,374	37,379 9,303 17,876 47,704 23,915 29,274 65,805 6,592 22,647 76,992 75,242 247,534	43,224 8,827 16,449 52,578 33,905 33,663 77,336 6,812 23,840 97,232 88,755 343,549	80,603 18,180 34,325 100,282 57,820 62,937 143,141 13,404 46,487 174,224 163,997 : 591,083

Note.—No later reliable information concerning the population of the Colony and Protected Territories is available.

(a) The figures for the "Protected Territories" are partly estimated.

BIRTHS, DEATHS, AND MARRIAGES: Complete particulars of Births and Deaths are not available, but it is stated in the Gold Coast Blue Book for 1908 that there were 229 Marriage Licences issued in the Colony in that year.

No. 2.—NUMBER of GOVERNMENT and STATE-AIDED SCHOOLS, NUMBER of SCHOLARS of each SEX on the ROLLS, and NUMBER in AVERAGE ATTENDANCE in each of the Years 1906, 1907, and 1908.

Davous	Number of	Number of	f Scholars on	THE ROLLS.	Number in
DENOMINATION.	Schools.	Males.	Females.	Total.	AVERAGE ATTENDANCE.
			1906.		
Roman Catholic	14 1 55 58 10 7	1,481 30 4,706 3,327 505 1,678	147 1 667 1,240 159 198	1,628 31 (a).5,873 4,567 664 1,871	1,224 26 (a) 3,530 3,722 571 1,284
			1907.	<u> </u>	
Roman Catholic	14 47 59 10 7 1	1,448 	176 8 630 1,297 268 199 —	1 619 42 5,276 4,660 882 1,860 65	1,218 28 3,525 3,845 696 1,281 56
			1908,	<u> </u>	
African M. E. Zionist Mission Roman Catholic	1 19 44' 60 11 3	107 1,705 4,469 3,472 748 139	6 155 490 1,363 288 32	113 1,860 4,959 4,835 1,036 171 1,923	91 1,421 3,467 8,826 837 100
TOTAL	145	12,324	2,573	14,897	11,018

Note.—In addition to the above schools, there were also 194 private schools open in 1906, 224 in 1907, and 223 in 1908, but complete particulars regarding the number of scholars on the rolls are not given in the original returns.

(a) Exclusive of scholars in one school, for which particulars are not available.

No. 3.—Number of Persons Apprehended or Summoned, Convicted, and Acquitted in each of the Years 1906, 1907, and 1908.

NUMBER OF PERSO	NS A	ррвене	NDED	or Summor	ED	•••	•••	$\dots \begin{cases} 1906\\1907\\1908 \end{cases}$	8,005 8,413 8,312
					Number o	F PERSONS C	ONVICTED.		NUMBER OF
· ·	YEARS		For Slave Dealing.	For Offences against Property.	For Offences against the Person.	For other Offences.	TOTAL.	PERSONS ACQUITTED OR DIS- CHARGED.	
	ſ	1906		19	841	680	4,096	5,636	2,135
In Inferior Courts	{	1907		16	975	743	4,477	6,211	1,980
}	Ų	1908		41	1,018	670	4,443	6,172	1,942
	ſ	1906		_	18	30	69	117	47
In Superior Courts	{	1907		_	28	45	41	114	(a) 77
	Ų	1908	•••	_	39	40	7	86	142

Note.-The above figures are exclusive of persons apprehended and convicted in Ashanti and the Northern Territories, as follows :-

				ASHANTI	ASHANTI AND NORTHERN TERRITORIES.								
	YEAI	96	ľ		Number of Persons.								
	2					Conv	icted.						
				Apprehended.	Inferior	t 8.	Superior Courts.						
1906	••			1,914	1,637		123						
1907	••	••		2,329	1,958		135						
1908	••	••		2,376	2,102		67						
			- 1		!								

(a) Including one person found to be insane.

No. 4.—Total Gross Amount of Public Revenue and Expenditure in each of the Years 1906, 1907, and 1908.

				1906.	1907.	1908.
Revenue (a) Expenditure (b) (a)	 	•••	•••	£ 673,102 602,307	₹ 703,718 602,124	£ 752,142 667,292

(a) Exclusive of Parliamentary Grants-in-aid, on account of extraordinary expenditure in the Northern Territories, amounting to £10,000 in 1906 and £5,000 in 1907. There were no grants made in 1908.
(b) Inclusive of payments into the Sinking Fund for Redemption of Debt.
(c) Exclusive of Loans repaid from Revenue, amounting to £26,599 in 1906, £15,000 in 1907, and £20,000 in 1908.

No. 5.—Gross Amount of the various Branches of the Public Revenue and Expenditure during the Year 1908.

Branches	of Reven	UE.		Gross Amount.	Branches	RE.	Gross Amount,		
•				£					
Warehouse Rents	··· ···	•••	•••	489,986 1,233 69	Governor and Legislative Secretariat Customs Department	•••	••• ••	•	5,910 5,290 38,115
Miscellaneous	d Beer	•••	•••	1,820 2,301 20,984	Audit Office Provincial and District Connative Affairs Department	 mmissio	ners		11,045 2,994 17,990 2,180
Postal Revenue (except Sta Stamp Duties (for Postal		s Reve	 nue	2,815 4,050	Judicial Department West African Frontier For- Constabulary (Northern Te	08	 :B) ,,		9,721 66,014 10,321
Ferry Tolls Fines and Forfeitures	(including	Custo	 oms	19,180 1,448	Police Prisons	•••	••• •• ••• ••	• •••	3,061 24,293 13,470
Seizures) Fees (Court, School, and H	ospital)	•••	•••	2,855 1,123	Ecclesiastical Department Educational Department Mines Department	•••	··· ··		530 12,127 1,486
Carried forward		•••		547,809	Agricultural Department Carried forward		•••		230,463

16189

No. 5.—Gross Amount of the various Branches of the Public Revenue and Expenditure during the Year 1908—continued.

⁽a) The extraordinary expenditure on account of Public Works in Ashanti and the Northern Territories is included under 'Public Works.'

No. 6.—Total Amount of Public Debt Outstanding at the end of each of the Years 1906, 1907, and 1908.

PURPOSES OF LOAMS.		AMOUNT OF PUBLIC DEBT OUTSTANDING AT THE END OF				
•	1906.	1907.	1908.			
Imperial Government: Ashanti Expedition, 1896	£ £	£	£			
West India Regiment (Expenses, 1897-8) Erection of telegraph lines, Northern Territories	561,118	546,118	526,118			
Ashanti War, 1900	' -	34,380	84,380			
TOTAL LOANS DUE TO THE IMPERIAL GOVERNMENT	561,118	580,498	560,498			
From the Crown Agents (pending issue of Loans): (a) Railway and Harbour purposes	598,625	528,467	548,666			
From stock-holders: Railway construction	1,098,000	1,098,000	1,098,000			
TOTAL LOAN ACCOUNT	2,252,748	2,206,965	2,207,164			

⁽a) It is stated in the Gold Coast Blue Book for 1908 that when the loan authorised by Ordinance No. 4 of 1908 (£1,610,000) is raised, these advances will be retired.

No. 7.—Number and Tonnage of British and Foreign Vessels Entered and Cleared in each of the Years 1906, 1907, and 1908.

					ENT	ERED.			OLEARED.								
Ye	YEARS. BRITISH.		Foreign,		Total.		Вигтівн.		Foreign.		Тотан.						
			Vessels.	Tons.	Vessels.	Tons.	Vessels.	Tons.	Vessels.	Tons.	Vessels.	Tons.	Vessels.	Tons.			
1906 .	•••		366	718,467	223	365,766	589	1,079,233	858	698,665	223	365,797	581	1,064,462			
1907 .			891	753,713	245	419,998	636	1,178,711	886	742,243	244	417,487	680	1,159,780			
1908 .			382	770,501	197	350,692	579	1,121,193	372	751,977	194	342,565	, 566 	1,094,542			

No. 8.—Number and Tonnage of Sailing and Steam Vessels of each Nation Entered and Cleared during the Year 1908.

			EN	TERED.			CLEARED.						
NATIONALITY OF VESSELS.	Sailing. St			геам. То		OTAL. SAILING.		STEAM.		TOTAL.			
-	Vessels.	Tons.	Vessels.	Tons.	Vessels.	Tons.	Vessels.	Tons.	Vessels.	Tons.	Vesse's.	Tons.	
British	- 1	_	382	770,501	382	770,501	_	_	372	751,977	372	751,977	
German	_	_	156	292,224	156	292,224	-	-	154	287,196	154	287,196	
French	_	_	36	55,392	36	55,392	-		35	52,293	35	52,293	
American	5	3,076	_		5	3,076	5	3,076	_	-	5	3,076	
TOTAL	5	3,076	574	1,118,117	579	1,121,193	5	3,076	561	1,091,466	566	1,094.542	

No. 9.—Number and Tonnage of British and Foreign Vessels Entered and Cleared from and to each Country, with Cargoes and in Ballast, during the Year 1908.

		WITH C	Jargoes.	-11		In Ba	LLAST.	·····	W1TH (Cargoes	and in B	ALLAST.
COUNTRIES FROM AND TO WHICH ENTERED OR CLEARED.	Brit	risii.	For	EIGN.	Brit	ish.	Fori	eign.	BRI	rish.	For	EIGN.
OR OBSARED.	Vessels.	Tons.	Vessels.	Tons.	Vessels.	Tons.	Vessels.	Tons.	Vessels.	Tous.	Vossels.	Tons.
,			,		!	ENTI	ered.			;	•	
United Kingdom British Possessions :	155	341,521	1	27	3	5,930	_		158	847,451	_ 1	27
Sierra Leone Southern Nigeria Foreign Countries :	1 103	219 227,038		55,357	=	_	=	_	1 108	219 227,038	27	55,357
Germany Togoland France	41 55 —	64,801 94,917	51 92 12	90,781 165,982 16,345	=	_	=	_	41 55	64,801 94,917	51 92 12	90,781 165,982 16,345
French Congo Dahomey Ivory Coast	13 1	6,636 27,197 2,023		19,151	=	=	-	=	13 13	6,636 27,197 2,023	_10	19,151
Portuguese Pos- sessions in Africa	_	-	_	_	1	219	· 		1	219	-	-
United States			4	3,019								8,049
TOTALS OF BRITISH AND OF FOREIGN	378	764,352	197	350,692	4	6,149	-		382	770,501	197	350,692
TOTAL { Vessels Tons		1,115	575 ,044		6,149				579 1,121,198			
					OLEARED.							
United Kingdom British Possessions:	137	303,696	_	-	_	-	-		187	803,696	_	_
Sierra Leone Southern Nigeria Foreign Countries :	4 143	1,859 296,890	16	25,126	_ ₁	159	=	_	141	1,859 297,049	16	25,126
Germany Togoland	35 23	55,557 37,862	61 72 15	119,995 128,180 25,292	=	=	=	1 1 1 1	35 23	55,557 37,862	61 72 15	119,995 128,180 25,292
Franca French Congo Dahomoy Ivory Const	23 23	47,268 2,590	1 25 —	1,768 36,775	-	_	=	1 1	- 23 2	47,268 2,590	1 25 —	1,768 36,775
Portuguese Pos- sessions in }	_	-	-		٠,	219			1	219	-	_
Africa J Fernando Po Congo Free State United States Brazil	- 1 2	2,246 4,131	- 1 1	3,005 1,694 27		-	=, -	703	- 1 -	2,246 4,131	$\begin{bmatrix} -\frac{1}{2} \\ 1 \end{bmatrix}$	3,005 2,397 27
TOTALS OF BRITISH ; AND OF FOREIGN	870	751,599	198	341,862	2	378	1	703	372	751,977	194	342,565
TOTAL. { Vessels Tons		1,008	563 ,461	<i></i>		1,0	3 081			1,09	566 1,542	

No. 10.—Number and Tonnage of Vessels Entered and Cleared at each Port, with Cargoes and in Ballast, during the Year 1908.

			ENTE	RED.			CLEARED.					
Ponts	With (Cargoes.	In Ballast.		Total.		WITH CARGOES.		In Ballast.		TOTAL	
,	Vessels.	Tons.	Vessels.	Tons.	Vessels.	Tons.	Vessels.	Tons.	Vessels.	Tons.	Vessels.	Tons.
Accra Adda Axim Beyin Cape Coast Danoe Half Assinee Prampram Quittah Salt Pond Sokundi Other	100 72 164 3 21 28 26 6 6 6 6 78	223,652 140,988 353,669 4,568 33,545 43,169 42,562 10,996 100,887 7,384 145,595 8,079	3	5.930 	100 72 167 3 21 28 26 66 67 79	223,652 140,988 359,599 4,568 33,545 43,169 42,562 10,996 100,837 7,384 145,814 8,079	118 77 145 1 6 21 15 7 69 10 85	263,387 144,728 314,618 1,062 10,337 36,036 26,631 11,865 105,940 12,341 152,046 14,470	1 1 - - - - - - - 1	703 159 — — — — — — — — — — — — — — — — — — —	119 78 145 1 6 21 15 7 69 10 86	264,090 144,887 314,618 1,062 10,337 56,036 26,631 11,865 105,940 12,341 152,265 14,470
Total	575	1,115,044	4	6,149	579	1,121,193	563	1,093,461	3	1,081	566	1,094,542

No 11.—TOTAL VALUE of the IMPORTS and EXPORTS of MERCHANDISE and of BULLION and SPECIE in each of the Years 1906, 1907, and 1908.

							IMPORTS.		Ехровтѕ.			
		YEAT	ıs.			Merchandise.	Bullion and Specie.	TOTAL.	Merchandise.	Bullion and Specie.	TOTAL.	
1906			•••	•••		£ 1,631,940	£ 426,999	£ 2,058,939	£ 1,086,029	£ 910,383	£ 1,996,412	
1907	•••	•••	•••	•••	•••	1,929,203	436,992	2,366,195	1,383,011	1,258,663	2,641,674	
1908		•••		•••	•••	1,868,658	160,789	2,029,447	1,210,809	1,314,362	2,525,171	

⁽a) Excluding "cyanide plant precipitates" to the value of £36,817 in 1906, and "gold concentrates" to the value of £33,702 in 1907, and £36,074 in 1908.

No. 12.—TOTAL VALUE of IMPORTS and EXPORTS (including BULLION and SPECIE) from and to EACH COUNTRY, distinguishing the EXPORTS of DOMESTIC and other PRODUCE, during the Year 1908.

,		•		Exports.		
Countries.		Imports.	Produce of Gold Coast.	Produce of Other Countries.	TOTAL.	
Inited Kingdom		£ 1,476,181	£ 1,849,928	£ 108,467	£ 1,95 2 ,395	
Sierra Leone Northern Nigeria		3,821 132 52,277	 31 224 84,091	4,600 11 	4,600 42 224 128,017	
TOTAL BRITISH POSSESSIONS .		56,230	84,346	48,537	132,883	
TOTAL BRITISH EMPIRE		1,532,861	1,928,274	157,004	2,085,278	
German Possessions		242,023 5,237 96,774 24 8,649 148 14,754 105,352 24,125	265,550 1 — 101,080 — — — — — — — — — — 32,347	719 39,687 18 	266,269 39,688 18 101,080 20 2 - 5 32,811	
TOTAL FOREIGN COUNTRIES		497,086	398,978	40,915	439,893	
Total		2,029,447	2,327,252	197,919	2,525,171.	

No. 13.—QUANTITIES and VALUE of PRINCIPAL ARTICLES (including BULLION and SPECIE) IMPORTED from VARIOUS COUNTRIES during the Year 1908.

ARTICLES, AND COUNTRIES WHENCE IMPORTED.	Quantities.	Value.	ARTICLES, AND COUNTRIES WHENCE IMPORTED.	Quantities.	Value.
Agricultural Implements and Tools of all kinds: United Kingdom		£	Bread and Biscuits: United Kingdom France Other Foreign Countries	Cwts. 6,200 465 76	£ 7,691 553 90
Germany Holland	Ξ	6,437 2,258	Total	6,741	8,334
Other Foreign Countries		27	Building Materials:		
Total		19,133	United Kingdom Germany Other Foreign Countries	=	25,048 2,095 1,116
Apparel, Wearing: United Kingdom British Possessions Germany Other Foreign Countries	_ _ _	68,739 1,515 6,907 2,365	Total Candles:	Lbs.	28,259
Total	_	79,526	United Kingdom Germany Holland Other Foreign Countries	490,396 120,075 180,770 733	10,416 2,592 3,789 25
Bags and Sacks: United Kingdom	_	8,064	Total	791,974	16,822
Southern Nigeria Germany Other Foreign Countries	-	88 4,805 241	Carriages and Carts: United Kingdom Southern Nigeria		2,178 15
Total		13,198	Germany Holland African Ports	=	444 838 45
Beads: United Kingdom British Possessions Germany Other Foreign Countries	=	11,897 139 19,037	Total		3,020
Other Foreign Countries Total		32,879	Cartridges: Filled: United Kingdom Foreign Countries	No. 298,926 6,577	4,550 25
Beef and Pork: United Kingdom Southern Nigeria	_	8,672 2	Total	305,503	4,575
Foreign Countries Total		8,838	Unfilled: United Kingdom Foreign Countries	No. 10 500	_ 2
Beer, Ale, and Porter: United Kingdom	Gallons. 20,121	3,388	Foreign Countries	510	. 2
Sierra Leone Germany Other Foreign Countries	49,331 2,700	6,212 397	Coal and Patent Fuel: United Kingdom	Tons. 18,358 510	25,252 618
Total	66,154	9,998	Germany Total	18,868	25,870
Blue (Indigo): United Kingdom Germany Other Foreign Countries	Lbs. 95,704 106,476 24,157	2,853 1,937 360	Coke: United Kingdom	Tons. 3,260	6,511
Total	226,337	5,150	Coopers' Stores: United Kingdom Southern Nigeria	=	11,900
Boats, Canoes, and Steam Launches: United Kingdom	-	11,468	Germany France Other Foreign Countries	=	2,340 718 659
Southern Nigeria Germany Other Foreign Countries	=	1,617 125	Total	_	15,618
Total		18,219	Cordage: Sierra Leone	Cwts. 5,031 2	22,948
Books, Printed: United Kingdom British Possessions	-	4,838 7	Foreign Countries Total	370 5,403	1,531
Germany Other Foreign Countries	=	577 206	Cotton Goods:		,,,,,,
Total	_	(a) 5,228	Yarn and Twist: United Kingdom Southern Nigeria	Lbs. 297,112 9	17,567
Brassware and Copperware: United Kingdom Foreign Countries	Ξ	5,748 214	Germany Togoland Holland Other Foreign Countries	17,199 18,348 124,777 11,648	680 1,037 7,602 679
"Total	· -	5,957	Total,	469,098	27,567

(a) Sie in original.

No. 13.—QUANTITIES and VALUE of PRINCIPAL ARTICLES (including Bullion and Specie) Imported from various Countries during the Year 1908—continued.

ARTICLES, AND COUNTRIES WHENCE IMPORTED.	Quantities.	Value.	ARTIOLES, AND COUNTRIES WHENCE IMPORTED.	Quantities.	Value.
Cotton Goods—cont. Piece Goods! United Kingdom British Possessions Germany Holland	Yards. 13,312,398 2,221 1,303,987 458,108	£ 282,657 40 25,347 11,316	Hardware: United Kingdom British Possessions Germany Holland Other Foreign Countries	=	£ 36,623 61 14,371 3,947 418
Other Foreign Countries	142,067	2,876	Total		55,420
Total	15,218,781	322,236	Machinery:		
Other Manufactures: United Kingdom British Possessions Germany Togoland Holland African Ports	- - - - - -	58,641 2,565 11,935 2,456 6,889 9,013	Mining: United Kingdom Southern Nigeria Germany Holland African Ports		108,911 4 6,871 2,240 2 118,028
Other Foreign Countries Total		91,928	Other: United Kingdom Southern Nigeria		30,153 4 893
Drugs and Chemicals: United Kingdom British Possessions Germany Other Foreign Countries	= =	22,142 67 2,171 242	Foreign Countries Total Mineral and Aerated -Waters: United Kingdom	Doz. Bots. 18,509	31,050
Total	-	24,622	Sierra Leone Germany Other Foreign Countries	1 36,372 2,857	5,949 542
Earthenware: United Kingdom Southern Nigeria	=	7,097 8	Total	57,739	10,043
Southern Nigeria Germany Other Foreign Countries	_ =	1,844 845	Musical Instruments: United Kingdom British Possessions		4,971
Total	-	9,794	British Possessions Germany Other Foreign Countries	_	2,028 193
Firearms: United Kingdom Holland Other Foreign Countries Total	No. 1,684 1,560 1,021 4,215	4,638 719 1,069 6,426	Total Oil: Kerosins: United Kingdom Germany Snanjsh Colonies	Gallons, 38,971 168,249 53,846	7,196 1,689 6,746 2,529
Flour: United Kingdom Gormany Other Foreign Countries	Barrols. 24,890 975 65	35,786 1,475 103	United States Other Foreign Countries Total Other kinds:	587,019 14,846 862,931	21,858 592 82,909
Total	25,980	37,314 	United Kingdom Germany Other Foreign Countries		301 903 317
Furniture: United Kingdom British Possessions Germany	=	11,417 584 7,520	· Total Paints and Oils:	-14	1,521
Other Foreign Countries Total		20,388	United Kingdom Germany Other Foreign Countries	=	10,288 768 48
lalyanized Iron, and			Total	-	11,094
Slates: United Kingdom Sierra Leene Foreign Countries Total		29,742 15 1,802 31,059	Perfumery: United Kingdom British Possessions Germany Holland Other Foreign Countries		11,178 27 10,984 3,172 207
rain: Rice: United Kingdom British Possessions Gormany Other Pareier Countries	Cwts. 85,964 12 6,891	51,795 7 8,771	Total Produce (hopā fide of West Africa): Southern Nigeria Other British Possessions		25,568
Other Foreign Countries	92,587	55,712	Other African Ports Total		8,825
1.					

435

No. 13.—QUANTITIES and VALUE of PRINCIPAL ARTICLES (including Bullion and Specie) Imported from various Countries during the Year 1908—continued.

ARTICLES, AND COUNTRIES WHENCE IMPORTED.	Quantities.	Value,	ARTICLES, AND COUNTRIES WHENCE IMPORTED.	Quantities.	Value.
Provisions: United Kingdom British Possessions Germany Other Foreign Countries	=	£ 87,233 64 9.243 2,323 1,150	Sugar: United Kingdom Southern Nigeria Germany Other Foreign Countries	Cwts. 15,210 4 11,174 , 1,880	£ 16,296 3 9,705 1,295
Total		100,013	Total	27,768	27,299
Railway Plant and Rolling Stook: United Kingdom Holland		1,757 142	Telegraphic and Electric Lighting: Materials: United Kingdom Sierra Leone		3,285
Total		1,899	Total		3,286
Salt: United Kingdom France Other Foreign Countries Total	Cwts. 30,166 27,117 589	4,287 3,300 59 7,646	Tobacco: United Kingdom Southern Nigeria Germany African Ports Other Foreign Countries	Lbs. 894,339 58 194,935 17,893 5,159 1,112,384	28,705 4 5,867 577 212 35,365
Silk Goods: United Kingdom British Pessessions Germany Other Foreign Countries Total	- -	40,861 8 1,481 599	Manufactured: United Kingdom British Possessions Germany Holland Other Foreign Countries	Lbs. 46,577 69 7,501 4,148 274	13,965 37 1,950 829 81
Soap: United Kingdom Foreign Countries Total	Lbs. 3,954,160 27,874 3,982,034	28,101 258 28,354	Total Umbrellas : United Kingdom Germany Other Foreign Countries	58,672 ————————————————————————————————————	4,081 1,020 170
Spirits: Brandy: United Kingdom Foreign Countries Total	Gallon*. 1,252 558 1,810	1,385 254 1,689	Total Wine: United Kingdom Germany France Other Foreign Countries	Gallons. 14,942 35,969 4,367 2,873	8,104 7,215 1,445 798
Gin: United Kingdom Gormany Holland Other Foreign Countries	Gallons, 15,821 103,734 288,980 3,357	3,819 13,889 39,304 548	Total Wood and Timber : Lamber : United Kingdom	58,151 Sq. Feet. 1,193,790	(a) 17,547
Total	411,892	57,560	Germany Spanish Colonies United States	281,768 249,890 326,654	1,379 3,008 2,654
Rum: United Kingdom Germany Holland Spanish Colonies	Gallons. 717,362 58,709 12,054 28,610	56,969 4,989 1,589 1,498	Other Foreign Countries Total Woollen Goods (including	2,010,810	113
Other Foreign Countries Total	2,684 814,419	65,251	Twist and Yarn): United Kingdom British Possessions Germany	=	12,815 39 1,662 648
Whiskey: United Kingdom Germany Other Foreign Countries	Gallons. 21,540 2,778 143	12,167 887 83	Other Foreign Countries Total Bullion and Specie: Specie:		15,164
Total	24,461	13,137	United Kingdom Sierra Leone Southern Nigeria	=	31,021 2,830 38,600
Stationery: United Kingdom British Possessions Germany Other Foreign Countries	_ _ _	14,160 7 962 291	Other African Ports Spanish Colonies Total		85,338 3,000 160,789
Total		15,420	TOTAL VALUE OF ALL ARTICLES IMPORTED (INCLUDING SPECIE)	£2,0	029,447

(a) Sio in original.

No. 14.—QUANTITIES and VALUE of PRINCIPAL ARTICLES of DOMESTIC PRODUCE (including Bullion) Exported to various Countries during the Year 1908.

ARTICLES, AND COUNTRIES TO WHICH EXPORTED.	Quantities.	Value.	ARTICLES, AND COUNTRIES TO WHICH EXPORTED.	Quantities.	Value.
Cocoa: United Kingdom Germany France	<i>Lbs.</i> 17,321,283 8,289,054 2,935,573	£ 318,979 160,350 61,492	Ivory: United Kingdom	Lbs. 1,641	£ 382
Total	28,545,910	540,821			
Coffee: Germany France	Lbs. 336 120	8 3	Palm Kernels: United Kingdom Germany France	Tons. 1,543 7,387 26	13,114 64,473 234
Total	456	11	Total	8,956	77,821
Cola Nuts: United Kingdom Southern Nigeria Northera Nigeria Germany	Lbs. 13,611 4,383,682 7,708 15,814	82 84,000 224 56	Palm Oil: United Kingdom Germany France	Gallons. 1,472,725 230,524 552,122	82,600 12,978 33,957
Total	4,420,815	84,362	Total	2,255,371	129,535
Copra: United Kingdom Germany France	Tons. 11 108 494 613	118 1,106 5,266 6,490	Rubber, Raw: United Kingdom Germany Total	Lbs. 1,754,408 18,840 1,773,248	166,463 1,681 168,144
Cotton, Raw: United Kingdom	Lbs. 51,480	1,171	Wood and Timber: Lumber: United Kingdom Germany United States	Super Feet. 12,308,466 2,819,847 3,881,650	102,466 23,493 32,347
Gold Concentrates (see also "Bullion"): United Kingdom	Lbs.	30,074	Total	19,009,963	158,306
Guinea Grains (a): United Kingdom Southern Nigeria Germany	6,330 8,296	86° 85 111	Bullion and Specie (see also "Gold Concentrates"): Bullion: Gold and Gold Dust: United Kingdom	Ozs. 288,546	1,121,870
Total	21,317	282	- Gu		
Gum Copal : United Kingdom Germany	1 0.040	4,731 28	Silver: United Kingdom TOTAL VALUE OF ALL	0:s. 607	76
Total	. 380,951	4,759	ARTICLES OF DOMESTIC PRODUCE EXPOSTED (INCLUDING BULLION)	£2,3	27,252

⁽a) Aromatic pungent seeds of the Malaguetta pepper.

PRINCIPA	. Dr	/mv 4 vov		NOT DO	RATES OF DUTY LEVIED	DURING THE YEAR 1908.	Amount
I RINCIPA		TIABL	E AE	TOLES.	EAST OF THE VOLTA. (Kwitta).	WEST OF THE VOLTA.	RECEIVED.
1	MPOR	r Du	TIES.				
Apparel, Wear	ing	•••	•••	ad val.	4%	10%	£ 6,268
Beads	•••	•••	•••	*** ;;	4°/ ₀	10%	2,767
Beef and Porl	k	•••	•••		Free.	2s. 6d. per barrel of 100 lbs.	731
Beer, Ale, and	Port	er	•••		4°/o ad val.	1s. per Imperial gallon.	3,311
Building Mate	rials	•••	•••		4% ad val.	Cement and Lime, 3d. per cut.; Other, 10% ad val.	1,130
Cartridges and	l Perc	cussion	Caps	•••	4º ₀ ad val. {	Cattridges: Filled, 5s. per 100 for Rifles and Guns; 2s. 6d. per 100 for Pistolsand Revolvers. Unfilled, 1s. per 100. Percussion Caps, 1s. per 100.	210
Cordage	•••		•••	ad val.	4%	10%	2,156
Cotton Goods	•••	•••	•••	••• ;	4 °/ ₀	10%	38,298
Flour : In half-barr	els no	ot abo	ve 98 <i>l</i>	bs. net	h r	1s. each,	
" barrels a	bove	98 <i>lb</i>	s., but	not above	4°/0 ad val.	2s each.	2,430
196 lbs., ,, barrels ab		96 <i>lbs</i> .	•••	 ad ral.	Chairs and Mirrors, free. Other, 4%.	1s. 3d. per 100 lbs.]	1,335
Grain, Rice	•••		•••		4º/, ad val.	ls. per owt.	4,614
Gunpowder	•••	•••	•••	per lb.	6 <i>d</i> .	6d.	7,655
Hardware	•••	•••	•••	ad val.	4°/0 (a)	10% (Tools, free)	3,548
Oil, Kerosine	•••	•••	•••		4º/o ad val.	3d. per Imperial gallon.	9,599
Perfumery	•••	•••		ud ral.	4%	10%	2,009
Provisions	•••	••,	•••	,,	4%	10%	7,796
Silk Goods	•••		٠.	••• ,,	4%	10%	3,952
Soap	•••	•••	••	••• "	4%.	10%	2,075
Spirits: Brandy	•••	•••	per In	rperial gall.) 	5s. to 3rd August. 1908,	465
Gin		•••		,	3s. 7½l., of a strength of 125 degrees under proof,	then 5s. 6d., not exceeding the strength of	108,395
Rum		•••		19	by Sykes' hydrometer (b) (c)	12.5 degrees under proof by Sykes' hydrometer	216,400
Whiskey	• • •			,,] "" ((d) (e)	6,387
Sugar			•••		4% ad val.	1s. 6d. per out.	1,882
Tobacco, Mar	ufact	ured	and U	Jnmanufac- per lb.	2\d. {	Unmanufactured, 6d. (Other, 1s. 6d.	31,358
Wines	•••		•••		4% ad val.	Sparkling, 3s. per Imperial gallon.	4,570
Wood and Tin	aber,	Lumb	er		4º/o ad val.	Still, 1s. 6d. ", 1s. per 100 sq. ft."	868
			Тот	AL AMOUNT	OF DUTY RECEIVED ON AL	L ARTICLES IMPORTED	489,475

House of Commons Parliamentary Papers Online. Copyright (c) 2006 ProQuest Information and Learning Company. All rights reserved.

Note.—There are no Export Duties levied in the Gold Coast Colony.

(a) Tools and fron cooking utensils, free,

(b) With an additional duty of \$\frac{1}{2}d\$, per Imperial gallon for every degree or part of a degree above 12.5 degrees under proof, and with a corresponding reduction for every full degree below 12.5 degrees under proof, by Sykes' hydrometer.

(c) If the strength cannot be ascertained 4s. 1d. per Imperial Gallon.

(d) If the strength cannot be ascertained, Gin and Liqueurs 4s. 6d., to 3rd August, 1908, then 5s. 6d.; other Spirits 15s, per Imperial Gallon.

(e) An additional duty was levied of \$\frac{1}{2}d\$. per Imperial gallon for every degree or part of a degree above 12.5 degrees under proof, by Sykes' hydrometer.

No. 16.—Amount Deposited in and Withdrawn from the Government Savings Bank in each of the Years 1906, 1907, and 1908, with the Number of Depositors and Amounts standing to their Credit at the end of each of those Years.

						Amount.	
Үе <i>л</i>	.RS.	•	Number of Branches.	Number of Depositors at END OF YEAR.	Deposited.	Withdrawn.	Standing to credit of Depositors at end of Year, including Interest credited.
1906 · 1907 ²			13	890 1,279	£ (a) 9,207 12,788	£ . 5,385 10,618	£ 12,817 15,346
1908 '	•••	. • 	16	1,747	16,608	11,679	20,681

(a) Including interest credited.

No. 17.—Number of Post and Telegraph Offices, and Amount of Revenue and Expenditure of the Post and Telegraph Department in each of the Years 1906, 1907, and 1908.

	v			,	Number of	POST OFFICES.	REVENUE.	EXPENDITURE,
	1.	ears.			Post Office.	Telegraph.	(a)	(b)
1906	•••	•••			58	43	£ 24,075	£ 22,568
1907	•••	•••	•••		61	46	25,984	27,970
1908 .	•••	•••	•••		. 61	47	27,458	24,490 .

(a) Exclusive of receipts from the sale of judicial stamps.(b) Inclusive of the cost of conveyance of mails beyond the Colony.

No. 18.—ESTIMATED NUMBER of LETTERS, NEWSPAPERS, PARCELS, &c., DEALT WITH in each of the Years 1906, 1907, and 1908.

Delivery.	LETTERS AND POST CARDS.	BOOK PAOKETS, NEWSPAPERS, SAMPLES, AND GIROULARS.	Paroels.	Registered Articles,	Telegrams.
1. 1		1906.			
Despatched	 1,281,618	138,826) (158,863)
Received	 1,075,000	466,225	38,253	105,000	218,415
TOTAL	 2,856,618	605,051] [263,363	·
·		1907.	• • • •	•	<u>.</u>
Despatched	 1,295,875	141,809) (162,933)
Received	 1,177,322	478,992	44,441	107,195	230,902
TOTAL	 2,478,107	620,801	J	270,128)
		1908.			
Despatched	 1,910,988	174,336	4,314	192,305)
Received	 1,396,198	506,062	43,003	110,306	256,472
TOTAL	 8,807,186	680,398	47,817	302,611	

No. 19.—Number of Money Order Offices and Amount of Money and Postal Orders Issued and Paid within the Colony in each of the Years 1906, 1907, and 1908.

	NUMBER OF MONEY			AMOUNT OF MONEY AND POSTAL ORDERS.							
				Issur	D IN THE CO	LONY.	PAID IN THE COLONY.				
	I EAR	s.		ORDER OFFICES		Payable in			Issued in		
					United Kingdom.	British Possessions. (a)	All Countries.	United Kingdom.	British Possessions.	All Countries.	
					£	£	£		£	£	
1906	•••		•••	15	17,015	911	17,926	1,496	7,503	8,999	
1907	•••	•••		15	20,643	1,236	21,879	1,028	7,843	8,871	
1908	•••	•••	•••	17	24,709	1,130	25,839	1,263	8,667	9,930	
				,_							

⁽a) Including Money Orders is ued in the Colony for payment in "Monrovia"—the particulars of which are not separately stated in the original returns.

No. 20.—LENGTH of TELEGRAPH and TELEPHONE LINES OPEN at the end of each of the Years 1906, 1907, and 1908.

V	LENGTH OF LINE.				
Years. 	Telegraphs.	Telephones.			
1906	Miles. 1,129	Miles 49			
1907	1,280 1,340	49			

No. 21.—LENGTH of GOVERNMENT RAILWAY OPEN for TRAFFIC, TOTAL COST of CONSTRUCTION, and RECEIPTS and WORKING EXPENSES in each of the Years 1906, 1907, and 1908.

	Yrai	R8.	,	LENGTH OF LINE OPEN FOR TRAFFIC AT THE END OF THE YEAR.	TOTAL COST OF CONSTRUCTION TO THE END OF THE YEAR. (a)	Rесегртв	Working Expenses, (b)
	:	•	٠,	Miles.	£.	£	
1906	•••	•••	•••	168	1,800,730	172,232	77,257
1907			•••	168.	1,776,450	166,257	74,776
1908		•••	•••	· 168	1,764,046	. 151,428	75,124
				:	•		<u>'</u>

	given for each year in t		ns are stated to	be subject to a	idjustment.
135			į į	_	!
* -			1		i .
Agrioultural,					ut for the quantities are exported, see Table No. 1
	. , , , , ,	,			
MINES.—The qua	antity of gold prod	uced in 1908 a	mounted to	281,250 ozs.,	valued at 1,194,736 <i>l</i> .
	. 9 .		·	المنت المنت	
	edu. 1867.	د سرما مساء ساست هد څخه څخه څخه ۱۳۰۱	bre anderstanderstanderstanderstanderstanderstanderstanderstanderstanderstanderstanderstanderstanderstandersta	Section Sec	

No. 22.—PRICES of VARIOUS ARTICLES of USE or CONSUMPTION in each of the Years 1906, 1907, and 1908.

						PRI	oes.
		A	RTICLE	s.		1906.	1907-8.
Sananas			•••		per Dozen	£ s. d . $1\frac{1}{2}d$, to $3d$.	£ s. d. 1½d. to 3d.
Beef:					73	0 0 6	0 0 6
Fresh Salt	•••	•••	•••	•••	per Lb.	8d. to 9d.	8d, to 9d.
Beer	•••	•••	•••	•••	per Bottle	9d. to 1s.	9d. to 1s.
Butter, Salt		•••	•••	•••	per Lb.	2s. 3d. to 2s. 6d.	2s. 3d. to 2s. 6d.
heese	•••	•••		•••	,,	0 1 6	0 1 6
offee:	n tina)					0 2 6	0 2 6
Ground (i Raw (nati		•••	•••	•••	"	0 0 9	0 0 9
orn (Maize		•••	•••	•••	per Bushel.	0 2 0	0 2 0
ucks		•••		•••	per Dozen	7s. 6d. to 15s.	1l. 4s. to 1l. 16s.
owls		•••		•••	"	9s. to 18s.	9s. to 18s.
loats		•••	•••	•••	Each	5s, to 13s, 6d.	5s. to 13s. 6d.
Iorned Catt	le	•••			"	11. 10s. to 51.	1'. 10s. to 5l.
Iorses	•••	•••	•••	•••	,,	5l. to 20l.	5l. to 20l.
lilk					per Tin	74d, to 9d.	7½d, to 9d.
futton	•••	•••	•••	•••	per Lb.	0 0 9	9d. to 1s.
?ork:							
Fresh	•••	•••	•••	•••	,,	0 0 3	0 0 8
Salt	•••	•••	•••	•••	11	0 0 6	0 0 6
Rice	•••	•••	•••	•••	"	0 0 3	0 0 3
alt	•••	•••	•••	•••	per Cwt.	3s. 6d. to 5s.	3s. 6d. to 5s.
Sheep	•••	•••	•••	•••	Each	6s. 6d. to 18s.	6s. 6d. to 18s.
Spirits : Brandy		•••	•••	ner	Quart Bottle	4s. 6d. to 7s. 6d.	4s, 6d, to 7s, 6d,
Rum	•••	•••	•••	<i>p</i> 0.	per Hallon	4s. 6d. to 5s.	5s. 9d. to 6s. 3d.
Whiskey	•••	•••	•••	per	Quart Bottle	2s. 6d. to 3s. 6d.	2s. 6d. to 3s. 6d.
lugar	•••	•••	•••	- •••	per Lb.	$4\frac{1}{2}d$. to $6d$.	41d. to 6d.
rea (in tins) .	•••	•••	•••	"	2s, to 3s. 6d.	2s. to 3s. 6d.
l'obacco : Unmanuf	actured		•••	•••		1s. 1d, to 1s, 3d,	1s. 1d. to 1s. 3d.
Manufact		•••	•••	•••	"	0 5 0	0 5 0
Curkeys		•••	•••	•••	Each	5s. to 10s.	, 5s, to 10s,
Vheaten Br					per Lb.	0 0 3	0 0 3
	our	•••	. per		ol of 198 Lbs.	2l. to 2l. 5s.	21. to 21 5s.
Vine	•••	•••	•••	per	Quart Bottle	1s, 6d, to 9s.	1s. 6d, to 9s.
Yams		•••	•••		per Dozen	3s. to 12s.	6s. to 12s.

No. 23.—AVERAGE RATES of WAGES for VARIOUS DESCRIPTIONS of LABOUR in each of the Years 1906, 1907, and 1908.

December on Line		RATES OF	WAGES.
DESCRIPTION OF LABO	UK.	1906.	1907–8.
Domestic per Trades, &c.: Carpenters and Masons Blacksmiths Coopers Painters Labourers Hammook men	Annum { per Day " " " " "	Males { Adults, 12l, to 36l. Lads, 4l. to 12l. and food. Females, 6l. to 12l, and food and clothing. 2s. to 3s. 1s. 6d. to 2s. 9d. 1s. to 2s. 1s. to 1s. 6d. 9d. to 1s. 3d. 1s. 3d.	Males Lads, 4l. to 12l. and food,

Note.—There is no praedial labour in the Colony.

SIERRA LEONE.

No. 1.—ESTIMATED AREA, and POPULATION of each Sex and Colour, according to the CENSUS taken in each of the Years 1891 and 1901.

				Por	ULATION. ((a)		
Estimated Area.	YEARS.	WH	ITE.	Coro	URED.		TOTAL.	
		Males.	Females.	Males.	Females.	Males.	Females.	TOTAL.
Square Miles. Colony \$4,000 Protectorate 28,110 Total 32,110	1891 (Census) 1901 ,,	191 444	33 49	39,684 41,412	34,927 34,750	39,875 41,856	34,960 34,799	74,835 76,655

Note.—The figures given in the Table are exclusive of the population of the protected territories adjacent to the Colony, estimated to number 949,827 persons in 1901.

The total population of the Colony and Protectorate of Sierra Leone was estimated at 1,251,773 at the end of 1908.

(a) The above figures are inclusive of the population of the Isles de Los (numbering 1,422 persons at the census of 1901). This territory was transferred to France on May 2nd, 1905, in pursuance of the Anglo-French Convention, of 1904.

No. 2.--Number of Births, Deaths, and Marriages Registered in the Colony in each of the Years 1906, 1907, and 1908 (so far as recorded).

Years.	Births.	DEATHS.	Marriages.
1906	1,180	1,448	305
1907	985	1,192	284
1908	1,257	1,386	209

Note.—The registration of births or deaths does not extend to all parts of the Protectorate.

No. 3.—Number of Persons Apprended or Summoned, Convicted, and Acquitted in the Colony and Protected Districts in each of the Years 1906, 1907, and 1908.

NUMBER OF PERSONS APPREI	iended (or Summone	ъ	·		$\left\{ ^{1906}_{1907}_{1908}\right.$	1,780 1,896 1,721	
			Number (of Persons C	ONVICTED.		Number	
	Years.	For Larceny.	For other Offences against Property.	For Offences against the Person.	For other Offences.	Total.	of Persons Acquitted or Discharged,	
In Inferior Courts (includ- ing District Counis- sioner's Courts)	1906 1907 1908	526 555 557	8 26 11	268 298 219	551 627 595	1,348 1,501 1,382	764 676 685	
In Superior Court (including Circuit Court)	1906 1907 1908	35 56 50	11 7 5	87 51 46	6 13 12	89 127 113	(a) 30 (a) 39 (a) 22	

(a) Exclusive of persons discharged for want of prosecution, and of persons found to be insane.

No. 4.—APPROXIMATE NUMBER of PRIMARY SCHOOLS (a) of VARIOUS DENOMINATIONS, and NUMBER of SCHOLARS on the ROLLS and in AVERAGE ATTENDANCE, in each of the Years 1906, 1907, and 1908.

	Number of	NUMBER OF	Scholars on	THE ROLLS.	Number
DENOMINATION.	Schools,	Males.	Females.	TOTAL.	OF SOHOLARS IN AVERAGE ATTENDANCE.
			1906.		
Anglican Roman Catholic Wesleyan Mothodist African Methodist Episcopal Mohammedan United Brothren in Christ Government	42 27 27 2 4 21 1	1,796 197 1,488 74 492 766 83	1,417 245 1,198 68 244 204	8,218 · 442 2,681 142 736 970 88	2,004 200 1,884 108 466 473 88

See Note (a) on the following page.

No. 4.—APPROXIMATE NUMBER of PRIMARY SCHOOLS (a) of VARIOUS DENOMINATIONS, and NUMBER of SCHOLARS on the ROLLS and in AVERAGE ATTENDANCE, in each of the Years 1906, 1907, and 1908—continued.

DENOMINATION.	Number of	Number of	Scholars on	THE ROLLS.	NUMBER OF SCHOLARS IN
DEMONINATION.	Schools.	Males. Fer		TOTAL.	AVERAGE ATTENDANCE
-			1907.		,
Anglican	42 2 25 2 4 21 1	1,796 197 1,447 94 410 766 85	1,417 245 1,175 68 186 204	3,218 - 442 2,622 162 596 970 85	2,094 299 1,865 122 454 473 82
			1908.		`
Anglican	41 2 40 2 4 29 1 8	1,796 197 1,701 146 394 773 103 441	1,417 245 1,330 84 176 260 — 340	3,213 442 3,031 230 570 1,033 103 781	2,094 299 Cannot be stated. 515 483 613 91 515

Note.—No returns were furnished for certain primary schools of denominations other than those stated in the Table.

(a) There were also certain Private Secondary Schools, as follows:—

								PRIVATE SECO	NDARY SCHOOLS.
			YBA	RS.				Number of Schools.	Scholars on the Rolls.
1906 1907 1908	 ::	::	::	::	::	::	::	7 7 7	780 1,025 1,025

No. 5.—Gross Amount of Public Revenue and Expenditure in each of the Years 1906, 1907, and 1908.

	,	1 // 10			
		1906.	1907.	1908.	
REVENUE EXPENDITURE	:::	. £ 305,074 285,661	8 859,104 845,567	£ 321,000 341,871	

No. 6.—Gross Amount of the various Branches of Public Revenue and Expenditure during the Year 1908.

			<u> </u>	1116 0110	Year 1908.	
				Gross		ROSS ,
. Branches of Re	evenue.		A	MOUNT.	Branches of Expenditure. An	iount.
***************************************	•			- 1		£
				4	Governor and Legislature	5,996
Customs:				163,522	Colonial Secretary's, Treasury, and Audit	5,000
Import Duties		•••		3,903	Departments	9,659
Lighthouse Dues		•••	•••	755	Customs Department	11,301
Harbour Dues	• •••	•••	•••	130	Port and Marine Department	1,115
Licences:	Doom			7,759	Provincial Administration	26.242
Liquor (Spirite, Wine, and		•••	•••	3,463	· Legal Department	7,003
Other		•••	•••	938	Police:	.,
Fines and Forfeitures Fees of Court or Office		•••	•••	4,580	Civil	8,631
Post Office and Savings Bank		•••	••	8,967	W. A. Frontier Force (Sierra Leone Battalion)	20,924
Interest on Surplus Funds In	vouted	•••	•••	4,171	Gaols	6,151
	otory Loan		•••	100	Education	6,444
Rents:	otery moun	•••	•••		Medical Department, Hospitals, Dispensaries, and	•
Warehouse and Shed		•••		990	Nursing Home	21.274
Other		•••		445	Poor Relief-grants to all religious denominations	447
Intestate Estates Escheated				61	Public Works :	
Sale of Unclaimed Goods, Old				94	Departmental expenses	3,503
Crown Lands		••••	•••	7	Recurrent ,	10,451
Railway Receipts.		***	•••	71,634	Extraordinary	32,293
	•• •••	•••	•••	276	Post Office and Savings Bank (including Convey-	
Hospital and Nursing Home		•••	•••	225	ance of Mails)	10,761
Maintenance of Lunatics fro	m other Co			709	Railways	81,958
Prison Manufacturing Depar				1,010	Tramways	178
		•	•••	45,297	Printing and Stationery	1,323
Freetown Municipality:			•	•	Drawbacks and Refund of Revenue	857
Interest on Water Works I		•••	•••	489	Allowance to Troops in Compensation of Customs	
Contribution to Sinking F		•••	•••	279	Duties	2,138
		•••	•••	52 ·	Pensions and Allowances	6,617
		•••	•••	38: -	Charges on Account of Public Debt:	46 686
		•••	•••	1,236	Interest on Public Debt	48,020
,		•		•		11,650
				*	Grant-in aid to City Fund (Freetown)	1,800
					Agricultural Developments Branch	2,601
•					Misoellaneous	2,534
_	•		-	202 000	Mom 1.7	341,871
TOTAL .	•••	•••	•••	321,000	TOTAL	041,071

No. 7.—TOTAL AMOUNT of PUBLIC DEBT OUTSTANDING at the end of each of the Years 1906, 1907, and 1908, with the various RATES of INTEREST PAYABLE thereon.

	Purposes of Loans.	RATES OF		Public Debt of HE END OF THE Y		
•		Interest.	1906.	1907.	1908.	
	Railway Construction and other Public Works	Per cent. 4 3½	£ 637,200 642,043	£ 607,400 672,737	£ 566,800 709,647	
	TOTAL DEBT OUTSTANDING \ AT THE END OF THE YEAR \		1,279,243	1,280,137	1,276,447	

Note.—The Sinking Fund amounted to £13,658 at the end of 1908.

No. 8.—Number and Tonnage of British and Foreign Vessels Entered and Cleared in each of the Years 1906, 1907, and 1908.

				ENTI	ered.					CLEA	ARED.	•	
YEARS	i.	Bri	BRITISH. FOREIGN.				TOTAL.		British.		Foreign.		TAL.
		Vessels.	Tons.	Vessels.	Tons.	Vessels.	Tons.	Vessels.	Tons.	Vessels.	Tons.	Vessels.	Tons.
1906 1907		584 634	654,815 727,983	293 318	192,293 215,592	877 952	847,108 943,575		647,945 728,923	279 308	189,688 218,033	893 964	837,628 946,956
1908	•••	647	791,829	804	229,974	.951	1,021,803	663	796,316	296	227,933	959	1,024,24

No. 9.—Number and Tonnage of Sailing and Steam Vessels of each Nation Entered and Cleared during the Year 1908.

				ENTI	ERED.					OLEA	RED.		
NATIONALITY OF Vessels.		SAIL	ING.	STI	STEAM.		Total.		Sailing.		STEAM. TOTAL		
,		Vessels.	Tons.	Vessels.	Tons.	Vessels.	Tons.	Vessels.	Tons.	Vessels.	Tons.	Vessels.	Tons.
British : United Kingdon Colonial	n	 245	 1,089	} 402	790,740	647	791,829	{ - 260	 1,126	} 403	795,190	663	796,316
Norwegian		1	626	:	_	1	626	1	626	_		1	626
Danish		-	_	3	2,794	3	2,794	-	-	2	1,693	2	1,698
German		_		87	99,263	87	99,263			85	97,295	. 85	97,298
Belgian		_		35	104,348	35	104,348		_	35	104,348	85	104,348
French		145	1,165	_	_	145	1,165	139	1,126	– , '	-	139	1,126
Portuguese		10	181	1	132	,11	8,13	10	180	· 1	132	11,	812
Spanish		-		13	18,425	13	18,425	-	-	13	18,425	13	18,42
Greek	:-	, 		1	1,369	1	1,369	-	-	, 1	1,369	· in '	1,369
Liberian		.6	~ 32~	- == -		6	82	6	32-	·		-6~	82
American		2	.1,639	_	_	2	1,639	8	2,707	_	-	8	2,707
TOTAL		409	4,732	542	1,017,071	951	1,021,803	419	5,797	540	1.018,452	959	1,024,24

No. 10.—Number and Tonnage of British and Foreign Vessels Entered and Cleared from and to each Country, with Cargoes and in Ballast, during the Year 1908.

	1011 00	OUNTRY.	177021	MIGGI			202, 40	11116 01		2000.			
Countries		WITH (ARGOES.		In Ballast.				WITH CARGOES AND IN BALLAST.				
FROM AND TO WHICH ENTERED OR	British.		For	EIGN.	Brit	eish.	Fori	ion.	British,		For	eigy.	
CLEARED.	Vessels.	Tons.	Vessels.	Tons.	Vessels.	Tons.	Vessels.	Tons.	Vessels.	Tons.	Vessels.	Tons.	
		ENTERED.											
United Kingdom	159	339,590	3	2,883	1	3,303	_		160	342,893	3	2,883	
British Possessions : British West Africa	156	297;360	13	15,714	2	4,857	_		158	302,217	. 13	15,714	
Foreign Countries: Germany German Posses-	25	39,290	25	27,750	_	-	-	-	25	39,290	25	27,760	
sions in Africa	7	11,986	2	2,342	-	-	_		7	11,986	2	2,342	
Belgium Belgian Posses- (- 3	5,605	18 17	54,394	-	-	_		3	5,605	18 17	54,394 49,954	
_ sions in Africa {		5,005	3	49,954 3,062	_	_	_		^	5,005	3	3,062	
French Posses- 1	216	80,796	148	17,071	66	233	14	107	282	81,029	162	17,178	
sions in Africa \ Portuguese Pos- sessions in \	8	5,652	10	2,335	_ "	_	1	15	8	5,652	11	2,350	
Africa J Spain		_	6	10,026	_				_	_	6	10,026	
Spanish Posses- }			5	8,355	1	287			1	237	5	8,355	
sions in Africa (Liberia, Republic of	1	10	33	33,671	_	-	3	30	1	10	36	33,701	
United States South America	1	1,052 1,808	_ 3	2,265	=	=	_		1	1,052 1,808	_ 3	2,265	
TOTALS OF BRITISH AND OF FOREIGN	577	783,149	286	229,822	70	8,680	18	152	647	791,829	304	229,974	
_ (Vessels			863				88				951		
TOTAL { Tons		1,012,	971		_8,832			1,021,803					
					-	OFE	RED.			•			
Maital Vinalan	182	991 694	, ,	891	, ,		1		133	287,246	1	891	
United Kingdom British Possessions :	152	284,634	1	891	1	2,612	_		100	201,210	1	091	
British West Africa	140	278,963	4	5,061			l	1.000	140	278,963	+	5,061	
, West Indies Other British Pos- }	2	5,270	-		2	4,158	1	1,068	4	9,428 1,864	1	1,068	
sessions }		-			•	1,864	_		1	1,001	_		
Foreign Countries:	65	104,344	40	46,171		_	_		65	104,844	40	46,171	
Germany German Posses- } sions in Africa	4	7,385	1	891	_		_		4	7,885	1	891	
Belgium		_	17	49,954	_	-	-		-	_	17	49,954	
Belgian Posses-)	1	1,801	18	54,394		-			1	1,801	18	54,394	
Franco French Possessions	275	69,312	1 134	1,869 8,597	- 15	- 93	- 9	 63	- 290	69,405	1 143	1,369 8,660	
Portuguese Pos-)	5	2,859	10	293		"	_		5	2,859	10	293	
Africa	"	-1000							"	2,0,70			
Spain Spain Posses- }	- в	4 950	6 8	9,246	_	-	- ,	 22	3	4.852	6 9	9,246	
sions in Africa } Liberia, Republic of	15	4,852 22,838	42	10,959 42,461		_	1	4	15	22,838	48	10,981 42,465	
United States			1	868			_ ^	_ 1			1	863	
American Posses-	_	_	_ `		_	_	1	626			1	626	
South America	1	2,475			• 1	2,856			2	5,331			
OF BRITISH AND SOF FOREIGN	643	784,733	283	226,156	20	11,583	13	1,783	663	796,316	296	227,933	
Vessels			926				33				959		
TOTAL Tons		1.010.8	883			13.8	66			1.024.	249	_	
		1,010,883				13,366				1,024,249			

445

				ENTI	ered.		CLEARED.						
Ports.		WITH CARGOES.		In Ballast.		TOTAL.		WITH CARGOES.		In Ballast.		Total.	
		Vessels.	Tons.	Vessels.	Tons.	Vessels.	Tons.	Vessels.	Tons.	Vessels.	Tons.	Vessels.	Tons.
Mano Salija Sulima		612 2 30 4 215	978,982 38 28,548 4,434 969	8 -2 -78	8,508 - 8 - 316	620 2 32 4 993	987,490 38 28,556 4,234 1,285	575 29 18 15 289	940,241 39,231 12,962 17,193 1,256	16 1 -1 16	13,292 - 4 -70	591 29 19 15 305	959,533 99,231 12,966 17,193 1,326
TOTAL .	١٠٠٠	863	1,012,971	88	8,832	951	1,021,803	926	1,010,883	33	13,366	959	1,024,249

No. 12.—TOTAL VALUE of the IMPORTS and EXPORTS of MERCHANDISE, and of BULLION and SPECIE, in each of the Years 1906, 1907, and 1908.

				Imports.		Exports.			
YEARS.			Merchandise.	Bullion and Specie.	TOTAL.	Merchandise.	Bullion and Specie. (a)	TOTAL.	
1906			 £ 740,541	£ 145,310	• ₤ 885,851	£ 595,172	£ 121,451	£ 716,623	
1907 1908	•••		 865,456 780,040	122,566 83,660	988,022 813,700	734,432 584,358	96,827 152,397	831,259 736,755	

(a) Including gold dust, and also bronze specie. The value of bronze specie exported amounted to £10 in 1906, and £5,348 in 1908. No such specie was exported in 1907.

No. 13.—TOTAL VALUE of IMPORTS and EXPORTS (including Bullion and Specie) from and to each Country, distinguishing the Exports of Domestic and other Produce, during the Year 1908.

								Exports.	
Countries.					Imports.	Produce of Sierra Leone.	Produce of Other Countries.	Total.	
United Kingdom	•••	,				£ 570,908	£ 105,493	£ 71,723	£ 177,216
British Possessio	ne ·						·		
Gambia						14,956	44,722	66,379	101,101
Gold Coast			•••	•••		200	719	8,291	9,010
Southern Ni				•••		. 7,121	1,601	27,638	29,239
Northern Ni	reria. P	otector	ate of	•••		-,	1 'i	9	´ 10
Ascension	Bos					183	l –		 '
St. Vincent		•••				2	i -	-	,
To	AL BRI	тівн Р	osskasi	ONE		22,462	47,043	92,317	189,860
To	AL BRI	тівн Е	MPIRE			598,870	152,536	164,040	316,576
Foreign Countrie						98,166	302,658	2,047	304,705
Germany . Holland		•••	•••	•••		27,877	1,000,000	1 2000	-
*****		•••	•••	•••		7770	-	3,486	3,486
Belgium France		•••	•••	•••	***	4,030	494	1,967	2,461
French Poss	nouinna :	•••	•••	•••		4,000	1	1,000	-,
Rufisqu					1	92	4,701	1	4,702
Gorce		•••	···· 、	•••		6	2,705	'	2,705
Dakar	• •••	•••	•••	•••		3,238	42,427	143	42,570
St. Lou		• • •	•••			10	165	15	180
Madeira		•••	•••	•••	:::	181		l	
Portuguese				rion	:::	753	12,630	8 1	12,638
Spain		J11/2 414 Y	****		:::	56			
Teneriffe		•••	•••	•••	:::	943		-	
Grand Cana		•••	•••	•••	:::	4,362		390	890
Windward (oast of			•••	:::	19,813	9,219	11,957	21,176
Leeward				•••	:::	48,942	1,029	14,970	15,999
Liberia	. "	"	•••			3,801	1,285	7,282	8,567
United State		•••	•••	•••		28,790	-	600	600
To	AL FOR	EIGN C	OUNTR	IES		220,330	577,313	42,866	420,179
Ťo,	AL					813,700	529,849	206,906	786,755

No. 14.—QUANTITIES and VALUE of PRINCIPAL ARTICLES (including BULLION and SPECIE)
IMPORTED from VARIOUS COUNTRIES during the Year 1908.

ARTICLES, AND COUNTRIES WHENCE IMPORTED.	Quantities.	Value.	ARTICLES, AND COUNTRIES WHENCE IMPORTED.	Quantities.	Value.
Aerated and Mineral Waters:		£	Building Materials: United Kingdom	_	£ 1,354
United Kingdom	-	2,211	Foreign Countries	-	88
Gambia Germany	=	362	Total	-	1,442
Other Foreign Countries		46			<u> </u>
Total	_	2,621	Butter: United Kingdom	Cwts. 165	1,249
Ammunition (see also			Gambia Germany	1 429	12 3,179
"Cartridges"): United Kingdom Foreign Countries	_	79 33	Other Foreign Countries	28	202
		112	Total	623	4,642
			Calabashes:		
Gunpowder and other Explosives (including			Gambia Other British Possessions	_	1,412 354
Fireworks):		143	Foreign Countries		905
Germany		243	Total		2,671
Total	_	386			
Apparel including			Candles: United Kingdom	Cwts. 1,000	2,043
Uniforms (see also			Foreign Countries	217	462
"Hats and Caps"): United Kingdom British Possessions	_	12,346 103	Total	1,217	2,505
Germany Other Foreign Countries	_	2,409	Cartridges (see also		
		2,051	"Ammunition"): United Kingdom	_	414
Total		16,909	Foreign Countries		12
Bags, Empty: United Kingdom		10,093	Total		426
Gambia	_	1 358	Cement:		
Other Foreign Countries	=	67	United Kingdom Germany	=	5,384 461
Total		10,519	Other Foreign Countries		700
Beads:		****	Total	-	6,545
United Kingdom Southern Nigeria	_	595 85	G . 1 2 D . 1 1 D 1		
Germany	_	5,199	Coal and Patent Fuel: United Kingdom	Tons. 80,753	34,114
Other Foreign Countries		745	Germany	2,043	2,746
Total		6,574	Total	82,796	36,860
Beer and Ale: United Kingdom		6,034	Coffee:	Cwts.	
Germany Other Foreign Countries	-	961 58	United Kingdom Foreign Countries	40 2	179 1
			Total	42	180
Total		7,053	20		,,,,,,,,,,,,,,,,,,,,,,,,,,,,,,,,,,,,,,,
Books, Stationery, and Printed Matter:			Coopers' Stores :		
United Kingdom British Possessions	=	8,589 27	United Kingdom Germany	=	2,366 2 54
Foreign Countries		574	Holland Other Foreign Countries		484 55
Total	_	9,190	Total		3,159
Boots and Shoes:					0,100
United Kingdom British Possessions	=	4,667 49	Cotton Goods: United Kingdom		. 199,614
Germany Other Foreign Countries	=	547 376	Southern Nigeria Other British Possessions	=	1,072 545
Total		5,639	Germany Hoîland	=	11,181 8,879
40m. 111			Windward Coast of Africa Leeward Coast of Africa	= = = = = = = = = = = = = = = = = = = =	1,469
Bread:	Lbs.		Other Foreign Countries	=	954 974
United Kingdom British Possessions	272,471 618	2,860 3	Total		224,682
Germany Leeward Coast of Africa		47 132	Country Cloths:		
Windward Coast of Africa	879	3	Southern Nigeria	-	,
Other Foreign Countries		88	Foreign Countries		17
Total	315,455	3,083	Total	I -], 18

447

No. 14.—QUANTITIES and VALUE of PRINCIPAL ARTICLES (including BULLION and SPECIE) IMPORTED from VARIOUS COUNTRIES during the Year 1908—continued.

ARTIOLES, AND COUNTRIES WHENCE IMPORTED.	Quantities.	Value.	ARTICLES, AND COUNTRIES WHENCE IMPORTED.	Quantities.	Value.
Earthenware: United Kingdom British Possessions Germany		£ 4.547 96 589 532	Instruments, Musical: United Kingdom British Possessions Foreign Countries	=	£ 1,613 19 446
Other Foreign Countries Total		5,764	Total		2,078
Fish, Preserved: United Kingdom British Possessions Foreign Countries	_	967 195 812	Iron Sheets, Corrugated: United Kingdom Foreign Countries		2,806 105
Total	` _	1,974	Total	<u> </u>	2,911
Flour: United Kingdom Germany America Other Foreign Countries	Cwts. 11,676 3,873 4,585	8,842 3,362 2,865	Lard: United Kingdom Germany Other Foreign Countries Total	Chots. 975 148 4 1,127	2,846 332 11 3,189
Total	20,136	15,070	Live Stook :		
Furniture(including Wood, Manufactured): United Kingdom British Possessions Germany America Other Foreign Countrier		3,149 48 669 34 410	Bullocks: Gambia French West Africa Portuguese West Africa Windward Coast of Africa Liberia	No. 250 308 6 756 4	1,480 1,997 33 3,960 12
Total		4,319	Total	1,324	7,482
Grain: Rice: United Kingdom British Possessions Gormany Leeward Coast of Africa - Other Foreign Countries	Cwts, 1,110 " 36 " 124 " 728 Bushels 7 Cwts, 22 Bushels 47	695 34 83 } 680	Lumber: United Kingdom Germany America Other Foreign Countries Total	Square Feet. 65,972 93,381 742,965 35,970	(b) 1,205 870 4,184 405 (b) 6,664
Total {	Cwis. 2,020 Baskets 854	1,619	Machinery: United Kingdom Germany	=	2,623 152
Haberdashery: United Kingdom British Possessions Germany Holland France Leeward Coast of Africa Windward Coast of Africa Other Foreign Countries	-	14,580 234 1,807 184 206 218 367 215	Medicines and Drugs: United Kingdom British Possessions Germany Other Foreign Countries Total		5,284 16 197 359 5,856
Hardware and Cutlery (a): United Kingdom British Possessions Germany Holland America Other Foreign Countries	-	47,846 28 8,479 1,489 130 825	Oil, Kerosene : United Kingdom Germany Grand Canary America Other Foreign Countries Total	Gallons, 53,515 35,105 55,546 120,000 3,023	(e) 2,908 1,467 2,419 3,785 55
Hats and Caps: United Kingdom British Possessions Germany Other Foreign Countries		58,827 280 31 1,637 663	Porfumery: United Kingdom British Possessions Germany Holland Other Foreign Countries	=	1,843 .3 3,899 856 162
Total		10,611	Total		6,263

⁽a) Including cooking stoves, iron bars, bedsteads, pots, and safes, lamps of all kinds and electro-plated goods, but excluding tools and agricultural implements to the value of 1.415.

(b) Including the value (£472) of an unstated quantity of 'umber.

(c) Including the value (£349) of an unstated quantity of 'crosene cil.

No. 14.—QUANTITIES and VALUE of PRINCIPAL ARTICLES (including BULLION and SPECIE)
IMPORTED from VARIOUS COUNTRIES during the Year 1908—continued.

IMPORTED	from VARIOU	JS COUNTRI	es during the Year 1908	-continuea.	
ARTICLES, AND COUNTRIES WHENCE IMPORTED.	Quantities.	Value.	Artioles, and Countries whence Imported.	Quantities.	Value
Potatoes and Onions: United Kingdom		£ 3,109 81 499 280 75	Sugar—cont. Hefined: United Kingdom British Possessions Germany Other Foreign Countries Total	Cwts. 3,216 2 4,098 500 7,816	2,927 4 8,204 193 6,418
Provisions (including Bacon, Hams, Beef, and Pork): United Kingdom British Possessions Germany Holland		16,566 58 1,608 301	Tea: United Kingdom Gambia Windward Coast of Africa Foreign Countries Total	Cwts. 172 - 5 177	919 (a) 30 (a) 4 21 974
France Leeward Coast of Africa Other Foreign Countries Total	= = =	102 527 897 19,559	Telegraphic Materials: United Kingdom Germany Total	- · · · · · · · · · · · · · · · · · · ·	2,987 41 3,028
Rubber: Liberia Salt:	Cwts. 68 Tons.	91	Tobacco: Unmanufactured: United Kingdom Germany America	<i>Lbs.</i> 1,284,513 89,912 297,122	85,106 2,286 12,620
United Kingdom Germany Other Foreign Countries	4,443 358 249	19,800 2,178 461	Other Foreign Countries Total	1,695,880	702 50,664
Total Silk Goods : United Kingdom British Possessions	5,050 ——————————————————————————————————	16,484 1,222 20	Manufactured (including Cigars): United Kingdom Holland Germany Other Foreign Countries	<i>Lhs.</i> 17,696 2,586 2,334 225	3,758 489 580 89
Other Foreign Countries Total		152 164 	Total	22,841	4,866
Soap: United Kingdom British Possessions Germany Other Foreign Countries Total	Cwts, 3,642 4 136 50 3,832	(b) 8,176 15 120 38 (b) 8,844	Umbrellas: United Kingdom Germany Other Foreign Countries Total Wine: United Kingdom British Possessions	Gallons, 7,994 406	2,508 756 9 8,268
Spirits: Genera: United Kingdom Germany Holland Other Foreign Countries	Gallons. 5,882 76,147 58,578 9	4	Germany	4,068 2,674 2,499 1,071 18,712	865 828 704 961 6,888
Rum: United Kingdom Germany Holland Other Foreign Countries	140,611 Gallons, 70,887 54,131 16,653 5,534	4,926 6,295 1,846 383	Woollen Goods: United Kingdom British Possessions Germany Other Foreign Countries Total	=	8,698 84 2,680 1,434 12,781
Total	147,205	13,450	Bullion and Specie:	*******	
Other (including Cordials): United Kingdom British Possessions Germany Other Foreign Countries Total	=	7,306 3 1,097 536	United Kingdom Southern Nigeria Gambia Germany Teneriffe Leeward Coast of Africa Other Foreign Countries	- - - - - -	24,910 5,050 10,000 2,490,0 600 39,519 1,091
Sugar: Raw: United Kingdom	Crots. 88	78	Total TOTAL VALUE OF ALL ARTICLES IMPORTED (INCLUDING BULLION AND SPECIE.)	£81:	88,660 3,700

Note.—The figures given in the above Table are inclusive of Imports on account of the Imperial and Colonial Governments, but exclusive of transhipments.

(a) The value of an unstated quantity of 'bush' tea.

(b) Including the value (£56) of an unstated quantity of soap.

SIERRA LEONE:

No. 15.—QUANTITIES and VALUE of PRINCIPAL ARTICLES of DOMESTIC PRODUCE (including Bullion) Exported to various Countries during the Year 1908.

and the same part of the same	A CONTRACTOR AND TO THE				
ARTICLES, AND COUNTRIES TO WHICH EXPORTED.	Quantities.	Value.	ARTIOLES, AND COUNTRIES TO WHICH EXPORTED,	Quantities.	Value.
Benniseed: United Kingdom Gold Coast	Tons.	£ 84 /	Ivory: United Kingdom Germany	Lbs. 2,916 539	£ 870 221
Germany France Windward Coast of Africa	127 30 24	1,374 288 150	Total	3,455	1,091
Total	188	1,897	Mats: Gambia		35 305
Coffee: United Kingdom British Possessions Foreign Countries	Cwts. 12 15 161	21 44 368	Gold Coast Southern Nigeria Leeward Coast of Africa Other Foreign Countries	=	60 41 21
Total	188	433	Total		462
Cola Nuts (fresh and dried): United Kingdom Gambia Southern Nigeria Other British Possessions	Civits. 39 8,650 92 1	119 44,064 311 6 4,469	Palm Oil: United Kingdom British Possessions Germany Windward Coast of Africa Other Foreign Countries	Gallons. 443,870 1,383 29,849 12,806 1,729	33,079 118 2,098 1,003 153
Rufisque Goree Dakar	551 - 9,397	2,695 42,003	Total	489,637	36,451
Portuguese Possessions in West Africa } Windward Coast of Africa Other Foreign Countries	2,796 513 124	12,614 . 2,128 486	Palm Kernels: United Kingdom Germany Other Foreign Countries	Tons. 4,029 29,680 12	40,588 292,167 132
Total	28,235	108,895	Total	33,721	.332,887
Cotton, Raw: United Kingdom Ginger: United Kingdom British Possessions Foreign Countries	Cwts. 12,681 22 30	11,883 17 21	Peppor: United Kingdom British Possessions Dakar Other Foreign Countries	Cwts. 15 73 124 118	8 108 182 234
Total	12,783	11,871	Total	830	532
Grain: Rice: United Kingdom British Possessions Windward Coast of Africa Leoward , " Liberia Othor Foreign Countries	Bushels. 8 1,187 32,778 1,532 1,609 578	488 5,472 493 595	Piassava (a): United Kingdom Germany Total	Crots. 5,764 4,552 10,816	8,177 3,451 8,628
Total	37,692	7,206	Rubber: United Kingdom	<i>Lbs.</i> 80,026	7,892
Gum Copal; United Kingdom Germany	Crots. 890 15	4,847 101	Germany Total	92,016	9,872
Total	905	4,948	Bullion		il.
Hides: United Kingdom Germany Other Foreign Countries	=	692 1,480 280	TOTAL VALUE OF ALL AR- TIGLES OF DOMESTIC		9,849
Total		2,402	PRODUCE EXPORTED (INCLUDING BULLION)		vju4v

⁽a) The stalks of a South American palm, used for making brushes and street-sweeping machines.

No. 16.—RATES and AMOUNT of CUSTOMS DUTIES levied on PRINCIPAL DUTIABLE ARTICLES IMPORTED during the Year 1908.

PRINCIPAL DUTIABLE ARTICLES.	RATES OF DUTY LEVIED DURING THE YEAR 1908. (a)	AMOUNT RECEIVED.		
IMPORT DUTIES. Apparel (see also "Hats and Caps") ad ral. Bags, Empty ad ral. Beads per Gallon " " per dez. Qt. Bottles Books, Stationery, and Printed Matter-	(Bibles and newspapers, free : other,)	£ 1,315 96 605 380 813		

(a) West African produce is free of duty.

No. 16.—RATES and AMOUNT of CUSTOMS DUTIES levied on PRINCIPAL DUTIABLE ARTICLES IMPORTED during the Year 1908—continued.

PRINCIPAL I	DUTIABLE	ARTICL	es.	RATES OF DUTY LEVIED DURING THE YEAR 1908. (a).	AMOUNT RECEIVED.
IMPORT 1	Duties—c	ontinued		£ s. d.	£
oots and Shoes	•••		. ad cal.	~10°/, "·	486
Bread, or Biscuits : In barrels			. per 50 Lbs.	0 0 3	79
In other packages			. ad ral.	10%	
Butter			,,	10°/° 10°/°	420 213
andles		••••	100	0 5 0	213
Cartridges (Ball) for Ri	ines evolvers ar	od other I	per 100 Pistols "	0 2 6	62
" All other l	cinds		ad ral.	10°/_ J	
Cement			,,	10°/, 10°/,	317 20.311
Cotton Goods	• •••	•••	•• **	10%	373
Earthenware Flour:	• •••		,,	10%	•••
In barrels or half l	barrels or	bags or	per 50 Lbs.	003	
half bags			-		576
In other packages	• •••		ad ral.	10%	
Grain: Rice			ad ral.	10%	138
Haberdashery				10°/,	1,511
Hardware and Cutler	y (includi			(Tools and implements for	2,811
Pots, Electro-plated	•	nps,&c.)	•	prospectors and miners, Free.)	913
Hats and Caps	• •••		•• ;,	100%	287
Medicines and Drugs				0 0 6	414
Oil, Kerosen	pe	er Old W	ine Gallon (b)		6,679 502
Perfumery	. Passer	Home.	ad tal.	· · · · · ·	
Provisions (including Beef, and Pork)		mams,	} "	10°/。	1,554
Salt			per Ton	080	2,031
Silk Goods			ad ral.	10°/, 10°/,	147 264
Soap	• •••	•••	,,	10-7,	201
Spirits : Of or under strengt	h of 50°/	of pure)	١.	
alcohol as ascert	ained by	Tralles'	per Proof Gallon(c)		
hydrometer			1 4411011(0)	1'	70,448
The strength of ascertained by Tra	which ca alles' hydr	nnot be ometer	} per Gallon	4s. " " then 5s.	
Sugar: Unrefined			per Cwt.	0 2 6	_
Refined	•• •••	***	per cwi.	0 7 6	3,036
Tobacco:			"		
Unmanufactured		•••	per Lb.	5d.	36,807
Manufactured of al	1 kinds		ad "al.	0 2 0	2,229 278
Umbrelias Wine:	•• •••	•••	aa tal,	10	
Claret		•••	per Gallon		774
Other			,,	38.	1,531
Wood and Timber :			1 000 64	0 8 0	372
Lumber Woollen Goods		•••	per 1,090 feet ad val.	1	1.154
M OOTIER GOORS .	•• •••	•••		10	
	Тот	4	on Deser	RECEIVED ON ALL ARTICLES IMPORTED	162,953

Notes.—There are no Export Duties levied in Sierra Leone.

The rates of Customs Duty are the same for the British Protectorate in the hinterland as for the Colony of Sierra Leone. Goods that have paid duty on importation into the Colony may be removed into the British Protectorate without payment of further duty.

(a) West African Produce is free of duty.

(b) About 4ths of an Imperial Gallon.

(c) No allowance for under-proof.

(d) With an additional charge of 1d. per gallon or part thereof for each unit per centum of pure alcohol above 50°/o.

No. 17.—AMOUNT DEPOSITED in, and WITHDRAWN from, the GOVERNMENT SAVINGS BANK in each of the Years 1906, 1907, and 1908, with the NUMBER of DEPOSITORS and AMOUNT standing to their CREDIT at the end of each of those Years.

				N		Amount.	•
	YEA	RS.		NUMBER OF DEPOSITORS AT END OF YEAR.	Deposited.	Withdrawn.	Standing to Credit of Depositors at end of Year. (a)
1906	•••	•••	` 	4,991	£ 40,030	£ 34,975	68,805
1907	•••		•••	5,409	49,479	40,382	79,406
1908	· 	•••	'	5,640	49,437	50,584	. 79,947

⁽a) Exclusive of the interest accrued during each year.

471

No. 18.—Number of Post Offices, and Postal Revenue and Expenditure in each of the Years 1906, 1907, and 1908.

	YEAR	s.	NUMBER OF POST OFFICES,	Expenditure,		
1906			 No. 51	£ 8,179	£ 9,043	
1907	•••	•••	 51	8,767	9,792	
1908	•••	•••	 57	(a) 8,967	10,761	

⁽a) Excluding 1,688l. received from sale of postage and revenue stamps, and transferred to other Departments as Inland Revenue Stamp Duties.

No. 19.—ESTIMATED NUMBER of LETTERS, NEWSPAPERS, PARCELS, &c., DEALT WITH in each of the Years 1906, 1907, and 1908.

DELIVERY.	YEARS.	LETTERS.	POST CARDS.	NEWSPAPERS, BOOKPACKETS, SAMPLES, AND CIRCULARS.	PARCELS,	TELEGRAMS SENT.
Internal	1906 1907 1908	No. 221,802 271,981 314,903	No. . 7,417 9,111 10,184	No. 37,343 45,639 47,736	No. 5,565 6,929 7,152	No. 43,064 37,066 30,943
External (from and to places outside the Colony)	1906 1907 1908	524,408 538,853 522,561	128,631 145,326 91,855	178,855 215,038 275,360	20,607 23,982 23,295	Not stated.
Тотаг	1906 1907 1908	746,210 810,834 837,464	136,048 154,437 102,039	216,198 260,677 323,096	26,172 30,911 30,447	Not stated.

No. 20.—Number of Money Order Offices and Amount of Money Order Transactions between the Colony and Places Abroad in each of the Years 1906, 1907, and 1908.

NUMBER OF MONEY		AMOUNT OF MONEY ORDERS.												
			Issued in T	HE COLONY	•		PAID IN THE COLONY,							
YEARS.	ORDER OFFICES.		Payab	le in			Issue	d in						
		United Kingdom.	British Possessions.	Foreign Countries.	TOTAL.	United Kingdom.	British Possessions.	Foreign Countries.	Тотаь.					
1906	20	£ 34,286	£ 4,881	£ 11	£ 38,628	£ 1,924	£ 7,708	£ 987	£ 10,614					
1907	20	27,617	4,454	5	82,076	2,133	7,500	567	10,200					
1908	28	29,135	5,010	24	34,169	2,481	5,475	571	8,527					

Note.—The internal money order transactions (i.e., issued and paid in the Colony) were as follows:—

							INTERNAL MO	NEY ORDERS
		Yea	rs.				Isqued.	Paid.
1906	 	••	•••		••		£ 22,152	£ 23,543
1907	 	.,		••	••		40,803	32,985
1908	 	٠.			٠.		25,894	42,765

16189 P 2

No. 21.—LENGTH OF TELEGRAPH and TELEPHONE LINES in each of the Years 1906, 1907 and 1908.

			Length	of Line,	
Ye/	ARS.		Tèlegraphs.	Telephones.	
			Miles.	'Miles.	
1906			227	6	
1907	•••	•••	292	6	
1908	•••		292	6	

Note.—The only land telegraph line in the Colony belongs to the Government, and is in connection with the railway. The West African Direct Telegraph Co. have a telegraph station in Freetown connecting the Colony by cable with the rest of the world, via Bathurst (Gambia) towards the north, and via Accra (Gold Coast) towards the south. For the number of Government telegraph messages sent, see Table No. 19 on previous page.

No. 22.—STATISTICS of the GOVERNMENT RAILWAY for each of the Years 1906, 1907, and 1908.

	Years.												
		YEAR	15.			LINE OPEN AT END	Coaching Receipts (incoluding parcels, luggage, and sundry telegraph earnings).		Total.	Working Expenditure.			
						Miles.	£	£	£	£			
1906	•	•••	•••	•••	•••	227	21,752	40,406	62,158	55,769			
1907	•••	•••	•••	•••	•••	227	21,402	51,649	73,051	67,882			
1908	•••	•••	•••	•••	•••	227	20,507	50,992	71,499	81,695			
<u> </u>													

Note.—There are no private railways in the Colony.

(a) "Country produce" is included in "goods receipts."

AGRICULTURE.—Statistics of the acreage and production of crops are not available. For the quantities and values of principal articles of domestic produce exported, see Table No. 15, p. 449.

No. 23.—Number of various kinds of Live Stock in each of the Years 1906, 1907, and 1908.

	Y	árs,			Horses,	Horned Cattle,	Shrep.	Pigs.
1906			•••	•••	39	1,055	463	183
1907	•••	•••	•••	•••	42	1,873	688	128
1908	•••	•••	•••	·	68	1,324	864	72

SIERRA LEONE.

No. 24.—AVERAGE PRICES of VARIOUS ARTICLES of USE or CONSUMPTION in each of the Years 1906, 1907, and 1908.

							Average Prices.
		ARTIC	LES.				1906-7-8.
							£ s. d.
Wheaten Flou	r		•••	ner E	arrel	of 196 Lbs	2 2 0
Wheaten Brea		***	•••		•••	per Lb.	0 0 3
Horned Cattle		•••	•••	•••	•••	Each	3l. to 6l.
Horses		***	•••	•••	•••	,,	5l. to 10l.
Sheep		•••	•••	•••	•••	,,	8s. to 1l.
Goats		•••		•••	•••	,,	7s. 6d. to 10s.
Swine		•••	•••	***	•••	,,	15s, to 1l.
Milk (fresh)	•••	•••	•••	•••	•••	per Pint	0 0 6
Butter, Fresh		•••		•••	•••	per Lb.	0 1 8
	n tins)	***	•••	•••	•••	. "	0 1 8
Cheese		•••	•••	•••		,,	0 1 6
Beef:	•••					.,	
Fresh		•••		•••	•••	**	0 0 9
Salt		•••	***			,,	0 0 5
Mutton		•••	•••		•••	,,	0 0 9
Pork (fresh)		•••	•••	•••			0 0 8
2145		•••	***			**	0 0 6
Rice. Indian			•••	•••		per Cwt.	0 12 0
Telec, Intelest (71 111111111111111	• •••	•••			•	19s. to 12s. (av. 8s.)
African			***			per Bushel	in 1906-7; 8s. to
" Airican	•••	•••	•••			•	12s. 6d. in 1908.
						73	21d. in 1906-7;
Potatoes, Iris	h	•••	•••	***	•••	per Lb.) 2d. in 1908.
Sw	eet					"	0 0 1
Coffee, Raw		•••				"	0 0 5
******	ed and Grou	nd			•••	"	0 1 3
m ',					***	"	2s. to 3s. 6d.
Tea	•••	•••	•••	•	•••	.,	6d. in 1906-7:
Sugar		•••	•••	•••	• 1•	*1	1 4d. in 1908.
Salt						per Bushel	0 2 7
	•••	•••	•••	•••			(3s.6d. to 4s.in 1906-7
Wine, Port, o	r Sherry	•••	•••	***	•••	per Bottle	3s. 6d. to 4s. 6d. in 190
							1 1s. to 1s. 3d. in 1906-
" Claret		•••	•••	• • •	•••	23	1s, to 2s. in 1908.
Brandy		•••					0 5 6
		•••	•••	•••	oor D	ozon Bottles	0 9 0
Tobacco, Unx			•••	•••	po. 2.	per Lb.	0 1 2
Tookcoo, On	TIBITAT POPUL	ou ***	•••	•••	•••	1	l .

No. 25.—AVERAGE RATES of WAGES for VARIOUS DESCRIPTIONS of LABOUR in each of the Years 1906, 1907, and 1908.

							RATES OF WAGES.
		1906-7-8.					
Domestic: Male servants employed to the cooks Women Servants employed Children (a)				 	 	per Month " " " "	20s, to 30s, 30s, to 40s, 10s, to 15s, 4s, to 5s.
Practial: Ordinary Labourers (b): Near towns or villages In more rural places	3 		•••	 	 	11 a	{ 8s, in 1906-7. 10s, in 1908, 4s, in 1906-7. 5s, in 1908.
Trades: Blacksmiths Carpentors Coopers Masons, Bricklayers, and Paintors Shoemakers and Tailors	 Plast	orors		 	 	per Day	2s, 6d, to 3s. 2s, 6d, to 3s. 6d. 2s, 6d, to 4s. 6d. 2s to 3s. 2s, to 3s. 2s, to 3s. 6d.

⁽a) With food and clothes.

⁽b) With food, viz., about a bushel of rice per month,

GAMBIA.

No. 1.—AREA, and POPULATION of each Sex according to the CENSUS taken in each of the Years 1891 and 1901.

						Popul	LATION,					
DISTRICT.	AREA.	Census of 1891.					Census of 1901.					
		White.	Coloured.	Males.	Females.	TOTAL.	White,	Coloured.	Males,	Females.	TOTAL.	
Bathurst	Sq. Miles. 5	No. 62	No. 6,177	No. 2,841	No. 3,398	No. 6,239	No. 193	No. 8,614	No. 4,911	No. 3,896	No. 8,807	
Ceded Mile	42	_	4,207	1,806	2,401	4,207	_	2,211	1,184	1,927	2,211	
British Kommbo	15	_	1,705	846	859	1,705	_	1,641	823	818	1,641	
McCarthy's Island	7	2	904	499	407	906	5	797	470	332	802	
Total	69	64	12,993	5,992	7,065	13,057	198	18,263	7,388	6,073	13,461	

Note.—The figures in the table are exclusive of the area and population of certain territories adjacent to the Colony which were established as a Protectorate prior to the passing of an Ordinance in 1902 (No. 7 of 1902) under which all parts of the Colony, except the Island of St. Mary (Bathurst District) were placed under the Protectorate system of administration.

The total area of the Colony and Protectorate is 3.619 square miles, and the population was estimated to number 160,807 persons at the end of 1908.

No. 2.—Number of Births, Deaths, and Christian Marriages Registered in each of the Years 1906, 1907, and 1908.

YEARS,	Віктня.	Deatus.	CHRISTIAN MARRIAGES. (Bathurst only.)
1906 (a) 1907 1908	No. 338 5,591 4,126 (b)	No. 359 4,068 2,902 (<i>b</i>)	No. 22 29 19

(a) The above particulars for Births and Deaths for 1906 relate to Bathurst, and the Protected Districts of British Kommbo, Ceded Mile and McCarthy's Island only—the returns from the outlying Protected Territories not being available. The figures for later years relate to the Colony and Protectorate of Gambia.

(b) Exclusive of births and deaths in the Protectorate Districts of South Bank and Upper River Province.

No. 3.—NUMBER of STATE-AIDED PRIMARY SCHOOLS and of SCHOLARS of EACH SEX on the SCHOOL REGISTERS and AVERAGE ATTENDANCE at SCHOOLS, in each of the Years 1906, 1907, and 1908.

YEAT	ъs	Number of	Sc	Scholars on Registers.						
	Sоноог		Males.	Females.	TOTAL.	AVERAGE ATTENDANCE.				
1906		7	No. 1,225		No. 1,225	No.				
1907	•••	8	1,5	281	1,281	Cannot be stated.				
1908		8	1,8	311	1,811)				

Note.—In addition to the above, there were also 2 other schools (1 Secondary and 1 Technical school) with 38 scholars on the rolls at the end of 1908.

RIA 455

No. 4.—Number of Persons Apprehended or Summoned, Convicted, and Acquitted in each of the Years 1906, 1907, and 1908.

NUMBER OF PERSONS	Number of Persons Apprehended or Summoned											
	,			Number o	F PERSONS C	ONVICTED.		Number				
		YEARS	For Larceny.	For other Offences against Property.	For Offences against the Person.	For other Offences.	TOTAL.	OF PERSONS ACQUITTED OR DISCHARGED.				
In Inferior Courts .	{	1906 1907 1908	12 18 20	10 6 3	24 14 26	44 131 82	90 169 131	71 72 61				
In Superior Courts .	{	1906 1907 1908	1 8 2	$\frac{3}{2}$	5 8 5	2 2 3	11 18 12	4 9 (a) 14				

⁽a) Including two persons who were found to be insane.

No. 5.—Total Gross Amount of the Public Revenue and Expenditure in each of the Years 1906, 1907, and 1908.

	. —	1906.	1907.	1908.
REVENUE Expendit		£ 65,430 56,900	£ 65,892 57,729	£ 57,898 61,097

No. 6.—Gross Amount of the various Branches of Public Revenue and Expenditure during the Year 1908.

Branchi	s or Re	VENUE.		Λ	GROSS MOUNT.	Branches of Expenditure.		GROSS AMOUNT.
					£			£
Customs:						THE GOVERNOR	•••	3,630
Import Duties			•••	•••	33,410		•••	1,127
	•••		•••	•••	10,654	Protectorate (Administration)		6,261
Buoyage and Wharfo			•••	•••	876			1,115
Licences:	50 20 400	•••	•••	•••				589
a			•••		1,314			2,337
Other	•••	· ···	•••	•••	495			1,650
Fines, Forfeitures, a	Food	· ···	***		718			4,691
rines, rorientures, ai Rents :	10 1.00a	•••	•••	•••	110		•••	1,447
		Magazin			108			4,764
Warehouse and Pe				•••	394	miculous testa and protesting		911
Market Dues	• • • • • • • • • • • • • • • • • • • •	-	•••	•••	54			104
Other Rents			•••	•••	684	1 2		942
	•••		•••	•••	163		••• •••	400
Sale of Crown Lands			•••	•••				678
Sale of Stores, Prese	nts, &c.	•••	•••	•••	568		••• •••	1,934
Interest on Surplus I	Funds in	vested	•••	•••	1,253	Outonitit Billion is polyar surrent		1,001
Government Vessels	(freight	and pass	ages)	•••	61	Public Works.		0.707
Protectorate:	-					1 LOCULTURE III III III	••• ···	3,737
Traders' Licences			•••	•••	1,224			8,274
Hut Tax			•••	•••	3,512		•••	6,587
Farm Rents			•••	•••	914	1 000 011100	•••	757
Pasturage Fees			•••		159		•••	107
Court Fines		• •••	•••	•••	779		•••	158
Royalty on Timbe				•••	75	Interest on Savings Bank Deposits		105
Other Receipts			•••	•••	421			8
Miscellaneous		,		•••	62	Printing and Stationery for Departments		670
WITHCHIRTICOUS ***			•••	•••	٠			637
						London School of Tropical Medicines	•••	100
								149
			•					10
								100
								F 05
								′ :-1
						Volunteer Corps	•••	4
						Drawback, &c		711
						Miscellaneous		
TOTAL				•	57,898	TOTAL		51,09

16189

456 GAMBIA.

Public Debt. 1906-7-8.—Nil.

No. 7.—Number and Tonnage of British and Foreign Vessels Entered and Cleared in each of the Years 1906, 1907, and 1908.

Ī	ENTERED.									CLEARED.								
		YE	ARS.		BRITISH.		BRITISH. FOREIGN.		TOTAL.		Вкітієн.		FOBEIGN.		TOTAL.			
l					Vessels.	Tons.	Vessels	Tons.	Vessels.	Tons.	Vessels.	Tons.	Vessels.	Tons.	Vessels.	Tons.		
	906 .		•••	•••	75	128,536	139	75,524	214	204,060	74	126,629	134	73,826	208	200,455		
1	907 .	••	•••	•••	88	155,652	157	74,564	245	230,216	86	148,851	157	74,717	243	223,568		
1	.908	••	•••		81	150,668	122	58,669	203	209,337	82	150,619	124	58,485	206	209,104		

No. 8.—Number and Tonnage of Sailing and Steam Vessels of each Nation Entered and Cleared during the Year 1908.

					ENTI	ERED.		******	CLEARED.						
Nation. Ves	ALITY SELS.	OF	Sailing,		STEAM.		Тот	TAL.	SAIL	ING.	STE	EAM.	TOTAL.		
			Vessels.	Tons.	Vessels.	Tons.	Vessels.	Tons.	Vessels.	Tons.	Vessels.	Tons.	Vessels.	Tons.	
British			7	209	74	150,459	81	150,668	9	251	78	150,368	82	150,619	
Russian			-	- !	2	2,196	2	2,196	_	-	2	2,196	2	2,196	
Swedish	•••		1	224	1	844	2	1,068	-		1	844	1	844	
Norwegian	ı	•••	-	-	1	897	1	897	-	-	2	1,793	2	1,798	
Danish	•••	•••	-		10	10,239	10	10,239	_		9	9,083	9	9,083	
German	•••		-	-	13	13,705	13	13,705	_	-	12	12,165	12	12,165	
French	•••		42	931	39	22,044	81	22,975	45	977	40	23,838	85	24,815	
Portugues	е		3	518	-	_	3	518	3	518	_		3	518	
Greek		·· ·	-		5	6,506	5	6,506	_		5	6,506	5	6,506	
American			ő	565	_	-	5	565	5	565	-		5	565	
То	TAL		58	2,447	145	206,890	203	209,337	62	2,311	144	206,793	206	209,104	

No. 9.—NUMBER and TONNAGE of BRITISH and FOREIGN VESSELS ENTERED and CLEARED from and to EACH COUNTRY, with CARGOES and in BALLAST, during the Year 1908.

Countries		With (ARGOES.			In Ba	LLAST.		Wյтн	Cargoes	and in B	WITH CARGOES AND IN BALLAST.			
FROM AND TO WHICH ENTERED OR	Bri	тівн.	For	EIGN.	Brit	чвн.	For	eign.	Bri	TISH.	For	EIGN.			
CLEARED.	Vessels.	Tons.	Vessels.	Tons.	Vessels.	Tons.	Vessels.	Tons.	Vessels.	Tons.	Vessels.	Tons.			
						ENT	ered.								
United Kingdóm	32	67,830	3	2,998	3	4,363	6	6,976	35	72,193	9	9,974			
British Possessions : Sierra Leone	28	61,799	_	_	_	_	_	_	28	61,799	-	_			
Foreign Countries : Sweden	_	_	1	224	_	_	1	844	_	_	2	1,068			
Germany	6	9,842	12	12,165	_	_	_	_	6	9,842	12	12,165			
France	1	1,339	21	23,974	-	-	_	_	1	1,339	21	23,974			
Algeria	-		-		-	-	1	1,152	-	-	1	1,152			
French West Africa	9	3,936	54	5,793	-	_	19	325	9	3,936	78	6,118			
Grand Canary	_	_	-	-	1	91	-	-	1	91	-				
Portugal	-	_	1	1,156	-	-	_	-	-	-	1	1,156			
Portuguese West }	-	_	1	848	-	-	_		-	-	1	848			
Italy		_	-		1	1,468	-		1	1,468	_	_			
Liberia	-	-	1	845	-	/	1	1,369	-	-	2	2,214			
TOYALS OF BRITISH AND OF FOREIGN	76	144,746	94	48,003	5	5,922	28	10,666	81	150,668	122	58,669			
$egin{array}{c} ext{Vessels} \ ext{Tons} \end{array}$		192,	170 749			16,	33 588			209	203 ,337				
					Paritin 1922	CLEA	RED.								
United Kingdom	28	61,799	-	_	- 1	_	-	-	28	61,799	-				
British Possessions : Sierra Leone	37	76,566	_	_	_	-	_	-	37	76,566	_	_			
Foreign Countries:	_	_	1	1,056	_		_	_	_	_	1	1,056			
Denmark	-	_	1 }	925	-	-	_	-			1	925			
Holland	1	1,106	1	1,237	_	-	_	-	1	1,106	1	1,287			
France	4	5,492	24	26,949	-	-	_	-	4	5,492	24	26,949			
French West Africa	5	3,811	61	14,798	6	172	17	471	11	3,983	78	15,264			
Portugal	1	1,673	_	-	_	-	_	-	1	1,673	-				
Portuguese West }	-	-	12	12,165	-	-	7	889	<u></u>	_	19	13,054			
TOTALS OF BRITISH AND OF FOREIGN	76	150,447	100	57,125	6	172	24	1,860	82	150,619	124	58,485			
(Vessels	176			30				206							
TOTAL Tons		176 207,572				1,532				209,104					

Note.—Bathurst is the only port of entry or clearance within the Colony.

458 GAMBIA.

No. 10.—Total Value of the Imports and Exports of Merchandise, and of Bullion and Specie, in each of the Years 1906, 1907, and 1908.

		Imports.		Exports.				
YEARS.	Merchandise.	Bullion and Specie.	Total.	Merchandise.	Bullion and Specie.	Total.		
1906	£ 280,489	£ 167,168	£ 447,657	£ 299,252	£ 129,426	£ 428,678		
1907	295,703	149,656	445,359	290,648	117,828	408,476		
1908	245,450	145,290	390,740	271,658	102,480	374,138		

No. 11.—Total Value of Imports and Exports (including Bullion and Specie) from and to Each Country, distinguishing the Exports of Domestic and other Produce, during the Year 1908.

				Exports.			
Countries.		IMPORTS.	Produce of Gambia,				
United Kingdom		£ 133,825	£ 22,570	£ 28,626	£ 51,196		
British Possessions : Sierra Leone Nigeria Gold Coast		78,134 5,058 2	2,382 48 —	847 12,813	3,229 12,361 —		
Total British Possessions		83,194	2,430	13,160	15,590		
TOTAL BRITISH EMPIRE		217,019	25,000	41,786	66,786		
Foreign Countries: Donmark		19,294 1,393 159 115,706 34,209 2,537 423	6,622 8,365 11,729 205,066 301 5,176 97 —	62,272 7,538 — 180 6 — 60,996	6,622 8,365 11,729 267,338 7,839 5,176 277 6		
Тотаь	•••	390,740	262,356	111,782	374,138		

No. 12.—QUANTITIES and VALUE of PRINCIPAL ARTICLES (including BULLION and SPECIE) IMPORTED from VARIOUS COUNTRIES during the Year 1908.

ARTICLES, AND COUNTRIES WHENGE IMPORTED.	Quantities.	Value.	ARTIGLES, AND COUNTRIES WHENCE IMPORTED.	Quantities.	Value.
Apparel (see Wearing Apparel). Ammunition (see also "Gunpowder"): United Kingdom Foreign Countries	_	£ 580 33	Beads: United Kingdom British Possessions Gormany Franco Other Foreign Countries	=	£ ' 198 3 682 414 74
Total	_	613	Total	_	1,401
Bags (empty): United Kingdom France Portuguese Possessions	=	2,786 1,033 3	Beer, Ale and Porter: United Kingdom Foreign Countries	Gallons, 1,838 316	307 45
Total	_	3,822	Total	2,154	352

479

No. 12.—QUANTITIES and VALUE of PRINCIPAL ARTICLES (including BULLION and SPECIE) IMPORTED from VARIOUS COUNTRIES during the Year 1908—continued.

ARTICLES, AND COUNTRIES WHENCE IMPORTED.	Quantities.	Value.	ARTIOLES, AND COUNTRIES WHENCE IMPORTED.	Quantities.	Value.
Boats and Canoes: France French Possessions Portuguese Possessions	_	£ 252 80 286	Drugs and Chemicals: United Kingdom British Possessions Germany France		£ 831 5 129 263
Total	_	618	Other Foreign Countries		23
Boots and Shoes: United Kingdom Sierra Leone France French Possessions Other Foreign Countries		937 8 781 321 72 2,119	Flour: United Kingdom France French Possessions Total		1,251 193 2,654 113 2,900
Bread: United Kingdom France	Cwts. 449 2,962 3,411	473 2,612 3,085	Furniture: United Kingdom Sierra Leone Germany France Other Foreign Countries	=	382 8 99 202 121
Bricks:	Nυ. 127,932	817	Total		812
Candles: United Kingdom Germany Other Foreign Countries	Cwts. 259 96 38	591 205 56	Grain: Corn: United Kingdom Sierra Leone Foreign Countries	Bushels. 13,204 71 530	2,239 17 124
Total	393	852	Total	13,805	2,380
Cement: United Kingdom Holland France Total	Barrels. 756 56 663 1,475	417 36 240 693	Rice: United Kingdom Sierra Leone Germany Franco French Possessions	Cwts. 28,193 204 14,311 35,738	12,890 105 7,101 17,668
Coal: United Kingdom France	Tons. 1,481 100 123	2,594 151 210	Total Gunpowder (see also "Ammunition"):	Barrels.	37,764
French Possessions Total	1,704	2,955	United Kingdom France	242 17	608
Coffee, Raw: United Kingdom Sierra Leone France	Lbs. 131 2,161 1,091	8 59 44	Total Guns and Pistols : United Kingdom Sierra Leone	No. 187	648 376 10
Total	3,383	106	Germany France Other Foreign Countries	651 413 76	241 178 54
Jola Nuts: Sierra Leone	Lbs. 1,060,820	89,724	Total	1,328	(a) 983
Corduge and Rope: United Kingdom Germany France		399 26 490	Haberdashery: United Kingdom Sierra Leone Germany France Fronch Possessions	- - - -	2,686 105 258 501 124
Total		915	Other Foreign Countries Total		3,721
Cotton Manufactures (see also "Wearing Apparel"): United Kingdom Sierra Leone Gernany France French Possessions Other Foreign Countries	= = = =	57,261 53 834 9,661 941 121	Hardware and Cutlery: United Kingdom Sierra Leone Germany France Other Foreign Countries		7,431 1 768 2,406 38
· Total		68,871	Total		10,644

16189

(a) Sic in original.

P 6

460 GAMBIA.

No. 12.—QUANTITIES and VALUE of PRINCIPAL ARTICLES (including BULLION and SPECIE) IMPORTED from VARIOUS COUNTRIES during the Year 1908—continued.

ARTICLES, AND COUNTRIES WHENGE IMPORTED.	Quantities.	Value,	ARTICLES, AND COUNTRIES WHENCE IMPORTED.	Quantities.	Value,
Iron Bars : United Kingdom Germany France	Cwts. 740 1,456 401	£ 326 797 188	Spirits—cont. Cordials: United Kingdom France Other Foreign Countries	Gallons. 616 2,328 382	£ 219 618 99
Total	2,597	1,311	Total	3,326	936
Machinery: United Kingdom France Other Foreign Countries Total	=	341 361 188 890	Gin: United Kingdom Germany Holland France	Gailons. 86 9,500 7,606	34 1,623 1,267 4
Oil:		 , , -	Total	17,204	2,928
Cotton Seed: United Kingdom Germany Total	7 Allons, 25,987 1,400 27,387	3,083 154 3,237	Rum: United Kingdom Germany Other Foreign Countries	Gallons. 2,775 2,094 225	287 199 100
	Gallons.		Total	5,094	586
Kerosine: United Kingdom Germany Portuguese Possessions	1,901 27,992 2,400	107 1,385 120	Whiskey: United Kingdom	Gallons. 1,218 63	644 12
Total	32,293	1,612	Germany	1,281	656
Paint and Varnish: United Kingdom Sierra Leone Germany France Total	-	812 2 66 319	Stationery: United Kingdom Sierra Leone France Other Foreign Countries Total	 	841 6 458 39
Perfumery:			10011		
United Kingdom Sierra Leone Germany , France	=	370 1 324 505	Sugar: United Kingdom France Other Foreign Countries	Cwts, 253 5,025 215	286 4,354 198
Other Foreign Countries Tota		1,210	Total	5,498	4,838
Provisions: United Kingdom Sierra Leone Germany	=	2,177 38 227	Tea: United Kingdom Foreign Countries Total	Lbs. 540 216	39 17 56
France Other Foreign Countries	_	1,173 177	Tobacco :	=	
Total Salt: Germany	Tons.	3,792	Manufactured and Un- manufactured: United Kingdom Germany France America Other Foreign Countries	Lbs. 114,516 59,621 940 10,146	3,709 1,801 83 333
Portuguese Possessions Total	1,526	1,250	Total	185,260	5,987
Soap: United Kingdom France French Possessions	Cwts. 1,815 2,890 24	1,245 1,892 21	Wearing Apparel: United Kingdom Germany France French Possessions Portuguese Possessions		2,250 226 867 524 117
Total	3,729	3,159	Total		3,964
Spirits: Brandy: United Kingdom Germany France	2		Wine: United Kingdom France French Possessions Other Foreign Countries	14,174 3,175	459 1,278 238 32
Total	180	138	Total	20,155	2,002

No. 12.—QUANTITIES and VALUE of PRINCIPAL ARTICLES (including BULLION and SPECIE)

IMPORTED from VARIOUS COUNTRIES during the Year 1908—continued.

ARTICLES, AND COUNTRIES WHENCE IMPORTED.	Quantities.	Value.	ARTICLES, AND COUNTRIES WHENCE IMPORTED.	Quantities.	Value.
Wood and Timber: Lumber: United Kingdom Sierra Leone Germany France Portuguese Possessions	Feet. 107,072 2,426 33,788 18,807 9,291	£ 1,049 27 257 342 93	Woollen Manufactures (see also "Wearing Apparel"): United Kingdom France Other Foreign Countries	=======================================	£ 391 280 56
Total	171,384	1,768	Total	_	737
Other, Unmanufactured: United Kingdom France French Possessions Portuguese Possessions	·	742 254 63 987	Bullion and Specie : Specie: United Kingdom		15.368
Total	-	1,2' 6	Sierra Leone Nigeria	_	37,434 5,000
Manufactured (except Furniture):			France French Possessions	=	57,027 30,461
United Kingdom Sierra Leone France Other Foreign Countries	_ _ _	504 12 470 88	Total		145,290
Total		1,074	TOTAL VALUE OF ALL ARTICLES IMPORTED (INCLUDING SPECIE)	£390),740

No. 13.—QUANTITIES and VALUE of PRINCIPAL ARTICLES of DOMESTIC PRODUCE EXPORTED to VARIOUS COUNTRIES during the Year 1908.

ARTICLES, AND COUNTRIES TO WHICH EXPORTED	Quantities.	Value.	ARTIOLES, AND COUNTRIES TO WHICH EXPORTED.	Quantities.	Value.
Calabushes, Empty: Sierra Leone French Possessions Total		£ 1,246 1 1,247	Oil—Palm : Sierra Leone French Possessions Total	Gallons. 20 287 257	£ 29 31
Ground Nuts: United Kingdom British Possessions Denmark Germany Holland France Portugal Total	70ns. 773 7 1,104 1,115 1,755 26,601 609	8,238 67 6,622 8,364 11,729 204,888 5,176	Palm Kernels: United Kingdom	Cwts. 7,810	3,488
Hides: United Kingdom France	No. 30,976 704	6,487 146	Rubber: United Kingdom	Lbs. 18,568	1,163
Total Live Stock: Sierra Leone	No. 359	6,633	Wax: United Kingdom	Lbs. 78,469	3,036
Portuguese Possessions Total	31 390	1,118	TOTAL VALUE OF ALL ARTICLES OF DOMESTIC PRODUCE EXPORTED	£262	,356

462 GAMBIA.

No. 14.—RATES and AMOUNT of CUSTOMS DUTIES levied on PRINCIPAL DUTIABLE ARTICLES IMPORTED and on ALL DUTIABLE ARTICLES EXPORTED during the Year 1908.

		Duti	ABLE 4	ARTIO	les.			RATES OF DUTY LEVIED DURING THE AMO YEAR 1908.	
		Tw	PORT I) 	 :			£ s. d.	£
Coffee		~ 115		, , , , , ,	•	12/21	r 100 Lbs.	0 5 0	. 8
Cola Nu	+a	•••	•••	•••	•••		per Lb.		.312
Grain:		•••	•••	•••	•••		per Crut.		,960
Guns, ai		Ja . D.	ooob lo	adina	•••	•••	Each	l iŏŏ lı	•
Guns, ai	ia Fisk		her		•••	•••			270
C		O.		•••	•••	•••	non 17 1.	0 0 1	115
Gunpow		•••	•••	•••	•••	•••	per Lb.		107
Malt Lic	luors	•••	•••	•••	•••	•••	per Gall.		101
								Paints, Turps, Kerosine (b) and other	
Oils							per Gall.	burning oils, not being edible, 3d.;	,124
•	•••	•••	•••	•••	•••	•••	por auto.	other in bulk not less than one gal-	,
								$\{ \{ lon, 6d, \} \}$	
Salt	•••	•••	•••	•••	•••	•••	per Ton	0 5 0	407
Spirits :								1	
	st Janu		$23rd$ Λ	lay:				111	
Unsw	eetened	l :		-				l li	
Bran	dy or V	Vhiske	7:					l Ni	
Of	or un	der st	rength	of	121°)			l li	
u	nder p	roof b	v Syke	es' hv	dro- \	ner	Imp. gall.	0 4 0 (0)	
ır	eter	•••			\		1.5		
	r kinds		•••	•••	••••			 	
	the st		of 19	220 111	f rohe			l II	
	roof by				,uoi }		**	0 4 0(d)	
Smoot	ened	DJACO	1131110	moter	,			0 4 0	
	4th Ma	u to 91	of Dans		•••		"	0 1 0	
	ectened		st Dece	moer :				1 5,	348
	r unde				0 -6)			l li	
01.0	ohol by	Tenlla	ololigui	1 01 90	. 01 }		,,	0 4 2	
							"	1	
	reater s						,,	0 0 1	
	rovided							1	
	(other							1	
	unders							1	
	ment w							1	
	ld. for]]	
	below	50° do	wn to	a mic	imum	ı] }	
	of 30°,	after w	hich n	io abat	ement	5] [
	was all							1	
	ened		•••	•••	•••		11	0 4 2	
Sugar (•••	•••			per Lb.		572
Tobacco				•••			, ,,	0 0 4	
	Man	ufactur	ed	•••	•••		"	0 1 6	297
	Ciga	rs	•••	•••	•••		"	0 2 0	
Wine				.,•			ver Gall.	(Claret in hulk in nackages of not lead)	0#0
ише	• •••	•••	•••	•••	•••	•	per tratt.	than 20 gallons 1s.; other Wines, 2s.	070
Articles	paying	ad rai	lorem d	uties			ad val.	5%	820
			-		•••			10 10	
								1	
			Total	Amou	NT OI	r Du	ту Receiv	VED ON ALL ARTICLES IMPORTED 33,	410
		Ex	PORT	Duty.					
Ground	Nuts						per Ton	0 6 8 (c) 10.	654

Note.—No duties are levied on goods passing between the Colony and the Protectorate on which import duties have

No. 15.—Amount Deposited in, and Withdrawn from, the Treasury Savings Bank in each of the Years 1906, 1907, and 1908, with the Number of Depositors and Amount standing to their Credit at the end of each of those Years.

					Amount.					
	YEA	RS.		NUMBER OF DEPOSITORS AT END OF YEAR.	Deposited.	Withdrawn.	Standing to Credit of Depositors at end of Year, including Interest credited.			
1906	•••			320	£ 2,997	£ 3,217	£ 4,712			
1907		•••	•••	369	2,183	2,136	4,877			
1908	•••	•••	•••	417	2,820	3,882	3,917			

Note.—No duties are levied on goods passing between the Colony and the Protectorate on which import duties have already been paid.

(a) The importation of bounty-fed sugar from certain Countries was prohibited.

(b) Petroleum, Rock oil, Kerosine or Paraffin giving off an inflammable vapour at a temperature of less than 95° F. is prohibited (Ordinance No. 7 of 1905.)

(c) And so in proportion for any greater strength.

(d) And so in proportion for any greater or lesser strength.

(e) No export duty is levied on the ground nuts imported from places "beyond the seas" and re-exported within twelve months from the date of importation.

No. 16.—NUMBER of POST OFFICES and POSTAL REVENUE and EXPENDITURE in each of the years 1906, 1907, and 1908.

•	YEARS.	NUMBER OF POST	Post Office.			
		Offices.	Revenue.	Expenditure.		
	1906	No. 2	£ 1,317	£ 713		
	1907	2	745	770		
	1908	2	684	757		

!(a) The sums received from the sale of stamps, amounted to £1,228 in 1906, £609 in 1907, and £546 in 1908.

No. 17.—ESTIMATED NUMBER of LETTERS, NEWSPAPERS, PARCELS, &c., DEALT with in each of the Years 1906, 1907, and 1908.

Delivery.	YEARS.	Letters.	Post Cards.	Newspapers, Book Packets, Samples, and Circulars.	PARCELS.
Internal	1906 1907 1908	No. 2,353 1,245 2,395	No. 87 13 60	No. 496 248 224	No. 60 8 47
External (from and to Places outside the Colony)	1906 1907 1908	62,627 67,291 70,116	7,170 9,439 7,683	23,652 24,480 29,595	1,934 1,927 1,936
TOTAL	\begin{cases} 1906 \\ \ 1907 \\ \ \ \ \ \ \ \ \ \ \ \ \ \ \ \ \ \	64,980 68,536 72,511	7,257 9,452 7,743	24,148 24,678 29,819	1,994 1,935 1,983

No. 18.—NUMBER of MONEY ORDER OFFICES and AMOUNT of MONEY ORDER TRANSACTIONS between the COLONY and PLACES ABROAD in each of the Years 1906, 1907, and 1908.

		AMOUNT OF MONEY ORDERS.									
	Number of		Is-UPD IN TI	ie Colony		PAID IN THE COLONY.					
YEARS.	Money Order Offices.		Payab	le in		Issued in					
		United Kingdom.	British Possessions.	Foreign Countries.	TOTAL.	United Kingdom.	British Possessions.	Foreign Countries.	Total.		
1906	1	£ 828	£ 644	£ 154	£ 1,626	£ 190	£ 171	£ 203	£ 564		
1907	1	993	566	289	1,848	34	232	109	375		
1903	1	715	354	184	1,203	16	174	118	808		

TELEGRAPHS AND TELEPHONES.—The African Direct Telegraph Company has a station which connects Bathurst with all parts of the world. There is no Government Telegraph Office.

Most of the Public Offices are connected by telephone—there being 11 miles of line in operation in 1907 and 1908.

RAILWAYS .- There are no railways in the Colony.

AGRICULTURE.—Statistics of the acreage and production of crops are not available. For the quantities and values of the principal Colonial products exported, see Table No. 13, p. 461.

LIVE STOCK.—There were 3,851 horses and 82,781 horned cattle in Gambia at the end of 1907.

Later live stock particulars are not available.

16189 P 8

464 · GAMBIA.

No. 19.—Average Prices of various Articles of Use or Consumption in each of the Years 1903 and 1904.

	4			Average Prices.			
	ARTICLE	1903.	1904.				
Wheaten Flour Wheat Wheaten Bread Horned Cattle Horses Sheep Goats Swine Milk Milk, Condense Butter, Salt , Fresh Cheese Beef Mutto Pork Rice Coffee Tea Salt, Table (in le Brandy Beer Beer Brandy Beer Chobacco (Unma	 	p	per I	Bottl	196 Lbs. il Bushel per Lb. per Head " " e (\frac{1}{2}\text{pint}) per Tim- per Lb. her Bottle per Lb. " " " " " " " " " " " " " " " " " " "	£ s. d. 2 5 0 2 10 0 0 0 3 2l. to 2l. 5l. to 25l. 12s. to 10s. 6s. to 60s. 0 0 3 6d. to 9d. 0 1 0 0 1 6 0 0 9 0 1 0 0 1 8 0 0 1 3 3s. 6d. to 9d. 0 1 0 4s. to 6s. 0 1 0 9d. to 1s. 6d.	# s. d. 2 5 0 2 10 0 0 0 3 22. to 61. 51. to 25. 12s. to 21. 2s. to 10s. 6s. to 60s. 0 0 3 6d. to 9d. 0 1 0 0 1 6 0 0 9 0 1 0 0 1 8 0 0 1 1 0 1 3 3s. 6d. to 4s. 4d. to 6d. 0 1 0 4s. to 6s. 0 1 0 9d. to 1s. 6d.

Note.—Later particulars are not available.

No. 20.—AVERAGE RATES of WAGES for VARIOUS DESCRIPTIONS of LABOUR in each of the Years 1906, 1907, and 1908.

		RATES OF WAGES.
	DESCRIPTION OF LABOUR.	1906–7–8.
	Domestic per Month	10s. to 60s.
	Prædial per Day	1s. to 1s. 6d.
	Trades:	
	Shipwrights ,,	2s. 6d. to 6s.
i	Carpenters, Printers, and Masons "	2s. 6d. to 5s.
•	Blacksmiths "	3s. to 6s.
	Labourers , ,,	1s. to 2s.
•		•

DOMINION OF CANADA.

"Note.—In accordance with the provisions of Act No. 12 of 1906, which came into force on July 1st, 1906, the end of the fiscal year was changed from June to March—the period of the first fiscal year, under the Act, being for the nine months ended 31st March, 1907.]

No. 1.—AREA, and POPULATION of each Sex in EACH PROVINCE of the DOMINION of CANADA, according to the CENSUS taken in each of the Years 1891 and 1901.

[Extracted from the Canadian Census Returns].

-											
		. A	REA.			Popul	ATION.				
	Provinces.		ed for the of 1901.)	Ce	ensus of 189	1.	Census of 1901.				
	÷- ·	Land.	Water.	Males.	Females.	TOTAL.	Males.	Females.	TOTAL.		
	Quebec	27,912 2,184 370,191 64,327 88,279 101,521 196,327 456,997 456,997 349,109 532,635 349,109	40,354 10,117 73 	1,069,487 744,141 227,093 163,739 54,881 63,003 84,342 17,184 14,649 5,793	1,044,834 744,394 223,303 157,524 54,197 35,170 68,164 13,188 10,628 5,357	2,114,321 1,488,535 450,396 321,263 3109,078 98,173 152,506 30,372 25,277 11,150	1,096,640 824,454 233,642 168,639 51,959 114,160 138,504 37,302 36,886 13,250 23,084	1,086,307 824,444 225,932 162,481 51,300 64,497 116,707 30,083 28,990 12,429 4,135	2,182,947 1,646,898 459,574 331,120 103,259 178,657 255,211 67,385 65,876 25,679 27,219		
	TOTAL	3,519,819	(a) 125,755	2,460,471	2,372,768	4,833,239	2,751,708	2,619,607	5,371,315		

Note.—The Census of the North-West Provinces, which was taken in 1906, showed that the population of Manitoba in that year was 365,688, the population of the new province of Alberta being 185,412 as compared with 73,022 in 1901, and the population of the new province of Saskatchewan, 257,763, as compared with 91,279 in 1901. The boundaries of the new provinces of Alberta and Saskatchewan are not identical with those of the former provincial Districts.

The estimated population of the whole Dominion was 6,945,000 on June 30th, 1908.

(a) Exclusive of the area of territorial Seas, such as Hudson Bay, Ungava Bay, the Gulf of St. Lawrence, and the Bay of Fundy.

No. 2.—POPULATION of the PRINCIPAL CITIES and TOWNS in the DOMINION according to the CENSUS taken in each of the Years 1881, 1891, 1901, and 1906.

[Extracted from the Canadian Census Returns].

_		Population .	AT CENSUS OF	
PRINCIPAL CITIES AND TOWNS.	1881.	1891.	1901.	1906.
Ontario: Toronto (a)	96,196 31,307 36,661 155,288 62,446 36,100 41,353 11,485	181,215 144,154 48,959 219,616 63,090 38,487 39,179 11,373	208,040 59,928 52,634 267,730 68,840 40,832 40,711 12,080 27,010	No Census taken.
Victoria	5,925	-16,841	20,816 42,840	90,153
Winnipeg Saskatchewan :	7,985	25,639 3,778	5,620	10,408
Regina	· =	=	2,249 1,558	6,169 6,249
Calgary Edmonton	= :	=	4,091 2,626	11,967 11,167
Yukon: Dawson	'		9,142	-

...(a) The figures given represent the population of the City Municipality, exclusive of Suburbs.

BIRTHS, DEATHS and MARRIAGES: Complete information for the several Provinces of the Dominion is not available.

THIS VOLUME, IS TIGHTLY BOUND

No. 3.—Number of Immigrants (declared settlers), distinguishing Nationalities and Ports of Arrival, during the Nine Months ended 31st March, 1907, and in each of the Years ended 31st March, 1908 and 1909.

[Extracted from the "Annual Reports of the Department of Interior."]

									Nine Months ended	1908.	1909.
									31st March, 1907.	Years ended	31st March.
T		Na	TIONA	LITIES	3.						1 5
British :									No.	No.	No.
English		olsh	•••	•••	•••	•••	•••	•••	41,658	91,412	37,482
Scotch	•••	•••	•••	•••	•••	•••	•••	•••	10,729	22,223	11,810
Irish	•••	•••	•••	•••	•••	•••	•••	•••	3,404	6,547	3,609
	Total Pe	l Brit OSSESSI	ish (d ions)	OTHER 	THAN	FROM	BRITI	SH {	55,791	120,182	52,901
From British	Posse	ssions						•••	3,481	6,601	2,562
From United	States			•••	%		•••	•••	34,748	58,445	59,926
Austrians an	d Galie	einns							2,750	18,648	10,050
Germans		74161415	•••		•••		•••		1,903	2,377	1,340
Hungarians		•••	•••	•••	•••	•••	•••	•••	1,295	2,728	748
Scandinaviar	٠	•••	•••	•••			•••	•••	2,296	4,073	2,082
French		•••	•••	•••	•••	•••	•••	•••	1,314	2,671	1,830
Belgians	•••	•••	•••		• • • •	•••	•••	•••	650	1.214	828
Russians and	Finle	19020		•••	•••				2,976	7,493	4,216
Italians			•••	•••	•••	•••	•••	•••	5,114	11,212	4,228
Hebrew		•••	•••	•••	•••	•••	•••	•••	6,584	7.712	1,686
Japanese	•••	•••	•••	•••	•••	•••	•••	•••	2,042	7,601	495
Chinese	•••	•••	•••	•••	•••	•••	•••	•••	92	1,884	
Other Nation	-1:4:	•••	•••	•••	•••	•••	•••	•••			1,887
Other Nation	annes	•••	•••	•••	•••	•••	•••	•••	3,631	9,628	2,179
	To	ral al	L NAT	ILONAI	ITIES	•••	•••	•••	124,667	262,469	146,908
		Port	S OF	Arriv	AL.						
St. John	•••	•••	•••	•••	•••	•••	•••	•••	11,641	17,894	13,601
Quebec	•••	•••	•••	•••	•••	•••	•••	•••	41,537	112,324	44,070
Halifax	•••	•••	•••	•••	•••	•••	•••	•••	18,192	28,319	13,379
All other Por		•••	•••	•••	•••	•••	•••	•••	5,587	16,312	5,209
By ocean trav			in Un	ited St	ates	•••	•••	•••	13,051	29,308	10,817
From United	States	•••	•••	•••	•••	•••	•••	•••	34,659	58,312	59,832
	To	ral Al	L Po	RTS	•••	•••	•••		124,667	262,469	146,908

No. 4.-Number of Elementary and High Schools, Teachers, and Scholars on the Rolls and in AVERAGE ATTENDANCE, in the Province of Ontario in each of the Years 1906, 1907, and 1908.

[Extracted from the "Educational Reports for the Province of Ontario."]

	(Public	ELER c and Protest				eparate	High Schools (including Collegiate Institutes), (a)					
YEARS.	NUMBER	Number of	Sono	ROLLS.	тне	AVERAGE ATTEND-	Number	NUMBER NUMBER ROLLS.		AVERAGE		
		TEACHERS.	Males.	Females.	TOTAL.	ANCE, (b)	Sоноога.	TEACHERS.	Males.	Females.	TOTAL.	ATTEND- ANCE.
1906 1907 1908	6,240 6,268 6,334	9,762 9,893 10,085	230,236 229,794 233,301	218,424	448,218		142 143 145	719 750 795	13,336 13,799 14,731	16,532	29,392 30,331 31,912	18,078 18,485 19,862

(a) Exclusive of the normal college and normal and model schools for teachers-in-training.
 (b) Exclusive of Kindergarten and night school pupils.

No. 5.—NUMBER of ELEMENTARY and SUPERIOR SCHOOLS, TEACHERS, and SCHOLARS on the ROLLS and in Average Attendance, in the Province of Quebec in each of the Years ended 30th June, 1906, 1907, and 1908.

[Extracted from the "Educational Reports for the Province of Quebec."]

	ELEMENTARY SCHOOLS.							Superior Schools.(a)					
YEARS ENDED 30TH	Number	NUMBER OF	Son	OLARS ON ROLLS.	THE	Average	Number	Number	Son	OLARS ON ROLLS,	THE	Average	
JUNE.	OF SCHOOLS.	TEACHERS.	Males.	Females.	TOTAL.	ATTEND- ANCE.	OF SCHOOLS,	OF TEACHERS.	Males.	Females.	TOTAL.	ATTEND-	
1906 1907 1908	5,578 5,692 5,594	6,573 6,639 6,668	102,358 101,981 102,556		210,402 209,880 210,543	152,764	802 838 855	4,727 5,038 5,202	65,174 68,798 69,316	70,408 74,810,	.143,626	110,383 115,028	

(a) Including normal and annexed schools, model schools, and academies, but not colleges, schools for the deaf, dumb, and blind, schools of arts and manufactures, or night schools. The second of th

No. 6.—Number of Public Schools, of Scholars on the Rolls and in Average Attendance, in the Provinces of Nova Scotia, New Brunswick, Prince Edward Island, British Columbia, Manitoba, Alberta and Saskatchewan in each of the Years 1906, 1907, and 1908, so far as can be stated.

[Extracted from the various Canadian Provincial Educational Reports.]

		Number	NUMBER	Schola	RS ON THE	Rolls.	AVERAGE ATTEND- ANCE. 59,165 40,362 38,104 39,998 11,543 11,647 19,506 — 34,947 37,279 40,691 14,782 17,311
PROVINCES.	Period.	OF Schools.	OF TEACHERS.	Males.	Females.	TOTAL.	
Nova Scotia (a)	Year ended 31st July 1906 1907 1908	2,446	2,578 Inf	50,117 Cormation n	50,215 ot yet avail	100,532 able.	59,165
New Brunswick (b)	Term ended 30th June { 1906 1907 1908	1,762 1,766 1,767	1,879 1,873 1,861	30,913 30,289 30,600	29,768 29,262 29,795	60,681 59,551 60,395	38,104
Prince Edward Island	Year ended 31st Dec { 1906 1907 1908	471 476 476	578 572 580	10,196 10,213 9,449	8,790 8,823 8,563	18,986 19,036 18,012	11,543
British Columbia (o)	Year ended 30th June { 1906 1907 1908	374 —	690 —	14,524 15,347 17,162	13,998 14,692 16,152	28,522 30,039 33,314	_
Manitoba (d)	Year ended 31st Dec { 1906 1907 1908	1,847 1,943 2,014	2,365 2,480 2,526	Not	stated.	64,123 67,144 71,031	37,279
Alberta	Year ended 31st Dec 1906 1907 1908	_	_ _ Inf	14,701 17,707 ormation no	14,083 16,631 ot yet avails	28,784 34,338 able.	
Saskatchewan	Year ended 31st Dec \begin{cases} \\ 1906 \\ 1907 \\ 1908 \end{cases}	878 1,101	_ _ Info	16,376 19,454 ormation no	14,899 18,168 ot yet availa	31,275 37,622 ble.	15,783 19,841

No. 7.—Number of Patents Applied for, of Patents and Certificates Granted, of Caveats Filed, and of Assignments of Patents Registered, with Amount of Fees received, in each of the Years ended 31st March 1907, 1908, and 1909.

[Extracted from the "Reports of the Minister of Agriculture for the Dominion of Canada."]

		ENDEI IARCH		APPLICATIONS FOR PATENTS.	PATENTS GRANTED.	Certificates Granted.	CAVEATS FILED.	Assignments of Patents Registered.	Amount of Patent Office Fees Received.
				No.	No.	No.	No.	No.	Dollars.
1907	•••	•••	•••	7,077	6,121	634	285	3,003	169,549
1908	•••		•••	7,406	6,774	744	317	2,900	178,482
1909	•••	•••	•••	7,289	6,395	827	819	3,001	176,692

No. 8.—NUMBER of COPYRIGHTS, TRADE MARKS, INDUSTRIAL DESIGNS, TIMBER MARKS, and ASSIGNMENTS of the same REGISTERED, with TOTAL AMOUNT of FEES received, in each of the Years ended 31st March 1907, 1908, and 1909.

[Extracted from the "Reports of the Minister of Agriculture for the Dominion of Canada."]

	ears e 1st M			Copyrights Registered.	TRADE MARKS REGISTERED.	Industrial Designs Registered,	TIMBER MARKS REGISTERED.	Assignments Registered.	FEES REORIVED.
ì				No.	No.	No.	No.	No.	Dollars.
1907	•••	•••		1,228	1,119	125	47	282	38,107
,1908	•••	•••		1,240	848	182	88	186	30,078
1909	•••	•••		1,416	892	. 162	44	848	37,514
*			- м		Pur Marian Care				

⁽a) County academies and normal and model schools are not included.
(b) Grammar schools and normal schools are not included.
(c) Graded and high schools are included.
(d) Normal schools for the training of teachers are not included.

No. 9.—NUMBER of PERSONS CONVICTED OF VARIOUS INDICTABLE OFFENCES, and TOTAL NUMBER Charged with such Offences, and Number of Persons Summarily Convicted of Various Offences in the Several Provinces of the Dominion during the Year ended 30th September 1908.

[Extracted from the Appendix (Criminal Statistics) to the Reports of the Minister of Agriculture for the Dominson of Canada.]

					CRIM	INAL ST.	ATISTICS.				
Nature'or Offenbes.	Ontario.	Quebec.	Nova Scotia.	New Bruns- wick.	Prince Edward Island.	British Colum- bia.	Mani- toba.	Saskat- chewan.	Al- berta.	Yukon.	TOTAL.
Indictable Offences.		£.									
Persons convicted for offences : Against the person	1,091	525	228	92	3	166	145	75	77	10	2,412
" property with vio- (417	247	40	8	_ "	59	80	23	19		893
lence i	3,055	1,486	204	111	11	388	520	547	462	12	6,796
violence { Malicious offences against;	1	· 1			**					12	,
property Forgery and offences against	71	23	34	8	-	18	6	2	2	-	164
the currency	122	38	5		. —	16	64	7	10	l	262
Other offences	276	152	62_	11	1	245	17	9	30	4	807
Total number	5,032	2,471	573	230	15	892	832	663	600	26	11,334
of persons { 1906-7	3,891	2,057	450	163	14	586	921	590	396	42	9,110
convicted. 1905-6	3,528	2,013	294	140	25	566	784	360	3	44	8,092
(1907-8	7,191	3,050	702	295	31	1,165	967	956	823	60	15,240
Total number of persons 1906-7	5,459	2,563	556	212	24	791	1,063	764	548	61	12,041
charged. 1905-6	5,112	2,440	434	189	45	698	895	529	481	77	10,900
(1000 0	0,112	2,110	101		1.7			"			
Offences Tried Summarily.											
Persons convicted for offences:			.								
Adulteration of food Assaults	1,628	94 1,067	179	-89	- 7	112	239	556	528	10	179 4,415
Breach of peace Cruelty to animals	485 605	209 109	373 12	68 3	_ 1	83 13	16 22	173 65	170 60	4	1,582 890
. Gambling Acts, breaches of	106 93	46 39	- 5	3 8	-	37 18	6	27 65	31 42	18	274 276
Larceny	81	23	16	-	=	1	· 25	39	33	. 2	220
Liquor laws, breaches of Malicious and other wilful)	1,140 347	864 189	384	372 14	43	274 30	75 71	121	267 104	39 3	3,579 873
injury to property Masters and Servants Acts,			36	14	_	30					
breaches of Municipal Acts and by claws,)	396	14	-	-		_	380	442	334	1	1,567
breaches of	4,847	890	336	57	7	321	8'.3	696	765	17	8,749
Exercising various callings without license	448	1,053	22	4	5	26	58	50	25	-	1,691
Health byelaws, breaches of Highways, offences relating to	101 509	141 55	2 17	5 13	- 2	59 458	741 176	44 18	32 27	_ 6.	1,131 1,270
Profanation of the Lord's Day Threats and abusive language	354 197	65 150	1 23	1 9	= 1	5 11	87 23	5 17	5 22	= 1	523 452
Trespass Vagrancy, and being loose,)	968	159	3	- 1	-	14	109	9	4	-	1,266
idle, and disorderly	5,323	2,842	142	76	25	620	1,056	427	597	1	11,109
Insulting, obscene, and p: o-) _ fane language	473	10	102	23	. 2	41	28	50	54	1	784
Drunkenness Keeping, frequenting bawdy)	9,417	6,843	2,800	1,881	184	2,900	8,639	1,318	, 1,990 ;183	117	31,089
housesand inmates thereof f Fishery Acts; breaches of	963 89	800	21 10	28	_ 1	546		65 20	.183		2,698 157
Railway Acts, breaches of	425	90	42	24	_	33	35	85	112		846
Seamen Acts, breaches of Other offences	617	213	12 22	20 12	1	71	97	119	103	2	1,257
Total	29,692	16,029	4,562	2,715	278	5,683	7,774	4,488	5,499	242	76,962
Persons found to be insane	166	65	-	2	-	1	20	48	. 22	18	337
ſ1907∸8	29,858	16,094	4,562	2,717	278	5,684	7,794	4,536	5,521	255	77,299
TOTALS { 1906-7	26,520	13,283	4,659	2,821	222	4,766	8,671	4,729	4,077	. 312	70,060 [†]
1905-6	24,046	12,511	4,763	2,560	212	-3,386	8,471	8,146	3,864	352-	62,811
<u> </u>	<u>, </u>		+ 1	1				- 11+ -	 		

No. 10.—Total Net Amount of the Public Revenue and Expenditure (Consolidated Fund) in each of the undermentioned periods.

[Extracted from the An	nnual Public Accounts	of the Dominion of	f Canada.]
------------------------	-----------------------	--------------------	------------

		Nine months ended	1908,	1909.		
		31st March, 1907.	Years ended 31st March.			
Consolidated	FUND.					
REVENUE(a)	{ Dollars	67,969,328 13,971,473	96,054,506 19,744,537	85,093,404 17,491,422		
Expenditure (b)	} Dollars	51,542,161 10,594,778	76,641.452 15,754,076	\$4,064,232 17,279,870		

Note.—Conversions into £ sterling have been made at the rate of 4s. 1\frac{1}{3}d. per dollar.

The end of the financial year was changed from June to March under Act No. 12 of 1906.

(a) Exclusive of receipts from loans.

(b) Inclusive of payments to sinking funds for redemption of debt.

No. 11.—NET AMOUNT of PUBLIC RECEIPTS and PAYMENTS during the Year ended . 31st March 1909.

[Extracted from the Public Accounts of the Dominion of Canada.]

Receipts.			NET AMOUNT.	PAYMENTS.	NET AMOUNT.
Consolidated Fun	D.		Dollars.	CHARGED TO CONSOLIDATED FUND.	Dollars.
Customs:— Import Duties			47,088,444	Governor-General's Salary and Office Lieutenant Governors (9) of Provinces : Salaries	108,961
Other Receipts from Chinese I	mmigrati	ion	326,881	High Commissioner's Office, London	\$1,000 33,560
Excise		•••	14,937,768	Privy Council Office Legislature: Senate and House of Commons	51,663 859,654
Dominion and Ordnance Lands .		•••	2,158,967	Senate and House of Commons	367,068 61,137
Cullers' Fees		•••	4,784	Printing, Binding and distributing Docu-	212,921
l'atent Fees			204,872	Other Charges Auditor-General's Office	44,184 101,161
Electric Light Inspection .		•••	44,139	Customs Department	2,169,764
Steamboat " .		•••	7,967	Controller and Departmental Expenses Excise	87,011 643,705
Gas "		•••	48,604	Culling Timber	13,277 105,231
Insurance " .		•••	25,424	Gas and Electric Light Inspection of Staples and adulteration of	55,264 180,689
Weights and Measures Inspection	a		80,184	Food, &c. Finance Department	119,874
Inspection of Staples		•••	140,669	Secretary of State's Department and Civil	68,442
Law Stamps		•••	7,237	Dominion and Mounted Police Penitentiaries	725,894 545,113
Post Office Receipts		•••	7,401,624	Department and Administration of Justice Interior Department:	1,343,851
Railway "			8,891,187	Salaries and Contingencies	558,078 983,323
Canal "		•••	199,501	Government in N.W. Territories Government of the Yukon Territory	4,305 353,973
Public Works ,,	•. •••	•••	271,583	Royal Mint	71,997 548,608
Lighthouse and Coast Service .		•••	663	Banff Springs Quarantine	44,945 121,665
Dominion Steamers		•••	28,012	Indian Affairs Department Militia and Defence	1,404,074 5,335,508
Fisheries		•••	82,696	Arts, Agriculture, and Statistics Post Office	1,657,842 7,066,077
Interest on Investments		•••	2,256,643	Telegraphs (Maintenance and Construction) Pacific Cable	541,913 84,305
Premium, Discount, and Exchan	•	•.•	7,061	Public Works Department :	5,139,412
Militia Revenue (sale of amm and Fees of Royal Military Co	unition, ollege.	&o.),	55,810	Harbours, Rivers, and Dredging, &c Other Charges	6,863,406 612,921
Carried forward			84,270,720	Carried forward	89,871,771

⁽a) Including cost of Chinese Immigration (\$3,997) chargeable to Trade and Commerce Department.

No. 11.—NET AMOUNT OF PUBLIC RECEIPTS and PAYMENTS during the Year ended 31st March 1909—continued.

	NET AMOUNT.	Payments.	NET AMOUNT.
Consolidated Fund-cont.	Dollars.	CHARGED TO CONSOLIDATED FUND-cont.	Dollars.
Brought forward	84,270,720	Brought forward	39,371,771
Penitentiaries: Sale of Goods produced, &c	47,643	Railways and Canals : Canals, Working Expenses	1,015,539
Department of Agriculture :	,	Railways " " Other Charges	9,764,587 1,102,450
Cattle Inspection Fees	6,683		194,409
Other Receipts (Experimental Farm Sac.).	ales, 16,451	Ocean and River Service Lighthouse and Coast Service	1,201,805 2,721,802
Fines and Forfeitures : Customs Seizures	(g) = 13,070	Marine Hospitals and Distressed Seamen Steamboat Inspection	56,994 41,227
Fines and other Forfeitures	11,081	Fisheries (except Fishing Bounties) Mail Subsidies and Steamship Subventions	791,728 1,684,683
Contribution to Superannuation Fund	42,408	Trade and Commerce Department (a) Fishing Bounties (b)	135,950 160,000
Militia Pensions	21,196	(For other Bounties, *ce below.) Printing and Stationery Departmental Expenses. (c)	139,251
Sick Mariners' Fund	66,249	Plant for Printing Office Scientific Institutions and Hydrographic Surveys	24,867 553,921
Canada Gazette	9,406	Geological Survey and Mines Insurance Inspection	365,972 10,278
Profits on Coinage	194,896	Pensions and Superannuation Allowances Public Debt:	581,852
Miscellaneous	419,741		11,604,584 29,754
		Sinking Fund	1,922,525 326,953
		Subsidies to Provinces	9,117,143
		Ottawa Improvement Commission Department of Labou	60,000 75,966
		Relief of Earthquake Sufferers in Italy Quebec Tercentenary Celebration	100,000 300,000
		Repayment to Alberta and Saskatchewan of Registration Fees received by Department of the Interior	82,139
		Dominion Maps	66,978
		Park Reservations Yoho Park	148,304 12,913
		Miscellaneous	297,887
Dollars	85,093,404	TOTAL (CONSOLIDATED FUND)	84,064,232
TOTAL (CONSOLIDATED FUND) { £ (e)	17,491,422	(£ (0)	17,279,870
. ••		Redemption of Public Debt:	Dollars.
Tomponer Long bains	Pollars.	1878-9 Stock and Bonds converted into	6,946,399
Temporary Loans raised	18,606,333	37 per cent. Loan	·
Loan of 1908-12	24,333,333	3½ per cent. Loan	2,386,856 8,422,798
Loan of 1883	13,000	1878-9 Stock held in Sinking Funds and (3,751,598
Loan of 1930-50	24,333,333	1878-9 Stock held in Consolidated Fund Investment and cancelled	392,850
Loan of 1909	29,200,000	Temporary Loans	14,300,000 26,800
Dominion Notes issued	19,986,306	Dominion Stock Compensation to Seigneurs Quebec Railway Subsidies	8,569
Dominion Stock, 1896	1,000	Dominion Notes paid	2,394,000 1,091,217
Stocks and Bonds converted into 3 per cents	s 34,729	Railway Subsidies	75 1,785,887 2,467,307
		Capital Expenditure:	2,467,307
		Canals	35,846,185 1,878,868
		Public Works	2,832,295 797,747
		Militia	1,243,072
		Charges of Management—Loan Account (Con- solidated bund transfers)	1,854,488

⁽a) Except cost of Chinese immigration (\$3,997), included with Immigration Expenditure chargeable to the Department of Interior.

(b) Bounties, not to exceed \$160,000 per annum, were, by Acts Nos. 18 of 1882 and 42 of 1891, granted to owners of vessels and fishermen, to aid in the development of the sea fisheries of Canada, to encourage the building and fitting out of improved vessels, and to improve the condition of the fishermen. See Table No. 47, p. 526.

(c) Including Canada Gazette and Miscellaneous Printing; the printing and stationery required in connection with the various departments are included in the expenses of those departments.

(d) Including Interest on Doposits in the Government and Post Office Savings Banks.

(e) Conversions into £ sterling have been made at the rate of 4s. 14d. per dollar,

(f) For further particulars as to Bounties, see Tables Nos. 59 and 60, pp. 535-7.

(g) During the year 1908-9 the receipts from Customs Sciences amounted to \$84,699, but the amount paid to seizing officers and informers was \$97,769, including \$44,689 on account of transactions belonging to the previous fiscal year.

No. 12.—Public Debt:—Rates of Interest and Amount of the Liabilities of the Dominion of Canada on 31st March 1907, 1908, and 1909.

[Extracted from the "Annual Public Accounts of the Dominion of Canada."]

		Amount of I	PUBLIC DEBT O	UTSTANDING.
NATURE OF DERT.	Rates of Interest.	C	N 31st March	
`		1907.	1908.	1909.
Payable in London.	Per Cent.	Dollars.	Dollars.	Dollars.
Imperial Guaranteed Loan	4 4 5 2 1 2 2 3 3 4 5 5 5 5 5 5 5 5 5 5 5 5 5 5 5 5 5	22,873,333 82,099,649 24,383,383 53,552,035 9,733,333 ———————————————————————————————	15,573,333 81,306,497 24,333,333 54,486,684 9,733,333 6,720,380 14,600,000	15,573,333 59,378,757 24,333,338 55,105,899 9,738,933 6,714,053 38,933,333 23,782,914 29,200,000 15,056,007
Payable in Canada.	- 2	,,	2.,,00.,,00.	,,
New Brunswick Bonds Canada (Old) Bonds Dominion Stock " " and Bonds Indemnity to Seigneurs Townships Provincial Debts assumed by the Dominion Quebec Railway Subsidies Post Office Savings Banks Other Government Savings Banks Trust Funds " " " " " " " " " " " " " " " " " " "		(a) 600 (a) 400 8,000 2,500,000 2,397,566 72,446 153 11,920,668 2,394,000 47,453,228 1,089,844 3,188,201 2,322,160 7,144,613 54,794,597 39,361 1,216,667 20,708,048	(a) 600 (a) 400 8,000 2,500,000 2,722,866 72,446 153 11,920,668 2,394,000 47,564,284 15,016,871 1,039,844 3,221,651 2,322,160 7,473,784 60,455,991 9,300,000 20,744,512	(a) 600 (a) 400 8,000 2,500,000 2,260,066 65,877 11,920,582 45,190,485 14,748,436 1,089,844 3,227,189 412,314 8,305,327 79,351,081 39,286 13,606,334 17,910,491
TOTAL { Dollars	=	379,966,826 78,104,292	408,207,158 83,909,249	478,535,427 98,365,616

Note.—Conversions into £ sterling have been made at the rate of 4s, $1\frac{1}{2}d$. per dollar.

(σ) Amount outstanding, and on which interest is no longer paid.

No. 13.—TOTAL AMOUNT of the LIABILITIES of the DOMINION of CANADA (classified according to the RATES of INTEREST payable thereon), and of the INVESTMENTS on account of the SINKING FUND, on 31st March 1907, 1908, and 1909.

[Extracted from the "Annual Public Accounts of the Dominion of Canada."]

					A	MOUNT ON BIST MA	AROIS
	•			-	1907.	1908.	1909.
LIABILITIES: At 6 per cent. Interest 1 5					Dollars. 1,867,748 14,679,569 2,394,000 108,239,491 2,500,000 41,786,906 128,649,875 9,733,338 1,657,660 69,058,244	Dollars. 1,397,327 15,142,472 2,394,000 '06,463,810 2,500,000 56,262,206 130,796,888 9,733,333 9,300,000 74,217,122	Dollars. 1,427,555 15,147,924
Тотал	•••	•••	.,.	Dollars £	379,966,826 78,104,293	408,207,158 88,909,249	478,535,427 98,805,616
SINKING FUND: Amount Invested		•••	•••	{Dollars &	45,981,552 9,451,768	42,250,209 8,684,765	(a) 88,515,547 7,917,085

Note,—Conversions into £ sterling have been made at the rate of 4s, $1\frac{1}{3}d$, per dollar.

(a) Exclusive of \$5,657,188, amount of 1878-9 4 per cent, loan stock redeemed, which was held in Sinking Funds.

No. 14.—TOTAL NUMBER and TONNAGE of BRITISH and FOREIGN VESSELS ENTERED and CLEARED, with CARGOES and in BALLAST, distinguishing the OCEAN and the RIVER and LAKE (a) TRADE, in the Nine Months ended 31st March 1907, and in each of the Years ended 31st March 1908 and 1909.

			ENT	TERED.					CLI	EARED.		
	BRIT	ıвн. (b)	For	REIGN.	Т	OTAL.	BRIT	твн. (b)	For	REIGN.	т	OTAL.
	Vessels.	Tons.	Vessels.	Tons.	Vessels.	Tons.	Vessels.	Tons.	Vessels.	Tons.	Vessels.	Tons.
					Nine	Months end	led 31st	March 190	7.		·	
Ocean Trade	6,544	4,936,769	4,130	2,184,699	10,674	7,121,468	5,824	4,539,093	3,977	2,244,313	9,801	6,783,406
River and Lake Trade between Canada and the United States (a)	11,719	5.117,860	8,341	3,485,551	20,060	8,603,411	11,055	4,565,408	8,815	3,522,198	19,870	8,087,606
TOTAL (c)	18,263	10,054,629	12,471	5,670,250	30,734	15,724,879	16,879	9,104,501	12,792	5,766,511	29,671	14,871,012
					Ye	ar ended 31	st Marcl	h 1908.	"			
Ocean Trade	8,474	6,930,443	6,613	3,258,832	15,087	10,189,275	8,444	6,004,598	6,273	3,297,398	14,717	9,301,996
River and Lake Trade between Canada and the United States (a)	9,035	4,453,306	13,287	5,258,746	22,322	9,712,052	9,198	4,657,880	14,288	5,713,828	23,486	10,371,708
TOTAL (v)	17,509	11,383,749	19,900	8,517,578	37,409	19,901,827	17,642	10,662,478	20,561	9,011,226	38,203	19,673,704
					Ye	ear ended 31	st Marc	h 1909.	<u> </u>	**********		
Occan Trade	8,371	7,009,768	6,769	3,254,419	15,140	10,264,187	8,370	6,201,880	6,672	3,299,809	15,042	9,501,689
River and Lake Trade between Canada and the United States (a)	9,520	5,781,812	12,254	4,845,064	21,774	10,626,876	8,781	5,217,700	12,982	5,091,151	21,763	10,308,851
Total (c)	17,891	12,791,580	19,023	8,099,488	36,914	20,891,063	17,151	11,419,580	19,654	8,390,960	36,805	19,810,540

No. 15.—TOTAL NUMBER and TONNAGE of BRITISH (distinguishing CANADIAN) and of FOREIGN VESSELS with CARGOES and in BALLAST, ENTERED and CLEARED by SEA (exclusive of River and Lake Trade) during the Year ended 31st March 1909.

				Ооба	n Trade	(exolusive	of River	and Lake	l'rade).		٠	
N			ENT	ERED.					CLE	ARED.		
NATIONALITY.	WITH	WITH CARGOES, IN BALLAST.				TAJ.	WITH	CARGOES.	In B	Alhast.	TOTAL.	
	Vessels.	Tons.	Vessels.	Tons.	Vessels.	Tons.	Vessels.	Tons.	Vessels.	Tons.	Vossels.	Tons.
British	1,955	4,467,639	1,139	1,212,565	3,094	5,710,204	2,354	4,289,824	847	455,342	2,701	4,695,166
Canadian	2,969	792,481	2,808	507,088	5,277	1,299,564	3,477	1,103,676	3,193	408,038	5,669	1,506,714
Foreign	2,748	1,884,726	4,026	1,369,698	6,769	3,254,419	4,461	2,240,179	2,211	1,059,636	6,672	3,299,809
TOTAL	7,687	7,144,646	7,478	3,119,841	15,140	10,284,187	10,292	7,583,679	4,750	1,918,010	15,042	9,501,689

⁽a) For details of the River and Lake Trade, see Table No. 20.
(b) Including Canadian vessels for details of which see the next Table.
(c) Exclusive of the Coasting Trade, for details of which see Table No. 16.

No. 16.—TOTAL NUMBER and TONNAGE of BRITISH and FOREIGN SAILING and STEAM VESSELS ENTERED and CLEARED, in the Coasting Trade, (a) in the Nine Months ended 31st March 1907, and in each of the Years ended 31st March 1908 and 1909.

				(COASTING T	PRADE (E	xclusive	of River	AND LAK	E TRADE).		
_				ENT	ERED.					CLE	ARED.		
NATIONALI	TY.	SAI	LING.	Sr	EAM.	To	TAL.	Sai	LING.	ST	EAM.	To	TAL.
		Vessels.	Tons.	Vessels.	Tons.	Vessels.	Tons,	Vessels.	Tons.	Vessels.	Tons.	Vessels.	Tons.
				<u> </u>		Nine 2	Months end	ed 31st M	arch 1907.			·	
British		17,342	1,977,120	35,690	13,212,481	53,032	15,189,601	16,943	1,908,926	37,300	12,116,733	54,243	14,025,659
Foreign		603	113,546	822	1,112,684	1,425	1,226,230	397	93,860	898	1,156,070	1,295	1,249,930
TOTAL		17,945	2.090,666	36,512	14,325,165	54,457	16,415,831	17,340	2,002,786	38,198	13,272,803	55,538	15,275,589
				F-111-1-1-1	in and the	Ye	ar ended 31	st March	1908.				<u> </u>
British		24,845	3,781,927	54,368	21,314,515	79,213	25,096,442	24,814	3,710,207	47,846	18,549,764	72,660	22,259,971
Foreign		601	102,503	1,198	1,535,801	1,799	1,638,304	450	78,468	1,115	1,456,650	1,565	1,535,118
TOTAL		25,446	3,884,430	55,566	22,850,316	81,012	26,734,746	25,264	3,788,675	48,961	20,006,414	74,225	23,795,089
		The second secon				Ye	ar ended 31	st March	1909.				
British		24,347	3,742,621	55,984	22,295,771	80,331	26,038,392	24,219	3,709,755	48,970	19,294,280	73,189	23,004,035
Foreign		157	41,968	1,217	1,564,662	1,374	1,606,630	299	55,302	1,912	1,965,839	2,211	2,021,141
TOTAL		24,504	3,784,589	57,201	23,860,433	81,705	27,645,022	24,518	3,765,057	50,882	21,260,119	75,400	25,025,176

⁽a) Exclusive of River and Lake Trade, between Canada and the United States, for which see Tables Nos. 14 and 20.

No. 17.—Number and Tonnage of Sailing and Steam Vessels of each Nation Entered and Cleared by Sea (exclusive of River and Lake Trade) at Ports in the Dominion of Canada during the Year ended 31st March 1909.

				OGEAN TI	RADE (EX	COLUSIVE (or River	AND LAN	E TRADE	:).		
Nationality of			ENT	ERED.				12	OLE	ARED.		program - Marin III
Vessels.	SAI	LING.	ST	EAM.	To	TAL,	SAT	LING.	ST	EAM.	TOTAL.	
	Vessels.	Tons.	Versols.	Tons.	Versels.	Tons.	Vessels.	Tons.	Vessols.	Tons.	Vessels.	Tons.
Rritish (#) Russian Swedish and Norwegian. Daniels Gorman Putch Pronch Spanish Italian Austro-Hungarian Japanese United States Other	3,942 2,049	571,221 464,170	4,429 3,820	6,438,547 2,790,249	8,371 21 669 45 38 6 150 2 19 3 5,761 2	7,009,768 18,021 961,193 67,842 90,116 18,758 69,862 4,740 21,015 5,602 207,216 1,793,095 8,059	4,110	467,271 457,128	4,260 8,673	5,784,609 2,842,681	8,870 28 707 40 36 5 165 3 19 4 51 5,617	6,201,880 16,496 995,089 55,875 86,073 16,470 104,858 5,989 21,452 7,572 198,552 1,788,372 3,066
TOTAL	6,891	1,035,391	8,249	9,228,796	15,140	10,264,187	7,109	924,899	7,933	8,577,290	15,642	0,501,689

⁽a) Including Canadian.

No. 18.—Number and Tonnage of British and Forbign Vessels Entered and Cleared by Sea (exclusive of River and Lake Trade), from and to each Country, with Cargoes and in Ballast, during the Year ended 31st March 1909.

				DEAN TRA	DE (EX	CLUSIVE O	F KIVER	AND LA	KE TRAI	DE).		
COUNTRIES FROM		WITH (CARGOES.			In Ba	LLAST.		With	CARGOES	AND IN I	BALLABI
WHICH Entered.	(inc	itish luding adian).	Foi	REIGN.	(inc	rish Inding dian).	For	EIGN.	(inc	ITISK luding adian).	For	REIGN.
	Vessels.	Tons.	Vessels.	Tons.	Vessels.	Tons.	Vessels.	Tons.	Vessels.	Tons.	Vessels.	Tons.
						ENT	ERED.				***************************************	
United Kingdom	805	3,251,029	20	22,412	291	278,314	89	119,510	1,096	3,529,343	109	141,92
British Possessions : Gibraltar	1	100	_	_	l	2,792	_	_	2	2,892	_	
"British Africa"	3	8,773	1	2,304	1	2,795	10	8,609	4	11,568	11	10,91
Commonwealth of Australia.	26	86,442	4	6,731	_	_	2	5,464	26	86,442	6	12,19
Dominion of New Zealand	5	16,881	! —	-	-		-		5	16,881	-	_
Newfoundland	372	113,999	155	269,552	499	142,244	32	28,517	871	256,243	187	298,00
West Indies	171	156,257	25	18,643	25	33,428	14	13,855	196	189,685	39	32,49
Guiana	ō	9,210	-		-	-	-		5	9,210	-	_
Russia	_	_	1	2,210	-				-		1	2,2
weden and Norway		_	3	5,503	1	1,651	20	16,403	1	1,651	23 3	21,9
Denmark	-	_	-		_	-	3 2	1,828	-	_	2	1,8
celand		99	_	_	_		1	342 817		99	1	3 8
Oanish West Indies	1		16	38,129			8	15,448	<u></u>		24	53,5
	13	37,009	10	7,975	_	_	4	3,279	13	37,009	5	11,2
		31,003	2	5,016				0,210		37,003	2	5,0
727.a.s.	18	1,964	_		1	277	_		19	2,241		
" West " Belgium	37	173,194		_	25	118,671	7	8,889	62	291,865	7	8,3
rance	19	63,260	5	19,999	2	3,433	21	11,195	21	66,693	16	31,1
t. Pierre	11	495	24	9,237	86	3,182	41	11,687	47	3,677	65	20,9
French West Indies	6	990	_				1	1,716	6	990	1	1,7
Portugal	1	99	1	200	1	1,919	2	2,875	2	2,018	3	8,0
spain	26	23,858	18	20,985	8	13,062	6	1,699	34	36,920	24	22,6
panish Possessions in Africa		_	-	- ,	4	-5,666	1	1,073	4	5,666	1	1,0
taly	6	9,116	1	757	2	3,968	9	15,164	8	13,081	10	15,9
Mediterranean Ports"	-		-	-	1	2,699	-		1	2,699	-	-
bina	20	69,054	2	12,890	25	104,332	_		45	173,386	2	12,3
apan	27	81,928	J4	136,975	1	2,785	. 4	5,619	28	84,718	88	141,9
Inited States	2,144	1,019,713	1,788	1,246,559	2,096	918,479	E I	1,016,848	1 '	1,938,192	11	2,262,4
huba and Porto Rico		-	-	_	7	3,615	2	1,862	7	3,615	2	1,8
fexico	40	80,137	-		15	37,172	3	7,684	55	117,309	8	7,6
entral American States	_		-		1	2,100	2	4,091	1	2,100	2	4,0
outh America : Ecuador	_	_	_	_	1	2,160	_	_	1	2,160	_	
Peru	-	-	-	_	4	7,922	1	1,799	4	7,922	1	1,7
Chili	1	1,810	3	8,004 3	5	9,336	1	1,289	6	11,146	4	. 9,2
Brazil	1	837	1	599	17	4,354	4	3,991	18	5,191	5	4,5
Uruguay	-	-	-	_	1	999	-	_	1	999	-	-
Argentine Republic	-	_			3	9,135	6	6,662	3	8,135	6	6,6
on Fisherics	1,165	53,866	638	52,146	359	23,950	587	47,486	1,524	77,816	1,225	99,5
'Sea " (a)					14	15,208	<u>+</u>	4,548	14	15,208	4	4,5
TOTALS OF BRITISH }	4,924	5,260,120	2,748	1,884,726	3,447	1,749,648	4,026	1,869,693	8,371	7,009,768	6,769	3,254,4
(Vezsels			7,667		1	2 	, 1 78		1	,i	5,140	-t
TOTAL:{	1		•		Į		-		l		•	
\ Tons	1	7,14	4,846		I	8,119	,841		10,264,187			

(a) Sic in original.

No. 18.—Number and Tonnage of British and Foreign Vessels Entered and Cleared by Sea (exclusive of River and Lake Trade), from and to each Country, with Cargoes and in Ballast, during the Year ended 31st March 1909—continued.

						EAN TRA	DE (EXO	LUSIVE O	r River	AND IA	E TRAD	E).		
Constitut	ES TO WHI	***		WITH O	ARGOES.			In Ba	LLAST.		WITH	Cargors A	AND IN B	a liast.
	EARED.	,n	(incl	rrish uding dian).	Fon	EIGN.	(incl	TIBH uding dian).	Fon	EIGN.	(incl	TISH uding dian).	For	eign.
			Vessels.	Tons.	Vessels.	Tons.	Vessels.	Tons.	Vessels.	Tons.	Vessels.	Tons.	Vessels.	Tons.
								CLE.	ARED.					
Juited Kin	gdom		736	2,633,537	189	217,895	26	64,470	11	16,699	762	2,698,007	200	234,594
British Pos					1	115				_			1	115
Gibralta "Britisl	h Africa"	•••	13	30,827	$\frac{1}{2}$	259 4,096	_6	16,400	_	_	19 1	47,227 2,834	$\frac{1}{2}$	259 4,096
Commo	East Indies nwealth of	 ∆us-	1 45	2,834 133,759	16	31,372	4	10,700	=	=	49	144,459	16	31,372
tralia Domit Zeala	ion of	New	8	28,932	_	_	3	10,651	_	_	11	39,583	-	_
Fiji	ndland	•••	827	3,768 229,451	- 94	76,326	- 86	26,511	134	217,899	1 913	3,768 255,962	228	294,22
West In	dies	•••	109	66,019 2,540	21 5	14,866 10,843	_1	2,131	_	<u> </u>	110 1	68,150 2,540	21 5	14,860
Russia		•••	1		1								1	1,95
Sweden an	d Norway	•••			1	1,953	-	_	-	_	_ ا			1,000
Denmark		•••	2	3,911	-	_	-		_		2	3,911	_	
Danish We	st Indies	•••	1	99	-	_	_		-		1	99	_	
Germany		•••	1	2,111	-	-	1	1,078	-	_	2	3,189	-	_
Holland		•••	7	18,145	_	-	2	4,169	-	_	9	22,314	-	_
Dutch East	t Indies	•••	1	3.140	-	_	-	-	-	-	1	3,140	-	_
Belgium			24	116,524	2	1,093	-		-	_	24	116,524	2	1,09
France			15	43,950	10	21,996	_		2	2,600	15	43,950	12	24,59
French	Possessions	in	1	1,106	_			_	l –	_	1	1,106	_	_
Africa. St. Pierre			45	3,093	69	22,898	3	298	7	3,537	48	3,391	76	26,43
	ich Possessie	ns	_	_	. 1	2,728	_	_	_	-	_	_	1	2,72
Portugal		•••	3	420	2	2,446	l _	_	_	_	3	420	2	2,44
•	adeira and		12	26,040	2	5,080				_	12	26,040	2	5,08
Verde Is	ılands.		2	2,172		899	l _		_	_	2	2,172	1	89
Spain		•••	3	942	1	0.70	_	_			3	942	li	_
Spanish Africa.	Possessions	in	1		-,	1		_	1	2,516	5	10,730	ll .	18,21
Italy		•••	ő	10,730	3	15,702	1		1	2,010	27	92,876		8,00
China	•••	•••	9	34,487	II.	8,069	1	58,389	li	101.000	1	108,471	11	107,04
Japan	•••	•••	36	108,471	11	2,978	1		27	104,066	1	1	li	1
United Sta		•••	3,278	1,665,122	11	1,649,700	1	578,674	1	633,009	1	2,243,796	II.	2,282,70
Cuba and	Porto Rico	•••	104	30,973	1	16,766	1	14,098	11	-	111	45,071	1	16,76
Mexico		•••	45	88,875	5	11,987	3	6,129	-	-	48	95,004	li .	11,9
Central A	morican Sta	tes	-	-	1	2,492	-	-	-	-		-	1	2,4
South Am						0 104	1		_	_	_	_	5	8,1
Peru Ohili		•••	=	=	8	8,124 10,038		=	-	1.000	13	7,848	8	10,0
Brazil Urugu	ay	•••	10	3,200 726	1	8,920 1,141		4,143	_1	1,689	1	720	1	1,1
Argent Sea Fisher	ino Republi	c	16 468		32 641	35,880 53,000	1,242	60,048	907	77,621	16 1,710			35,8 130,6
"Sea" (a		•••	_	_	1	228	1	491	H	_	5	491	1	2:
	olo" (a)	•••	1	412	1	849	_	_	-	-	1	412	1	3
TOTALS	of Bri of Foreign	risir.	5,831	5,343,500	4,461	2,240,179	2,539	858,880	2,211	1,059,680	8,870	6,201,880	6,672	3,299,8
		essols	,		10,292		1		4,750		1	······································	15,042	•
	TOTAL {	ons	l		583,679		1	1	918,010		9,501,689			

(a) Sie in original,

No. 19.—NUMBER and TONNAGE of VESSELS ENTERED and CLEARED at the PRINCIPAL PORTS in each Province by Sea (exclusive of River and Lake Trade), with Cargoes and in Ballast, during the Year ended 31st March, 1909.

			(OCEAN TR	ADE (EX	COLUSIVE (or Rive	R AND LA	KE TRA	de).		-
PRINCIPAL PORTS.			EN'	rered.					OLE	ARED.		
rours.	WITH	CARGOES	In I	BALLAST.	Т	OTAL.	With	Cargoes.	In B.	ALLAST.	т	OTAL.
	Vessels	Tons.	Vessels	Tons.	Vessels	Tons.	Vessels	. Tons.	Vessels	Tons.	Vessels	Tons.
Quebec: Chicoutimi Gaspé Montreal Paspeblac Quebec Rimouski Rivière du Loup Three Rivers	358 18 266 —	642 1,298,171 3,767 995,052 — 34,821	6 7 29 7 68 19 6 12	5,877 249,328 25,813	6 11 387 25 334 19 6 30	11,046 5,870 1,357,948 9,644 1,244,380 25,813 8,893 62,520	14 30 382 25 140 15 13	23,542 21,380 1,356,253 11,199 531,056 22,406 21,308 29,479	5 - 14 1 - 15	5,436 27,318 20 33,041	14 30 387 25 154 16 13 30	23,542 21,380 1,361,689 11,199 558,374 22,426 21,308 62,520
New Erunswick: Campbellton Campobello Chatham Dalhousie Harvey Hillsboro' Lord's Cove Newcastle North Head St. Andrews St. George St. John St. Martins St. Stephen	3 302 5 5 2 - 333 - 123 239 8 606 1 67	1,588 5,832 3,335 531 — 535 — 21,634 30,856 458 923,748 421 3,422	17 330 51 19 5 50 353 17 18 567 266 636 80 302	26.607 24,783 83,982 21,150 6,272 35,762 5,042 15,986 704 12,198 8,875 114,531 19,696 13,864	20 632 56 21 5 50 386 17 136 806 274 1,242 81 369	28,195 30,615 87,317 21,681 6,272 35,762 5,577 15,986 22,338 43,054 2,333 1,038,279 20,117 17,286	54 98 66 24 7 50 314 34 5 549 225 1,075 44	58,248 1,144 95,703 23,823 9,344 35,762 2,946 24,095 55 13,171 8,717 670,013 16,829 2,632	42 	817 	54 140 66 24 7 50 343 34 134 771 275 1,326 76 335	58,248 1,961 95,703 23,823 9,344 35,762 4,938 24,095 21,542 36,129 10,019 687,102 19,932 16,643
Nova Scotia: Amherst Annapolis Royal Baddeck Bear River Bridgewater Canso Halifax Hantsport Liverpool Louisburg Lunenburg North Sydney Parrsboro' Pictou Port Hastings , Hawkesbury Pubnico Pugwash Shelburne Sydney Weymouth Windsor Yarniouth	13 14 6 15 4 14 901 197 15 221 187 - 8 17 118 107 - 204 141 4 25 477	4,235 2,543 1,343 1,785 701 1,678 1,072,109 17,156 12,303 19,504 1,545 22,623 37,513 5,904 15,225 264,833 434 412,467	77 16 243 99 33 313 96 31 17 249 29 666 132 5 — 176 8 158 107 15 116 147	5,131 5,934 21,592 2,105 16,424 80,695 100,593 9,008 5,652 168,401 2,997 160,199 62,843 5,201 ————————————————————————————————————	20 30 219 24 37 327 997 31 214 264 250 858 132 13 17 118 268 3 3 3 3 4 4 4 141 624	9,866 8,437 22,935 3,890 17,125 32,373 1,172,702 9,008 22,501 244,611 62,843 6,746 22,623 37,513 18,928 5,7513 18,928 4,0115 382,420 7,295 109,536 164,511	9 43 267 80 86 89 970 20 222 126 68 325 151 4 20 121 188 7 7 7 192 332 37 162 268	6,455 13,359 31,308 6,426 31,696 6,465 1,079,211 3,623 26,585 175,696 8,609 127,950 68,878 4,173 17,213 41,079 8,789 13,761 17,822 113,486 9,687 108,772 139,868	1 — 1 — 323 33 24 5 — 1 — — — — — — — — — — 1 84 109 — — 1 871	353 78 28,885 46,809 7,776 456 13,663 12,900 143,947 353 — 13,111 231,199 9 19,253	10 443 268 30 86 362 1,003 44 227 265 241 650 10 121 183 7 7 7 7 7 7 7 168 639	6,808 13,359 31,386 6,426 31,596 35,350 1,126,020 11,399 27,041 189,359 21,518 271,597 68,878 4,526 17,213 41,979 8,789 13,761 30,993 344,685 9,687 108,781 159,116
British Columbia: Chemainus Ladysmith Nanaimo Now Westminstor Port Simpson Prince Rupert Union Bay Vancouver Victoria Prince Edward	8 9 19 40 2 89 5 1,198 908	612 9,438 26,949 12,907 1,408 41,848 657 1,055,450 856,756	17 277 289 50 54 62 98 340	13,454 181,891 249,369 9,392 85,626 46,906 163,782 286,027 497,068		14,066 140,829 276,318 22,299 37,034 88,754 164,389 1,291,477 1,353,819	11 188 498 36 — 9 83 1,131	20,764 116,365 321,016 18,497 	10 48 192 84 58 103 17 525 654	1,801 9,607 17,819 3,115 36,989 75,319 5,712 253,615 826,817	21 286 570 70 58 112 100 1,656 1,229	22,065 125,972 388,834 21,612 86,939 88,112 220,408 1,325,316 1,416,754
Island: Charlottetown	46	34,038	17	2,833	63	86,871	85	56,898	6	106	91	57,004
TOTAL OF ALL PORTS	7,667	7,144,846	7,473	3,119,341	15,140	10,264,187	10,292	7,583,679	4,750	1,918,010	15,042	9,501,689

No. 20.—NUMBER and TONNAGE of CANADIAN and UNITED STATES VESSELS trading in the RIVERS and LAKES between CANADA and the UNITED STATES (exclusive of FERRIAGE), which ENTERED and CLEARED at ports in the DOMINION of CANADA, during the Year ended 31st March 1909.

							Riv	ER AND L	AKE TRAI	DE.		
N.	ATIONAL	ITY.			ואס	TARIO.	Qui	BEC.	CHEW	SASKAT- AN AND COLUMBIA.	Dox	FOR THE
					Vessels.	Tons.	Vessels.	Tons.	Vessels.	Tons.	Vessels.	Tons.
					'' 			ENTI	ERED.			
Canadian : Sailing Steam			•••	•••	625 8,473	143,631 5,450,756	192 211	50,740 132,072	5 14	7 4,606	822 8,698	194,378 5,587,434
	TOTAL		•••	•••	9,098	5,594,387	403	182,812	19	4,613	9,520	5,781,812
United States Sailing Steam	3: 	···		•••	1,524 7,982	478,903 3,880,262	2,352 295	266,832 177.630	25 76	11,738 29,699	3,901 8,353	757,473 4,087,591
	TOTAL		•••	•••	9,506	4,359,165	2,647	444,462	101	41,437	12,254	4,845,064
TOTAL: Sailing Steam	•••			•••	2,149 16,455	622,534 9,331,018	2,544 506	317,572 309,702	30 90	11,745 34,305	4,723 17,051	951,851 9,675,025
	TOTAL		•••	•••	18,604	9,953,552	8,050	627,274	120	, 46,050	21,774	10,626,876
								CLEA	RED.	A R WAR OF THE PARTY OF THE PAR		and and the second
Canadian : Sailing Steam				•••	661 7,692	160,013 4,891,490	206 195	46,104 115,638	14 13	84 4,371	881 7,900	206,201 5,011,499
	TOTAL			•••	8,353	5,051,503	401	161,742	27	4,455	8,781	5,217,700
United States Sailing Steam	3: 				1,680 8,019	501,583 4,026,502	2,925 300	337,218 182,298	30 78	14,197 29,403	4,585 8,397	852,948 4,238,203
	TOTAL	•••	•••		9,649	4,528.035	3,225	519,516	108	43,600	12,982	5,091,151
TOTAL: Sailing Steam	•••	•••			2,291 15,711	661,546 8,917,992	3,131 495	383,322 297,936	44 91	14,281 33,774	5,466 16,297	1,039,149 9,249,702
	TOTAL	•••			18,002	9,570,538	3,626	681,258	135	48,055	21,763	10,308,851

No. 21.—NUMBER and TONNAGE of SAILING and STEAM VESSELS BUILT in the VARIOUS PROVINCES in each of the Years ended 31st March 1908 and 1909.

						VESSELS	Buil	r.				
·	SAI	LING.	S1	EAM.	· To	TAL.	SAI	LING.	Sī	EAM.	To	TAL.
Province.	No.	Tons.	No.	Tons.	No.	Tons.	No.	Tons.	No.	Tons.	No.	Топв
		Year e	onded 3	lst March	1908.			Year	ended 8	lst Marc	h 1909.	
Ontario Quobec	7 48 83 12 6 24	1,029 7,560 4,231 1,262 210 3,814	57 24 16 10 1 69 1	0,674 18,185 968 288 5 4,541 51 188	64 67 99 22 7 93 1 8	7,703 25,745 5,199 1,550 215 8,355 51 1,110	8 52 72 20 4 14	2,135 7,151 6,480 1,075 242 2,123	23 13 18 18 1 68 —	5,044 479 646 153 12 3,403	31 65 85 33 5 83 -	7,179 7,680 7,126 1,228 254 5,526
TOTAL	180	19,028	181	30,900	361	49,928	170	19,206	133	9,817	303	29,023

No. 22.-Number and Tonnage of Sailing and Steam Vessels on the Registers in the VARIOUS PROVINCES on the 31st December of each of the Years 1907 and 1998.

		On 31st Dec	cember 1907.			On 31st De	cember 1908	
Province.	STEAM.		SAILING AND STEAM.		Sı	STEAM,		AND STEAM.
	No.	Gross Tonnage.	No.	Net Tonnage.	No.	Gross Tonnage.	No.	Net Tonnage.
Ontario	1,465	179,229	2,011	184,328	1,474	187,264	2,028	192,970
Quebec	420	112,914	1,338	166,133	432	114,711	1,384	172,975
Nova Scotia	232	30, 11 8	2,074	173,950	236	31,153	2,052	164,919
New Brunswick	173	56,923	927	69,463	184	54,295	938	66,402
Prince Edward Island	17	4,110	145	9,815	20	4,492	154	10,387
British Columbia	582	7 6,64 8	872	83,792	642	\$1,473	939	87,056
Manitoba	104	8,200	144	8,247	79	6,149	87	4,341
Yukon District	11	3,042	13	2,670	14	3,213	16	2,984
Saskatchewan	3	281	4	290	3	281	4	290
Total	3,007	471,795	7,528	698,688	3,084	483,031	7,602	702,324

No. 23.-TOTAL VALUE of the IMPORTS and EXPORTS of MERCHANDISE and of BULLION and SPECIE (distinguishing IMPORTS for HOME CONSUMPTION and EXPORTS of DOMESTIC PRODUCE) in the Nine Months ended 31st March 1907, and in each of the years ended 31st March 1908 and 1909.

		Iмровтs (excluding Inter-Provincial Trade).				EXPORTS (excluding Inter-Provincial Trade).			
Periods.		Merchandise.	Bullion and Specie.	TOTAL.	Total Entered for Home Consumption.	Merchandise.	Bullion and Specie. (a)	Total.	Total Exports of Produce of the Dominion.
1907 (Nine Months ended 31st March).	Dollars	252,268,999 51,855,294	7,517,008 1.545,163	259,786,007 53,400,457	257,254,882 52,880,170	192,089,730 39,485,111	13,187,467 2,710,757	205,277,197 42,195,868	180,545,306 37,112,091
1908 (Year ended 31st March).	Dollars	364,237,864 74,871,116	6,5 4 8,661	370,786,525 76,217,230	358,428,616 73,676,993	263,369,365 54,137,036	16,637,241 3,419,877	280,006,606 57,556,913	246,960,968 50,764,199
1909 (Year ended 31st March).	Dollars	299,768,166 61,619,013	9,988,442 2,053,179	309,756,608 63,672,192	298,205,957 61,297,891	259,923,590 53,428,738	1,588,569 326,539	261,512,159 53,755,277	242,603,586 49,868,515

Note,—In consequence of the end of the fiscal year being changed from June to March under Act No. 12 of 1906, the trade returns for 1906-7 were compiled for the nine months ended 31st March 1907.

Conversions into £ sterling have been made at the rate of 4s. 14d. per dollar.

(a) Exclusive of the value of the exports of "Gold-bearing Quartz, Dust, Nuggets, &c.," and of "Metallic Silver contained in ore, concentrates, &c." (included with Merchandise), as follows:—

	NINE MONTHS ENDED	YEARS ENDED 31ST MARCH.			
	31st March 1907.	1008.	1909.		
Gold - bearing Quartz Dust (Dollars	7,240,171	8,929,593	7,392,610		
Gold - bearing Quartz, Dust, Dillars	1,488,257	1,835,528	1,519,592		
Metallic Silver contained in ore. (Dollars	5,532,216	10,757,899	13,284,119		
concentrates, &c (£	1,135,122	2,211,316	2,730,824		

479

No. 24.—Total Value of the Imports, Imports for Home Consumption, and Exports (including Bullion and Specie) into and from the Various Provinces in the Nine Months ended 31st March 1907, and in each of the Years ended 31st March, 1908 and 1909.

Provinces.	Nine Months ended	Years ended 31st March		
A HOTTAGES.	31st March 1907.	1908.	1909.	
	(including Bullion a	TOTAL IMPORTS and Specie, but exclude Trade).	ing Inter-Provincial	
Ontario Quebec Nova Scotia New Brunswick Prince Edward Island British Columbia Manitoba Saskatchewan Yukon District British prepaid postal parcels (Procinces not distinguished) Total { Dollars	Dollars. 113,391,095 88,361,904 10,836,240 8,107,342 367,567 12,964,939 13,150,599 3,246,454 2,177,098 1,162,308 20,461 259,786,007 53,400,457	Dollars. 160,048,542 127,291,492 15,291,937 10,776,591 689,274 24,180,452 22,566,386 4,606,959 3,744,339 1,534,008 1,614 54,931 370,786,525 76,217,230	Dollars. 132,384,595 107,122,361 13,257,960 9,508,306 582,718 20,898,381 17,530,073 3,761,467 3,415,708 1,209,780 3,094 82,165	
ζ	IMP	orts for Consumpt and Specie, but exclud Trade).	ION	
Ontario Quebec Nova Scotia New Brunswick Prince Edward Island British Columbia Manitoba Alborta Saskatchewan Yukon District Territories	Dollars. 112.242,658 87,337,570 10,727,483 8,092,064 371,571 12,703,076 19,164,035 3,264,809 2,177,167 1,164,188	Dollars. 157,462,926 118,569,638 15,073,118 10,771,111 688,172 23,408,331 22,464,325 4,621,563 3,752,408 1,560,479 1,614	Dollars. 130,923,517 96,972,719 13,486,652 9,462,161 586,248 20,764,203 17,506,134 3,817,317 3,386,834 1,214,913 3,094	
British prepaid postal purcels (Provinces not {distinguished}	} 20,461	54,931	82,165	
$ exttt{Total} egin{cases} exttt{Dollars} \ exttt{\pounds} \end{cases}$	257,254,882 52,880,170	358,428,616 73,676,993	298,205,957 61,297,891	
	(including Bullion	TOTAL EXPORTS and Specie, but exclud Trade).	ing Inter-Provincial	
Ontario	Dollurs. 45,476,198 104,580,427 12,514,083 18,340,861 477,157 16,138,405 2,80,480 249,687 440,348 4,281,601	Dollars. 68,550,565 134,413,105 17,359,714 26,363,098 636,405 23,941,187 4,103,067 297,320 883,271 3,458,874	Dollars. 69,038,570 119,937,889 17,363,405 27,214,741 523,093 22,240,699 2,176,829 186,653 1,923,807 906,473	
TOTAL { Dollars	205,277,197	280,006,606	261,512,159	
£	42,195,868	57,556,913	53,755,277	

No. 25.—VALUE of MERCHANDISE IMPORTED into, and EXPORTED from, the DOMINION of CANADA through the UNITED STATES from and to VARIOUS COUNTRIES in the Nine Months ended 31st March 1907, and in each of the Years ended 31st March, 1908 and 1909.

Countries		MERCHANDISE THE UNITED		VALUE OF MERCHANDISE EXPORTED THROUGH THE UNITED STATES.			
WHENCE IMPORTED OR TO WHICH EXPORTED.	Nine Months ended			Nine Months ended	Years ended 31st March		
	31st March 1907.	1908.	1909.	31st March 1907.	1908.	1909.	
United Kingdom	Dollars, 9,314,536	Dollars. 14,570,850	Dollars. 9,242,447	Dollars. 26,839,227	Dollars. 29,072,213	Dollars. 36,258,831	
British Possessions	2,851,655	2,705,842	2,924,534	2,183,296	3,259,568	2,548,888	
Germany	1,791,401	2,540,868	2,005,231	657,260	1,801,229	1,341,496	
France	2,130,357	3,120,772	2,292,932	498,171	420,685	374,751	
Other Foreign Countries	3,054,532	4,493,080	4,267.040	3,891,785	5,057,071	4,387,578	
$\begin{array}{ll} \mathtt{TOTAL} & \left\{ \begin{matrix} \mathtt{Dollars} \\ \mathtt{\pounds} \end{matrix} \right. \end{array}$	(a)22,056,142 4,533,763	27,431,412 5,638,679	20,732,184 4,261,616	34,069,739 7,003,224	39,610,766 8,142,213	44,911,544 9,231,817	

Note.—Conversions into £ sterling have been made at the rate of 4s. $1\frac{1}{3}d$. per dollar. (a) Sic in original.

No. 26.—Total Value of Imports, Imports for Home Consumption, and Exports (including Bullion and Specie) from and to each Country, distinguishing the Exports of Domestic and Other Produce, during the Year ended 31st March, 1909.

	IMPORTS FOR I			EXPORTS.	
Countries.		IMPORTS FOR HOME COMSUMPTION.	PRODUCE OF THE DOMINION.	PRODUCE OF OTHER COUNTRIES.	TOTAL.
United Kingdom	Dollars. 70,556,738	Dollars. 70,682,944	Dollars. 126,384,726	Dollars. 7,360,649	Dollars. 133,745,375
British Possessions : Gibraltar		_	6,881	_	6,831
Malta	` -	_	8,159	-	8,159
"British Africa"	901,190	412,217	1,677,379	2,354	1,679,733
East Indies	3,067,193	3,072,012	329,207	264	329,471
Hong Kong	185,532	205,671	785,058	9,780	794,838
Commonwealth of Australia	405,210	439,209	2,752,207	16,842	2,769,049
Dominion of New Zealand	205,131	202,717	993,939	2,962	996,901
Fiji	187,723	491,271	106,663	189	106,852
Newfoundland (including Labrador)	1,639,230	1,638,428	3,392,168	160,125	3,552,299
Bermuda		_	232,646	8,297	240,949
West Indies	7,387,056	7,543,733	2,513,695	35,348	2,549,048
British Honduras	13,421	13,421	3,572	-	3,572
,, Guiana	1,701,540	2,833,204	502,072	2,958	505,030
Other British Possessions (a)	7,593	7,423	9,702	59	9,761
TOTAL BRITISH POSSESSIONS	15,700,819	16,859,306	13,313,298	239,178	13,552,47
TOTAL BRITISH EMPIRE	86,257,557	87,042,250	139,698,024	7,599,827	147,297,85

(a) Further details cannot be given.

No. 26.—Total Value of Imports, Imports for Home Consumption, and Exports (including Bullion and Specie), from and to each Country distinguishing the Exports of Domestic and Other Produce, during the Year ended 31st March, 1909.—continued.

		IMPORTS FOR		Exports.	
· Countries.	Total Imports.	HOME CONSUMPTION.	PRODUCE OF THE DOMINION.	PRODUCE OF OTHER COUNTRIES.	Total.
Foreign Countries: Russia	Dollars. 224,399 143,960 126,755 43,392	Dollars. 225,784 145,556 123,292 42,037	Dollars, 720,888 58,139 218,961 191,401	Dollars, 542,356 14 — 1,379	Dollars. 1,263,244 58,153 218,961 192,780
Iceland Danish West Indies Germany German Possessions in Africa	3,560 173 6,001,454	3.560 192 6,050,365	18,638 1,456,879 15	462 44 20.173	462 18,682 1,476,552 15
Holland	1,301,604 584,982 6,317 25,907 1,851,847	1,273,121 672,638 6,317 - 1,901,588	913,177 7,143 8,491 20,949 2,699,162	329,553 — — — — 1,228,283	1,242.730 7,143 8,491 20,949 3,927,445
France French Possessions in Africa French East Indies St. Pierre French West Indies	8,028,806 7,535 702 28,670	8,197,435 7,535 702 18,423	2,341,507 34,002 — 124,230 457	834,589 — — 5,503 —	3,176,096 34,002 — 129,733 457
Other French Possessions	118,868	122,283	19,800 48,833 20,385 38,313	 26	19,800 48,833 20,385 38,313
Spain	\$77,825 3,059 757,732 2,184,901 1,663,258	933,854 3,059 761,339 2,188,265 1,669,778	45,656 28,261 581,873 6,012 15,000	1,038,900 1,065	45,682 28,264 1,620,773 7,077 15,000
Greece Roumania	340,965 405 338,349 30,908 3,347	355,245 405 338,456 30,668 3,347	875 60,581 17,543 19,479	- - - -	875 60,581 17,543 19,479
Persia	8,973 11,420 640,651 	8,973 11,228 640,868 — 1,985,869	65 1,021,772 15,257 756,033	783 - 73	65 1,022,555 15,257 756,111
United States	192,661,360 	180,026,550 ———————————————————————————————————	85,334,206 2,483 129,862 46,528 502,680	7,269,551 — — 2,000	92,604,357 2,483 129,862 48,528 502,680
Cuba	496,485 78,580 315,334 — 112,465	488,664 52,855 318,483 — 72,750	1,388,004 51,651 810,043 80,283 109,008	15.438 	1,103,442 51,651 817,015 80,297 109,008
South America: Republic of Colombia Venezuela Bolivia	9,139 79,772	9,139 79,772	43,369 13,101 4,922 6,279		43,369 13,101 4,922 6,279
Ecuador	250 175,576 412,999 135,458 1,637,578	250 175,576 413,106 135,458 1,637,388	0.279 108,452 116,197 682,496 98,442 1,867,676	10 3,009 1,120 7,424	0,279 108,452 116,207 685,505 99,562 1,875,100
Total Foreign Countries	228,499,051	211,163,707	102,905,562	11,308;746	114,214,808
TOTAL {Dollars	309,756,608 63,672,192	298,205,957 61,297,891	242,603,586 49,868,515	18,908,573 3,886,762	261,512,159 58,755,277

No. 27.—Total Value of Merchandise (including Bullion and Specie) Imported for Home ('onsumption from the United Kingdom, British Possessions, and Foreign Countries in the nine months ended 31st March, 1907, and in each of the years ended 31st March, 1908 and 1909, with Amount of Duties Collected, distinguishing the value of Dutiable Goods entered, and the Amount of Duties collected, under the General, British Preferential, and Surtax Tariffs.

			R HOME Cog Bullion ar	ONSUMPTION and Specie).		AMOUNT	OF CUSTOME	B DUTIES C	OLLECTED
Countries.	DUTIABLE GOODS IMPORTED UNDER THE		FREE		UNDER THE				
	General Tariff.	British Preferential Tariff. (a)	Surtax Tariff. (b)	Goods.	Total.	General Tariff.	British Preferential Tariff. (a)	Surtax Tariff. (b)	TOTAL.
			2	INE MONTH	s ENDED 31	ST MARCH 1	907.		
United Kingdom	Dollars. 5,573,663	Dollars. 42,317,361	Dollars. 859,717	Dollars. 15,830,632	Dollars. 64,581,373	Dollars. 2,945,558	Dollars. 8,573,875	Dollars. 303,764	Dollars. 11,823,197
British Possessions	350,914	6,035,076	3	4,386,736	10,772,729	278,181	1.441,704	1	1,719,886
Foreign Countries Duties on articles)	92,732,577	-	4,196,218	84,971,985	181,900,780	24,931,612	- !	1,578,929	26,510,541
lower than home (c)	-	-	_	_	-	72,683	-	_	72,683
Additional Duties					<u> </u>	163,865		_	163,865
TOTAL	98,657,154	48,352,437	5,055,933	105,189,353	257,254,882	28,391,899	10,015,579	1,882,694	40,290,172
101 I g	20,279,526	9,939,112	1,039,276	21,622,256	52.880,170	5.836,113	2,058,758	386,998	8,281,869
				YEAR EN	DED 31ST MA	ARCH 1908.			
United Kingdom	Dollars, 8,234,671	Dollars, 61,867,132	Dollars. 1,110,404	Dollars. 23,747,264	Dollars. 94,959,471	Dollars. 4,184,957	Dollars. 12,675,513	Dollars. 404,824	Dollars. 17,265,294
British Possessions	861,390	9,013,697	20	6,406,317	16,281,424	489.965	2,003,324	9	2,493,298
Foreign Countries Duties on articles	130,665,314	_	6,407,419	110,114,988	247,187,721	35,781,759	-	2,451,326	38,233,085
lower than home (c) trade price	_	-	-	_		52,688	-		52,688
Additional Duties						286,709			286,709
TOTAL { Dollars	139,761,375	70,880,829	7,517,843	140,268,569	358,428,616	40,796,078	14,678,837	2,856,159	58,331,074
(€	28,728,727	14,569,948	1,545,334	28,832,984	73,676,993	8,385,860	3,017,317	587,099	11,990,276
				YEAR ENI	DED 31ST MA	ARCH 1909.			
United Kingdom	Dollars. 7,423,827	Dollars. 44,100,129	Dollars. 695,925	Dollars. 18,463,063	Dollars. 70,682,944	Dollars. 3,873,764	Dollars. 9,290,271	Dollars. 285,307	Dollars. 13,449,342
British Possessions	507,550	9,976,882	_	5,874,874	16,359,306	337,051	2,082,250	_	2,419,301
	108,018,289	_	4,291,55\$	98,853,860	211,163,707	30,264,234	-	1,672,002	31,936,236
Duties on articles \ lower than home \ (c)	-	-	-	_		47,722	_	-	47,722
trade price \\ Additional Duties		_	_	_	_	207,191	_	_	207,191
TOTAL { Dollars	115,949,666	54,077,011	4,987,483	123,191,797	298,205,957	34,729,962	11,372,521	1,957,309	48,059,792
101AL } £	23,834,098	11,115,880	1,025,205	-25,322,758	61,297,891	7,138,936	2,337,685	402,336	9,878,957

⁽a) The British Preferențial Tariff came into force on August 1st 1898, and entitled goods, the produce or manufacture of the United Kingdom and of certain British Possessions, to be imported into the Dominion at reduced rates of duty. A new Customs Tariff, which came into operation on 30th November 1906, revised both the General and the Preferential rates of duty. For further details, see Note (a), Table No. 31, page 516.

(b) A surtex equal to one-third of the general rate of duty was imposed on German goods during the above-mentioned years.

(c) Duties were imposed on under-valued goods during the above-mentioned years.

No. 28.—Total Value of Exports of Various Classes of Goods to the United Kingdom, British Possessions, the United States, and to other Foreign Countries in the Nine Months ended 31st March 1907, and in each of the Years ended 31st March, 1908 and 1909.

1	TOTAL EXPORTS TO							
CLASS OF GOODS EXPORTED.	UNITED KINGDOM.	BRITISH Possessions.	UNITED STATES.	OTHER FOREIGN COUNTRIES.	Total.			
	Windowski String Street							
Products of the Mines	Dollars. 1,127,317	Dollars. 379,001	Dollars. 24,210,914	Dollars. 639,050	Dollars. 26,356,282			
. ,, Fisheries	2.411,102	1,532,897	3,573,392	2.879,527	10,396,918			
" " Forest	11,883,542	618,662	18,402,677	2,682,593	33,587,474			
Animals and Animal Produce	48,427,869	644,538	6,524,786	456,425	56,053,618			
Agricultural Products	35.761,228	2,269,263	2,348,248	2,752,669	43,131,408			
Manufactures	5,214,397	3,149,086	10,060,604	3,073,411	21,497,498			
Miscellaneous Articles	304,146	27,443	720,512	14,431	1,066,532			
TOTAL	105,129,601	8.620,890	65,841,133	12,498,106	192,089,730			
Coin and Bullion	6,200	200	13,180.347	720	13,187,467			
Dollars	105,135,801	8,621,090	79,021,480	12,498.826	205,277,197			
GRAND TOTAL { £	21,611,248	1,772,113	16,243,304	2,569,203	42,195,868			
		YEAR END	DED 31ST MARCI	н 1908.				
Products of the Mines	Dollars, 1,561,038	Dollars. 840,457	Dollars, 35,577,645	Dollars, 1,581,472	Dollars. 39,560,612			
Fisheries	3,503,932	1,935,961	4,836,756	3,629,918	13,906,567			
, Forest	12,163,924	1,119,149	27,478,103	3,713,195	44,504,371			
Animals and Animal Produce	46,377,620	695,283	8,424,679	416,200	55,913,782			
Agricultural Products	63,117,210	3,971,307	3,303,134	5,157,284	75,548,935			
Manufactures	7,716,689	4,641,010	16,522,758	4,189,421	33,069,881			
Miscellaneous Articles	36,711	39,727	777,476	11,303	865,217			
Тотаг	134,477,124	13,242,894	96,920,551	18,728,796	263,369,365			
Coin and Bullion	7,032	21.035	16,599,949	9,225	16,637,241			
(Dollars	184,184,156	13,263,929	113,520,500	18,788,021	280,006,606			
GRAND TOTAL &	27,643,965	2,726,474	23,334,770	3,851,704	57,556,918			
		YEAR E	NDED 31ST MA	пон 1909.				
Products of the Mines	Dollars, 2,987,896	Dollars. 1,399,193	Dollars. 31,547,920	Dollars, 1,628,859	Dollars, 37,563,868			
Ninhoulon	3,579,627	1,828,435	4,321,042	3,618,874	13,847,978			
Paraet	10,053,786	870,220	26,437,840	2,531,504	39,893,350			
Animals and Animal Produce	48,017,645	613,111	7,967,545	128,409	52,026,710			
Agricultural Products	65,561,926	3,826,413	4,817,217	9,038,370	82,743,920			
Manufactures	8,501,180	4,968.869	15,138,859	4,347,005	32,955,41			
Miscellaneous Articles	43,063	39,164	1,293,188	16,930	1,392,347			
TOTAL	133,745,123	13,544,905	91,023,611	21,609,951	259,928,596			
Coin and Bullion	252	7,571	1,580,746	_	1,588,569			
(Dollars	133,745,375	13,552,476	92,604,357	21,609,951	261,512,169			
GRAND TOTAL	1	1	1	1,,	1,			

No. 29.—QUANTITIES and VALUE of PRINCIPAL ARTICLES (including BULLION and SPECIE) IMPORTED from VARIOUS COUNTRIES during the Year ended 31st March 1909.

ARTICLES, AND COUNTRIES WHENCE IMPORTED.	Quantities.	Value.	ARTICLES, AND COUNTRIES WHENCE IMPORTED.	Quantities.	Value.
Aerated and Mineral Waters: United Kingdom Germany France Austria-Hungary United States Other Foreign Countries		Dollars. 12,794 28,856 52,946 6,197 53,173 1,803	Boots and Shoes of Leather: United Kingdom Hong Kong United States Other Foreign Countries		Dollars. 131,526 90 1,147,081 2,438
Total		155,769	Brass (see "Metals").		
Agricultural Implements (see "Tools and Implements"). Aluminium (see "Metals").		**	Brick, Building and Paving: United Kingdom United States Other Foreign Countries	-	96,052 113,728 242
Aniline and Coal - tar Dyes: United Kingdom Germany Switzerland United States Other Foreign Countries Total	Lbs. 109,062 560,550 122,404 522,891 9,877	22,238 113,748 21,775 146,587 2,438	Total Brimstone and Sulphur, crude (roll or flour): United Kingdom France Italy Japan United States	504,675 15,946,397 5,062,300 17,171,242	50,344 5,033 143,068 46,941 181,183
Asphaltum or Asphalt, solid: United Kingdom British West Indies United States Other Foreign Countries	Cwts. (100 lbs.) 556 2,889 337,848 10,992	1,945 3,089 324,512 7,743	Total Broom Corn : (a) British Possessions United States Total	_	621 246,080 246,701
Other Foreign Countries	352,285 Lbs. 3,888 2,079 5,930,788 692 5,936,947	580 159 744,694 56 745,489	Brooms, Brushes, and Whisks: United Kingdom Hong Kong Germany France Japan United States Other Foreign Countries	_ _ _	36,656 96 15,830 66,966 27,964 135,557 1,210
Total Baths, Bath-Tubs, Basins, &c. (of any material): United Kingdom United States Other Foreign Countries Total		25,097 \$32,127 25 157,249	Total Butter: United Kingdom Commonwealth of Aus tralia Dominion of Now Zealand Norway United States	Lbs. 96,059 422,744 16,128 3,200 688,915	284,279 124,392 104,416 3,741 436 156,443
Beer, Ale, and Porter: United Kingdom Germany United States Other Foreign Countries Total	Gallons. 204,541 13,980 671,778 6,743 897,087	172,811 4,413 329,243 3,346 509,813	Total Buttons of all kinds: United Kingdom Germany France Austria-Hungary United States Other Foreign Countries	1,227,046	289,428 47,440 19,184 16,931 28,466 158,964 4,005
Bioyoles and Trioyoles (including parts thereof): United Kingdom United States Other Foreign Countries Total		25,836 37,781 85 63,702	Total Carpets, Rugs, &c.: Amunster, Abusson, Navou- neric, and Moquetts		274,990
Books: United Kingdom		576,727	(Woollen): United Kingdom Foreign Countries	Yds, 169,864 2,692	180,721 2,801
British Possessions Gormany Bolgium France United States Other Foreign Countries	= = =	698 14,934 40,754 118,648 1,847,737 9,930	Total Brussels, Wilton, and Teprae (Woellen): United Kingdom Foreign Countries	172,556 	230,985 2,319
Total		2,109,423	Total	268,023	233,304

⁽a) The Sorghum dora, which is cultivated for its brush to make brooms. The grain of the panicles is used as poultry-food

1)

No. 29.—QUANTITIES and VALUE of PRINCIPAL ARTICLES (including BULLION and SPECIE) IMPORTED from VARIOUS COUNTRIES during the Year ended 31st March 1909—continued.

ARTIOLES, AND COUNTRIES WHENCE IMPORTED.	Quantities.	Value.	Articles, and Countries whence Imported.	Quantities.	Value.
Darpets, Rugs, &c.—cont. Tapestry (Woollen): United Kingdom Foreign Countries	Yds. 695,340 7,994	Dollars, 328,182 3,930	Coke : United Kingdom Commonwealth of Aus-	Tons. (2,000 lbs.) 1,099 6,046	Dollars. 4,840 27,626
Total	703,334	332,112	tralia. Germany United States	2,556 456,591	31,305 1,072,853
All other kinds, (a) (see also "Felt, pressed &c." and "Oil Cloth"):		-	Total	466,292	1,136,624
and "Oil Cloth"): United Kingdom British Possessions Germany France Austria-Hungary Turkey Japan Other Foreign Countries Total Carriages and Carts (see also "Motor Cars" and "Railway Cars, &c.").	- - - - - - -	458,659 2,651 26,275, 5,105 12,628 11,996 40,052 24,597 6,916 588,879	Cocoa and Chocolate, and Preparations thereof (including Cocoa Paste and Cocoa Butter): Cocoa beans, not roasted, orushed, or ground: United Kingdom British East Indies British West Indies Holland Spain United States Other Foreign Countries	/,hs. 399,029 34,000 759,295 76,330 60,525 1,154,145 37,846	60,971 5,172 89,386 12,507 9,836 157,099 6,385
Farm Wagons: United States	No. 2,936	129,849	Total	2,521,170	341,356
Cartridges, &c. (Gun, Rifle, and Pistol): United Kingdom Newfoundland Germany Belgium France United States Total		320.940 5 24,996 9,739 4 153,413 508,497	All other kinds: United Kingdom British Possessions Holland Switzerland United States Other Foreign Countries Total		251,884 453 62,624 69,634 321,213 11,646 717,454
Cash Registers: United States	No. 538	111,682	Coffee: Green: United Kingdom British West Indies	Lbs. 831,865 136,971	117,198 11,425
Uement, Portland: United Kingdom Germany Belgium United States Other Foreign Countries	Civts. (100 lbs.) 545,584 8,467 120,928 779,271 364	184,175 4,053 39,239 245,180 98	Other British Possessions Turkey United States Hawaii Moxico Contral American States Republic of Colombia	49,030 121,364 456,797 167,675 697,135 574,006 76,513	7,028 18,071 51,127 20,637 76,408 72,785 9,189 79,772
Total	1,454,614	472,745	Venezuela Brazil Other Foreign Countries	791,701 5,424,467 60,473	412,323 9,011
Cheese: United Kingdom Hong Kong France Italy United States Other Foreign Countries	Lbs. 25,955 240 58,662 185,724 84,183 336,066 46,306	6,188 7 10,765 36,052 15,349 55,030 6,690	Total All other kinds, including Chicory, Extracts, Inita- tions, Substitutes, and Coffee condensed with	9,387,997	884,874
Total Clooks (see "Watches").	787,186	130,076	Milk: United Kingdom United States	=	21,512 103,813
Coal and Coal Dust: Anthracite: United Kingdom	Tons. (2,000 lbs.) 36,693	147,169	Other Foreign Countries Total		126,267
United States Total	3,022,970	13,886,861	Total Coffee, &c	_	1,011,141
-tll ether kinds: United Kingdom Commonwealth of Australia. United States	7ins. (2,000 lbs.) 74,713 19 7,119,828	179,141 , 58 18,407,442	Combs of all kinds: United Kingdom Hong Kong Germany France		39,498 88 46,333 29,654
Total	7,194,560	18,586,641	United States Other Foreign Countries	_	69,537 5,696
Total Coal of all kinds	Thus. (2,000 lbs.) 10,254,223	27,620,661	Total Copper (see "Metals").		190,756

(a) Including Door and Carriage Mate, and Hemp, Jute, Cocca, and Straw Carpeting, Rugs, Mats and Matting.

No. 29.—QUANTITIES and VALUE of PRINCIPAL ARTICLES (including BULLION and SPECIE) IMPORTED from VARIOUS COUNTRIES during the Year ended 31st March 1909—continued.

ARTICLES, AND COUNTRIES WHENCE IMPORTED.	Quantities.	Value.	ARTICLES, AND COUNTRIES WHENCE IMPORTED.	Quantities.	Value.
Cordage (not metal) and		Dollars,	Cotton and Manufac-	WA. 444. U	,
Twines (See also Twine			tures thereof—cont.		Dollars.
for Harvest Binders): United Kingdom	_	111,923	Piece Goods (including Vel- veteens and Cotton Velvets,		25000078.
Dominion of New Zealand	-	127	Jeans, and Coloured and		
United States	- '	90,863	Uncoloured Fabrics) :		5,001,867
Other Foreign Countries		1,510	United Kingdom British Possessions		266
Total		204,423	Germany		29,520
			France	-	56,728
			Switzerland United States	_	37,561 943,164
Cotton and Manufac-	•	'	Other Foreign Countries		8,640
tures thereof: Raw (including Cotton					
Wool):	Lbs.		Total		6,077,746
United Kingdom	45,741	10,622	Walter Oliver December		**
China United States	115,269 65,154,990	11,816 6,592,853	Hosicry, Shirts, Drawers, Sharels, Clothing (except		
			Shawls, Clothing (except Cotton Collars and Cuffs):		
Total	65,316,000	6,615,291	United Kingdom	-	710,086
•			British Possessions	= 1	650 231,370
Waster itee und			Germany France		49,568
Waste: (see under"Waste"— "Cotton" Waste not shown			Switzerland		11,575
separately).			Austria-Hungary United States Other Foreign Countries	_	7,452 646,234
	,		Other Foreign Countries	-	11,542
Yarns:			į.		<u></u>
United Kingdom		264,557	Total	-	1,668,477
Germany		13,223		<u> </u>	
United States		157,678 5,027	Sheets and Bed Quilts and		
Other Poleign Countries		0,021	Damask of Cotton:		
Total		440,485	United Kingdom	_	238,953
		22	Hong Kong United States	_	136 14,974
			Other Foreign Countries		10,134
Sowing and Crocket Thread:		~ *0 10*			
United Kingdom		5 52,485	Total	_	264,197
United States	= .	172,707			
United Kingdom Belgium United States Other Foreign Countries	_	5,107	Other manufactures of cotton including Bags, Tape and		
			Towels (a):		
Total	_	736,460	United Kingdom	_	385,433
!		=	Hong Kong Germany	_	46 11,869
Embroideries, White and		•	France		16,165
Cream Coloured:	,		France United States	_	301,028
United Kingdom Germany	_	168,945 19,919	Other Foreign Countries		5,858
Germany Belgium	_	14,555	Total	_	720,389
France Switzerland		30,011			
Switzerland		503,261	1		
Austria-Hungary United States		12,328 30,863	Cream of Tartar (in	T1.	
Other Foreign Countries	_	477	orystals): United Kingdom	Lbs. 182,178	26,531
			France	916,615	130,873
Total		780,359	United States	421,144	72,860
			Total	1,519,937	230,264
Handbonshiefe .			Total	2,020,001	
Handkerchiefs: United Kingdom	_	310,063	Cuffs and Collars of	.======================================	
Franco		6,623	Cotton, Linen, Xylo-	!	
Switzerland	-	32,263	nite, Xyolite, or Cellu-		
Japan United States	_	12,463 5,865	loid: United Kingdom		48,568
Other Foreign Countries	_	1,815	Austria-Hungary		29,975
0		l	United States	_	83,478
Total		368,592	Other Foreign Countries		2,788
Total	-	1700,002	Total	_	164,809
Lace, White and Cream	, 				
Coloured: (see also" Fancy Goods"—" Laces, &c.").]	Curtains and Shams		}
United Kingdom	_	642,691	when made up, Trimmed or Untrimmed:		1
Germany		98,808	United Kingdom	_	370,613
Belgium	-	12,648	British Possessions	_	119
France Switzerland	_	70,110	France Switzerland	_	21,539 48,769
United States	i =	96,128 17,985	United States	i =	47,746
Other Foreign Countries	_	4,686	Other Foreign Countries	_	920
			·	<u> </u>	489,700
Total	ł	937,546	Total		

No. 29.—QUANTITIES and VALUE of PRINCIPAL ARTICLES (including BULLION and SPECIE) IMPORTED from VARIOUS COUNTRIES during the Year ended 31st March 1909—continued.

ARTICLES, AND COUNTRIES WHENCE ÎMPORTED.	Quantities.	Value.	ARTICLES, AND COUNTRIES WHENCE IMPORTED.	Quantities.	Value.
Cutlery, other than Knife Blades in the Rough: United Kingdom	_	Dollars 345,693	Extract of Logwood, Fustic, Oak, Oak Bark, and Quebracho:	1.ba.	Dollars.
British Possessions	- !	13	United Kingdom	2,661,856	65,800
Germany United States	- 1	156,184 120,077	British Possessions United States	55,120 23,154,459	3,475 573,635
Other Foreign Countries	_	8,259	Other Foreign Countries	108,962	5,232
Total		630,226	Total		648,112
Diamonds, Unset: (a)		Time	Fancy Goods:		-
United Kingdom	-	632,406 39,568	Braids, Cords, Fringes, Tassels, Sc.:		
Germany Holland	=	39,568 253,554	United Kingdom	_	148,922
Belgium	-	96,220	Germany	_	72,411
France United States	-	97,884	France United States	_	57,075 132,365
Mexico	_	75,341 41,068	Other Foreign Countries	_	7,807
Total		1,236,044	Total		118,580
Earthen and China Ware,	لد - صد		Foathers, Fancy:	- 	
excluding Drain Tiles and Pines (See also "Baths.	1	1	United Kingdom	-	264,240
Pipes (See also "Baths, &c." and "Bricks").			Germany		47,925 98,405
United Kingdom	- !	1,068,387	France Austria-Hungary		5,798
British Possessions Germany	_	1,068 191,197	Austrie-Hungary United States	_	48,514
France	_	107,965	Other Foreign Countries		1,597
France Austria-Hungary	-	70,967	Total		466,479
Japan United States	= 1	63,688 216,604			
Other Foreign Countries	_	7.075	Feathers, Fruits, Grains,		
-			Leaves and Flowers, Arti- ficial, suitable for orna-		
Total,		1,726,946	ficial, suitable for orna- menting hats:		
Drain Tiles and Pipes and			United Kingdom	_	219,164 70,571
Chimney Linings:		47.517	Germany France		92,243
United Kingdom United States	_	47,547 61,205	Austria-Hungary	_	10,541
Mexico	_	31		_	89,151 80
Total		108,783	Other Foreign Countries Total		481,750
Eggs:	Doz.	***************************************	Total		101,100
Hong Kong	12,345	899	Laces, Lace Collars and all		
United States Other Foreign Countries	1,102,254 31,442	238,842 1,924	manufactures of Lace, also Nets and Netting of	1	
Omer Poteign Countries			Cotton, Linen, Silk, &c.:		
Total	1,146,041	241,665	United Kingdom	_	484,761
			Germany	_	72,862
Electric Apparatus: (b) United Kingdom	_	90,738	France		170,545 20,960
Newfoundland	_	5	Switzerland United States	_	88,616
Germany	_	19.505	Other Foreign Countries		5,444
France United States	_	6,832 1,950,071	Total	1 =	843,188
Other Foreign Countries		10,645			
Total		2,077,796	Toys and Dolls: United Kingdom	=	27,837 22
Incandescent Lamp Bulbs,			Hong Kong Germany	_	208,836
and Glass Tubing for In- candescent Lamps and			France	_	11,545
Mantle Stocking for Gas		1	Austria-Hungary Japan	=	8,961 4,833
Light:		354	United States	-	118,819
United Kingdom Austria-Hungary	=	7,051	Other Foreign Countries		635
United States	-	42,039	Total		376,488
Other Foreign Countries		1,001			-
Total		50,445	Felt, pressed, not filled, with any woven fab-	,,,	
Electro - plated and		1	ries: United Kingdom	Lbs. 159,305	54,659
Silver Wares (a)		149,725	Germany	18,296	7,908
Silver Wares: (o) United Kingdom	1	32	Belgium	211	128
United Kingdom British Possessions	_	0 - 00			
United Kingdom British Possessions Germany	=	6,566 33,284	France	25,029 195,317	
United Kingdom British Possessions	=	6,566 33,284 232,940	Austria-Hungary	25,029 195,317 71,841	55,709
United Kingdom British Possessions Germany France	_ _ _ _	33,284	Austria-Hungary	195,317	6,6?7 55,709 27,528 152,599

⁽a) Including diamond dust, or bort, and black diamonds for borers.
(b) Including telephones, telegraphic instruments, and galvanic batteries.
(c) Including Communion sets of metal, glass, or wood (to the value of \$29,134).

No. 29.—QUANTITIES and VALUE of PRINCIPAL ARTICLES (including Bullion and Specie) 1MPORTED from VARIOUS COUNTRIES during the Year ended 31st March 1909—continued.

For till 2 or s, Manures Dollars Flax, Yarn see under "Juto" Dollars Link States Dollars States Dollars States Dollars States Dollars States Dollars States Dollars States Dollars States Dollars States Dollars States Dollars States Dollars States Dollars States St	ARTICLES, AND COUNTRIES WHENCE IMPORTED.	Quantities.	Value.	ARTIOLES, AND COUNTRIES WHENGE IMPORTED.	Quantities.	Value.
United Kingdom			Dollars.	Flax, Yarn (sec under "Jute").		
Nose foundinate	&c. United Kingdom	_	51,499			
Col. Haddock Ling and Process Process	Newfoundland	-	5,486	Wheat Flour:		Dollars, 48
Total		_		British Possessions	6	26
Total			529 660			170,830 85
Pire Brick and Clay	10tai		02/1/000	1		170,989
United States	Fire Brick and Clay:		79 770			
Total	United States	_	354,362	Indian or Corn Meal:		107
Total				Japan	1	2
Figh Anchories, Sertines, Sprats, Sc., in tins 70,894 Manches Kingdom 70,894 Manches Kingdom 74,470 Manches Kingd	Total i		427,603	1	———i	
Archovies, Sardinea, Sprats, & Co., in times 23,214 18,360.08 14,060.0	Firearms (see "Guns, &c.").			1	34,893	110,764
Sc., in tims				Green:	Panakas	
United States	&c. in tins:	j	70 001	British West Indies	23,214	18,360
N rway	Hong Kong	=	648	United States		1,386,089 2,416
Doctorial	N rway		74,570 47,758]		
Other Foreign Countries.	Portugal		5.648	Total	1,471,885	1,406,865
Total 226,709 Fritt Control Total 147,08 Fritt Control Total 147,08 Fritt Control Total 147,08 Fritt Control Total 147,08 Fritt Control Total 147,08 Fritt Control Total 15,08 Fritt Control Total 15,08 Fritt Total 15,08 Fritt Total 15,08 Fritt Total 15,08 Fritt Frost Fritt Total 14,08 Fritt F	United States	****		Oranges, Lemons, Limes,		
Cod. Haddock, Ling, and Pollook: Fresh: Lbs. Symin 20,89,89 Symin	i-			Fruit:		
Cod. Indidock, Ling, and Pollook: Frech: Lbs. Lbs. Lbs. Lbs. Lited States Lite	Ţ		,. ٧٧	United Kingdom	_	147,085
Procedity Proc	Cod, Haddock, Ling, and			Italy	_	238,196
British Possessions	Fresh:				_	20,897 15,284
Swedon				United States	_	1,968,633
Total Sates 170,135 30,035 Total - 2,475,135	Sweden	200	16	Other Foreign Countries	_	48,923 1,725
Salted, Smoked or Pickled : Lbz. 27	i-			-		
Salted, Smoked or Pickled : United Kingdom 307 27 1,654 1,65	Total	825,508	38,802	i.		-,-,-,-,-
United Kingdom	Salted, Smoked or Pickled :	Lbs.		British Possessions	12,304	790
Nowfoundland	United Kingdom	307		11 17		225,894 8,618
Section 18,108 10,218 12,294 10,218	Nowfoundland !	17,317,600	632,580	-		229.802
United States 273,576 12,994 3,494 Cherrente: Lbn.		316,753 78 989			_,,	
Total 18,108,694 666,683 Spain 335,800 14,635	United States	273,576	12,294		<i>T.</i> 7:-	
Herrings Lhs. Lhs. Solution Soluti	j-	88,199		United Kingdom	835,800	14,658
Herrings Lhz. Lhz. Lhz. Lhz. Lhz. Lyada	Total	18,108,694	666,683		7,891,780	92 323,336
Total 1,304,400 18,667 291 Total 9,375,552 390,316	Herrings:	-		Turkey	243,662	10,591
Duited States G,279 291	Fresh :	Lbs.	19 867	ll l-		
Piokled, Smoked or Salted: I hs. United Kingdom 518,901 18,298 Austria-Hungary 6,522 Holland 552,632 22,764 Turkoy 59,881 Holland 5,202,191 125,912 Total 5,202,191 125,912 Total 193,567 228,864 Inited States 193,567 228,864 Inited States 193,567 228,864 Inited States 193,567 228,864 Inited States 193,567 Inited States 193,667 Inited Sta	IInited States	6,279		Total	9,975,552	390,316
Piokled_Smoked or Salted :	Total	1,310,679	18,958	and Pluins, unpitted:		
Prairie Prai	-			United Kingdom	_	22,044 36
Nawfoundland 3,962,645 77,581 Greece	Pickled, Smoked or Salted :		18 983	France	=	10,311
Moliand	Newfoundland	3,962,645	77,581		=	8,521 6,548
Other Foreign Countries 18,718 715 United States	******* 1 Ct - t -	582,632 119,295	23,764 5.664	Turkoy		59,885
Total 5,202,191 125,912 Other Foreign Countries - 3,140				United States	=	8,820 49 4, 196
Oystors: Shelled (in bulk): Gallons. 193,567 228,864 Haisins: Lbs. 276,749 15,210 United States 193,567 228,864 United Kingdom 276,749 15,210 Commonwealth of Australia 119,168 4,76 Spain 7,937,088 332,21 United Kingdom 8 Greece 242,526 9,788 Hong Kong 363 Turkey 1,227,267 65,83 United States 7,086,009 377,36 Other Foreign Countries 108,067 3,970	Total	5,202,191	125,912	Other Foreign Countries		8,140
United States 193,567 228,864 United Kingdom 276,749 15,217 Commonwealth of Australia 119,168 4,764 All other kinds of oysters: Spain 7,997,088 332,21 United Kingdom 8 Greece 242,526 9,78 Hong Kong 9 363 Turkey 1,227,267 65,83 United States 7,086,009 377,36 0ther Foreign Countries 108,067 3,970				Total		68,601
Commonwealth of Australia 119,168 4,766	77		228.884			
All other kinds of oysters:		,			276,749	15,215
United Kingdom — 8 Greece 242,526 9,78 Hong Kong — 363 Turkey 1,227,267 65,83 United States 7,086,009 377,36 Other Foreign Countries 108,067 3,97	All other binds of austons			tralia	119,168	4,763
Hong Kong	United Kingdom	_		Greece	242,526	9,782
Other Foreign Countries 388 Other Foreign Countries 108,067 3,970	Hong Kong	_		Turkey	1,227,267	65,839
Total 10.007.074 COT 14.			388			3,970
1041 7/5,/08 1041 10,991,774 807,144	Total	_	• 73,758	Total	16,997,774	807,145

21

No. 29.—QUANTITIES and VALUE of PRINCIPAL ARTICLES (including Bullion and Specie) Imported from various Countries during the Year ended 31st March 1909—continued.

Articles, and Countries whence Imported.	Quantities.	Value.	ARTICLES, AND COUNTRIES WHENCE IMPORTED.	Quantities.	Value.
Furniture (house, office,	1	Dollars.	Glass and Glassware—		
of wood, iron or other			cont. Silvered Glass and German		Dollars.
material. in parts, or finished):	1		Looking (Hass (thin plate), unsilvered, &c.:		
United Kingdom British Possessions		48,738 1,984	United Kingdom Hong Kong Germany	=	12,653 7
France	_	6,588	Germany	_	13,731
Austria-Hungary Japan	_	8.283 6,779	United States	=	9,271 19,144
China	_ !	7,124	Other Foreign Countries	=	674
United States Other Foreign Countries	=	593,159 8,635	Total		55,480
Total		681,290	•	·	
			All other Glass and Glass-		
Fur Skins:			ware: (a) United Kingdom	_	106,724
Undressed (including the Produce of Marine			Hong Kong	<u> </u>	29,560
Animals):			Germany Belgium	: 	21,037
United Kingdom Commonwealth of Aus-	_	136,346	France	_	19,195 12,596
tralia Newfoundland	-	287	United States	-	161,910
Russia	_	19,633 114,873	Other Foreign Countries		2,161
Germany	! 	426,889	Total	-	353,185
France Austria-Hungary United States	· —	23,676 12,968			
United States Other Foreign Countries	=	1,940,832 1,572	Total Glass and Glassware (a)	-	2,281,666
Total	ļ	2,677,076		-===	
			Gloves and Mitts of all kinds:	!	
Dressed (wholly or partially):			United Kingdom	i –	549,436
partially): United Kingdom Russia	_	188,620	Hong Kong Germany	=	256,428
Russia Gormany France		18,428 193,446	Bolgium	_	16,805
France Austria-Hungary	_	68,215 4,208	Italy	=	304,459 5,343
Chited Sources	=	168,964	Bolgium France Italy Austria-Hungary United States		14,181
Other Foreign Countries		4,164	Other Foreign Countries		348
Total	-	646,045	Total	_	1,336,293
Glass and Glassware:			Glue, powdered, sheet, and liquid:		
Bottles, Flasks, Tabloware and Lamp Chimneys,			and liquid: United Kingdom		69,176
Shades, and Globes: United Kingdom	_	104,626	il Hong Kong		4
British Possossions	_	38	Russia Germany Belgium		9,948 17,166
Sweden		30,806 142,571	Belgium France United States Other Foreign Countries	_	10,862 14,438
	=	64,280 26,325	United States	_	52,184
Erance		16,311	Other Foreign Countries		4,704
Austria-Hungary United States	_	63,428 468,192	Total	-	178,432
Other Foreign Countries		1,858	-		
Total	-	918,439	Glycerine :	Lbs. 3,975,949	110 100
			United Kingdom France	88,276	147,189 11,865
Common and Colourless Window Glass:	Sq. Feet.		United States	968,387	112,650
United Kingdom	12,993,084	312,058	Total	5,032,612	571,204
France Belgium	126,386 9,685,958	4,225 231,301	Grain:		
United States	430,141	15,07,4	Indian Corn:	Bushels,	1 700
Total ,	23,235,569	562,658	United Kingdom British Possessions	1,000 9,584	1,703 7,807
		·	United States	6,293,629	4,464,176
Plate Glass (except bont) :	Sq. Feet.		Total	6,304,213	4,478,686
United Kingdem	1,006,781	285,097		Don't de	1
Bolgium France	473,361 149,272	102,839 36,640	Oats: United Kingdom	Bushels, 395,755	275,472
United States Other Foreign Countries	75,210	14,849	New Zealand	310 125,506	192
m l	9,427	2,079	-	ļ	54,432
Total	1,714,051	391,904	Total	521,571	330,096

 ⁽a) Including bent plate glass, not separately distinguished. For incandescent lamp bulbs, &c., see under Electric Apparatus.
 16189

No. 29.—QUANTITIES and VALUE of PRINCIPAL ARTICLES (including BULLION and SPECIE) IMPORTED from VARIOUS COUNTRIES during the Year ended 31st March 1909—continued.

ARTICLES, AND COUNTRIES WHENCE IMPORTED.	Quantities.	Value.	ARTICLES, AND COUNTRIES WHENCE IMPORTED.	Quantities.	Value.
Frain—cont.	T.b.o.	Dollars,	Hats, Caps, and Bonnets. including shapes (except		Dollars.
Rice (including Paddy): United Kingdom	$\frac{Lbs.}{21,847,121}$	514,001	of Fur):		
British East Indies	587,416	15,056	United Kingdom	-	1,256,949
Hong Kong	1,556,322	32,244 11,420	Hong Kong	_	66,569
Siam China	691,670 6,669,111	137,044	I France		36,091
Japan	14,739,240	392,373	United States	_	905,208
United States	271,721	11,633	Other Foreign Countries		7,321
Other Foreign Countries	127,102	4,740	Total		2,272,142
Total	46,489,703	1,118,511			
			Caps, Hats, Muffs, Tippets, Coats, Sc., of Fur: United Kingdom		
Ryc:	Bushels.		United Kingdom		224,507
United States	356,098	271,432	Newfoundland Belgium		3,209
			France		4,911
	1		United States		56,368
Wheat:	Bushels,		Other Foreign Countries		5,416
United Kingdom	37	69	Total		294,417
United States	10,498,502	9,431,346	1		
Total	10,498,539	9,431,405	i i		
		awaa saa	Hoy.	Tons. (2,000 lbs.)	
	-	-	Hay: United States	8,075	126,738
rease of all kinds: United Kingdom		10,969	1	,	
United States	_	807,910		a :	
Other Foreign Countries	- 1	4,154	Hemp, dressed or undressed:	Crvts. (100 lbs.)	
Total		823,033	United Kingdom	17,401	110,319
100H		3-0,000	Dominion of New Zealand	5,187	28,922
	CONTRACTOR OF THE PARTY OF THE	· · · · · ·	Germany	1,800	8,778 243,899
lums:			United States Mexico	39,327 5,838	243,890
Amber, Arabic, Australian, Coval. Damar, Elemu.					<u> </u>
Copal, Damar, Elomy, Kaurio, Mastic, Sandarao,	ļ		Total	69,553	421,050
Senegal, Shellac, Traga- 1]		1		
canth, Geåda. Barborry, Pontianac and Lac:	1		Hemp Yarn (see under		
United Kingdom		13,861	"Jute").		
British Possessions	- [7,126	· .		
United States Other Foreign Countries	_	275,178 659	Hides and Skins (not in-		
omor coreign countries			cluding Fur Skins), un-		
Total	_	296,824	dressed:		1 000 011
			United Kingdom British East Indies		1,082,046 93,678
			Dominion of New Zealand	_	141,28
Oblata Cannot	71-		British West Indies		17,974
Chicle or Sappato, crude: British Honduras	Lbs. 47,618	13,355	Other British Possessions Russia		16,889 71,946
United States	6,168,938	1,993,890	Germany	=	58,437
Mexico	86,000	14,800	Holland		39,870
Total	6,252,556	2,022,045	France		465,928
	,_ ==,=,=	,,	Turkey United States	_	88,586 1,458,156
			Uruguay		132,640
uns, Rifles, Revolvers, and other Firearms:			Argentine Republic Other Foreign Countries	=	1,523,212 26,349
(a)	ì	140 100	Total		5,216,942
United Kingdom	= 1	142,485 26,617			
Bolgium		36,464			
France	- i	4,907	Hops:	Lhs. 234,302	98 810
United States Cher Foreign Countries.	= 1	232,417 4,622	United Kingdom Austria-Hungary	234,302 225,308	95,516 47,569
<u> </u>			United States	807,367	108,748
Total		147,512	Other Foreign Countries	16,397	3,308
		o-maratras a marina	Total	1,283,374	195,138
lardware, viz., Builders',			1		
Cabinetmakers', Up- holsterers', Harness-			India-rubber and Gutta	ı	
makers',and Saddlers'			Percha:		
(including Curry Combs,)			Crude:	Lbs.	0 1 705
Carriage Hardware, &c.) United Kingdom		28,171	United Kingdom British Fazi Indies	44,214 12,742	84,707 15,558
United States	_	882,687	United States	1,969,728	1,520,997
Other Foreign Countries	- 1	4,807	Other Foreign Countries	12,424	10,097
			1	2,039,108	1,681,269
Total	1	365,615	Total		

(a) Including air guns and rifles (not being toys).

No. 29.—QUANTITIES and VALUE of PRINCIPAL ARTICLES (including BULLION and SPECIE) IMPORTED from VARIOUS COUNTRIES during the Year ended 31st March 1909.—continued.

ARTICLES, AND			ARTICLES, AND	1	
COUNTRIES WHENCE IMPORTED.	Quantities.	Value.	COUNTRIES WHENCE IMPORTED.	Quantities.	Value.
India Rubber and Gutta			Iron and Steel-cont.	Cwts.	Dollars.
Percha-cont. Manufactured:]		Sheets, Corrugated: United Kingdom	(100 lbs.) 478	1,112
Clothing (including Boots and Shoes):		Dollars.	United States	1,094	3,232
United Kingdom British Possessions	_	87,015 88	Total	1,572~	4,644
United States Other Foreign Countries	_	102,995 293	Sheets, Flut Galvanised :	Civts. (100 lbs.)	
Total		190,391	United Kingdom Belgium	221,574 151	698,231 368
Other kinds : (a)			United States	127,521	387,752
United Kingdom Newfoundland	_	199,953 73	Total	349,226	1,086,351
Germany France	_	22,602 19,942	Beams, Sheets, Plates, &c., for vessels:	Cwts. (100 lbs.)	•
United States Other Foreign Countries	_	1,402,976 6,976	United Kingdom France	46,359	87,312 615
Total		1,652,522	United States	116,113	169,856
Instruments:			Total	162,532	257,783
Optical, Philosophical, Photographic and Mathe-			Bridges or parts thercof. including Plates, &c., for		
matical: United Kingdom	_	91,489	Bridges, or Structural Work: (c)	Cwts. (100 lbs.)	
Germany France	_ :	27,854 10,968	United Kingdom	307,520 52,762	382,499 68,070
United States Other Foreign Countries		289,114 3,189	Belgium United States	8,441 1,400,424	10,736 2,084,605
Total		422,614	Total	1,769,147	2,545,910
Surgical and Dental (in-			Chains, Links and Shaokles:		
cluding Surgical Needles): United Kingdom		21,845	United Kingdom United States	!	86,758 230,564
Germany United States		11,002 130,307	Other Foreign Countries		2,436
Other Foreign Countries		3,709	Total	_	319,758
Total		166,363	Castings, mallcable and in the rough:		
Iron and Steel : Pig Iron and Iron or Steel			United Kingdom United States	_	27,695 336,109
Ingots, Slabs, Blooms, Loops, &c.:	Tons. (2,000 lbs.)		Other Foreign Countries		2,886
United Kingdom	31,228	419,552 640	Total	_	366,690
Newfoundland United States Other Foreign Countries	26,403 263	409,205 5,450	Ferro-silicon, Spiegeleisen, and Ferro-manganese:	Tons. (2,000 lbs.)	
Total	57,931	881,847	United Kingdom Germany	14,289	380,626 482
į.			United States	670	24,113
Bars, Plates, Sheets, and Hoops (other than Rail- way Bars, Flat Galvan-			Total	14,960	405,171
ised, and Corrugated, Sheets, and Bridge Plate	Civts.		Fittings for Iron or Steel Pipes:		# #40.0
as shown elsewhere): (b) United Kingdom	(100 lbs.) 859,422	1,788,827	United Kingdom United States	=	7,590 275,095
Sweden Germany	7,195 10,808	19,711 14,890	Total		282,685
Belgium United States	36,827 2,226,281	57,812 8,936,075	Locks of all kinds;		# 000
Other Foreign Countries	381	672	United Kingdom		5,990 212,820
Total	3,140,817	5,817,987	Other Foreign Countries Total		221,808
Iron or Steel Billets :	Cwts. (100 lbs.)	10.550	Pipes and Tubing: (d)	******	
United Kingdom Gormany	7,250 1,066	10,556	United Kingdom Germany	=	497,051 75,914
Belgium United States	8,940 86,179	16,928 97,798	United States Other Foreign Countries	_	997,683 6,038
Total	108,435	127,219	Total		1,576,686

⁽a) Inclusive of elastic; powdered and waste rubber; recovered rubber and rubber substitutes.

(b) Exclusive of sheets and plates for vessels; and hammered iron or steel bars not separately distinguished, but inclusive of skelp iron, sheared or rolled in grooves.

(c) Exclusive of the value (\$273,158) of material (quantity not stated) imported from the United States for the construction of bridges and tunnels crossing the boundary between the United States and Canada. For structural iron for bestroot sugar factories, see under "Machines and Machinery."

(d) Exclusive of wrought-iron tubing for use in mining, smelting, &c., also of iron or steel tubes over 16 in, in diameter, for gas buoys, not separately distinguished.

¹⁶¹⁸⁹ Q 6

No. 29.—QUANTITIES and VALUE of PRINCIPAL ARTICLES (including BULLION and SPECIE) IMPORTED from VARIOUS COUNTRIES during the Year ended 31st March 1909—continued.

***************************************		<u> </u>	1	1	
Articles, and Countries whence Imported.	Quantities.	Value.	ARTIOLES, AND COUNTRIES WHENCE IMPORTED.	Quantities.	Value.
Iron and Steel—cont. Railway and Tramway Materials (see also under "Machines and Machinery." "Motor Cars, &c." and "Railway Cars"):	Tons.	n.v.	Iron and Steel—cont. Wire Rode (rolled round in the Coil not above 2-inch in diameter) for making Wire: United Kingdom	(100 lbs.) 180,818	Dollars.
Bars and Rails: (a) United Kingdom Germany	(2,000 lbs.) 11,588 258	Dollars. 315,596 6,046	United States Other Foreign Countries	222,832 2,591	316,741
United States Total	29,547	475,837 797,479	Total	406,241	538,378
	20,011		Wire of all kinds, Wire Fencing, and Wire Rope: (b)		
Fish Plates and Tie Plates: United Kingdom Germany United States	Tons. (2,000 lbs.) 664 1 1,452	16,372 8 65,812	United Kingdom Germany Belgium United States Other Foreign Countries		553,976 100,676 74,386 1,599,579 8,319
Total	2,117	82,192	Total	_	2,336,936
Locomotive and Car Wheel Tyres, in the rowgh: United Kingdom Belgium Germany United States	Cicts. (100 lbs.) 6,078 8,614 78,443 12,747	20,370 20,830 199,360 34,162	Jewellery: United Kingdom British Possessions Germany France Austria-Hungary United States Other Foreign Countries	111111	181,914 178 63,324 59,077 23,949 690,642 5,653
Total	105,882	274,722	Total		1,024,737
Scrap and Old for re- manufacture: United Kingdom British West Indies Other British Possessions	Cwts. (100 lbs.) 127,099 25,772 7,906	72,320 13,407 3,442	Jute, Flax, or Hemp Yarn:(c) United Kingdom United States	=	139,966 23,646
United States Other Foreign Countries	361,013 2,444	251,789 2,743	Total		163,612
Total Springs, Axles, Axle Blanks	524,234	343,701	Jute Cloth (unfinished, and bleached or calendered): United Kingdom British East Indies United States	<i>Yards</i> . 22,496,274 5,392,915 763,852	1,034,088 201,699 44,562
and parts thereof for Vehicles of all kinds: United Kingdom United States Other Foreign Countries	Cwts. (100 lbs.) 15.397 25,007 1,929	42,736 71,202 3,824	Total Lamps, Side Lights, &c. of Metal (not including	28,653,041	1,280,349
Total	42,333	117,762	Electric Light Fixtures): United Kingdom	_	25,590
Steel rolled for Saws and Straw Cutters, cut to shape but not further manu- factured:	Cwts. (100 lbs.)	•	British Possessions Germany Austria-Hungary United States Other Foreign Countries		37 15,962 30,264 352,043 3,865
United Kingdom United States	2,105 9,992	14,836 81,469	Total		427,761
Total	12,097	96,305	Gas, Coal, Oil, or other lighting (including Electric Light Fixtures of		
Stores of all kinds: United Kingdom Germany United States Other Foreign Countries	= = =	4,892 8,579 341,841 121	Metal). United Kingdom Germany Austria-Hungary United States Other Foreign Countries	= = =	20,643 5,546 25,286 293,851 6,637
Total		355,483	Total		351,963
Tin Plates and Sheets: United Kingdom Germany United States	Cwts. (100 lbs.) 396,553 20 140,606	1,199,358 60 482,948	Lard: United Kingdom Turkey United States Total	Lbs. 7,047 276 11,938,311 11,945,634	742 20 1,228,293 1,229,055
Total	537,179	1,682,366	Lead (see "Metals").		

⁽a) Exclusive of axles and parts for railway and tramway vehicles not separately distinguished.
(b) Including brass and zino wire used in the manufacture of boots and shoes; also including steel strip and flat steel wire for the manufacture of buckthorn and plain strip fencing.
(c) Imported by glove manufacturers for use in their own factories in the manufacture of gloves.

No. 29.—QUANTITIES and VALUE of PRINCIPAL ARTICLES (including Bullion and Specie) Imported from various Countries during the Year ended 31st March 1909—continued.

ARTICLES, AND COUNTRIES WHENCE IMPORTED.	Quantities.	Value.	ARTICLES, AND COUNTRIES WHENCE IMPORTED.	Quantities.	Value.
Leather: Calf, Kid, or Goat, Lamb and Sheep Skins, tanned, dressed, wazed, or gluzed (except glove leather):	Lbs.	Dollars.	Linen Manufactures— cont. Handkerchiefs: United Kingdom	_	Dollars. 152,848
United States	41,495 1,941 12,517 257,035	33,438 3,402 9,415	Hong Kong Switzerland Japan Other Foreign Countries	_ _ _	66 7,233 9,361 4,985
Total		247,800 294,055	Total	_	174,493
Glove Leather: (a) United Kingdom Germany United States	Lbs. 5,926 20,195 768,404	6,484 20,883 423,727	Towels: United Kingdom Foreign Countries Total		144,488 2,411 146,899
Total	794,525	451,094			
Harness and Belting Leather: United Kingdom United States	Lbs. 384,956 13,980	143,103 7,513	Liquorice, in paste, rolls, and sticks: \$ United Kingdom	Lbs. 21,796 871,922 758,913 33,988	2,064 70,554 62,218 2,334
Total	398,936	150,616	Total	1,686,619	137,170
Upper Leather (including Dongola, Cordocan, Kangaroo, Alligator, and Chamois Skins), dressed wazed, or glazed: (b) United Kingdom Other Foreign Countries Total	Lbs. 25,586 116,124 292 142,002	24,918 111,911 688 137,517	Live Stock: Horses: United Kingdom Newfoundland Belgium France United States Total	No. 580 89 14 30 7,002	303,014 4,110 12,124 12,535 1,806,107
Sole Leather:	Lbs.	10.,017		·	
United Kingdom United States Other Foreign Countries	135,243 80,273 4,640	31,332 24,638 1,576	Horned Cattle: United Kingdom United States	No. 143 3,019	17,285 68,564
Total	220,156	57,546	Total	3,162	85,849
All other Leather and Skins. tanned (including Tanners' scrap leather): United Kingdom Newfoundland France United States Other Foreign Countries		77.084 406 11,373 211.347 5,773	Sheep: United Kingdom United States Total	No. 922 43,819 44,741	18,866 192,882 211,748
Total		305,983	Machines and Machinery: Cream Separators and Steel Bowls for same: (c) United Kingdom		95,626
Total, Leather	, <u>-</u>	1.396,811	Germany United States Other Foreign Countries		6,017 649,885 8,634
Linen Manufactures : Thread : United Kingdom	Lbs. 228,345	192 140	Total		760,162
Foreign Countries	6,099	135,142 3,195	Engines of all kinds (except Locomotives) and Boilers:		
Piece Goods:	234,444	138,337	(d) United Kingdom United States	=	88,882 1,852,383
United Kingdom Hong Kong Germany	-	1,048,970 509 5,475	Total	_	1,941,265
France Austria-Hungary Japan United States Other Foreign Countries		13,794 6,816 35,761 14,783	Locomotives for Railways: United Kingdom Germany United States	No. — — — — —	5,847 8 402,231
Court & Oroign Countings		5,351	United States Total	117	408,086

⁽a) Imported by glove manufacturers for use in their own factories in the manufacture of gloves.

(b) Including Japanned, Patent, or Enamelled Leather, and Morocco Leather.

(c) Including also articles for the manufacture of cream separators (to the value of \$212,172) imported by manufacturers of such articles for use in their own factories.

(d) Blast furnace blowing engines and appliances and apparatus for use in alluvial gold mining and for drilling for water and oil (not separately distinguished) are included with "mining, &c., machinery."

No. 29.—QUANTITIES and VALUE of PRINCIPAL ARTICLES (including BULLION and SPECIE) IMPORTED from VARIOUS COUNTRIES during the Year ended 31st March 1909—continued.

ARTICLES, AND COUNTRIES WHENCE IMPORTED.	Quantities.	Value.	ARTICLES, AND COUNTRIES WHENCE IMPORTED.	Quantities.	Value.
Machines and Machinery			Marble and Manufac-	-	Dollars.
cont. Machinery and Structural		Dollars,	tures thereof: United Kingdom		2,505
Iron for Beetroot Sugar		Dotturs.	Italy	_	15,857
Factories : Foreign Countries		12,317	United States Other Foreign Countries	_	180,302 2,155
roreign Countries	-	12,511			
Mining and Well-drilling:(a)			Total	-	200,819
United Kingdom Germany	-	158,103 49,102	Meat, Poultry and		
United States	_	831,864	Game (see also "Bacon		
Other Foreign Countries		1,929	and Hams" and "Pork"): Canned Meat, Poultry, and		
Total		1,040,998	Game:	Lbs.	1= =01
			United Kingdom British Possessions	61,243 33,102	15,731 2,903
Printing Presses: United Kingdom		16,017	United States	203,775	30,412
Germany		1,623	Other Foreign Countries	28,546	4,061
United States		315,584	Total	326,666	53,107
Total		333,224	Dried, Smoked, and Salted		
Scales, Balances, Weighing			Meat:	ļ	
Beams and Strength Test-			United Kingdom British Possessions	= 1	$\frac{4,375}{3,226}$
ing Machines: United Kingdom	_	22,253	China	_	5,525
Newfoundland	=	3	United States Other Foreign Countries	_	251,390 984
United States Other Foreign Countries	=	149,899 $1,372$	_		
j.			Total	_	265,500
Total	-	173,527	Medicines, Proprietary :		-
-			Medicines, Proprietary: United Kingdom	' —	152,208 1,329
Sewing Machines and parts (including attachments):			British Possessions Germany	=	12,779
United Kingdom	_	16,144	France	_ !	65,497 370,515
Newfoundland United States	-	110	United States Other Foreign Countries	_	9,723
United States Other Foreign Countries	_	281,496 297			612,051
Total		298,047	Total	_	012,001
10611		233,047	Metals (other than Iron or	-	
Tools, Materials, and Ma-			Steel): Aluminium in ingots, blocks,		
chinery for the manufac- ture of Rifles for the			bars, strips, sheets, or		
Government of Canada:		4 000	plates: United Kingdom	Lbs. 96,868	15,387
United Kingdom United States	=	4,386 15,272	Germany	61,860	14,342
70			United States Other Foreign Countries	439,264 3,413	136,678 612
l'otal	~	19,658	_		167.010
m	· 		Total	601,405	167,019
Type-writing Machines: United Kingdom	No.	40	Brass and manufactures		
Austria-Hungary	1	185	thereof: (c) United Kingdom	_	250,363
United States	6,077	448,252	British Possessions	_	1,428
Total	6,080	448,477	Germany France	=	15,820 13,173
All other maskinson ===			Japan	-	7,323
All other machinery and parts: (b)	ļ		United States Other Foreign Countries	= 1	1,217,693 2,366
United Kingdom		1,075,860			
Germany	=	20 57,098	Total	- }	1,508,166
France United States	_	40,717 6,455,117	Copper and manufactures	***************************************	
Other Foreign Countries	=	14,153	thereof: Ingots, Bolts, Bars, and	Cwts.	
Total		7,642,965	Rods, unmanufactured:	(100 lbs.)	
,		1,012,000	United Kingdom United States	164 135,661	2,412 1,890,680
	(l ₁₁₁ 4		m.,		
Manilla Grass :	Cwts. (100 lbs.)		Total	135,825	1,893,092
United Kingdom	17,670	131,810	Strips, Sheets, and Plates,	Cwts.	
	354 281,496	1,503 1,521,776	not planished, coated, &c.:	(100 lbs.) 449	7 1170
United States					
United States Mexico	11,618	56,687	United Kingdom United States	22,405	7,373 365,026

⁽a) Blast furnace blowing engines and appliances and apparatus for use in alluvial gold mining and for drilling for water and oil (not separately distinguished) are included with "mining, &o., machinery."

(b) Including type-making accessories for lithographic presses not separately distinguished. Brass pumps to the value of \$9,371 are included with "Brass and Manufactures thereof."

(c) Excluding brass wire used in manufacturing boots and shoes, included with iron or steel wire.

No. 29.—QUANTITIES and VALUE of PRINCIPAL ARTICLES (including BULLION and SPECIE) IMPORTED from VARIOUS COUNTRIES during the Year ended 31st March 1909—continued.

ARTICLES, AND COUNTRIES WHENCE IMPORTED.	Quantities.	Value.	ARTICLES, AND COUNTRIES WHENCE IMPORTED.	Quantities.	Value.
Metals—cont. All other Copper and manufactures thereof: United Kingdom British Possessions United States Other Foreign Countries		Dollars. 41,376 2,250 156,105 4,931	Molasses and Syrups— cont. Glucose and Glucose and Corn Syrups: United Kingdom Turkey United States	Lbs. 3,549,831 198 2,756,617	Dollars. 81,081 7 64,654
Total Total, Copper and Manu- ! factures thereof.	_ 	204,662	Total Maple Syrup (see under	6,306,616	145,742
Lead, old, scrap, pig, block, hars, and sheets (excluding Tea Lead): United Kingdom Newfoundland Germany United States Total	Cwts. (100 ths.) 59,527 118 100 4,120	180,212 201 358 16,497	"Sugar. Maple.") Motor Cars and parts thereof: United Kingdom France United States Other Foreign Countries Total	- - - -	87,987 24,802 598,162 4,549 715,500
Tea Lead and Tin Foil: United Kingdom Germany Belgium United States		94,179 9,688 220 90,306	Moror Cars for Railways and Tramways: United States	No. 2	3,900
Total		194,393	Musical Instruments: Organs, Cubinet and Pipe: United Kingdom Russia United States	- -	1,032 43 15,992
Tin in blocks, pigs, and bars: United Kingdom British East Indies Commonwealth of Aus-	Cucts. (100 lbs.) 19,704 4,754 784	568,318 143,664 21,792	Total Pianofortes:	No. 59	9,917
tralia. Germany China United States	338 8,231	61 10,051 236,828	Germany United States	3 975 1,037	1,846 188,440 200,203
Total	33,813	980,714	Parts of Organs and Pianos: (a)		
Timware, plain, japanned or lithographed, and manufactures of Tin: United Kingdom Hong Kong Gormany United States	=	19,937 41 4,969 178,162	United Kingdom Germany United States Other Foreign Countries Total	- - -	49,203 58,609 256,652 4,436 368,900
United States Other Foreign Countries Total		2,818	Nets, &c.: Fishing Nets and Lines and		
Tin plates and sheets (see under "Iron and Steel"). Zinc or Spelter, in blooks, pigs, sheets, and plates: United Kingdom Germany Belgium France	Cwtx. (100 lhx.) 30,769 15,289 20,573 67	144,109 70,643 102,946 336	Twine for the same (other than sportsmen's, not separately distinguished): United Kingdom	- - - - - -	394,709 4,274 18,787 428,087 2,382 848,239
United States Total	25,505 92,203	133,720 451,754	Newspapers, Magazines, &c , unbound :	_	66 991
Molasses and Syrups (excluding Glucose and Corn and Maple Syrup): United Kingdom Lbs. British West Indies Galls. Other British \(\begin{align*}{c} Lbs. \\ Lbs. \end{align*}	347,562 4,300,753 192	15,786 862,799 5	United Kingdom Dominion of New Zealand United States Other Foreign Countries Total		66,821 30 567,123 7,509 641,483
$ \begin{array}{cccc} \textbf{Possessions.} & & \textit{Galls.} \\ \textbf{United States} & & \textit{Lbs.} \\ \textbf{Porto Rico} & & & \textit{Galls.} \\ \end{array} $	33,901 2,912,076 76,018 9,211	8,615 62,266 18,253 2,511	Nickel-plated Ware: United Kingdom Germany United States Other Foreign Countries	=	31,767 5,570 385,994 2,446
$egin{array}{l} ext{Total} \left\{ egin{array}{c} ext{Lbs.} \ ext{$Galls$.} \end{array} ight.$	3,259,770 4,419,878	970,235	Total		425,777

⁽a) Including mechanical pianos and organ players, valued at \$52,562.

No. 29.—QUANTITIES and VALUE of PRINCIPAL ARTICLES (including BULLION and SPECIE) IMPORTED from VARIOUS COUNTRIES during the Year ended 31st March 1309—continued.

ARTICLES, AND COUNTRIES WHENCE IMPORTED.	Quantities.	Value.	ARTICLES, AND COUNTRIES WHENCE IMPORTED.	Quantities.	Value.
Nuts (edible) of all kinds: United Kingdom British West Indies Other British Possessions France Spain Italy Japan United States Other Foreign Countries		Dollars. 27,194 62,351 1,149 340,106 193,623 25,904 27,279 294,525 1,385	Oilmen's Stores—cont. Spices and Mustard: United Kingdom British East Indies Hong Kong British West Indies China United States Other Foreign Countries	- - - - -	Dollars. 237,322 44,689 9,042 5,607 92,115 8,473
Total		973,816	Total Opium, Crude :	Lbs.	397,257
Oil: Lubricating: United Kingdom United States Other Foreign Countries Total	Gallons. 54,785 2,854,183 8,791 2,917,759	19,021 493,493 2,185 514,699	United Kingdom British East Indies Hong Kong Turkey China United States Total	3,332 6,840 15,120 848 7,320 1,762	11,202 26,616 68,126 2,567 34,735 6,647
Mineral (other than Lubricating Oils): United Kingdom Newfoundland Germany United States	Gallons. 175,142 80 23,520 50,066,962	27,128 13 4,511 2,813,050 2,844,702	Ores of Metals, all kinds: United Kingdom Newfoundland Holland Spain United States		57,852 653,158 34,593 45,254 1,815,185
			Total	_	2,606,042
Vegetable: Cocoanut, palm, and palm kernet, not edible, for manufacture of soap: United Kingdom British Possessions United States Other Foreign Countries	Gallons. 220,808 22,926 80,863 12,257	127,055 14,996 45,884 7,215	Paintings in Oil or Water Colours by Artists of well-known merit, or by Canadian Artists, also Copies of Old Masters: United Kingdom Holland France United States		265,767 32,648 50,819 250,971
Cotton Seed (crude and refined): United Kingdom United States	Gallons. 1,177 1,392,259	507 530,545	United States Other Foreign Countries Total		2,662 602,867
Total	1,393,436	531,052	Paints, &c.: Dry White Lead:	Lbs.	
Linseed (raw or boiled): United Kingdom British Possessions Belgium United States	Lbs. 910,714 240 2,482 405,211	45,451 18 154 24,477	United Kingdom United States Total	2,222,139 68,810 2,290,949	84,921 4,110 89,031
Total Oil Cloth (including Cork Matting or Carpet and Linoleum): United Kingdom United States Other Foreign Countries	1,318,647 Sq. Yards, 1,787,741 195,257 1,420	70,100 629,111 58,854 1,620	Red Lead, Orange Minoral and Zine White: United Kingdom Germany Belgium United States Other Foreign Countries Total	Lbs. 3,282,533 959,485 210,810 1,570,975 59,604	144,592 35,814 10,259 73,154 1,713 265,532
Total	1,984,418	689,585	Paper, and Manufactures thereof:		
Oilmen's Stores: Jellies, Jams, and Preserves: United Kingdom British Possessions United States Other Foreign Countries Total		169,395 1,573 10,877 4,457	Albumenized and other Papers and Films for Photographers' Use: United Kingdom Germany United States Other Foreign Countries	 	26 951 11,612 116,961 1,422
Piokles and Sauces: United Kingdom British Possessions Srain		239,315 1,533 17,533 14,950	Total Paper Hangings, including Borders: United Kingdom Germany		156,946 45,051 11,285
United States Other Foreign Countries	=	85,546 11,691	United States Other Foreign Countries		154,819 4,790
Total		370,568	Total	_	. 215,945

No. 29.—QUANTITIES and VALUE of PRINCIPAL ARTICLES (including BULLION and SPECIE) IMPORTED from VARIOUS COUNTRIES during the Year ended 31st March 1909—continued.

ARTICLES, AND COUNTRIES WHENCE	Quantities.	Value.	ARTICLES, AND COUNTRIES WHENCE	Quantities.	Value.
Imported.			IMPORTED.		
Paper—cont.			Pork, barrelled in brine :	Lhs.	Dollars.
Planing Cards:	Packs.	Dollars.	Pork, barrelled in brine: United Kingdom	14,440	1,191
United Kingdom	337,607	37,624	British Possessions United States	1,678 10,659,279	128 889,892
United States	332,278	27,705	Other Foreign Countries	1,830	173
Total	669,885	65,329	Total	10,677,227	891,384
Printing Paper:	Lbs.				
United Kingdom	2,856,333	178,264			
United States	3,910,913	195,580	Precious Stones, unset,		
Other Foreign Countries	14,342	1,142	including imitations.		
Total	6,781,588	374,986	"Diamonds," &c.):		
	l		United Kingdom	_	43,920 1,451
Tarred Paper:			British Possessions Germany	_	13,530
United Kingdom	<u> </u>	12,350	France		40,844
Belgium United States		1,598 281,983	United States		30,608
	ļ		Other Foreign Countries		5,574
Total	_	295,931	Total	_	135,927
All other paper: (a)			Paga noner weets olin		
United Kingdom	! -	539,658	Rags, paper waste clip- pings, and waste of		
Hong Kong Sweden		1,261 31,399	pings, and waste of any kind (except		
Sweden Norway		21,969	mineral):		120,957
Denmark	! _	9,302	United Kingdom Germany		29,398
Germany	_	63,746	France	_	452
Holland Belgium	_	19,425 67,490	United States	_	370,288
France	_	40,157	(Poto)		521,095
Austria-Hungary	-	11,356	Total	_	722,000
Japan United States		13,554 1,721,914	Railway Cars of all kinds		
Other Foreign Countries	_	5,911	and parts thereof (ex-	İ	
· ·			cept springs, tyres, axles.		
Total	i –	2,547,142	&c., not separately distinguished):		
Pencils (lead), Pens, Pen-			United Kingdom	_	11,954
holders, and Rulers :			Germany	_	36,732 601,211
United Kingdom	-	101,403	United States		701,211
British Possessions Germany	=	82 46,922	Total	- 1	649,897
United States	_	255,686	`		
Other Foreign Countries	1 -	2,576		Cont.	
Total		406,669	Resin:	Cwts. (100 lbs.)	
20411 111	Ì	100,000	United Kingdom	551	1,442
Phonographs, Gramo-			United States	171,176 10	310,356 22
phones, &c., and parts	ì	Į.	Other Foreign Countries	10	
thereof: (b) United Kingdom	_	3,585	Total	171,737	311,820
United States	=	218,132	1	l======	
Other Foreign Countries	_	3,301	Dibbons of all lands		
Total		225,018	Ribbons of all kinds: United Kingdom	-	489,587
* Oxtor *** ***	_	'	Hong Kong] -	48
Photographs, Chromos,		· · · · · · · · · · · · · · · · · · ·	Germany	-	34,132 46,492
Chromotypes, En-		1	Belgium France	=	325,366
gravings, &c. (c): United Kingdom		101 111	Switzerland	-	342,722
Hong Kong		191,414	United States	-	92,785
Germany	-	126,467	Other Foreign Countries	l	2,335
France United States	-	18,786 421,667	Total		1,833,462
Other Foreign Countries	=	6,276	ll .	l	
		764,618	Rice (see "Grain").		
Total				Civts.	
Pocket-books, Purses,		1	Salt:	(100 lbs.)	000 0
Pocket-books, Purses, Reticules and Musical		1	United Kingdom	1,373,390	277,876 14,428
Pocket-books, Purses, Reticules and Musical Instrument Cases :	_	50 100	British West Indice		17,740
Pocket-books, Purses, Reticules and Musical Instrument Cases: United Kingdom Hong Kong	_	52,198 23	British West Indies Other British Possessions	134,109 14,915	
Pocket-books, Purses, Reticules and Musical Instrument Cases: United Kingdom Hong Kong Germany	=	23 24,059	Other British Possessions Spain	14,915 497,987	2,448 80,428
Pocket-books, Purses, Reticules and Musical Instrument Cases: United Kingdom Hong Kong Germany France	=	28 24,059 7,691	Other British Possessions Spain United States	14,915 497,987 391,465	2,448 80,428 97,744
Pocket-books, Purses, Reticules and Musical Instrument Cases: United Kingdom Hong Kong Germany France United States	- - - -	28 24,059 7,691 148,707	Other British Possessions Spain	14,915 497,987 391,465 94,952	2,448 80,428 97,744 28,910
Pocket-books, Purses, Reticules and Musical Instrument Cases: United Kingdom Hong Kong Germany France		28 24,059 7,691	Other British Possessions Spain United States Mexico	14,915 497,987 391,465	2,443 30,428 97,744 23,910 14,117

⁽a) Including card, paste, felt, straw, mill, and leather board, papeteries, papier maché ware and all descriptions of paper manufactures (except hemp paper for cartridges not separately distinguished).

(b) Including Cylinders and Records therefor.

(c) Including Oleographs and blue prints and building plans; but excluding Chromos, &c., for business and advertising purposes to the value of \$4,868.

No. 29.—QUANTITIES and VALUE of PRINCIPAL ARTICLES (including BULLION and SPECIE) IMPORTED from VARIOUS COUNTRIES during the Year ended 31st March 1909—continued.

ARTICLES, AND COUNTRIES WHENCE IMPORTED.	Quantitles.	Value.	ARTICLES, AND COUNTRIES WHENCE IMPORTED.	Quantities.	Value.
Seeds: Clover and Timothy:		Dollars.	Silk, and Manufactures thereof—cont.		
United Kingdom Dominion of New Zealand	_	1,522 497	Fubrics (including Velrets, Velreteens, and Plush		Dollars.
Germany		4,965	Fabrics):	,	1,591,669
United States		852,218	United Kingdom Hong Kong	_	4,245
Total		859,202	Germany		102.533
Flax:			France Belgium	= '	707,949 37,138
United Kingdom	Rushels.	9	Switzerland	- ;	628,556
Holland	273	695 789,228	Italy Austria-Hungary	= :	23,807 46,459
United States	629,158		China	_ :	38,449
Total	629,436	789,932	Japan United States	= '	249,054 235,187
All other kinds (not			Other Foreign Countries	!	113
including Bulbs or Roots. Mushroom Spawn, and Aromatic Seeds):			Total		3,665,159
United Kingdom		68,190	ĺ		
British Possessions Germany		627 18,241	Handkerchiefs: United Kingdom	i	18,863
Holland	_	5,527	Hong Kong		792
France United States		36,131 282,861	Japan Countries	_ :	28,092 8,299
Other Foreign Countries	_ :	9,138			
Total	_	420,715	Total	-	56,046
Bulbs or Roots, Mushroom Spawn, and Florist Stock (viz., Palms, Corms, Trbers.			Hosiery. Shirts, Drawers, Shawls. and other Cloth- ing:		
Sc.):			United Kingdom	;	207,455
United Kingdom British Possessions	-	5,490 82	Hong Kong Germany		850 16,864
Germany	=	15,614	France		15,438
Holland	-	49,492	Switzerland Japan	_	5,555 29,022
Belgium France	_	7,895 9,387	United States	_	63,704
Japan		5,165	Other Foreign Countries	-	3,873
United States Other Foreign Countries	=	$\frac{42,569}{1,775}$	Total		342,761
Total	_	137,469	Ribbons (included with "Ribbons of all kinds").		
Settlers' Effects: United Kingdom	_	1,799,285		ļ	
Newfoundland	_	7,349	All other kinds: (b)		
Other British Possessions Germany		17,569 8,952	United Kingdom	-	86,365
Belgium	_ (76,810	Hong Kong France	_	456 7,217
France Japan	- 1	17,525 12,165	Japan	_	11,875
Japan United States	_	5,761,089	United States Other Foreign Countries	_	29,428 7,214
Mexico	-	6,275	}		
Other Foreign Countries		7,721,599	Total		142,555
nips:		-,,	Total, Silk, &c. (except Ribbons) (a) (b)		4,616,973
Foreign built (British registered) on applying for Canadian coasting license: United States	<i>N</i> o. 7	6,122	Silverware (see "Electro- plated Ware").		
<u> </u>		-,	goon.		
All other (including dredges, yachts, launches, &c.):			Soap: Common or Laundry:	Lbs.	
United Kingdom		200	United Kingdom	86,065	4,987
United States		316,038	United States Other Foreign Countries	2,843,075 75,700	159,363 4,231
Total		316,238	Total	3,004,840	168,581
silk, and Manufactures thereof:			All other kinds (including		
Raw (including Silk in the gum or spun): (a)	Lbs.		Soap Powders):		E0 105
United Kingdom	9,332	19,595	United Kingdom British Possessions	=	58,127 291
British East Indies France	838 151	2,684 372	France	i	181,514
Japan	12,181	37,603	United States Other Foreign Countries	=	336,570 4,715
United States	97,847	350,198	li i		
			Total		526,217

⁽a) Excluding Silk cocoons and Silk waste (to the value of \$609).
(b) bolting cloth, not made up (to the value of \$12,474).

511

No. 29.—QUANTITIES and VALUE of PRINCIPAL ARTICLES (including BULLION and SPECIE) IMPORTED from VARIOUS COUNTRIES during the Year ended 31st March, 1909—continued.

ARTICLES, AND COUNTRIES WHENCE IMPORTED.	Quantities.	Value.	ARTICLES, AND COUNTRIES WHENCE IMPORTED,	Quantities.	Value.
Soda : Nitrate of : United Kingdom Germany	Lhs. 153,065 228,534	Dollars, 3,698 8,829	Sugar—cont. Maple and Maple Syrup: United Kingdom United States	Lbs. 1,760 26,316	Dotlars., 220 3,227
Belgium United States	$^{4,694}_{20,795,214}$	258 478,671	Total	28,076	3.147
Chili	6,160,000	133,977	Total Sugar (includ-) ing Maple Syrup).	Lbs. 468,051,957	11,764,132
Total	27,341,507	625,133	Sugar Candy and Confection-	-	
Nurite of, Soda Ash, Soda Caustio, Bichromate of Soda, Sal Soda, and Stit- cate of Soda: United Kingdom United States Other Foreign Countries		323,529 196,374 3,240	ery, including sweetened goms, candied peet, and pop corn: United Kingdom British Possessions France Suitearland	- - - -	252,424 732 14,260 9,339
Total		523,143	United States Other Foreign Countries	_	117,012 11,279
•			Total		405,046
Spirits: Brandy (including imitations thereof): United Kingdom France Other Foreign Countries	Gallons. 10,068 311,749 3,921	14,400 529,061 8,485	Molasses, .ýv. (see under "Molasses and Syrups.") Tea. Black: United Kingdom	Lbs. 8,912,711	1,576,660
Total	325,738	551,946	British East Indies China	13,534,381 1,050,236	1,961,832 134,707
		-	United States Other Foreign Countries	50,217 2,638	6.145 403
Gin: United Kingdom	Gallons. 99,451	120,202	Total ,	23,550,216	3,679,747
Holland Other Foreign Countries	669,710 6,634	370,611 8,869	Green :	Lbs.	
Total	775,795	494,682	United Kingdom British East Indies	823,414 2,640,534	131,607 429,259
1000			Dutch East Indies China	39,090 888,114	6,218 99,756
Rum :	Gallons,		Japan	4,335,886 256,015	708,026 26,693
United Kingdom British West Indies	38,556 13,600	27,818 9,925		8,983,083	1,401,559
British Guiana France	53,202 15,209	20,107 16,022	Total Countries of Origin of Black	0,303,003	1,101,000
Other Foreign Countries	8,408	4,025	and Green Tea Imported:	Lbs. 10,452,506	1,484,778
Total	128,975	77,897	Ceylon	15,324,624	2,592,388 273,194
		- · · · · · · · · · · · · · · · · · · ·	China Japan	2,261,979 4,412,171	716,737
Whiskey: United Kingdom	Gallons. 687,439	1,130,443	Other Countries	82,019	14,209
United States Other Foreign Countries	6,371 117	9,919 226	Total Tea	32,533,299	5,081,306
Total	693,927	1,140,588	Tin (see " Metals ").		
Sugar: Not above No. 16 Dutch Standard (including Me- lado, Tank Bottoms and Sugar Conoretr): "British Africa" Fiji British West Indies	Lbs. 38;817,262 10,776,602 287,303,002	859,230 187,025 6,200,623	samples): United Kingdom	Lbx. 27,909 265,786 89,904 96,758 14,761,094 407,828 4,842	8,352 42,795 58,913 17,593 3,195,479 137,826 2,518
British Guiana Germany	72,105,528 2,212,400	1,674,244 47,135	Total	15,657,121	3,462,976
Dutch East Indies Guiana	25,452.474 1,190 444	574,651 25,907	Manufactured :		
Belgium Austria-Hungary	16,617,927 30,938,077	342.324 757,021	Cigars and Cigarettes: United Kingdom	-	55,103
United States San Domingo	4,679,428 3,468,160	101,795 73,580	British Possessions Egypt	=	3,487 21,731
Central American States	1,832,000	39,715	Philippine Islands United States	=	9,264 22,499
Total	440,393,304	10,883,250	Cuba Other Fereign Countries	=	350,902 4,212
Abore No. 16 Dutch Standard					467,198
and all refined Sugars:	Lbs. 26,476,850	836,192	Total All other (including		
Hong Kong	695,302	21,959	Snuff):	_	115,989
British West Indies United States	17,020 868,987	16,405	British Possessions	-	986
Other Foreign Countries	72,468	2,374	United States Other Foreign Countries	=	121,781 7,511
Total	27,630,577	877,435	Total		246,217

No. 29.—QUANTITIES and VALUE of PRINCIPAL ARTICLES (including Bullion and Specie) IMPORTED from VARIOUS COUNTRIES during the Year ended 31st March, 1909—continued.

ARTICLES, AND COUNTRIES WHENCE IMPORTED.	Quantities.	Value,	ARTICLES, AND COUNTRIES WHENCE IMPORTED.	Quantities.	Value.
Tobacco Pipes of all kinds, Cigar and Cigarette Holders,		Dollars.	Waste or Shoddy from cotton, wool, &cc. machined, garnetted, or prepared for use; United Kingdom	Lhx.	Dollars.
Smokers' Sets, &c.: United Kingdom British Possessions		340,000 179	United Kingdom United States	798,374 2,893,869	52,280 151,288
Germany France		23,393 141,735 94,209	Total	3,692,243	203,568
Austria-Hungary United States Other Foreign Countries	=	41,980 6,029	Watches and Clocks and		
Total		647,525	parts thereof(including keys and watch glasses): United Kingdom	_	38,168
Cools and Implements (including Agricultural Implements): Harresters', self-binding:			British Possessions Germany		109 42,770 41,769
Implements): Harvesters', self-binding:	No. 1,206	129,775	France Switzerland Austria-Hungary	=	172,339 15,538
United States Argentine Republic	1,200	190	Austria-Hungary United States Other Foreign Countries	=	789,124 2,997
Total	1,207	129,965	Total	_	1,102,814
Ploughs: United Kingdom	<i>No.</i> 1	27	Webbing, elastic and		
United States	13,104	463,588	non-elastic: United Kingdom France	_	33,709 4,941
Total	13,103	103,000	United States Other Foreign Countries	_	160,792 3,190
All other kinds (including parts): (a) United Kingdom	_	131,275	Total	_	202,632
British Possessions Germany	_	36,903 1 907 697	Wine: Other than sparkling (in-		
United States Other Foreign Countries		1,807,627 4,884	Other than sparkling (including Ginger, Orange, Elder, &c., Wines): Containing 26 % of spirit or		
Total		1,980,630	United Kingdom	Gallons. 4,406	6,720
Turpentine, Spirits of : United Kingdom	Gallons. 3,219	1,657	British Possessions Germany	2,240 4,942 129,931	672 11,966 94,292
France United States	24 905,497	29 411,132	Italy	11,470 122,620	5,461 51,759
Total	908,740	412,818	Spain United States Other Foreign Countries	17,351 5,811	9,572 3,627
Turpontine, raw or crude: United States	Lbs. 45.929	2,027	Total	298,771	184,069
Twine for Harvest Binders:	Lbs.		Containing more than 26°/ _o of spirit:	Gallons.	
United Kingdom United States	109,851 14,827,010	10,626 1,459,268	United Kingdom British Possessions	16,664 9,042 3,902	29,702 2,818 4,902
Total	14,936,861	1,469,894	France Portugal Spain	37,481 68,209	49,459 80,838
4. 41. Jan Con 41 C-41		=	China Japan	27,821 50,190	6,432 21,915 7,929
Articles for the manufacture of Binder Twine: United Kingdom	_	1,140	United States Other Foreign Countries	10,597 6,758	2,883
United States		11,769	Total	230,659	206,878
Total		=	Sparkling: United Kingdom		14,497
Vegetables (including Melons and Tomatoes):		81,781	France United States	=	231,091 13,779
United Kingdom Commonwealth of Aus- tralia	} =	9,472	Other Foreign Countries Total		263,438
Other British Possessions Belgium	-	7,868 5,176 85,725			
France Italy Ohina		18,405 11,951	Wood and Timber: Fence Posts and Railroad		
Japan United States	: =	26,098 795,791 6,362	Ties: United States Mexico		641,839 2,516
Other Foreign Countries		1,043,629	Total		644,855

⁽a) Tools for the manufacture of Rifles for the Government of Canada are included with "Machinery." See p. 494.



No. 29.—QUANTITIES and VALUE of PRINCIPAL ARTICLES (including BULLION and SPECIE) IMPORTED from VARIOUS COUNTRIES during the Year ended 31st March, 1909—continued.

ARTIOLES, AND COUNTRIES WHENCE IMPORTED.	Quantities.	Value.	ARTICLES, AND COUNTRIES WHENCE IMPORTED.	Quantities.	Value.
Wood and Timber-cont.			Woollen Manufactures:		
Logs, and round unmanufac-		Dollars.	Yarus: (d)		Dollars.
tured Timber:		168	United Kingdom Germany	_	1,029,377 $37,175$
United Kingdom Commonwealth of Aus-	_	43,183	Other Foreign Countries	_	6,337
tralia 🐧	-	·	m.s.)		1,072,889
United States		536,482	Total		1,072,500
Total	_	579,833	Blankets:		
	_=		United Kingdom	_	20,771 5,532
Lumber and Timber, Planks, Boards, (not otherwise			United States Other Foreign Countries	_	782
manufactured than Rough					27,085
Sawn or Split or creosoted, rulcanized, &c.):			Total	_	27.085
Oak:	Feet.	,	Dress and Piece Goods:	7117 TIE	
United States	32,220,395	1,380,415	Cussimeres, cloths, and	17. 1	
			doeskins: United Kingdom	Yards, 3,469,809	2,350,677
Pitch Pine:	Feet.		Hong Kong	75	22
United States	42,317,264	1,049,668	Germany France	45,418 178,862	22,237 95,728
Other Wash. S			United States	13,761	9,048
Other planks, &c.: United Kingdom	_	7,133	Other Foreign Countries	7,131	6,147
Commonwealth of Aus-		·	Total	3,715,056	2,483,859
tralia Other British Possessions	=	38,181 3,224		.,,	
United States	_	614,775	Coatings and Overcoat-	17. 7	
Other Foreign Countries		2,472	ings: United Kingdom	Yards. 1,311,426	986,057
Total		665,785	France	20,822	9,316
		,	Other Foreign Countries	12,313	11,505
Sawn or Split Boards,			Total	1,344,561	1,006,878
Planks. Deals and other Lumber, when not further			(F)	Yards,	
manufactured than			Tweeds: United Kingdom	1,771,309	1,155,092
dressed on one side only or creosoted, rulcanized,			Holland	6,441	8,528
Sc.	M. Feet.		France Other Foreign Countries	24,301 13,497	12,312 7,905
British Possessions United States	189 50,811	2,467			
United States Mexico	12	1,103,821 892	Total	1,815,548	1,183,837
m	71.010	1 107 100	All other Dress and Piece	=	
Total	51,012	1,107,180	Goods (including Flan- nel):		
All other wood and			United Kingdom	-	4,203,472
timber : (a)			British Possessions	_	101,692
United Kingdom United States	=	238 450,807	Germany Belgium	=	55,485
		i	France	<u> </u>	1,041,998
Total	_	451,045	Switzerland United States	I =	39,186
			Other Foreign Countries	-	15,451
Laths, Staves, and Shingles:			Total		5,527,903
United States	_	191,560			-
			Total Dress and Piece	_	10,202,477
Wool, Raw: (b)	Lbs.		Goods }		
United Kingdom British Africa	2,797,759 233,965	534,344 20,146	Ready-made Clothing (ex-		
Commonwealth of Aus-	1	1	copt Military and Naval): United Kingdom	_	605,968
tralia Dominion of New Zealand	315,816 113,982	66,588 18,369	British East Indies	-	36
Other British Possessions	13.066	2,900	Germany	=	245,208 16,696
France United States	347,731	91,783	United States	_	528,856
Argentine Republic	1,203,418 626,720	207,499 107,691	Other Foreign Countries		4,153
	31,601	3,355	Total	_	1,395,417
Other Foreign Countries	E 601 0E0	1,042,675	Hosiery, Shirts and Under-		
Other Foreign Countries Total	5,684,058		wear:	ŀ	
	0,001,000	<u> </u>			1 1 100% 140
Total	0,081,008		United Kingdom	=	1,295,149
Total Noils (a) and Worsted tops:	0,001,000	442.688	United Kingdom Germany France	=	121,239 32,756
Total Noils (c) and Worsted tops: United Kingdom Belgium	0,001,000	442,688 734	Germany France Switzerland	=	121,239 32,756 12,273
Yoils (c) and Worsted tops: United Kingdom Belgium France		734 21,736	Germany France Switzerland United States		121,239 32,756 12,273 75,855
Total Noils (c) and Worsted tops: United Kingdom Belgium		734	Germany France Switzerland	= = = = = = = = = = = = = = = = = = = =	121,239 32,756 12,273

(a) Including timber squared or sided, but excluding laths, staves, and shingles.
(b) Including the hair of the camel, alpaca, goat and other like animal, but excluding noils.
(c) The short wool which falls from the combs in worsted factories.
(d) Including yarn spun from the hair of the alpaca or angora goat and mohair yarn.

No. 29.—QUANTITIES and VALUE of PRINCIPAL ARTICLES (including Bullion and Specie) Imported from various Countries during the Year ended 31st March, 1909—continued.

ARTICLES, AND COUNTRIES WHENCE IMPORTED.	Quantities.	Value.	ARTICLES, AND COUNTRIES WHENCE IMPORTED.	Quantities.	Value.
Woollen Manufactures— cont. Shawls: United Kingdon Germany	=	Dollars. 29,944 5,353	Bullion and Specie—cont. Silver: United Kingdom United States		Dollars. 499 376,182
Other Foreign Countries		1,140	Total	_	376,681
Total Zinc (see under " Metals").		36,437	Specie: United Kingdom Hong Kong St. Pierre		13 90 15,000
,			United States Other Foreign Countries	= ;	8,862,527 2,137
Bullion and Specie: Bullion: Gold:	!	'	Total		8,879,767
United Kingdom United States	=	331 731,663	TOTAL VALUE OF ALL ARTICLES IM- Dollars	309,70	56,608
Total		731 994	ING BULLION AND £ (a) SPECIE).	63,63	72,192

⁽a) Conversions into £ sterling have been made at the rate of 4s. 13d. per dollar.

No. 30.—QUANTITIES and VALUE of PRINCIPAL ARTICLES of DOMESTIC PRODUCE (including Bullion) Exported to various Countries during the Year ended 31st March, 1909.

ARTICLES, AND COUNTRIES TO WHICH EXPORTED.	Quantities.	Value.	ARTICLES, AND COUNTRIES TO WHICH EXPORTED.	Quantities.	Value.
Agricultural Imple-			Agricultural Imple-		
ments:			ments.—cont.	1	
Mowing Machines:	No.	Dollars.	All other kinds (including	,	Dollar s ,
United Kingdom	953	35,772	parts):		200.00
Commonwealth of Aus-	900	32,162	United Kingdom	- 1	203,157
tralia	324	11,502	British Africa Commonwealth of Aus-		58,729
Dominion of New Zealand Other British Possessions	124	5,101	tralia	_	407,273
Russia	4,255	134,782	Dominion of New Zealand		128,251
Denmark	161	8,622	Other British Possessions	_	2,776
Germany	2.297	90,941	Russia	_	137,867
Holland	1,862	64,972	1	_	13,256
France	5,419	184,578	Sweden Norway	-	8,883
Italy	1,113	39,157	Germany		120,766
Other Foreign Countries	372	12,051	Holland	– i	25,312
,,			Belgium	- 1	20,410
Total	17,780	619,640	France		253,368
			Spain	-	8,501
Reapers:	No.	0.004	Italy	-	21,011
United Kingdom	39 12	2,684	Roumania		12,217
British Possessions	1,496	1,527 87,359	United States	-	32,077
Russia	1,056	67,701	Chili	-	11,535 121,323
Germany Holland	150	9,300	Argentine Republic Other Foreign Countries		121,323
Holland France	1,946	62,904	Other Poreign Countries		12,120
Spain	175	9,954	Total	_	1,599,140
Austria-Hungary	iiï	6,365	Tout		1,000,110
Roumania	274	22.811	.]	annament de comme	
Other Foreign Countries	226	12,025		1	
Ü			Aluminium, in Pigs,	Cwts.	
Total	5,485	282,630	Bars Inpots &co.	(100 lbs.)	
	No.		United Kingdom	10,435	179,582
Harvesters:	1,829	185,829	Newfoundland	, p	133
United Kingdom British Africa	1,020	4,114	Relgium	5,806	182,990
British Africa Commonwealth of Aus- }		,	United States	1,225	18,389
tralia	2,157	229,318	1		
Dominion of New Zealand	675	62,785	Total	17,471	331,094
Russia	929	92,671	1		
Denmark	142	15.820	4		
Germany	1,433	134,482	1	Tons.	
Holland	218	23,602	Asbestos:	(2,000 lbs.)	
Belgium	81	8,552	United Kingdom	5,626	233,653
France	2,666	260,400	Germany	381	10,055
Spain	162	8,407	Belgium	3,063	159,758
Italy	224	23,055	France	1,608	57,640
Roumania	175	19,576	United States	48,915	1,294,568
Argentine Republic	252	27,845	Other Foreign Countries	114	1,974
Other Foreign Countries	181	13,224	1		
Total	11,114	1,109,625	Total	59,707	1,757,648
Total	11,114	1,100,020			

No. 30.—QUANTITIES and VALUE of PRINCIPAL ARTICLES of DOMESTIC PRODUCE (including BULLION) EXPORTED to VARIOUS COUNTRIES during the Year ended 31st March, 1909—continued.

ARTIOLES, AND COUNTRIES TO WHICH EXPORTED.	Quantities.	V tlue.	ARTICLES, AND COUNTRIES TO WHICH EXPORTED.	Quantities.	Value.
Ashes:				Cwts.	
Pot and Pearl: United Kingdom	Barrels. 688	Dollars. 29,663	Bran: United Kingdom	(100 lbs.) 134,242	Dollars. 150,002
Foreign Countries	99	3,544	Newfoundland Bermuda		14,888 9,125
Total	787	33,207	British West Indies Other British Possessions	10,215 215	13,439 280
All other kinds:			Germany Holland	154,485 36,822	162,831 40,685
St. Pierre United States	_	85 58,269	Belgium United States	9,495 584,571	10,105 185,760
Total		58,354	Other Foreign Countries	1,900	1,785
Bacon (see also "Hams"):	Lbs.	·	Total	953,388	888,900
United Kingdom British Possessions	70,356,985 11,586	8,206,107 1,482	Butter:	Lbs.	
United States Foreign Countries	1,803,381 1,436	206,227 233	United Kingdom British Africa	5,353,770 88,981	1,273,484 22,458
J			Newfoundland	229,494 55,760	54,552 14,273
Total	72,173,388	8,414,049	British West Indies	336,428	95,370
Bark for tanning: United States	Cords. 19,659	122,118	British Guiana St. Pierre	27,248 72,941	7,711 14,740
			United States Other Foreign Countries	92,468 69,265	18,246 20,602
Bark, Hemlock (Extract of):	Barrels.	** 11	Total	6,326,355	1,521,436
United Kingdom British Possessions	5,974 227	71.663 2,724			
France	398	3,060	Cheese: United Kingdom	<i>Lbs.</i> 164,090,903	20,268,166
Total	6,599	79,437	British Arrica	93,003	12,166
Beans: United Kingdom	Bushels.	21	British West Indies	276,114 192,422	41,168 26,940
British Possessions	2,324 78,346	3,656 123,931	Other British Possessions United States	67,086 157,087	10,851 19,428
United States Other Foreign Countries	2,951	5,256	Other Foreign Countries	30,524	5,652
Total	83,633	132,764	Тем)	164,907,139	20.384,666
Beef:	J.àx.		Clothing and Wearing		
United Kingdom Newfoundland		56,950 31,768	Apparol:		25,890
Other British Possessions United States	3,093 71,214	287 9,241	United Kingdom Commenwealth of Australia.		18,798
Other Foreign Countries	3.936	348	Dominion of New Zealand Newfoundland	-	8,275
Total	1,571,585	198,541	Other British Posscosions		46,701 2,026
Bicycles (including parts		7 - 2 - 2 - 4	Other Foreign Countries	=	55,384 3,897
thereof): United Kingdom	_	2,824	Total		160,971
Commonwealth of Australia.	-	55,998			
Dominion of New Zealand Other British Possessions		5,303 200	Oct.	Tons.	
Foreign Countries		3,807	Coal: United Kingdom Commonwealth of Aus-	(2,000 lbs.)	16,288
Total	-	68,077	į trušia.		147.778
Books, Pamphlets, Mars,			Bewfoundland	10,306	497,282 41,801
&co.: United Kingdom		118,203	British West Indice Other British Percessions	7,768 2,821	31,564 10,904
Newfoundland British West Indies		9,686 5,486	St. Pierre	9,081 3,085	27,508 12,387
Other British Possessions United States	=	7,622 150,296	Japan	4,172 1,291,107	16,822 9,493,837
Other Foreign Countries		18,029	Cuba	2,763 45,887	11,428 169,835
Total	-	299,141	Poru Other Foreign Countries	\$,01;2 4,861	12,328 12,469
Boots and Shoes of	-	-Crain-our	Total	1,613,892	4,803,321
Leather: United Kingdom	_	6,028			
Newfoundland British West Indies	7	26,899 6,895	u il il	Zons.	
Other British Possessions St. Pierre		5,677 8,145	Coke: Newfoundland	(%,(XX)(b*.)	55
United States Other Foreign Countries	=	14,232 2,084	Italy United States	13 77,162	250 971,880
Total		60,981	Total	77,183	372,986
	[Į.	1	3.5,500

No. 30.—QUANTITIES and VALUE of PRINCIPAL ARTICLES of DOMESTIC PRODUCE (including Bullion) Exported to Various Countries during the Year ended 31st March, 1909—continued.

ARTICLES, AND COUNTRIES TO WHICH EXPORTED.	Quantities.	Value.	ARTICLES, AND COUNTRIES TO WHICH EXPORTED.	Quantities.	Value.
Copper, fine, contained	Lbs.	Dollars.	Fish—cont.		
Copper, fine, contained in Ore, Matte, Regulus, &c.:	•		Bait, including clams:	Barrels.	Dollars. 235
United Kingdom	2,577,911	193,930	United States	20,544	63,305
Germany	15	1)) j)	
United Štates	51,748,795	6,212,597	Total	20,581	63,540
Total	54,326,721	6,406,528	Other Fresh or Frozen fish(a):	:	
Nama			United Kingdom British Possessions	_	141 203
Cordage, Rope, and Twine:			United States	-	1,755,268
United Kingdom		21,695	Other Foreign Countries		229
British West Indies Other British Possessions	_	24,948 11,307	Total		1,755,841
United States		1,230,740	il i		
Mexico		18,984 3,074	1		
Other Foreign Countries			Pickled Herring: United Kingdom	Barrels. 128	564
Total	_	1,310,748	Hong Kong	41,997	89,090
			British West Indies	40,162	155,557
Cotton Manufactures:			" Guiana Other British Possessions	1,331 186	5,290 826
United Kingdom	· '	27,931	China	93,983	176,265
British Africa		9,512	Japan United States	114,274 34,138	251,052 75,009
Commonwealth of Aus- tralia.		26,427	Porto Rico	5,659	21,115
Dominion of New Zealand	_	40,795	Other Foreign Countries	2,045	8,388
Newfoundland		31,481 2,851	Total	333,903	783,156
Other British Possessions	_	2,851 5,875	10001	***************************************	
Germany	-	11,480	4		
China		92,770 8,418	Pickled Mackerel:	Barrels.	
Japan United States	_	9,456	British West Indies Guiana	7.963 1,688	64,744 13,652
Mexico	-	9,903	Bermuda	51	487
Brazil		14,278	United States	28,509	239,341
Other parts of South		20,933	Panama Central American States	801 536	6,995 5,701
Other Foreign Countries		13,660	Republic of Colombia	597	6,040
Total		325,720	Other Foreign Countries	357	2,705
	-		Total	40,502	339,665
Eggs:	Doz. 445,152	99,109		43.4	
United Kingdom Newfoundland	29,406	6,614	Oudfiel Dry Salted .	('wts. (100 lbs.)	
Other British Possessions	12,316	3,048	Cudfish, Dry Salted: United Kingdom	35,682	119,366
United States Other Foreign Countries	52,201 13,775	13,054 2,490	Newfoundland	3,303 1,353	9,306 6,566
Other Poreign Countries	<u>`</u>	2,700	Bormuda British West Indies	168,370	855,082
Total	552,850	124,315	"Guiana Other British Possessions	41,464	185,060
		-	Other British Possessions	618 5,854	4,185 19,151
Fertilizers :		!	Dutch Guiana Portugal	5,248	25,286
United Kingdom	_	39	Italy	39,448	203,170 420,267
Commonwealth of Australia.	-	10,417	United States Philippine Islands	87,477 3,303	16,605
Other British Possessions	_	3,367	Cuba	68,285	336,378
Hawaii	_	30,498	Hawaii Porto Rico	1,456 93,657	8,878 396,816
United States Mexico	_	279.170 31,280	Hayti and San Domingo	10,562	45,874
Other Foreign Countries	_	4,845	Panama	10,076	18,821
Total		359,111	Central American States Republic of Colombia	6,002 4,740	35,463 25,836
			Brazil Other Foreign Countries	94,855 1,200	528,289 6,008
Fish : Fresh Lobsters :	Barrèls.		Total	682,058	3,295,841
United States	34,385	463,432	Lobsters:		
Fresh Salmon:	Lbs.	فالمحتلية تلدات مبيني	Canned:	Lbs.	784,419
United Kingdom	993,979	96,520	United Kingdom British Possessions	2,715,415 24,428	6,697
British Possessions	13,404	1,496	Sweden	97,842	30,946
Germany France	75 101,315	7,148	Denmark	58,697 94,842	15,870 28,477
United States	862,866	103,819	Germany Holland	28,360	8,175
m			Belgium	126,550	38,071
Total	1,971,639	208,486	France United States	3,195,679 2,929,313	990,029 844,019
Salmon or Lake Trout :	Lbs.		Other Foreign Countries	32,831	8,881
United States	815,779	44,814	Total	9,298,457	2,755,034

(a) Inclusive of fresh oysters to the value of \$1,759.

No. 30.—QUANTITIES and VALUE of PRINCIPAL ARTICLES of DOMESTIC PRODUCE (including BULLION) EXPORTED to VARIOUS COUNTRIES during the Year ended 31st March, 1909—continued.

		li.	COUNTRIES TO WHICH EXPORTED.	Quantitics.	Value.
Fish-cont.			Fruit:		•-
Salmon:	7.1	n.,,	Canned or Preserved:	ì	Dollars.
Canned: United Kingdom	Lbs. 14,824,781	Dollars. 2,098,713	United Kingdom		182,904 8.513
United Kingdom British East Indies	369,714	22,912	Newfoundland Other British Possessions United States Other Foreign Countries	_	1,176
Commonwealth of Aus-	1,133,792	151,987	United States	- 1	7,737 $2,852$
Dominion of New Zealand	784,926	102,465			2,002
Fiji Other British Postessions	365,726 39,169	28,857	Total	-	203,182
Other British Postessions	39,169 185,214	3,859 21,103			
France United States	141,997	17,143	Lundan Aniad .	Lbs.	
Philippine Islands	129,476	9,020	Apples, dried: United Kingdom Newtoundland	734,939	41,269
Other Foreign Countries	146,606	12,420	Newtoundland	96,974	41,269 7,576
Total	18,121,401	2,468,479	Other British Possessions Germany	47,861 1,004,889	2,706 58,595
Pickled:	Barrels.		Holland United States	2,191,437	140, 562
United Kingdom	1	14	United States	733,329	44,979
British Possessions	879	6,157	Other Foreign Countries	161,130	9,320
Germany Japan	4,781 26,557	139,815 99,781	Total	4,973,562	305,307
United States	2,020	73,596			
Other Foreign Countries	364	5,562		i	
Total	34,602	324,925	Apples, green or ripe: United Kingdom	1,048,365	2,692,233
			British Africa	5.924	22,689
člax :	(100 lbs.)		Commonwealth of Aus-	1,288	7,336
United States	11.889	120,579	tralia } Newfoundland	8,365	18,365
Flour and Meal:			Other British Possessions	2,535	7,791
Oatmeal:	Barrels.		United States Cuba	2 110 i	37,496 8,340
United Kingdom	106,118	472,572	Other Foreign Countries	3,270	9,817
Newfoundland Other British Possessions		8,933 326	Total		0 001 007
Russin	3.991	19,254	1001	1,092,066	2,804,087
Norway Holland United States	2,914	12,913	Furniture (sec under		
United States	2,602 1,264	12,241 6,335	"Wood and Timber").		
Other Foreign Countries	712	3,388	Furs:		
Total	119,448	535,962	Produce of Animals Cont		
		555,902	i dressed):		1.071.919
Wheaten Flour: United Kingdom	Burrels.	4 520 100	United Kingdom British Possessions Germany	_	1,071,313 501
British Africa	1,029,086 187,738	4,532,103 989,926	Germany		35,890
Hong Kong	19,135	67,169	Belgium France		42,040 35,566
Fiji Newfoundland	5,469 231,591	25,591 1,225,507	United States	·	1,257,976
Bermuda British West Indies	6,541	31,264	Other Foreign Countries	-	ได้รั
British West Indies	69,172	319,633	Total		2,443,444
" Guinna Other British Possessions	28,133 4,003	118,458 19,770	1		,,
Russia	5.382	23,523	Furs and Skins:		
Norway Donmark	39,226 17,298	167,447	Produce of Fish and Marine Animals:		
Holland	4,362	70,592 18,529		_	70,658
Holland Portuguese Africa Turkey	4,695	27,998	Newtoundland	-	16,900
Egypt	3,728 2,342	15,411 11,798	France United States	=	3,080 23,667
Çhina	5,019	18,509	1		
Japan United States	12,534 58,253	49,347 238,828	Total	-	114,305
Other Foreign Countries		20,015			
Total			Gold - bearing Quartz, Dust, Nuggets, &c.:	1	
•	1,738,038	7,991,413	United Kingdom	_	490
Foods, Prepared Cereal:		000.000	Hong Kong	I -	1,400
United Kingdom British Africa	=	962,580 125,362	Germany United States		2,810 7,289,220
Commonwealth of Aus-		· ·			
tralia Newfoundland	·I -	8,527	Total		7,298,420
British West Indies	=	18,318 7,156	Grain : (See also "Flour"		re
Other British Possessions	-	3,652	and "Foods.")		į
Russia Norway	t .	28,179	Barley:	Bushels.	
Denmark		22,128 8,048	United Kingdom	2,160,890	1,262,346
Germany	-	29,694	Holland	93,420	58,131
Holland Belgium	1 =	135,848 9,206	Belgium	250,798	157,508
United States	=	7,549	United States Mexico	266,096 188,060	144,660 126,954
Other Foreign Countries	-	6,070			
		·!	Total	2,959,835	1,744,687

No. 30.—QUANTITIES and VALUE of PRINCIPAL ARTICLES of DOMESTIC PRODUCE (including Bullion) Exported to various Countries during the Year ended 31st March, 1909—continued.

continued.					
ARTICLES, AND COUNTRIES TO WHICH EXPORTED.	Quantities.	Value.	ARTICLES, AND COUNTRIES TO WHICH EXPORTED.	Quantities.	Value.
Grain—cont. Buckwheat: United Kingdom British Africa Germany Holland Belgium United States	Bushels. 389,725 1,241 6,950 33,953 85,278 152,089	Dollars. 226,580 845 4,158 23,715 55,557 87,343	India-rubber: Manufactures: United Kingdom Commonwealth of Australia Dominion of New Zealand Newfoundland Other British Possessions United States	- - - -	Dollars. 21,273 43,129 47,974 44,344 608 73,085
Total	669,236	398,198	Other Foreign Countries Total		236,083
Oats: United Kingdom Newfoundland Bermuda British West Indies Guiana Other British Possessions Belgium United States	Bushels. 2,588,995 259,494 49,438 134,813 12,967 5,476 19,983 1,554,251	975,224 124,647 24,504 66,509 6,245 2,481 6,710 700,491	Iron and Steel: Iron Ore: United Kingdom France United States	Tons. (2,000 lbs.) ————————————————————————————————————	3,300 68,358 71,663
Mexico Philippine Islands Cuba Other Foreign Countries Total:	53,569 207,035 361,007 8,582 5,255,610	26,843 72,389 166,045 3,677 2,175,765	Pig Iron: France United States	Tons. (2,000 lbs.) 200 820	6,500 34,181 40,681
Wheat: United Kingdom British Africa Newfoundland Russia Holland Belgium France Italy United States Mexico	Bushels. 45,891,249 5,766 10,035 214,960 237,455 1,651,574 103,113 267,443 650,601 99,234	45,161,632 4,588 8,034 193,464 199,517 1,547,097 105,070 240,690 602,661 79,822	Scrap: United Kingdom British Possessions United States Other Foreign Countries Total	Tims. (2,000 lbs.) 2,480 818 116,748 1,369	4,724 497 94,517 1,335
Mexico Other Foreign Countries Total	6,019	5,367	Steel and manufactures of: United Kingdom	_	63,776 63,698
Gypsum or plaster, crude: British Possessions United States Total	Tons. (2,000 lbs.) 35 263,571 263,606	202 304,028 304,230	British Africa British East Indies Commonwealth of Australia Dominion of New Zealand New foundland British West Indies Other British Possessions China		285,876 445,949 92,346 100,475 19,455 4,976 14,149 14,987
Hams (see also "Bacon"): United Kingdom British Possessions Foreign Countries	Lbs. 3,268,815 15,616 3,758 3,288,189	418,898 1,937 560 421,395	Corea United States Mexico Brazil Argentine Republic Other Foreign Countries		269,598 13,330 43,016 18,588 30,598
Hay: United Kingdom Newfoundland Bermuda British West Indies Other British Possensions United States Cuba Other Foreign Countries	Tons. (2,000 lbs.) 44,034 2,539 1,130 1,462 143 3,317 2,791 468	508,132 26,807 14,505 19,629 1,809 32,009 34,706 6,182	Junk: United Kingdom Hong Kong Belgium United States Other Foreign Countries	Cwts. (100 lbs.) 42,766 588 27,817 151,014 1,852	138,103 750 24,528 447,617 7,622 618,620
Total Hides, Skins (other than Fur) and Sheep Pelts: United Kingdom Dominion of New Zealand Newfoundland France United States Other Foreign Countries		155,680 2,152 11,629 6,886 3,869,500 8,486 4,054,333	Lead, Pig: Hong Kong Commonwealth of Australia Dominion of New Zealand China Japan United States Mexico	595,480 598,725 4,157,885 5,169,868 168,866 52,000	27,932 31,465 16,483 133,307 163,262 5,329 960 378,738
Total		7,002,000	1		·

No. 30.—QUANTITIES and VALUE of PRINCIPAL ARTICLES of DOMESTIC PRODUCE (including BULLION) EXPORTED to VARIOUS COUNTRIES during the Year ended 31st March, 1909—continued.

ARTICLES, AND COUNTRIES TO WHICH EXPORTED.	Quantities.	Value.	ARTICLES, AND COUNTRIES TO WHICH EXPORTED.	Quantities.	Value.
Lead, Metallic, contained	Lbs.	Dollars,	Machines and Machinery		
in Ore, &c. : Newfoundland Foreign Countries	1,000 53,174	45 1,598	cont. Type-writers: United Kingdom British Possessions	No. 2,801	Dollars. 153.869
Total	54,174	1,643	British Possessions Belgium Italy	622 192	770 31,461 8,100
Leather:			United States	195	6,496
Sole:	Lbs. 7,333,132	1.685,397	Total All other Machinery:		203,696
United Kingdom Newfoundland Dominion of New Zealand	269,013 62,371	56,535 . 18,642	United Kingdom	=	37,215 5,613
Other British Possessions United States Other Foreign Countries	23,977 58,354 32,997	5,377 11,350 7,530	British Africa Commonwealth of Aus-		30,059
Total		1,784,831	Newfoundland Dominion of New Zealand Other British Possessions	_ - - - - - -	76,797 20,630 4,974
			Germany France	=	10,440 9,994
Upper: United Kingdom	Lbs. 674.849	242,587	United States	_	136,093 13,198
Other British Possessions	100,655 5.034	27,375 4,517	Brazil Uruguay Argentine Republic	_	7,647 40,701
Belgium United States	5,034 395 17,264	97 7,896	Other Foreign Countries		10,181
Total		282,472	Total		403,542
!			Meats, Canned: United Kingdom	Lbs. 1,648,616	195,015
Other, Unmanufactured : United Kingdom	Lbs. 370,245	166,934	British Possessions Foreign Countries	3,896 2,068	497 331
Newfoundland Dominion of New Zealand Other British Possessions		12,849 7,525 939	Total	1,654,580	195,843
Belgium United States	21,094	9,054 12,220	Milk and Cream, Con-		
Other Foreign Countries	782	175	densed: United Kingdom	<i>Lbs.</i> 190,299	11,871
Total	553,030	209,696	British Africa Newfoundland	172,320 187,344	12,715 11,241
Live Stock: Horses:	No.		Other British Possessions Japan	30,899 177,364 130,276	3,615 17,641 8,256
United Kingdom Newfoundland	174 333	36,000 31,518	United States Cuba Other Foreign Countries	381,930 4,731	24,693 488
Other British Possessions United States	17 1.504	2,060 297,678	Total		90,520
Total	2,028	367,256			
Thung Cattle	37.		Mica: United Kingdom France	Lbs. 190,430 5,474	68,826 2,945
Horned Cattle: United Kingdom Newfoundland	No. 143,661 2,423	10,115,793 90,655	United States	338,824	137,375
Other British Possessions St. Pierre	102	7,230 14,232	Total	534,728	209,146
United States	16,130	543,456	Motor Cars:	No.	
Total	162,945	10,771,366	United Kingdom British Africa	6 51	18,700 44,208
Sheep:	No.		Commonwealth of Aus-	47	39,769
United Kingdom Newfoundland	19,793 2,816	127,581 12,900	Dominion of New Zealand Other British Possessions	18 18	17,901 11,819
British West Indies St. Pierre	610 1,216	4,470 4,068	France United States	2 24	5,500 48,098
United States	94,461	420,345	Brazil	171	189,394
Total	118,896	569,364	Total		2
Machines and Machinery:	37.		Musical Instruments: Organs:	No. 2,184	110,846
Sewing Machines: United Kingdom Newfoundland	No. 957 662	19,172	United Kingdom British Africa Commonwealth of Aus-	199	10,00
Other British Possessions	4,900	8,747 96 37,486	tralia }	177 160	9,489 8,460
Japan	2,671 524	30,201 13,864	Other British Possessions Germany	26 156	1,901 6,755
Mexico Other Foreign Countries	400	6,906 170	Holland Other Foreign Countries	82 46	4,116 3,68
			.	3,029	155,255

No. 30 —QUANTITIES and VALUE of PRINCIPAL ARTICLES of DOMESTIC PRODUCE (including Bullion) Exported to Various Countries during the Year ended 31st March, 1909—continued.

ARTICLES, AND COUNTRIES TO WHICH EXPORTED.	Quantities.	Value.	ARTICLES, AND COUNTRIES TO WHICH EXPORTED.	Quantities.	Value,
Nickel, fine, contained in Ore, Matte. or Speiss: United Kingdom United States	Lbs. 2,536,127 17,070,832	Dollars. 375,882 1,535,964	Peas—con'. Split: United Kingdom British Africa , West Indies	Bushels. 59.859 8,085 65,408	Dollars. 74,167 11,743 82,952
. Total	19,606,959	1,911,846	" Guiana Other British Possessions United States Other Foreign Countries	39,079 4,222 25,661 4,343	50,548 5,747 40,374 6,562
Oatmeal (see under "Flour and Meal"). Oil:			Total	206,657	272,093
Whale: United Kingdom	Gallons. 1,029,381	384,660	Pork: United Kingdom	Lbs. 310,499	26,784
Oil Cake: United Kingdom Holland Belgium France	Cwts. (100 lbs.) 294,112 9,041 89,585 2,240	420,548 12,450 134,197 2,800	Newfoundland Bermuds British West Indies United States Other Foreign Countries	63,716 884 100,997 73,204 24,391	5,640 113 5,584 11,358 2,149
Total	394,978	569.995	Total	573,691	51,628
Ore, Iron (see under "Iron and Steel"). Paper: Wall Paper: United Kingdom Newfoundland Dominion of New Zealand Other British Possessions Foreign Countries	Rolls. 1,194 174,033 74,875 7,426 50,771	370 7,654 8,552 806 3,825	Potatoes: Newfoundland Bermuda British West Indies Guiana Other British Possessions St. Pierre United States Cuba Mexico	Bushels. 89,923 18,689 79,256 65,579 4,020 17,417 574,454 690,374 4,978	27,685 14,167 55,663 44,993 3,196 4,805 251,907 502,059 4,805
Total	308,299	21,207	Mexico Other Foreign Countries Total	15,947	9,909
Printing Paper: United Kingdom British Africa Newfoundland Commonwealth of Australia Dominion of New Zealand Other British Possessions Japan United States Cuba	111111111111111111111111111111111111111	1,364,866 121,669 17,345 402,642 143,718 11,450 8,974 899,801 36,954 9,686	Poultry, dressed or undressed: United Kingdom British Possessions St. Pierre United States Total		44,531 803 171 4,854 50,359
Mexico	1	15,571 17,961 30,024 19,756 8,960	Rags: United Kingdom Newfoundland United States Other Foreign Countries	_ _ _ _	126,169 45 206,995 1,885
All other Paper:			Total		335,094
United Kingdom British Africa Newfoundland British West Indies Other British Possessions Belgium United States Other Foreign Countries Total	- - - - - - - - - - - - - - - - - - -	242,156 3,977 31,497 5,718 4,365 5,626 37,111 8,679	Seeds, Clover and Grass: United Kingdom Dominion of New Zealand Newfoundland Germany United States Other Foreign Countries Total	- - - -	281,512 27,496 140 19,850 289,768 8,246
Peas: Whole: United Kingdom Newfoundland British West Indies Other British Possessions France United States Other Foreign Countries	Bushels. 477,450 22,569 22,007 7,024 20,121 103,763 1,718	457,988 27,808 26,072 7,432 34,062 141,047 1,516	Ships sold to other Countries: Commonwealth of Aus- tralia Newfoundland British West Indies Dutch , Japan Other Foreign Countries	No. Tons. 1 1 20 1,713 7 1,061 2 198 1 200 5 71	400 77,800 56,400 8,400 5,000 2,700
Total	654,652	695,925	Total	36 3,244	150,700

No. 30.—QUANTITIES and VALUE of PRINCIPAL ARTICLES of DOMESTIC PRODUCE (including Bullion) Exported to various Countries during the Year ended 31st March, 1909—continued.

ARTICLES, AND COUNTRIES TO WHICH EXPORTED.	Quantities.	Value.	ARTICLES, AND COUNTRIES TO WHICH EXPORTED.	Quantities.	Value.
Silver, Metallic, contained in Ore, Concentrates, &c.: United Kingdom	Ozs. 3,299,700	Dollars,	Wood and Timber—cont. Deals, all other: United Kingdom Commonwealth of Aus-	Std. Hund. 125,287 2,487	Dollars. 4,782,490 87,630
Hong Kong	1,115,539	569,848	tralia.		•
Germany Belgium	602,762 41,367	315,380 21,750	Other British Possessions France	77 279	3,069 8,702
Belgium China	797,454	449,989	France French Africa	525	21,574
United States	17,720,240	9,937.955	Sp.մո	280	12,180
m-+-1	20.777.000	10.221.001	Italy	308	12,716
Total	23,577,062	13,284,094	United States Brazil	8,817 595	351,825 33,023
			Other Foreign Countries	214	8,581
Spirits:			Total	138,869	5,321,790
Whiskey:	Gallons.	a= cn1	Total	130,000	0,021,100
United Kingdom Commonwealth of Aus-	9,751 2,951	27,831 9,359	Deal Ends:	Std. Hund.	
tralia.	2,331	3,303	United Kingdom	7,248	285,743
British West Indies	1,401	4,289	British Africa	223	7,008
Other British Possessions	3,465	10,452	Other British Possessions	122	3,350
France Egypt	1,404 2,246	$\frac{4,425}{7,022}$	United States Other Foreign Countries	273 52	7,516 1,654
United States	263,451	7,022 828,794	Other Poreign Countries	32	
Cuba	1,384	4,394	Total	7.918	305,271
Hawaii	1,563	1,676			
Philippine Islands Mexico	5,378 4,154	18,293 14,333		Std. Hund.	
Central American States	13,809	44,339	Total, Deals and Deal Ends	173,512	7,321,338
South America	3,960	12,213	į.	2 1 Part 1	
Other Foreign Countries	2,800	7,591	Elm (Logs): United Kingdom	M. Feet. 356	7,152
Total	317,717	998,011	United States	690	8,136
Sugar, Maple :	Lbs.		Total	1,046	. 15,288
United Kingdom	24,038	2,154		Tons.	
France United States	1,483,029	6 114,267	Elm (Square):	(40 cub. ft.)	
omtett states	1,100,020	114,207	United Kingdom	2,257	62,631
Total	1,507,129	116,427	Foreign Countries	165	5,765
m - 1			Total	2,422	68,396
Tobacco: Leaf:	Lbs.			_,	30,000
United Kingdom	3,813	1.077	Firewood:	Cords.	
British Possessions	490	214	Newfoundland	2	4
United States Other Foreign Countries	44,155 62,440	29,486	St. Pierre United States	278 29,409	819 77,458
Omer Poreign Countries	02,110	6,269	-		
Total	110,898	37,046	Total	29,689	78,281
All other kinds (including			Scantling:	M. Feet.	
Cigars and Cigarettes):		1	United Kingdom	00 001	
	l	10 150		33,661	
United Kingdom Newfoundland	_	12,152 20,951	British Possessions	64	733
United Kingdom Newfoundland Other British Possessions	=	20,951 752	United States Uruguay		733 393,522 5,959
United Kingdom Newfoundland Other British Possessions Belgium		20,951 752 7,229	United States Uruguay Argentine Republic	29,971 432 3,500	736 393,522 5,959 57,838
United Kingdom Newfoundland Other British Possessions		20,951 752	United States Uruguay	29,971 432	733 393,522 5,959 57,838
United Kingdom Newfoundland Other British Possessions Bolgium United States	 	20,951 752 7,229 12,017	United States Uruguay Argentine Republic Other Foreign Countries Total	64 29,971 432 3,500 51 67,682	783 393,522 5,959 57,838 900
United Kingdom Newfoundland Other British Possessions Belgium United States Other Foreign Countries	- - - - -	20,951 752 7,229 12,017 3,602	United States Uruguay Argentine Republic Other Foreign Countries Total Laths:	64 29,971 432 3,500 51 67,682	733 393,522 5,956 57,838 900 813,620
United Kingdom Newfoundland Other British Possessions Belgium United States Other Foreign Countries Total Turnips:	Bushels.	20,951 752 7,229 12,017 8,602 56,703	United States Uruguay Argentine Republic Other Foreign Countries Total Laths: United Kingdom Commonwealth of Aus-	64 29,971 432 3,500 51 67,682	735 393,522 5,956 57,838 900 813,620
United Kingdom Newfoundland Other British Possessions Belgium United States Other Foreign Countries Total Turnips: British Possessions	Bushels.	20,951 752 7,229 12,017 3,602 56,703	United States Uruguny Argentine Republic Other Foreign Countries Total Laths: United Kingdom Commonwealth of Australia.	64 29,971 432 3,500 51 67,682 M. 3,490 3,131	735 393,522 5,955 57,836 900 813,620 7,286 6,776
United Kingdom Newfoundland Other British Possessions Belgium United States Other Foreign Countries Total Turnips:	Bushels.	20,951 752 7,229 12,017 8,602 56,703	United States Uruguny Argentine Republic Other Foreign Countries Total Laths: United Kingdom Commonwealth of Australia. Dominion of New Zealand	64 29,971 432 3,500 51 67,682 	735 393,522 5,955 57,836 900 813,620 7,286 6,776
United Kingdom Newfoundland Other British Possessions Belgium United States Total Turnips: British Possessions United States Other Foreign Countries	Bushels. 10,955 1,013,508 2,313	20,951 752 7,229 12,017 8,602 56,703 2,138 147,935 375	United States Uruguny Argentine Republic Other Foreign Countries Total Laths: United Kingdom Commonwealth of Australia. Dominion of New Zealand Other British Possessions United States	64 29,971 432 3,500 51 67,682 M. 3,490 3,131 5,955 699 691,619	73: 393,522 5,955 57,83: 900 813,620 7,28: 6,77: 13,38: 1,55
United Kingdom Newfoundland Other British Possessions Belgium United States Total Turnips: British Possessions United States	Bushels. 10,955 1,013,508	20,951 752 7,229 12,017 3,602 56,703 2,138 147,935	United States	64 29,971 432 3,600 51 67,682 M. 3,490 3,131 5,355 699	73: 393,522 5,955 57,838 900 813,620 7,28: 6,77: 13,38- 1,55(,94:
United Kingdom Newfoundland Other British Possessions Belgium United States Other Foreign Countries Total Turnips: British Possessions United States Other Foreign Countries Total Wood and Timber:	Bushels. 10,955 1,013,508 2,318 1,026,776 Tons.	20,951 752 7,229 12,017 8,602 56,703 2,138 147,935 375	United States Uruguay Argentine Republic Other Foreign Countries Total Laths: United Kingdom Commonwealth of Australia. Dominion of New Zealand Other British Possessions United States Other Foreign Countries	64 29,971 432 3,500 51 67,682 M. 3,490 3,131 5,355 699 691,619 2,668	73: 393,522 5,955 57,83: 900 813,620 7,28: 6,77: 13,38- 1,55(,94: 7,15:
United Kingdom Newfoundland Other British Possessions Belgium United States Other Foreign Countries Total Turnips: British Possessions United States United States United States United States Wood and Timber: Birch (Square):	Bushels. 10,955 1,013,508 2,313 1,026,776 Tons. (40 cub. ft.)	20,951 752 7,229 12,017 3,602 56,703 	United States Uruguny Argentine Republic Other Foreign Countries Total Laths: United Kingdom Commonwealth of Australia. Dominion of New Zealand Other British Possessions United States Other Foreign Countries Total	64 29,971 432 3,600 51 67,682 M. 3,490 3,131 5,355 699 691,619 2,668 706,962	73: 393,522 5,955 57,83: 900 813,620 7,28: 6,77: 13,38- 1,55(,94: 7,15:
United Kingdom Newfoundland Other British Possessions Belgium United States Total Turnips: British Possessions United States Other Foreign Countries Total Wood and Timber: Birch (Square): United Kingdom France	Bushels. 10,955 1,013,508 2,313 1,026,776 Tons. (40 cub, ft.) 10,344	20,951 752 7,229 12,017 3,602 56,703 2,138 147,935 375 150,448	United States Uruguny Argentine Republic Other Foreign Countries Total Laths: United Kingdom	64 29,971 432 3,500 51 67,682 M. 3,490 3,131 5,955 699 691,619 2,668 706,962	73: 393,522 5,956 57,838 900 813,620 7,288 6,776 13,38- 1,556,944 7,155 1,623,106
United Kingdom Newfoundland Other British Possessions Belgium United States Total Turnips: British Possessions United States Other Foreign Countries Total Turnips: British Possessions United States Other Foreign Countries Total Wood and Timber: Birch (Square): United Kingdom	Bushels. 10,955 1,013,508 2,313 1,026,776 Tons. (40 cub. ft.)	20,951 752 7,229 12,017 3,602 56,703 	United States Uruguny Argentine Republic Other Foreign Countries Total Laths: United Kingdom	64 29,971 432 3,600 51 67,682 M. 3,490 3,131 5,355 699 691,619 2,668 706,962	73: 393,522 5,956 57,83: 900 813,620 7,28: 6,773 13,38: 1,557 1,586,94: 7,153 1,623,106
United Kingdom Newfoundland Other British Possessions Belgium United States Total Turnips: British Possessions United States Other Foreign Countries Total Turnips: British Possessions United States Other Foreign Countries Total Total Wood and Timber: Birch (Square): United Kingdom France United States United States United States	Bushels. 10,955 1,013,508 2,313 1,026,776 Tons. (40 cub. ft.) 10,344 65 709	20,951 752 7,229 12,017 3,602 56,703 2,138 147,935 375 150,448	United States Uruguny Argentine Republic Other Foreign Countries Total Laths: United Kingdom Commonwealth of Australia. Dominion of New Zealand Other British Possessions United States Other Foreign Countries Palings and Pickets: United Kingdom British Possessions Spanish Africa	64 29,971 432 3,500 51 67,682 M. 3,490 3,131 5,955 699 691,619 2,668 706,962 M. 999 251	73: 393,522 5,956 57,838 900 813,620 7,288 6,776 13,38- 1,556,944 7,155 1,623,106 22,506 21,756
United Kingdom Newfoundland Other British Possessions Belgium United States Total Turnips: British Possessions United States Other Foreign Countries Total Word and Timber: Birch (Square): United Kingdom France	Bushels. 10,955 1,013,508 2,318 1,026,776 Tons. (40 cub. ft.) 10,344 65	20,951 752 7,229 12,017 3,602 56,703 2,138 147,935 375 150,448	United States Uruguny Argentine Republic Other Foreign Countries Total Laths: United Kingdom Commonwealth of Australia. Dominion of New Zealand Other British Possessions United States Other Foreign Countries Palings and Pickets: United Kingdom British Possessions	64 29,971 432 3,600 51 67,682 M. 3,490 3,131 5,355 699 691,619 2,668 706,962 M.	788 393,522 5,956 57,838 900 813,620 7,288 6,776 13,384 1,557 1,586,944 7,155 1,623,106 22,506 2,756
United Kingdom	Bushels. 10,955 1,013,508 2,313 1,026,776 Tons. (40 cub. ft.) 10,344 65 709	20,951 752 7,229 12,017 3,602 56,703 2,138 147,935 375 150,448	United States Uruguny	64 29,971 432 3,500 51 67,682 M. 3,490 3,131 5,355 699 691,619 2,668 706,962 M. 999 251 15 29,967	788 398,522 5,956 57,838 900 813,620 7,288 6,776 13,384 1,557 1,586,944 7,158 1,623,106 22,506 2,756 211 157,542
United Kingdom Newfoundland Other British Possessions Belgium United States Total Turnips: British Possessions United States Other Foreign Countries Total Wood and Timber: Birch (Square): United Kingdom France United States United States Deals and Deal Ends: Deals, Pine:	Bushels. 10,955 1,013,508 2,313 1,026,776 Tons. (40 cub. ft.) 10,344 65 709	20,951 752 7,229 12,017 3,602 56,703 2,138 147,935 375 150,448	United States Uruguny Argentine Republic Other Foreign Countries Total Laths: United Kingdom Commonwealth of Australia. Dominion of New Zealand Other British Possessions United States Other Foreign Countries Palings and Pickets: United Kingdom British Possessions Spanish Africa	64 29,971 432 3,600 51 67,682 M. 3,490 3,131 5,355 699 691,619 2,668 706,962 M. 999 251 15 20,967 81,232	73: 393,522 5,956 57,836 900 813,626 7,286 6,777 13,38- 1,557 1,586,941 7,153 1,623,106 22,506 2,756 211 157,542
United Kingdom Newfoundland Other British Possessions Belgium United States Total Turnips: British Possessions United States Other Foreign Countries Total Wood and Timber: Birch (Square): United Kingdom France United States United States United Kingdom France United States Total Deals and Deal Ends: Deals, Pina: United Kingdom United Kingdom	Bushels. 10,955 1,013,508 2,313 1,026,776 Tons. (40 cub. ft.) 10,344 65 709 11,118 Std. Hund. 25,316	20,951 752 7,229 12,017 3,602 56,703 2,138 147,935 375 150,448 110,757 1,149 7,198 119,104	United States Uruguny Argentine Republic Other Foreign Countries Total Laths: United Kingdom Commonweath of Australia. Dominion of New Zealand Other British Possessions United States Total Palings and Pickets: United Kingdom British Possessions Spanish Africa United States Total Total Palings and Pickets: United Kingdom British Possessions Spanish Africa United States Total	64 29,971 432 3,500 51 67,682 M. 3,490 3,131 5,355 699 691,619 2,668 706,962 M. 999 251 15 29,967 81,232 Tbns.	788 398,522 5,956 57,838 900 813,620 7,288 6,776 13,384 1,557 1,586,944 7,158 1,623,106 22,506 2,756 211 157,542
United Kingdom Newfoundland Other British Possessions Belgium United States Total Turnips: British Possessions United States Other Foreign Countries Total Total Wood and Timber: Birch (Square): United Kingdom France United States United Kingdom France United Kingdom Deals and Deal Ends: Deals, Pina: United Kingdom Newfoundland	Bushels. 10,955 1,013,508 2,313 1,026,776 Tons. (40 cub. ft.) 10,344 65 709 11,118 Std. Hund. 25,315 140	20,951 752 7,229 12,017 3,602 56,703 2,138 147,935 375 150,448 110,757 1,149 7,198 119,104	United States Uruguny	64 29,971 432 3,500 51 67,682 M. 3,490 3,131 5,955 699 691,619 2,668 706,962 M. 999 251 15 29,967 31,232 Tons. (40 onb./t.)	73: 393,522 5,956 57,838 900 813,620 7,288 6,776 13,38- 1,557 1,586,941 7,151 1,623,106 2,756 211 157,542 183,02
United Kingdom Newfoundland Other British Possessions Belgium United States Total Turnips: British Possessions United States Other Foreign Countries Total Total Wood and Timber: Birch (Square): United Kingdom France United States United States Total Deals and Deal Ends: Deals, Pina: United Kingdom Newfoundland Newfoundland United States Newfoundland United States	Bushels. 10,955 1,013,508 2,318 1,026,776 Tons. (40 cub. ft.) 10,344 65 709 11,118 Std. Hund. 25,316 140 1,130	20,951 752 7,229 12,017 3,602 56,703 2,138 147,935 375 150,448 110,757 1,149 7,198 119,104 1,617,354 5,800 61,519	United States Uruguny Argentine Republic Other Foreign Countries Total Laths: United Kingdom Commonweath of Australia. Dominion of New Zealand Other British Possessions United States Total Palings and Pickets: United Kingdom British Possessions Spanish Africa United States Total Total Palings and Pickets: United Kingdom British Possessions Spanish Africa United States Total	64 29,971 432 3,500 51 67,682 M. 3,490 3,131 5,355 699 691,619 2,668 706,962 M. 999 251 15 29,967 81,232 Tbns.	354,668 783 393,522 5,956 57,838 6,776 13,384 1,557 1,586,948 7,158 2,756 2,756 218 183,024
United Kingdom Newfoundland Other British Possessions Belgium United States Total Turnips: British Possessions United States Other Foreign Countries Total Total Total Total Total Total Deals And Deal Ends: Deals, Pina: United Kingdom United Kingdom Deals And Deal Ends: Deals, Pina: United Kingdom United Kingdom Newfoundland	Bushels. 10,955 1,013,508 2,313 1,026,776 Tons. (40 cub. ft.) 10,344 65 709 11,118 Std. Hund. 25,315 140	20,951 752 7,229 12,017 3,602 56,703 2,138 147,935 375 150,448 110,757 1,149 7,198 119,104	United States Uruguny	64 29,971 432 3,500 51 67,682 M. 3,490 3,131 5,355 699 691,619 2,668 706,962 M. 999 251 15 29,967 31,232 7bns. (40 oub./t.) 2,793	73: 393,522 5,956 57,838 900 813,620 7,288 6,77: 13,38: 1,556; 1,586,94: 7,153 1,623,100 22,500 21: 157,54: 183,02: 77,69:

No. 30.—QUANTITIES and VALUE of PRINCIPAL ARTICLES of DOMESTIC PRODUCE (including BULLION) EXPORTED to VARIOUS COUNTRIES during the Year ended 31st March, 1909—continued.

	·			·	
Articles, and Countries to which Exported.	Quantities.	Value.	ARTIOLES, AND COUNTRIES TO WHICH EXPORTED.	Quantities.	Value.
Wood and Timber—cont. Piling: British West Indies China United States	=	Dollars, 1,850 213 74,002	Wood and Timber—cont. Spruce (Logs): United States	M. Feet. 11.048	Drllars. 109,784
Total		76,065	Stares and Headings: United Kingdom British Possessions United States	_	19,614 8,556 60,690
Pine (Logx): United States	M. Fect. 4,431	20,981	Onited States Other Foreign Countries		90.201
Pine, Red (Square): United Kingdom Dominion of New Zealand	Tons. (40 cub. ft.) 1,510 15	45,579 251	Manufactured: Doors. Sashes, and Blinds: United Kingdom British Africa		54,385 6,564
Total	1,525 Tons.	45,830	Other British Possessions Foreign Countries	=	1,397 660
Pine, White (Square): United Kingdom Foreign Countries	(40 cub. ft.) 21,504 368	683,995 5,534	Total Furniture, Household:	_	63,006
Total	21,872	689,529	United Kingdom British Africa Commonwealth of Aus-	_ _ _	52,700 20,296 111,713
Planks and Boards: United Kingdom British Africa Commonwealth of Australia.	M. Fret. 71,819 2,824 18,630	1,469,768 59,416 250,485	tralia. Dominion of New Zealand Newfoundland British West Indies Other British Possessions	_ _ _	29,546 10,569 19,911 4,016
Dominion of New Zealand Fiji Newfoundland British West Indies	10,163 1,135 409 7,217	125,108 24,637 9,551 118,614	United States Other Foreign Countries		22,561 5,212
" Guianu Other British Possessions Belgium	956 733 518	20,507 10,607 9,209	Total Wood (in blocks or other-		276,524
French Possessions Portugal Madeira Spanish Possessions in t	1,976 1,579 807	30,972 22,333 20,295	wise for pulp): United States	Cords. 794,986	4,356,391
Africa	1,031 6,584 1,777 773,616 13,172 1,241 4,733 5,805	25,983 86,526 37,178 14,803,793 220,416 19,889 78,720	Wood Pulp: Chemically prepared: United Kingdom Belgium United States Other Foreign Countries	Cwts. (100 lbs.) 139,540 10,888 670,404 5,753	342,446 25,851 1,228,702 11,507
Chili	5,309 1,287 2,385 66,336 1,143	73,507 72,037 21,499 45,646 1,484,154 26,928	Total Mechanically ground: United Kingdom	826,585 Cwts. (100 lbs.) 1,529,029	742,274
Total Shingles: United Kingdom British West Indies	1,003,185 M. 864 20,747	19,167,778 2,626 29,006	Belgium France Japan United States Mexico Other Foreign Countries	10,030 181,726 15,944 2,408,629 7,491 9,660	8,529 83,590 12,604 1,841,177 7,539 8,210
Other British Possessions United States Mexico Other Foreign Countries	684 1,057,338 12,326	1,467 2,520,339 25,067	Total	4,162,509	2,703,923
Total Shooks:	1,903	3,250 2,581,755	Total Wood Pulp	Crots. (100 lbs.) 4,989,094	4,306,929
United Kingdom Fiji Bermuda British West Indies Other British Possessions United States	- - - - -	17,070 10,942 19,776 80,948 2,824 18,646	Wool, Raw: United Kingdom Newfoundland United States Total	Lbs. 166,678 1,560 912,586	29,941 370 171,865 202,176
Mexico Other Foreign Countries		20,280 1,234			
Total	-	116,715	Bullion (a)	Ni	ıl.
Sleepers and Railroad Ties: United States Other Foreign Countries Total	860,844 20,028 880,872	287,695 6,078 293,773	TOTAL VALUE OF ALL ARTICLES OF DOMESTIC PRODUCE EXPORTED (INOLUDING BULLINGLUM & (b)	242,609 49,868	
	nder "Gold" n		ьтом).		

(a) See under "Gold" and "Silver."
(b) Conversions into £ Sterling have been made at the rate of 4s. 1¼d, per dollar.

					LEVIED DURING THE 31ST MARCH, 1909.			
PRINC	Principal Dupiable Articles.		Under the British Preferential Tariff. (a)	Under the General Tariff. (a)	AMOUNT			
Bacon and Hams, Sho	oulders and	l Sides			per lb.	1½cts.	2ets.	Dollars. 117,659
Beer, Ale, and Porter In bottles Other					per gall.	24 cts. 16 cts.	24cts. 16cts.	160,784 36,787
Bicycles and Tricycle	s (includin	g parts) ((b)		ad val.	20° c	30%	16,525
Books : Novels, &c Other					" —	15°/, and 5°/, ad val.; part Free.	25°/ _o and 10°/ _o ad val.; part Free.	129,222
Brass, and manufacti Old and scrap; tul not polished, ber	bing not b	ess than	6 ft. in lufactu	length,	} -	Free	Free)
Bolts Bars and rods, no strips, sheets, or coated. [No Canadian manus	r plates, n e <i>te.</i> —If for	ot pelish r use as	ned, pla mate	anished, rials in	\ _	— 5° ₀ a d val.	10°/ ₀ ad ral.	239,668
from 11th Augu Wire, plain ,, woven and t Other wire Screws	st, 1908.] wisted 				ad val.	71° 171° 15° 221° 20°	121°/0 25°/0 20°/0 35°/0 30°/0	
Other manufactur	es (r)				17		1	7
Brushes					• ,•	17½°/°	271%	76,357
Buttons: Papier-maché shoe Other shoe button All other buttons.	s		··· ·		ad val.	Free 17½°/ 22½°/	Free 25% 35%	93,842
Cash Registers .					. ,,	20%	30°/0	33,458
Cement, Portland .				pe	r 100 lbs.	(d) 8cts.	(d) 121ct*.	159,07
Clocks and Watches Watch actions and Watch actions ar finished or unfir	l movemen id movem	its, uncas ents and	ed parts	thereof		10°/ ₀	15%,	233,24
Watch glasses .		•••		. 	.) · "	15°/, 20°/,	22½°/。 30°/。	1
All other		•••	•••		• "	20°/。	30%	ال
Coal and Coal Dust Anthracite Bituminous slack		•••	•••	. 		Free	Free	1
Such as will pa		a 4-in. s	creen	{ p	er ton of } 2,000 lbs. }	10cts.	14cts.	3,148,04
Other kinds Cotton Manufacture Yarns:	 s:	•••	•••	····	,,,	35cts.	53cts.	נן
Polished or gla turers of shoe and cotton ya	laces for u	se in thei	r own f			Free	Free	h
All other Piece Goods:	••• •••	•••	•••		. ad val.	17½%	25°/ ₀	
White cotton f web Grey cotton fab	 rics	•••	•••	ng in th	.∫"	17½°/。	25°/ ₀ 25°/ ₈	
Printed, dyed, of Cotton duck, we Jeans, sateens, corset or dres	eighing ove and cout	er 8 ozs. p ils, whe	n impo	orted by	· "	25°/°, 15°/°, 12½°/°,	25°/ 323 ⁸ / ₂ 0°/ ₂ 20°/ ₂	2,715,44
factories Velvets and Vel		•••		 	.) "	171%	30%	
Other cotton man and Sail Canva	 ufactures s)			d Collar	s ;	221°/, and 25°/ Part Free; part 10°/, to 25°/, ad val.	Part Free; part 15% to	

⁽a) See note (a) to this Table respecting the regulations under the British Preferential and Surtax Tariffs, page 516.

(b) If the property of settlers, and having been used by them for at least six months before removal to Canada, Free.

(c) Cups, being rough blanks, for the manufacture of paper shells or cartridges, brass trimmings for bedsteads, wire for the manufacture of boots and shoes, and ribs, caps, &c., for the manufacture of umbrollas, &c., and also brass trimmings for carriage rails, pins, brackets, wire, &c., for manufacture of plane parts, and caps adapted for use in the manufacture of electric batteries, Free.

(d) The weight of barrels, bags, or casks in which the cement was imported was included in the weight for duty; bags in which the cement was imported were also charged a duty of 15% ad val. under the British Preferential Tariff and 20% ad val. under the General Tariff.

(e) From 1st November, 1908, to 9th December, 1909, an additional tax of 50cts, per gallon was imposed on all Ale Porter, Beer or Lager Beer imported into the Yukon Territory from any Foreign Country.

No. 31.—RATES and AMOUNT of CUSTOMS DUTIES levied on PRINCIPAL DUTIABLE ARTICLES IMPORTED during the Year ended 31st March, 1909—continued.

	RATES OF DUTY LI YEAR ENDED 31	EVIED DURING THE ST MARCH, 1909.	A.40
PRINCIPAL DUTIABLE ARTIOLES.	Under the British Preferential Tariff. (4)	Under the General Tariff. (a)	Collected
Collars and Cuffs of cotton, linen, xylonite, xyolite adval.	25°′.	3717,	Dollars. 56,150
Curtains and shams when made up ,,	25°/•	35°/。	186,978
Earthen and China Ware: Drain tiles, not glazed , Tiles or blocks of earthenware prepared for mosaic flooring Drain-pipes, chinney tops, &c., and earthenware tiles, not elsewhere enumerated Tableware of china, porcelain, white granite or iron- stone All other All other	15%, 20%, 25%, 15%,	20°/ ₀ 30°/ ₀ 35°/ ₀ 30°/ ₀ ;	391.604
, , , , , , , , , , , , , , , , , , , ,	20 %	part 35%	J
Electric apparatus: Carbons, over 6 inches in circumference Other carbons Machines for treating iron ores Other, including telegraph and telephone instruments ments ad val.	Free 22½°/ ₀ Free 15°/ ₀	Free 35% Free 27½%	545,345
Incandescent lamp bulbs and glass tubing for use in the manufacture of incandescent lamps and mantle stocking for gas light	5°/°	10%	5,040
Electro-plated ware and Silverware: Communion plate for the use of churches other ad val. Fancy Goods:	Free 22½°/ ₀	Free 35°¦ _o	121,088
Bullion or gold fringe	Free 25°/ ₅ 10°/ ₆ 20°/ ₆ 20°/ ₆	Free 35°/ ₀ 15°/ ₀ 30°/ ₀ 30°/ ₀	148,626 120,596 136,262
Laces, lace collars and similar goods, lace nets and inetting of whatever material "	25%	35°/。	275,124
Toys and Dolls ,, Flour, wheaten per barrel	20°/•	30%	132,242
Flour, wheaten	40cts. (b) ½ct. 40cts. per 100 lbs. ½ct.	60cts. (b) 1ct. 62\f2cts.per 100 lbs. 1 ct.	23,275 269,607 34,028 83,940
Furniture (c) ad ral.	20°/0	30%	200,995
Fur Skins: Not dressed in any manner other ad cal.	Free 10°/	Free 15%	100,383
Glass and manufactures thereof: Glass cut to size for use in the manufacture of dry } plates for photographic purposes }	Free	Free	_
Plate glass : Not be velled, in sheets not exceeding 7 sq. ft ad val.	71°/ 15°/ 17'1°/ 121°/ 221°/ 77'/ 20°/ 15°/, to 221°/	10°/ 27½°/ 25°/ 20°/ 35°/ 15°/ 32½°/ 22½°/, to 35°/,	526,992
Gloves and Mitte of all kinds ,,	221%	35%	450,417
Grain: Indian corn, for purposes of distillation per bushel Other Indian corn Rice, uncleaned, unhulled or paddy , cleaned per 100 lbs.	7]cts. Free Free 50cts.	7½cts. Free Free 75cts.	65,710 — 79,267

 ⁽a) See note (a) to this Table respecting the regulations under the British Preferential and Surtax Tariffs. p. 516.
 (b) If damaged by water, 15°_{lo} ad val. under the British Preferential Tariff and 25°_{lo} ad val. under the General Tariff,
 (c) If the property of settlers, and having been used by them for at least six months before removal to Canada, Free

No. 31.—RATES and AMOUNT of CUSTOMS DUTIES levied on PRINCIPAL DUTIABLE ARTICLES IMPORTED during the Year ended 31st March, 1909—continued.

	RATES OF DUTY LE YEAR ENDED 318		!
PRINCIPAL DUTIABLE ARTICLES.	Under the British Preferential Tariff. (a)	Under the General Tariff.	AMOUNT
Hats, Caps. and Bonnets (including Shapes, but ad val.	2210,0	35°,	Dollars. 643,580
Fur Caps, Hats, Muffs, &c ,,	20° ,	30°,	67,131
India-rubber and Guttapercha and manufactures			
thereof: Crude or unmanufactured Boots and Shoes ad val. Clothing, mats, matting, packing, and hose ,, Other	Free 15° ₀ 22½' ₃ Part Free ; part 15° ₀ to 25° ₀ ad val.	Free 25°], 35°], Part Free; part 274°], to 35°], ad ral.	291,557
Iron and Steel and manufactures thereof: Pig iron	\$1 50cts. 207/ ₅ \$1 50cts. Free \$4 25cts. \$4 50cts.	\$2 50cts. 30°] ₀ \$2 50cts. 5°] ₀ ad val. \$7 \$7	
Hardware and tools (c): Knife blades or blanks ad val. Spades and shovels ,, Other hardware and tools ,,	5°/, 20°/, { Mostly 15°/, to 22½°/,	10°/ 32½°/ Mostly 22½°/, to 35°/	
Machines and Machinery: Sewing machines (e)	20°/ ₅ Free 5°/ ₆ 12½°/ ₆ and 15°/ ₅ 22½°/ ₅ Part Free; part 10°/ ₆ to 22½°/ ₆ ad val.	30° , Free 10° , 17½° , to 25° , 35° , Part Free ; part 10° , to 35° , ad ral.	7,273,292
Wire cloth or wove wire, wire netting, and wire ad val. covered with cotton, linen, silk, &c Wire rope, stranded or twisted wire and uncovered cable	20°/。 17½°/。 Part Free ;	30°/, 25°/, Part Free ;	
Other	part 10% and 15% ad val.	part 5%, 15%, and 20% ad val. according to class.	
All other iron and steel manufactures Jewellery (not including unset precious stones) ad val.	22½%	35%	338,330
Lamps, Side Lights, Lanterns, Chandeliers, and Fix-tures for Gas, Coal, Oil and Electric Light (of metal) "	20°/。	30%	232,508
Lard per lb.	1 ½ ct s.	2cts.	250,399
Leather: Sole leather Dongola, cordovan, calf, sheep, &c., dressed, waxed, } glazed, &c	121% 121% 15% 5% 121% 10% and 15%	17½% 17½% 25% 10% 17½% and 25%	671,780
imported by whip manufacturers for use in their own factories wero Free under all Tariffs.] Leather Manufactures: Boots and shoes ad val. Harness and saddlery	17½° , and 20° , 20° , 15° , 15° , 20° , and 22½° ,	25% and 30% 30% 221% 25% 30%, and 35%	

⁽a) See note (a) to this Table respecting the regulations under the British Preferential and Surtax Tariffs, page 516.
(b) The duty on railway bars or rails which had been used in the tracks of railways in Canada, and which had been exported from Canada, and returned thereto after having been re-rolled (such rails to weigh not less than 56 lbs. per lineal yard when re-rolled, and to be used by the railway company importing them on their own tracks) was, for all Tariffs, 26%, on the cost of re-rolling the rails.

(a) If the property of settlers, and having been used by them for at least six months before removal to Canada, Free.
(b) Printing presses, of a kind not made in Canada, of not less value than \$1,500 each, Free.

16189

No. 31.—Rates and Amount of Customs Duties levied on Principal Dutiable Articles Imported during the Year ended 31st March, 1909—continued.

	RATES OF DUTY LEVIED DURING THE YEAR ENDED 31ST MARCH, 1909.	
PRINCIPAL DUTIABLE ARTICLES.	Under the British Preferential Tariff. (a) Under the General Tariff. (a)	AMOUNT
Linen Manufactures : Thread ad val.	17½% 25%	Dollars. 24,479
Piece goods: Unbleached ,,	$\begin{array}{cccccccccccccccccccccccccccccccccccc$	h
Bleached ,, Printed, dyed, or coloured Other (including Damask, Sheets and Towels) ,,	17½', 20°, and 25°, 30°, and 25°, 30°, and 35°, 35°,	242,242
Handkerchiefs ,,	{ 17½', 20°, and 25°, 30°, and 35°, 25°, 25°, 35°,	15,825
	Free Free	_
,. over one year old, valued at \$50 or less per (\$10 \$12 50cts.	5,673
head	15% 25%	67,445
Horned Cattle and Sheep, for the improvement of Stock	Free Free	_
Other Horned Cattle ad ral. Sheep	15°/ ₀ 25°/ ₀ 25°/ ₀	11,035 44,714
Iedicines, Proprietary : When dry ,,	20% 25%	1.
In liquid form: Containing alcohol ,,		179,738
Not containing alcohol "," [Note.—Medicines containing more than 40°], of proof spirit were rated at \$2 40cts. per gall, and 30°], ad cal, under all Tariffs.]	\\ 50°/ ₀	
Tuts, edible: (b) Coccanuts, imported direct by vessel from the place of growth	30cts. 50cts.	
of growth	65cts, \$1	
Almonds, walnuts, Brazils, pecans, and shelled per the	1 1cts. 3cts.	297,646
Other when shelled , , All other nuts , ,	3cts. 4cts. 12cts. 3cts.	
Dils: Lubricating: Composed of petroleum, costing under 25cts. per gallon Other ad val. Coal, kerosine, naphtha, petroleum, and products	1½cts. 2½ cts. 12½°/ _o 20°/ _o	} 92,535
thereof: Crude petroleum, fuel and gas oils, 8235 specific gravity or heavier at 60° temperature }	Free Free	h
Gasoline under '725 specific gravity at 60° tem-1	Free Free	
Crude petroleum, &c., lighter than '8235 specific gravity but not less than '775 at 60°/o temperature	1ct. 1½vts.	302,367
Illuminating, costing more than 30 cts. per gallon ad ral. Other per gallon per gall. [Note.—Petroleum for use in concentration of ores of	15°/ ₀ 20°/ ₀ 1½cts. 2½cts.	
metal, Free under all Tariffs.] Cotton seed ad ral. [Note.—Refined cotton seed oils (edible) for canning	15°/0 20°/0	105,903
fish were Free under all Tariffs.] Linseed, raw or boiled per 100 lbs.	\$1 25cts. \$1 65cts.	16,518
Oil Cloth (including cork matting or carpet and linoleum)	25°/ ₀ 35°/ ₀	178,989
Opium, crude (the outward ball or covering to be free of duty) $per\ lb$.	\$1 \$1	41,638
Paper and manufactures thereof: (See also "Books.") Printing paper, valued at not more than 21 cts. ad val.	10°/0 15°/0	1
Bags or sacks of paper	15°/ ₆ 27½°/ ₆ 10°/ ₂ 15°/ ₂	
Glossed or finished ,,	10°/ ₀ 15°/ ₀ 20°/ ₀ 10°/ ₀ 30°/ ₀ 50°/ ₀	994,182
Playing cards per pack	0000	-
All other {	Part Free; Part Free; part 15% to 35%	
	ad val. ad val.	IJ.

⁽²⁾ See note (a) to this Table respecting the regulations under the British Preferential and Surtax Tariff;, page 516, (b) For particulars as to the reduction of duty on nuts under the French Treaty Act of 1894 and the Japanese Treaty Act of 1906, see note (b), page 516.

No. 31.—RATES and AMOUNT of CUSTOMS DUTIES levied on PRINCIPAL DUTIABLE ARTICLES IMPORTED during the Year ended 31st March, 1909—continued.

	RATES OF DUTY LI YEAR ENDED 31s			
PRINCIPAL DUTIABLE ARTICLES.	Under the British Preferential Tariff. (u)	Under the General Tariff. (u)	AMOUNT COLLECTE	
Pickles, sauces and catsups, including soy ad ral.	25%	35°,	Dollars. 108,287	
Pork, barrelled in brine per lb.	1½cts.	2cts.	210,381	
Railway cars and parts thereof ad val.	20°/ ₅	30°/°	197,680	
Ribbons of all kinds ,,	221°/。	35°/ ₀	472,672	
Silk and manufactures thereof: Silk, raw or as recled from the cocoon; silk cocoons and silk waste; silk in the gum, or spun for manufacture of silk underwear, &c. also hatters' plush	Free	Free]	
Silk in the gum not more advanced than singles; trum or thrown organzine, not coloured } ad val.	10°/ ₀	15°/ _o	1.248,272	
Sewing and embroidery silk and twist "	17½°/°	25%	<u> </u>	
Velvets, plush and silk fabrics "	17 §°/ _o	30°/ ₀	.	
Other ,,,	10% to 30%	15°/, to 37½°/,	زا	
Soap : (b)	65 <i>cts.</i> 1 <i>ct.</i> Free 22½°/ ₀ 22½°/ ₀	\$1 2 <i>cts.</i> Free 35°/ ₀ 35°/ ₀	182,011	
Spirits: Brandy (including artificial and imitations of) per proof gall. Gin:	(c) \$2 40cts.	(c) \$2 40cts.	873,434 1,870,346 342,264 1,720,637	
Not above No. 16 Dutch Standard in colour, testing over 56 degrees and not more than 75 degrees by the polariscope (d)	31 ½ ct s.	52 <i>cts</i> ,		
For each additional degree over 75 degrees "	1ct.	1½cts.	2,905,63	
Above No. 16 Dutch Standard in colour, and all refined sugars teseing not more than 88 degrees by the polariscone	72cts.	\$1 0.8ct s.	2,300,03	
by the polariscope	1ct.	11cts.	J	
Maple and maple syrup ad val.	15°/ _o	20°/。	32	
Tobacco: Manufactured: Olgars and cigarettes	. \$3 per lb. and 55cts.	25% ad val. 55ots. 50ots.	550,01 137,15 94,26	
Unmanufactured for Excise purposes (e)	Free	Free	_	
Tobacco Pipes of all kinds, Cigar and Cigarette Holders, Smokers' Sets, &c	22½°/。	35°/ ₀	201,18	

(1) Except where making eigarettes : Unstemmed Stemmed ... 20 ets. per 1b. 28 " ••• ••• •••

16 cts. per lb. 23 " Stemmed

R 2

⁽a) See note (a) to this Table, respecting the regulations under the British Preferential and Surtax Tariffs, page 516.

(b) For particulars as to the reduction of duty on soap under the French Treaty Act of 1894 and the Japanese Treaty Act of 1906, see note (b), page 516.

(c) Spirits below 15% under proof rated as if at 15%.

(d) Raw sugar imported to be refined in Canada by Canadian sugar refiners, to the extent of twice the quantity refined during the calendar years 1906, 1907, and 1908 by such refiners from sugar produced in Canada from Canadian beet sugar, and testing not more than 75 degrees by the polariscope, 31½ ets. per 100 lbs. under both Tariffs to 31st December, 1909, and 1ct. per 100 lbs. additional for each degree above 75 degrees.

(e) Under Cap. 19 of 1897 excise duties are imposed on all foreign raw leaf tobacco taken out of warehouse for manufacture in any tobacco or cigar manufactory, as follows:—Unstemmed 10 ets. per lb. and stemmed 14 ets. per lb.

By an Order-in-Council dated June 19th, 1903, which came into force on July 1st, 1903, additional excise duties were imposed as follows:—

On all foreign raw leaf tobacco taken for use in a licensed tobacco manufactory:

(1) Except where making eigerrettes:

No. 31.—RATES and AMOUNT of CUSTOMS DUTIES levied on PRINCIPAL DUTIABLE ARTICLES IMPORTED during the Year ended 31st March, 1909-continued.

		RATES OF DUTY LEVIED DURING THE YEAR ENDER SIST MARCH, 1909.		
PRINCIPAL DUTIABLE ARTICLES.	Under the British Proferential Tariff. (4)	Under the General Tariff. (a)	AMOUNT COLLECTED	
Wines: (b) Sparkling: In bottles per doz. qts. " containing not more than 4 pint per doz. bottles. Other: Ginger wine containing not more than 40% of proof spirit	\$3 30cts. {	\$3 30cts. and 30°/ _o ad val. 82cts. and 30°/ _o ad val. 50°/ _o 25cts. per gall. and 35°/ _o ad val. 3cts.	Dollars. 73,695 1,312 261,081	
Woollen manufactures: Yarn: Wool or worsted, when genapped, dyed or finished and imported by manufacturers of braids, cords, tassels, &c. yarn spun from the hair of the alpaca	Free Part 12 <u>1</u> %;	Free Part 20 ⁰ / _o ;	 -	
Other yarn {	part 20°/, ad val.	part 30° loud val.	11	
Piece goods: Cassimeres, cloths, coatings, doeskins, tweeds, &c ad val. Blankets, finnnels, &c	30°/ 221°/ Mostly 30°/; part 15°/, & 221°/, 30°/, 25°/, 25°/, 321°/, Mostly 25°/, and	35°/ ₀ 35°/ ₀ 35°/ ₀ ; part 25°/ ₀ 35°/ ₀ 35°/ ₀ 35°/ ₀ 35°/ ₀ 35°/ ₀ 35°/ ₀	4,635,441	
TOTAL AMOUNT OF DUTY COLLECTED ON	ALL ARTIOLES IMPO	RTED { Dollars	48,659,792 9,878,957	

Notes.—The importation of goods manufactured or produced wholly or in part by prison labour, or which have been made within or in connection with any prison, jail, or penitentiary is prohibited.

As regards under-valued goods it is provided, under Act No. 11 of 1907, which came into force on November 30th, 1906, that if the export or actual selling price to an importer in Canada is less than the fair market value of such article when sold for home consumption in the usual and ordinary course in the country whence exported to Canada at the time of its exportation to Canada, there shall, in addition to the duties otherwise established be levied, collected, and paid on such article or export and the said fair market value thereof for home consumption, but such special duty shall be levied on such article, although it is not otherwise duttable. The special duty is not to exceed 15% ad vel. in any case, and the following goods are exempt therefrom—goods whereon the duties otherwise established are equal to 50% at val.; goods of a class subject to Excise duty in Canada; sugar refined in the United Kingdom; also binder twine, or twine for harvest binders, manufactured from New Zealand hemp, istle, or tampic fibre, sisal grass or sunn, or a mixture of any two or more of them, of single ply, and measuring not exceeding 600 fect to the pound.

Conversions into £ sterling have been made at the rate of 4x, 14d, per dollar.

(a) Certain articles the produce, or manufacture of the United Kingdom and certain British Possessions, when imported direct from any British country were entitled, under the British Preferential Tariff, to preferential treatment at various fixed preferential rates of duty.

Every manufactured article to be admitted under the British Preferential Tariff, to preferential treatment at various fixed preferential rates of duty.

The countries, the products of which were entitled to preferential Tariff, and a substantial portion of the value of the manufactured article must have been produced by labour in on

British Guiana. British West India Islands. Dominion of New Zealand. Straits Settlements. Ceylon. Bermuda. South African Customs Union.

Goods, the produce of Garmany, were subject to a surtax of \$\frac{1}{2}rd\$, of the duties leviable under the General Tariff during the above-mentioned year.

In addition to British Preferential and General Tariffs provided for in the Tariff Act of 1906, provision is also made for an Intermediate Tariff (i.e., a Tariff imposing, for the most part, duties lower than under the General Tariff, but higher than under the British Preferential Tariff) on goods the produce or manufacture of any country in consideration of reciprocal benefits satisfactory to the Governor in Council. This Intermediate Tariff was not, however, applied to the products of any country during the year ending the \$1st\$ March, 1909.

(b) By the French Treaty Act of 1894, and the Japanese Treaty Act of 1906, non-sparkling wines when of French or Japanese origin and containing not more than \$26\frac{1}{2}\$, of spirit, and all sparkling wines of French or Japanese origin were exempted, in 1908-9, from the additional duty of \$30\frac{1}{2}\$, and rel. By the same Treaties, the duties charged on common scaps and Castile scaps of French or Japanese origin were reduced by one-half, and the duties on nuts of French or Japanese origin were reduced by one-third. The advantages granted to France and Japan, with respect to its commerce with Canada, extended to Great Britain, the British Possessions, and certain other foreign countries which were entitled by Treaty with Great Britain to like advantages.

A duty of 25 cents, per gall, only was levied on wines of all kinds (except sparkling wines), containing not more than 40\frac{1}{2}\$, of spirit of the strength of proof, when the produce or manufacture of any British Colony or Territory in the South African Customs Union.

No. 32.—EXPORT DUTIES.—The British Columbia Acts Nos. 37 of 1900 and 49 of 1908 provide for the imposition of a tax, payable by owners of coal mines or coke ovens in British Columbia, on coal and coke shipped, exported, or in any way delivered from the coal mines or coke ovens. The following are the taxes levied:—

Coal (except on shipments to coke ovens in the Province)—5 cts. per ton (2,240 lbs.) to 30th June, 1908, then 10 cts.
Coke—9 cts. per ton (2,240 lbs.) to 30th June, 1908, then 15 cts.

Note.—The Act further provides that the above taxes are to be in addition to any royalty imposed, but in substitution of taxes upon the land from which the coal is mined and of taxes upon the personal property used in working coal mines or coke ovens.

An Ordinance passed on 21st May, 1902, provides that a royalty of 2½° ad val. shall be levied on all "GOLD sought to be shipped from the Yukon Territory." For the purpose of estimating such royalty the gold shall be valued at \$15 per ounce.

No 33.—TOTAL AMOUNT of CUSTOMS DUTY COLLECTED upon GOODS IMPORTED (and Entered for Consumption) from VARIOUS COUNTRIES in each of the undermentioned Periods.

AMOUNT OF CUSTOMS DUTY COLLECTED.				
Countries.		Nine Months ended	1908.	1909.
		31st March, 1907.	Years ended	l 31st March.
Trited Kingdom		Dollars. 11,823,197	Dollars. 17,265,294	Dollars, 13,449,342
				<u> </u>
British Possessions: British Africa		18,249	42	112,141
East Indies		123,486	139,560	57,565
Hong Kong		58,124	104,638	90,800
Commonwealth of Australia		32,867	73.614	56,673
Dominion of New Z-aland		1,359	312	1,322
Fiii		47,010	125,353	128,584
Newfoundland		1.154	4.146	2,550
West Indies		638,295	1,593.260	1,265,967
Guisna		792,875	450,725	700,066
Other British Possessions		1,467	1,648	3,633
TOTAL BRITI	sh Possessions	1,719,886	2,493,298	2,419,301
	1 Dollars	13,543,083	19,758,592	15,868,643
TOTAL BRITISH EM	eire j.Dettore	2,753,856	4,061,438	3,261,888
Foreign Countries :		Deliars.	Dollars.	Dollars.
× .		3,740	10,511	8,090
Sweden		18,560	38,775	28,379
Norway		77,112	32,728	44,421
Germany		1,531,946	2,441,631	1,709,642
Holland	••• ••• •••	1,309,896	1,812,405	1,731,470
Dutch East Indies		163,422	219,983	288,153
Bolgium	*** *** ***	261,268	375,296	357,745
France		2,219,577	8,331,350	2,801,383
Portugal		43,912	54,070	48,470
Spain		197,483	801,055	255,514
Italy		91,854	129,876	112,252
Switzerland	*** *** ***	415,707	733,350	591,501
Austria-Hungary	*** *** ***	218,485	369,186	437,524
Greece	*** *** ***	68,356	88,508	85,337
Turkey		54,550	57,848	48,608
Egypt		29,209	48,850 190,802	31,805 167,740
China		113,449 268,350	334,527	248,877
Japan		24,854	25,885	26,224
Philippine Islands		19,084,733	27,132,543	22,526,807
United States		341,405	381,275	354,065
Cuba Porto Rico		12,208	1,449	63
Central American States		10,200		_
Mexico		3,982	22,915	2,184
Peru		7,696	22,012	
Argentine Republic		7,758	76	75
Other Foreign Countries		7,999	79,175	29,907
TOTAL FOREIGN CO	UNTRIES Dollars	26,510,541 5,449,389	38,233,085 7,859,028	31,936,236 6,564,671
Duty on Articles lower than home a Additional Dutics, Post entries, &c.	rade price Dollars	72,683 163,865	52,688 286,709	47,722 207,191
TOTAL	{ Dollars	40,290,172 8,281,869	58,331,074 11,990,276	48,059,792 9,878,957

Note.—Conversions into £ Sterling have been made at the rate of 4s. $1\frac{1}{2}d$. per dollar.

RЗ

No. 34.—Assets, Liabilities, and Capital of Chartered Banks in the Dominion in the Months ended 30th June, 1907, 1908, and 1909.

[Extracted from the Monthly Reports of the Chartered Banks of the Dominion of Canada.]

	CHARTERED BANKS.			
	JUNE 1907.	JUNE 1908.	JUNE 1909.	
		Liabilities.		
Notes in Circulation	Dollars. 75,510,402	Dollars. 68,153,994	Dollars, 70,170,491	
Deposits payable on demand in Canada	170,042,326	161,218,037	226,480,468	
" " after notice or on a fixed day in Canada …	419,417,563	399,285,738	455,178,476	
" made by, and Balances due to, other banks in Canada	6,480,286	6,572,587	4,515,362	
., elsewhere than in Canada	59,176,306	65,453,397	69,249,984	
Balance due to Dominion Government	5,191,321	8,773,660	6,288,730	
" " Provincial Governments	10,450,465	10,835,964	16,393,277	
Balances due to agencies of the banks, or to other agencies { and banks in United Kingdom	12,210,426	7,040,432	5,623,079	
Balances due to agencies of the banks, or to other agencies and banks elsewhere than in Canada and the United Kingdom	5,891,386	3,388,826	2,735,983	
Loans from other banks in Canada, secured, including bills re-discounted	1,731,619	9,320,751	4,568,287	
Other liabilities	14,973,493	6,700,864	8,988,185	
TOTAL	781,075,593	746,744,250	870,192,322	
.		Assets.		
Specie	24.101,603	23,887,895	27,203,921	
Dominion notes	45,554,182	50,804,725	66,169,620	
Notes of, and cheques on, other banks Balances due from agencies of the bank, or from other	29,516,911	27,431,248	34,600,603	
agencies and banks in United Kingdom Balt loes due from agencies of the bank, or from other a encies and banks elsewhere than in Canada and the	10,300,165 14,771,776	7,006,855	11,021,861	
United Kingdom		1	32,556,129	
Canadian Municipal Securities and British Foreign on 1	9,666,951 21,674,369	9,847,855	12,770,932	
Railway and other Bonds, Debestures, or Steels	41,381,810		22,078,594	
Loans to Drawingial Consumments		42,782,102	51,733,450	
Dominion Covernment	1,853,676	2,173,335	2,176,824	
, other banks in Canada, secured, including hills.)	2,258	3,985,817	4 450045	
re-discounted	1,731,619	8,393,809	4,452,942	
alcombons than in Consis	586,930,448	584,523,592	535,212,269	
Call and short loans on Stocks and Bonds in Canada	23,388,259	22,386,034	33,403,171	
	49,481,179	41,650,478	52,617,696	
, , , elsewhere than in Canada Overdue debts	55,298,873	52,256,320	115,254,868	
	3,559,069	8,558,814	7,484,381	
Deposits with Government for security of Note Circulation	4,188,909	4,043,896	4,070,954	
,, and balances due from, other banks in Canada	9,267,438	9,502,872	8,437,410	
Bank premises, real estate, and mortgage on real estate	17,267,732	20,297,472	21,880,135	
Other assets	8,405,028 958,842,255	7,666,219 926,017,629	1,053,271,919	
		,,		
Capital authorised	134,966,666	146,966,666	141,466,666	
n subscribed	99,343,891	99,071,841	98,389,431	
" paid up	96,362,130	96,019,538	97,486,424	
Reserve Fund	69,556,585	71,653,898	75,824,738	

COINAGE.—A Branch of the Royal Mint was established at Ottawa on 1st January, 1908. The value of coins issued in 1908 was as follows: Gold, 3,081 dollars; silver, 63,025 dollars; and copper, 21,604 dollars; total, 87,710 dollars.

No. 35.—Post Office Savings Bank.—Number of Offices, Number and Amount of Deposits and Withdrawals, in the Nine Months ended 31st March, 1907, and in each of the Years ended 31st March, 1908 and 1909, and Number of Accounts Open and Total AMOUNT CREDITED to DEPOSITORS at the end of each of those Periods.

[Extracted from the Annual Public Accounts for the Dominion of Canada.]

	Post Office Savings Bank.						
Periods.	Number of Savings Banks at end of Year.	Number of Deposits received,	Amount of Deposits received.	Number of With- drawals.	Amount Withdrawn.	Number of Accounts open at end of Year.	Amount standing to Credit of Depositors at end of Year, including accrued interest.
1907 (Nine Months ended 31st March)	1,043	186,915	Dollars. 8,803,503	79,338	Dollars. 9,330,766	(a) 167,285	Dollars. (b) 47,453,228
1908 (Year ended 31st March)	1,084	242,386	12,293,544	116,435	13,610,866	(a) 165,691	(b) 47,564,284
1909 (Year ended 31st March)	1,102	199,884	9,415,569	115,048	13,132,239	155,895	45,190,484

No. 36.—Dominion Government Savings Bank.—Amount of Deposits and Withdrawals in the Nine Months ended 31st March, 1907, and in each of the Years ended 31st March, 1908 and 1909, with Number of Depositors, and Amount standing to the Credit of Depositors at the end of those periods.

[Extracted from the Annual Public Accounts for the Dominion of Canada]

	DOMINION GOVERNMENT SAVINGS BANK.							
Periods.	Number of Depositors at	Амо	Amount standing to credit of Depositors at					
,	END OF YEAR,	Deposited.	Withdrawn.	end of Year, including accrued interest.				
1907 (Nine Months ended 31st March) 1908 (Year ended 31st March) 1909 (Year ended 31st March)	40,949 40,840 38,881	Dollars. 1,981,286 2,457,330 2,074,479	Dollars. 3,400,702 2,965,582 2,774,034	Dollars. 15,088,584 15,016,871 14,748,436				

No. 37.—POSTAL STATISTICS of the SEVERAL PROVINCES of the DOMINION in the Nine Months ended 31st March, 1907, and in each of the Years ended 31st March, 1908 and 1909.

[Extracted from the Annual Reports of the Postmaster-General for the Dominion of Canada.]

	ONTARIO.	QUEBEC.	Nova Scotia.	NEW BRUNSWICK.	PRINCE EDWARD ISLAND,	British Columbia.	Manitoba.	ALBERTA,	Saskat- ohewan.	Yukon,	TOTAL,
	NINE MONTHS ENDED 31st March, 1907.										
Number of Post Offices } (31st March, 1907) } Letters, Newspapers, &c.	3,532	2,121	1,897	1,310	445	458	. 633	387	676	10	11,377
Posted:	128,158,000 17,818,000 2,790,000 6,213,000 31,952,000 23,700 2,696,000	54,743,000 4,352,000 1,370,000 1,189,000 9,522,000 10,300 641,000	17,197,000 1,438,000 363,000 407,000 1,649,000 3,630 304,000	11,290,000 1,034,000 255,000 242,000 1,414,000 1,760 160,000	3,090,000 139,000 51,000 47,000 321,000 85 20,500	18,150,000 800,000 418,000 333,000 2,208,000 7,300 154,000	23,567,000 1,479,000 550,000 452,000 3,385,000 5,480 185,000	8,124,000 510,000 130,000 167,000 1,107,000 1,870 64,000	9,203,000 580,000 217,000 177,000 1,327,000 2,130 73,000	563,000 30,000 11,000 9,000 68,000 120 3,000	273,071,000 28,270,000 6,254,000 9,176,000 53,018,000 50,225 4,300,500
Postal Revenue Dollars. Postul Expenditure. "	Revenue and Expenditure not separately stated for each Province.									5,061,859 3,979,557	
Number of Money Or-) der Offices (31st)	1,057	693	280	160	33	163	187	78	130	8	9,789
March, 1907)	730,540 11,538,660 708,494 10,855,575 1,674,373	327,081 5,849,342 324,161 5,642,989 658,148	174,340 2,567,030 117,831 2,119,347 121,339	73,059 1,309,290 66,847 1,243,888 107,442	12,056 210,556 13,522 267,981 19,630	150,097 3,290,050 63,124 1,598,492 143,293	172,238 3,377,359 169,481 3,384,012 472,273	86,990 1,450,456 31,943 742,957 99,715	108,930 2,138,630 37,001 994,803 94,041	9,917 462,719 1,134 46,388 1,787	1,845,278 92,100,098 1,523,538 20,895,432 3,393,038

(a) Including Book Packets, Circulars, Samples, Patterns, &c. (b) Number for the United Kingdom and other Countries only.

 ⁽a) Including 3,310 accounts in 1906-7 (Nine Months) and 279 in 1907-8, transferred from the closed agencies of the Dominion Government Savings Bank.
 (b) Including the sum of \$1,216,169 in 1906-7 (Nine Months), and \$59,244 in 1907-8, transferred from the closed agencies of the Dominion Government Savings Bank.

No. 37.—POSTAL STATISTICS of the SEVERAL PROVINCES of the DOMINION in the Nine Months ended 31st March, 1907, and in each of the Years ended 31st March, 1908 and 1909—continued.

	ONTARIO.	Q UКВЕС.	NOVA SCOTIA.	NEW BRUNSWICK.	PRINCE EDWARD ISLAND.	British Columbia.	MANITOBA	ALBERTA	Saskat- Chewan	Yukon	TOTAL.
1	YEAR ENDED 31st MARCH, 1908.									1	
			1	i	1	- ,			-	1 101	22.000
Number of Post Offices }	3,594	2,175	1,913	1,333	452	501	651	478	707	19	11,823
Letters, Newspapers, &c.	1								•	l	Ì
Posted: Letters No.	182,838,000	77,857,900	24,075,000	15,808,000	2,307,000	29,524,000	33,923,000	13,540,000	14,848,000	693,000	396,011,000
Post Cards	25,420,000	6,190,000	2,013,000	1,448,000	192,000	1,448.000	2,130,000	850,000	935,000	38,000	10,661,000
Registered Letters	3,993,000	1,949,000	508,000	357,000	71,000	728,000	792,000	316,000	350,000		9,078,000
Free Letters "	8,864,000	1,620,000	570,000	339,000	000,00	512,000	648,000	261,000	286,000	11,000	13,207,000
Newspapers and } Periodicals (a) } "	45 585,000	13,542,000	2,303,000	1,979,000	445,000	3,592,000	4,875,000	1,945,000	2,141,000	84,000	76,496,900
Parcels (b)	33,800	14,645	5,080	2,470	120	11,710	7,820	3,110	3,440	150	82,345
Miscellancous Articles "	3,847,000	912.000	425,000	222,000	29,000	250,000	267,000	106,000	117,000	3,700	6,178 700
				<u> </u>						اــــــــــــــــــــــــــــــــــــ	
Postal Revenue Dolla.	Revenue and Expenditure not separately stated for each Province.								7,107,756 6,005,930		
Postal Expendi-	S										0,000,000
Number of Money Or-)		l				100	196	96	157	8	2,918
der Offices (31st) March, 1908)	1,089	728	231	161	33	160	150				
Money Orders No.	1,152,301	529,953	251,819	113,616	17,947	276,777	264,459	169,413	198,806	12,600	2,990,691
issued Dollars.	17,356,484	9,258,568	3,712,223	1	296,515	6,116,945	4,480,227	2,756,393	3,510,023	553,224	49,974,007 2,364,988
Money Orders 0.	1,069,640	475,898	167 707	95,272	18,431	104,001	5,250,937	1,340,299	1,658,264	1,516	39,733,446
paid \ Dollars.	15,544,938	8,222,006	3,036,420	1,738,931	352,666	2,522,432	, , ,	1		i	
Postal Notes "	2,219,981	964,471	159,284	143,721	27,553	194,504	690,794	164,574	150,324	1,947	4,657.253
					YEAR END	ED 31ST M.	ARCH, 1909.				
Number of Post Offices)	7.00	2,269	1,978	1,397	465	547	687	600	861	21	12,479
(31st March, 1909))	3,694	2,200	1,00	1	1			1		1	
Letters, Newspapers, &c.								1			
Posted: Letters No.	187,043,000	80,504,000	24,749,000	16,700,000	3,052,000	32,181,000	35,890,000	15,774,000	1	1	•
Post Cards "	26,005,000	6,400,000	2,969,000	1.530,000	202,000	1,578,000	1	990,000	i	1	42,179,000 9,504,000
Registered Letters "	4,085,000	2,015,000	522,000	1	75,000	793,000	1	368,000	1	1	1
Free Letters	9,068,000	1,675,000	586,000	;	69,000	590,000		i			•
Newspapers and } Periodicals (a) "	46,634,000	14,003,000	2,372,000	2,091,000	467,000	3,914,000	1	2,266,000	1 .	1	79,541,000
Parcels (b) "	34.600	15,140	5,200	2,600	130	12,750	8,270	3,650	4,100	200	88,640
Miscellaneous	3,935,000	943,000	437,000	235,000	30,000	272,000	282,000	123,000	138,000	1,800	6.399.800
Postal Revenue Dollars.					<u> </u>						7,401,624
(210),	Revenue and Expenditure not separately stated for each Province.									6,592,386	
Postal Expen-										S)	
Number of Money Or-)	1,150	771	280	169	33	182	214	12	3 18	5 7	3,114
der Offices (31st March, 1909)		1		ì		i	l	925 50	902.00	19021	; 3,596,299
Money Orders No.	1,300,202	1		į.	21,535	1	1		1	1	1
issued) Dollars.	} '	}		į.	334,238		1		i	i	
Money Orders No.	1,318,232	1			334,653			i	1	1	
Postal Notes)	1			1	26,54			1	1	1	,
paid } "	2,145,723		151,822	120,014	10,04	102,27	1 0,0,51	1	1	1	-,>.,,,,,

⁽a) Including Book Packets, Circulars, Samples, Patterns, &c.

⁽b) Number for the United Kingdom and other Countries only.

No. 38 .- NUMBER and AMOUNT of MONEY ORDERS ISSUED and PAID in the Nine Months ended 31st March, 1907, and in each of the Years ended 31st March, 1908, and 1909, distinguishing COUNTRIES.

[Extracted from the Annual Reports of the Postmuster-General for the Dominion of Canada.]

						Money	Orders,				
			lss	ued in Can	ADA		ĺ	Pa	ID IN CANA	DA.	
Periods.				Payable in					Issued in		
		United Kingdom.	Canada.	Other British Possessions	Foreign Countries	All Countries	United Kingdom,	Canada.	Other British Possessions.	Foreign Countries.	All Countries,
	{No	249,238	1,229,267	7,641	359,079	1,845,278	45,500	1,164,274	7,626	306,138	1,523,538
ended 31st/March)	(Amount-Dollars.	2,780 085	21,958,855	136,202	7,281,956	32,160,098	505,090	21,502,390	135,172	4,452,780	26,895,432
1908 (Year ended 31st	∫ No	470,413	1,885,788	10,553	623,877	2,990,691	72,441	1,867,863	10,333	414,351	2,364,988
March)	Amount-Dollars.	5,293,743	31,836,629	188,067	12 857,568	49,974,007	1,338,461	31,800,085	177,415	6,417,485	39,733,416
1909 (Year ended 31st	∫No	453,807	2,489,070	, 10,032	643,390	3,598,299	81,638	2,396,681	11,664	45, 702	2,911,775
March)	Amount-Dollars.	4,727,437	36,577,551	166,390	11,156,392	52,627,770	1,388,208	36,074,813	192,639	6,213,905	43,869,595

Note.—The particulars for certain British Possessions and Foreign Countries between which and Canada there is not a direct exchange of Money Orders are included with the figures given in the Table for the United Kingdom."

No. 39.-MILEAGE of GOVERNMENT and PRIVATE TELEGRAPH LINES in operation on 31st December. 1906, 1907, and 1908.

[Extracted from the "Canada Year Books."]

		;						TELEG	RAPHS.			,
		YE	ARS.		N7MBE	к ог Огг	ICES.	Telegraph Governmen	LINES (IN T CABLE L	CLUDING INES (a).		F MESSAGES NT.
	-	:		 •	Government.	Private.	Total.	Government.	Private.	Total.	Government (average) (b) .	Private (c).
1906 1907 1908	•••	: ••• •••		 	No. 343 382 393	No. 2,736 2,758 Not s	No. 3,079 3,140 stated.	Miles. 7,227 7,220 7,226	Miles. 25,390 25,517 Not s	Miles, 32,617 32,737 tated.	No. 115,000 104,187 105,000	No. 6,023.871 6,339,501 Not stated.

Note.—Particulars respecting the Telephone lines are not available.

(a) The length of the Government cable lines was 398 miles in 1906, 379 miles in 1907, and 296 in 1908.

(b) For the 12 months ended 31st March of the years stated.

(c) Excluding press messages transmitted over the lines of the Canadian Pacific Railway Co.

No. 40.—STATISTICS of STEAM and ELECTRIC RAILWAYS in the DOMINION for each of the Years ended 30th June, 1907, 1908, and 1909.

[Extracted from the Annual Railway Statistics for the Dominion of Canada.]

		19	07.	19	008.	19	09.
<u> </u>			The second second second	Years ende	ed 30th June.	_)
		STEAM RAILWAYS.	ELECTRIC RAILWAYS.	STEAM RAILWAYS.	ELECTRIC RAILWAYS.	STEAM RAILWAYS.	ELECTRIC RAILWAYS,
LENGTH OF LINES GOVERNMENT OPEN FOR TRAFFIC	nent(a) Miles	1,719 20,733	— 815	1,719 21,247	- 992	1,720 22,384	989
	TAL "	22,452	815	22,966	992	24,104	989
CAPITAL: Sharecapital, paid up { Ordi Pref Bonded debt Government Aid, paid up Municipal Aid, paid up Paid up Capital from other	erence ,,	Cannot be stated.	39,251,746 4,240,000 28,459,537 1,616,512	}1,289,295,018	{	} 1,308,481,416	91,604,989
TOTAL CAPITAL PAID UP	$(b) \begin{cases} Dollars \\ \pounds (c) \end{cases}$	Cannot be { stated.	73,567,795 15,122,269	1.564,640,044 321,620,453	87,903,231 18,068,997	1,642,291,999 337,582,244	91,604,989 18,829,914

(a) The figures represent the mileage of the Federal Government railways (i.e. the Intercolonial and Prince Edward Island Railways).
exclusive of the Windsor Line (32 miles), which is maintained by the Government, but worked by a private Company.
(b) Excluding land grants to railway companies, for which the equivalent in cash cannot be estimated.
(c) Conversions into £ sterling have been made at the rate of 4s. 1¼d. per dollar.

16189 R 5

No. 40.—STATISTICS of STEAM and ELECTRIC RAILWAYS in the DOMINION for each of the Years ended 30th June, 1907, 1908, and 1909—continued.

	19	07.	190	08.	19	09.
graphic participation and			Years ende	ed 30th June.		
	STEAM RAILWAYS.	ELECTRIC RAILWAYS,	STEAM RAILWAYS.	ELECTRIC RAILWAYS.	STEAM RAILWAYS.	ELECTRIC RAILWAYS.
TOTAL NUMBER OF PASSENGERS CARRIED	32,137,319	273,999,404	34,044,992	299,099,309	32,683,309	(c)314,026,671
AVERAGE PASSENGER JOURNEY Miles	64	Cannot be	61	Cannot be	62]
AVERAGE RECEIPTS PER PASSENGER Cents PER MILE	1.91	()	1.92	732,475	1·92 66,842,258	Cannot be
TOTAL FREIGHT CARRIED Tons of 2,000 lbs. AVERAGE HAUL PER TON Miles	63,866,135 183	479,731	63,071,167 206	102,410	197	stated
AVERAGE RECEIPTS PER TON PER Cents MILE	0.82	Cannot be stated	0.72	Cannot be stated	0.73	
GROSS RECEIPTS: Per mile of line open on 30th June Dellars Per train mile Cents	6,536 195·3	15,504 23.68	6,397 186 · 8	14,120 24·59	6.018 181 · 6	14,990 24·65
WORKING EXPENSES: Per mile of line open on 30th June Dollars Per train mile Cents	4,621 138·1	9,494 14·50	4,672 136•4	8,766 15 ·2 7	4,340 130·9	8,984 14-77
RECEIPTS: Passenger traffic Dollars Freight traffic ,, Mails and express freight ,, Other sources ,,	39,184,438 95,738,079 4,904,399 6,911,298	12,010,921 344,368 41,952 238,664	39,992,503 94,154,522 5,156,422 7,614,867	13,233,724 346,021 54,883 372,421	39,073,489 96,685,076 5,284,352 4,013,419	14,080,755 386,092 110,452 247,638
Total $\left\{egin{array}{lll} Dollars & & & & & \\ & & & & & \\ & & & & \\ & & & & \end{array}\right.$	146,738,214 30,162,855	12,635,905 2,597,380	146,918,314 30,199,876	14,007,049 2,879,227	145,056,336 29,817,136	14,824,937 3,047,348
WORKING EXPENSES: Maintenance of way and Structures Dollars Maintenance of Equipment, Transportation Expenses, Traffic and General Expenses,	20,887,092	765,685 1,060,783 4,498,425 1,412,359	20,778,610	912,929 1,118,925 4,860,303 1,803,723	21,153,274 21,510,304 54,284,587 7,651,919	643,136 1,184,287 5,776,663 1,280,605
TOTAL Dellars & (a)	103,748,672 21,326,117	(b) 7,737,252 1,590,435	107,304,143 22,056,963	(b) 8,695,880 1,787,486	104,600,084 21,501,128	8,884,691 1,826,298
TRAIN MILES RUN: Passenger trains Miles Freight , , , Mixed , , ,	30,220,461 38,923,890 5,971,414	52,824,388 536,837	31,950,349 40,476,370 6,210,807	56,412,035 552,846 —	32,295,730 40,304,906 7,061,580	59,415,126 737,720
TOTAL ,,	75,115,765	53,361,225	78,637,526	56,964,881	79,662,216	60,152,846
ROLLING STOOK: Locomotives (passenger, freight and to switching)	3,504	} (3,872]	3,969]
Passenger Service: First-class, dining, parlour, and the sleeping cars services and immigrant cars combination cars Baggage, mail and express cars Conductors' vans Miscellaneous cars ""	1,680 744 405 782 1,583 31	Cannot be {	1,906 790 422 873 1,748 35	Cannot be	2,008 788 429 926 1,750	Cannot be
Freight Service : Box cars	66,934 4,731 1,745 20,118 10,060 1392 1,820		72,862 5,047 2,423 21,781 11,616 197 1,941		74,479 5,561 2,465 21,220 11,721 197 2,273	(d)
$ \begin{array}{cccccccccccccccccccccccccccccccccccc$	70 249 268	27 7 37	28 224 197	18 6 43	36 182 260	11 7 50
Persons injured Employees Others	352 1,126 220	988 216 532	345 1,793 209	1,156 188 539	281 897 226	1,303 218 618

Note.—The above particulars for steam railways are inclusive of both Government and private lines. There are no Government electric railways.

(a) Conversions into £ sterling have been made at the rate of 4s. 14d. per dollar.
(b) The details for the Years 1900-7, and 1907-8 are not strictly comparable in all respects with those given for 1908-9.
(c) Exclusive of 81,670,945 "transfer passengers" carried, distinguished for the first time in 1908-9.
(d) There were 3,043 Passenger Cars and 501 other cars in use during the year 1908-9.

No. 41.—Tonnage of Goods and of Vessels (including their repeated voyages) that Passed through the several Canals of the Dominion during the Seasons of Navigation ended 31st December, 1906, 1907, and 1903.

[Extracted from the Annual Canal Statistics for the Dominion of Canada.]

							Cana	ALS.		
c	ANALS.			1	Ton	NAGE OF GOO	วิมร์	Tonn	AGE OF VESS	SELS.
					Up.	Down.	TOTAL.	Up.	Down.	TOTAL.
				·'			190	6.		
Welland		•••			222,868	979,099	1,201,967	618,603	631,125	1,250,028
St. Lawrence					602,401	1,033,716	1,636,117	1,222,154	1,095,543	2,317,697
Chambly					379,252	119,687	498,939	185,464	219,260	404,724
Murray			•••		14,822	12,905	27,727	121,297	112,875	234,172
Ottawa					240,158	157,257	397,415	42,825	220,020	262,845
Rideau		•••			33,632	48,527	82,159	103,836	103,693	207,529
St. Peter's					26,671	49,656	76,327	47,165	47,552	94,717
Trent Valley					18,331	10,164	28,495	39,915	40,885	80,800
Sault Ste. Marie					1,801,635	4,772,404	6,574,039	3,654,781	2,704,343	6,359,124
7	LATO	•••			3,339,770	7,183,415	10,523,185	6,036,040	5,175,596	11,211,636
				į	·		190)7.		
Welland	•••		•••		390,164	1,223,968	1,614,132	766,274	817,439	1,583,713
St. Lawrence	•••	•••			781,112	1,316,354	2,100,466	1,468,684	1,327,443	2,796,127
Chambly			•••		488,240	137,042	625,282	213.739	237,526	451,265
Murray	•••				12.350	40,052	52,402	117,511	113,112	280,623
Ottawa	•••	•••	•••		324	337,526	337,850	47,783	221,462	269,245
Rideau	•••	•••	•••		38,896	43,473	82,369	92,694	95,302	187,996
St. Peter's	•••	•••	•••		25,756	47,411	73,167	44,930	46,541	91,471
Trent Valley		•••	•••	•••	13,625	56,181	69,806	106,635	100,701	207,336
Sault Ste. Marie		•••	•••	•••	2,984,286	12,603,879	15,588,165	5,752,612	6,363,357	12,115,969
	LOTYF	•••	•••		4,737,753	15,805,886	20,513,639	8,610,862	9,322,883	17,933,745
						<u></u>	19	08,	-	•
Welland		•••	•••	•••	410,960	1,292,493	1,703,453	831,725	831,416	1,663,171
St. Lawrence			•••		584,456	1,424,646	2,009,102	1,431,271	1,269,276	2,700,547
Chambly			•••	•••	368,934	184,842	503,276	168,458	186,485	354,943
Murray	•••		•••		7,209	18,692	25,901	108,054	99,227	207,281
Ottawa	•••				2,358	256,169	258,527	86,779	189,001	225,780
Rideau	•••	•••	•••	•••	41,568	48,072	89,640	93,198	96,742	189,940
St. Peter's	•••	•.	•••	•••	22,420	49,595	72,015	47,772	47,788	95,560
Trent Valley		•••	•••		11,840	69,850	81,690	97,947	127,872	225,819
Sault Ste. Marie	•••	•••		•••	2,815,847	9,948,369	12,759,216	4,269,719	5,369,168	9,638,887
	TOTAL				4,265,592	13,237,228	17,502,820	7,084,923	8,217,005	15,301,928

Note.—The seasons of navigation vary according to the severity of the winter. The Sault Ste. Marie Canal was opened 253 days in 1906, 238 days in 1907, and 235 days in 1908.

R 6

No. 42.—Number and Tonnage of Canadian and American Sailing and Steam Vessels, which Passed through the several Canals of the Dominion during the Seasons of Navigation ended 31st December, 1906, 1907, and 1908.

[Extracted from the Annual Canal Statistics for the Dominion of Canada.]

						CA:	NALS.							
	-		CANA	DIAN.					AME	RIOAN.			То	TAL,
Canals.	Sai	ling.	Sto	am.	То	tal.	Sail	ing.	Ste	am.	То	tal.		
	Vessels.	Tons.	Vessels.	Tons.	Vessels.	Tons.	Vessels.	Tons.	Vessels.	Tons.	Vessels.	Tons.	Vessels.	Tons.
a na managana na na na			• -				1:	906.	'		,		•	·
Welland	53	14,021	125	55,926	178	69,947	35	11,632	100	57,016	135	68,648	313	. 138,595
St. Lawrence	347	58,643	246	38,083	593	96,726	130	16,751	52	14,005	182	30,756	775	127,482
Rideau, Ottawa } and Chambly }	250	13,940	146	4,858	396	18,798	609	58,324	33	400	642	58,724	1,038	77,522
		-					1	907.	 					
Welland	67	11,904	90	59,528	157	71,432	38	11,034	106	63,471	144	74,505	301	145,937
St. Lawrence	351	66,788	229	47,780	580	114.568	118	17,891	68	27,771	186	45,662	766	160,230
Rideau, Ottawa) and Chambly i	192	15,530	211	7,067	403	22,597	662	62,964	20	230	682	63,194	1,085	85,791
•		<u>.</u>	!		<u>.</u>	! <u>.</u>	1	908.		<u></u>	<u></u>	æ	L	1
Welland	51	9,230	175	78,642	226	87,872	18	7,564	136	58,086	154	65,650	380	153,522
St. Lawrence	300	62,824	282	60,214	582	123,038	126	15,753	74	25,844	200	41,597	782	164,635
Rideau, Ottawa) and Chambly)	153	15,809	291	6,256	444	22,065	617	62,555	40	827	657	63,382	1,101	85,447

No. 43.—Tonnage of Goods of Various Kinds and Number of Passengers that Passed through the Canals of the Dominion, during the Seasons of Navigation ended 31st December 1906, 1907, and 1908.

[Extracted from the Annual Canal Statistics for the Dominion of Canada.]

					CANALS.				
				Tons	AGE OF G	оопя,		•	
		1906.	:		1907.			1908.	
	Sault Ste. Marie Canal.	Other Canals.	Тотаь.	Sault Ste. Marie Canal.	Other Canals.	Тотаь.	Sault Ste. Marie Canal.	Other Canals,	TOTAL,
Forest Produce Farm Stock Animal Products Agricultural Products Manufactures Miscellaneous Merchandise	161,130 43 3,368 1,670,364 216,079 4,523,055	1,205,241 3,480 23,140 1,386,217 262,598 1,068,470	1,366,371 3,523 26,508 3,056,581 478,677 5,591,525	97,989 51 1,664 2,331,404 223,956 12,933,101	1,387,811 2,195 14,406 1,802,098 326,002 1,422,962	1,485,800 2,246 16,070 4,183,502 549,958 14,356,063	62,719 2 4 2,419,142 190,535 10,086,814	924,712 1,905 12,657 1,902,092 279,290 1,622,948	987,431 1,907 12,661 4,321,234 469,825 11,709,762
Тотаь	6,574,039	3,949,146	10,523,185	15,588,165	1,955,474	20,543,639	12,759,216	4,743,604	17,502,820
Passengers	No. 32,284	No. 223,216	No. 255,500	No. 30,660	.Vo. 248,539	No. 279,199	No. 30,227	<i>No.</i> 250,603	No. 280,830

Note--No Tolls were charged on any of the Canals during the above mentioned years.

No. 44.—Statistics of Life Insurance Companies in the Dominion for each of the Years ended 31st December 1906, 1907, and 1908, distinguishing Canadian, British, and American Companies.

[Extracted from the Annual Reports of the Superintendent of Insurance for the Dominion of Canada.]

						LIFE INS	SURANCE.					
		190	06.			190	07.			196	98.	
	CANADIAN.	British.	AMERICAN.	TOTAL.	CANADIAN,	British.	AMERICAN.	Total.	CANADIAN.	BRITISH.	VMERICAN	Тота1
Number of Companies	24	(a) 14	(a) 16	(a) 54	21	(a) 14	(a) 15	(a) 53	23	(a) 11	(a) 15	(a) 52
Income from Premiums\$	14,093,056	1,583,861	6,687,539	23,361,456	14,963,714	1,567,951	6,612,207	23,143,872	16,081,501	1,516,911	7,069,191	21,697,939
New and Taken \ No.	103,085	1,962	93,701	198,748	102,513	1,506	97,301	201,320	118,138	1.539	102,691	222,368
up Policies (Value\$	62,450,253	4,472,426	28,090,526	95,013,205	61,838,766	3,501,743	25,042,123	90,382,932	69,029,583	3,389,757	27,476,866	99,896,206
Policies in force No.	395,464	22,911	319,315	767,690	425,503	22,928	376,998	825,429	461,655	22,861	399,509	884,025
Return Return	420,861,847	45,656,151	189,740,102	656,261,100	150,573,721	46,462,311	188,487,447	685,523,485	480,266,931	16,161,957	193,087,126	719,516,014
Polysian Lauren (No.	4,141	556	4,621	9,321	4,591	620	1,987	10,201	5,287	638	5,187	11,112
Policies become Net Value	4,561,250	1,251,022	3,066,504	8,881,776	5,037,173	1,329,500	3,591,932	9,961,605	5,401,232	1,317,819	3,109,280	9,828,331
Claims paid (includ-) ing matured en- dowments) 8	4,518,119	1,295,972	3,044,536	8,858,627	4,985,346	1,296,756	3,572,480	9,854,582	5,273,790	1,321,056	3,105,115	9,699,961

Note.—These figures relate only to business done within the Dominion.

(a) Inclusive of five British and four American companies that have ceased doing new business in Canada. One of the British Companies included above ceased to exist as a separate corporate body in 1908, its business having been transferred to another Company.

No. 45.—Statistics of Marine Insurance Companies in the Dominion for each of the Years ended 31st December 1906, 1907, and 1908, distinguishing Canadian, British, and American Companies. [Extracted from the Annual Reports of the Superintendent of Insurance for the Dominion of Canada.]

					INL	AND MARI	NE INSUR.	ANCE.				
		19	06.			19	07.			19	08.	
	CANADIAN.	BRITISH.	липисам.	Total.	CANADIAN.	BRITISH.	AMERICAN.	Total.	CANADIAN.	Britisii.	AMERICAN,	Total
Number of Companies	2	3	2	7	2	3	2	7	2	4	3	9
Net Cash received for } 8	31,103	89,738	11,535	132,426	37,803	179,391	28,357	245,551	26,827	161,874	42,698	231,399
Gross amount of Policies, New and Renewed	4,799,094	27,894,811	1,785,091	34,478,996	8,233,821	,218,349,890	4,788,582	231,372,293	1,835,537	164,107,879	11,179,840	180,123,256
Net amount of losses incurred during the sear	16,552	52,883	15,740	85,175	8,878	79,765	8.466	97,109	15,081	91,200	20,991	127,272
Net amount of losses paid	15,442	148,051	17,207	180,700	7,104	76,961	13,781	98,149	14,081	111,817	20,613	146,541

Note.-These figures relate only to business done within the Dominion.

No. 46.—Statistics of Fire Insurance Companies in the Dominion for each of the Years ended 31st December 1906, 1907, and 1908, distinguishing Canadian, British, and American Companies.

[Extracted from the Annual Reports of the Superintendent of Insurance for the Dominion of Canada.]

					12	NLAND FIR	E INSURA	NOE.				
		1	.906.			1	907.				1908.	
	CANADIAN.	Виття	AMERICAN.	Total.	CANADIAN.	BRITISH.	AMERICAN.	Total.	CANADIAN.	British,	AMERICAN.	TOTAL
Sumber of Companies	15	17	11	43	20	18	12	50	21	18	14	58
Set Cash received) \$ for Premiums(a) }	3,179,319	8,601,374	2,907,270	14,687,963	3,681,335	9,302,906	3,130,234	16,114,475	3,819,372	9,919,403	3,288,500	17,027,275
ross Amount of Policies, New and Renewed	324,168,552	672,318,145	213,613,198	1,210,099,865	375,927,812	748,836,659	239,440,520	1,304,204,991	123,764,66v	789,146,201	 253,383,160 	1,466,294,021
Not Amount at risk at date of \$ Return	354,604,064	855,091,245	234,206,935	1,443 902,244	412,010,532	037,282,800	205,401,198	1,614,703,536	133,913,379	976,863,509	289,931,375	1,700,708,263
Not Amount of losses incurred during the year	1,674,728	4,012,405	1,176,696	6,863,829	1,961,352	5,130,677	1,607,550	8,705,579	2,754,260	5,760,360	1,832,947	10,347,576
Net Amount paid } \$	1,602,131	3,820,244	1,152,016	0,584,291	1,801,449	5,073,985	1,569,607	8,415,011	2,655,226	5,776,725	1,847,504	10,270,45

Act.—These ngures reinte only to business done within the Dominion.

(a) Excluding premiums received for re-insuring the fire risks of other companies

No. 47.—TOTAL VALUE of the YIELD of the FISHERIES of the DOMINION, and RECEIPTS and EXPENDITURE on behalf of the FISHERIES' SERVICE (except Civil Government), in each of the undermentioned Periods.

[Extracted from the Annual Fisheries Reports of the Canadian Department of Marine and Fisheries.]

Periods.	TOTAL VALUE OF THE YIELD OF THE FISHERIES.		URE FOR THE EXCEPT CIVIL Fish Breeding.	GOVERNME Fishing Bounties.	Fisheries Protection	NET RECEIPTS (LICENCE FEES, FINEN, &C.).
1907 (Nine Months ended 31st March) 1908 (Year ended 31st March) 1909 (Year ended 31st March)	Dollars. (a) 26,279,185 25,199,319 25,451,085	Dollars. 211,150 339,142 358,564	Dollars. 118,682 235,660 190,563	Dollars, 159,016 156,115 160,000	Dollars. 204,838 225,280 242,601	Dollars. 59,544 90,686 82,716

(a) For year ended 31st December 1906.
(b) The following were the rates of Bounties payable in each of the undermentioned years:

				į		RATES OF	BOUNTY.	
	Ye	ar≺.			Owners of Vessels,	Owners of Boats.	Vessel Fishermen.	Boat Fishermen.
1906 1907 1908	::	::	::	::	Dollars. 1 per ton 1	Dollars, 1 each 1 "	Dollars, 7:10each 7:40 ", 7:25 ",	Dollars. 375 each 400 ". 390 ".

No. 48.—Statistics of the Fisheries in the various Provinces of the Dominion for the Year ended 31st March 1909.

[Extracted from the Fisheries Report of the Canadian Department of Marine and Fisheries.]

				Fis	HERIES.			
	Ontario.	QUEBEC.	Nova Scotia.	New Bruns- wick.	PRINCE EDWARD ISLAND.	BRITISH COLUMBIA.	MANITOBA, SAS- KATCHE- WAN, AL- BERTA, AND YUKON.	Тотль.
Vessels employed : Number Number Number S Mon employed on board No. Boats employed : Number S Mon employed on board No. Value S Number	145 6,062 397,127 668 1,439 144,117 2,595 — 315,108 — 172,937	28 872 24.785 147 6,109 217.503 10,746 19 22,225 — 172,591 518 57,120 109,889 103,788 136,445	20,503 1,043,976 5,074 15,442 570,612 19,447 190 179,970 — 798,093 164 27,620 705,960 543,486 324,281	368 5,169 188,900 1,427 9,025 344,060 14,173 108 46,360 (d) 163 (d) 7,150 444,230 408 212,500 311,815 294,160 164,293	35 627 18,425 171 1,848 56,526 3,328 29 10,705 49,857 	(a) 175 (a) 6,375 (a) 1,391,008 (a) 913 (b) 5,012 (b) 336,282 (c) 10,855 ———————————————————————————————————	11 1,210 140,000 150 1,090 27,756 1,386 ————————————————————————————————————	(a) 1,44 (a) 10,81 (a) 3,204,22 (a) 8,55 (b) 39,90 (b) 1,696,87 (c) 62,55 (d) 33 259,26 (d) 52,07 2,839,72 1,05 297,24 1,477,98 1,194,14 852,97
Produce of Fisheries Lbs. Value \(\) Clams, Quahaugs and Scallops Value \(\) Cod (except Tongues and Sounds) Value \(\) Cod Tongues and Sounds Value \(\) Tom Cod or Frost Fish Lbs. Lbs. Lbs. Lbs. Lbs. Lbs. Lbs. Late \(\) Eels Barrels Value \(\) Value \(\)		33,000 3,300 200 190,927 860,720 1,790 26,100 792 435,360 189 27,711	443,430 1,938,851 1,075 10,750 215,391	210,600 20,960 215,1.3 88,625 396,878 380 2,069,000 62,070 3,306 33,060	26,616 25,569 115,060 760 760 — 510 5,100	16,810 6,300 87,800 — —		250,30 24,93 313,38 754,85 3,314,86 1,71 17,10 2,810,72 69,82 458,19 8,06 108,00

⁽a) Including 36 vessels valued at \$348,358 engaged in the Fur Seal Fishing in British Columbia.
(b) Including boats and canoes, valued at \$2,946, engaged in the Fur Seal Fishing in British Columbia, but exclusive of dories, valued, with their gear, at \$30,000, which were engaged in Fishing in that Province.
(c) Including persons employed in the Salmon Canneries in British Columbia.
(d) Including pile drivers in New Brunswick—not separately distinguished.

No. 48.—Statistics of the Fisheries in the various Provinces of the Dominion for the Year ended 31st March 1909—continued.

				FISHERII	es—centenue	d.		
	ONTARIO.	QUEBEC.	Nova Scotia.	New Bruns- wick.	PRINCE EDWARD ISLAND,	British Columbia,	MANITOBA, SASKAT- CHEWAN, ALBERTA, AND YUKON.	Total.
Produce of Fisheries-cont.		1	502 114	537,000				1,260,414
Flounders Lbs. Value \$	-	_ '	$\begin{array}{c c} 723,114 \\ 21,702 \end{array}$	16,710	=		=	38,412
Herring, salted Barrels	1,691 16,915	28,378 $127,701$	118,839 531,775	154,930 693,135	8,308 37,386		_	311,246 $1,409,912$
Do. fresh and Lbs.	7,140,826	830,054	6,663,602	2,907,100	127,120	44,965,200	_	62,633,902
boneless Value \$	357,012	8,300 ± 276,450 ±	$66,636 \mid 1,197 572 \mid$	38,341 $3,461,000$	1,271 15,500	149,652 181,600		$\begin{array}{c} 921,212 \\ 5.162,122 \end{array}$
170. smoked { Value \$	-	5,529 8,313	23,957 56,216	92,255 259	910 1,530	18,160	-	110,811 65,318
Mackerel, saited Value \$	=	121,695	848,210	3,885	22,950	=		994,770
Mackerel, fresh Lbs. Value \$		'	2,481,740 297,808	$339.800 \\ 40,776$	28,800 3,456		_	2,850,310 312,010
Haddock, dried Cwts. Value \$	-	2,110 6,330	78,830 236,490	4,546 13,638	1,760 5,280	_		87,246 $261,738$
Do fresh Llis.	=	5,750	6,968,904	1,547,700	31,350	_	-	8,553,704
Do. smoked (Fin- \int Lbs.	_		209,066 3,073,015	46,431 213,900	911	_		$256,610 \\ 3,291,915$
nan haddies) \ Value \\$	-	- 275	184,361 126,322	14,094 47,630	9,837	-	-	198,455 184,064
Hake, aried Value \$	=	825	316,111	119.075	24,593	_	=	460,604
Do. sounds Lhz. Value \$	1 =	_	67,117 $16,758$	36,390 9,098	20,366 10,183		_	123,873 36,039
Halibut Lbs. Value \$		213,390 20,856	1,332,038 133,203	156,030 15,605	_	17,512,555 875,652		19,214,013 1,045,316
Sardines. fresh or Barrels	=	159	-	286,254	_	- 077,032	=	286,113
salted) Value \$	_	477		429,381 1,899,000	_	_		429,858 4,899,000
Do. preserved Value 8 Salmon, pickled and Lbs.	-	41.600		244,950	-	10,039,800	-	244,950 10,084,400
dry salted \ Value \$	=	3,345			_	541,740		545,085
Do. fresh \ \ \ \ Value \ \ \ \ \ \ \ \ \ \ \ \ \ \ \ \ \ \ \	-	1,011.297 151,889	650,225 $97,532$	1,668,160 252,575	3,250 187	3,621,631 218,631	105,000	7,062,563 736,114
Do smoled Lhs.	-	_	17,126	11,540	-	428,500		157,166
Do. preserved in \(\begin{aligned} Lbs. \\ \end{aligned}	-	_	2,825 4,300	2,056 1,920	125	$\begin{array}{c} 42,850 \\ 27,182,544 \end{array}$	=	47,731 $27.188.889$
cans Value \$ Sturgeon (including Libs.	1	-	645	288	19	3,484,369		3,485,321
Caviare and Value \$	265,065 48,395	56,520 3,391	_	5,300 705	_	180,000 9,000	109,300 22,450	616,185 83,911
Lobster, preserved in (Lbs.	-	696,476	1,399,610	2,716,968	3,098,444	_	-	10,911,498
cans (Value § Do. fresh, in shell Value §	=	208,942 205	1,319,882 87,321	815,090 10,317	929,533 530	_	=	3,273,117 98,373
t The	6,333,602	1,025 110,440	834,612 169,950	87,485 191,050	3,710 24,450	164,300	217,454	926,832 7,211,246
Value \$	577,415	11,044	16,995	19,105	2,415	16,430	22,889	666,323
Alewives Barrels		_	9,172 36,688	18,106 82,041	362 1,148	_		27,940 120,180
Smelts \ \ \ \ \ \ \ \ \ \ \ \ \ \ \	1 =	218,820	659,185 36,047	5,422,500 380,640	817,500 32,700	383,900 19,195	_	7,501,905 179,528
Shad Sharrels	·	184	598	3,569		40	-	4,391
Squid Value S	· [—	1,845	5,980 21,747	41,458 1,120	85	_100	_	19,683 22,952
(latar s	4,826,643	35,270	86,981	4,480 3,850	340	_	5,492,971	91,801 10,358,734
Whitensh Value S		3,527	_	577 42,700	=		370,358 3,171,650	819,626 6,298,011
Pickerei Value S	300,589	77,770	=	2,989	=	=	190,721	502,076
Pike Lbs. Value §	2,079,601 166,368	74,050 3,702	=	_	_	_	3,386,075 115,117	5,539,726 285,187
Pollock, dried \ Cwts.	<u> </u>		82,636 261,602	30,565 76,412	=	_		113,201 338,011
Ovetore (Barrel	· —	-	1,515	19,080	11,172	2,960 19.758	-	35,027 205,160
Fish used as Bait (Barrel	*] —	58,991	9,090 96,922	114,480 121,655	68,832 53,114	12,758		330,682
Foutilines (latine)	l l	88,486	145,383			- 0.050	-	496,023
and Fish Guano Value & Seal Skins (Fur and No.	· -	40,864 33,540	62,162	132,771	2,107	2,352 10,174		289,756 43,946
Hair) Value 5		41,924	173	100		112,003	-	154,200
Fish Oil Gallon		337,016 101,104	249,673 71,901	57,300 17,190	7,820 2,346	142,480 56,646	_	794,289 252,187
Other Fish and Products Value	L.	13,113	87,166		180	(a) 550,590	124,857	995,121
TOTAL VALUE OF Dollar PRODUCE &	2,100,078 431,683	1,881,817 386,818	8,009,838 1,646,467	4,754.298 977,272	1,378,624 283,384	6,465,038 1,328,924	861,392 177,064	25,451,085 5,231,612

Note.—The Canadian out. contains 100 lbs. Conversions into £ sterling have been made at the rate of 4s. $1\frac{1}{2}d$. per dollar.

(a) Including 'Whale Products,' valued at \$357,500

16189

No. 49.—ACREAGE under the PRINCIPAL CROPS and PRODUCE of those Crops in the SEVERAL PROVINCES of the DOMINION, according to the CENSUS taken in each of the Years 1891 and 1901.

[Extracted from the Census Returns for the Dominion of Canada.]

				Agrici	ILTURE.			
Crops.	18	891.	19	01.	18	91.	19	001.
	Acreage.	Produce.	Acreage.	Produce.	Acreage.	Produce.	Acreage.	Produce.
		027	RIO.			QUEB	EC.	
Wheat: Spring Fall	1,430,532	Bushels, 6,773,546 14,541,036	372,477 1,115,156	Bushels. 6,539,901 21,879,006	} 174,570	$\begin{cases} Bushels, \\ 1,620,798 \\ 15,523 \end{cases}$	139,344 482	Bushels, 1,961,576 6,627
Total Wheat	1.430,532	21,314,582	1,487,633	28,418,907	174,570	1,636,321	139,826	1,968,203
Barley Oats Rye Indian Corn, in ear Buckwheat Peas Beans Mixed Grains	681,073 2,053,105 87,265 174,709 745,614	13,419,354 47,160,246 1,061,345 9,835,737 1,470,511 12,760,331 664,541	586,010 2,707,357 151,916 331,641 73,038 586,857 42,086 117,020	16,087,862 88,138,974 2,032,385 24,463,694 1,056,998 11,351,646 767,255 3,365,554	96,625 1,178,096 25,939 17,586 — 155,004	1,567,391 17,659,563 223,961 825,182 2,100,701 1,900,710 82,202	104,135 1,350,031 19,546 28,506 102,673 77,982 2,886 143,729	2,535,597 33,536,677 211,287 1,384,331 1,849,596 908,656 61,376 3,523,507
Hay	2,528,891	Tons. 3,465,633	2,606,316	Tons. 2,852,465	2,256,334	Tons. 2,243,435	2,548,450	Tons. 2,581,823
Forage crops: Summer Feeding Winter ,	=	_	49,221 117,329	939,311	=	_	11,854 27,886	200,827
Potatoes Other Field Roots Flax	179,663 111,289	Bushels, 17,635,151 41,200,779 71,339	176,170 169,387 6,388	Bushels, 20,042,258 63,368,463 67,276	125,606 12,366	Bushels, 15,680,065 2,640,359 29,151	127,205 9,029 1,881	Bushels. 17,135,739 3,526,187 19,309
Tobacco Hops	Ξ	<i>Lhs.</i> 314,086 837,647	3,144 965	Lbs. 3,503,739 603,075	=	Lbs. 3,958,737 180,297	8,661 116	Lbs. 7,655,975 62,930
Grass seed Clover ,	<u>-</u>	Bushels. } 236,819 {	_	Bushels, 80,339 133,744		$\left.\begin{array}{c} Bushcls.\\ 86,197 \end{array}\right\}$	=	Bushels. 55,622 2,402
	E antique a Temper	New Bru	NSWICK.	<u> </u>		Nova S	COTIA.	
Wheat: Spring Fall	} 17,306 {	Bushels. 206,610 3,199	26,654 336	Bushels. 376,726 4,973	} 14,157 {	Bushels. 158,306 7,500	16,174 160	Bushels. 246,325 2,151
Total Wheat	17,306	209,809	26,990	381,699	14,157	165,806	16,334	248,476
Barley Onts Page I-dian Corn, in ear Buok wheat Peas Beans Mixed Grains	6,141 157.176 — — — — —	100,917 3,025,329 6,321 21,021 1,136,528 24,352 20,137	4,581 186,932 188 259 73,521 1,707 709 1,280	99,050 4,816,173 2,809 12,509 1,390,885 16,808 13,573 27,706	11,992 94,117 ———————————————————————————————————	227,530 1,559,842 23,500 16,890 184,421 19,536 24,950	7,710 91,087 1,018 177 9,371 156 824 2,900	181,085 2,347,598 15,702 9,358 196,498 3,067 16,034 90,869
Hay	470,834	Tons. 476,069	549,538	Tons. 512,584	539,057	Tons. 632,391	554,371	Tons. 658,330
Forage crops : Summer Feeding Winter "	=	_	665 3,473	7,687	=	_	590 1,592	
Potatoes Other Field Roots Flax	42,703 5,075	Bushels, 4,827,830 974,363 459	40,880 7,119 57	Bushels, 4,649,059 2,070,486 283	44,154 6,843 —	Bushels, 5,113,612 1,349,076 410	37,459 6,557	Bushels, 4,394,413 2,074,806 58
Tobacco Hops	=	Lbs. 702 27,791	2 116	Lbs, 587 31,775		Lhs. 228 18,192	=	Lbs, 560 4,571
Grass seed Clover ,,	=	Bushels. 4,947 {	=	Bushels. 2,376 720	=	$Bushels. \ \ \left. egin{array}{c} Bushels. \ 2,117 \end{array} ight. ight.$	=	Bushels, 548 7

No. 49.—ACREAGE under the PRINCIPAL CROPS and PRODUCE of those Crops in the SEVERAL PROVINCES of the DOMINION, according to the CENSUS taken in each of the Years 1891 and 1901—continued.

				Agricu	LTURE.			
Crops.	18	91.	190	01.	189	91.	19	01.
	Acreage.	Produce.	Acreage.	Produce.	Acreage.	Produce.	Acreage.	Produce.
]	PRINCE EDWA	ARD ISLAND			British Co	DLUMBIA.	
Wheat: Spring Fall	43,493 1,210	Bushels. 596,761 16,603	42,318	Bashels. 738,679	} 15,156 {	Bushels. 318,453 69,847	12,064 3,903	Bushels, 276,678 91,741
Total Wheat	44,703	613,364	42,318	738,679	15,156	388,300	15,967	368,419
Barley Oats Rye Indian Corn, in ear Buckwheat Peas Beans Mixed Grains Hay	7,591 153,924 ————————————————————————————————————	147,880 2,922,552 221 2,651 84,460 4,735 2,445 ———————————————————————————————————	4,563 164,472 5 37 2,993 148 33 6,788	105,625 4,561,097 65 834 49,689 2,245 496 227,146 Tons 168,326	2,228 24,148 — — — — — — — — — — — — 64,611	79,024 943,088 6,141 3,938 276 85,774 4,888 7ons. 102,146	2,232 34,366 730 51 57 2,948 56 571	73,790 1,441,566 17,328 1,849 1,899 60,074 1,780 13,669 <i>Tons.</i> 170,187
Forage crops: Summer Feeding Winter ,,	_	_ Bushels,	1,309 718	3,737 Bushels,	=	Bushels,	543 665	3,306 Bushels,
Potatoes Other Field Roots Flax	43,521 4,411 —	7,071,308 2,005,453 746	33,405 8,905 28	4,986,633 3,932,591 281	4,213 1,443 —	685,802 516,242 364	8,184 1,979	956,126 935,988 4
Tobacco Hops	=	Lbs. 795 5,637 Bushels.	17 2	Lbs. 30,994 1,125 Bushels.	=	Lbs. 313 55,288 Bushels.	61 262	Lbs. 61,830 299,717 Bushels.
Grass seed Clover ,,	_	12,417	_	8,362 1,419	_	1,658	<u> </u>	462 150
	-	Mani	OBA.		No.	RTH-WEST T	'ERRITORIE	s.
Wheat: Spring Fall	896,622 {	Bushels, 16,089,259 2,961	1,965,080 120	Bushels, 18,350,977 2,036	113,811 {	Bushels, 1,788,083 4,326	529,447 827	Bushels. 9,085,503 18.469
Total Wheat	896,622	16,092,220	1,965,200	18,353,013	113,811	1,792,403	530,274	9,103,972
Barley	56,505 256,211 ———————————————————————————————————	1,452,433 8,370,212 12,952 3,429 178 10,872 434 ——————————————————————————————————	139,672 573,858 937 62 56 406 38 769	2,666,803 10,592,660 7,085 1,944 1,294 4,950 710 13,323 <i>Tons</i> . 477,759	8,467 61,637 — — — — — —	215,460 1,628,314 1,529 1,535 300 5,701 119 —————————————————————————————————	22,897 259,552 2,339 25 19 115 2 484	473,554 6,061,622 30,132 1,400 300 1,497 52 5,847 Tons. 831,157
Forage crops: Summer Feeding Winter ,		_	1,063 42,604	53,191	_	_	1,713 15,095	87,676
Potatoes Other Field Roots Flax	9,791 2,102	Bushels, 1,757,231 547,559 31,588 Lbs,	16,012 978 14,104	Bushels. 1,920,794 282,243 81,898 Lbs.	3,891 1,877 —	Bushels, 538,126 429,577 1,462 Lbs.	9,925 1,205 327	Bushels, 1,277,793 234,378 3,113 Lbs.
Tobacco Hops	_	1,807 1,022 Bushels.	10 7	6,365 650 Bushels,		1,238 356 Bushels,	- 11	6,682 73 Bushels.
Grass seed Clover seed		849 {		282 15	=	295 }	=	1,785 38

Mote.—Similar detailed particulars for all Provinces for later years cannot be stated, but such information as is available for the year 1905 is given in the next Table.

No. 50.—Acreage under the Principal Crops and Produce of those Crops in the various Provinces of the Dominion during the Year 1908 (so far as can be stated).

[Extracted from the Reports of the Provincial Government Departments of Agriculture, from Part 5 (Grain Statistics, of the Report of the Canadian Department of Trade and Commerce, 1908-9, and from other official sources.]

PRINCIPAL	Ontario.	New B	RUNSWICK.	MANI	това.	Alberta		Saskat	CHEWAN.
Crops.	Acreage. Produce	Acreage	. Produce.	Acreage.	Produce.	Acreage. Pro	duce.	Acreage.	Produce.
Wheat: Spring Fall	Bushels, 142,124 2,197,71 679,642 16,450,47		Buthels, 292,191	2,850,640	Bushels. 19,252,540	(212,677 4,00	shels. 1,503 3,422	3,703,563	Bushels, 50,654,629
Total Wheat	821,766 18,628,19	17,579	292,491	2,850,640	49,252,510	317,633 7,09	91,925	3,703,563	50,651,629
Barley Oats Ryc Flax Indian Corn :	734.029 20.888,56 2,774,259 96,626.41 87,908 1,453,61 Cannot be stated.	191,865	5,396,273 (658,411 1,216,632 17,611 50,187	18,135,757 41,686,044 334,609 502,206	131,145 15,9 1,250	49,161 22,974 22,625 73,762	229,574 1,772,976 Not stated 264,728	3.965,721 18,379,838 55,008 2,589,352
For Husking For Silo and Fodder Buckwheat Peas Beans Potatoes	299,690 23,601,12: Tons. 233,753 2,729,26: Bushels. 140,605 3,323,66: 396,642 7,401,33: 46,477 783,75* 166,974 18,517,61:	58,441 Cannot 46,700	1,372,072 be stated. { -7,836,374	6,903 (29,963		Cannot be state		e stated.	147,033 : 1,826,000
Turnips Mangel-Wurzels Carrots Sugar-beets	120,920 41,210,189 67,937 29,870,960 4,080 1,120,149 17,153 7,004,749 Tons,	Cannot	3,035,757 be stated. {		(a)3,419,690		70,000 Cannot	1.613 t be stated.	477,000
Hay and Clover	3,253,141 4,635,287	μ		Cannot b	e statea.	J 	***	1)
	QUEBEC.		Nova 8	Всотіл.	PRINCE E	OWARD ISLAND.	Bı	RITISH COL	UMBIA.
	Acreage, Pro	duce.	Acreage.	Produce.	Acreage.	Produce.	Acı	renge.	Produce.
Wheat Barley Oats Rye Indian Corn Buckwheat Peas Potatoes Turnips and } Mangolds }	105,500 1,4 109,600 2,1 1,542,500 35,4 32,600 1,1	shels. 4,000 0,000 8,000 5,000 6,000 1,000 5,000 0,000	20,600 9,600 133,900 Not st 100 — 43,800 18,700	Bushels. 412,000 248,000 4,050,000 tated. 4,000 558,000 28,500 7,884,000 7,144,000	27,600 5,900 150,100 Not 33,300 8,300	Bushels 425,000 223,100 6,124,000 stated. 129,000 14,000 7,326,400 8,710,000		not be	Bushels, 464,100 93,000 816,500 22,700 Cannot be stated.

⁽a) Field roots of all kinds (except potatoes).

No. 51.—NUMBER of HORSES, HORNED CATTLE, SHEEP, and PIGS in the SEVERAL PROVINCES of the DOMINION according to the CENSUS taken in each of the Years 1891 and 1901.

[Extracted from the Census Returns for the Dominion of Canada.]

	Но	RSES.	Horned	CATTLE.	Su	EEP.	P	igs,
Provinces.	1891.	1901.	1891.	1901.	1891.	1901.	1891.	1901.
Ontario	341,290 65,017 59,778 37,392 11,521 86,785	No. 721,138 320,678 62,508 61,789 33,731 37,325 163,867 176,462	No. 1,940,673 969,312 321,772 201,692 91,695 126,919 230,696 231,827	No. 2,487,806 1,365,869 316,174 227,196 112,779 125,002 349,886 591,739	No. 1,021,769 730,286 331,492 182,941 147,372 49,163 35,838 64,920	No. 1,046,456 654,508 285,244 182,524 125,546 83,350 29,464 153,152	No. 1,121,396 369,608 48,048 50,945 42,629 30,764 54,177 16,283	No. 1,562,696 404,166 45,406 51,766 48,000 41,416 126,456 78,926
Total	1,470,572	1,577,498	4,120,586	5,576,461	2,563,781	2,510,239	1,783,850	2,853,88

Note.—For later live stock particulars for certain Provinces, see the next Table.

No. 52.—Number of Horses, Horned Cattle, Sheep, and Pigs in the undermentioned Provinces in each of the years 1906, 1907 and 1908 (so far as can be stated).

[Extracted from the Reports of the Provincial Government Departments of Agriculture and other official sources.]

Provinces.	YEARS.	Horses.	HORNED CATTLE.	SHEEP.	Pigs.
		Vσ.	Λο,	No.	No.
	1906	688,117	2,963,618	1,304,809	1,819,778
Ontario	{ 1907	725,666	2,926,236	1,106,083	2,049,666
	(1908	726,471	2,824,859	1,143,898	1,818,763
Quebec	f 1907	$351,\!176$	1,541,828	626,033	729,453
Quebec	··· (1908 '	361,711	1.553,589	600,992	751,336
Nova Scotia	1907	63,118	312,223	381,940	74,811
Nova Scotta	[1908	67,857	338,570	373,392	74,063
	{ 1906 ,	62,789	228,596	187,521	52,325
New Brunswick	{ 1907 }	65,784	259,643	250,546	97,091
	1908	67,100	250,500	230,502	98,062
Prince Edward Island	1907	31,127	114,288	110,986	55,213
Frince Edward Island	··· / 1908	31,809	113,145	113,206	19,692
	(1906 .	161,441	363,202	16,606	120,838
Manitoba	{ 1907	173,212	463,862	11,412	118,243
	1908	169,905	109,785	16,925	120,364
	(1906 (a)	226,534	950,632	154,266	114,623
Alberta	1907	246,922	1,014,683	161,979	115,769
	1908	286,610	1,028,971	195,696	107,264
	(1906 (a)	240,566	172,854	121,290	123,916
Saskatchewan	{ 1907	259,811	197,623	116,438	141,261
	1908	313,863	745,037	111,370	426,579

Note.-Live stock particulars for British Columbia are not available.

(a) Census figures.

No. 53.—Number of Distilleries, Breweries and Tobacco Factories, and Quantities of Various Articles subject to Excise Duties Produced and taken for Consumption, in the Nine Months ended 31st March 1907, and in each of the Years ended 31st March, 1908 and 1909.

[Extracted from the Annual Inland Revenue Returns for the Dominion of Canada.]

						Nine Months ended	1904.	1909.
						31st March 1907.	Years ended	31st March.
	Distille	entre						
Distilleries					No.	. 11	11	14
Materials used for Disti	llation :		•••	•••				
Malt					Lh_{ω} .	6.387,346	7,679,776	7,571,036
Barley					,,	13,104	— ′	
Indian Corn			•••	•••	"	52,756,515	72,997,200	59,813,480
Rye			•••	•••	"	10,069,840	14,921,209	12,175,973
Wheat			•••	•••	**	3,249,605	3,117,070	2,279,562
Oats				•••	"	388,570	595,093	493,420
Starch				•••	•,	_	126	_
Molasses			•••	•••	"	17,829,822	17,212,802	4,716,625
Spirits, Distilled			Imp.	Proof	Galls.	5,061,390	6,849,763	5,176,048
" taken for Consu	mption .		′	,,	**	3,195,239	4,252,327	3,756,352
	Brewei	nes.						
Broweries					No.	126	130	131
Total Malt Manufactur				•••	Lbs.	79,682,511	99,577,820	95,399,020
" " taken for C Materials used for Bre	onsumpti		•••	•••	11	69,176,871	98,579,733	92,631,306
Malt						63,317,065	92,144,097	86,814,344
Other Commodities			•••		"	26,906	60.112	154,507
Malt Liquor Brewed					Gälls.	26,505,831	38,800,380	37,317,964
Това	cco &c. I	FACTORII	2S.					
Tobacco Factories					No.	61	67	78
Tobacco, Manufactured			•••		Lbs.	11,451,091	15,916,107	16,706,524
Cigarettes ,,			•••		No.	266,903,760	381,191,951	356,189,380
Cigars ,,			•••	•••	"	151,462,182	207,291,596	186,419,145
Snuff "		•••		•••	$L\ddot{b}s$.	129,211	169,385	203,196
Tobacco, Snuff, and Cig						23,501,001	32,088,445	31,818,806
Cigars taken for Consu					No.	154,253,260	200,133,255	192,105,371

No. 54.—QUANTITIES of SPIRITS, BEER, WINE, and TOBACCO subject to EXCISE and CUSTOMS DUTIES taken for CONSUMPTION per Head of Population in each of the Years 1907, 1908, and 1909.

[Extracted from the Annual Inland Revenue Returns for the Dominion of Canada.]

YEARS.	Spirits.	Beer.	Wine.	Товассо.
1907 (a) 1908 1909	Galla. 0.95 0.89 0.81	Galls. 5:59 5:81 5:35	Galls. 0.09 0.10 0.09	Lbs., 2:95 2:90 2:91

(a) In consequence of the end of the fiscal year being changed from June to March, the returns for 1907 have been calculated to obtain comparative figures on a 12 months' basis.

No. 55.—CREAMERIES AND CHEESE FACTORIES: QUANTITY of BUTTER and CHEESE made in the under-mentioned Provinces of the Dominion in each of the Calendar Years 1906, 1907, and 1908 (so far as can be stated).

[Extracted from the Annual Agricultural Returns and other official publications for the various Provincial Governments of the Dominion of Canada.]

						CREAM	entes.			a compression of the
	YEARS	3.	and the second	Number of Creameries,	Quantity		PATI	HER F	Амс	OUNT PAID TO PATRONS.
						ONTAR			<u>!</u>	and the second s
1906 1907 1908			•••	215 Not stated	Lbs. 11,289,126 9,895,109	Information 2,355,1	22 2' not available. 70	•	stated	Dollars. 2,175,248
			1	in sample on the		New Bri	UNSWICK.			
1906 1907 1908			:	41 35 23	Lbs. 967,203 937,576 693,538		43 83	1,819 1,742 1,318	}	Not stated.
			-	z — upo nydynościąca tripa poże agranica trip	Manage - No. of the second sec	MANI	TOBA.			
1906 1907 1908				17 19 18	Lbs. 6,251,291 4,816,244 5,786,942	Dollar 1,182,5 1,048,5 1,216,9	02 85	Not	t state	a.
				. - .	'. ⊊	Alber	TA (a.)			
1906 1907 1908	•••			18 21 21	Lbs. 1,050,356 653,208 776,241	Dolla 222,9 151.2 197,4	59 1,7 92 1,2	755 268 370	}	Not stated.
			1	grigged and the same of the sa		CHEESE I	ACTORIES.			- aggarina 64th net net
				NUMBER OF	Quant		Gross Value	Nux	RAGE	AMOUNT
				FACTORIES.	Milk used.	Cheese made.	OF CHEESE.	PATI	F tons,	TO PATRONS
			1		₽ LO	Онтл	ARIO,			
1906 1907 1908			•••	1,237	Lbs. 1,692,591,862 1,661,039,751	Information	Dollars. 18,569,207 not available. 1 13,106,920		3,193 Not	Dollars. 16,601,482
1105	•••			Not server			RUNSWICK	1		
1906 1907 1908				42 33 28	Lhs. 13,491,345 12,645,269 10,422,173	Lbs 1,320,858 1,255,511 1,034,421	Dollars, 156,321 148,902 124,179		,217 ,085 718	Not stated
						Mani	TOBA.			
1906 1907 1908				40 40 87	Not stated. $\Big\{$	Lbs. 1,501,729 1,408,310 1,488,675	Dollars, 195,245 168,997 183,294	}	Not	stated.

Note.—There are also some Creameries and Cheese Factories in the other Provinces of the Dominion, (particularly in Quebeo), but complete details are not available.

For particulars respecting Butter and Cheese Factories in all Provinces, in 1900 and 1905, see the next Table.

(a) Particulars for the summer seasons at the Provincial Government Creameries in Alberta.

No. 56.—Statistics respecting the PRINCIPAL INDUSTRIAL ESTABLISHMENTS (employing Five Persons and over) in the DOMINION OF CANADA in each of the Years 1900 and 1905.

[Extracted from Bulletin 2 of the Canadian Census and Statistics Office—compiled from data of the Census taken in each of the years 1901 and 1906.]

		isus iuke	*********		STRIAL EST			-		
			1900,	· ·	T			1905.		
Principal Industrial Establishments.	Number of Estab- lish- ments.	Amount of Capital (Land, Buildings, Plant, and Working Capital).	Number of Persons Em- ployed.	Salaries and Wages Paid.	Value of Products.	Number of Estab- lish- ments.	Amount of Capital (Land, Buildings, Plant and Working Capital).	Number of Persons Em- ployed.	Salaries and Wages Paid,	Value of Products,
		Dollars.		Dollars.	Dollars.		Dollars.		Dollare.	Dollars.
Acrated and Mineral	58	905,741	693	287,046	806,532	64	1,809,406	808	134,108	1,949,951
Waters. Agricultural Implements	111	18,207,342	6,834	3,057,930	9,597,389	70	28,394,970	7,481	3,785,390	12,780,795
Asbestos	-	-	-	_]	-	11	8,613,683	1,665	621,451	1,513,819
Axes and Tools	21	1,169,607	1,053	448,275	1,038,705	32	3,664,692	2,120	1,075,079	2,749,151
Blacksmithing	11	81,750	75	12,152	77,954	17	177.125	116	68,159	232,755
Boats and Canoes	18	141,545	191	75,170	143,832	22	270,296	256	119,665	213,936
Boilers and Engines	59	5,552,862	1,028	1,845,574	4,626,214	36	4,643,158	2,191	1,357,385	3,461,499
Boots and Shoes and Supplies therefor.	186	11,361,959	14,087	4,734,579	18,743,343	138	12,459,676	13,344	4,824,026	20,760,604
Supplies therefor. Boxes and Bags of Paper or Wood.	126	2,466,012	3,875	1,089,930	3,460,867	93	2,777,729	3,178	1,076,388	3,721,438
Brass Castings	23	1,145,403	901	401,466	1,099,557	22	1,012,166	622	317,944	1,099,119
Bread, Biscuits and Con- fectionery.	258	6,996,204	6,831	2,522,089	11,637.808	268	9,663,658	7,816	3,026.897	16,180,574
Bricks, Tiles, and Pottery	573	4,210,244	6,705	1,327,533	3,209,917	405	7,110,685	6,510	2,041,495	4,774,305
Bridges, Iron and Steel	6	1,755,379	874	391,696	1,693,000	9	3,311,754	1,370	819,816	3,709,092
Butter and Cheese (a)	3,576	6,161,085	6,886	1,464,110	29,462,402	2,958	9,701.839	5,961	1,714,182	32,402,265 910,340
Carpets	10	711,951	524	173,423	633,192	5	1,351,355	760	274,183 11,758,214	30,265,338
Carriages and Wagons (b)	409	14,941,702	15,411	6,781,547	19,429,999	283	29,915,965 8,916,689	23,217	703,079	2,271,002
Cement, Portland	7	891,959	558	221,514	765,876	15	!	1,414 26,336	9,620,030	31,271,396
Clothing	1,153	12,807,512	26,821	8,124,100	21,311,937	964	16,993,576	471	268,792	2,160,283
Coffee and Spices	29	1,011,272	551	263,618	1,957,536	28 3	1,574,462	316	208,233	1,278,659
Coke					207 700	76	1,771,666	1,572	573,224	1,789,323
Cooperage	64	559,595	929	337,514	867,796	10	2,324,173	993	311,401	2,756,147
Cordage, Rope, and Twine	11 20	2,335,216	970	283,513	2,212,663 12,033,052	20	21,938,823	10,450	3,416,912	14,223,410
Cottons	19	18,208,699	12,029	3,517,781 297,855	1,380,905	25	2,699,818	887	439,041	2,776,361
Drugs	25	1,600,608 5,267,397	2,021	950,551	3,032,252	28	11,367,410	4,788	2,189,411	8,960,406
Electrical Apparatus Electric Light and Power	58	11,891,025	1,082	591,089	2,008,017	157	80,393,415	2,135	1,471,061	7,587,890
Fish, Preserved	1,097	7,992,893	17,059	1,700,100	8,025,630	452	7,822,138	18,411	2,872,781	7,871,144
Flouring and Grist Mill	400	11,680,558	4,251	1,085,091	31,835,873	832	31,414,510	5,619	3,078,167	58,703,269
Products.	315	16,274,045	12,947	5,584,767	15,202,445	376	29,896,107	17,672	0,037,570	23,618,751
Foundry and Machine- shop Products. Fruits and Vegetables,	50	371,321	1,695	129,738	395,510	37	425,000	905	126,088	811,709
Evaporated. Fruit and Vegetable	58	2,001,915	4,867	504,664	2,831.742	58	3,476,216	3,785	058,834	3,598,400
Canning. Furniture and Upholstery	169	7,399,540	7,212	2,547,827	0,949,384	157	11,236,615	8,073	3,231,321	8,031,534
Gas, Lighting and Heating	27	7,692,101	061	503,867	2,327,466	31	10,142,085	951	620,218	2,169,353
Gla44	20	1,562,762	1,519	591,617	1,081,001	16	975,808	1,561	608,208	1,621,709
Gloves and Mittens	22	778,003	1,060	285,280	1,024,245	31	1,550,880	1,617	538,103	2,115,337
Harness and Saddlery	95	2,512,301	2,500	980,772	3,427,255	65	3,520,193	2,020	971,950	4,329,632
Hats, Caps, and Furs	115	4,136,236	3,694	1,302,302	5,876,467	129	c,789,737	4,557	1,746,859	0,044,146
Hosiery and Knitted Goods	62	3,723,197	3,806	1,059,912	3,857,519	58	6,669,375	4,701	1,568,280	
Iron and Steel Products	29	9,829,560	1,316	1,024,732	0.012,157	42	9,104,988	5,674	2,565,161	1
Jowelry and Repairs	35	613,053	701	383,011	990,313	- 14	1,593,979	1,715	787,558	2,321,835
Leather and Manufactures thereof.	146	7,316,034	4,065	1.651,360	12,141,200	111	11,123,091	3,773	1,796,936	15,172,824
Lime	103	184,812	717	218,727	523,862	50	1,820,387	080	537,824	1,139,416
Liquors, Distilled	9	7,874,724	586	364,062	1,620,418	9	10,200,004	851	489,152	2,313,683
"Malt	96	10,925,079	2,473	1,354,902	6,201,250	89	12,688,948	2,655	1,495,669	8,444,177
" Vinous	14	531,055	158	57,715	289,350	7	684,204		43,492	253,020
Log Products	2,075	55,605,666	55,802	13,755,334	50,805,081	1,321	07,605,078	53,270	20,715,233	67,112,280
Lumber Products	467	9,143,276	8,365	3,420,357	10,751,959	482	10,381,010	12,001	6,100,071	20,528,607
Monuments and Tomb- stones,	65	935,997	986	434,896	935,678	78	1,377,667	980	535,884	1,305,245
stones. Musical Instruments and Materials.	46	4,290,847	2,840	1,271,686	3,380,727	39	5,004,449	3,149	1,556,246	4,103,656
(a) For details as to the		 	ion and ab	l anna fiator	l los in cartai	! n Provinc	i es of the Di	i aminian, se	t the preces	l ding Table.

⁽a) For details as to the production of creamories and cheese factories in certain Provinces of the Dominion, see the preceding Table, (b) Including repairs and materials.

No. 56.—Statistics respecting the Principal Industrial Establishments (employing Five Persons and over) in the Dominion of Canada in each of the Years 1900 and 1905—continued.

				Indus	TRIAL ESTA	вгігники	TS-cont.	,		
	-	-	1900.					1905.	· • •	
Principal Industrial Establishments,	Number of Estab- lish- ments.	Amount of Capital (Land, Buildings, Plant, and Working Capital).	Number of Persons Em- ployed,	Salaries and Wages Paid,	Value of Products.	Number of Estab- lish- ments.	Amount of Capital (Land, Buildings, Plant, and Working Capital).	Number of Persons Em- ployed.	Salarles and Wages Paid.	Value of Products,
		Dollars.		Dollars.	Dollars.		Dollars.	,	Dollars.	Dollars.
Oils	14	2,431,271	669	331,241	3,519,493	: 21	3,891,255	69.5	495,252	4,480,849
Paints and Varnishes	18	2,217,059	638	332,521	2,786,593	25	3,054,202	863	442,396	3,717,181
Paper	28	7,507,819	2,935	1,191,038	4,380,776	31	21,260,157	4,974	2,208,526	9,419,842
Plumbing and Tinsmithing	258	5,056,458	5,225	2,061,810	7,375,541	293	10,167,233	7,701	3,759,924	13,663,667
and Supplies therefor. Printing, Bookbinding, and	503	16,556,853	12,317	5,806,754	13,067,597	514	22,157,764	14,869	8,270,108	19,023,553
Publishing. Roofing and Roofing	11	257,050	154	81,146	569,640	. 21	671,935	519	304,007	1,302,434
Materials. Rubber and Elastic Goods	13	1,523,971	753	328.772	1,574,422	16	1,494,300	1,170	615,798	3,047,028
Seed Cleaning and Pre-	17	502,900	585	128,243	1,473,087	15	656,600	420	133,275	1,998,846
paring. Ships and Ship Repairs	39	3,156,369	2,528	835,517	1,899,836	. 29	3,139,403	1,672	768,272	1,648,317
Slaughtering and Meat	57	5,395,162	2,416	1,020,164	22,217,984	59	7,634,611	3,118	1,620,469	28,974,846
Packing. Smelting	12	10,483,112	2,113	1,331,553	7,082,384	18	87,476,829	9,845	6,646,900	28,418,328
Soap	23	2,321,207	629	317,966	2,143,945	. 20	2,584,699	658	315,785	2,956,309
Stone, Cut	4	41,505	71	30,675	72,700	40	1,391,835	1,730	787,251	1,244,961
Sugar, Refined	4	10,104,585	1.264	747,280	12,595,000	. 8	13,412,517	1,858	1,109,456	18,268,260
Textiles, Dyeing and	3	1,388,500	565	237,092	2,051,992	3	945,000	544	220,548	2,264,027
Printing. Tobacco of all kinds	:160	7.247.540	6.982	2,604,736	11,802,112	133	10,575,402	7,565	2,815,277	15,189,720
Wall Paper	4	1,059,500	389	200,667	874,049	4	1,419,451	403	238,677	1,023,000
Wire and Wire Fencing	29	1,825,068	837	343,539	2,030,465	34	4,839,805	1,576	· 743,564	5,186,208
Wood Pulp, Chemical and	25	11,558,560	3,301	1,179,807	4,246,781	22	11,164,768	2,456	1,023,720	3,793,131
Mechanical. Woollen Goods	157	10,486,198	6,795	2,066,320	7,359,511	, 103	6,808,233	4,587	1,494,679	5,717,735
Totals for Establishments with 5 Employees and				in-						
over: Ontario	6,543	214,972,275	161,757	56,548,286	241,533,486	6,163	390,875,465	184,526	80,729,889	361,372,741
Manitoba	324	7,539,691	5,219	2,419,549	12,927,439	280	27,070,665	10,113	5,800,707	27,857,396
Quebec	4,845	142,403,407	110,329	36,550,655	158,287,994	4,115	251,730,182	116,748	46,514,619	216,478,496
New Brunswick	919	20,741,170	22,158	5,748,990	20,972,470	531	26,461,681	19,170	6,497,161	21,833,564
Nova Scotia	1,188	34,586,416	23,284	5,613,571	23,592,513	720	74,599,538	23,754	9,139,371	31,967,449
British Columbia	392	22,901,892	11,454	5,456,538	19,447,778	363	52,403,379	23,480	11,253,263	37,796,740
Prince Edward Island	334	2,081,766	3,804	445,998	2,328,708	223	1,553,916	2,770	409,915	1,696,459
Alberta	.					(97	5,400,371	1,983	1,129,272	4,979,933
Saskatchewan	105	1,689,870	1,168	465,763	1,964,987	55	3,820,975	1,376	681,381	2,443,801
THE DOMINION	14,650	446.916.487	339,173	113,249,350	481,053,375	12,547	833,916,155	383,920	162,155,578	.706,446,578
,						١,	1 :	1 ;		

Note.—The above figures relate to Industrial Establishments having five employees or over. The following particulars are given in summarised form for purposes of comparison:—

		Number	Valu	ie of	Number	of Persons E	mployed.	Salaries	Value
Industrial Establishments.	Year.	Establish- ments.	Land, Buildings, and Plant.	Working Capital.	Males.	Females.	Total.	and Wages Paid.	of Products.
All Kinds(a)	1905	15,796	Dollars. 467,274,905	Dollars. 379,310,118	319,578	72,952	392,530	Dollars. 165,100,011	Dollars. 718,352,603
Establishments with 5 Em-)		000 070 070	997 597 040	262,943	76,230	339,173	113,249,350	481,053,375
ployees or over (as de- tailed in Table No. 56	1900	14,650 12,547	209,378,638 459,774,612	237,537,840 374,141,543	312,547	71,373	383,920	162,155,578	706,446,578
above).	<u> </u>		<u> </u>					<u> </u>	

(a) The particulars relate to all Industrial Establishments in 1905, irrespective of the number of piersons employed—similar particulars for 1900 not being available.



No. 57.—QUANTITIES and VALUE of VARIOUS METALS and MINERALS, &c., PRODUCED in the DOMINION of CANADA in each of the Years ended 31st December, 1906, 1907, and 1908.

[Extracted from the Annual Reports of the Mines Branch of the Canadian Department of Mines.]

		MINERAL S	TATISTICS.		
19	06.	190	07.	190	8.
QUANTITIES.	VALUE.	QUANTITIES.	VALUE.	QUANTITIES.	VALUE.
60,761 9,035 9,762,601 55,609,888	Dollars. 23,715 2,036,428 91,859 19,732,019 10,720,474 204 973	28,296 62,130 7,196 10,511,426 56,979,205	Dollars. 20,275 2,484,767 72,901 24,381,842 11,398,120	24,225 65,548 7,225 10,886,311 63,702,873	Dollars, 17.974 2,555,361 82,008 25,194.573 8,413,876 190,398
556,464 442,132 3,195 23,695	11,502,120 473,960 9,823 159,511	405,517	8,382,780 646,914	476.112 340,964	9,842,105 575,701
104,660 493,751	1,724,400 6,230,736	107,599 544,363	1,982,307 7,142,919	99,420 531,415	1,664,302 6,446,892
598,411	7,955,136	651,962	9,125,226	630,835	8,111,194
54,608,217 574 21,490,955 569,753 76,762 8,473,379	3,089,187 303,913 8,948,834 761,760 329,130 5,659,455 23,800	47,738,703 774 21,189,793 788,872 72,697 12,779,799	2,542,086 312,599 9,535,407 1,057,088 342,815 8,348,659 49,100	43,195,733 436 19,143,111 527,987 79,975 22,106,233	1,814,221 139,871 8,231,538 747,102 378,798 11,686,239 3,215
	QUANTITIES. 21,424 60,761 9,035 9,762,601 55,609,858 2,274 556,464 412,132 3,195 23,695 248,831 104,660 493,751 598,411 54,608,217 574 21,490,955 569,753 76,762	21,424 23,715 60,761 2,036,428 9,035 91,859 9,762,601 19,732,019 55,609,888 10,720,474 204,973 556,464 11,502,120 442,132 473,960 3,195 9,823 23,695 159,511 248,831 522,242 104,660 1,724,400 493,751 6,230,736 598,411 7,955,136 54,608,217 303,913 21,490,955 8,948,834 569,753 761,760 76,762 329,130 8,473,379 5,659,455	Page	$ \begin{array}{ c c c c c c c c c c c c c c c c c c c$	Page

Note.—For further details respecting Mineral Production, see the succeeding Tables, Nos. 58 and 59.

No. 58.—QUANTITY and VALUE of COAL, COPPER, GOLD and SILVER PRODUCED in the VARIOUS PROVINCES of the DOMINION in each of the Years ended 31st December, 1906, 1907, and 1908.

[Extracted from the Annual Reports of the Mines Branch of the Canadian Department of Mines.]

		Coal.		(COPPER.			GOLD.			SILVER.	
PROVINCES.	1906.	1907.	1908.	1906,	1907.	1908.	1906.	1907.	1908.	1906.	1907.	1908.
						QUAN	TITIES.					
	Tons (2,000 lbs.).	Tons (2,000 lbs.).	Tons (2,000 lbs.).	Lbs.	Lbs.	Lbs.	Fine Ozs.	Fine Ozs.	Fine Ozs.	Ozs.	Ozs.	Ozs.
Ontario	6,220,505 34,076	6,354,133	6,652,539	10,638,231 1,981,169	14,104,337 1,517,990	15,005,171 1,282,024 23,800	3,202 165 12,224	3,212 13,675	3,212	5,401,766 17,686	9,982,363 16,000 —	19,398,545 13,299
British Columbia North-West Terri-	2,146,262	34,584 2,364,898	60,000 2,333,708	42,990,488	40,832,720	47,274,614	289,910	236,216	286,858	2,990,262	2,745,448	2,631,389
tories: Yukon District Saskatchewan Alberta	} 1,361,758	15,000 151,232 1,591,579	3,847 150,556 1,685,661	=	(a)524,158 —	112,264 —	270,924 39	152,381 - 33	174,150 — 50	63,665 —	35,988 	63,000
Total	9,762,601	10,511,426	10,886,311	55,609,888	56,979,205	63,702,873	556,464	405,517	476,112	8,473,379	12,779,799	22,106,233
						VAL	UR.					
Ontario	Dollars. — — 11,108,044 68,152	Dollars	Dollars. — — 13,364,476 135,000	Dollars, 2,050,838 381,930	Dollars. 2,821,432 303,659	Dollars, 1,981,883 160,330 3,807	Dollars, 66,193 3,412 252,676	Dollars. 66,399 282,686	Dollars. 66,389 244,700	Dollars. 3,607,894 11,813	Dollars. 6,521,178 10,452	Dollars. 10,254,847 7,030
British Columbia North-West Terri-	5,748,915	7,390,306	7,292,838	8,287,706	. 8,168,177	6,244,031	5,579,039	4,883,020	5,929,880	1,997,226	1,793.519	1,391,058
tories: Yukon District Saskatchewan Alberta	2,806,908	60,000 252,437 3,838,286	21,158 253,790 4,127,311	-	(a) 104,852 —	14,825 —	5,600,000 800	3,150,000 675	3,600,000 1,037	42,522 — —	23,510 	33,304 —
Total	19,732,019	24,381,842	25,194,573	10,720,474	11,398,120	8,413,876	11,502,120	8,382,780	0,842,105	5,659,455	8,348,659	11,684,2394

(a) Includes Nova Scotia.

No. 59.—AMOUNT of BOUNTY PAID on PIG IRON, PUDDLED IRON BARS, STEEL INGOTS, MANUFACTURES of STEEL, LEAD, BINDER TWINE, and CRUDE PETROLEUM, during the Nine Months ended 31st March, 1907, and in each of the Years ended 31st March, 1908 and 1909.

[Extracted from the Reports of the Canadian Department of Trade and Commerce.]

			AMOUNT	OF BOUNTY P.	AID ON MA	NUFACTURE OF	,	;
Periods.	Pig Iron.	Puddled Iron Bars.	Steel.	Manufactures of Steel, viz., Wire Rods.	Lead.	Manila Fibre for Binder Twine and Cordage.	Crude Petroleum.	TOTAL.
1907 (Nine Months ended 31st March) 1908 (Year ended 31st March) 1909 (Year ended 31st March)	Dollars. 385,231 863,817 693,423	Dollars. 312	Dollars. 575,259 1,092,201 838,100	Dollars. 338,999 347,135 333,091	Dollars, 1,995 51,001 307,434	<i>Dollars</i> , 19,595 41,988 84,561	Dollars. 266,553 391,217 200,698	Dollars, 1,581,944 2,787,354 2,467,307

Notes.—For rates and amount of Fishing Bounty paid, see Table No. 47, p. 526.

For other rates of bounty payable, see the next Table.

No. 60.—Rates of Bounty payable on various articles by the Dominion and ${}^{\rm P}$ rovincial Governments of Canada.

(Revised and corrected up to the end of 1909.)

	ARTIOLES	ON WHICH	н воик	TY IS	PAID.		·			RATES OF BOUNTY,
Во	UNTIES PAYAB				3over:	NMENT				
		IRON AND	d Steri	۱.,						
Under Act No. 24 of for consumption the Pig iron:		dermentio	ned art	icles v	vhen n	anufa	ctured	in Ca	nada	Per ton of 2,000 lbs. \$ cts.
	iou produced fre calendar years			-						2 10
During one	, year			•••	•••	•••	•••	•••	:::	1 70
"	" "	1910	•••	•••	•••	•••	•••	•••		0 90
	ion produced fr calendar years	1907 and 1				•••	•••			1 10
17	" year	1909 1910	•••	•••	•••	•••	•••	•••	:::	0 70 0 40
,,,,,,,,,,,,,,,,,,,,,,,,,,,,,,,,,,,,,,,						•••	•••	•••		
Puddled iron bar	s manufactured e calendar years			de in C	anada-	_				1 65
. "	,, year	1909	·	•••	•••	•••	•••	•••		1 05
**	" "	1910	•••	•••	•••	•••	•••	•••		0 60
the weight the facturers, for	re rods not over oduced in Cana hereof consists or use or when rods made after	da, from of pig iron used in m	ingredie 1 made i 1aking v	nts of n Can vire in	which da, wh	not l en sol	ess the	in 50° ire m	of anu-	6 0 .
Steel manufactu	red from ingr	edients of	which	not l	ess thr	ın 50°	of the	he we	ight	
thereof consists During the	of pig iron ma calendar years	ie in Cana 1907 and	da 1908	•	•		•••			1 65
,,	" year	1909		•••	•••	•••	•••			1 05
27	27 27	1910	•••	•••	•••	•••	•••	•••	•••	0 60
	ary 1st, 1909, th when manufacti									•
Pig iron manufac				rocess	of elec	tric su	nelting	:	1	9.70
-	calendar years ,, year		1910	•••	•••	•••	•••	•••	:::	$\begin{array}{ccc} 2 & 10 \\ 1 & 70 \end{array}$
"		1912	•••	•••	•••		•••	•••		0 90
Steel manufactur smelted in Can	ed by electric	y from Ca	nadian c			ore, o	r from	pig	ļ	. 1 65
nu garang	calendar years ,, year		1910	•••	•••	•••	•••	•••	- :::	1 05
the electric f	s on pig iron, m urnace enters in uch iron to be	1912 ay be paid to the ma	upon ti nufactu	 ne mol re of s	ten iro	from	irect p	rocess	h in the	0 60
No bounty will b tion from Cana	e paid on steel.i da are manufac		n which	steel	blooms	and bi	illets fo	r expo	orta-	1
		LEA	۱D.			,				· :
and that (2) £14 10s. per excess.]	lead-bearing of (1) the sum to lowhen the stant ton of 2,240 lbs.	e paid as dard pric , such bou	bounty of e of pig unty sho	shall n g lead ill be r	in Lor educed	by the	Englan amou	d, exc nt of	such	75 cts. per 100 lbs. (payable from lst July, 1908, to 30th June, 1918).
Note.—The tote \$2,500,000.	al amount of bo	unty unde	er the A	cts of	1903 at	nd 1909	s is not	to ex	ceed	•
The rate of claimed in an	f bounty is to ay one year is in	expess of	\$500,00	Ú.					,	.*
deemed just,	nor has power on lead contain th cases where o excessive.	ed in ores	mined i	n Can	ıda and	expor	ted for	trest	ment	
Bounty ma products of 1	ay also be grant ead manufactur intervention of	ed in Car	ında dir	ect fr	he Gov om lea	ernor-i d ores	in-Cour mined	icil on in Cai	the nada,	
M	ANILLA FIBRE	gor Bind	ER TWI	INE AN	D Cor	DAGE.				,
twine or corda from 1st Septe Note,—The	1903 (binder tw be equal to the re produced in ge in Canada, to mber, 1902, and bounty is not to are of binder twi	amount p those isla be payable cordage fr o exceed §	paid as c nds, and e only in com Jan et, per	export l used respec uary l	duty in in the et of bis st, 1907	n the F manu uder tw	hilippi facture ine ma	of bi nufact	inder tured	75 cts. per 100 kilos.
			-	T A T						
Under Act No. 52 of On all crude peta produced from	1908 :— coleum having a	CRUDE PE specific g			than '	8235 ni	60 des	zrees l	Fahr,	11 cents per Imperial gallo

No. 60.—Rates of Bounty payable on various articles by the Dominion and Provincial Governments of Canada—continued.

ARTICLES ON WHICH BOUNTY IS PAID.	RATES OF BOUNTY.
BOUNTIES PAYABLE BY PROVINCIAL GOVERNMENTS.	
Ontario.	
BEETROOT SUGAR.(a)	; !
Under Acts Nos. 11 of 1901 and 9 of 1904:— For sugar of a first-class marketable quality produced at any factory within the Province of Ontario from sugar beets grown within the Province. [A sum of \$375,000 (\$225,000 under Act No. 11 of 1901 and \$150,000 under Act No. 9 of 1904) was set apart, as a special fund, for the payment of the bounty, and not more than \$75,000 may be paid out of the Fund in any one year. In case the claims exceed that amount, the sum of \$75,000 will be divided in proportion to the amount of the claims. Claims will only be paid under the following conditions: (1) During the first year of the operations of the factory the full sum of at least \$4 per ton be paid for all beets delivered at the factory, under contract irrespective of the quantity of saccharine matter contained in such beets. (2) During the operations of the second, third, fourth, and fifth years of the factory for all beets grown according to contract and delivered at the factory shall be paid the rate of 33\(\frac{3}{2}\) cents per ton for every one per cent, of sugar which such beets contain. (3) All forms of contract for growing and delivery of beets must be submitted to the Minister of Agriculture for approval.]	during the first five years of the operations of the factory.
NICKEL, COBALT, COPPER AND ARSENIC ORES.	
Under Act No. 14 of 1907:— The following bounties are payable to refiners of metals and metal compounds, when refined in the province from ores raised and mined therein: Refined metallic nickel or refined oxide of nickel	6 cts. per lb. on the free metallic nickel or on the nickel contained in the nickel oxide.
Refined metallic cobalt or refined oxide of cobalt	6 cts. per lb. on the free metallic cobalt or on the cobalt contained in the oxide of cobalt.
Refined metallic copper or refined sulphate of copper On any copper product carrying at least 95°/ _o of metallic copper [Provided that the copper on which a bounty has been paid in one form of product	1) cts. per lb. on the free metallic copper or on the copper contained in the sulphate of copper. } ot. per lb.
shall not be entitled to any further bounty in any other form, and that the amount paid as bounty on copper products shall not exceed \$60,000 in any one year.]	
White arsenic, known as arsenious acid, produced from mispickel ores and not from	½ ct. per lb.
ores carrying smaltite, or niccolite, or cobaltite. [Provided that the amount paid as bounty shall not exceed \$15,000 in any one year.] Note.—When the amount of bounty carned exceeds the amount appropriated, the bounties are to be paid on a pro rata basis. The bounties are to cease with the payment of any sum which shall have been carned during the period of five years from April, 1907.	
New Brunswick.	
STARCH. Under Act No. 25 of 1897 :—	·
Starch manufactured from the potato—being the finished product ready for the market [Provided that the amount paid shall not exceed \$2,000 in any one year.]	\$5 per ton of 2,000 lbs. to 13th April, 1917.
Alberta,	
BEETROOT SUGAR. Under Act No. 87 of 1906 :-	•
For sugar of a first-class marketable quality produced within the Province of Alberta from sugar beets grown within the Province. [A sum of \$250,000 was set apart, as a special fund, for the payment of the bounty, and not more than \$50,000 may be paid out of the fund in any one year. In case the claims exceed that amount, the sum of \$50,000 will be divided in proportion to the amount of the claims. Claims will only be paid on the following conditions. (1) That the claimant has paid \$4 per ton for beets testing 12 per cent., \$4.50 for beets testing 14 per cent.; and \$5 for beets testing 16 per cent. of saccharine matter contained in such beets.	duct of the 1st and 2nd year's operations, and 2 cent per lb. for the product of the 3rd, 4th, and 5th years, and nothing for any year thereafter.
 (2) That the claimant distributed among the persons who during the year supplied the beets, in proportion to the value of the beets so supplied, a money bonus equal to one-half of the amount which he was notified by the treasurer of the Province he was entitled to. (3) All forms of contract for growing and delivery of beets must be submitted to the Minister of Agriculture for approval.] 	
	

Note.—For Fishing Bounties, see Table No. 47, p. 526,
(a) Information was received from the Dominion Government in August, 1910, that the bounty payable by the Ontario Government on beetroot sugar, as provided for under the above-mentioned Acts, was no longer paid.

No. 61.—RETAIL PRICES of VARIOUS ARTICLES OF USE or Consumption in each of the undermentioned Years.

[Extracted from the "Annual Report of the Department of the Interior for 1904," and the Canadian Handbooks issued in March of the years 1908 and 1909 by the Emigrants' Information Office London, for 1907 and 1908.

											RET	ΔIL	Pri	CES.					
		AR	TIOLE	es.		I	n Mo	ntre	al,		In th	e Do	min olur	ion ge nbia a	enerall nd Yu	y (ex kon)	cept	Briti	sh
							19	04,				190)7.				1908	3.	***************************************
Bacon Beef					per Lb.	Ò		to Ó	ots. 18 15		\$ 0 0 1	ts. 12 to	οÕ	ets. 20 17		\$ cts 0 12 0 08	to	\$ ets 0 20 0 20	ĵ
Bread: Best Wi Brown Butter Cheese Coal Coal Oil Coffee Eggs Firewood Flour Buckwh Milk Mutton Oatmeal Pork Potatoes Rice				per To	per 4 Lb. loaf, per 6 Lb. loaf, per Lb. on (2,000 lbs.) per Gallon, per Lb. per Cord (b), per Barrel, per Quart, per Lb. " per Bushel per Lb.	0 6 0 0 0 0 0 0 0 0 0 0 0 0 0 0 0 0 0 0	16 t 12 , 50 , 50 , 50 , 50 , 50 , 50 , 50 , 5	7, 7 , 0 , 0 , 7 , 7 , 5 , 0 , 0 , 0 , 0 , 0	25 18 00 25 40 25 50 50 eer lb. 08 12 04 12 60		per 0 1 0 1 6 0 0 2 0 2 0 1 4 0 50 c	0 " " 5 " " 5 " " 5 " " 5 " " 5 " " 5 " " 5 " " 5	0 0 0 0 0 0 0 0 0 0 0 0 0 0 0 0 0 0 0	1f. 20 16 00 30 40 25 00 ots.		0 18 0 12 6 00 0 20 0 25 0 12 4 00 50 ets	2 7b. to """ "" to """ "" to """ "" "" "" "" "" "" "" "" "" "" "" "	loaf. 0 28 0 16 8 00 0 30 0 40 0 25 7 00 75 ets 0 10 0 18	3 3 3 3 3 3 3 3 3 3 3 3 3 3 3 3 3 3 3 3
Sugar : Brown White					,. ,,	0 ()3½ ,)4 ,	, 0 , 0	04 05		0 0	3½ "	0	041		0 03	<u>"</u>	0 04	1/2
Tea : Black Green Tobacco	•••		•••	•••	"	0 1 0 1 0 1	5,		40	}		5 to	-			0 25 0 30		0 50 0 70	

 ⁽a) It is stated that the prices in British Columbia and Yukon Territory are somewhat higher than those given above.
 (b) A cord is a quantity 8 feet long, 4 feet deep, and 4 feet thick.

No. 62.—AVERAGE MARKET PRICES of VARIOUS AGRICULTURAL PRODUCTS in the PROVINCE of ONTARIO during the Four months ended December, 1906, 1907 and 1908.

[Extracted from the Annual Reports of the Ontario "Bureau of Industries."]

FOUR MONTHS ENDED DECEMBER.	FÄLL WHEAT.	Spring Wheat,	Barley,	OATS.	Peas.	BEANS.	RYE.	BUOK- WHEAT.	Corn (in ear.)	HAY.	POTATOES.	Wool,
1906	Per Bshl,	Per Bshl.	Per Bshl.	Per Bshl.	Per Bshl.	Per Bshl.	Per Bahl.	Per Bshl,	Per Bshl.	Per Ton.	Per Bshl.	Per Lb.
	Cts.	Ots.	Cts.	Cts.	Ots.	\$ Cts.	Cts.	Cts,	Ots.	\$ Cts.	Cts.	Cts.
	70·7	68.9	45.0	34·0	70·6	1 39	60.9	49·5	37.6	9 10	53'8	16°0
1907	92·7	86·4	59·4	48·8	78·0	1 52	69•4	57·4	28·4	15 11	58·3	Not
1908	89·2	90·8	52·4	40·3	82·7	1 48	69•7	54·2	40·0	10 25	47·9	stated.

Note.-Similar particulars for other Provinces are not available.

No. 63.—Average Rates of Wages paid in the several Provinces of the Dominion for various Descriptions of Labour during the Year 1909.

[Extracted from the Canadian "Handbook" issued by the Emigrants' Information Office, London, in March, 1909.]

					AVERAGE	RATES OF \	VAGES IN			
DESCRIPTION OF LAI	BOUR,	Ontario.	Quebec.	Nova Scotia.	New Brunswick.	Prince Edward Island.	Brit'sh Columoia,	Manitoba,	Alborta.	Saskatche- wan.
Farm Labourers (a). 12	er month	\$20 to \$24	\$15 to \$25	\$15 to \$25	815 to 825	\$12 to \$18	\$25 to \$35	Summer: \$20 to \$30 Winter: \$5 to \$15	Summer: \$20 to \$30	Summer: \$20 to \$30
Harvest Hands (b)	"	\$25 ,, \$35	-	~	\$20 to \$30	-	\$30 " \$40	\$30 to \$40	\$30 to \$40	\$30 to \$40
Gardeners (b)	per day	\$1 to \$175	\$12 to \$20 per month	\$1 to \$1.25	\$12 to \$20 per month	-	\$25 ,, \$40 per month	Winnipeg: \$1 to \$1.25	\$25 ,, \$40 per m mth	\$25 \$10 per month
Mechanics (Building) and Iron Trades)	"	\$1.50 to \$3	\$1.20 to \$3	\$1.50 to \$3	1.20 to \$3	\$1.20 to \$3	\$3 to \$5	\$2 ,, \$3.50	\$3 to \$4	\$3 to \$4
Bricklayers	per hour	Toronto: 50 cts.	Montreal: 35 to 50 cts.	(c)	(c)	(c)	Vancouver: \$5 per day	Winnipeg:	Calgary : 50 ets.	(c)
Plasterers	,,		-	_	_	-	Vancouver : \$5 per day	Winnipeg: 50 cts.	-	<u> </u>
Carpenters	,,	Toronto:	Montreal: 30 cts.	Halifax : \$2°25 per day	St. John: \$2 to \$275 per day	-	Vancouver : \$4°20 per day	Winnipeg: 35 cts.	Calgary: 35 cts.	-
Tailors	**	_	_	-	_	_	-	Winnipeg: \$17 per week	Calgary : 35 cts.	-
Compositors	per day	Toronto : From \$15 per week	Montreal: From \$14 per week	Halifax : \$1.80	St. John: \$10 to \$15 per week	-	Victoria: \$24 to \$27 per week	Winnipeg: \$3 to \$3°33	Edmonton \$2.50	Regina: \$18 per week
General Labourers	,,	\$1°25 to \$1°75	\$1°25 to \$1°75	\$1 :2 5 to \$1 :7 5	\$1 °25 to \$175	\$1.25 to \$1.75	\$2 to \$2.50	15	to 25 cts. per l	iour
Domestic Servants (a)	er month	\$10 to \$15	\$10 to \$15	\$10 to \$15	\$10 to \$15	\$10 to \$12	\$15 to \$35		\$15 to \$25	
Milliners and Dress-}	-	\$6 per week	Montreal : 75 cts. to \$1 per day	_	St. John: \$2\frac{1}{2} to \$7 per dress	_	-	Winnipeg: \$1 to \$1.25 per day	Calgary: \$20 (b) per month	-

(a) With board and lodging.

(b) With board.

(c) The rates are stated to be from 50 cts, to \$1 per day higher than those for mechanics,

No. 64.—Number of Wage-earners and Amount of Earnings at Regular Work, distinguishing the Classes of Occupations according to the Census of 1901.

[Extracted from Bulletin 1 of the Canadian Census and Statistics Office—compiled from data of Census of 1901.]

	Aggi	EGATE NU	MBER	WAGE-EA	RNERS REC	ORDED AND E	CARNINGS AT	REGULAR V	Vork. (b)
CLASSES OF		OF	į	Wage-6		Ea	rnings at Rep	gular Work	•
OCOUPATIONS.	WAG	E-EARNERS	. (a)		ded at r Work.	То	tal.	Ave	rage.
	Males.	Females.	TOTAL.	Males.	Females.	Males.	Females.	Males.	Females.
	No.	No.	No.	No	No.	Dollars,	Dollars.	Dollars.	Dollars.
Agricultural Domestic and Personal Fisheries Forestry and Lumbering Manufacturing Mining Professional Trade and Transportation Miscellaneous	86,534 161,539 8,052 17,806 241,849 25,797 36,794 157,350 828	104 89,912 — 53,822 — 27,272 14,932 —	86,638 251,451 8,052 17,806 295,671 25,797 64,066 172,282 828	72,696 140,978 7,372 16,438 226,001 23,898 29,574 144,605 523	92 67,752 — 49,662 — 22,110 13,829	15,088,523 38,411,472 1,513,931 5,014,821 91,110,433 12,278,110 20,018,090 72,466,667 202,745	13,453 9,285,169 — 9,597,784 — 5,781,011 3,296,776	207·55 272·46 205·36 305·07 403·14 513·77 670·88 503·22 387·65	146·28 137·05 — 193·26 — 259·20 238·39
TOTAL	786,549	186,042	922,591	661,485	153,445	256,104,792	27,924,198	387.16	181.98

Note.—The particulars are for wage-carners 16 years of age and over except in the manufacturing class, in which they are given for wage-carners 15 years of age and over.

(a) The records for 75,064 males and 32,597 females were incomplete.

(b) There were 19,899 males and 952 females who obtained extra work at employment out of their usual occupations. The whole amount so earned by them was \$2,442,893 and \$63,472 respectively.

NEWFOUNDLAND.

No. 1.—Area, and Population of Each Sex, according to the Census taken in each of the Years 1891 and 1901, and as estimated on 31st December, 1908.

			POPULATION.	
AREA.	Years.	Males.	Females.	Total.
Sq. Miles. 42,734 (a)	1891 (Census) 1901 ,, 1908 (Estimated)	100,775 111,311 118,869	97,159 105,726 114,143	197,934 217,037 233,012

⁽a) Exclusive of Labrador, with estimated area of 120,000 square miles, and a total population of 4,106 in 1891, 3,947 in 1901, and 4,035 in 1908.

No. 2.—Number of Immigrants and Emigrants in each of the Years ended 30th June. 1906, 1907, and 1908.

	Y	EARS 1	ended	30тн	June			Immigrants.	EMIGRANTS.
1906								10,839	12,107
1907				•••		•••		10,973	12,196
1908	•••			***				9,993	10,247
							l		

No. 3.—Number of State-Aided Schools, and of Scholars on the Rolls in each of the Years ended 30th June 1900 and 1901.

Description of	• •	Number	NUMBER OF	SCHOLARS ON	THE ROLLS.
Schools.		of Schools,	Males.	Females.	Total.
	•		YEAR ENDED 30	TH JUNE, 1900	
Board Schools		644	16,132	13,653	29,785
Aided Private Schools		48	2,080	3,627	5,707
Secondary Schools		7	787	252	1,039
TOTAL		699	18,999	17,532	36,531
		`	YEAR ENDED 30	TH JUNE, 1901.	
Board Schools	•••	652	16,525	14,563	31,088
Aided Private Schools		54	2,458	3,586	6,044
Secondary Schools		8	747	379	1,126
Total		714	19,730	18,528	38,258

Note,—Later information regarding education in Newfoundland is not available.

CRIMINAL STATISTICS.—No complete returns are available.

No. 4.-TOTAL GROSS AMOUNT of PUBLIC REVENUE and EXPENDITURE in each of the Years ended 30th June 1906, 1907, and 1908.

		1906.	1907.	1908.
		Yer	urs ended 30th Ju	ne.
	Dollars	2,660,805	2,750,691	2,829,018
REVENUE (a)	£	546,943	565,420	581,520
Expenditure (b)	Dollars	2,591,236	2.625,336	2,785,835
EXPENDITURE (0)	L £	532,643	539,652	572,644

Note.—Conversions into £ sterling have been made at the rate of 4s. $1\frac{1}{3}d$, per dollar.

No. 5.-Gross Amount of the various Branches of Public Revenue and Expenditure during the Year ended 30th June 1908.

Bra	NCHES	of R	EVENU	E.	Gross Amount.	Branches of Expenditure.	Gross Amount.
					Dollars.		Dollars.
Customs: Import duties Light dues Other Receipts Licences: Publican's Whaling Fines and forfeiture Fees of office, &c Crown lands Post Office Telegraphs Penitentiary receipt Bank Tax Express Companies' Cable and Telephone Contributions from Interest on Governs Stamps (Revenue) Profit on coins Miscellaneous	s from (Tax Tax Municip	al Cou	•••	}	2,472,074 5,438 2,718 7,167 405 46,593 78,426 50,542 8,371 10,000 22,426 59,335 20,257 18,497 16,291 13,478	Civil Government	Details not available.
TOTAL	•••		{ Do	llar» £	2,829,018 581,520	$egin{array}{cccccccccccccccccccccccccccccccccccc$	2,785,835 572,644
Loans raised	•••		•••		Not stated.	Expenditure from loans on public works c	13,880

Note —Conversions into £ sterling have been made at the rate of 4s, $1\frac{1}{3}d$, per dollar.

⁽a) Exclusive of Loans raised.(b) Exclusive of amounts expended from Loans on public works.

No. 6.—Total Amount of Public Funded Debt outstanding on 30th June of each of the Years 1906, 1907, and 1908, with the Various Rates of Interest payable thereon.

	R	ATES (or Int	EREST			AMOUNT OF	Public Debt (on 30th June	
							1906.	1907.	1908.
3°/		•••	***			•••	Dollars. 1,581,667	Dollars. 1,581,667	Dollars,
31%		•••	•••	•••			13,065,547	18,065,547	22,662,943
4°/•	•••	•••		•••			7,592,234	7,720,453	22,002,513
5°/	•••	•••	•••	•••	•••		4,200	4,200	IJ
	Тот.	AL FOR	SDED I	ЭЕВТ (a) { Do	ollars £	22,243,648 (b) 4,572,305	22,371,867 4,598,661	22,662,943 4,658,491

Note.—Conversions into £ sterling have been made at the rate of 4s. 1½d. per dollar.

(a) Including Municipal Loans guaranteed by the Government.

(b) Exclusive of a temporary loan of £86,744 from the Bank of Montreal.

No. 7.—NUMBER and TONNAGE of BRITISH and FOREIGN VESSELS ENTERED and CLEARED in each of the Years ended 30th June 1907, 1908, and 1909.

					ENT	ERED.		· · · · · · · · · · · · · · · · · · ·	CLEARED.							
	s endi June		Bri	TISH.	For	EIGN.	То	TAL.	Bri	TISH.	For	EIGN.	To	ral.		
			Vessels.	Tons.	Vessels.	Tons.	Vessels.	Tons.	Vessels.	Tons.	Vessels.	Tons.	Vessels.	Tons.		
1907		•••	1,590	508,368	372	423,132	1,962	931,500	1,347	479,980	326	122,972	1,673	902,952		
1908		•••	1,630	526,993	352	455,642	1,982	982,635	1,369	502,079	834	450,369	1,703	952,448		
1909	•••	•••	1,765	535,075	370	411,729	2,135	946,804	1,502	507,815	330	403,542	1,832	911,357		

No. 8.—Number and Tonnage of Sailing and Steam Vessels of each Nation Entered and Cleared during the Year ended 30th June 1909.

			ENTI	ERED.					OLE	ARED.		
NATIONALITY OF VESSELS.	SAII	SAILING.		AM,	То	TOTAL.		ING.	STI	EAM.	To	TAL.
	Vessels.	Tons.	Vessels.	Tons.	Vessels.	Tons.	Vessels.	Tons.	Vessels.	Tons.	Vessels.	Tons.
British : United Kingdom	85	12,791	160	296,105	245	808,896	86	12,593	160	296,141	246	308,736
Colonial	1,187	86,369	333	139,810	1,520	226,179	959	66,946	297	132,133	1,256	199,079
Swedish	-	-	_	_	_	-			1	1,667	ı	1,667
Norwegian	28	5,204	211	371,966	239	377,170	23	4,735	207	365,293	230	370,048
Danish	33	3,744	_	_	83	3,744	30	3,525	_		30	3,525
German	1	189	8	21,747	9	21,886	1	139	8	21,747	9	21,886
Dutch	_	-	1	1,632	1	1,632	-		1	1,632	1	1,632
Freach	4	149	29	1,534	33	1,683	1	37	28	1,491	29	1,528
United States	53	5,267	2	347	55	5,614	30	3,256	-	-	30	3,256
Тотаь	1,391	113,663	744	833,141	2,135	946,804	1,130	91,253	702	820,104	1,832	911,357



No. 9.—Number and Tonnage of British and Foreign Vessels Entered and Cleared from and to each Country, with Cargoes and in Ballast, during the Year ended 30th June 1909,

• 1		WITH C	ARGOES.			In Ba	LLAST.		With C	Cargoes .	AND IN BA	ALLAST	
COUNTRIES FROM AND TO WHICH ENTERED OR CLEARED,	BRIT	rish.	Fori	EIGN.	BRIT	ISH.	Fori	MGN.	BRIT	risii.	For	eign.	
1	Vessels.	Tons.	Vessels.	Tons.	Vessels.	Tons.	Vessels.	Tons.	Vessels.	Tons.	Vessels.	Tons	
						ENTERED.							
United Kingdom	71	124,442	24	11,485	2	1,832	17	31,036	73	126,274	41	42,52	
British Possessions: Dominion of Canada	965	271,614	69	66,546	104	12,941	96	211,151	1,069	281,555	165	277,69	
Other British (Possessions (a)	28	5,810	_		5	882	1	1,137	33	6,692	1	1,13	
Foreign Countries : Norway	_	_		_	_	_	2	2,443	_	_	2	2,4	
Danish Possessions			-	-	-	_	2	180	-	-	2	18	
Germany		-	6	4,379	1	145	1	147	1	145	7	4,5	
Holland		-	l —	_	5	11,955	12	30,885	5	11,955	12	30,8	
Belgium	1	136	2	1,362	_		<u> </u>	-	1	136	2	1,3	
France			1	8,415	_	****	l –	_	l –	_	1	8,4	
French Possessions	268	5,296	8	200	97	3,748	23	309	365	9,044	31	ő	
Portugal	41	4,674	1	99	5	529	_		49	5,203	1	1	
Spain	98	23,197	33	10,957	1	99	1	89	99	23,296	34	11,0	
Italy	2	175	l _		1	99	2	210	3	274	2	2	
United States	34	60,529	47	11,594			22	16,105	34	60,529	69	30,6	
Brazil	_				33	6,972			33	6,972		_	
TOTALS OF BRITISH AND OF FOREIGN.	1,511	495,873	191	118,087	254	39,202	179	293,692	1,765	535,075	370	411,7	
(Vessels	1,702						433	ر			2,135		
TOTAL {			•		1	200	on e		l	014	5,804		
(Tons		01.	3,910		}	332	2,894		ļ	1/1/	3,004		
	-			***		CLE	ARED.	-					
United Kingdom		100,982	28	34,026	Γ_		_	_	63	100,982	28	34,0	
_		'	i	· ·	İ			:	1		1		
British Possessions:		1			1		1		ı	1	1		
Dominion of \ Canada	487	242,204	136	251,50	354	83,220	27	18,886	841	325,424	163	270,3	
Other British Possessions (a)	7	1,864	-	-	8	1,332	-	-	10	3,196	-	-	
Foreign Countries :				00	١.						1,		
Germany	— .		1	89 36,011	-	_	1 -	-	-,	9,564	1 14	36,0	
Holland	4	9,564	14	1 "	-	_	-	_	1 ,	3,001	1	1 '	
Belgium		-	2	334			-	-		0.000	2	9	
French Possessions	84	1,966	5	82	281	4,930	22	272		6,896	27	8	
Portugal	95	10,411	8	711	-	_	-	-	95	10,411	8	1 .7	
Spain	68	9,590	31	1,788	-	-	-	-	68	9,590	31	4,7	
Italy	5	982	4	570	-			-	5	932	3	5	
United States	17	19,600	30	51,317	ō	4,340	21	3,367		23,910	51	54,6	
Brazil Argentine Republic	79 —	16,880	- 1	1,594	=	_	_	_	79	16,880	- ₁	1,5	
TOTALS OF BRITISH AND	909	413,998	260	381,017	598	93,822	70	22,525	1,502	507,815	330	403,5	
or Foreign.	\\\												
Vaccala	1	1,169			663				1,832				
TOTAL Vessels Tons			1,169 5,010		l		663 3,847				1,832 11,857		

(a) No further details are available.

No. 10.—Number and Tonnage of Vessels Entered and Cleared at Various Ports, with Cargoes and in Ballast, during the Year ended 30th June, 1909.

1							1						
			ENTI	ERED.					CLE	EARED.			
									!				
Ports.	WITH C	ARGOES.	in Ba	LLAST.	To	CAL.	WITH C	ARGOES.	In Ba	LLAST.	To	PAL.	
									ļ				
	Vessels.	Tons.	Vessels.	Tons.	Vessels.	Tons.	Vessels.	Tons.	Vessels.	Tons.	Vessels.	Tons.	
			<u> </u>	<u></u>	<u></u>	1		<u> </u>	1		<u> </u>	<u> </u>	
Bay Bulls	29	3,174	6	705	35	3,879			18	1,745	18	1,745	
Bay of Islands	64	9,207	1	337	65	9,544	15	1,478	7	992	22	2,470	
Bell Island	41	49,480	120	274,025	161	323,505	169	336,140	12	3,142	181	339,282	
Belleoram	36	2,540	2	26	38	2,566	10	952	17	978	27	1,930	
Blanc Sablon	11	1,946	1	434	12	2,380	5	391	— .		5	391	
Bonne Bay	15	1,125	1	61	16	1,186	17	1,288	4	1,493	21	2,781	
Botwoodville	2	457	1	849	3	1,306	1	849		_	1	849	
Burgeo	20	1,450	4	358	24	1,808	15	1,161	11	607	26	1,768	
Burin	53	3,587	74	5,848	127	9,435	25	2,045	27	1,511	52	3,556	
Cape Broyle	58	6,523	17	1,774	75	8,297	15	1,448			15	1,448	
Carbonear	18	2,317	1	168	19	2,485	8	1,094	8	1,018	16	2,112	
Channel	90	9,041	18	2,483	108	11,524	40	6,357	58	3,057	98	9,414	
Codroy	24	4,578			24	4,578	13	3,471		<u> </u>	13	3,471	
Ferryland	15	1,452		_	15	1,452	1	100		_	1	100	
Fogo	15	1,688			15	1.688	18	2,183			18	2,183	
Danton	24	1,311	11	522	35	1,833	10	547	28	1,643	38	2.190	
C 1 D1	59	4,661	19	479	78	5,140	22	1,936	53	2,993	75	4,929	
77 1 70 1	15	686	37	1.170	52	1,856	19	1,450	45	3,408	64	4,858	
	21	4.514	i	178	22	4,692	8	1,375	2	1,198	10	2,573	
7 1 7 7 7	21	3,167	3	694	21	3,861	67	9,801		1,100	67	9,801	
	101		15	358	116	1,683	8	556	121	1,094	129	1,650	
T 1 YT 1	9	1,325 974	10	300	9	974	Ğ	1.429	121	1,001	6	1,429	
Lark Harbour			3	2.007	22	17,350	4	3,769	13	10,908	17	14,677	
Lewisport	19	14,285	3	3,065	12	6,415	3	269	ii	6,396	14	6,665	
Placentia	12	6,415		1.000		56,151	151	51,483	7	1,385	158	52,868	
Port-aux-Basques	168	55,122	3	1,029	171		151	1.057	42	531	51	1,588	
Pushthrough	56	973	2	60	58	1,033	3 4	4.022		001	4	4,022	
Rigoulette	4	2,393	<u> </u>		4	2,393			31	1.071	53	2,486	
Rose Blanche	49	2,100	10	719	59	2,819	22	1,215	2	1,271 684	27	5,561	
Sandy Point	29	5,412			29	5,412	25	4,877			19	1,239	
St. Jacques	16	922	3	141	19	1,063	6	459	13	780			
St. John's	402	393,239	61	24,221	463	117,460	321	328,019	102	67,168	423	395,187	
St. Lawrence	16	1,075	2	198	18	1,273	13	1,054	I -	-	13	1,054	
St. Mary's	5	481	5	461	10	942	5	472	6	520	11	992	
Tilt Cove	6	5,976	9	12,387	15	18,363	14	18,104	1	317	15	18,421	
Twillingate	13	1,494	<u> </u> -	-	13	1,494	8	875	4	504	12	1,379	
Other	166	8,820	3	144	169	8,964	92	3,284	20	1,004	112	4,288	
TOTAL	1,702	613,910	433	t332,891	2,135	946,804	1,169	795,010	663	116,347	1,832	911,357	

No. 11.—Number and Tonnage of Vessels Built in the Colony and of Vessels Registered therein in each of the Years 1907, 1908, and 1909, and Number and Tonnage of Vessels on the Register on 31st December of each of those Years.

Description or	Vessel	s Built.	VESSELS REGI	STERED (YEARS P DECEMBER).	VESSELS ON THE REGISTER ON 31ST DECEMBER.		
Vessels.	No.	Tons.	No.	Tons.	No.	Tons.	
			19	907.	Andrews 44 01 10 10 10 10 10 10 10 10 10 10 10 10		
Sailing Steam	} 131	5,039	197	9,802 1,710	3,241 67	129,876 12,352	
Тотал	131	5,039	203	11,512	3,308	142,228	
			1	908.			
Sailing Steam	1 200	8,888	118	5,650 3,795	3,289 66	131,968 15,218	
TOTAL	93	3,338	120 .	9,445	3,355	147,186	
	international and the said	TV:4	1	909.			
Sailing Steam	1 0	2,178	81 12	3,394 2,845	3,315 72	132,349 16,706	
TOTAL	65	2,264	93	6,239	3,387	149,055	

,υ)

No. 12.—TOTAL VALUE of the IMPORTS and EXPORTS of MERCHANDISE and of BULLION and SPECIE in each of the Years ended 30th June, 1907, 1908, and 1909.

			Imports. (a)			Exports. (a)	
	PARS 30TH JUNE.	Merchandise.	Pullion and Specie.	TOTAL.	Merchandise.	Bullion and Specie.	TOTAL.
	i Dollars	10,125.190	300,850	10,426,040	12,099,457	1,704	12,101,161
1907	\ £	2,081,289	61,841	2,143,130	2,487,111	. 350	2,487,461
	(Dollars	11,073,401	442,710	11,516,111	11,815,259	510	11,815,769
1908	\ £	2,276,199	91,002	2,367,201	2,428,692	105	2,428,797
	f Dollars	11,240,715	161,622	11,402,337	10,848,303	610	10,848,913
1909	{ €	2,310,591	33,222	2,343,813	2,229,929	125	2,230,054

Note.—Conversions into \pounds sterling have been made at the rate of 4s, $1\frac{1}{4}d$. per dollar. (a) Including Imports into and Exports from Labrador.

No. 13.—Total Value of Imports and Exports (including Bullion and Specie) from and to Each Country, distinguishing the Exports of Domestic and other Produce during the Year ended 30th June, 1909.

									Exports. (a)	
	Co	UNTR	IES.				IMPORTS. (a)	Produce of Newfoundland.	Produce of Other Countries.	TOTAL,
Jnited Kingdo	m						Dollars. 2,493,670	Dollars. 1,400,201	Dollars. 26,025	Dollars, 1,426,229
British Possess	ions :					1				
Gibraltar						{	18	_	80	80
Malta	•••	•••	•••	•••	•••	••• }	280	26,928	_	26,928
India	•••		•••	•••	•••	i	7,192	_	I	
Ceylon	•••	•••	•••	•••	•••		87,939	·	80	80
Commonw			tralia	•••	•••			5,613		5,613
Dominion			•••	•••	•••	•••	3,937,009	1,469,807	72,283	1,542,090
British W	est Indi	ies	•••	•••	•••	••• [314,293	436,674	1,037	437,711
Тота	L BRI	rish 1	Posses	SIONS			4,346,731	1,939,022	73,480	2,012,502
Тота	L Bri	гівн	Empir	Е	•••		6,840,401	3,339,226	99,505	3,438,731
Foreign Count	rice ·					į				
Sweden	1108;				•••		2,862	850		850
Norway	•••	•••	•••	•••	•••		8,747		_	
Denmark	•••	•••	•••	•••	•••	:::	13,920	6,902	_	6,902
Germany	•••	•••	•••	•••	•••		73,788	172,817	_	172,847
Holland		•••	•••		•••		26,571	148,514		148,514
Belgium	•••	•••					31,675	35,859	_	35,859
France	•••		•••	•••	•••		13,356	3,333	400	8,733
St. Pierre	•••		•••	•••	•••		8,185	5,152	4,706	9,858
Portugal	•••	•••	•••		•••		21,731	1,590,184		1,590,184
Madeira	•••	•••	•••	•••	•••		·	8,996	-	8,996
Spain	•••	•••	•••	•••	•••		98,013	986,641	-	986,641
Switzerlar	ad	•••	•••	•••			1,105		-	
Italy	•••	•••	•••	•••	•••		2,509	1,448,163	-	1,448,163
Austria-H	ungary	· · · ·	•••	•••	•••	\	269	462		462
Greeco	•••	•••	•••	•••	•••		24,316	216,856	-	216,856
Turkey	•••	•••	•••	•••	•••		65	i —	-	
Egypt	•••	•••	•••	***	•••		146			
Ohina	•••	•••	•••	•••	•••		465	85	410	445
Japan	•••	•••	•••	•••	•••		440	910011	38,135	919 170
United St			•••	•••	•••	••• }	4,232,680	810,041	35,150	848,176
American		ndies	•••	•••	•••	}	703	175,686		175,686
Panama	•••	•••	•••	•••	•••	•••		3,266 4,630		3,266 4,630
Costa Rica			•••	•••	•••	•••		4,041		4,041
Republic		mont	•••	•••	•••	•••	390	1,719,082	1 - 1	1,719,082
Brazil Argentine	 Ropul	ilio	•••	•••	•••	:::		24,991		24,991
	ь Гон			***			4,561,936	7,866,581	48,651	7,410,182
2017			34011		•••			.,,		
	***				()	Dollars	11,402,337	10,705,757	143,156	10,848,918
	1	OTAL	•••	***	; `	£	2,343,813	2,200,628	29,426	2,230,054

Nete.—Conversions into £ sterling have been made at the rate of 4s, 1_1d , per dollar, (a) Including Imports into and Exports from Labrador.

No. 14.—QUANTITIES and VALUE of PRINCIPAL ARTICLES (including Bullion and Specie) IMPORTED from VARIOUS COUNTRIES during the Year ended 30th June 1909.

ARTICLES, AND COUNTRIES WHENCE IMPORTED.	Quantities.	Value.	ARTICLES, AND COUNTRIES WHENCE IMPORTED.	Quantities.	Value,
Agricultural Implements: United Kingdom Canada United States		Dollars. 2,118 7,354 4,982	Canvas, Sail and Tarpaulin (including Tents): United Kingdom Deminion of Canada		Dollars. 8,642 9,592
Total		14,454	Deminion of Canada United States Other Foreign Countries	=	26,794 67
Bacon, Hams and Tongues: (a)	Lbs.		Total	_	45,095
United Kingdom Dominion of Canada	27,527 54,196 12	5,325 6,965 2	Cement: United Kingdom		4,671
United States	395,573	44,876	Dominion of Canada Belgium	=	7,651
Total	477,308	57,168	Other Foreign Countries		3,814 16,546
Beans: United Kingdom Dominion of Canada British West Indies	Lbs. 67,902 138,412 100	1,405 4,219 2	Total Cheese :	Lbs.	· · · · · · · · · · · · · · · · · · ·
Holland Other Foreign Countries Total	351,938 170,313 728,665	7,973 4,091 17,690	United Kingdom Dominion of Canada Foreign Countries	5,088 308,632 2,783	858 38,867 349
Beef, Salted :	Barrels.		Total	316,503	40,074
Dominion of Canada United States Total	2,384 27,470 29,854	32,355 356,518 388,873	Clocks and Watches: United Kingdom Dominion of Canada United States	=	6,632 1,591 7,367
Beer and Ale:	Gallons.	7010	Other Foreign Countries Total		15,622
United Kingdom Dominion of Canada United States	8,558 11 1,635	7,949 10 1,560	Clothing, Ready-made:(b)		
Total	10,204	9,519	(see also "Oiled Clothes.") United Kingdom Dominion of Canada	_	138,998 11,643
Books, Printed: United Kingdom	_	30,772	United States Other Foreign Countries	_	28,615 1,899
Dominion of Canada United States Other Foreign Countries	=	7,153 8,013 184	Total		181,155
Total	-	46,122	Coal:	Tons.	44 990
Butter (including substi- tutes): United Kingdom Dominion of Canada	<i>Lbs.</i> 168,082 257,421	36,200 59,591	United Kingdom Dominion of Canada United States Other Foreign Countries	13,578 171,073 11,618 26	44,389 513,292 48,150 166
Holland United States Other Foreign Countries	24,460 29,214 6,200	3,452 6,833 694	'Total	196,295	605,997
Total	485,377	106,770	Cocoa and Chocolate: United Kingdom Dominion of Canada Foreign Countries		12,869 280 666
Butterine Materials: Oils for Butterine: United Kingdom United States	=	30,670 216,880	Foreign Countries Total		18,315
Other Foreign Countries Total		5,403 252,953	Coffee (Green and Roasted): United Kingdom British Possessions Foreign Countries	Lbs. 28,210 2,552 5,998	3,669 520 927
Lard for Butterine: United Kingdom Dominion of Canada United States	=	183 3,492 141,178	Total	36,755	5,110
Total		144,853	Chicory: United Kingdom	Lbs. 4,480	159
Other Butterine Materials; United Kingdom Dominion of Canada Foreign Countries	=	4,263 38 1,021	Coffee Extracts: United Kingdom Dominion of Canada		1,971 20
Total		5,322	Total	_	1,991
Cabinet Ware: United Kingdom Deminion of Canada United States Other Foreign Countries	=	10,409 31,717 4,646 253	Confectionery: United Kingdom Dominion of Canada United States	Lbs. 89,863 24,234 54,356	15,800 5,855 9,039
Total	-	47,025	Total	168,453	30,69

⁽a) Including Beef, smoke-oured, not separately distinguished in the original returns. (b) Including collars and ouffs.

No. 14.—QUANTITIES and VALUE of PRINCIPAL ARTICLES (including Bullion and Specie) Imported from various Countries during the Year ended 30th June 1909—continued.

ARTICLES, AND COUNTRIES WHENCE IMPORTED.	Quantities.	Value.	ARTICLES, AND COUNTRIES WHENCE IMPORTED.	Quantities.	Value.
Cordage :	Lbs.	Dollars.	Fruit :		
United Kingdom	320,671	28,546	Fresh, Dried, and Preserved:	,	Dollars. 39,754
Dominion of Canada Belgium	25,183 76,000	$2,726 \\ 4,925$	United Kingdom Dominion of Canada	_	55,961
United States	109,856	11,131	British West Indies	- 1	35
Other Foreign Countries	3,149	403	Spain Greece United States		13,876
m-4-1	791 070	19.791	Greece	_	24,316 40,993
Total	534,859	42,731	United States Other Foreign Countries	=	1,018
Cotton Fabrics :					175,983
United Kingdom	- !	178,986	Total	_	170,983
Dominion of Canada United States		8,096 53,822	į		
United States Other Foreign Countries	_	1,718	Glass and Glassware:		
_			United Kingdom	-	16,526
Total		242,622	Dominion of Canada Belgium	_	5,738 7,412
Down Gradu (D) 1			United States		8,284
Dry Goods (Blankets, Quilts, Gloves, Carpetings.			Other Foreign Countries	- !	468
Rugs, Oil Cloth, Linen			m-4-1		38,428
Woven Goods, &c.): (a)		,	Total	_	30,428
United Kingdom Dominion of Canada	_	273,413 42 410	Government and		
Dominion of Canada United States	. =	42,410 70,102	Municipal Stores:	i	
Other Foreign Countries		2,791	United Kingdom	_	20,702
maka 1		900 710	Dominion of Canada St. Pierre	_	20,524 8
Total	_	388,716	St. Pierre United States	_	14,685
Earthen and China Ware:			1		
United Kingdom	_	24,643	Total	-	55,919
Dominion of Canada	_	1,380			
Foreign Countries		3,806	Grain:		
Total	_	29,829	Oats:	Bushels.	
			Dominion of Canada	320,123	94,390
Bricks, Stock and Facing:			Foreign Countries	4,973	3,217
United Kingdom	_	1,387 2,222	Total	325,096	97,607
Dominion of Canada Foreign Countries	_	120			
3			Groceries, General:		
Total		3,729	United Kingdom	_	53,853 29,757
			Dominion of Canada British West Indies	_	25,151
Fancy Wares: United Kingdom			United States	_	35,514
United Kingdom	-	24,795	Other Foreign Countries	-	6,469
Dominion of Canada British West Indies	_	2,608 20	Total		125,670
United States	_	9,131			
Other Foreign Countries	-	1,156	Hardware and Cutlery		
Total		37,650	(including Nails, and		
10001		37,000	Tools):		117 876
Fishing Tackle (Nets.			United Kingdom Dominion of Canada		117,376 66,004
Fishing Tackle (Nets, Lines and Twines):		ļ	Norway		7,529
United Kingdom	-	14,151	United States	-	101,699 3,848
Dominion of Canada St. Pierre	=	9,767 668	Other Foreign Countries		0,010
United States	_	79,768	Total		296,456
m _{oka} 1			-		
Total		104,354	Tinware :		
Flour and Meal:	·		United Kingdom		11,548
Flour:	Barrels,	1	Dominion of Canada	-	7,163
United Kingdom	21	97	United States	_	2,808 515
Dominion of Canada St. Pierre	271,976	1,445,342 36	Other Foreign Countries		010
United States	68,873	830,563	Total		22,334
			-		
Total	840,876	1,776,038	Hats and Caps of all	1	
			kinds:		44,168
Indian Meal:	Barrels.		United Kingdom Dominion of Canada		8,798
Dominion of Canada	1,087	4,233	United States	_	10,748
United States	198	677	Other Foreign Countries	_	8
Total	1,285	4,910	Total	_	63.717
			=		-
Oatmeal and Rolled Oats:	Lbs.	1	Hay:	Tons.	
United Kingdom	33,720	1,862	Dominion of Canada	2,897	36,634
Dominion of Canada	802,280	22,820	United States	69	1,113
Total	886,000	24,182	Total	2,966	37,747
	1 000,000	. 47,104	Total	1 4,000	,,

(a) Further details cannot be given. See also "Cotton Fabrics," and "Woollen Goods."

16189

No. 14.—QUANTITIES and VALUE of PRINCIPAL ARTICLES (including Bullion and Specie. 1Mported from various Countries during the Year ended 30th June 1909—continued.

ARTICLES, AND COUNTRIES WHENCE IMPORTED.	Quantities.	Value.	ARTICLES, AND COUNTRIES WHENCE IMPORTED.	Quantities.	Value.
Hemp, Hemp and Coir Yarn, Sisal. &c. (see also "Cordage"): United Kingdom	_	Dollars, 89,067	Live Stock: Oxen and Horses (excluding Calres). United Kingdom	No. 2	Dollars,
Dominion of Canada United States	=	5,876 63,742	Dominion of Canada Foreign Countries	2,871 70	164,142 3,954
Total		158,685	Total	2,943	168,111
Hides, raw: United Kingdom Dominion of Canada	=	2,038 14,242	Sheep, Lambs, Calves, and Pigs: United Kingdom	Νο. 1	
St. Pierre United States		1,580	Dominion of Canada Total	2,552 2,553	9,983
Total		17,890	Machinesand Machinery:		
India Rubber Goods: United Kingdom Dominion of Canada United States		5,875 37,168 41,616	For Mining Purposes: United Kingdom Dominion of Canada United States	=	21,308 91,594 28,221
Other Foreign Countries Total		54 84,713	Total	_	141,123
Iron and Steel: Builer Plates: United Kingdom Dominion of Canada		2,257 155	Locometices, Motors, and Automobiles: United Kingdom Dominion of Canada Denmark	_	9,464 10,856 10,836
Total		2,412	United States		30,516 61,672
All other kinds of Iron and Steel and manufactures thereof: United Kingdom Dominion of Canada United States	=	60,010 33,454 26,305	All other Machines and Machinery: United Kingdom Dominion of Canada United States	=	16.877 51,690 64,518
Total		119,769	Other Foreign Countries Total		133,829
Jewellery and Plated and Silver Ware: United Kingdom Dominion of Canada Germany United States Total	_ _ _ _	10,294 4,358 398 6,874	Meat, Poultry, and Sausages (see also "Bacon. &c.," "Beef" and "Pork"): United Kingdom Dominion of Canada United States	=	3,037 48,151 31,524
Lard including Com-		-	Total		82,712
pounds (see also under "Butterine Materials.") United Kingdom Dominion of Canada St. Pierre United States	 	11 1,647 7 4,019	Medicines: United Kingdom Dominion of Canada British West Indies United States Other Foreign Countries	_ _ _ _	28,422 45,625 52 15,188 373
Total	_	5,084	Total	_	89,660
Leather: Sole: United Kingdom Dominion of Canada St. Pierre United States	_ _ _ _	206 49,350 3 103,158	Military and Naval Stores: United Kingdom Dominion of Canada United States	_	28,835 1,510 108
Total		152,717	Total		30,453
Ail other kinds: United Kingdom Dominion of Canada United States	=	1,330 42,567 30,066	Molasses: Dominion of Canada British West Indies	Gallons, 119,561 1,066,612	41,025 281,941
Total		73,963	Total	1,186,173	322,966
Leatherwares: United Kingdom Dominion of Canada United States Other Foreign Countries	= = = =	15,734 30,368 78,384 1,204	Musical Instruments of all kinds (including Pianos and Organs): United Kingdom Dominion of Canada Germany United States		5,209 1,274 2,534
Total	-	125,690	Other Foreign Countries		8,253 67
Linen Manufactures (sec under "Dry Goods").		 -	Total	- ;	17,337

No. 14.—QUANTITIES and VALUE of PRINCIPAL ARTICLES (including Bullion and Specie) Imported from various Countries during the Year ended 30th June 1909—continued.

ARTICLES, AND COUNTRIES WHENCE IMPORTED.	Quantities.	Value.	ARTICLES, AND COUNTRIES WHENCE IMPORTED.	Quantities.	Value.
Vails (included with		and taxoning TTT -	Potatoes:	Bushels,	Dollars,
"Bardware, &c.").			United Kingdom	439	205
Datmeal (see under "Flour,	!		Dominion of Canada Foreign Countries	92,439 1,977	33,283 1,595
&c.").			Total	94,855	35,083
oil:					
Kerosene: Dominion of Canada	Gallons, 189,779	Dollars. 25,801	Printing Presses, Type,	i	
United States	762,133	92,516	Paper. &c.: United Kingdom	_ :	3,256
Total	951,912	118,317	Dominion of Canada		18,163
			United States		6,279
Linsced, Spirits of Turpen- tine, &c.:	ļ		Total	- i	27,698
United Kingdom	-	20,307	Sold the bulls .	<i>(D</i>	-
Dominion of Canada St. Pierre	_	$^{3,536}_{4}$	Salt (in bulk) : United Kingdom	Tons. 50	300
United States	_	36,632	Dominion of Canada	2,554	13,054
Total		60,479	British West Indies Portugal	280 3,972	603 9,357
Total		00,710	Spain	61,497	80,294
Other (except Olein):			Other Foreign Countries	1,268	6,008
United Kingdom	_	1,811	Total	69,621	109,616
Dominion of Canada St. Pierre	=	5,334 7,982			
Other Foreign Countries	_	1,803	Small Wares (Handker- chiefs, Ribbons, Velvets,		
		16,930	Cottons, Laces, Braids,		
Total	_	10,930	Buttons, Pins, Needles,	1	
Dil Cake and Meal and	~ !		&c.) (a): United Kingdom	_	182,866
Cattle Feed: United Kingdom		3,622	Dominion of Canada United States		20,529 12,197
Dominion of Canada	_	21,395	Other Foreign Countries	_	1,174
British West Indies	_	272			216,766
		66,978	Total	_	
Total	_	92,267	Soap:		00 -10
Diled Clothes (see also			United Kingdom Dominion of Canada	=	23,519 2,026
"Clothing, Ready-made")			United States	_	16,866
United Kingdom Dominion of Canada	_	2,109 14,718	Other Foreign Countries	-	280
St. Pierre	_	7			
United States		11,633	Total	_	42,691
Total	_	28,467	Spirits:		
Datata Dania Dutter			Brandy:	Anllons.	ccc
Paints, Dyes, Putty, Varnishes, Glue, &c.:			United Kingdom Dominion of Canada	221 6	666 28
United Kingdom	_	21,266	France	5,739	7,450
Dominion of Canada United States	_	39,694 19,905	St. Pierre	<u> </u>	5
Other Foreign Countries		263	Total	5,967	8,149
Total	-	81,128			
			Rum:	Gallons.	4 100
Paper Hangings:			United Kingdom Dominion of Canada	7,962 590	4,139 452
United Kingdom	_	9,762	British West Indies	53,443	23,184
Dominion of Canada Foreign Countries	_	7,629 592	Foreign Countries	77	99
m.v.l			Total	62,072	27,674
		17,983			***
Peas: United Kingdom		924	Whiskey: United Kingdom	Gallons. 20,876	34,357
Dominion of Canada		33,527	British Possessions	341	744
Foreign Countries		1,874	United States	4	20
Total	, –	36,325	Total	21,221	85,121
			Stationery (c):		
Pork (including pigs' heads			United Kingdom	-	36,309
and jowls): United Kingdom	Barrels.	102	Dominion of Canada British West Indies		57,849 18
Dominion of Canada	2,012	35,819	United States	-	29,599
United States	27,927	436,200	Other Foreign Countries		3,073
		(b) 472,121	"	ı I	126,848

⁽a) Further details as to the imports of various classes of "smallwares" cannot be given.
(b) Including \$33, the value of pigs' feet preserved in vinegar, the quantity for which is not stated in the original returns
(c) Inclusive of Parchment and Advertising Stationery.

S 8

¹⁶¹⁸⁹

No. 14.—QUANTITIES and VALUE of PRINCIPAL ARTICLES (including Bullion and Specie) Imported from various Countries during the Year ended 30th June 1909—continued.

ARTICLES, AND COUNTRIES WHENCE IMPORTED.	Quantities.	Value.	ARTICLES, AND COUNTRIES WHENCE IMPORTED.	Quantities.	Value
Stores for the Anglo Development Co.: United Kingdom Dominion of Canada United States	=	Dollars. 5,215 3,458 780,390	Wine: United Kingdom Dominion of Canada Portugal Spain		Hollars. 2,324 1,225 7,448 2,948 1,395
Total		789,058	Other Foreign Countries Total		15,340
Sugar: United Kingdom Dominion of Canada British West Indies Germany United States Other Foreign Countries	4,313,762 41.371	1,933 2,712 1,739 46,131 131,330 1,861	Wood and Timber: Lumber: United Kingdom Dominion of Canada British West Indies St. Pierre United States Total	517,750	2,167 13,376 672 272 12,822 29,309
Total	6,245,392	185,206	1		
Tar: United Kingdom Dominion of Canada United States Total		3,169 4,069 8,950	Masts, Laths, Shingles Saves and Headings: Dominion of Canada United States Other Foreign Countries Total		3,199 23,359 214 26,772
			10001		
Tea: United Kingdom India Ceylon Dominion of Canada Foreign Countries	Lbs. 228,650 53,943 610,688 227,298 14,585	44,007 7,083 87,924 36,561 1,545	Wool Raw: United Kingdom Dominion of Canada St. Pierre		1,857 309 2,211
'	1,135,164	177,120	Woollen Goods		
Tinware (see under "Hardware"). Tobacco: Lumanufactured (Leaf and Stems): Dominion of Canada United States Brazil		10 49,954 108	Dress Goods (Women's), Coat-linings, &c.: United Kingdom Dominion of Canada Other Foreign Countries Total Flannels and Serges:		103,008 5,189 108 108,305
Brazil Total		50,072	United Kingdom Dominion of Canada United States	=	13,944 780 1,575
Manufactured (including		- man for the same of the same	Total		16,299
Snuff but excluding Cigars and Cigarettes): United Kingdom. Dominion of Canada United States Other Foreign Countries	3,761 9,334 397,267 657	2,191 3,350 92,584 86	Tweeds, Cloths, Doeskins, &c.: United Kingdom Dominion of Canada United States		131,373 4,259 42
Total	411,019	98,211	Total		138,674
Cigars and Cigarettes; United Kingdom British West Indies Other British Possessions Holland United States Other Foreign Countries	- - - - -	4,665 3,410 610 2,677 6,479 1,120	Yarns of all kinds (otner than Hemp and Coir): (a) United Kingdom Dominion of Canada United States Total		27,503 1,089 1,927 30,519
Total		18,961	Bullian and Specie		7-11-11-11-11-11
Vegetables of all kinds (except Potatoes); United Kingdom Dominion of Canada British West Indies Foreign Countries		8,304 7,852 263 4,045	Bullion and Specie: United Kingdom Dominion of Canada Total Total VALUE OF ALL ARTICLES IM-	-	100,000 61,622 161,622
Total		20,464	PORTED (including BULLION and SPECIE) (b)	Dollars 11,402 £ 2,343	

Note.—Conversions into £ sterling have been made at the rate of 4s, $1\frac{1}{3}d$, per dollar, (a) Including raw cotton, not separately distinguished in the original returns, (b) Including Imports into Labrador.

No. 15.—QUANTITIES and VALUE of PRINCIPAL ARTICLES of DOMESTIC PRODUCE EXPORTED to VARIOUS COUNTRIES during the Year ended 30th June 1909.

ARTICLES, AND COUNTRIES TO WHICH EXPORTED.	Quantities,	Value.	ARTICLES, AND COUNTRIES TO WHICH EXPORTED.	Quantities.	Value
Berries :	ı	Pollars,	Fish-cont.	1	
United Kingdom	·	26	Lobsters:	Cases.	Dollars.
Dominion of Canada	,	68	United Kingdom	9,715	126,032
St. Pierre	······································	18	Dominion of Canada	2,547	34,652
United States		20,491	Denmark Germany	525 11,473	6,902
Total		20,603	- Germany Holland	995	156,314 12,202
	,	,	Holland Belgium	287	3,506
			United States Other Foreign Countries	230 54	3,184 827
Copper Ore :	Tous.				
United Kingdom	26,899	147,995	Total	25,826	343,619
United States	13,380	72,900	Salmon :		
Total	40,279	220,895	Pickled:	Tierces.	
			United Kingdom Dominion of Canada	1,006 579	21,507
			Other British Possessions	97	9,350 1,623
'ertilizers (Whale):	Tons.		Foreign Countries	92	1,865
United Kingdom	150	3,750	m	1.771	
Dominion of Canada	243	7,620	Total	1,774	34,345
United States	232	8,120	Preserved:	Cases.	
Total	625	19,490	" United Kingdom	8	45
			Dominion of Canada	375	1,875
ich.	Outstant		Foreign Countries	9	48
ish: Dried Cod:	Quintals (112 lbs.).		Total	392	1,968
United Kingdom	58,548	197,972			
Malta	5,418	26,284	Fresh:	Lbs.	
Dominion of Canada British West Indies	128,344 105,282	482,943	Dominion of Canada United States	132,354 6,731	10,230
Portugal	256,080	426,541 1,588,798	United States		388
Madeira	1,930	8,996	Total	139,085	10,618
Spain Italy	280,311	986,631	1_		-
Greece	380,762 65,202	1,444,084 216,353	Furs:		
United States	24,732	113,489	United Kingdom Dominion of Canada	_	24,583 19,689
American West Indies	40,798	175,106	United States	_	1,020
Costa Rica	937 382,180	4,630 1,719,082			
Other Foreign Countries	1,863	7,627	Total		45,292
Motol -	1 720 207		Iron Ore:	Tons.	
Total	1,732,387	7,398,536	United Kingdom	53,900	59,290
ļ.			Dominion of Canada	616,950	678,615
Herrings:			Holland United States	123,920	136,312
Frozen:	Barrels.		United States	85,350	93,885
Dominion of Canada United States	5,667	11,512	Total	880,120	968,132
United States	19,766	46,364	3 _ 1		
Total	25,433	57,876	Oil: (vd;	<i>a.</i>	
ĺ.			United Kingdom	Tuns. 2,185	154,325
			Australia	63	4,373
Pickled:	Barrels.		Dominion of Canada Germany	497	35,250
United Kingdom	3,783	11,550	France	101	7,609 1,160
Dominion of Canada	28,897	82,661	United States	2,332	165,191
British West Indies United States	2,162 8,909	6,915 $26,740$	Total		
Other Foreign Countries	ő	20,740	lotai	5,195	367,908
Total	43,756	127,887			
		,00,	Cod, Refined (Cod Liver): United Kingdom	Gallons.	10.00
	7-		Dominion of Canada	44,861	13,180 2,436
Athan hinds of Family	1		Other British Possessions	3,838	1,238
Other kinds of Merrings: Dominion of Canada		6,561	United States Other Foreign Countries	38,198	13,476
United States	_	44,702	Junes Potoign Counterjes	2,536	1,274
Total			Total	93,780	31,604
10001	_	51,263	Sec. 1 021 .		
ľ			Seal Oil: United Kingdom	Tuns, 2,243	104 (00
			Dominion of Canada	101	194,433 9,810
ling:	Quintals		Australia	1	67
Dominion of Canada	(112 lbs.). 1,025	3,053	Germany Belgium	86	8,600
British West Indies	86	3,033 812	United States	355 57	32,353 5,254
Foreign Countries	348	1,045	Other Foreign Countries	18	1,745
			-		-,,
Total	1,461	4,410	Total	2,861	252,262

No. 15,-QUANTITIES and VALUE of PRINCIPAL ARTICLES of DOMESTIC PRODUCE EXPORTED to VARIOUS COUNTRIES during the Year ended 30th June 1909-continued.

ARTICLES, AND COUNTRIES TO WHICH EXPORTED.	Quantities.	Value.	ARTICLES AND COUNTRIES TO WHICH EXPORTED.	Quantities.	Value.
Oil—cont. Whale Oil: United Kingdom Dominion of Canada United States Other Foreign Countries	Tuns. 1,583 130 69 14	Dollars. 118,110 10,377 1,970 1,069	Wood and Timber: Laths: United States	M. 2,667	Dollars. 4,136
Total Seal Skins, undressed : United Kingdom Dominion of Canada United States	1,796 No. 251,946 547 119,475	134,526 290,807 673 142,140	Lu.nber: United Kingdom Dominion of Canada St. Pierre United States Argentive Republic	M. feet 1,628 1,276 66 1,317 1,609	24,212 12,588 1,000 18,523 24,136
Total Whale Bone: United Kingdom Dominion of Canada	371,968 Tons. 54 821	433,620 4,974 8,871	Total	5,896	80,459
Total	875	13,845	TOTAL VALUE OF ALL ARTICLES OF DOMESTIC PRODUCE EXPORTED(a)	Dollars 10,705, £ 2,200,	

Note.—Conversions into £ sterling have been made at the rate of 4s. $1\frac{1}{3}d$. per dollar. (a) Including Exports from Labrador.

No. 16.—RATES and AMOUNT of CUSTOMS DUTIES levied on PRINCIPAL DUTIABLE ARTICLES IMPORTED during the Year ended 30th June 1909.

PRINCIPAL DUTIABLE ARTICLES.	RATES OF DUTY LEVIED DURING THE YEAR ENDED 30TH JUNE 1909.	AMOUNT RECEIVED.
IMPORT DUTIES.	Dollars. Cts.	Dollars.
Bacon, Hams, and Tongues	Smoke-cured, 3 cts. per Lb. and 10% ad val Dry, salted, or pickled, 2 cts. per Lb.	13,212
Beef, Salted per Barrel Beer and Ale:	\$1 including duty on the barrel.	29,854
In the Bottle per Gallon or 6 reputed Qts. In the Cask per Gallon	0 40 0 35	3,724 204
Butter and Butterine per l.b. Cabinet Ware ad val.		16,861 18,810
Canvas, Sails, and Tarpaulins ,, Cheese per Lb.	0 50/034	2,205 10,831
Clocks and Watches ad ral. Clothing, Ready made	35°/ ₀ 45°/ ₀	5,468 81,370
(Nee also "Offed Offedes")	Imported into Port of St. John's, Anthra-)
Coal per Ton	cite. \$1, other kinds, 70 cts.; Into other ports, all kinds, 50 cts. (c)	101,646
Coffee (except preparations and mixtures) per Lb.	Green, 5 cts.; roasted, 7 cts. 0 011 (d)	2,316 8,023
Ootton Fabrics ad ral. Dry Goods (b)	35°/, 35°/,	84,782 134,783
Carthon and China Ware (including) Drain Pipes)	30°/o and 40°/o	11,586
Fancy Goods	40%	15,042
Fishing Tackle	1) Lines and Twine, Free; Nets and Netting. 11 20% ad ral.	3,210
ruit:—Fresh, Dried, and Preserved	Fresh: Apples, 50 cts. per barrel; Other, 15% ad val. Dried: Apples, 2 cts. per lb. (c). Fruit in air-tight packages 35%, ad val.; Fruit preserved in spirits, 40% ad val.	49,601

(a) With an additional duty when imported from countries the fishermen of which have the privilege of taking codfish on all parts of the coast of Newfoundland and its Dependencies, and in which countries duties are or shall hereafter be levied upon fish, or the produce of the fisheries, exported from this Colony to such countries, as follows:—

No. 16.—RATES and Amount of Customs Duties levied on Principal Dutiable Articles Imported during the Year ended 30th June 1909—continued.

		YEAR ENDED 30TH JUNE 1909.	RECEIVED.
IMPORT DUTIES—cont.	ad val.	Dollars. ('ts. 30°/ _o and 40°/ _q (b)	<i>Dollars.</i> 14,144
Grain:—Oats per Bushel o		0 - 05 (a)	16,255
Froceries, general (c) ,	ad val.	Jams, Jollies and Preserves, 35% ad ral, and 6 cts. per reputed lb.; other groceries. (c) 35%	50,655
Hardware (including Nails), Cutlery, and other iron and steel manufactures. (See also Machinery.)	"	Ploughs and harrows, patented, 10%; not patented, 20%: Nails, \$ ct. to 1 ct. per lb.: Other, part, Free; part 5% to 40%.	101,358
Tinware	,,	45~/_	9,972 $25,487$
Hats and Caps	000 lbs.)	3 00 (a)	8,899
India Rubber Goods	ad val.	Rubber tyres for carriages, 20° :	33,667
Leather		Rough, undressed, imported for further dressing, 3 cts. per lb.; other, 20° to	47,196
Leather Wares (excluding Belting)	ad val.	(30°/ _o ad val.	48,045
Live Stock : Horses and Oxen (excluding Calves)	,.	20°/2	33,622
Machines and Machinery (including Locomotives)	,,	Part Free; part 10°/, to 35°/,.	41,072
Meats: Fresh	per Lb.	0 02	9,501
Medicines	ad ral.	30°/°(d)	26,758
Musical Instruments Oiled Clothes	,,	400/	6,747 8,540
Paints, Colours, and Varnishes	"	30°/ 30°/	24,382
Pork		Belly, Back, Family Mess and Loin, \$2 per barrel, including duty on the barrel; Pigs' Heads, Hocks, Feet, and Ribs, \$1 per barrel; Pigs' Feet preserved in vinegar, 35', ad val.; Other, \$1 50 cts.	44,208
Potatoes ne	er Bushel	per barrel, including duty on the barrel. (a) 0 10	9,486
Small Wares (handkerchiefs, velvets, velvets, velvets, ribbons, cottons, thread, &c.)	ad ral.	25°/ _o and 40°/ _o	78,963
Soup	"	(40°/0 to 11th June, 1909; then, Common Soap, 1½ cts. per lb.; other Soap and Soap Powders, 40°/0 ad val.	16,539
Spirits:			01.070
Brandy per Gall, not exceed	• 1	3 50 2 60	21,879 6,451
Rum ,. ,.	"	2 40	149,597
Whiskey ,, ,,	"	3 10	67,963
Sugar (Loaf, Cube, and Castor)	ver Lb.	White and granulated, 3 cts.; Brown, not	196,709
" Other (excluding Maple)	••	granulated, 2 cts.	}
Tea	ad ral.	33°/,	59,663
Tobacco: (a) Unmanufactured (c)		Leaf and Stems 40 cts. per lb. (if stripped or partly manufactured, an additional 5°/, ad val). Stems for the manufacture	25
Manufactured (including Snuff)		of Snuff, 50 cts. per 100 lbs. Snuff, 50 cts. per Lb.; Other, 33 cts. per Lb. and 6% ad val.	188,290
Cigars and Cigarettes		Cigars, \$10 per M. and 20% ad ral.; Cigarettes, \$6 per M. and 30% ad ral.	21,594
Woollen Goods : Dress goods (women's) &c	ad ral.	35°/ ₂	37,907
Flannels and Serges	11	35°/° 35°/°	5,705
Tweeds, Cloths, Doeskins, &c Wood:—Lumber: (f) Oak, Pitch Pine, Elm, Beech, Green.)	"	50 ⁻ / ₀	48,536 ገ
heart and Ironwood, under 5 ins.	er M. Feet	1 00	
Boards under 1 in. thick for manufacturing dories (not grooved, tongued, }	**	1 00	3,019
or planed)	**		1
Boards and planks, 1 in. thick, grooved. tongued, or planed		5 00	1
Other boards and planks, 1 in. thick	"	4 00	<u> </u>
		TOURT OF DUTY RECEIVED ON Dollars	2,390,968
		OUNT OF DUTY RECEIVED ON DOTTERS	

16189 S 5

Notes.—The importation of prison-made goods is prohibited.

Conversions into £ sterling have been made at the rate of 4s. 1\frac{1}{3}d. per dollar.

(a) See note (a) on previous page.

(b) Empty bottles, when imported by manufacturers for use in putting up the goods manufactured by them, 30% ad val.

(c) Including glucose, honey, fruit syrups, rolled oats, olive and salad oils, rice and sage flour, spices, condensed milk, pickles, &c.

(d) All medicinal preparations containing over 30% of alcohol, 50% ad val.

(e) The Customs returns show a large quantity of tobacco leaf imported "free of duty" for the purpose of manufacture within the Colony.

(f) Boards and planks of hardwood over 18 feet in length, when imported for shipbuilding, mast pieces of pitch pine, Oregon pine, or similar hardwood; also timber of hardwood for shipbuilding, upon certificates required by the Minister of Finance and Customs, Free.

No. 17.—Amount Deposited in and Withdrawn from the Government Savings Bank in each of the Years ended 31st December 1906, 1907, and 1908, with the Number of Depositors and the Amount standing to their Credit at the end of each of those Years.

					Amount.	
	YEA	RS.	NUMBER OF DEPOSITORS AT END OF YEAR.	Deposited (including interest).	Withdrawn.	Standing to Credit of Depositors at end of Year, including accrued interest.
1906			 6,364	Dollars. 678,710	Dollars. 415,008	Dollars. 2,188,793
1907	•••		 7,067	705,505	466,368	2,427,930
1908	•••		 7,381	697,007	493,487	2,631,450

No. 18.—Number of Post Offices, and Postal Telegraph and Telephone Revenue and Expenditure in each of the Years ended 30th June, 1906, 1907, and 1908.

¥7	S ENDI	ın 90-	T		NUMBER OF	Revi	enue.	Expen	OITURE.
IEAR	S ENDI	sb aui	Н Ј01	NE.	Post Offices.	Post Office.	Telegraphs.	Post Office.	Telegraphs.
1906					500	£ 16,087	£ 7,563	£ 61,976	£ 10,781
1907			•••		511	14,741	10,416	63,356	12,709
1908					535	16,115	10,385	64,832	16,030

No. 19.—ESTIMATED NUMBER of LETTERS, &c., DEALT WITH in each of the Years ended 30th June, 1906, 1907, and 1908.

V		0	^ T			ESPONDENCE DEALT W Received and Despate	
IEAR	S EN	DED 3	0тн Ј	UNE.	Letters and Post Cards.	Newspapers, Book Packets, Circulars, &c.	Parcels.
1906		•••			2,100,000	3,150,000	50,973
1907		•••			2,120,000	3,160,000	62,100
1908	•••	•••		;	2,370,000	3,170,000	77,622

MONEY ORDERS.—Particulars as to Money Orders issued and paid cannot be given.

No. 20.—LENGTH of TELEGRAPH and TELEPHONE LINES, open in each of the Years 1906, 1907, and 1908.

		Yea	RS.			Telegraphs, (a)	TELEPHONES.
1	906	 		•••		Miles of Line. 2,990	Miles of Wire.
1	907	 •••	•••	•••	}	2,990	350
1	908	 •••	•••			3,105	380

(a) For years ended 30th June.

No. 21.—STATISTICS of the Newfoundland Government Railways in each of the Years ended 30th June, 1906, 1907, and 1908 (so far as available).

[The figures for 1906 are extracted from a Return ordered to be printed by the House of Commons on August 23rd, 1907—No. 331 of 1907.]

YEAR	s eni	ED 30	тн Јо	NE.	LENGTH OF LINE.	Receipts.	WORKING EXPENSES.	COST OF CONSTRUCTION (OR ACQUISITION) AND EQUIPMENT.
1906 1907 1908					Miles. 637 635 635	£ 86,026 }	# 112,729 Not stated.	£ 2,372,208

Note.—The entire Government railway system, was leased under instrument dated July 21st, 1901, for 50 years to the Reid Newfoundland Company.

In addition to the above, there were also 21 miles of private lines open for traffic in each of the above-mentioned years, but details of receipts and expenses are not available.

No. 22.—STATISTICS of the FISHERIES for each of the Seasons 1906, 1907, and 1908. [From the Annual Reports of the Department of Fisheries.]

		_				1906.	1907.	1908.
			W	HALE	Fisheries	3.		
Vhales Captured:								
Sulphur Bottom	3	•••			No.	96	i) (26
Humpbacks	•••			•••	,,]	58	11 1	24
Finbacks		•••	•••	•••	,,	272	 } 481 {	345
Sperm	•••	•••	•••	•••	,,	1	il !!	I
Siehvals	•••	•••	•••	•••	,,	2	D (_
en					ľ	429	481	396
T	IATO	•••	•••	•••	,,	420	401	330
					}			
Products:								
Guano					Tons.	1,253	1,038	508
Carcass-bone			•••			718	1,137	533
Whale-finners (w	hale-bo		•••		,	44	1)	
Oil`	•••		•••	•••	Gallons.	537,011	496,862	420,848
				SEAL	FISHERIES			<u> </u>
								,
fen employed	•••				No.	4,061	3,685	3,579
Seals Caught:					1	•		
Number	•••	•••	•••	•••		341,836	245,051	213,863
Weight	•••	•••	٠.	(Tons nett.)	7,896	5,650	4,342
Value	•••	••	•••	•••	8	607,545	456,210	375,443

Note.—For further information as to the principal products of the Newfoundland Fisheries exported during the year ended 30th June, 1909, see Table No. 15, pp. 551-2.

No. 23.—EXTENT of LAND OCCUPIED, with PRODUCE of PRINCIPAL CROPS, according to the CENSUS taken in each of the Years 1891 and 1901.

			1	According to the Census o			
***************************************			i	1891.	1901.		
LAND OCCUPIED: In pasture In gardens			Acres	20,524 21,828	35,211 35,879		
Total area occupied			33	179,283	215,579		
PRODUCE OF PRINCIPAL CROPS:			Bushels	491	824		
Wheat and Barley Oats	•••	•••	,,	12,900	10,773		
Hay	•••	•••	Tons.	36,052	53,871		
Potatoes	•••	•••	Barrels	481,208 60,235	541,766 65,559		
Turnips Cabbage	•••	•••	Ileads	4,068,555	12,936,422		
Other root crops	•••	•••	Barrels	5,041	3,560		

Note.—Later agricultural statistics are not available.

No. 24.—Number of various Kinds of Live Stock, according to the Census taken in each of the Years 1891 and 1901.

		К	INDS (According to the Census of						
			1891,	1901.						
Horses Horned Sheep Swine Goats Fowls	Cattle								No. 6,139 23,828 60,853 32,023 8,715 127,631	No. 8,851 32,767 78,052 34,679 17,355 207,151

Note.—Later live stock particulars are not available.

MINING STATISTICS:—Large quantities of copper and iron ore are produced in the Colony, but full details, are not available. For particulars of the domestic exports of such ore, see Table No. 15, p. 551.

No. 25.—AVERAGE PRICES of VARIOUS ARTICLES at St. John's during the Year 1907.

[Extracted from information issued by the Emigrants' Information Office, London, in January, 1908.]

		RT(CLI	•			Average Prices.
	А	RICH	55.			1907.
Wheaten Bread Milk Butter Beef, Fresh Mutton ,,				p	art	6 cts. to 10 cts. 10 cts. 22 cts. to 35 cts. 12 cts. , 20 cts. 12 cts. , 20 cts.

Note.—The prices of other articles cannot be given. It is stated, however, that the cost of living is about the same as that in the United Kingdom.

Later information is not yet available.

No. 26.—Average Rates of Wages for various Descriptions of Labour at St. John's during the Year 1907.

[Extracted from information issued by the Emigrants' Information Office, London, in January, 1908.]

	D======			T			RATES OF WAGES.
	DESCRI	PTION	B OF	LABOUR	.		1907.
Domestic: Female Servan Farm Labourers		board				per Month per Annum Per Day	\$3 to \$10 \$120 70 cts. to \$1
Trades: Blacksmiths Boilormakers Carpenters Coopers Joiners Machinists Masons Miners Painters General Labou))))))))))))))))))))))))))	\$1 50 cts. to \$3 \$1 50 cts. to \$2 50 cts \$1 60 cts. to \$2 50 cts \$1 50 cts. to \$2 \$2 to \$3. \$2 to \$2 50 cts. \$3. \$1 50 cts. to \$2 50 cts \$1 50 cts. to \$2. \$1 to \$1 30 cts.

Note.—It is stated that the average rent of a working man's house containing 4 or 5 rooms varies from 75 cts. to \$1 50 cts. per week.

Board and lodging cost from \$2 50 cts to \$5 per week.

Later information is not yet available.

WEST INDIES: BAHAMAS.

No. 1.—Area, and Population of each Sex, according to the Census taken in each of the Years 1891 and 1901, and as estimated on 31st December, 1908.

4	Y	POPULATION.					
AREA.	YEARS.	Males.	Females.	TOTAL.			
Square Miles.	1891 (Census) 1901 ,,	22,555 25,000	25,010 28,735	47, 565 53,735			
	1908 (Estimated)	-	_	60 ,2 83			

No. 2.—Number of Births, Deaths, and Marriages, in each of the Years ended 31st December, 1906, 1907, and 1908.

	Yea	RS.	Births.	DEATHS.	Marriages,
1906			 2,217	1,250	472
1907	•••		 2,182	1,611	437
1908	•••	•••	 2,020	1,450	347

No. 3.—Number of Primary Schools, and of Scholars on the Rolls, and in Average Attendance in each of the Years ended 31st December 1906, 1907, and 1908.

Degramman an Go		Number o	11	LARS ON THE I	lorrs.	SCHOLARS				
DESCRIPTION OF SC	HOOL.	Schools.	Males.	Females.	Тотаь.	ATTENDANCE.				
				1906						
Government Aided Private Church of England Roman Catholic Private TOTAL	•••	46 16 27 3 16	3,232 576 747 211 138 4,904	2,928 489 832 268 188 4,705	6,160 1,065 1,579 479 326	4,592 651 886 Cannot be stated.				
			1907.							
Government Aided Private Church of England Roman Catholic Wesleyan Private		46 16 27 3 2 13	3,160 680 728 209 19 93	2,866 519 813 283 34 88 4,603	6,026 1,199 1,541 492 53 181	1,498 741 847 Cannot be stated.				
				1908.	,,,,,	1				
Government Aided Private Church of England Roman Catholic Wesloyan Privato		46 14 30 3 2	8,097 611 740 212 20 146	2,820 525 855 285 22 207	5,917 1,136 1,595 497 42 858	4,425 693 894 Cannot be stated,				
TOTAL		102	4,826	4,714	9,540	_				

Note .- There were also the following Secondary Schools :-

	ve	ARS.			NUMBER OF	SCHOLARS ON THE ROLLS.					
	11	ARS.			Schools.	Males.	Females.	TOTAL,			
1906		•••	•••		6	84	85	169			
1907	••		.:	••	4	68	75	143			
1908	••	••	••	••	4	80	74	154			

No. 4.—Number of Persons Apprehended or Summoned, Convicted, and Acquitted in each of the Years ended 31st December, 1906, 1907, and 1908

Number of Person	NB AP	PREHENDED	or Summone	D			{ 1906 1907 1908	2,591 2,751 2,562				
				Number of Persons Convicted.								
		YEARS.	For Prædial Larceny.	For other Offences against Property.	For Offences against the Person.	Other Offences.	Total.	of Persons Acquitted or DISCHARGED.				
	ſ	1906	25	96	291	1,442	1,854	648				
In Inferior Courts	{	1907	24	80	249	1,582	1,935	775				
	Ų	1908	52	130	250	1,444	1,876	652				
•	ſ	1906	2	4	9	6	21	(a) 13				
In Superior Courts	{	1907	9	2	10	4	25	18				
		1908	19	1	2	3	25	10				

⁽a) Including 1 prisoner found to be insane.

No. 5.—Total Gross Amount of Public Revenue and Expenditure in each of the Years ended 31st March, 1907, 1908, and 1909.

	1907.	1908.	1909.
	Y	ears ended 31st Marc	h.
REVENUE	£ 79,058	£ 89,694	£ 81,862
Expenditure (a)	71,087	79,686	99,655

⁽a) Inclusive of payments into the Sinking Fund for redemption of debt.

No. 6.—Gross Amount of the Various Branches of the Public Revenue and Expenditure during the Year ended 31st March, 1909.

Export	Branches of	Reven	UE.		GROSS AMOUNT.	BRANCHES OF EXPENDITURE.	A	Gross Mount.
Miscellaneous 418 , " Construction 9.778	Customs: Import Duties Export Light Dues Tonnage Dues Wharfage Dues Warchouse Charges Excise duty Real Property Tax Liquor Licences Other Taxes and Licences Fines and Forfeitures Fees of Office Post Office (a) Post Office (a) Contributions to Widows a Rents from Government P Market Rates and Tolls Interest on Loan to Tolgls Interest on investment of s Interest on Loan to Tolgle	oroperty orono Ex	hans Fr		£ . 65,492 . 17 . 69 . 250 . 82 . 170 . 641 . 703 . 3,127 . 1,731 . 3,896 . 145 . 100 . 296 . 413 . 720 . 47	Governor and Staff Legislative Council and House of Assembly Colonial Secretary's Department Receiver-General's Department Judicial Department		\$\\ 1,259\\ 1,670\\ 1,018\\ 3,056\\ 6,587\\ 1,076\\ 5,604\\ 1,911\\ 1,546\\ 9,243\\ 1,347\\ 1,000\\ 6,196\\ 2,022\\ 602\\ 506\\ 6,196\\ 6,196\\ 6,196\\ 6,196\\ 6,196\\ 6,196\\ 6,196\\ 7,380\\ 7,380\\ 7,380\\ 7,380\\
Miscollaneous 7.364	Miscellaneous	•••		•••	418	Miscellaneous	•••	9,778 7,364

⁽a) The sum of £300 is annually credited on account of "Stamp Duties" for various revenue services. The remaining revenue from Stamp Duties is included with "Post Office" revenue. For total Postal receipts, see Table No. 18, p. 565.

No. 7.—TOTAL AMOUNT of PUBLIC DEBT OUTSTANDING on 31st March of each of the Years, 1907, 1908, and 1909, with the RATES of INTEREST payable thereon.

RATES OF INTEREST.	A MOUNT OF	PUBLIC DEBT OUT ON 31st MARCH,	PSTANDING
	1907.	1908.	1909.
	£	£	£
4 Per Cent. (a)	. 78,126	78,126	78,126
4½ "	. 23,700	22,900	21,479
TOTAL	. 101,826	101,026	99,605

⁽a) Irrespective of the sums paid into a Sinking Fund for the redemption of this loan, amounting to 36,4811. on 31st March, 1909.

No. 8.—Number and Tonnage of British and Foreign Vessels Entered and Cleared in each of the Years ended 31st December, 1906, 1907, and 1908.

							ENTI	ERED.			CLEARED.							
		YEA	RS.		British.		Foreign,		TOTAL.		BRITISH.		Foreign.		TOTAL.			
					Vessels.	Tons.	Vessels.	Tons.	Vessels.	Tons.	Vessels.	Tons.	Vessels.	Tons.	Vessels.	Tons.		
1	906	•••	•••	•••	209	100,441	459	760,635	668	861,076	221	100,611	458	762,166	679	862,807		
1	907	•••			222	95,466	451	869,369	673	964,835	224	98,627	449	865,615	673	964,242		
19	908	•••	•••		193	76,526	296	591,390	489	667,916	197	74,989	208	591,409	495	666,398		

No. 9.—Number and Tonnage of Sailing and Steam Vessels of each Nation Entered and Cleared during the Year ended 31st December, 1908.

		ENTERED.							CLEARED.						
Nationality of Vessels.	SAILING.		STEAM.		TOTAL.		Sailing.		STEAM.		TOTAL.				
	Vessels.	Tons.	Vessels.	Tons.	Vessels.	Tons.	Vessels.	Tons.	Vessels.	Tons.	Vessels.	Tons.			
British	155	13,145	38	69,381	193	76,526	160	12,126	37	62,863	197	74,98			
Norwegian	_	-	1	1,958	1	1,958	-		1	1,958	1	1,95			
German	_	-	155	352,021	155	352,021			155	352,012	155	352,01			
American	25	4,870	101	232,401	126	237,271	25	4,870	101	232,403	126	237,27			
Dominican	1	8	_	-	1	8	1	8	_		1				
Haytian	, 13	132	_	_	13	132	15	158	-	-	15	15			
TOTAL	194	18,155	295	649,761	489	667,916	201	17,162	294	649,286	495	666,89			

No. 10.—Number and Tonnage of British and Foreign Vessels Entered and Cleared from and to Each Country, with Cargoes and in Ballast, during the year ended 31st December, 1908.

		With C	ARGOES.			In Ba	LLAST.		With (Cargoes .	AND IN B	ALLAST.
COUNTRIES FROM AND TO WHICH ENTERED OR CLEARED.	Brit	гівн.	For	EIGN.	Brit	ish.	Foreign.		Ввітівн.		Foreign,	
on omakab.	Vessels.	Tons.	Vessels.	Tons.	Vessels.	Tons.	Vessels.	Tons.	Vessels.	Tons.	Vessels.	Tons.
			1		ı———	ENTE	ERED.		·····		1	
British Possessions : Dominion of Canada West Indies British Honduras	13 39 1	26,322 2,919 2,389		70,194	_ 	- 4,396 -	- -	1,958	13 51 1	26,322 7,315 2,389		72,152
Foreign Countries: United States Cuba and Porto Rico.	78 1	8,310 15	185 21	366,043 63,384	22 9	13,311 529	3 4	256 12,390	100 10	21,621 544	188 25	366,299 75,774
Hayti Mexico South America United States of Colombia.	9 4 4 	104 8,657 9,566	18 9 2 25	6,520 24,522 4.413 41,710	_ 1 	- 8 	111	1111	10 4 -	8,657 9,566	18 9 2 25	6,520 24,522 4,413 41,710
TOTALS OF BRITISH AND OF FOREIGN.	149	53,282	288	576,786	44	18,244	8	14,604	193	76,526	296	591,390
TOTAL { Vessels Tons	<u> </u>	635,	437 068			32,	52 848			667,	489 916	
						CLEA	RED.					
British Possessions: Dominion of Canada West Indies British Honduras	1 21 1	2,074 2,978 2,389	- 8 -	17,781				107,042	1 68 1	2,074 3,799 2,889		124,773
Foreign Countries: United States Cuba Hayti Moxico South America	53 10 4 1 2	29,240 16,469 47 2,074 4,778	122 23 42 9	211,983 64,607 69,274 25,383	48 1 5 1 2	9,197 70 47 27 4,778	-32 -23 -	66,534 28,855	101 11 9 2	38,437 16,539 94 2,101 9,556	154 23 65 9	278,517 64,607 98,129 25,383
TOTALS OF BRITISH AND OF FOREIGN.	93	60,049	204	388,978	104	14,940	94	202,431	197	74,989	298	591,409
TOTAL (Vessels Tons	<u> </u>	297				198			495 666,398			

No. 11.—Number and Tonnage of Vessels Entered and Cleared, at each Port, with Cargoes and in Ballast, during the year ended 31st December, 1908.

			***************************************	ENTE	RED.			OLEARED.						
Роптв.		WITH C	ARGOES.	In Ba	LLAST.	Тот	AL.	With C	ARGOES.	In Ba	LLAST.	Тот	TAL.	
		Vessels.	Tons.	Vessels.	Tons.	Vessels.	Tons.	Vessels.	Tons.	Vessels.	Tons.	Vessels.	Tons,	
Abaco Biminis Crcoked Island Elouthera Exuma Harbour Island Inagua Nassau Ragged Island San Salvador		29 10 67 9 1 3 132 180 3	8,791 282 181,856 830 19 6,012 178,638 263,491 149	9 2 - 1 - - 9 29 1 1	528 40 ———————————————————————————————————	38 15 67 10 1 3 141 209 4	4,314 322 181,856 852 19 6,012 192,557 281,717 259 8	6 7	612 134 - 1,922 - 2,388 186,275 257,418 278	20 7 72 — — 4 31 64 —	1,997 141 180,610 — 648 7,016 26,959 —	26 14 72 15 - 8 151 205 4	2,609 275 180,610 1,922 3,036 193,291 284,377 278	
TOTAL	•••	487	635,068	52	32,848	489	667,916	297	449,027	198	217,871	495	666,398	

No. 12.—Total Value of the Imports and Exports of Merchandise and of Bullion and Specie in each of the Years ended 31st December, 1906, 1907, and 1908.

					Imports.		Exports.			
	YEAR	8.		Merchandise.	Bullion and Specie.	Total.	Merchandise.	Bullion and Specie.	TOTAL.	
1906				£ 313,386	£ 15,729	£ 329,115	£ 212,466	£ 9,459	£ 221,925	
1907		•••		367,750	5,187	372,937	230,303	7,929	238,232	
1908	•••		•••	367,126	2,364	369,490	179,501	4,057	183,558	

No. 13—TOTAL VALUE of IMPORTS and EXPORTS (including BULLION and SPECIE) from and to EACH COUNTRY, distinguishing the EXPORTS of DOMESTIC and OTHER PRODUCE, during the Year ended 31st December, 1908.

					Exports.	
COUNT	RIES.		Imports.	Produce of Bahamas.	Produce of other Countries.	Total.
United Kingdom British Possessions :		 •••	£ 93,5 3 8	£ 30,558	£	£ 30,558
Dominion of Canada British West Indies		 •••	8,152 6,635	429 101		429 101
TOTAL BRITISH	Possessions	 •••	14,787	530	_	530
Total British	EMPIRE	 •••	108,325	31,088	_	31,083
Foreign Countries: Russia Denmark Danish West Indies Germany Holland France Italy Greece United States Cuba Hayti Puerta Plata Mexico Central America South America Vessels wrecked (a) TOTAL FOREIGN		 	24 17 468 3,381 47 4 9 253,622 899 1,255 11 706 	12,846 1,660 9,814 701 119,841 238 — — — — — — — — — — — — — — — — — — —	7,683 -4 -23 -7,710	57 — 12,846 1,660 9,314 701 127,524 238 — 126 — 152,470 183,558

(a) Classed with 'Foreign Countries' in the original Trade returns.

No. 14.—QUANTITIES and VALUE of PRINCIPAL ARTICLES (including BULLION and SPECIE)
IMPORTED from VARIOUS COUNTRIES during the Year ended 31st December, 1908.

Artioles, and Countries whence Imported.	Quantities,	Value.	ARTIOLES, AND COUNTRIES WHENCE IMPORTED.	Quantities.	Value.
United States	Doz. Qts. 4,034 1,139 5,178	£ 1,148 361 1,509	Cheese: United Kingdom Dominion of Canada Holland United States Total	Lbs. 6,079 1,526 100 33,941 41,646	£ 166 46 14 1,056
United States	Galls. 4,804 1,429 6,238	542 240 782	Coal: United States	Tons, 2,664	2,882
Dominion of Canada	Lbs. 640 2,290 200	35 117 11	Coffee (Raw or Roasted): British West Indies United States Other Foreign Countries	Lbs, 16,608 65,934 28,896	259 2,166 367
Denmark United States	128,718 127,323	6,861	Total Corn Meal and Hominy: United States	111,498 **Barrels.** 16,150	14,375

No. 14.—QUANTITIES and VALUE of PRINCIPAL ARTICLES (including BULLION and SPECIE) IMPORTED from VARIOUS COUNTRIES during the Year ended 31st December, 1908—continued.

Articles, and Countries whence Imported.	Quantities.	Value.	Artioles, and Countries whence Imported.	Quantities.	Value.
Cotton Manufactures (see under "Goods subject to general ad ralorem duties" at end of Table).		,	Railway Materials: United States	<u></u>	£ 6,262
Electrical Appliances: United Kingdom United States	_	£ 19 10,002	Rope and Canvas : United Kingdom Dominion of Canada United States Vessels "wrecked"	=	1,503 206 3,010 17
Total		10,021	Vessels "wrecked"		4,736
Flour: British West Indies Dominion of Canada United States	Barrels. 4 617 42,836	4 627 40,519	Soap: United Kingdom Dominion of Canada	Lbs. 74,789 660	927 15
Total	43,457	41,150	United States Total	26:,170	1,937 2,879
Grain, &c.: Oats and Bran: Dominion of Canada United States	Bushels. 24,209 5,691	3,746 1,121	Spirits: Rum: British West Indies Hayti and Cuba	Gallons. 18,949 225	3,479 28
Total	29,900	4,867	Total	19,174	3,507
Rice: United Kingdom British West Indies United States Other Foreign Countries Total	Lbs. 2,121,784 112 19,278 250 2,141,424	10,844 1 133 8 10,986	Whiskey: United Kingdom { Gallons Dox.Qts.} Dominion of f Gallons Canada Dox.Qts. United States { Gallons Dox.Qts.} Danish West Indies ,,	796 1,194 12 55 382 56 3	511 1,163 12 57 131 62 3
Hardware (see under "Goods subject to general ad valorem duties" at end of Table).			Total { Gallons Doz. Qts.	1,190 1,308	654 1,285
Ice: United States	Tons. 2,548	1,688	Brandy, Gin, and other spirits: United Kingdom	Gallons. 429	256
Lard: Dominion of Canada United States	Lbs. 3,300 399,477	64 6,438	Holland United States Other Foreign Countries	20,136 183 92	3,166 66 18
Total	402,777	6,502	Total	20,840	3,506
Machinery (see also "Electrical Appliances"): United Kingdom Dominion of Canada United States	<u>-</u>	796 210 28,59 3	Sugar: Refined: United Kingdom Danish West Indies United States	<i>Lbs.</i> 5,117 50 378,495	39 1 2,676
Total	_	29,599	Total	383,662	2,716
Manures: United States Meats:	Barrels. 1,053	1,344	Unrefined: United Kingdom British West Indies United States	Lbs. 1,184,783 137,740 2,066	8,067 952 15
Salted or Cured: United Kingdom Dominion of Canada	Lbs. 26,749 2,951	634 106	Other Foreign Countries Total	1,829,600	9,075
United States Total	711,807	12,267	Tea: United Kingdom	Lbs. 9,808	608
Fresh: United States	Lbs. 149,542	5,197	United States Total	3,718	230 838
Oil: Kerusene: United States	Gallons. 125,768	4,208	Tobacco: Cigars and Cigarettes: United Kingdom British West Indies		638 25
Other kinds: United Kingdom Foreign Countries		1,559 555	Dominion of Canada United States Mexico Cuba	, <u> </u>	6 267 165 353
Total		2,114	Total		1,454
Printed matter: United Kingdom British West Indies United States	_	882 6 250	Other: United Kingdom United States Other Foreign Countries		400 5,131 186
Total	_	1,138	Total		5,717



No. 14.—QUANTITIES and VALUE of PRINCIPAL ARTICLES (including Bullion and Specie) IMPORTED from VARIOUS COUNTRIES during the Year ended 31st December, 1908—continued.

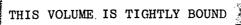
ARTICLES, AND COUNTRIES WHENCE IMPORTED.	Quantities.	Value.	ARTICLES, AND COUNTRIES WHENCE IMPORTED.	Quantities.	Value.
Wine: United Kingdom United States Other Foreign Countries Total	Gallons. 698 3,885 224 4,807	£ 332 786 30 1,148	Goods, &c.—cont. Earthenware, Glassware, Furniture, &c.: United Kingdom Dominion of Canada British West Indies United States	=	£ 7,1°7 1,315 155 26,012
Wood and Timber: Lumber: British West Indies Dominion of Canada United States "Wrecked, &c."	Feet. 4,075 6,029 778,957 217,331	17 40 3,946 420	Other Foreign Countries "Wreeked, &c." Total Tinware. Hardware, &c.: United Kingdom British Possessions		34,859 4,305 515
Total	1,006,392	4,423	United States Other Foreign Countries Total	=	11,918 9 16,747
Shingles: United States	No. 1,095,991	1.246	Preserved Fruits, Fish, Meats, Sc.: United Kingdom British Possessions United States Other Foreign Countries		9,610 72 11,306 118
Goods subject to general ad ralorem auties (a): Cotton, Woollen, Linen and			Total		21,106
Silk Goods: United Kingdom British Poseessions United States Other Foreign Countries	 	40,068 361 16,400 235	Bullion and Specie: Specie: United States TOTAL VALUE OF ALL	_	2,864
Total	-	57,064	ARTICLES IMPORTED ((INCLUDING BULLION) AND SPECIE)	£369	,490

(a) No further classification of the articles subject to ad valorem Import duties can be given.

No. 15.—QUANTITIES and VALUE of PRINCIPAL ARTICLES of DOMESTIC PRODUCE EXPORTED to VARIOUS COUNTRIES during the Year ended 31st December, 1908.

Articles, and Countries to which Exported.	Quantities.	Value.	ARTICLES, AND COUNTRIES TO WHICH EXPORTED.	Quantities.	Value.
Bahamas Hemp : United States	Lbs. 5,281,449	£ 42,627	Fruit—cont. Pine-apples, Preserved: United States	Cases. 59,839	£ 10,997
United States	Lbs. 38,618 104,538	676 1,493 2,169	Sponge : United Kingdom Dominion of Canada Russia Germany Holland France	Lbs. 486,912 50 51,161 147,161 8,896 72,780	21,987 15 5 7 12,788 1,632 9,314
Cotton, Raw: United Kingdom	. Lbs., 13,090	319	Italy United States Total	19,712 865,568 1,601,553	701 47,722 94,161
Fruit: Grape Fruit: United States	No. 276,576	1,264	Turtle Shell: United Kingdom	Lbs. 7,273	7,498
Oranges: Dominion of Canada United States		319 93	Wood and Timber: United Kingdom United States Cuba	 	77 1,302 288
Total	465,059	412		_	1,617
Pine-apples: United States	Dozon. 118,526	11,856	TOTAL VALUE OF ALL ARTICLES OF DOMESTIC PRODUCE EXPORTED	£175	,848

(a) Sio in original.



No. 16.—RATES and AMOUNT of CUSTOMS DUTIES levied on PRINCIPAL DUTIABLE ARTICLES IMPORTED and on ALL DUTIABLE ARTICLES EXPORTED during the Year ended 31st December,

DUTIABLE AR	RTICLES.			RATES OF D DURING THE 31ST DECEM	YEAR ENDED	AMOUNT RECEIVED
IMPORT DU	TIES.		····			£
Ale and Porter			per Gall.	õ	$egin{array}{ccc} s. & d. \ 1 & 0 \end{array}$	828
Butter			ad val.	20	%	1,337
Coffee : Raw		•••		8s. per 100 lbs. to then 1d 12s. per 100 lbs. to	. per lb.	465
Roasted or prepared	•••	•••		then 13d	-	1,588
Corn Meal and Hominy	•••	•••	per Barrel		2 0	1
Flour, Wheaten and Rye	•••	••	"		3 6	7,567
Grain, Rice	••• •••	•••	per 100 Lbs.	0 :	2 0	2,126
Lard		•••	$per\ Lb.$	0 (0 1	1,672
Meat, Salted or Cured	· ··	•••	per 100 Lbs.	•	6 0	2,119
Oil, Kerosene		•••	per Gall.	0	0 3 (a)	1,366
Spirits: Brandy		pe per doz.	per Gall, r proof Gall, reputed Qts, r proof Gall,	0 6	0 0 5 0(b) 6 0(b) 2 0 }	104 5,475 1,205 4,673
0		-	per 100 Lbs.		1908, then 6s.	1,181
43 43 3777.14		•			3 0	1,981
<i>"</i>		•••	**	,		2,001
Tobacco: Unmanufactured Manufactured, Fine Cut , Other			per Lb. ad val. per Lb.	40	0 3 0 6 }	658 2,3 32
Cigars and Cigarettes		•••	<u></u>	Cigars, 4s. 2	d. per 100; } 40% ad val.	410
Wood and Timber: (0) Lumber, dressed, and other kinds Goods Unenumerated in Tariff: Cotton, Woollen, Linen, and Silk (ver 1,000 Ft.	0 10 Glass bottles (en (or syphon b	0 0	497 10,599
Earthenware, Glassware, Furnitur			1	l electrical app	paratus, copper ils, machinery,	5,903
	•		ad ral.	} railway and	tramway ma- }	1,969
Tinware, Hardware, &c	•••			fresh meat, d	gs for graves, ead poultry or	3,760
Preserved Fruits, Fish, Meats, &c.	•••	•••	J	windmill pur other, 20%.	roofing, and nps, Free; all	(3,100
TOTAL AMOUNT OF DUTY	RECEIV	ved " on	ALL ARTICL			65,492
				From 1st Jan., 1908, to 7th June, 1908.	From 8th June, 1908, to 31st Dec., 1908.	Amount Paid int
EXPORT DU	TIES. 	•••	per Ton	s, d, 2 0	s. d. 10 0	£
Cave and other Earths			٠,,,	2 0	10 6	
Slips, Suckers, and tops of Pineappl of planting	les for pu		} per 100	10 0	_	17
Any living Slip, Sucker, or top of detached from the Pineapple or S			} Each		0 11	
Wrecked goods			ad val.	13%	11%	
TOTAL AMOUNT OF EXPO	or Dur	TEG DA	ID INTO THE	TOPASHDY	l	17

⁽a) A drawback of 90% was allowed upon kerosene oil, when used as fuel for working an oil or gas engine.
(b) And ¼, per gall, for every degree over proof according to Sykes' hydrometer.
(c) A rebate of the duty was allowed upon "lumber used in fitting up vessels for the reception of native fruit to be exported from the Colony."
(d) Goods "not originally shipped with the intention of being brought into the Colony, however subsequently they "may be imported, and when the requisite information for perfect entry of the same as to the cost or value in the country "of production or place at which they were originally shipped cannot be ascertained or obtained," were charged a duty of 33½% on the value at the port of entry, or on the price realised at auction.



No. 17.—AMOUNT DEPOSITED in and WITHDRAWN from the GOVERNMENT SAVINGS BANK in each of the Years ended 30th June, 1906, 1907, and 1908 with the Number of Depositors and AMOUNT standing to their CREDIT at the end of each of those Years.

							AMOUNT.	
		s endi			Number of Depositors.	Deposited.	Withdrawn,	Standing to Credit of Depositors at end of Year (including Accrued Interest).
1906				٠٠.	1,971	£ 9,791	£ 8,580	£ 25,196
1907	•••		•••		2,151	11,927	8,002	29,750
1908		•••	•••	•••	2,297	13,264	12,104	31,628

No. 18—Number of Post Offices and Revenue and Expenditure of the Post Office and of the Telegraph Department in each of the Years ended 31st March, 1907, 1908, and 1909.

Varia	Number	Rev	ENUE.	Expenditure.			
YEARS ENDED 31ST MARG	POST OFFICES.	Post Office.	Telegraph Department.	Post Office (a).	Telegraph Depart- ment.		
1907	. 35	£ 3,831	£ 1,285	£ 6,796	£ 552		
1908 1909	90	3,820 3,485	1,248 1,668	7,396 7,242	545 548		

(a) Including the cost of conveyance of Mails beyond the Colony.

No. 19.—ESTIMATED NUMBER of LETTERS, POST CARDS, &c., DEALT WITH in each of the Years ended 31st March, 1907, 1908, and 1909.

Delivery.	YEARS ENDED 31ST MARCH.	Letters.	POST CARDS.	NEWSPAPERS, BOOKS, SAMPLES, AND CIRCULARS.	PAROELS.	TELEGRAMS.
	1907	No. 72,323	No. 3,060	No. 24,566	No.	No. 688
Internal	1908	86,846	3,803	27,609		349
Į	1909	89,718	3,480	28,432	_	-
ſ	1907	292,535	49,920	96,434	5,807	3,148
External (from and to places abroad)	1908	362,879	56,575	107,096	6,347	3,499
	1909	368,663	48,909	117,128	6,364	4,251
	1907	364,858	52,980	121,000	5,807	3,836
TOTAL	1908	449,725	60,378	134,705	6,347	3,848
	1909	458,381	52,389	145,560	6,364	4,251

No. 20.—NUMBER of MONEY ORDER OFFICES and AMOUNT of MONEY ORDER TRANSACTIONS between the Colony and Places Abroad in each of the Years ended 31st March, 1907, 1908, and 1909.

				Ам	опит он М	Ioney Ord	ers.		
YEARS ENDED	NUMBER OF MONEY		Issued in ti	ie Colony			PAID IN TH	E COLONY.	
31st March.	ORDER OFFICES.		Payabl	le in			Issue	l in	
			British Possessions.	United States.	Total.	United Kingdom.	British Possessions.	United States.	Total.
		£	£	£	£	£	£	£	£
1907	1	892	_	1,091	1,983	441	_	1,121	1,562
1908	3	1,079	199	2,521	3,799	189	66	1.616	1,871
1909	3	1,221	198	3,763	5,182	336	51	1,354	1,741

Note.—British Postal Orders were issued and paid in the Colony in the undermentioned years as follows:—

	Vont	ende	4 310+	Postal Orders.			
	1000	onuc	Q ./100	14410	***	Issued.	Paid
1908						 £ 670	£ £ £ 185
1909						 640	164

No. 21.—TELEGRAPHS AND TELEPHONES.—There is a Government Telegraph line from Nassau to Jupiter, Florida—the length of land line being 6 miles and of the submarine cable 211 knots. For receipts and expenses, see Table No. 18 on the previous page.

There is also a Government Telephone system in Nassau, the particulars for which are as

follows:

Years	onded :	Slot M	nroh		Telephones.							
lears	enucu	0150 11	aton.	Longth of Wire.	Receipts.	Expenses.						
1908			•••	Miles.	£ 683	£ 417						
1909	•••	•••	•••	115	918	532						

RAILWAYS .- There are no Railways in the Colony.

AGRICULTURE:—Statistics of acreage and production of the various crops are not available. It is stated however, in the Bahamas Blue Book for 1908-9 that it is estimated that there are 26,000 acres under cultivation with sisal, and 3,000 acres with pineapples, and that the cultivation of the control of the state of t tion of the orange and grape-fruit has been considerably extended.

For quantities and values of principal Colonial products exported, see Table No. 15, p. 563.

LIVE STOCK,-Information not available.

n [

No. 22.—Average Prices of Various Articles of Use or Consumption in each of the Years 1906, 1907, and 1908.

				Arti	ar 110					AVERAGE PRICES.
				ARTI	CLES.					1906-7-8.
Beef Beer Bread,							 per	per Lb. Qt. Bottle per Lb.		£ s. d. 10d. to 1s. 1s. to 1s. 3d. 0 0 3
Butter	, Fresi Salt	n	•••	•••	•••			"	1	0 2 0 1s. to 1s. 9d. in 1906-7; 10d. to 1s. 9d. in 1908.
Cheese Coffee Flour, Live S	 Whea	 ten			•••	 per	 Barrel (" of 196 Lbs.		1s. to 1s. 3d. 1s. to 2s. 23s. to 28s.
Go Ho	ats orned	 Cattl	e (Nati	 ve)		•••		Each "		4s. to 14s. 4l. to 10l.
Sh	orses leep vine				···	•••	 	per Lb.		6l. to 20l. 5s. to 16s. 0 0 3
Milk Muttor	•••					•••		per Qt. per Lb.		6d. to 8d. 8d. to 10d.
Pork Rice Salt		•••				•••	1	per "Qt. ver Bushel		7 d , to 8 d , 3 $\frac{1}{2}d$, to 4 d , 0 0 9
Spirits Sugar	, Bran							Qt. Bottle per Lb.		6s, to 8s. 3d, to 4d.
Tea Tobacc Turtle		•••	•••	•••		•••	•••	"		3s, 6d, to 4s. 1s, to 6s. 4d, to 9d,
Wine	•••	•••	•••	•••		•••		Qt. Bottle	1	2s, to 8s.

No. 23.—Average Rates of Wages for various Descriptions of Labour in each of the Years 1906, 1907, and 1908.

D			T				RATES OF WAGE
DE	SORIP	rions	OF LIA	BOUR.	 		1906-7-8.
Prædial					 1	per Day per Annum	1s, to 2s, 6l, to 10l,
Trades					 	per Day	(W. L. O. 1. 2000

WEST INDIES:—TURK'S AND CAICOS ISLANDS.

No. 1.—Area, and Total Population of Each Sex according to the Census taken in each of the Years 1891 and 1901 and as estimated at the end of 1908.

			Population.										
Area.	Area. Years.		White.			Coloured.		Total.					
		Males.	Females.	Total.	Males.	Females.	Total.	Males. Females.		Total.			
Sq. miles.	1891 (Census)	164 150	205 192	369 342	2,047 2,258	2,328 2,687	4,375 4,945	2,211 2,408	2,533 2,879	4,744 5,287			
	(1908 (Estimated)		_	Cannot 1	be stated.			2,423	2,899	5,322			

No. 2.—Number of Births, Deaths, and Marriages in each of the Years 1906, 1907, and 1908.

	907			Births.	DEATHS.	Marriages.		
1906	•••			190	107	44		
1907			•••	238	122	26		
1908	•••	•••	•••	164	159	26		

No. 3.—Number of Government Schools and of Scholars on the Rolls and in Average Attendance in each of the Years 1906, 1907, and 1908.

			Number of	` So	HOLARS ON THE ROI	ıls.	Average
1			Schools.	Males.	Females.	Total.	ATTENDANCE.
1906			7	486	311	777	569
1907	•••	•••	7	487	350	787	547
1908		•••	7	431	358	789	598

Note.—There were also 3 Private Schools, with 204 scholars on the rolls in 1906, 157 in 1907, and 126 in 1908.

No. 4.—Number of Persons Apprehended or Summoned, Convicted, and Acquitted in each of the Years 1906, 1907, and 1908.

NUMBER OF PERSONS APER	Number of Persons Apprehended or Summoned												
				Number of									
	YEARS.	For Prædial Larceny.	For other Offences against Property.	For Offences against the Person.	For other Offences.	Total.	PERSONS ACQUITTED OR DISCHARGED.						
In Inferior Courts {	1906 1907 1908	1 18 6	13 3 23	27 34 24	93 107 107	184 157 160	24 44 40						
In Superior Courts	1906 1907 1908	=	1 -	2 1	- 3	2 2 3	<u>5</u>						



No. 5.—Total Gross Amount of Public Revenue and Expenditure in each of the Years 1906, 1907, and 1908.

	1906.	1907.	1908.		
REVENUE EXPENDITURE	 £ 6,810 7,080	£ 7,391 7,119	£ 7,404 (a) 7,430		

(a) Exclusive of £4,000 which was taken from the Reserve Fund for relief on account of the hurricane of September 12th 1908.

No. 6.—Gross Amount of the various Branches of Public Revenue and Expenditure during the Year 1908.

BRANCHES OF REVENUE.	Gross Amount.	Branches of Expenditure.	Gross Amount.
Customs: Import Duties	£ 3,731 1,542 812 262 165 432 185 267 8	Police and Gaols Medical Department Poor Relief Education Public Works Department , Recurrent Extraordinary Post Office and Conveyance of Mails Pensions Lighthouse Department Cost of Remittances	511 713 565 267 600 452 429 247 185 418 248
Тотал	7,404	Registration and Vaccination Public Market	. 21 . 792

(a) See note (a) to the previous Table.

Public Debt-1906-7-8-Nil.

No. 7.—Number and Tonnage of British and Foreign Vessels Entered and Cleared in each of the Years 1906, 1907, and 1908.

					ENTI	ered.			CLEARED.						
YE	YEARS. BRITISH.		rish.	For	EION.	Тот	TOTAL.		British.		BIGN,	Tou	AL,		
			Vessels.	Tons.	Vessels.	Tons.	Vessels.	Tons.	Vessels.	Tons.	Vessels.	Tons.	Vessels.	Tons.	
1906			191	56,680	181	123,046	322	179,676	187	56,539	134	121,745	321	178,284	
1907		•••	182	59,236	143	112,893	325	172,129	198	59,978	146	113,356	339	173,834	
1908	•••	,,,	176	61,859	186	144,595	362	206,454	181	61,097	158	142,558	344	203,655	

No. 8.—Number and Tonnage of Sailing and Steam Vessels, of each Nation, Entered and Cleared during the Year 1908.

			ENTE	RED.		CLEARED.						
Nationality of Vessels.	SAILING,		Steam,		TOTAL.		Sailing.		STRAM.		TOTAL.	
	Vessels.	Tons.	Vessels.	Tons.	Vessels.	Tons.	Vessels.	Tons.	Veasels,	Tons.	Vessels.	Tons.
British Norwegian French American (U.S.) Haytian Dominican Republic	160 	16,899 3,758 22,459 607 161	16 25 - 50	44,283 18,426 	176 25 11 79 88 17	61,182 18,426 3,758 122,162 607 161	166 11 29 34 17	16,014 3,758 22,332 363 161	15 25 - 50	45,083 18,426 99,046	181 25 11 79 34 17	61,097 18,426 3,758 121,378 363 161
TOTAL	255	43,894	91	162,412	346	206,296	257	42,628	90	163,561 (a)	347	206,189 (a)

Note.—There are several discrepancies between the figures given for both British and Foreign vessels, entered and cleared, in the Nationality, Country, and Port Tables in the original shipping returns.

(a) Sio in original.

No. 9.—Number and Tonnage of British and Foreign Vessels Entered and Cleared from and to each Country, with Cargoes and in Ballast, during the Year 1908.

Countries		With (Cargoes.			In Ba	LLAST.	A-111	With (Cargoes	AND IN	Ballast	
PROM AND TO WHICH ENTERED OR CLEARED.	BRI	TISH.	For	EIGN.	Brr	rish.	For	EIGN.	Bri	TISH.	For	EIGN.	
	Vessels.	Tous.	Vessels.	Tons.	Vessels.	Tons.	Vessels.	Tons.	Vessels.	Tons.	Vessels.	Tons.	
						ENT	ERED.						
United Kingdom	12	42,252	_	_	_	_	Ī –		12	42,252	_	_	
British Possessions: "Africa"	_	_		_		_	1	1,068	_	_	1	1,068	
Dominion of Canada.	2	1,032	13	9,566	-	_	2	1,507	2	1,032	15	11,073	
Bermuda	2	118	-	-		_	_	_	2	118	_	_	
Bahamas	12	108	16	150	7	52	_	-	19	160	16	150	
St. Vincent	_		-	-	1	271	_	- 1	1	271	l –		
Jamaica	13	2,594	11	8,118	4	1,209	_	_	17	3,803	11	8,118	
Barbados	1	59	_	_	6	3,199	4	3,802	7	3,258	4	3,802	
Grenada			_	_	1	185	 _	_	1	135	ļ _	_	
Trinidad		_	_	_	5	1,277	_	_	5	1,277	_	_	
Foreign Countries : Danish West Indies	_	_	_	_	1	135	_	_	1	135		_	
French Possessions		_		_	2	396	12	3,857	2	396	12	3,857	
Canary Islands					1	335		0,001	1	335	12	3,001	
United States			26	51,989	1	278	4	2,909	1	278			
		_	20	01,505	1		*	2,909			30	54,898	
n n.	1	99	_	_	39	100		-	1	100			
						5,349	17	13,082	40	5,448	17	13,082	
Hayti	58	482	36	578	1	21.9	2	34	59	771	38	607	
St. Domingo	_	-	40	47,207	3	558	1	11	3	558	41	47,218	
Colombia	-	-	_	_	-	-	1	722	-	-	1	722	
South America					2	1,532			2	1,532			
AND OF FOREIGN	101	46,744	142	117,603	75	15,115	44	25,992	176	61,859	186	144,595	
TOTAL (Vessels			248	9,	119				362				
Tons		164,	347		42,107				206,454				
	~					OLEA	RED.						
British Possessions :	 -				i	<u> </u>						1	
Dominion of Canada.	43	5,640	12	8,856]	-		43	5,640	12	8,856	
Newfoundland	1	210	-	_	-	}	_		1	210	_	_	
Bermuda	3	167	-						3	167	_		
Bahamas	4	30			12	152	_	_	16	182	_	_	
Jamaica	27	45,083	12	8,848	_	_	_	_	27	45,083	12	8,848	
Foreign Countries : St. Pierre	_	_	8	1,224	_	_	_		_		8	1,224	
United States	26	9,260	55	73,080	,				26	9,260	55	73,080	
Hayti	63	528	33	350	1	5	3	18	54	588	36	368	
St. Domingo	1	22	89	50,160	_ ^		1	13	1	22	40	50,182	
TOTALS OF BRITISH AND OF FOREIGN	168	60,940		142,527	13	157	4	31	181	61,097	168	142,558	
) ·	<u> </u>						17				√	1	
TOTAL Vessels	i 1						17				344		
(Tons		203,4	:07				188	[208,	6 55		

Note.-See the note to the previous Table.

No. 10.—NUMBER and TONNAGE of VESSELS ENTERED and CLEARED at EACH PORT, with CARGOES and in BALLAST, during the Year 1908.

			ENTE	ERED.					CLEA	RED.		
Ports.	WITH C	ARGOES.	In Ba	LLAST.	Tor	TAL.	With C	ARGOES.	In Ba	LLAST.	Ton	AL.
	Vessels.	Tons.	Vessels.	Tons.	Vessels.	Tons.	Vessels.	Tons.	Vessels.	Ton≈.	Vessels.	Tens.
Grand Turk	134	153,296	35	11,076	169	164,372	175	170,765	2	23	177	170,788
Salt Cay	22	305	41	12,897	63	13,202	42	11,763	5	36	47	11,799
Cockburn } Harbour }	74	1,180	43	18,134	117	19,314	110	20,939	10	129	120	21,068
TOTAL	230	154,781	119	42,107	349	196,888	327	203,467	17	188	344	203,655

Note.-See the note to Table No. S.

No. 11.—Total Value of the Imports and Exports of Merchandise and of Bullion and Specie in each of the Years 1906, 1907, and 1908.

					Imports.		Exports.			
	YEAR	s.		Merchandise.	Bullion and Specie.	TOTAL.	Merchandise.	Bullion and Specie.	TOTAL.	
1906	•••			£ 26,469	£ 1,103	£ 27,572	£ 24,940	£	£ 24,940	
1907	•••	•••	•••	26,960	700	27,660	23,817	_	23,817	
1908	•••	•••	•••	24,427	-	24,427	24,591	207	24,798	

No. 12.—TOTAL VALUE of IMPORTS and EXPORTS (including BULLION and SPECIE) from and to EACH COUNTRY, distinguishing the EXPORTS of DOMESTIC and other PRODUCE, during the Year 1908.

			EXPORTS.	
COUNTRIES,	IMPORTS.	Produce of Turk's and Caicos Islands.	Produce of other Countries.	TOTAL.
United Kingdom	£ 4,913	£ 391	£	£ 891
British Possessions: Dominion of Canada Newfoundland Bermuda	4,748 	2,681 328 39 — 868	254 — —	2,935 928 89 — 868
TOTAL BRITISH POSSESSIONS	7,008	3,916	254	4,170
TOTAL BRITISH EMFIRE	11,921	4,307	254	4,561
Foreign Countries: Holland	77 7 10,814 1,206 398 4		518 303 68 —	939 18,671 1,212 115 —
Тотаь	24,427	28,665	1,133	24,798

No. 13.—QUANTITIES and VALUE of PRINCIPAL ARTICLES (including BULLION and SPECIE)
. IMPORTED from VARIOUS COUNTRIES during the Year 1908.

			,		
ARTICLES, AND COUNTRIES WHENCE IMPORTED.	Quantities.	Value.	Artioles, and Countries whence Imported.	Quantities.	Value.
Apparel, Wearing: United Kingdom British Possessions Foreign Countries	=	£ 200 111 75	Cocoa and Chocolate: United States		£ 214
Total		286	Coffee : Jamaica	Lbs. 50	` 1
Beans and Peas: Dominion of Canada United States San Demingo	=	104 299 2	Hayti Total	7,200	78
Total	_	405	Confectionery: United Kingdom		16
Beer and Ale: United Kingdom British Possessions United States	Gallons. 753 698 289	79 54 46	Dominion of Canada United States Total		25 90 131
Total	1,740	179	Cordage: United Kingdom		13
Books, pamphlets, and printed matter: United Kingdom British Possessions		44 4	Dominion of Canada United States		35 253 301
United States		1	1041	-	
Total Boots and Shoes: United Kingdom British Possessions United States		48 48 12 844	Cotton Goods: United Kingdom British Possessions United States Hayti and St. Domingo	 	1,169 127 1,778 40
Hayti and St. Dominge Total		17	Total		3,114
Bran : Dominion of Canada Jamaica United States Total	Bags. 439 2 324		Fish of all kinds: Dominion of Canada United States Total		405 4 400
Bread and Biscuits: United Kingdom Dominion of Canada Other British Possessions United States Total	Lbs. 1,254 22,314 26, 15,889	• 37 291 1 188 (a) 417	Flour and Meal: Wheat Flour: Dominion of Canada Jamaica United States St. Domingo	Barrels, 510 134 1,749 10	481 165 1,725 10
Butter: United Kingdom Dominion of Canada United States St. Domingo	Lhs, 280 8,470 4,023 614	9 412 194 31	Indian Corn Meal: British Possessions United States	Barrels. 47 610	35 464
Total	13,387	648	. Total	657	499
Cheese: United Kingdom Dominion of Canada United States	<i>Lbs.</i> 26 5,546 1,398	2 164 43	Hominy and Samp: United States	Barrels. 495	401
Total Coal and other Fuel: United Kingdom British Possessions	6,970 	209 7 2	Fruit (Fresh): British Possessions United States		18 20
Foreign Countries			Hayti St. Domingo		380 30
rotal	_	10			448

(a) Sie in original.

No. 13.—QUANTITIES and VALUE of PRINCIPAL ARTICLES (including Bullion and Specie) IMPORTED from VARIOUS COUNTRIES during the Year 1908—continued.

ARTIOLES, AND COUNTRIES WHENCE IMPORTED.	Quantities.	Value.	ARTICLES, AND COUNTRIES WHENCE IMPORTED.	Quantities.	Value.
Grain: Indian Corn or Maize: British Possessions United States Hayti and St. Domingo	Bags. 138 560 787	£ 51 163 303	Medicines, Drugs, and Medicinal Preparations: United Kingdom Bermuda	_	£ 66
Total	1,475	517	Foreign Countries Total		196
Oats: Dominion of Canada Jamaica United States Total	Bags. 477 7 229	215 4 150 369	Milk, Condensed: United Kingdom British Possessions United States Total		239 27 419 685
Rice: United Kingdom British Possessione United States St. Domingo Total	Lbs. 80,740 13,604 125,703 91 220,138	362 84 836 1	Molasses and Syrup (see nuder "Sugar"). Oil: Petrolenm and Kerosene: United Kingdom Janaica United States St. Domingo Total	(fallons. 30 196 11,698 17	11 419 1
Millinery: United Kingdom British Possessions United States Total	-	395 16 168 519	Paper and Stationery (secalsounder Books, So.): United Kingdom Dominion of Canada United States Total	= = =	62 21 130
Hay: Dominion of Canada United States	Bales. 375 1	70	Soap:	Lbs.	
Total Hominy and Samp (*** *under "Flour"):	976 	70	United Kingdom British Possessions United States Total	4,034 1,604 37,730 43,368	38 17 287 ——————————————————————————————————
Lard: British Possessions United States Hayti and St. Domingo Total Machinery: (a)	Lbs. 660 53,738 1,578 55,976	16 792 26 884	Spirits: Brandy, Gin, Rum, and Whiskey: United Kingdom British Possessions Foreign Countries Total	Gallons. 59b 1,379 428 2,402	185 281 99 568
United Kingdom Dominion of Canada United States Total	——————————————————————————————————————	45 460 168	Sugar: Refined: United Kingdom Dominion of Canada United States	Lbs. 17,722 3,184 27,601	112 26 193
Meat: Baoon and Hams: British Possessions United States St. Domingo	<i>Lbs.</i> 525 19,956 20	17 418 1	Total Unrefined: Jamaica	18,507 Lbs. 110,201	772
Total	20,501	436	St. Domingo Total	18,808	874
Beef and Pork, Wet, Salted or Cured: British Possessions United States St. Domingo	Lbs. 6,220 74,989 1,682	90 1,257 27	Molasses, Syrup, and Honey: United Kingdom United States Hayti and St. Domingo	Gallons. 146 121 1,311	6 8 66
Total	82,835	1,388	Total	1,578	80

⁽a) Including Sewing and Typewriting Machines.

No. 13.—QUANTITIES and VALUE of PRINCIPAL ARTICLES (including Bullion and Specie) Imported from various Countries during the Year 1908—continued.

Quantities.	Value.	ARTIGLES, AND GOUNTRIES WHENCE IMPORTED.	Quantities.	Value.
Lbs. 1,558 653 341	£ 69 35 28	Wood and Timber : Lumber : Patitub Democripus	Feet.	£ 1,292
2,552	132	United States Porto Rico	8,557 561	55 4
Lbs. 2 9,197 1,263	356 21	Total	406,419	1,351
10,462	377	Shingles : Dominion of Canada	Feet. 837,250	399
=	20 21 15	Woollen and Worsted Goods:		-
-	56	United Kingdom British Possessions	=	193 3 6
Lbs. 77 19 45	9 3 7	Total		202
141	19	Bullion and Specie :	Ni	ì.
=	189 104 308 601	TOTAL VALUE OF ALL ARTICLES IMPORTED (INCLUDING BULLION AND SPECIE)	£24,	427
	Lbs. 1,558 653 341 2,552 Lbs. 2 9,197 1,263 10,462 Lbr	Lbs. £ 1,558 69 663 35 341 28 2,552 132 Lbs. 2 9,197 356 1,263 21 10,462 377	Quantities. Value. COUNTRIES WHENCE IMPORTED. Lbs. £ 1,558 69 653 35 341 28 2,552 132 British Possessions Porto Rico Porto Rico Porto Rico Total Shingles: Dominion of Canada Dominion of Canada Lbs. Woollen and Worsted Goods: United Kingdom Foreign Countries Foreign Countries Foreign Countries Bullion and Specie: - 189 - 104 - 104 - 104 - ARTIGLES IMPORTED ARTIGLES IMPORTED	Quantities. Value. COUNTRIES WHENCE IMPORTED. Quantities. Lbs. £ 1,558 653 341 28 Lumber: British Possessions 397,301 United States 8,557 Porto Rico 561 Lbs. _ 2,552 132 United States 8,557 Porto Rico 561 Lbs. _ 29,197 356 1,263 21 10,462 377 Shingles: Dominion of Canada 837,250 _

No. 14.—QUANTITIES and VALUE of PRINCIPAL ARTICLES of DOMESTIC PRODUCE EXPORTED to VARIOUS COUNTRIES during the Year 1908.

ARTICLES, AND COUNTRIES TO WHICH EXPORTED.	Quantities.	Value.	ARTIGLES, AND COUNTRIES TO WHICH EXPORTED.	Quantities.	Value.
Conches, Dried: Hayti	No. 724,050	£ 707	Sisal Grass : United Kingdom	Lbs. 35,800	2
Fish, Dried: Ilayti	-	28	United States	94,485 	1,664
Salt: Newfoundland	Bushels. 28,917)	Total	100,200	1,004
Dominion of Canada Bermuda Jamaica United States	178,875 3,700 82,151 1,411,564	20,171	Sponge : United States	Bales, 431	1,095
St. Pierre	23,664 20,655 1,749,526	20,171	TOTAL VALUE OF ALL ARTICLES OF DOMESTIC	202	ecz.
			PRODUCE EXPORTED	5. 20	,665



No. 15.—RATES and AMOUNT of CUSTOMS DUTIES levied on PRINCIPAL DUTIABLE ARTICLES IMPORTED and on ALL DUTIABLE ARTICLES EXPORTED during the Year 1908.

Beer and Ale		Duti	ABLE	ARTIC	LES.				RATES OF DUTY LEVIENDURING THE YEAR 1908.	AMOUNT RECEIVED
Beer and Ale		IM	PORT	DUTIE	s.					
Boots and Shoes	Rear and Ala							ner Gallen	1.7	
Butter	D	•••	•••	•••	•••	•••	•••			
Flour, Wheat	D. M.		•••	•••	•••	•••	•••		14,	
Grain Rice							annel			
Rice		•••	•••	•••	•••	1101 47	,,,,,	19 100 1108.	Um. Utt.	130
Lard	D/							uar 100 <i>Ll</i> us	1.0	199
Meat of all sorts			•••		•••	•••	/			
Medicines, Drugs and Medicinal Preparations			•••		•••	•••	•••			
Oil, Petroleum and Kerosene										
Oil, Petroleum and Kerosene		u niculon		· į	J. 81.			an our,	100%	
Soap per 100 Lbs. 3s. 72		Caragana	•••	•••	•••			nor Gallon	(4) 12	
Spirits : Brandy, Gin, Rum, and Whiskey per Gallon (b) { Sugar, Refined per 100 Lbs. Tea per Lb. Cotton Goods ad val. Linen, Silk, and Woollen Goods Haberdashery and Millinery Tobacco of all kinds per M. feet. Spingles per M. feet. Total Amount of Duty Paid into the Treasury Export Duties. Brandy and Whiskey, 6s.: Gin, 5s. 6d.; Rum, 5s. Gin, 5s. 6d.; Rum, 5s. 54 2s. 2s. 141 2s. 2s. 141 6d. 70 343 10° 23 10° 23 10° 56 Unmanufactured 2d. per lb.; Cigars 2s. per 100and 20° ad val.; (Cigarettes 2s. 6d. per 1,000; Other Manufactured 6d. per lb. 7s. 157 6d. 69 343 10° 56 Unmanufactured 6d. per lb. 6d. per lb. 6d. 69 6d. per lb. 3,731 6d. 69										
Brandy, Gin. Rum, and Whiskey per Gallon (b) Sugar, Refined per 100 Lbs. Gin, 5s. 6d.; Rum, 5s. 34 141 70 2s. 2s		•••	•••	•••	•••	•••	/	, or 100 ±0	,,,,	
Sugar, Refined	•								Brandwand Whickov 6.	1
Sugar, Refined	Brandy, Gin. Run	n, and Wi	ıiskey	•••		••	per	$Gallon(b) = \{$		[} 759
Unrefined	Sugar Rofined							202 100 7.he) K4
Teal	TT		•••	***	•••			707 100 120		
Textile Fabries : Cotton Goods	ra "		•••		•••			pan I.h		
Cotton Goods		•••	•••	•••	•••	•••	•••	,000	J	
Haberdashery and Millinery								ad ral	100/	3.13
Haberdashery and Millinery			afino#				•		100/0	
Tobacco of all kinds									1000	
Tobacco of all kinds	Trabermenery na		·	•••	•••		•••	,,		1)
Tobacco of all kinds								1		4 4
Cigarettes 2s. 6d. por 1,000; Other Manufactured 6d. per lb. 157 5bingles Total Amount of Duty Paid into the Treasury 3,731								j		
Wood and Timber :	Tobacco of all kinds	•••	•••	•••	•••	•••	•••	<	Circrettes 2. 6d par 1 000:	125
Wood and Timber: Lumber								}		11
Lumber	Wood and Timber							- 1		11
Sbingles , 1s. 6d. 69 Total Amount of Duty Paid into the Treasury 3,731 Export Duties.								uer M. feet		157
TOTAL AMOUNT OF DUTY PAID INTO THE TREASURY 3,731 ENPORT DUTIES.		•••	•••	•••	•••	•••	•••			
Export Duties.	Si ingreem	•••	•••	•••	•••	•••	•••	"	IN, OIL,	
EXPORT DUTIES.		,	POTAT.	AMO	INT OF	Dury	PAT	D INTO THE	E TREASURY	9 731
		•								3,731
				_					ı	
Salt (Royalty) ad ral. 10% (c) 1,512 (r)		Ex	PORT	DUTIE	ಚ.					1
	Salt (Royalty)							ad ral.	10% (c)	1.542 (4)
Sisai piants (living) dach 140.(d) Ni.	Sisal plants (living)	•• •••	•••	•••	•••	•••		cach	1 136.65	Nil.

1908.
(d) With effect from 19th November, 1908.
(e) Amount paid into the Treasury.

No. 16.—Amounts Deposited in and Withdrawn from the Government Savings Bank in each of the Years 1906, 1907, and 1908, with the Number of Depositors and Amounts standing to their Credit at the end of each of those Years.

						Amount.	
	YRA	18.		Number Of Depositors	Deposited (including Interest).	Withdrawn,	Standing to credit of Depositors (including Interest credited),
1906	•••		•••	242	£ 993	£ 664	£ 1,098
1907	•••	•••		238	1,068	800	2,263
1908	•••	•••		257	774	833	2,206

No. 17.—POSTAL STATISTICS for each of the Years 1906, 1907, and 1908.

Delivery.	YEARS.	NUMBER OF POST OFFICES.	LETTERS AND POST CARDS,	NEWSPAPERS, BOOK PACKETS, SAMPLES, AND CIRCULARS,	PARCELS.	REVENUE,	Expenditure (a)
	1906	1	No. 34,370	No. 22,625	No. 541	£. 406	£ 259
External (from and to) Places Abroad)	1907	1	85,250	21,300	553	341	158
	1908	1	35,250	21,300	667	482	185

Note.—There was no internal delivery of letters, &c., during the above-mentioned years.

(a) Including the cost of conveyance of mails beyond the Colony.

 ⁽a) Oils imported for fuel for Oil Engines on Plantations, Free.
 (b) Irrespective of strength.
 (c) Levied on the value of the salt, which is fixed by Ordinance No. 4 of 1896 at 31d. per bushel of 35 imperial quarts.
 The value of the salt upon which royalty was paid was reduced, by Ordinances Nos. 4 and 6 of 1967, on account of the depressed condition of the salt industry, to 2d. per bushel from 22nd July, 1907, to 31st December 1908.

No. 18.—NUMBER of MONEY ORDER OFFICES and AMOUNT of MONEY ORDER TRANSACTIONS between the COLONY and PLACES ABROAD in each of the Years 1906, 1907, and 1908.

	T	AMOUNT OF MONEY ORDERS.										
	NUMBER OF	_	SSUED IN TH	ie Colony.			PAID IN TH	E COLONY.				
YEARS.	Money Order Offices.		Payab	le in			Issued	l in				
		United Kingdom.	British Possessions.	Foreign Countries.	All Countries.	United Kingdom,	British Possessions.	Foreign Countries.	All Countries			
1906	1	£ 768	£ 693	£ 38	£ 1,499	£ 124	£ 129	£ 12	£ 265			
1907	1	1,827	704	! -	2,531	167	229	-	396			
1908	1	860	556	16	1,432	67	83	19	169			

TELEGRAPHS AND TELEPHONES.—The Island of Grand Turk is in telegraphic communication with Halifax, Bermuda, and Jamaica by the cables of the Direct West India Cable Company. There are no inland telegraph services. There were 2 miles of telephone line in operation in 1908.

RAILWAYS .- There are no Railways in the Colony.

AGRICULTURE AND LIVE STOCK.—Information not available.

No. 19.—AVERAGE PRICES of VARIOUS ARTICLES of USE or CONSUMPTION in each of the Years 1906, 1907, and 1908.

			AVERAGE	PRICES.
	ARTICLES.		1906-7.	1908.
Wheat Flour Wheaten Bread Horned Cattle Horses Goats Swine Milk Butter, Salt Cheese Beef Mutton Pork Rice Coffee Tea Sugar Wine Brandy Brandy		per Barrel of 196 Lbs per Lb per Head per Lb per Lb per Quart per Lb per Lb per Lb per Lb per Quart per Quart per Quart per Quart	£ s. d. 1 10 0 0 0 4 5 0 0 12 0 0 0 0 10 0 0 10 0 0 1 0 0 1 0 0 1 0 0 1 0 0 1 0 0 0 1 0 0 0 1 0 0 0 1 0 0 0 0 4 0 0 0 9 0 0 0 0	£ s. d. 1 12 0 0 0 0 4 5 0 0 0 12 0 0 0 10 0 0 10 0 0 1 0 0 0 0 0 1 0 0 0 0 0 1 0 0 0 0 0 1 0 0 0 0 0 1 0 0 0 0 0 1 0 0 0 0 0 1 0

No. 20.—Average Rates of Wages for various Descriptions of Labour in each of the Years 1906, 1907, and 1908.

	RATES OF WAGES.	
DESCRIPTIONS OF LABOUR.	1906-7-8.	
Prædial per Day	2s, to 3s.	
Domestic (with board) por Annum	6l. to 8l.	
Trades: Carpenters, Smiths, and Masons per Day	5 <i>s</i> .	

WEST INDIES:—JAMAICA.

No. 1.—AREA, and TOTAL POPULATION of EACH SEX and COLOUR, according to the CENSUS taken in April 1891, and as estimated on 31st December 1901 and 1908.

	! i	Population.											
AREA.	YEARS.	WHITE.		Coloured.		BLACK.		TOTAL.					
		Males.	Females.	Males.	Females.	Males.	Females.	Males.	Females.	TOTAL.			
Sq. Miles. 4,207	1301 (Estimated)(a)	7,824	6,868 Not	60,355 separately	72,197 distinguis	236,225 hed.	252,399	305,948 371,613	394,953	(b)639,491 766,566			
	[1908 ,	1					! '	412,380	433,418	845,798			

(a) There was no census taken in 1901 owing to the need for economy.
 (b) Including 1,544 males and 2,079 females, colour not stated.

No. 2.—Number of Births, Deaths, and Marriages in each of the Years ended 31st March 1907, 1908, and 1909.

	YEARS ENDED 31ST MARCH.							DEATHS.	Marriages.		
1907 1908 1909				31,560 28,881 31,875	21,706 23,687 18,929	5,502 6,251 3,527					

No. 3.—NUMBER of EAST INDIAN IMMIGRANTS in each of the Years ended 31st March 1907, 1908, and 1909, and the NUMBER of such IMMIGRANTS INDENTURED and LOCATED on ESTATES in the COLONY at the end of each of those Years.

				ĺ	East 1	NDIANS.
YEARS	ENDED	3187	MARC	н.	Arrived during the Year.	Indentured and Located on Estates at end of year.
1907					No. 814	No. 2,200
1908	•••	•••			609	2,787
1909			•••		417	2,605

No. 4.—NUMBER of SCHOOLS and of SCHOLARS on the ROLLS and in AVERAGE ATTENDANCE, and TOTAL INCOME of SCHOOLS, in each of the Years ended 31st March 1907, 1908, and 1909.

	_			N	UMBER O	F SCHOLA	as.		
Description of Schools.	YEARS ENDED 31ST MAROH. NUMBER OF SCHOOLS.		On	THE ROI	LS.	In Aven	AMOUNT OF INCOME,		
			Males. Females. To		Total.	Males.	Females.	Total.	
Primary: Government and Private (Aided). Secondary:	1907 1908 1909	687 690 690	43,291 44,810 42,774	42,799 44,452 42, 893	86,090 (b)88,862 85,167	27,683 27,147 27,412	27,139 26,544 27,268	54,822 53,691 54,680	£ (a) 45,047 (a) 46,314 (a) 43,641 448
Government	1908 1909	i i	47 56	=	47 56				448 734
Endowed {	1907 1908 1909	10 10 8	338 365 274	221 245 141	559 610 415	Can	not be stat	ted.	11,130 10,890 15,265
Private	1907 1908 1909	7 7 7	138 144 269	287 259 380	425 403 649				Cannot be stated.
Training Colleges (pri-	1907 1908 1909	4 4 4	68 66 68	75 63 75	143 129 143]		l	6,424 7,287 8,086

(a) Total payments by the Government to Elementary Schools and Teachers, excluding building grants. Education in Primary Schools is free.
 (b) Sio in original.

No. 5.—Number of Persons Apprehended or Summoned, Convicted, and Acquitted in each of the Years ended 31st March 1907, 1908, and 1909.

Number of Persons	Tumber of Persons Apprehended or Summoned													
	YEARS		NUMBER OF PERSONS CONVICTED.											
	ENDED 31ST MAROH.	For Prædial Larceny.	For other Offences against Property.	For Offences against the Person.	Other Offences,	Total.	OF PERSONS ACQUITTED OR DISCHARGED.							
In Inferior Courts	{	· _ 5	687 904 942	1,711 1,740 1,779	8,707 9,469 9,910	11,105 12,118 12,631	7,770 9,160 8,205							
In Superior Courts	1907 1908 1909	1,082 2,542 2,510	1,035 1,626 1,961	907 631 748	2,368 2,491 2,913	5,392 7,290 8,132	(a) 2,825 3,074 3,896							

⁽a) Including 2 persons found to be insane.

No. 6.—Total Gross Amount of Public Revenue and Expenditure in each of the Years ended 31st March 1907, 1908, and 1909.

	 1907.	1908.	1909.			
	Years ended 31st March.					
REVENUE (a)	 £ 1,047,505	£ 1,175,328	£ 1,086,518			
Expenditure (b)	 919,414	1,050,149	1,022,406			

No. 7.—Gross Amount of the various Branches of the Public Revenue and Expenditure during the Year ended 31st March 1909.

BRANGHES OF REVENUE. AMOUNT.	BRANCHES OF EXPENDITURE. Administrative Departments: Governor and Staff	AMOUNT. £ 6,248 587 8,157 4,363 15,215 2,106 2,469 600 1,646
Import Duties	Governor and Staff Legislative and Privy Councils Treasury and Audit Office Colonial Secretariat Public Works Department Government Savings Bank Land Department Clerks Parochial Boards Parochial Roads and Works	6,248 537 8,157 4,363 15,215 2,106 2,469 600
Import Duties	Governor and Staff Legislative and Privy Councils Treasury and Audit Office Colonial Secretariat Public Works Department Government Savings Bank Land Department Clerks Parochial Boards Parochial Roads and Works	6,248 537 8,157 4,363 15,215 2,106 2,469 600
Port, Harbour, and Lighthouse Dues 7,407 Excise Duties: 95,169 Rum 95,169 Beer 279 Matches 2,372 Tobacco 2,852	Legislative and Privy Councils Treasury and Audit Office Colonial Secretariat Public Works Department Government Savings Bank Land Department Clerks Parochial Boards Parochial Roads and Works	537 8,157 4,363 15,215 2,106 2,469 600
Excise Duties: Rum	Treasury and Audit Office Colonial Secretariat Public Works Department Government Savings Bank Land Department Clerks Parochial Boards Parochial Roads and Works	8,157 4,363 15,215 2,106 2,469 600
Rum 279 Matches 2,372 2,852 Tobacco 2,852 <td>Colonial Secretariat Public Works Department Government Savings Bank Land Department Clerks Parochial Boards Parochial Roads and Works</td> <td>4,363 15,215 2,106 2,469 600</td>	Colonial Secretariat Public Works Department Government Savings Bank Land Department Clerks Parochial Boards Parochial Roads and Works	4,363 15,215 2,106 2,469 600
Beer 279 Matches 2,372 Tobacco 2,852	Public Works Department	15,215 2,106 2,469 600
Matches 2,372 Tobacco 2,852	Government Savings Bank Land Department Clerks Parochial Boards Parochial Roads and Works	2,106 2,469 600
Tobacco 2,852	Land Department Clerks Parochial Boards Parochial Roads and Works	2,469 600
	Clerks Parochial Boards Parochial Roads and Works	600
	Parochial Roads and Works	
For Stills 430		
201 021110 111 111 111 111 110 1		37,906
	Record Office and Registration Titles Depart-	111,000
011	,	5,567
Stamps 0 00 00	n .	26,436
land Solor	*****	7,191
	35 . "1	33,382
		35,973
Out Danta (amazana)		1,206
	36 31 3	56,404
Postal Revenue (including Commission on Money and Postal Orders) 34,477		
	Constabulary and Prisons	86,796
	Reformatories and Industrial Schools	5,522
	Education	67,977
	Harbours, Pilotage, and Lighthouses	5,219
", Court 7,768	Military Expenditure	7,705
	Government Printing Department	7,960
	Railway	100,660
	Agricultural Services	9,656
Hospital and Lunatic Asylum Fees 17,328	Public Works and Buildings (including Rio Cobre)	140,581
Prison and Referentery Sales 5.000	Canal and Spanish Town Water Works) 5	•
Other	Jamaica Institute	733
Irrigation Receipts (Rio Cobre Canal) 10,153	Public Debt:	
	Interest	129,165
Rents:	Annuities	12,843
Warehouse 1,870	Expenses of Management, &c	460
Other 1,701	•	
Carried forward 778,353	Carried forward	820,683

⁽a) Exclusive of loans raised and advances made to parochial funds.
(b) Exclusive of expenditure from loans on public works, redemption of debt, repayment of advances and payments to Sinking Funds. For amounts expended in 1908-9, see the following Table.

No. 7.—Gross Amount of the various Branches of the Public Revenue and Expenditure during the Year ended 31st March 1909—continued.

BRANCHES OF REVENUE.	Gross Amount.	GROSS BRANCHES OF EXPENDITURE AMOUNT.
Brought forward Railway Receipts Contributions for Widows and Orphans Pens Fund	775,353 144,181 sion } 4,146	Brought forward 820,683 Subsidy to West Indies and Panama Telegraph 1,000 Company
Total General Revenue	933,751	Total General Expenditure 869,386 From Appropriated Revenues:
Revenue specially appropriated: Kingston Streets Improvement Fund: Rates, Spirits Licences, &c Parochial:	6,556	Kingston Streets Revenue Law 31 of 1890 6,556
Road Funds : Horse, Carriage, and Property Tax General Funds	43,366 95,063	Total Expenditure from Appropriated 144,391
Total Appropriated Revenue	144,985	Immigration Expenditure :
Immigration Revenue: Second term coolies Revenues Law 14 of 1891	1,405	Miscellaneous 782 Total Immigration Expenditure 8,626
Miscellaneous	174	Total 1,022,406
Total	1,086,518	Repayment of Advances made to Parochial 3,389
Advances made to Parochial Funds	498	Payments to Sinking Funds 40,619 Expenditure from Loans on Public Works 9,395

⁽c) A subsidy of £40,000 per annum is paid in equal shares by the Imperial Government and the Colony to Messrs. Elder. Dempster and Company for the carriage of mails and fruit. The contract is for 10 years from February 1901.

No. 8.—Gross Amount of Public Debt outstanding at various Rates of Interest, and Amount held for Redemption thereof in Sinking Funds on the 31st March of each of the Years 1907, 1908, and 1909.

	Natu	RE OF DE	вт.		RATES OF	Amount of Public Debt outstanding on 31st March.				
					INTEREST.	1907.	1908.	1909.		
Loans for Gene	(Curates' as	" " " nd Rectors es (Gas, V	" " " " " " " " " " " " " " " " " " "	" " " " " Kingston	Per Cent. 27 3 3 31 31 31 31 4 41 6 3 31 4	£ 105,471 263,475 1,486,360 46,300 1,426,148 4,900 40,371 25,000 118,414 178,220	£ 99,509 263,475 1,486,360 45,400 1,541,048 4,700 39,927 25,000 117,178 154,020	### 93,383 263,475 1,486,360 41,400 1,533,648 4,600 99,603 25,000 165,898 153,120		
Т	OTAL AMOU SIST MARC		BT OUTSTA	Anding on }	_	3,694,659	3,776,617	3,809,187		
Capital Amour	nt of Sinking	g Funds			_	447,533	495,878	547,406		

No. 9.—Number and Tonnage of British and Foreign Vessels Entered and Cleared, with Cargoes and in Ballast, in each of the Years ended 31st March, 1907, 1908, and 1909.

					ENTE	RED.		CLEARED.						
YEARS ENDED 31st March.			BRIT	risii,	Foreign.		TOTAL.		British.		Foreign.		Тотаь.	
			Vessels.	Tons.	Vessels.	Tons.	Vessels.	Tons.	Vessels.	Tons.	Vessels.	Tons.	Vessels.	Tons.
1907			494	522,657	981	996,630	1,475	1,519,287	482	509,858	973	997,331	1,455	1,507,189
1908	•••	•••	472	519,073	876	994,170	1,318	1,513,243	480	524,504	868	986,597	1,348	1,511,101
1909	•••		491	ŏ44,413	872	938,311	1,363	1,482,724	489	546,484	883	971,286	1,372	1,517,770

T 2

No. 10.—Number and Tonnage of Sailing and Steam Vessels of each Nation Entered and Cleared during the Year ended 31st March, 1909.

		ENT	ERED.			CLEARED.						
NATIONALITY OF VESSELS,	SAILING.		STEAM.		TOTAL.		SAILING.		STEAM.		TOTAL.	
	Vessels.	Tons.	Vessels.	Tons.	Vessels.	Tons.	Vessels.	Tons.	Vessels.	Tons.	Vessels.	Tons.
British Swedish Swedish	174 1 1 9 2 2 1 2 5 1 21	17,053 954 1,270 6,643 250 1,265 98 1,098 4,761 743 4,872	317 — 460 — 220 — 1 — 90 53 1	527,360 — 298,744 469,292 — 1,425 — 115,509 30,262 217	491 1 1469 2 2222 1 3 5 1 111 53	544,413 954 1,270 305,387 250 470,557 98 2,523 4,761 743 120,381 30,262 217	173 1 1 11 2 2 1 2 5 1 25 —	18,398 954 1,270 8,469 250 1,265 98 1,098 4,761 743 7,622	316 — 464 — 224 — 1 — 88 52 1	528,086 — 325,981 473,058 — 1,425 — 113,746 29,421 217	2 226 1 3 5 1 113 52 1	546,484 954 1,270 334,450 250 474,323 98 2,523 4,761 743 121,368 20,421 217
Panama	219	39,007	1 144	908 1,443,717	1,363	908 1,482,724	224	44,928	1 148	908 1,472,842	1372	908 1,517,770

No. 11.—Number and Tonnage of British and Foreign Vessels Entered and Cleared from and to each Country, with Cargoes and in Ballast, during the Year ended 31st March 1909.

Countries		WITH C	ARGOES.			In Ba	LLAST.		With 0	Dargoes .	AND IN B	ALLAST,
FROM AND TO WHICH ENTERED OR CLEARED.	BRIT	rish.	For	EIGN.	Brit	YISH.	For	EIGN.	Bri	rish.	For	eign.
	Vessels.	Tons.	Vessels.	Tons.	Vessels.	Tons.	Vessels.	Tons.	Vessels.	Tons.	Vessels.	Tons.
						ENTE	ered.					
United Kingdom British Possessions:	100	275,441	4	4,846	6	15,557	-	-	106	290,998	4	4,846
'Africa'(a)	_	-	-	- 1	-	_	1	954			1	954
India Dominion of Canada	1 3	2,151 492	26	10.000	- 1		_	-	1 3	2,151 492	26	18,953
West Indies	127	15,008	26 18	18,953 11,062	18	3,994		6,418	145	19,002	26 27	17,480
Foreign Countries:				'				l '	j	'		1
United States Hayti	183	188,472	381	460,214 19,984	24	18,147	255	172,125 2,793	207	206,619	636	632,339
Hayti Cuba	1	2,107 1.872	14 36	26,162	6	1.607	2 18	11,028	1 7	3,479	16 54	37,190
Panama	6	12,276	27	79,259	ĭ	493			7	12,769	27	79,259
Other Foreign (Countries (a)	11	5,278	59	107,039	3	1,518	22	17,474	14	6,796	81	124,513
TOTALS OF) BRITISH AND OF FOREIGN	433	503,097	565	727,519	58	41,316	307	210,792	491	544,413	872	938,311
$_{\rm TOTAL} \Big\{ {\rm \substack{Vessels\\ Tons}}$		1,230,	998 616			252,	365 108			1,482	363 724	
					CLEARED.							
United Kingdom British Possessions :	57	166,836	-	-	l –	_	-	-	57	166,836	_	-
Dominion of Canada	1	199	26	18,953	_	-	,	l –	1	199	26	18,953
West Indies	133	17,017	18	6,505	12	3,363	<u> </u>	-	145	20,410	18	6,505
Foreign Countries : United States	198	241,289	614	601,430	22	25,724	13	6,413	220	267,013	627	607,843
Hayti	_	<u> </u>	24	35,130	-	<u>-</u> -	4	2,582	_	i -	28	37,712
Cuba	5	6,753	80	21,598	1 1	752		14,044	9	7,505	55	35,642
Panama Other Foreign !	4	5,736	65	162,070	1	493		8,920	5	6,229	72	170,990
Countries (a)	42	71,835	47	88,665	10	6,957	10	4,976	52	78,292	57	93,641
TOTALS OF BRITISH AND OF FOREIGN	440	509,195	824	934,351	49	37,289	59	36,935	489	546,484	883	971,286
$ ext{Total} \left\{ egin{array}{l} ext{Vessels} \ ext{Tons} \end{array} ight.$		1,443	264 546				108 224			1,51	1,372 7,770	

(a) Further details cannot be given.

T 3

No. 12.—Number and Tonnage of Vessels Entered and Cleared at each Port, with Cargoes and in Ballast, during the Year ended 31st March 1909.

		ENTERED.					CLEARED.						
Ports.	With C	Argoes.	In Ba			ral.	WITH C	ARGOES.	In Ba	LLAST.	To	FAL.	
	Vessels.	Tons.	Vessels.	Tons.	Vessels.	Tons.	Vessels.	Tons.	Vessels.	Tons.	Vessels.	Tons.	
Annotto Bay	 _	-	1	1,009	1	1,009	37	26,761	_	_	37	26,761	
Black River	 4	500	5	3,710	9	4,210	10	5,368	2	1,486	12	6,854	
Falmouth	 6	2,016	5	4,165	11	6,181	10	5,280	_	_	10	5,280	
Kingston	 437	781,784	39	34,070	476	815,854	407	793,628	68	49,444	475	843,072	
Lucea	 12	730	4	124	16	854	\$	458	2	43	10	501	
Milk River	 1	22		_	1	22	1	22	_		1	22	
Montego Bay	 87	73,732	7	3,160	94	76,892	64	18,601	_	<u> </u>	64	18,601	
Morant Bay	 • 1	389	-	_	1	389	3	2,199	_	_	3	2,199	
Port Antonio	 327	293,565	267	179,873	594	473,438	426	349,234	27	15,649	453	364,883	
Port Maria	 49	29,744	23	13,983	72	43,727	93	56,153	•	935	95	57,088	
Port Morant	 59	43,222	8	7,527	67	50,749	170	159,568	5	6,378	175	165,941	
St. Ann's Bay	 4	2,273	1	547	5	2,820	11	6,480	2	294	13	6,774	
Savanna-la-Mar	 11	2,639	5	3,940	16	6,579	24	19,794		_	24	19,794	
TOTAL	 998	1,230,616	365	252,108	1,363	1,482,724	1,264	1,443,546	108	74,224	1,372	1,517,77	

No. 13.—Number and Tonnage of Vessels Built and Registered in the Colony in each of the Years ended 31st March 1907, 1908, and 1909, and of Vessels remaining on the Register at the end of each of those Years.

				Rn	ILT,	RE	GISTERED DU	RING THE YE	SAR.		UNG ON
		ENDE Maroi				Sail	ling.	Ste	am.		IAROH.
				Vessels.	Tons.	Vessels.	Tons.	Vessels.	Tons.	Vessels.	Tons.
1907		•••		1	40	3	155	1	490	113	6,320
1908	•••	•••	•••	1	22	2	54	-	-	81	4,761
1909	•••	•••	•••		_	1	27	-	_	78	3,387

No. 14.—TOTAL VALUE of the IMPORTS and EXPORTS of MERCHANDISE and of BULLION and SPECIE in each of the Years ended 31st March 1907, 1908, and 1909.

	Years				Imports.		Exports.			
	ENDI		ARS T MAR	OH,	 Merchandise.	Bullion and Specie.	Тотац.	Morchandise,	Bullion and Specie, (a)	Total.
1907	•••		•••	•••	 £ 2,170,681	£ 90,788	£ 2,261,469	£ 1,911,283	£ 80,724	£ 1,992,007
1908	•••		•••		 2,860,455	53,558	2,914,013	2,247,817	128,386	2,376,203
1909	•••	•••	•••	•••	 2,414,558	5,777	2,420,335	2,120,632	147,622	2,268,254

(a) Exclusive of "Nickel."

No. 15.—TOTAL VALUE of IMPORTS and EXPORTS (including BULLION and SPECIE) from and to EACH COUNTRY, distinguishing the EXPORTS of DOMESTIC and other PRODUCE, during the Year ended 31st March 1909.

									Exports.	
	С	ОБИТ	RIES.				lmports.	Produce of Jamaica.	Produce of other Countries.	TOTAL.
United Kingde	om			•••			£ 1,003,239	£ 483,340	£ 5,968	£ 489,308
British Posses	sions :									
"Africa"		•••	•••			•••	15	23		23
India	•••		•••	•••		•••	7,417		_	-
Ceylon	•••		•••	•••		•••	53	_		_
Hong Kong		•••	•••	•••	•••		856	-		
Dominion of	f Canad	la	•••	•••	•••	•••	173,811	97,773	1,467	99,240
Bermuda	•••	•••	•••	•••	•••		21	534	37	571
West Indies		. •••		•••	•••	•••	30,901	15,611	16,833	32,444
Commonwe		Austi	ralia	•••	•••		-	428	3	431
British Gui	ına	•••	•••	•••	•••	•••	_	806	30,003	30,809
Тот	al Bri	нагт	Posse	exore			213.074	115,175	48,343	163,518
Тот	AL BRI	TISH	Емри	æ		•••	1,216,313	598,515	54,311	652,826
Foreign Count	mico .	0							1 1	
Russia								14,768	34	14,802
Sweden	•••	•••	•••	•••	•••	•••		1,295	94	1,295
Norway		•••	•••	•••	•••	•••	90	1,200		1,230
Denmark		•••				- :::	911			
Danish Wes							1.868	178	225	403
Germany	• • • • • • • • • • • • • • • • • • • •	••••		•••			55,658	70.619	112	70,731
Holland				•••			376	11,637	82	11,719
Belgium					•••		2,530	5,767	_ "	5,767
France	•••	•••	•••	•••			2,424	115,268	106	115,374
Switzerland		•••			•••	•••	664			****
Spain		•••	•••	•••			61	913	1 _ 1	913
Italy	•••		•••	•••	•••			11,875	_	11,875
Austria-Hui	ngary	•••	•••	•••	•••	•••	204	18,689	14	18,703
Roumania		•••	•••	•••	•••	•••	_	23	-	23
Turkey	•••	•••	•••	•••	•••	•••	209		-	
Syria	•••	•••	•••	•••		•••	36	1,089	20	1,109
China	•••	•••	•••	•••			159			
United State	es	•••	•••	•••	•••	•••	1,131,521	1,197,783	114,639	1,312,422
Cuba	•••	•••	•••	•••	•••	•••	876	577	1,249	1,826
Hayti	•••	. <u></u> .		•••	•••	•••	228	274	309	583
Other Forei				•••	•••	•••	316	_	1,617	1,617
Other Foreig	gn Cou	ntries	• • • •	•••	•••	•••	5,888	36,441	9,825	46,266
Tor	ль Foi	REIGN	Coun	TRIES	•••	•••	1,204,022	1,487,196	128,232	1,615,428
Тот	AL		•••	•••	•••		2,420,335	2,085,711	182,543	2,268,254

No. 16.—QUANTITIES and VALUE of PRINCIPAL ARTICLES (including BULLION and SPECIE)

IMPORTED from VARIOUS COUNTRIES during the Year ended 31st March 1909.

ARTICLES, AND COUNTRIES WHENCE IMPORTED.	Quantities.	Value.	ARTIGLES, AND COUNTRIES WHENCE IMPORTED.	Quuntities.	Value.
Agricultural Implements. (See also Machinery): United Kingdom Dominion of Canada United States	=	£ 6,800 58 1,866	Bacon (see also "Hams"): United Kingdom British Possessions United States Cuta	<i>Lb*</i> . 17,994 65 33,789	£ 675 2 1,267
Total	_	8,719	Total	51,850	1,944
Apparel and Slops: United Kingdom British Possessions United States Other Foreign Countries Total		54,007 199 12,677 1,112 67,995	Bags and Saoks: United Kingdom British Possessions United States Total	=	7,026 402 2,982
10011			rotai	_	10,410

60]

No. 16.—QUANTITIES and VALUE of PRINCIPAL ARTICLES (including BULLION and SPECIE) IMPORTED from VARIOUS COUNTRIES during the Year ended 31st March 1909—continued.

ARTICLES, AND COUNTRIES WHENCE IMPORTED.	Quantities.	Value.	ARTICLES, AND COUNTRIES WHENCE IMPORTED.	Quantities.	Value.
Beef:	Barrels.	£	Cement:	Barrels.	£
Wet, Salted: United Kingdom	6	20	United Kingdom	73,944	23,596
British West Indies	3	10	United States Other Foreign Countries	17,231 5,959	5,956 1,428
United States	6,160	20,943	1		
Guba		2	Total	95,134	30,975
Total	6,169	20,975	Cheese:	Lbs.	
			United Kingdom Dominion of Canada	20,759 19,585	778 734
Beer and Ale:	Gallons.		British West Indies	20	i"i
United Kingdom British Possessions	182,058 20	31,860	United States	167,476	6,280
Germany	14,589	$\frac{3}{2,554}$	Other Foreign Countries	1.584	60
United States	33,574	5,876	Total	209,424	7,853
Cuba	1		Coal and Coke:	Tons.	
Total	230,242	40,293	United Kingdom	5,259	5,824
		· · · · · ·	Africa	10	15
Bicycles, and parts thereof:			United States	48,986	41,988
United Kingdom	_	2,464	Total	54,255	47,827
l'ominion of Canada	_	14			
United States Other Foreign Countries	- i	963	Cocoanuts : British West Indies	No.	0 =0.4
-		22	. !!	1,088,801	3,594
Total	-	3,463	Cordage:		0.000
			United Kingdom British Possessions	_	3,992 1,548
Biscuits and Bread:	Lbs.		United States	_	1,832
United Kingdom	2,256	19	Other Foreign Countries		28
British Possessions United States	16,298	136	Total		7,400
Other Foreign Countries	4,619,240 130	38,743 1			
-			Cotton Manufactures: Piece Goods (including		
Total	4,667,924	38,899	Handkerohiefs):	-	
Books (bound or unbound),			United Kingdom British Possessions	-	222,112
Newspapers, and	1		United States	_	29 95,845
Printed matter:	İ		Other Foreign Countries	-	1,641
United Kingdom British Possessions	= 1	10,705 509	Total		319,627
United States	=	1,909			010,021
Other Foreign Countries	-	11	Other Manufactures: United Kingdom	_	19.950
Total		13,134	British West Indies	_	18,250 8,321
		. ,	Germany		1,178
Boots and Shoes of Leather:			Other Foreign Countries	_	1,445 2
United Kingdom	_	24,752	J		00.100
British Possessions	- !	. 88	Total		29,196
United States Other Foreign Countries	= 1	38,133 138	Drugs and Medicines:		
-			United Kingdom British Possessions	=	11,211 746
Total	-	68,111	United States	_	13,952
			Other Foreign Countries	-	212
Butter:	Lbs.		Total		26,121
United Kingdom	79,114	3,956	11 1		
India Dominion of Canada	1,332 135,786	67 6,789	Earthenware and China- ware :	-	
United States	123,265	6,168	United Kingdom	_	6,004
Other Foreign Countries	22,881	1,144	British Possessions Germany	_	18
Total	362,378	18,119	Other Foreign Countries	= 1	1,152 976
			<u> </u>		
Dutton Subulitari	7,		Total		8,150
Butter Substitutes : United Kingdom	1.hs. 237,725	4,953	Electric Lighting, and		
British West Indies	1,120	28	Telegraphic and Tele- phonic Apparatus:	i	
United States Germany	342,250 112	7,130	United Kingdom	-	497
	112	<u>2</u>	United States Other Foreign Countries	_	9,196
Total	581,207	12,108	li l		112
arriages and Came			Total		9,805
arriages and Carts, &c.: (a)	}		Fish:		
United Kingdom	-	3,212	Dried or Salted :	Lbs.	# 6
Dominion of Canada United States	_	674	United Kingdom Dominion of Canada	6,145 7,212,926	70 82,047
Other Foreign Countries	= 1	10,228 59	Other British Possessions	680	7
mata l			United States	2,928,752	33,315
Total	-	14,168	Total	10,148,503	115,439
			ii 1		

No. 16.—QUANTITIES and VALUE of PRINCIPAL ARTICLES (including BULLION and SPECIE) IMPORTED from VARIOUS COUNTRIES during the Year ended 31st March 1903—continued.

ARTICLES, AND COUNTRIES WHENCE IMPORTED	Quantities.	Value.	ARTICLES, AND COUNTRIES WHENCE IMPORTED.	Quantities.	Value.
Fish—cont. Pichled: Alewires: Dominion of Canada	Barrels. 8,413	£ 9,287	Grain and Pulse: Maixe or Indian Corn: United States	Bushels, 228,401	£ 47,082
United States	578	636	Oats:	Bushels. 16,067	2,611
Total	9,021	9,923	United Kingdom Dominion of Canada Germany United States	13,126 1,900 40,534	2,113 2,133 308 6,587
Herring*: Dominion of Canada United States	Barrels. 35,483 1,415	32,526 1,297	Total	71,627	11,639
Total	86,898	33,823	Peas and Beans: United Kingdom Dominion of Canada	Bushels. 1,695 3,609	791 1,684
Mackerels: Dominion of Canada United States	Barrels. 7,602 156	13,439 279	Other British Possessions United States Other Foreign Countries	483 43,378 11	226 6,243 5
Total	• 7,758	13,718	Total	19,176	8,949
Preserved, other than by salting: United Kingdom British Possessions United States Other Foreign Countries	_	6,151 20 2,208 87	Rice: United Kingdom India British West Indies United States Other Foreign Countries	Lbs. 5,238,612 1,221,541 75 3,038,153 85,460	27,503 6,713 — 15,950 449
Total		.466	Total	9,583,871	50,615
All other kinds of Fish: United Kingdom Hong Kong Dominion of Canada United States Other Foreign Countries	— — — —	184 2 1,669 361 50	Haberdashery and Millinery: United Kingdom British Possessions Germany United States		44,771 20 2,257 3,162
Total		2,266	Other Foreign Countries Total		50,478
Flour and Meal: Flour: United Kingdom Dominion of Canada British West Indies United States Other Foreign Countries	Barrels. 6,064 2,257 1 215,036	6,670 2,483 1 286,540 3	Hams (see also "Bacon"): United Kingdom British Possessions United States Other Foreign Countries	Lbs. 56,168 553 185,112 44	2,106 21 5,078
Total	223,361	245,697	Total	192,177	7,207
Indian Corn Meal: United Kingdom Dominion of Canada United States Total	Barrels. 1 100 46,508 46,609	37,287	Hardware and Cutlery (see also "Lamps, &c."): United Kingdom British Possessions Gormany United States		34,949 1,097 1,848 17,106
Fruit, Dried and Preserved:			Other Foreign Countries		266
United Kingdom British Possessions United States Other Foreign Countries	=	4,277 22 2,504	Hats and Caps (of all		55,266
Total		6,813	kinds) : United Kingdom Foreign Countries	=	22,233 1,508
Furniture (including Furniture of Metal):		_	Total	_	23,741
United Kingdom Dominion of Canada Other British Possessions United States	_ _ _	8,233 871 13 9,133	Implements and Tools (not Agricultural): United Kingdom Dominion of Canada		2,848
Other Foreign Countries		798	United States Other Foreign Countries	_	8,720 66
Total	_	19,048	Total		6,642
Glass, and Manufactures of Glass: United Kingdom British Possessions Germany United States Other Foreign Countries		6,101 29 1,437 2,524	Iron and Steel: Galvanized Iron for roofing: United Kingdom Dominion of Canada United State	_	14,526
Total		10,275	United States Totai		1,720
			1		



No. 16.—QUANTITIES and VALUE of PRINCIPAL ARTICLES (including Bullion and Specie) Imported from various Countries during the Year ended 31st March 1909—continued.

ARTIOLES, AND COUNTRIES WHENCE IMPORTED.	Quantities.	Value.	ARTICLES, AND COUNTRIES WHENCE IMPORTED.	Quantities.	Value,
ron and Steel-cont.		£	Machinery—cont.		
Other Galvanised Iron:	1	100	All other kinds: (a)	1	£ 14,441
United Kingdom United States	= 1	128 21	United Kingdom British Possessions	= 1	62
			United States	-	9,673 562
Total		149	Other Foreign Countries Total		24,738
Tubes and Pipes:			10001		21,100
United Kingdom Dominion of Canada	_	3,678	Manures:		
United States	_	824	United Kingdom	-	4,115
Total		4,505	United States		1,175 5,290
Wire Fenoing and Hoops,			Total		5,200
Staples and Nails for the same:	ı		Meals (See under "Flour")	.,	
United Kingdom		3,056 128	Milk, Condensed : United Kingdom	Lbs. 381,206	5,681
Dominion of Canada United States		4,997	British West Indies	176	ನ
Other Foreign Countries		24	Germany United States	1,699,631 361,766	25,331 5,392
Total	_	8,205	Other Foreign Countries	3,264	48
Lamps and Lanterns : United Kingdom		040	Total	2,446,043	36,455
United Kingdom British Possessions	=	960 40	Musical Instruments:	T- : 1271-7-1	
United States	. –	2,685	United Kingdom	_	2,365 17
Other Foreign Countries		124	British Possessions Germany	_	585
Total		3,809	United States Other Foreign Countries		4,231 27
Leather, Unwrought: United Kingdom	-	3,564	Total		7,225
British West Indies United States		3,782	Nation (county for Wine		
Total	<u> </u>	7,347	Nails (except for Wire Fencing), Screws and Rivets:		
			United Kingdom	-	1,856
Linen Manufactures:		4,289	British Possessions United States		425 5,061
United Kingdom British Possessions	_	26	Germany	-	16
Foreign Countries		1,188	Total		7,358
Total	_	5,503	<u> </u>		
Live Stock :			Oil: Cutton Seed:	Gallons.	
Turtle:	No. 2,322	4,623	United States	141,277	15,894
British West Indies Foreign Countries	59	82	Petroloum:	(Fallons,	
	0 201	1 202	United Kingdom	40	1
Total	2,381	4,705	United States	819,217 13	30,720
Machinery : Agricultural (Steam En-			Total	819,270	30,721
gines):	_	32,584			
United Kingdom Dominion of Canada	_	90	Painters' Colours and Materials:		
United States	=	2,155 852	United Kingdom	1 - I	8,077
Other Foreign Countries			British Possessions United States	=	20 3,214
Total		35,681	Other Foreign Countries		17
Other Agricultural Ma- chinery:			Total	_	11,33
United Kingdom Foreign Countries	=	422 850	Paper (including Manufac- tures thereof) and Sta-		
Total		1,272	tionery: Printing Paper:	j	
Locomotives:			United Kingdom Germany	[=]	2,270 10
United Kingdom Germany		1,210 69	United States	_	3,36
United States		1,104	Total		5,647
Total	_	2,383	Writing Paper and Sta-		
Secong Machines:			tionery:	_ '[9,530
United Kingdom	=	833	United Kingdom British Possessions	-	658
Dominion of Canada				1 1	2,802
Dominion of Canada Germany	-	560		. 1	
Dominion of Canada		3,828	Other Foreign Countries		18,141

(a) Including Millwork, also Printing Presses, Rules, Spaces, and all accessories for printing.

•

No. 16.—QUANTITIES and VALUE of PRINCIPAL ARTICLES (including BULLION and SPECIE) IMPORTED from VARIOUS COUNTRIES during the Year ended 31st March 1909—continued.

ARTICLES, AND COUNTRIES WHENCE IMPORTED.	Quantities.	Value.	ARTICLES, AND COUNTRIES WHENCE IMPORTED.	Quantities.	Value,
Paper—cont. All other kinds of Paper and Manufactures thereof: United Kingdom British West Indies		£ 7,574 1,320	Spirits: Whiskey: United Kingdom British Possessions Foreign Countries	Gallons. 29,834 114 1,578	£ 10,442 40 553
Other British Possessions Germany United States	=	38 877 7,179	Total	31,526	11,035
Other Foreign Countries Total		366 17,354	Stationery (included with "Paper").		
Perfumery: United Kingdom British Possessions Danish West Indies United States Other Foreign Countries	_ _ _ _	6,321 12 1,867 4,789 657	Sugar, Refined: United Kingdom British Possessions Germany United States Other Foreign Countries	Lbs. 78,537 849 232,040 373,006 355	609 6 1,798 2,891 3
Total		13,646	Total	684,787	5,307
Pickles and Confectionery: United Kingdom British Possessions United States Other Foreign Countries	<u>-</u>	15,921 52 3,164 75	Tea: United Kingdom British Possessions Foreign Countries Total	Lbs, 57,705 4,569 4,886	2,885 228 245 3,358
Total		19,212			
Pork: Wet, Salted, or Cured: United Kingdom British West ladies	Barrels.	8 6	Tin, in Plates or Sheets: United Kingdom Foreign Countries Total	=	2,881 223 3,104
United States	7,437	28,073	Торассо :	Lbs,	•
Railway Materials (in- cluding Stock): United Kingdom		6,885	Cigarettes: United Kingdom British West Indies Foreign Countries	159,792 1 1,594	19,974 — 166
United Kingdom Dominion of Canada United States Other Foreign Countries	_	0.085 6 10,088 805	Total	161,987	20,140
Total		17,784	All other kinds: United Kingdom British Possessions	=	1,247 47 7,064
Saddlery and Harness: United Kingdom Dominion of Canada United States Other Foreign Countries	=	8,113 27 1,646 31	United States Other Foreign Countries Total	-	8,605
Total		9,837	Vegetables: United Kingdom Dominion of Canada Other British Possessions	=	514 8,399 31
Salt (except Rock Salt): United Kingdom British West Indies Other British Possessions	Lbs. 4,141,490 7,845,980 9,200	3,796 7,734 8	United States Other Fereign Countries Total		3,202 25 7,171
Foreign Countries Total	703,103	12,183	Wine of all kinds: United Kingdom British Possessions		10,989 105
Salt, Rock: United Kingdom		82	Germany Other Foreign Countries		1,900 1,384
Silk Manufactures of all kinds (wholly or partly of silk): United Kingdom British Possessions Foreign Countries	_	14,406 45 460	Total Wood and Timber: White Pine and Pitch Pine. (Rough and Dressed): United Kingdom	Feet. 31,878	13,728
Total		14,911	Dominion of Canada British West Indies France	542,169 3,450 394	4,965 24 3
Soap : United Kingdom British Possessions United States	Lbs. 3,547,132 33,939	26,264 280	United States Total	13,271,618	93,115
Total	3,781,556	28,098	Shingles (Cypress): United States	<i>No.</i> 2,968,190	7,420

No. 16.—QUANTITIES and VALUE of PRINCIPAL ARTICLES (including BULLION and SPECIE) IMPORTED from VARIOUS COUNTRIES during the Year ended 31st March 1909—continued.

ARTICLES, AND COUNTRIES WHENCE IMPORTED.	Quantities.	Value.	ARTICLES, AND COUNTRIES WHENCE IMPORTED.	Quantities.	Value.
Wood and Timber—cont. Shooks: United Kingdom British Possessions Germany United States	_ _ _	£ 4,065 31 110 28,501	Bullion and Specie: Specie: Gold: Foreign Countries	-	£
Total		32,707			
Woollen and Worsted Manufactures of all kinds (wholly or partly of Wool):			Silver: United Kingdom	_	1,227
United Kingdom Hong Kong Foreign Countries	=	32,540 2 1,042	TOTAL VALUE OF ALL AR- TICLES IMPORTED (IN-		
Total		33,581	CLUDING BULLION AND SPECIE)	£2,42	20,885

No. 17.—QUANTITIES and VALUE of PRINCIPAL ARTICLES of DOMESTIC PRODUCE EXPORTED to VARIOUS COUNTRIES during the Year ended 31st March 1909.

ARTICLES, AND COUNTRIES TO WHICH EXPORTED.	Quantities.	Value.	ARTICLES, AND COUNTRIES TO WHICH EXPORTED.	Quantities.	Value.
	<u> </u>				
Annatto: (a)	Lbs.	£	Fruit:		
United Kingdom	176,749	2,209	Fresh:	1	£
United States	586,182	6,952	Bananas:		
Other Foreign Countries	93,731	1,147	United Kingdom	-	68,228
Total	(b) 824,662	10,308	Dominion of Canada United States	_	1,690
20001	(0) 024,002	10,000	United States		974,906
			Total		1,044,821
Bees' Wax:	Lbs.		1		
United Kingdom	72,928	4,026	Grape Fruit :		
United States	19,572	1,080	United Kingdom		6,139
Other Foreign Countries	502	28	British Possessions		1,099
Total	93,002	5,134	United States		5,649
Total	30,002	0,134	Other Foreign Countries	-	479
Jocoa ;	Civts.		Total		13,360
United Kingdom	20,802	38,484		ł	
Dominion of Canada	1,908	3,521	1		
Germany	801	1,482	Oranges:	No.	
France	10,068	18,626	United Kingdom	26,190,750	28,061
United States	14,695 874	27,185	Dominion of Canada	5,558,050	5,955
Other Foreign Countries	0/1	1,616	Other British Possessions	116,400	125
Total	49,148	90,914	United States	2,916,800	3,125
10001	10,110		Other Fereign Countries	1,128,100	1,209
Cocoanuts :	Νο,		Total	85,909,600	38,475
United Kingdom	381,980	1,528			
Dominion of Canada	2,909,860	11,639	1		
United States	7,805,325	31,221	Other fresh fruit:		
Other Foreign Countries	33,685	135	United Kingdom	- 1	492
			British Possessions	- 1	111
Total	11,180,850	44,528	Foreign Countries		979
Coffee :			Total	_	1,582
Raw:	Cwts.				
United Kingdom	12,616	20,817	·		
Dominion of Canada	1,182	1,950	Ginger:	Civts.	
British West Indies	3,466	5,718	United Kingdom	8,235	18,060
Other British Possessions	182	301	Dominion of Canada	1,752	3,856
Sweden Holland	678 1,758	1,111	United States Other Foreign Countries	10,715	22,148
	29,457	2,901 48,604	Other Poreign Countries		
Italy	806	1,330	Total	20,708	44,071
Austria-Hungary	4,221	6,800	"	20,	,
United States	15,258	25,176			
Other Foreign Countries	885	1,458	Hides:	Lbs.	
-			United Kingdom	27,896	581
Total	(b) 70,404	116,166	Dominion of Canada	73,723	1,536
			Germany	47,809	996
			France	267,128	5,565
	Lbs.		l -		
Jotton, Raw: United Kingdom	20,390	1,343	Total	416,556	8,678

(a) A dye-stuff prepared from the pulp of the seeds of the Bixa oreliana.
(b) Sio in original.

No. 17.—QUANTITIES and VALUE of PRINCIPAL ARTICLES of DOMESTIC PRODUCE EXPORTED to VARIOUS COUNTRIES during the Year ended 31st March 1909—continued.

ARTICLES, AND COUNTRIES TO WHICH EXPORTED.	Quantities.	Value.	ARTICLES, AND COUNTRIES TO WHICH EXPORTED.	Quantities.	Value.
Honey: United Kingdom Dominion of Canada	Gallons. 101,076 19,528	£ 9,265 1,790	Sugar: Raw: United Kingdom	Cicts.	£ 11,900
Germany Other Foreign Countries	31,897 3,750	2,924 344	Dominion of Canada British West Indies Foreign Countries	93,535 4,158 6,544	58,459 2,598 4,090
Total	156,251	14,323	Total	123,276	77,047
Lime Juice : United Kingdom British Possessions United States	Gallons. 66,812 5,237 31,662	3,062 240 1,451	Leaf: United Kingdom Dominion of Canada	Lbs. 40,112 7,021	1,174
Total	103,711	4,758	Foreign Countries Total	12,826 59,959	2,021
Live Stock : Cattle : British West Indies Cuba Other Foreign Countries	No. 1 14 9	20 225 210	Cigars: United Kingdom Dominion of Canada British West Indies Other British Possessions	7,293 2,158 6,916 2,526	4,831 1,171 2,647 1,083
Total	24	455	Foreign Countries Total	62,613	20,250
Turtle: United Kingdom United States	No. 1,765 122	1,756 343	Cigarettes : British Possessions	Lbs. 211 3,921	22 370
Total	1,887	5,099	Total	4,132	892
Logwood Extract: United Kingdom Dominion of Canada Russia Germany Holland Blegium France	-	65,227 490 2,688 1,050 4,762 5,664 5,517	Vegetables: Yams: United Kingdom British West Indies Foreign Countries Total	Civita. 13 1,101 6,280 7,397	6 431 2,590 3,027
Spain Italy United States 'Total		918 5,596 22,554 114,461	Wood and Timber: Fustic: United Kingdom France	Tons, 113 1,575	255 8,548
			Other Foreign Countries	661	1,494
Pimento: United Kingdom Dominion of Canada Other British Possessions Russia	Cwts. 22,878 1,765 270 4,965	15,546 1,147 176 3,227	Total Lancewood Spars : United Kingdom Dominion of Canada	2,852 No. 9,678 2	5,292
Germany Holland Franco	72,136 2,286 13,235	46,889 1,486 8,603	Total	9,675	1,811
Austrin-Hungary Syria United States Other Foreign Countries	15,968 1,675 88,458 1,290	10,379 1,089 54,244 838	Lignum-vitæ : United Kingdom Foreign Countries	Tons. 82 62	172 181
Total	219,421	143,624	Total	141	803
Skins Goat : United Kingdom Dominion of Canada Germany Vaited States Total	Lhs. 2,669 1,132 76 114,233	206 87 6 8,805	Logwood: United Kingdom Russia Gormany Holland France Italy Austria-Hungary United States	7bns. 174 4,022 412 792 9,559 1,507 514 4,502	375 8,647 886 1,703 20,551 8,455 1,105 9,680
Spirits: Rum:	Gallons,		Total	21,582	16,402
United Kingdom	1,075,710 17,893 10 26,429 84 820	161,856 2,684 2 3,064 13,028 8,008	All other kinds: United Kingdom Dominion of Canada Poreign Countries	, man	1,420 2 1,085
France Other Foreign Countries	20,018 24,472	8,008 8,671	Total ,	_	2,507
Total	1,245,855	186,853	POTAL VALUE OF ALL ARTIOLES OF DOMESTIO PRODUCE EXPORTED	£2,085	5,711

T 7

No. 18.—RATES and AMOUNT of CUSTOMS DUTIES levied on PRINCIPAL DUTIABLE ARTICLES IMPORTED and on all DUTIABLE ARTICLES EXPORTED during the Year ended 31st March, 1909.

Apparel and Slops Bacon and Hams Beof, Wet, Salted Beer, Ale, and Porter Bread and Bisouits Buttor and butter substitutes Cheese Cotton Manufactures Cotton Manufactures Earthenware and Chinaware Fish: Dried or Salted Alowives, Herrings and Ma Preserved, other than by sa	MPORT ckerel		 			ad val. per Lb. of 200 lbs. per Gall. per Lb. " ad val.	$\begin{array}{c} \pounds s. d. \\ 103 ^{\circ} / c \\ 0 0 / c \\ 0 15 0 \\ 0 0 9 \\ 0 0 0 9 \\ 0 0 0 2 \\ 0 0 2 \\ 163 / c \\ 163 / c \\ \end{array}$	£ 10,462 2,034 4,598 8,453 9,725 7,863 1,746 51,466
Apparel and Slops Bacon and Hams Beof, Wet, Salted Beer, Ale, and Porter Bread and Bisouits Buttor and butter substitutes Cheese Cotton Manufactures Cotton Manufactures Earthenware and Chinaware Fish: Dried or Salted Alowives, Herrings and Ma Preserved, other than by sa	 okerel	 pickle	 	pe	r Barre	per Lb. l of 200 lbs. per Gall. per Lb. ad val.	0 15 0 0 0 9 0 0 01 0 0 2 0 0 2 162 0	10,462 2,034 4,598 8,453 9,725 7,863 1,745
Bacon and Hams Beof, Wet, Salted Beer, Ale, and Porter Bread and Bisouits Butter and butter substitutes Cheese Cotton Manufactures Cotton Manufactures Earthenware and Chinaware Fish: Dried or Salted Alowives, Herrings and Ma Preserved, other than by sa	okerel	pickle	 	pe	r Barre	per Lb. l of 200 lbs. per Gall. per Lb. ad val.	0 15 0 0 0 9 0 0 01 0 0 2 0 0 2 162 0	2,034 4,593 8,453 9,725 7,863 1,745
Beef, Wet, Salted Beer, Ale, and Porter Bread and Bisouits Butter and butter substitutes Cheese Cotton Manufactures Drugs and Medicines Earthenware and Chinaware Fish: Dried or Salted Alowives, Herrings and Ma Preserved, other than by sa	ckerel	pickle	 	<i>pe</i>	r Barre	of 200 lbs. per Gall. per Lb. ad val.	0 15 0 0 0 9 0 0 01 0 0 2 0 0 2 162 0	4,598 8,453 9,725 7,863 1,745
Bread and Bisouits Butter and butter substitutes Cheese Cotton Manufactures Drugs and Medicines Earthenware and Chinaware Fish: Dried or Salted Alowives, Herrings and Ma Preserved, other than by sa	ckerel	pickle	 			per Lb. " ad val. "	0 0 01 0 0 2 0 0 2 163 9/	9,725 7,863 1,745
Buttor and butter substitutes Cheese Cotton Manufactures Drugs and Medicines Earthenware and Chinaware Fish: Dried or Salted Alowives, Herrings and Ma Preserved, other than by sa	ckerel	 pickle	 ed			ad val.	0 0 2 0 0 2 163 %	7,863 1,745
Cheese Cotton Manufactures Drugs and Medicines Earthenware and Chinaware Fish: Dried or Salted Alowives, Herrings and Ma Preserved, other than by sa	ckerel	pickle	 ed			ad val.	0 0 2 163 %	1,745
Drugs and Medicines Earthenware and Chinaware Fish: Dried or Salted Alowives, Herrings and Ma Preserved, other than by sa	ckerel	 pickle	 ed		•••	"	163°/ 162°/	51,466
Earthenware and Chinaware Fish: Dried or Salted Alewives, Herrings and Ma Preserved, other than by sa	ckerel	 pickl	 ed		•••			
Fish: Dried or Salted Alewives, Herrings and Ma Preserved, other than by sa	lting	pickle	 ed	•••		"	163 %	3,762 1,231
Alewives, Herrings and Ma Preserved, other than by sa	lting	•••		***			į į	'
Preserved, other than by sa	lting	•••			Pa	er 100 Lbs.	0 3 6 0 4 0	17,760
	•••		•••	per	Barrei	of 200 Lbs. ad ral.	0 4 0 16 ² / ₃ /° 0 8 0	10,785 1,452
Flour	•••	•••	•••			of 196 Chs.	0 8 0	88,344
Furniture		•••	•••	•••	•••	ad val.	163 %	2,785
Maize or Indian Corn						per Bushel	0 0 4	3,609
Oats			•••	•••		•	0 0 4	4,701
Rice, dressed Haberdashery and Millinery	•••	•••	•••	•••	2	er 100 Lbs.	0 3 0	15,543
Hardware and Cutlery (included	 ling na	 ils. 80	rews.	and ri	ivete)	ad ral.	163 % 163 %	7,712 8,177
Hats (Straw, Felt and other l	tinds)	•••	•••	•••	•••	"	164 %	8,519
Leather Manufactures, inclu-	ding B	oots	and Sh	1008.	(See	,,	167%	10,274
also Saddlery, &c.). Meal, Corn			•••	nor.	Barrel	of 196 Lbs.	020	4,661
Milk, Condensed	•••	•••	•••		***	per Lb.	0 0 03	5,092
Oil:						•	- 1	,
Cottonseed Petroleum	•••	•••	•••		•••	per Gall.	0 0 9 Crude, 1d.; Other, 73d.	5,279 25,497
Painters' Colours and Materia	ıls	•••	•••			ad val.	163 %	1,552
Perfumery		•••	•••	•••	•••	11	163°/ 168°/ 168°/	2,051
Pickles, Sauces, Confectioner, Pork, Wet, Salted	y, &c.	•••	• •	ner	 Rarrel	of 200 Lbs.		2,919 5,592
Saddlery and Harness	•••	•••	•••		•••	ad val,	0 15 0 163 % 0 1 0	1,473
Salt (other than Rock Salt)	•••	•••	•••	•••		or 100 Lbs.	0 1 0	5,253
Rock Salt Silk Manufactures	•••	•••	•••	•••	•••	ad rat.	164 % 164 % 0 5 6	$\frac{12}{2,423}$
Soap	•••	•••	•••	•••	1	er 100 Lbs.	0 5 6	11,275
Spirits:					-		. 1	·
Brandy Gin	•••	•••	•••	•••	•••	per Gall.	0 16 0(a) 0 16 0(a)	2,268 1,477
Whiskey	•••	•••	•••	•••	•••	"	0 16 0(a)	20,135
Tea	•••	•••	•••	•••	•••	per Lb.	0 1 0	2,988
Tobacco: Unmanufactured							0 1 0	1,707
	•••	•••	•••	•••	•••	"	(Cigars, 5s.;)	·
Manufactured (including C	igars ar	ıd Cig	arettes	3)	•••	,,	Cigarettes (b) or Snuff, }	14,174
Wines, in Bulk and in Bottle				•	•••	per Gall.	1s. 6d.; other, 2s.)	6,739
Wood:	•••	•••	•••	•••	•••	7	l , , , , , , , , , , , , , , , , , , ,	,
Pitch Pine Lumber	•••	•••	per	1,000	Feet (1	inch thick)	Rough, or sawn, 9s.	6,627
White Pine Lumber	•••	•••	•	1)	11	11	Planed, tongued, &c.	995
Shingles Cypress, more t	han 12	inche	s in le	ngth		per 1,000	060 1	890
Woollen and Worsted Manufa	nd all o	ther	Shingle	ея	•••	ad"ral,	0 4 0	17 5,284
Wooten and Worston Manufa	ooures	•••	•••	•••	•••	ua 141.	105 /0	0,601
	Тотац	. Amo	ס דאטס	ог Ім	rort E	OUTY PAID	INTO THE TREASURY	451,978
E	XPORT	Dut	Y.					
Rum, the produce of the Islan	nd	•••	•••	•••	per	r Puncheon	10d. (d)	Not stated.

⁽a) Per gallon of proof spirits, and provided that in no case shall the duty be less than 13s, 6d, per liquid gallon.

(b) The weight of the eigarettes is to include the paper covering.

(c) And an additional duty of 1s. 6d, per gallon on all wines of a value of 12s, per gallon and upwards. Wines containing more than 40 per cent, of proof spirit are rated as 'spirits.'

(d) The Export duty on rum was, according to the provisions of Law No. 26 of 1904, to remain in force for a period not exceeding 5 years from August 1st, 1904.

The duty was continued, by Law No. 13 of 1909, for a further period not exceeding 5 years from 1st August, 1909.

No. 19.—AMOUNT DEPOSITED in and WITHDRAWN from the GOVERNMENT SAVINGS BANK in each of the Years ended 31st March 1907, 1908, and 1909, with the NUMBER of DEPOSITORS and TOTAL AMOUNT standing to their CREDIT at the end of each of those Years.

						AMOUNT.	
į.	Years 31st N			Number of Depositors at END OF YEAR.	Deposited (including Interest).	Withdrawn.	Standing to Credit of Depositors at end of Year (including Interest Credited).
1907		•••		37,630	£ 207,689	£ 197,482	£ 398,789
1908				38,830	234,110	229,980	402,925
1909	•••			39,446	207,774	220,309	390,390
					1		

No. 20.—Number of Post Offices, and Postal and Telegraph Revenue and Expenditure in each of the Years ended 31st March, 1907, 1908, and 1909.

Years ender	. Stan	Man	ou.	NUMBER OF	Rev	ENUE.	Expend	PITURE.
I EARS EADE	, 9121	BLAK	on.	Post Offices.	Post Office.	Telegraphs.	Post Office. (a)	Telegraphs.
1907 1908 1909				No. 164 167 176	£ 33,277 34.673 34,574	£ 6,614 6,489 6,221	£ 32,1 33,4 34,2	94

⁽a) Including cost of conveyance of mails beyond the Colony, and share of the mail subsidy.

No. 21.—ESTIMATED NUMBER of LETTERS, &c., and TELEGRAMS DEALT WITH in each of the Years ended 31st March 1907, 1908, and 1909.

DELIVERY.	YEARS ENDED 31ST MARCH.	Letters.	Post Cards.	Newspapers.	Telegrams.
-		No.	No.	No.	No.
ſ	1907	5,756,299	80,652	-70,109	109,859
Internal	1908	6,318,563	189,540	h d	109,115
ļ	1909	6,031,759	288,449		103,471
·	1907 ·	1,656,397	201,539	Not counted.	n :
External (from and to Places Abroad)	1908	2,033,754	95,145		(a)
1333343)	1909	1,960,134	148,675	J (]
	1907	7,412,696	282,191	_	(a) 109,859
TOTAL	1908	8,352,317	284,685	·	(a) 109,115
-[1909	7,991,893	437;124	· _	(a) 103,471.
		,		٠.	

Note.—Book packets, samples, circulars and parcels were not counted.

(a) The number of cablegrams dealt with cannot be stated.

• 4

No. 22.—NUMBER of MONEY ORDER OFFICES and AMOUNT of MONEY ORDER TRANSACTIONS between the COLONY and PLACES ABROAD in each of the Years ended 31st March 1907, 1908, and 1909.

				AM	OUNT OF A	IONEY ORD	ers.			
YEARS	NUMBER OF MONEY		Issued in ti	HE COLONY.		PAID IN THE COLONY.				
MARCH.	ORDER OFFICES.		Payab	le in		Issued in				
		United Kingdom.	British Possessions.	Foreign Countries.	All Countries.	United Kingdom.	British Possessions.	Foreign Countries.	All Countries.	
1907	13	£ 19,805	£ 2,815	£ 9,588	£ 32,208	£ 3,875	£ 2,814	£ 18,417	£ 25,106	
1908	13	25,215	3,974	10,211	39,400	4,073	2,687	39,198	45,958	
1909	13	17,860	2,692	6,335	(a)23,888	3,016	2,403	49,789	55,208	

(a) Sic in original.

No. 23.—Number of Government Telegraph and Telephone Offices, and Length of Government and Private Telegraph and Telephone Lines open at the end of each of the Years ended 31st March 1907, 1908, and 1909.

	VEAD	D 1933	DED 3	ion Ma	ı nav	Number of Govern- ment Telegraph	LENGTH OF GOVERNMENT AND PRIVATE LINES.			
	IEAK	o ev	DED 3	ist bia	akch.	AND TELEPHONE Offices.	Telegraphs (including Railway Telegraphs)	Telephones.		
!	1907					71	Miles. 944	Miles. 423		
	1908					74	944	430		
	1909				•••	76	954	396		

Notes.—For Government Telegraph receipts and expenses, see Table No. 20 on the previous page.

There are also Cables owned by Private Companies, connecting Jamaica with America, Europe and the West Indies.

No. 24.—LENGTH of GOVERNMENT RAILWAY open for TRAFFIC, and AMOUNT of RECEIPTS and of Working Expenses in each of the Years ended 31st March 1907, 1908, and 1909.

YEAR	s en	DED	LENGTH OF LINE OPEN FOR		RE	CEIPTS.		Working
31sT	MAR	CH.	TRAFFIC AT END OF YEAR.	Passengers.	Goods.	Miscellaneous.	TOTAL.	EXPENSES.
1907			Miles. 185	£ 48,355	£ 96,372	£ 3,694	£ 148,421	₹ 79,047
1908	•••	•••	185	52,753	87,734	12,682	153,169	101,692
1909	•••	•••	185	48,078	83,744	12,359	144,181	100,642

Note.—There is also a private electric tramway (18½ miles in length) in operation between Kingston and St. Andrew, and a private electric tramway (3½ miles in length) in operation between Golden Grove and Bowden in the Colony. The receipts and working expenses of these tramways cannot be stated.

No. 25.—ACREAGE of CROWN LANDS GRANTED or SOLD, and TOTAL AMOUNT REALISED for the same, in each of the Years ended 31st March 1907, 1908, and 1909, together with the TOTAL ACREAGE of LANDS ALIENATED up to the end of each of those years.

YEARS ENDED 31ST MARCH.	EXTENT GRANTED AND SOLD.	Amount Realised.	TOTAL EXTENT ALIENATED AT END OF YEAR. (a)
1907	Acres. 257	£ 1,254	Acres. 2,489,730
1908	1,509	2,059	2,490,587
1909	1,920	2,841	2,491,904

(a) Some land reverted to the Orown each year through non-payment of taxes.

16189

No. 26.—Acreage under the Principal Crops, and Total Acreage under Cultivation, in each of the Years ended 31st March 1907, 1908, and 1909.

YEARS					Princil	PAL CROPS					Total
ENDED 31st March.	Sugar Canes.	Coffee.	Cocoa.	Bananas.	Corn.	Cocoa- nuts.	Cotton.	Tobacco.	Ground Pro- visions.	Guinea Grass and Pasture.	Acreage under Cultiva- tion.
1907	Acres. 29,182	Acres. 27,783	Acres. 8,586	Acres. 62,685	Acres. 743	Acres, 9,782	Acres. 188	Acres. 537	Acres. 113,995	Acres. 615,432	Acres. 870,846
1908	30,278	25,547	8,290	62,164	481	10,537	95	541	107,828	623,779	872,329
1909	28,241	25,082	9,679	59,779	470	11,822	146	997	102,432	603,181	843,997

Note.—The quantities of principal crops produced are not available. For the quantities and values of principal Jamaican products exported, see Table No. 17, pp. 587–88.

No. 27.—ESTIMATED NUMBER of HORSES, HORNED CATTLE, SHEEP, GOATS, and PIGS in each of the Years 1906, 1907, and 1908.

Years.	Horses.	HORNED CATTLE.	Sheep.	GOATS.	Pigs.
1906	68,056	110,258	16,029	15,500	29,000
1907	50,063	105,045	14,664	16,200	29,500
1908	52,446	102,400	13,827	16,250	30,000

No. 28.—Average Prices of Various Articles of Produce in each of the Years ended 31st March 1907, 1908, and 1909.

						AVERAGE PRICES.	
		Arti	OLES.		1907.	1908.	1909.
					2	Cears ended 31st Marc	oh.
Rum Sugar Coffee Coooa Annatto Pimento Ginger Cocoanuts Pineapples Bananas	 			 per Gallon per Cut per Lb per Cut per Lb per Doz per 100 Stems	£ s. d. 0 1 10 0 8 6 1 12 3 2 6 3 0 0 2½ 0 18 6 2 4 0 4 0 0 0 3 6 5 10 0	£ s. d. 0 2 8 0 10 4 1 10 0 3 4 0 0 0 3 0 19 0 3 0 0 4 3 0 0 3 6 7 9 0	£ s. d. 0 3 0 0 12 6 1 13 0 0 0 0 3 0 13 0 0 13 0 0 0 3 0 13 0 2 5 0 4 0 0 0 3 0 7 3 0

Note,-Average prices of various articles of use or consumption (other than above) cannot be stated.

No. 29.—Average Rates of Wages for various Descriptions of Labour in each of the Years ended 31st March 1907, 1908, and 1909.

									RATES OF WAGES.	
DESCRIPTION OF LABOUR,							1907-8-9,			
									Years ended 31st March,	
Prædial	•••	***			•••			per Day	6d, to 1s. 6d,	
Domestic	•••	•••	•••	•••	•••	•••	•••	per Week	3s. to 12s,	
Trades	•••	•••	•••	•••	•••	•••	•••	per Day	2s, 6d, to 6s,	

WEST INDIES :-- ST. LUCIA.

No. 1.—Area, and Total Population of each Sex according to the Census taken in each of the Years 1891 and 1901, and as estimated on 31st December 1908.

Appl	YEARS.		Population,	
AREA.	I KARS.	Males.	Females.	TOTAL.
Square Miles.	1891 (Census) 1901 (,,) 1908 (Estimated)	20,461 23,821 26,547	21,759 26,062 28,548	42,220 49,883 55,095

No. 2.—Number of Births, Deaths, and Marriages in each of the Years 1906, 1907, and 1908.

	YEARS.		Вівтня.	DEATHS.	Marriages.
190	6		1,702	1,018	352
190	7		1,611	1,085	277
190	8	•••	1,629	1,133	241

No. 3.—NUMBER of PRIMARY SCHOOLS and of SCHOLARS on the ROLLS and in AVERAGE ATTENDANCE in each of the Years 1906, 1907, and 1908.

Y	EARS.	`	Number of	Scn	OLARS ON THE R	olls.	Average
			Schools.	Males.	Females.	TOTAL.	Attendance.
1906			46	3,347	8,394	6,741	3,813
1907	•••	•••	46	3,355	3,361	6,716	4,313
1908	•••	•••	51	3,496	3,522	7,018	4,447

Note.—In addition to the above primary schools, there were two secondary schools with 175 scholars on the rolls in 1906, 149 in 1907, and 155 in 1908.

No. 4.—Number of Persons Apprehended or Summoned, Convicted, and Acquitted in each of the Years 1906, 1907, and 1908.

Number of Person	ns Ap	PREHENDED	or Summone	D	•••		{ 1906 1907 1908	1,082 2,362 2,333
					NUMBER OF			
		YEARS.	For Prædial Larceny.	For other Offences against Property.	For Offences against the Person.	For other Offences.	Total,	PERSONS ACQUITTED OR DISOHARGED.
In Inferior Courts	{	1906 1907 1908	37 37 35	77 138 106	220 380 405	1,126 950 1,134	1,460 1,505 1,680	499 733 625
In Superior Courts	{	1906 1907 1908	=	14 17 13	10 2	(a) 110	17 137 15	7 14 13

(a) The increase is due to convictions in connection with the strike disturbances in April 1907.

No. 5.—TOTAL NET AMOUNT of PUBLIC REVENUE and EXPENDITURE in each of the Years ended 31st March 1907, 1908, and 1909.

				1907.	1908.	1909.
					Years ended 31st March	h.
Revenue		 	 	 £ 60,012	£ 67,351	£ 65,694
Expenditure	•••	 	 	 60,294	64,840	65,038

Note.—The amounts in the above table are inclusive of the sums received from the Castries Town Board (and the Immigration Fund in 1906-7), on account of the interest and sinking fund of the guaranteed Loans and of payments into the Sinking Fund for the redemption of Loans.

They are also inclusive of Imperial grants-in-aid to the Agricultural Department and sums expended therefrom as follows:—

						Imperial Gr	rants-in-Aid.
Ye	ars	ended	31st 1	March	. -	Amount Received.	Amount Expended.
1907		••				£ 843	£ 726
1908	••					715	688
1909 .						500	604

No. 6.—NET AMOUNT of the VARIOUS BRANCHES of PUBLIC REVENUE and EXPENDITURE during the Year ended 31st March 1909.

BRANCHES OF REVENUE.		NET AMOUNT.	Branches of Expenditure.	NET MOUNT.
Customs:		£		£
Import Duties	•••	31,290	Governor and Legislature	3,056
Cargo Dues (a) (except on Coal)	•••	601	Treasury, and Revenue Services	4,878
Coal Dues	•••	2,020	Port and Marine	1,030
Wharfage Dues	• • •	1,950	Audit Department	544
Harbour Master's Fees	•••	512	Administration of Justice	3,975
Pilotage Fees	•••	850	Police	4,471
Seamen's Ward	•••	102	Gaols	2,507
Excise Duty on Rum	•••	13,053	Ecclesiastical	1,600
Licences—Liquor	•••	1,724	Education	4,699
Other	•••	1,168	Medical, Hospitals and Asylums	6,365
Road Tax	•••	1,895	Colonial Engineers' Department	2,558
Stamp Duty	•••	419	Public Works:	
Rents (warehouses and powder magazine)	•••	362	Recurrent	6,564
Rents of Government property	•••	786	Extraordinary	3,993
Fees of Court or Office, &c	•••	1,450	Post Office	2,056
Post Office	•••	970	Local Forces	719
Telephone	•••	755	Agriculture (from Local Funds)	1,189
Land Sales	•••	1,752	Charges on account of Public Debt	9,446
Interest on investments, &c., and receipted	8)	-	Pensions	1,848
on account of Interest and Sinking Fund	d (1,590	Charitable Allowances	533
of the Guaranteed Loans to the Castries	8 Č	1,000	Miscellaneous	2,403
Town Board	- }			•
Part Proceeds of Sale of Reclaimed Lands		168		
Miscellaneous		1,777		
			Total	64,434
Total		65,194		•
		, -	Expenditure from Imperial Grants:	
Imperial Grants:			Agricultural Department	604
In aid of Agricultural Department		500		
Тотац	•••	65,694	TOTAL	65,038

⁽a) These consist of dues payable by steamers according to the weight of cargo landed.

615

No. 7.—Total Amount of Public Debt Outstanding on 31st March 1907, 1908, and 1909, with the Various Rates of Interest payable thereon, together with the Amount standing to the credit of the Sinking Fund on each of those dates.

D. man ou Islamana	AMOUNT OF PUBI	LIC DEBT OUTSTANDING	on 31st March.
RATES OF INTEREST.	1907.	1908.	1909.
. 4 per cent	£ 85,480	£ 85,480	£ 85,480
4½ per cent	65,200	63,650	62,150
5 per cent	2,000	1,900	1,800
6 per cent	5,100	. 2,700	1,600
TOTAL AMOUNT OF DEBT OUT-	157,780	153,730	151,030
Amount of Sinking Fund invested in Colonial Government Securities for the redemption of the 4%, loan	11,231	12,462	13,729

No. 8.—Number and Tonnage of British and Foreign Vessels Entered and Cleared in each of the Years 1906, 1907, and 1908.

					ENTE	RED.	CLEARED.							
	Yелі	RS.	BRITISH, FOREIGN.		Total. British.		rish.	Foreign.		TOTAL.				
			Vessels.	Tons.	Vessels.	Tons.	Vessels.	Tons.	Vessels.	Tons.	Vessels.	Tons.	Vessels.	Tons.
1906	•••		780	938,759	121	127,773	901	1,066,532	786	938,990	121	129,661	907	1,068,651
1907	•••		830	1,176,720	131	139,009	961	1,315,729	830	1,174,597	130	136,892	960	1,311,489
1908	•••	•••	690	965,206	128	128,604	818	1,093,810	688	965,994	127	126,787	815	1,092,781

No. 9.—Number and Tonnage of Sailing and Steam Vessels of each Nation Entered and Cleared during the Year 1908.

			ENT	ERED.					CLE	ARED.		
NATIONALITY OF VESSELS.	SAIL	ING.	STI	SAM.	TOTAL.		SAIL	ING.	STI	EAM.	TOTAL.	
	Vessels.	Tons.	Vessels.	Tons.	Vessels.	Tons.	Vessels.	Tons.	Vessels.	Tons.	Vessols.	Tons.
British	203	7,340	487	957,866	690	965,206	201	7,387	487	958,607	688	965,994
Norwegian	-	-	26	52,878	26	52,878	_	_	25	51,061	25	51,061
Danish		- 1	14	23,462	14	28,462	_	_	14	23,462	14	23,462
German	_		6	9,396	6	9,396	-		6	9,396	6	9,396
Dutch	27	1,703	_	_	27	1,703	27	1,703	_	-	27.	1,703
Belgian	_		1	2,626	1	2,626	_	_	1	2,626	1	2,626
French	10	512	40	29,453	50	29,965	10	512	40	29,453	50	29,965
Austro-	_		1	2,341	1	2,341	_	_	1	2,341	1	2,341
Hungarian American	_	 .	2	6,181	2	6,181	_	_	2	6,181	2	6,181
Venezuelan	1	52	_		1	52	1	53	-	-	1	52
TOTAL	241	9,607	577	1,084,203	818	1,093,810	239	9,654	576	1,083,127	815	1,092,781

No. 10.—Number and Tonnage of British and Foreign Vessels Entered and Cleared from and to each Country, with Cargoes and in Ballast, during the Year 1908.

to I	AOH Co	OUNTRY	, with (CARGO	s and	in Bal	LAST, d	uring t	he Year	r 1908.		
Countries		With (ARGOES.			In Ba	LLAST.		WITH C	ARGOES .	AND IN B.	ALLAST.
FROM AND TO WHICH ENTERED OR CLEARED.	Brit	изн.	Fore	ngn.	Brit	изн.	Fore	ign.	Brit	rish.	Fore	IGN.
	Vessels.	Tons.	Vessels	Tons.	Vessels.	Tons.	Vessels.	Tons.	Vessels.	Tons.	Vessels.	Tons.
						ENTI	ERED.					
United Kingdom British Possessions: South Africa Dominion of { Canada St. Vincent Barbados Grenada Dominica Trinidad Jamaica Jamaica Other British { West Indies }	10 — 15 19 135 39 40 3 — 11	17,022 — 18,119 11,239 75,140 3,742 40,792 6,601 — 1,552	1	1,594	1 2 2 11 15 6 14 5 1 1 1	2,824 2,869 3,675 2,405 16,385 3,294 3,462 10,414 1,671 1,764	- 1 - 8 - 10 0	 1,718 3,627 8,231 	11 17 30 151 45 54 8 1	19,846 2,869 21,794 13,644 91,525 7,036 44,254 17,015 1,671 3,316	1	1,594
British Guiana Foreign Countries : Denmark Danish West Indies France French West Indies French Guiana St. Martins United States Porto Rico Cuba Colon Chile Venezuela Brazil	7 22 1 41 2	12,750 	1 2 2 15 - 15 - 9 - 9 - 1	1,594 3,191 — 6,384 — 15 17,959 — — — — —	1 10 3 - 1 54 1 1 - 32 1 84	3.472 	2 - 1 10 24 - 5 - 1 3 1 10	1,233	11 1 32 3 1 1 95 1 1 32 1 86	16,222 493 4,327 175 38 15 209,888 2,999 64,288 1,938 194,546		2,827 3,191 2,128 10,938 2,302 15 27,726 2,165 8,147 2,947 21,982
Uruguay Argentine Republic TOTALS OF BRITISH AND	352	4,183 13,921 292,986	45	47,536	46 42 338	111,534 97,176 672,220	83	9,714 5,229 81,068	48 47 690	115,717 111,097 965,206	128	9,714 5,229 128,604
of Foreign.		~	397			0.2,220	421				818	
TOTAL Vessels		340	,522	musunas		7 53	,288 			1,093		
		,	1		·	OLI	EARED.				h	
United Kingdom British Possessions: South Africa Do minion of I canada Do minion of New Yealand St. Vincent Barbados Grenada Dominioa Trinidad Jamaica Other British Yest Indies British Guiana Foreign Countries: Danish West Indies France French West Indies France West Indies France Hawaii United States United States United States United States United States United States United States	12 4 130 34 64 11 5 1 4 20 5	21,188 4,745 9,284 77,296 403 61,089 2,828 1,671 70 1,249 6,128 1,686 10,301	9	14,342 — 52 2,497 — 5,423 565 — 1,597 6,445 548 15 —	1 1 1 3 18 19 3 25 5 5 2 1 1 1 1 2 2 2 2 3 3 12 2	1,667 2,744 880 8,036 7,127 14,108 2,174 26,527 1,608 7,053 2,415 2,919 493 99 7,956 132 551,753 5,854 4,515	1 - 1 - 7 - 12 14 11 19 - 5	894		9,642 132 562,054 5,854 4,515 21,270	- 5 13 - 13	15,236
Porto Rico Cuba Venezuela Peru Chile Brazil Uruguny Argentine Republic TOTALS OF BRITISH AND OF FOREION.	301	197,888	38	81,479	-1 -7 5 10 22	2,866 18,868 11,097 22,515 43,430 768,106	2 3	2,128 2,299 2,516 3,198 5,430 95,308	7 5 10 22	18,868 11,097 22,515 43,430	1 2 3	
Porto Rico Cuba Vonezuela Peru Peru Chile Brazil Uruguay Argentine Republic TOTALS OF BRITISH AND OF	301	197,888	389 9,367		-1 -7 5 10 22	18,868 11,097 22,515 43,430 768,106	- 1 - 2 3	2,299 2,516 3,198 5,430	7 5 10 22	18,868 11,097 22,515 43,430	1 2 3	2,299 2,516

Note. - Castries is the only Port of Entry and Clearance within the Colony.

597

No. 11.--TOTAL VALUE of the IMPORTS and EXPORTS of MERCHANDISE and of BULLION and SPECIE in each of the Years 1906, 1907, and 1908.

	Imports. (a) Exports. (b)								
Years.	Merchandise.	Bullion and Specie.			Bullion and Specie.	Total.			
1906 1907	£ 236,602 297,786	£ 5,867 12,523	£ 242,469 310,309	£ 106,587 113,203	£ 8,030 8,817	£ 114,617 122,020			
1908	286,740	3,035	289,775	145,014	5,366	150,380			

(a) Including the value of the Imports of Bunker Coal.
 (b) Excluding the value of the Exports of Bunker Coal, viz. :— .

Exp	ORTS OF BUNKER	COAL.
1906.	1907.	1908.
£ 105,696	£ 142,381	£ 102,288

No. 12.—TOTAL VALUE of IMPORTS and EXPORTS (including BULLION and SPECIE) from and to EACH COUNTRY, distinguishing the EXPORTS of DOMESTIC and OTHER PRODUCE, during the Year 1908.

								EXPORTS.	
Cor	JNTRI	ES.				Imports.	Produce of St. Lucia.	Produce of other Countries.	TOTAL.
United Kingdom			•••		•••	£ 90,177	£ 57,792	£ 3,513	£ 61,305
British Possessions :									
India	•••	•••	•••	•••		322		- 1	
Dominion of Cana	da		•••	•••	•••	6,077	8,318	⊢	8,318
Bermuda	•••	•••	•••	•••	•••	10	2		2
Jamaica	•••	•••	•••	•••		1,138		50,000	50,000
St. Vincent	•••	•••	•••	•••	•••	416	148	262	410
Barbados	•••	•••	•••	•••	•••	17,742	2,448	2,172	4,620
Grenada	•••	•••	•••	•••	•••	846	75	600 524	675 709
	•••	•••	•••	•••	•••	1,447 703	185 85	23	108
Trinidad and Tobe	ıgo	•••	•••	•••	•••	226	15	115	130
British Guiana	•••	•••	•••	•••	•••	220	10		
TOTAL BRI	TISH	Possi	essions	•••	•••	28,927	11,276	53,696	64,972
TOTAL BRI	TISH	EMPI	RE	•••	•••	119,104	69,068	57,209	126,277
							<u> </u>		
Foreign Countries:									
Denmark	•••	•••	•••	•••		761	657	6	663
Germany	•••	•••	•••	•••	•••	2,097	103	96	199
Holland	•••	•••	•••	•••	•••	183		-	
Belgium	•••	•••	•••	•••	•••	1		- <u> </u>	
France	•••	•••	•••	•••	•••	4,802	22,387	7	22,394
French Guiana	•••	•••	•••	•••	•••	252	125	69	194
Spain	•••	•••	•••	•••	•••	149		-	
Switzerland	•••	•••	•••	•••	•••	103		320	561
Foreign West Ind United States	ie8	•••	•••	•••	•••	1,278	2±1 50	320	501 50
O1 11	•••	•••	•••	•••	•••	160,931	00	1 1	00
73 13	•••	•••	•••	•••	•••	60	_	1 - 1	_
Colon	•••	•••	•••	•••	•••	12	42	1 - 1	- 42
Uruguay	•••	•••	•••	•••	•••	29		_	12
Venezuela	•••	•••	•••	•••	•••	i			
Argentine Republ	ic	•••	•••	•••	•••	8	_	-	_
TOTAL FOR	REIGN	Cour	PRIKA	•••	•••	170,671	23,605	498	24,103
		500.	040 200	•••	•••				
TOTAL	•••					289,775	92,678	57,707	150,380

Note.—The value of bunker coal is included in the imports, but excluded from the exports. See note (b) to the previous Table.

No. 13.—QUANTITIES and VALUE of PRINCIPAL ARTICLES (including Bullion and Specie) Imported from various Countries during the Year 1908.

Articles, and Countries whence Imported.		Quantities.	Value.	ARTIGLES, AND COUNTRIES WHENCE IMPORTED.	Quantities.	Value.
United States		Lbs. 5,393 235 14,893 42 3	£ 233 11 404 2	Coffee: United Kingdom British West Indies United States "Other Countries"	Lbs. 672 56,816 35,471 802	£ 20 998 434 19
m 4.3		20,616	650	Total	(a) 94,761	1,471
Bags, Empty: United-Kingdom British West Indies France "Other Countries" Total	 		2,151 12 2 322 2,487	Cotton Manufactures: United Kingdom British West Indies France United States Foreign West Indies "Other Countries"	- - - - - - -	25,807 1,047 137 1,250 2 276
Beef and Pork: Salted and Pickled:		Lbs.		Total	_ 	28,519
British Possessions United States "Other Countries"	 	5,681 200,234 238	98 3,060 6	Earthenware: United Kingdom British West Indies France	=	329 57 77 22
Canned:	•••	206,161	3,164	United States Foreign West Indies "Other Countries"	=	233 314
British West Indies France			10 1 18 256	Total		1,032
Total	•••	_	285	Fish, Salted or Dried: Dominion of Canada	Civits. 902	1,216 5,849
		_	1,046 87	British West Indies United States Foreign West Indies	6,390 1,512 1	1,609
United States		=	3 210 45	Total	8,805	8,675
Total		_	1,391	Flour, Wheat: United Kingdom Dominion of Canada	Barrels. 50 187	75 268
Dominion of Canada			1,797 593	British West Indies United States	302 15,405	372 19,991
France United States			62 265 2,132 2	Total	15,944	20,706
" Otner Countries"			2	Fruits and Vegetables: United Kingdom Dominion of Canada	= `	28 198
Total Butter and	•••		4,853	British West Indies France United States	=	976 80 21
Oleomargarine United Kingdom		Lbs. 3,189 8,885	141 583	Foreign West Indies "Other Countries"		36 29
British West Indies. France United States		67,362 6,778 55,073	1,717 271 1,109	Total Furniture:	_	1,368
m		145,333	4,063	United Kingdom Dominion of Canada British West Indies	=	739 190 107 15
Cement: United Kingdom British West Indies Foreign West Indies		Barrels. 1,400 706 35	624 378 19	France United States Foreign West Indies "Other Countries"	=	352 28 64
"Other Countries"	•••	400	192	Total Glassware (including	-	1,490
Coal: United Kingdom	•••	2,541 Tons. 7,465	7,744	Bottles): United Kingdom British West Indies	=	586 87
United States Total	•••	88,908 96,378	112,050	Canada United States Foreign West Indies	<u>=</u>	89 80 4
Patent Fuel:	•••	Tons.	411	"Other Countries"		522 1,318
United Kingdom	•••	510	+11	Total	 	1,010

Note.—In some cases, imports of various articles from "Other Countries" are shown in the original trade returns—

the imports from the various British Possessions and Foreign Countries not being distinguished.

(a) Sic in original.

No. 13.—QUANTITIES and VALUE of PRINCIPAL ARTICLES (including BULLION and SPECIE) IMPORTED from VARIOUS COUNTRIES during the Year 1908—continued.

ARTIOLES, AND COUNTRIES WHENCE IMPORTED.		Quantities.	Value.	ARTICLES, AND COUNTRIES WHENCE IMPORTED.	Quantities.	Válue.
Grain :		Bushels.	£	Machinery, &c. (a):		£
Oats:				Machinery, &c. (a): United Kingdom	-	3,680
United Kingdom Dominion of Canada	•••	240 211	45 41	British West Indies United States	-	21
British West Indies	•••	4,044	777	France		333 13
		420	78	11		
United States "Other Countries"	•••	800	147	Total	-	4,047
Total		5,715	1,088			<u> </u>
10001	•••	1 ",,,,,	1,000	Manures: United Kingdom		5,313
				British West Indies		785
Rice:		Lbs.		United States	-	238
United Kingdom British West Indies	•••	191,980 242,104	1,120 1,598	Total		e 20c
Foreign Countries	•••	17,700	106	lotai	-	6,336
				Medicines:		
Total	•••	451,784	2,824	United Kingdom	-	904
Wohardochan.				British Possessions	-	138
Haberdashery : United Kingdom	•••	_	5,090	United States		45 445
Dominion of Canada		-	6	Foreign West Indies "Other Countries"	[_ [8
British West Indies	•••	_	409	"Other Countries"	-	[38
France United States	•••	! = 1	601 219	Total		1,578
Foreign West Indies	•••	-	17	10tal	-	1,078
"Other Countries"	•••	-	728	Oil:		
matat			7,100	Cotton Seed .	Gallons.	
Total	•••	-	1,100	British West Indies	2,269	241
Hardware and Cutle	עיור			United States	35,521	3,542
(including Nails):	-• y			Total	37,790	3,783
United Kingdom	•••	-	3,388			-,
British Possessions France	•••	_	198 74	Petroleum:	Gallons.	
United States	•••		7 1 365	British West Indies	6,190	295
Foreign West Indies	•••	_	11	United States	55,625	1,697
mata 1			4,036	Total	61,815	1,992
Total	•••	_	4,036			
Hats and Bonnets (ot	hor			Pease and Beans : United Kingdom	Bushels.	37
than Textile):	1101	Ì		Dominion of Canada	796	288
United Kingdom	•••	-	2,462	British West Indies	318	128
British West Indies	•••	. –	38	United States	984	528
France Foreign West Indies	•••	' =	65 16	Other Foreign Countries	71	21
"Other Countries"	•••	_ :	ii	Total	2,244	1,002
m			2 500			
Total	•••	_	2,592	Preserves:		
Iron, Galvanized:				United Kingdom British Possessions	_	187
United Kingdom	•••	_	900	France		64
Foreign Countries	•••		4	United States	- 1	112
matal			904	"Other Countries"	-	7
Total	•••	_	ภกร	Total		673
Lard and its Compoun	da:	Lbs.				
United Kingdom		156	5	Soap, Common:	Lbs.	
British West Indies	•••	4,902	94	United Kingdom	229,091	2,121
United States "Other Countries"	•••	59,546	1,010	Dominion of Canada British West Indies	74.300	681 6
	•••			United States	545 8,658	70
Total	•••	64,605	1,109	m	-	
• 1				Total	312,589	2,878
Lime (Building a Temper):	nd			Spirits:		
British West Indies			809	Whiskey:	Gallons.	
	•••		500	United Kingdom	4,446	1,448
Live Stock :				British West Indies	2	1
Horned Cattle:		No.		Total	4,448	1.4.0
Dominion of Canada British West Indies	•••	5	160		1,110	1,444
ALTUME WEST THRICK	•••	160	1,028	All other (including Bitters,		
Total		165	1,188	Cordials, and Liqueurs, but excluding Methylated		
				Sulmito) .		
				United Kingdom	-	252
a 1		No.		British West Indies		186
Sheep :		00 1				
British West Indies	•••	26 28	41	France		241
		26 23 49	41 29 70	"Other Countries"		241 156

Note.—In some cases imports of various articles from "Other Countries" are shown in the original trade returns—the imports from the various British Possessions and Foreign Countries not being distinguished.

(a) Including Electrical Apparatus, Agricultural Implements, Sewing Machines, Typewriters, and Machinery and Apparatus.

No. 13.—QUANTITIES and VALUE of PRINCIPAL ARTICLES (including BULLION and SPECIE)
IMPORTED from VARIOUS COUNTRIES during the Year 1908—continued.

				so daring the real root		
ARTICLES, AND COUNTRIES WHENOI IMPORTED.	E	Quantities.	Value.	ARTIOLES, AND COUNTRIES WHENCE IMPORTED.	Quantities.	Value.
Sugar: United Kingdom British West Indies United States Total		Cwts. 57 10 489	£ 61 6 519	Wine: United Kingdom British West Indies France Foreign West Indies "Other Countries"	- · - - - -	£ 872 5 1,320 40 582
Tea: United Kingdom British Possessions "Other Countries"	••• •••	Lbs. 4,319 1,100	203 59	Total Wood and Timber: Spruce, White and Pitch Pine:	Feet.	2,819
Total		5,420	262	United Kingdom British West Indies United States Foreign West Indies	24 8,051 423,598 18,214	74 2,702 135
Tobacco: Unmanufactured: United States Foreign West Indies		<i>Lb*.</i> 53,112 1	1 ,2 59	Total Woollen Manufactures	449,887	2,911
Total		53,113	1,259	United Kingdom British West Indies France United States	_	2,141 3 6 14
Manufactured (included Cigars, Cigarettes	ding and			Foreign West Indies "Other Countries"		2 2
Snuff): United Kingdom British West Indies	:::	=	1,757 130	Total Bullion and Specie :		2,169
France United States Foreign West Indies	:::	=	57 58 4	United Kingdom British West Indies		2,809 735
"Other Countries"	***	-	3	Total Total Value of All Arti-)		3,035
Total	•••		2,004	OLES IMPORTED (INOLUD- ING BULLION AND SPECIE)	£289	776

Note.—In some cases, imports of various articles from "Other Countries" are shown in the original trade returns—the imports from the various British Possessions and Foreign Countries not being distinguished.

No. 14.—QUANTITIES and VALUE of PRINCIPAL ARTICLES of DOMESTIC PRODUCE EXPORTED to VARIOUS COUNTRIES during the Year 1908.

		·		uning the lear 1506.	,	
ARTICLES, AND COUNTRIES TO WHICE EXPORTED.	н	Quantities.	Value.	ARTIOLES <u>, AND</u> COUNTRIES TO WHICH EXPORTED.	Quantities.	Value,
Cocoa : Unmanufactured : United Kingdom British Possessions Denmark France		Lbs, 414,200 22,400 20,000 898,400	£ 9,320 504 450 20,214	Logwood: United Kingdom Dominion of Canada France Total	Tons. 41 1 457 499	£ 82 2 914
Total		1,355,000	30,488	Spirits :	Gallons.	
Cotton, Raw: United Kingdom		Lbs. 197	11	United Kingdom France French West Indies Total	12,998 10,378 124 23,440	755 605 7 1,867
Fruit of all kinds: United Kingdom British Possessions Foreign Countries			2 947 21	Sugar: Usine: United Kingdom Dominion of Canada British West Indies	Tons. 4,119 740 22	45,801 8,148 242
Total	•••		970	Total	4,881	58,891
Hides: United Kingdom Barbados Foreign Conntries		= = = = = = = = = = = = = = = = = = = =	170 110 459	Muscorado: United Kingdom British West Indies Franco Total	Tons, 95 1 5 101	665 4 38 703
Total	•••	_	789	TOTAL VALUE OF ALL ARTICLES OF DOMESTIC PRODUCE EXPORTED	#92	,678

No. 15.—RATES and AMOUNT of CUSTOMS DUTIES levied on PRINCIPAL DUTIABLE ARTICLES IMPORTED during the Year 1908.

		Prin	Olpal	Duti	ABLE /	VISTE OF	es.				RATES OF DUTY LEVIED DURING THE YEAR 1908.	AMOUNT RECEIVED.
			I	MPOR'	r Duti	ES.					s, d,	£
åle, Been	r, and I	orter	—In v	ood			per	hhd. of inchester	65 Ge measu	ılls. re).	17 0	105
29	••		In t	ottle	•••		·		r Doz.	Qts.	1 3	144
Bacon ar			•••			•••	•••	•••	per	Lb.		172
Beef and			and P	ckled		•••	•••	•••		٠, ١	0 1 15°/ ₀ 0 2	859
Boots an			·••	•••	•••	•••	•••	•••		ral.	15%	643
Butter a: Coal				•••	•••	•••	•••	•••		Lb.	0 6	1,211
Coffee	•••	•••	•••	•••	•••	••	•••	•••	per	Lb.		2,409 790
Cottons a	mi Wo	ollane	•••	•••	•••	•••		•••	ad		15%	4,154
Fish, Sel								•••	per (0 2 15°/, 2 0	880
Flour, W					•••		ner	Barrel.	of 196	Lbs.	4 Ŏ	3,189
Frain :—				•••				1)	cr 100 .	Lbs.	2 0	452
Hardwar	e and (Jutlery	(incl						•••		(Nails, 2s. per 100 Lbs.;) Other, 15% ad val.(b)	346
Haberda	herv	•••							ad	ral.	15%	882
Lard and			άs	•••		•••	•••	•••		Lb.	0 ′°14	404
Dil, Cott	on-seed		***	•••	•••				per Ga			945
" Petr		(a)		•••	•••				٠.,	,	• • •	1,023
Presurve	8 ,,	•••	•••		•••				ad	val.	15°/	92
Boop, Co	inmon	• • •	•••	•••	•••		•••		er 100 J			391
Spirite:-	Branc	ly, Git	and V	Thisky	· · · ·	•••	•••	per P	roof Ga	llon		2,357
,,	Other	kinds		••	•••				•••	•••	Sweetened, 6s. per Liquid Gallon; Liqueurs, 25% ad val.; Bitters, 15% ad val.; Other Spirits, 8s. per Proof Gallon.	142
Sugar		•••	•••		•••	•••		•••	per (wt.	2 2	60
l'ou				•••	•••				per	Lb.	0 6	136
Lopacoo	·Tinn	าภาษะโล	renzud								1 2	3,098
************		ntaota					•••			,	i 6	1,446
**			aroctes				•••			,	Cigarettes, 4s.; Other. 5s.	372
Wine:	•			-								
Medio		•••	•••	•••	•••	•••	•••	•••	•••	•••	20°/, ad val. (20°/, ad val, end és.	
Spark	ling	• • •	•••	•••	••	•••	•••	•••	•••	•••	per Gallar. 15% ad vai. and 6a.	965
Still	•••	•••	***		•••	••	•••	•••	•••		per Gallon.	
Wood :~-	-Lumbe	r, Pito	h Pine		•=.			pe	r 1,000	jcet		138
,,	**	Spr	uce an	l Whi	ta Pine	•••	•••	•••	,,		10 0	120
				n:	22:41 6	นสถะ	r 04	Draw	12 may 22 1		GATROMES IMPORTED - GETROLES IMPORTED	83,139

No. 16.—AMOURT DEPOSITED in and WITHDRAWN from the GOVERNMENT SAVINGE BANKS in each of the Years 1906, 1907 and 1908, with the NUMBER of DEPOSITORS and AMOUNTS standing to their CREDIT at the each of these Years.

					V	1	anount.	
		ORAH Y	i,		Nomber Of Depositors,	Deposited, (a)	Withdrawn,	Standing to Credit of Dopositors at end of Year. (a)
1908	•••		ve>	•••	 1,584	g 18,760	£ 13,897	£ 14,727
1907	***	•••	/^1	•••	 1,689	15,626	12,561	17,692
1203	•••	•••	•••	•••	 1,658	10,411	14,028	19,075
1 months and the same of	CT-CT-CT-CT-CT-CT-CT-CT-CT-CT-CT-CT-CT-C	L+coarrect Language	20 -00-0		······································			

(a) Including interest credited.

Note.—There are no expert deties levied in St. Lucia.

(a) The importation of pstroleur giving off an infammable vapour at a temperature of less than 95° Fahr, is, under Ordinance for 4 of 1900, prehibited.

(b) Storkmen't tools and Professional apparatus brought by passengers for their own use; also memorial tablets and railings for graves, free.

No. 17.—NUMBER of POST OFFICES, and POSTAL REVENUE and EXPENDITURE in each of the Years 1906, 1907, and 1908.

		Yea	rs.				Number of Post Offices.	REVENUE.	Expenditure (a).
1906	•••						10	£ 1,330	£ 1,014
1907	•••	•••	•••	•••			10	1,859	1,078
1908	•••	•••	•••	•••	•••	•••	10	1,522	1,711

(a) Including cost of conveyance of Mails beyond the Colony.

No. 18.—ESTIMATED NUMBER of LETTERS, POST CARDS and NEWSPAPERS, &c., dealt with in each of the Years 1906, 1907, and 1908.

Delivery.	YEARS.	LETTERS AND POST CARDS.	NEWSPAPERS, BOOK PACKETS, &c.	PARCELS.
ſ	1906	No. 84,190	No. 17,404	No.
Internal	1907	89,294	17,689	-
Ų	1908	92,989	16,691	••••
ď	1906	206,583	76,161	2,276
External (from and to Places Abroad)	1907	203,511	62,728	2,363
Ų	1908	194,197	69,632	2,862
ſ	1906	290,773	93,565	2,276
TOTAL	1907	292,805	80,417	2,363
	1908	287,086	86,323	2,862

No. 19.—NUMBER of MONEY ORDER OFFICES and AMOUNT of MONEY ORDER TRANSACTIONS between the COLONY and PLACES ABROAD in each of the Years 1906, 1907, and 1908.

						Λ	MOUNT OF M	IONEY ORDER	15.	
	**			Number of Money Order	Issu	ED IN THE CO	LONY.	PAI	O IN TAE COI	ONY.
	Yea	R8.		OFFICES.		Payable in			Issued in	k
					United Kingdom,	Other Countries.(a)	All Countries.	United Kingdom.	Other Countries.(a)	All Countries.
					£	£	£	£	£	£
1906			•••	6	5,800	2,188	7,488	191	1,897	2,088
1907	•••	•••	•••	6	3,555	2,438	5,988	146	8,971	4,117
1908	•••	•••	•••	6	2,465	2,346	4,811	163	4,272	4,435

(a) The transactions with "British Possessions" and "Foreign Countries" are not separately distinguished in the original returns.

TELEGRAPHS and RAILWAYS.—There are no Government Telegraphs or Railways in the Colony.

TELEPHONES.—There were 167 miles of Telephone lines open for traffic in the Colony in 1906, 171 miles in 1907, and 191 miles in 1908.

AGRICULTURE.—Statistics of acreage and production of crops are not available. For quantities and values of principal Colonial products exported, see Table No. 14, p. 600.

LIVE STOCK .- Information not available.

No. 20.—Average Prices of Various Articles of Use or Consumption in each of the Years 1906, 1907, and 1908.

								1	AVERAGE PRICES.
			ARTIC	Liks.					1906-7-8.
Beef								per Lb.	£ s. d. 6d. to 8d.
Bread, Wheaten	•••	•••		•••	•••	•••	•••	,,	0 0 2
Butter, Sait	•••	•••		•••	•••	•••	•••	",	1s. to 1s. 8d.
Cheese	•••	•••		•••	•••	•••	•••	.,	1s. ,, 1s. 4d.
Coffee	•••	•••	•••	•••	•••	•••	•••	,,	0 0 8
Flour, Wheaten	•••		•••					196"Lbs.	1 5 0
Live Stock:						•		1	
Goats	•••	•••	•••	•••		•••		Each.	5s. to 10s.
Horned Cattl	8	•••	•••		•••	•••	•••	,,	31. " 101.
Horses, Creol		•••	•••		•••	•••	•••	,,	61. " 151.
" Half-	bred	•••				•••	•••	,,	181. ,, 301.
Sheep	•••	•••	•••	•••	•••	•••		,,	8s. ,, 20s.
Swine	•••	•••	•••	• • •		•••	•••	r Gallon.	5s. "3l.
Milk	•••	•••	•••	•••	•••	• • •	pe		0 1 5
Mutton	•••	•••	•••	•••	•••	•••	•••	per Lh.	0 0 10
Pork	•••	•••	•••	•••	•••	•••	•••	"	$\begin{smallmatrix}0&&0&&7\\0&&0&&2\end{smallmatrix}$
Rice	•••	•••	•••	•••	•••	•••	•••	"	$\begin{array}{cccc} 0 & 0 & 2 \\ 0 & 0 & 1 \end{array}$
Salt	•••	•••	•••	•••	•••	•••	•••	n."a	0 0 1 3 0 0
Spirits, Brandy	•••	•••	•••	•••	•••	•••	per	Doz. Qts.	3 0 0
Sugar : Muscovado								per Lb.	0 0 1
Usine	•••	•••	•••	•••	•••	•••	•••	- 1	2d. to 3d.
Refined	•••	•••	•••	•••	•••	•••	•••	"	0 0 5
The s	•••	•••	•••	••	•••	•••	•••	,,	2s, to 3s.
Tobacco:	•••	•••			•••	•••	•••	"	
Leaf	. ••	•••	•••	•••	•••	•••	•••	,,	0 1 6
Manufacture	d	•••	•••	•••	•••	•••	•••	., 1	0 4 4

No. 21.—Average Rates of Wages for various Descriptions of Labour in each of the Years 1906, 1907, and 1908.

		n					RATES OF WAGES
•		DESCRI	о моітя	г Labo	UR.		1906-7-8.
	Domestic, with	a Board				por Annum	6l. to 24l.
•	Pradial Me	. .				per Day	1s. " 1s. 8d.
		mer .	•••	•••	•••	"	10d. " 1s.
	Trades			•••	•••	,,	2s, 6d. " 5s.
₩.	Labourers eng	aged in	ecaling	industr	y :		,
•	Trimmers				•••	por hour	9 <i>d</i> ,
•	Helpers			•••		11	4d.
	Carriers			•••	•••	per day	3s. 6d. to 5s.

WEST INDIES:-ST. VINCENT.

No. 1.—Area, and Population of each Colour and Sex, according to the Census taken during the Year 1891, and as Estimated on 7th April 1901, and 31st March 1909.

4.55	Y		Colour.			Sex.	
AREA.	YEARS.	White.	Coloured.	Black.	Males.	Females.	TOTAL.
Square Miles.	1891 (Census) 1901 (Estimated) (a) 1909 (,,)	2,445	7,554 Ca	31,055	18,780 ed	22,274	41,054 47,548 52,592

⁽a) It is stated in the Report on the Blue Book for 1901 that "no census was taken in 1901 on account of the expense involved, which the Colony was not in a position to afford."

No. 2.—Number of Births, Deaths, and Marriages in each of the years ended 31st March, 1907, 1908, and 1909.

YEARS ENDED 31ST MARCH.	BIRTHS.	Deaths.	Marriages.
1907	1,768	929	141
1908	1,668	\$98	179
1909	1,778	965	205

No. 3.—NUMBER of GOVERNMENT and PRIVATE PRIMARY SCHOOLS, of SCHOLARS on the ROLLS and in AVERAGE ATTENDANCE, in each of the Years ended 31st March, 1907, 1908, and 1909, and also Amount of Government Grants in those Years.

	RS ENI		Number of	Number of Scholars on	NUMBER OF SCH	OLARS IN AVERAC	E ATTENDANCE.	GOVERNMENT
3151	MARC	CH.	Schools.	THE ROLLS.	Males.	Females.	TOTAL.	GRANTS.
1907 1908 1909			27 27 27	4,876 4,578 4,862	1,192 1,263 1,263	971 1,002 995	2,163 2,265 2,258	£ 1,282 1,258 1,428

Note.—There was also one Government Secondary School with 20 boys on the rolls during the term ended March, 1903.

(a) During the March quarter of the year.

No. 4.—Number of Persons Apprehended or Summoned, Convicted and Acquitted in each of the Years ended 31st March, 1907, 1908, and 1909.

NUMBER OF PERSONS API	PREHENDED (R SUMMONE	o			{ 1906-7 1907-8 1908-9	982 1,034 1,030
11 - Marie Maria M			Number o	F PERSONS C	ONVICTED.		NUMBER OF
	Years.	For Prædial Larceny.	For other Offences against Property.	For Offences against the Person.	For other Offences.	Total.	PERSONS ACQUITTED OR DISCHARGED.
In Inferior Courts	1906-7 1907-8 1908-9	54 36 52	93 109 94	129 117 135	404 414 403	680 676 684	289 337 334
In Superior Courts	1906-7 1907-8 1908-9	=	4 7 7	- 4 8	3 1	7 12 15	. 5 5 5



No. 5 .- TOTAL NET AMOUNT of PUBLIC REVENUE and EXPENDITURE in each of the Years ended 31st March 1907, 1908, and 1909.

	1907.	1903.	1909.
	Y	ears ended 31st Marc	sh,
	£	£	£
REVENUE (a)	 26,031	28,456	31,395
Expenditure (b)	 24,650	24,653	27,200

Note.—The above figures are inclusive of Imperial Grants-in-Aid and sums expended therefrom as follows:—

						Imperial Grants-in-Aid.					
10	ears	ended	31st .	Marer	·	Amount Received.	Amount Expended.				
1907						£ 1,309	£ 1,147				
1903	••]	913	1,145				
1909					.	585	i 553				

(a) Inclusive of sums received for the payment of interest and redemption of the municipal guaranteed loans.(b) Inclusive of payments into the sinking fund for redemption of debt.

No. 6.—NET AMOUNT of the VARIOUS BRANCHES of PUBLIC REVENUE and EXPENDITURE during the Year ended 31st March 1909.

BRANCHES OF R	EVENUE.		NET AMOUNT.	BRANCHES OF EXPENDITURE	NET Amount
Customs :			<u>£</u>		£
Import Duties			13,645	Governor	954
Export			736	Government Office	1,175
Tonnage and Harbour Dues			805	Administration of Justice	1,850
Excise Duty on Rum			4,221	Police and Gaols	3,405
Licences, Liquor and Still	•••		538	Treasury, Customs and Excise	1.361
,, Other			1,177	Audit Department	291
Taxes:			,	Local Forces	188
Income			554	Agricultural Department (from Revenue)	702
Land and Houses	•••		3,125	Crown Lands and Suzvey Department	590
Stamp Duties			593	Public Works:	
Fines and Forfeitures of Cou	art		199	Departmental Expenses	573
Fees of Office			213	Recurrent	2,550
Reimbursements-in-aid			987	Extraordinary	618
Post Office			1,232	Education	1,661
l'elephones			483	Medical Department	1,624
Interest:				Hospitals, Asylums and Dispensaries	2,690
Receipts from Municipa	lities, on	account		Post Office	1,247
of guaranteed loans :	,			Telephone Department	355
For interest and refun	ds of loans		751	Poor Relief	645
On Deposits in Crown Ag-	ents' hands		964	Pensions	., 1,796
Rents of Government Proper			53	Charges on account of Public Debt	971
Sales and Leases of Crown L			465	Miscellaneous	1,401
Miscellaneous	•••		69		,
					C > 00 at =
			30,810		(a) 26,647
Imperial Grant :					
In aid of Agricultural De	partment	•	585	Expenditure from Imperial Grant: Agricultural Department	553
Тотац			31,395	TOTAL	(a) 27,200

(a) In addition, a sum of £700 was paid back to the Imperial Treasury out of the surplus at 31st March, 1908.

No. 7.—Total Amount of Public Debt outstanding on 31st March 1907, 1908, and 1909, with the Various Rates of Interest payable thereon.

D	RATES OF	AMOUNT OF PUBLIC	C DEBT OUTSTANDING	ON 31st March.
PURPOSE OF LOAN.	Interest.	1907.	1908,	1909.
Water Supply : Kingstown (a)	Per cent,	£ 2,700	£ 2,400	£ 1,900
Georgetown (a)	5	350	300	250
Kingstown Improvements (a)	5	300	250	200
Crown Lands Roads	4	800	600	400
TOTAL AMOUNT OF DEBT OUTSTANDING	on 31st March	4,150	3,550	2,750

⁽a) These loans are guaranteed by the Government. The interest and repayment of principal are a charge upon the rates levied in the towns of Kingstown and Georgetown.

No. 8.—Number and Tonnage of British and Foreign Vessels Entered and Cleared in each of the Years ended 31st March 1907, and 1908, and in the year ended 31st December, 1908.

			ENTI	ERED.		CLEARED.						
Years.	YEARS. BRITISH.		Foreign.		TOTAL.		Ввітівн.		Foreign.		TOTAL.	
	Vessels.	Tons.	Vessels.	Tons.	Vessels.	Tons.	Vessels.	Tons.	Vessels.	Tons.	Vessels.	Tons.
1907 Years ended Years (31st March)	493 506	152,708 147,108	6	1,380 6,549	499 514	154,088 153,657	485 506	152,690 145,713	6	1,380 6,608	491 515	154,070 152,321
1908 (Year ended 31st December)	537	155,336	19	14,818	556	170,154	533	155,030	18	14,799	551	169,829

Note.—The end of the fiscal year was changed from March to December in 1908.

No. 9.—Number and Tonnage of Sailing and Steam Vessels of each Nation Entered and Cleared during the Year ended 31st December, 1908.

				ENTE	ERED.			CLEARED.							
NATIONALITY O	F	SAILING.		STEAM.		TOTAL.		SAILING.		STEAM.		TOTAL.			
		Vessels.	Tons.	Vessels.	Tons.	Vessels.	Tons.	Vessels.	Tons.	Vessels.	Tons.	Vessels.	Tons.		
British		437	12,191	100	143,145	537	155,386	433	11,885	100	143,145	533	155,030		
Danish		-		9	14,355	9	14,355	-	_	9	14,355	9	14,355		
Dutch		4	264	-	-	4	264	4	264	_	_	4	264		
Venezuelan	••,	6	199		-	6	199	5	180 	_		5	180		
TOTAL		447	12,654	109	157,500	556	170,154	442	12,329	109	157,500	551	169,829		

No. 10.—Number and Tonnage of British and Foreign Vessels Entered and Cleared from and to each Country, with Cargoes and in Ballast, during the Year ended 31st December 1908.

00		With C	ARGOES.			In Ba	ALLAST.	*****	With (Cargoes	AND IN B.	ALLAST.
COUNTRIES FROM AND TO WHICH ENTERED OR CLEARED.	Bri	rish.	Foreign.		Brit	usu.	Fore	IGN.	Brit	rish.	Foreign.	
on obbanico.	Vessels.	Tons.	Vessels.	Tons.	Vessels.	Tons.	Vessels.	Tons.	Vessels.	Tons.	Vessels.	Tons.
			•••			ENTI	ERED.			-		
Dominion of Canada	1	1,272	_	_	_		_	_	1	1,272	_	-
British West Indies	521	153,141	15	14,570	11	442	2	150	532	153,583	17	14.720
Dutch " "	3	183	2	98	-	_	-	_	3	183	2	98
United States	1	298	_	_	-	_	-	-	1	298	_	-
TOTALS OF BRITISH AND OF FOREIGN.	526	154,894	17	14,668	11	442	2	150	537	155,336	19	14,818
TOTAL Vessels Tons		169	543 9,562		13 592					170	556 ,154	
	. = : = = :	.T 020 52**				CLE	ARED.	· 		- 27	-	
United Kingdom	1	1,043		_	-	_	-	_	1	1,043	-	<u> </u>
Dominion of Canada	2	1,470	-	_	_		-	_	2	1,470	l –	_
British West Indies	502	151,472	14	14,564	23	539	-	_	525	152,011	14	14.564
Dutch ., "	3	180	4	235	-		-	_	3	180	4	235
French " " " Cuba	_1	_28	_	=	_ 1	298	=	=	1 1	28 298	=	=
TOTALS OF BRITISH AND OF FOREIGN.	509	154,193	18	14,799	24	837			533	155,030	18	14,799
TOTAL Vessels		168	527 3,992				24 37		551 169,829			

Note.—Kingstown was the only Port of Entrance and Clearance in the Colony.

No. 11.—Total Value of the Imports and Exports of Merchandise and of Bullion and Specie in each of the Years ended 31st March, 1907 and 1908, and in the Year ended 31st December 1908.

		Imports.		Exports.			
YEAR.	Merchandise.	Bullion and Specie.	Total.	Merchandise.	Bullion and Specie.	TOTAL.	
1907 1908 (Years ended 31st March) {	£ 77,836 94,485	£ 172 2,069 2,564	£ 78,008 96,554 113,714	£ 70,555 84,265 81,885	£ 13,200 10,000 12,855	£ 83,755 94,265 94,740	

Note.—The end of the fiscal year was changed from March to December in 1908.

No. 12.—TOTAL VALUE of IMPORTS and EXPORTS (including BULLION and SPECIE) from and to EACH COUNTRY, distinguishing the EXPORTS of DOMESTIC and other PRODUCE, during the Year ended 31st December, 1908.

		!		EXPORTS	
Countries.		LMPORTS.	Produce of St. Vincent.	Produce of Other Countries.	Total.
United Kingdom		£ 45,260	£ 54,345	£ 99	£ 54,444
British West Africa Seyohelles British India Ceylon		18 6 5	_ _ _ 11	_ _ _	_ _ _
British North America British West Indies		7,188 41,177	2,047 23,203	12,498	2,047 35,701
TOTAL BRITISH POSSESSIONS TOTAL BRITISH EMPIRE		93,649	25,261 79,606	12,498	92,203
Foreign Countries : Denmark		146	_	_	
Germany		126	_	-	- 1
Holland France		311 124	91	-	— ₉₁
France French Guiana		127	31	1 - 1	- "1
Switzerland		31	_	-	1
United States		18,433	1,167	760	1,927
Foreign West Indies Colon		869 19	223 292	3 1	226 293
TOTAL FOREIGN COUNTRIE	:s	20.065	1,773	764	2,537
TOTAL		113,714	81,379	13,361	94,740

No. 13.—QUANTITIES and VALUE of PRINCIPAL ARTICLES (including BULLION and SPECIE) IMPORTED from VARIOUS COUNTRIES during the Year ended 31st December, 1908.

ARTICLES, AND COUNTRIES WHENCE IMPORTED.	Quantities.	Value.	ARTICLES, AND COUNTRIES WHENCE IMPORTED.	Quantities.	Value.
Apparel, Wearing (see under "Textiles").			Coffee: British West Indies	Lbs. 15,366	£ 262
Beer, Ale, and other Malt		£	United States	7,668	98
Liquors: United Kingdom		260	Total	23,034	360
Barbados Denmark	_	4 80 6	Earthen and Glass Wares: United Kingdom	_	541
Total	_	446	British Possessions Foreign Countries	=	615 35
Boots and Shoes: United Kingdom		839	Total		1,191
British Possessions Foreign Countries	=	112 357	Fish: Pickled:	Barrels.	
Total		1,308	British North America British West Indies	633 674	628 584
Bread: British West Indies United States	Barrels. 3,610 775	2,566 538	Total	1,307	1,212
Total	4,385	3,104	Smoked, Dried, and Salted: United Kingdom British North America	Lbs. 504 227,840	8 2,164
Butter (see also "Oleo- margarine"):	Lbs.		British West Indies Denmark	440,400 176	3,218 2
United Kingdom British North America	6,272 2,456	381 179	Total	668,920	5,392
British West Indies Foreign Countries	20,358 2,474	1,096 133	Flour:	n	
Total	31,560	1,789	British North America British West Indies	Barrets. 2,412 2,704	3,003 3,187
Cement: United Kingdom	_	89	United States	3,658	4,382
British West Indies Foreign Countries	=	596 284	Total	8,774	10,572
Total	•	969	Other kinds: British West Indies United States	Barrels. 412 208	445 191
Coal: British West Indies		106	Total	620	636

No. 13.—QUANTITIES and VALUE of PRINCIPAL ARTICLES (including Bullion and Specie) Imported from various Countries during the Year ended 31st December 1908—continued.

ARTICLES, AND COUNTRIES WHENCE IMPORTED.	Quantities.	Value.	ARTICLES, AND COUNTRIES WHENCE IMPORTED.	Quantities.	Value.
Furniture:		£	Oil—cont.	İ	£
United Kingdom British Possessions	·=	167 627	Other: United Kingdom	_	213
Foreign Countries	- 1	54	British West Indies	_	1,069 124
Total		848	! .	-	
łrain :			Total		1,406
Rice :	Lbs.		Oilmeal and Cake:	Lbs.	
United Kingdom British West Indies	3,528 240,023	$\frac{21}{1,612}$	Barbados	44,875	223
British Guiana	125,840 12,673	888 83	United States	54,250	221
			Total	99,125	444
Total	382,061	2,604	Oleomargarine:	Llıs.	
Barley and Oats:			Barbados	6,500	151
United Kingdom Barbados	=	3 257	Santa Cruz United States	1,800	39
Holland	-	11 197		8,305	190
			Total	0,303	
Total	_	468	Paints:	Lbs.	
Iardware (see under "Metal			United Kingdom Trinidad	23,965 306	331 9
Manufactures").					340
fachinery (including Sew- ing Machines):			Total	24,271	540
United Kingdom	_	850	Paper and Stationery:		
British West Indies British Guiana	_	415 4	· United Kingdom British Possessions	=	455 374
United States	-	138	Foreign Countries		10
Other Foreign Countries		4	Total		839
Total	-	1,411	Salt:	Barrels,	·
fanure:			British West Indies	178	. 68
United Kingdom British West Indies		100 439	Foreign West Indies	1,830	310
Foreign Countries		485	Total	2,008	378
Total	_	1,024	Soap (Common Washing) :	Llin.	
Vant.			United Kingdom British West Indies	39,450 88,904	338 847
Meat: Beef and Pork (Salted or			United States	12,782	118
Cured): British West Indies	Barrels.—	1,598	Total	141,136	1,300
United States	332	1,100	1		
Total	754	2,698	Spirits (Brandy, Whiskey, Gin and Rum):	Gallons.	
			United Kingdom	1,406	543
Medicinal Extracts and Preparations of all			British West Indies Foreign Countries	609 1,153	9) 25
kinds:		205	Total	3,168	883
British Possessions	=	625 294	1		
Foreign Countries		98	Sugar : - Muscovado :	Lbs.	
Total		1,017	British West Indies	18,499	10
Metal Manufactures:			Crystallized and Refined:	Lbs.	
Hardware: United Kingdom	l –	2,994	United Kingdom	5,273	-4
British West Indies	_	595	British Possessions United States	74,302 91,926	54 71
United States] =	100 337	i m	174,501	1,30
Total		4,026	Lotal		1,00
Other:		,	Tea:	Lbs.	10
United Kingdom	-	3,475	United Kingdom British West Indies	3,022 650	16 3
British Possessions United States	=	361 383	United States	3	
Other Foreign Countries		2	Total	3,675	. 20
Total		4.221	Textile Manufactures:		
011:	BHEA	-	Rope, Cordage and Sail Cloth:		
Petroleum: Trinidad	Gallons, 2,086	102	United Kingdom	-	47
United States	41,943	1,556	British Possessions United States		42 36
Total	44,029	1,658	Total		1,26
	1		#·· ···	1	1,20

House of Commons Parliamentary Papers Online. Copyright (c) 2006 ProQuest Information and Learning Company. All rights reserved.

No. 13.—QUANTITIES and VALUE of PRINCIPAL ARTICLES (including BULLION and SPECIE) IMPORTED from VARIOUS COUNTRIES during the Year ended 31st December 1908—continued.

ARTICLES, AND COUNTRIES WHENCE IMPORTED.	Quantities,	Value.	ARTICLES, AND COUNTRIES WHENCE IMPORTED.	Quantities.	Value.
Textile Manufactures— cont. Baling Cloth and Bags for Fraduce: United Kingdom British Possessions	=	£ 410 279 689	Wood and Timber: Shingles: British North America British West Indies British Guiana Total	No. 149,750 546,200 459,400 1,155,350	£ 59 565 525 1,149
Wearing Apparel: United Kingdom British Possessions Foreign Countries Total		1,814 154 56 2,024	Shooks, Stares, Headings, and Empty Packages: United Kingdom British West Indies Bermuda Foreign Countries	-	185 2,378 1 17
All other kinds (including Haberdashery): (a) United Kingdom British Possessions United States Other Foreign Countries	= = = = = = = = = = = = = = = = = = = =	21,749 2,101 1,950 2	Total Pitch Pine:	Fect.	2,581
Total Tobacco: Unmanufactured:	Lbs.	25,802	British West Indies United States Total	92,713 248,925 341,638	1,010 1,991 3,001
Trinidad United States Total	1,328 29,761 31,089	34 619 653	Spruce and White Pine: British North America	Fret. 17,119	99
Manufactured (including Cigars and Cigarettes): United Kingdom British West Indies		472 34 7	British West Indies Total	344,250 361,369	2,757
Foreign Countries Total Wine:		513	Bullion and Specie: Specie: Barbados	_	2,564
United Kingdom British Possessions Foreign Countries		649 67 113	TOTAL VALUE OF ALL ARTICLES IMPORTED (INCLUDING BULLION)	£113	714

⁽a) No further sub-division of the various classes of Textile Manufactures can be given.

No. 14.—QUANTITIES and VALUE of PRINCIPAL ARTICLES of DOMESTIC PRODUCE EXPORTED to VARIOUS COUNTRIES during the Year ended 31st December 1908.

ARTICLES, AND COUNTRIES TO WHICH EXPORTED.	Quantities.	Value.	ARTIGLES, AND COUNTRIES TO WHICH EXPORTED,	Quantities.	Value,
Arrowroot: United Kingdom British West Indies Other British Possessions Foreign Countries	Lbs. 3,551,860 1,040,446 164,020 855,053	£ 20,125 5,894 944 750	Cotton Seed: United Kingdom British West Indies Ceylon	<i>Lbs.</i> 251,590 669,412 5,000	£ 474 1,371 10
Total	5,611,879	27,713	Total	926,002	1,855
Cocoa: United Kingdom British West Indies	<i>Lbs.</i> 103,001 85,235	2,447 1,965	Firewood: Barbados	Cords. 976	493
United States Total	30,408	4,989	Live Stock: Horned Cattle: British West Indies	<i>No.</i> 389	1,711
Coffee: United Kingdom Barbados	Lbs. 20 1,121		Goats: British West Indies	No. 1,973	526
Total	1,141	22	Pigs: British West Indies	No. 1,573	1,564
Cotton, Raw: United Kingdom British West Indies	\$\frac{Lbs.}{411,806} \\ 9,024	29,744 304	Molasses: British North America Bermuda	Gallons. 9,238 620	37 4 26
Total	420,830	30,048	Total	9,858	400
		İ	,		

No. 14.—QUANTITIES and VALUE of PRINCIPAL ARTICLES of DOMESTIC PRODUCE EXPORTED to VARIOUS COUNTRIES during the Year ended 31st December 1908—continued.

ARTICLES, AND COUNTRIES TO WHICH EXPORTED.	Quantities.	Value	ARTICLES, AND COUNTRIES TO WHICH EXPORTED.	Quantities.	Value.
Oil: Whale: United Kingdom British West Indies British Guiana	Gallons. 12,332 855 247	£ 577 58 10	Sugar—cont. Muscovado: British North America British West Indies United States	<i>Lbs.</i> , 163,288 10,812 25,248	£ 790 53 105
Total	13,434	645	Total	199,348	948
Peas, Dried : British West Indies Martinique	Bushels. 1,238 9	494 4	Syrup : British West Indies	Gallons, 10,538	336
Total	1,247	498	Turtle Shell: United Kingdom	Lbs. 424	387
Starch, Cassava: Trinidad Other British Possessions St. Martin's	Lbs. 221,601 13,801 1.100	1,260 86 6	Vegetables and Fruit (Fresh), including Ground Nuts:		
Total	236,502	1,352	United Kingdom British West Indies	_	1 4,370
Sugar: Crystallized: British North America Bermuda Grenada	Lbs. 129,362 12,332 105,470	680 63 526	Other British Possessions Dutch West Indies Total		15 6 4,392
Colon Total	53,832 300,996	292 1,561	TOTAL VALUE OF ALL ARTICLES OF DOMESTIC > PRODUCE EXPORTED)	£81,:	379

No. 15.—RATES and AMOUNT of CUSTOMS DUTIES levied on PRINCIPAL DUTIABLE ARTICLES IMPORTED, and on all DUTIABLE ARTICLES EXPORTED, during the Year ended 31st December 1908

	Dt	JTIAB	LE A	RTICLES	•			RATES OF DUTY LEVIED DURING THE YEAR ENDED 31ST DECEMBER 1908. (a)	AMOUNT RECEIVED.
Bacon and Hams Beef and Pork, Sa	•••	•••	•••	oties. per Bar	 rel (n	ot abo	per Lb.	s. d. 0 1 10 0	£ 40 377
Beer, Ale, and oth	er Malt	Liquo	rs	•••			{	In bottle, 1s. per doz. qts.; In wood, 15s. per hogshead.	} 75
Bread							per Barrel	1 0	219
Butter	•••	•••	•••	•••	•••	•••	per I.b.	o i	132
Fish, Smoked, Dri	ed, or S	alted	•••	•••	•••		per 100 Lbs.	1 0	334
Flour, Wheat	•••	•••	•••	•••	•••	•••	per Barrel	4 0	1,755
Grain : Rice	•••	•••	•••	•••	•••		per 100 Lbs.	1 01	199
Hardware	•••	•••	•••	•••	•••		ad val.	10%	251
	•••	•••	•••	•••	•••	•••	per Gallon	0 2,	459
Soap, Common Wa	ishing	•••	•••	•••	•••	•••	per Lb.	0 04	294
Spirits (Brandy, V	Vhiskey	. Gm.	and l	Rum)			per proof	Brandy and Whiskey, 7s. 6d.;	1,080
	•			•			Gallon (b)	Rum, 5s. 6d.; Gin, 6s. 6d.	i) '
Sugar : Muscovado	, Crysu	mizea	ana	Rennea	•••	•••	per 100 Lbs.	1s. 9d. Sail-cloth, and Baling Cloth,	169
Textile Fabrics	•••	•••	•••	•••	•••	•••	}	Free; Other, 10% ad val.	2,587
Tobacco: Unmanufactur Manufactured		•••					per Lb.	0 9	1,166
Cigars and C	igarette	18	•••		•••		,,	Long Cigars, 1s.; Other, 3s.	98
Other kinds	•••			•••			"	2 0	348
Wines	•••	•••	•••	•••	•••		{	Champagne, per reputed quart bottle, 1s.; Other, 25°/o ad val.	} 170
Wood and Timber	-						1 000 77 4	,, ,	1-1
Pitch Pine	ita Din	•••	•••	•••	•••	•	er 1,000 Feet	10 0	171 90
Spruce and Wh	nie rine	U	•••	•••	•••	•••	" (Shooks, Hoops, Staves, and	
All Other	•••						}	Headings, and Empty Barrels, &c., Free; Shingles, 2s. per 1,000; Other, 12s. 6d. per 1,000 feet.	} 114
Amount of "Addi	tional I	outy"	(a)	•••				— per 1,000 ject.	1,240
	TOTAL	Амот	JNT (or Dut	Y REC	EIVE	ON ALL AT	RTICLES IMPORTED	18,637
		Expo	RT D	UTIES.					
Arrowroot or othe	r Starcl	168	•••		•••		per 200 lbs.	64.	١,
Cocoa	•••	•••	•••	•••	•••	•••	per cut.	3 <i>d</i> .	(c) 736
Cotton						•••	"	3d.	11

 ⁽a) An additional duty of 10%, was levied on all dutiable articles imported during the Year ended 31st December 1908.
 (b) No allowance for under proof.
 (c) Amount paid into the Treasury during the year ended 31st March 1909.

U 2

No. 16.—Amount Deposited in and Withdrawn from the Government Savings Bank in each of the Years ended 31st December 1906, 1907, and 1908, with the Number of Depositors and Total Amount standing to their Credit at the end of those Years.

					. AMOUNT			
	Yел	RS.		NUMBER OF DEPOSITORS AT THE END OF THE YEAR.	Standing to Cre			
1906 1907 1908			 	997 1,010 1,121	5,282 7,629	5,687 6,757	12,095 13,247	

No. 17.—Number of Post Offices and Postal Revenue and Expenditure in each of the Years ended 31st March 1907, 1908, and 1909.

1908			Number of Post Offices.	Revenue.	Expenditure. (a)
	• •••		14 14 14	£ \$84 1,011 1,232	£ 758 957 1,247

(a) Inclusive of the cost of conveyance of mails beyond the Colony.

No. 18.—ESTIMATED NUMBER of LETTERS, &c., DEALT WITH in each of the Years ended 31st March 1907, 1908, and 1909.

Delivery.	YEARS ENDED 31ST MARCH.	LETTERS AND POST CARDS.	PARCELS.	NEWSPAPERS AND OTHER ARTICLES.						
Internal	1907 1908 1909	No. (a) 65,075 (a) 67,245 (a) 76,619	No. 257 331 445	No. 13,065 12,753 16,354						
External (from and to places abroad) \ldots	1907 1908 1909	141,838 152,103 159,413	1,548 1,835 2,095	41,437 37,441 44,024						
	1907 1908 1909	206,918 219,348 236,032	1,805 2,166 2,540	54,502 50,194 60,378						

⁽a) Including packet letters, &c., transmitted through the Inland Post.

No. 19.—Number of Money Order Offices and Amount of Money Order Transactions between the Colony and Places Abroad in each of the Years ended 31st March 1907, 1908, and 1909.

					Δ	MOUNT OF M	ONEY ORDER	s,		
YE			NUMBER OF MONEY ORDER	Issue	D IN THE CO	LONY.	PAID IN THE COLONY,			
31	ST M	ARCH.		OFFICES.		Payable in		Issued in		
					United Kingdom.	Other Countries(a)	All Countries.	United Kingdom.	Other Countries(a)	All Countries.
1907 1908 1909				5 6 6	£ 1,692 1,274 984	£ 3,277 2,308 2,310	£ 4,969 3,582 3,244	£ 502 462 428	£ 3,494 4,526 4,736	£ 8,996 4,988 5,164

Note.—Inland Money Orders and British Postal Orders were issued and paid in the Colony in each of the years ended 31st March 1908 and 1909 as follows:—

		Iss	ued.	Paid,		
		1907-8.	1908-9.	1907-8.	1908-9.	
Inland Money Orders British Postal Orders	 	 £ 136 811	£ 282 1,050	£ 136 667	£ 289 085	

⁽a) The Transactions with "British Possessions" and "Foreign Countries" are not separately distinguished in the original returns.

5

No. 20.—TELEGRAPHS and TELEPHONES.—There are no Government Telegraphs, but there are about 77 miles of Government Telephone lines in operation in the Colony.

The Colony is also connected by cable belonging to the West India and Panama Telegraph Co. with the British and Foreign West Indies, and with Europe and America viâ Havana and Bermuda.

RAILWAYS .- There are no Railways in the Colony.

AGRICULTURE.—Statistics of acreage and production of crops are not available. For quantities and values of principal Colonial products exported, see Table No. 14, pp. 610-1.

LIVE STOCK. -Information not available.

No. 21.—AVERAGE PRICES of VARIOUS ARTICLES of USE or CONSUMPTION in each of the Years ended 31st March 1907, 1908, and 1909.

								AVERAGE PRICES
			ARTI	CLES.				1907-8-9.
								Years ended 31st March.
1177 T					71			£ s. d.
Wheaten F Wheaten F		•••	•••	•			196 Lbs.	1 6 0
Horned Ca		•••	•••	•••	•••	•••	per Lb. Each	0 0 2½ 6/. to 10/.
Horses		•••	•••	•••	•••	•••		101. to 201.
Sheep	•••	•••	•••	•••	•••	•••	"	0 12 0
Goats	•••	•••	•••	•••	•••	•••	,,	0 12 0
Swine	•••	•••	•••	•••	•••	•••	"	1 5 0
Milk	•••	•••	•••	•••	•••	••• ,	er Quart	0 0 11
Butter, Fr		•••	•••	•••	•••		per Lb.	0 1 8
" Sa		•••	•••		•••	•••	•	0 i 6
Cheese			•••	•••	•••		"	0 1 3
Beef				***			"	0 0 7
Mutton	•••	•••	•••	•••	•••	•••	"	0 0 7
Pork	•••	•••	•••	•••	•••	•••	"	6d, to 7d.
Rice	•••	•••	•••	•••	•••	•••	"	0 0 2
Coffee	•••	•••	•••	•••	•••	•••	,,	0 0 6
Tea	•••	•••	•••	•••	•••	•••	,,	0 2 6
Sugar (cru		efined))	•••	•••	•••	,,	0 0 4
Salt (coars	e)	•••	•••	•••	•••	p	er Bushel	0 1 3
Wine	•••	•••	•••	•••	•••]	ver Bottle	1s. to 3s. 6d.
Brandy	•••	•••	•••	•••	•••	•••	,,	3s. to 7s.
Beer	•••	•••	•••	•••	•••	•••	"	0 0 10
Tobacco (c	rdinar	y leaf)	•••	•••	•••	•••	per Lb.	0 1 6

No. 22.—AVERAGE RATES of WAGES for VARIOUS DESCRIPTIONS of LABOUR in each of the Years ended 31st March 1907, 1908, and 1909.

DESCRIPTIONS OF LABOUR.	RATES OF WAGES, 1907-8-9.
	Years ended 31st March.
Domestic, Ordinary per Month	10s, to 25s.
" Butlers, Coachmen, and Grooms "	16s, to 2l. 1s. 8d.
Prædial per Day	$7\frac{1}{2}d$, to $1s$.
Trades: Carpenters, Masons, Blacksmiths, Coopers, &c per Day	1s, 6d. to 3s, 6d.

16189

WEST INDIES: -BARBADOS.

No. 1.—AREA. and POPULATION of each Colour and Sex, according to the CENSUS taken in the Year 1891, and as estimated on 1st April 1901, and 31st December 1908.

			Population.						
AREA.	YEARS.	***	~	Total.					
		WHITE.	Coloured.	Males.	Females.	TOTAL.			
Square Miles.	1891 (Census) 1901 (Estimated) (a) 1908 ,,	16,050	166,817	81,657 88,200 86,347	101,210 107,388 108,150	(b) 182,867 195,588 194,477			

(a) No Census was taken in 1901, in order, it is stated, to save the expense that would have been incurred.(b) Inclusive of 561 persons on board ships in harbour. Number of aliens and resident strangers not returned.

No. 2.—Number of Births, Burials, and Marriages in each of the Years 1906, 1907, and 1908.

YEARS.	BIRTHS.	BURIALS.	Marriages.
1906	7,311	7,566	858
1907	6,467	5,236	1,003
1908	7,100	5,641	966
			1

No. 3.—Number of State-aided or Endowed Schools of Various Kinds, and Total Number of Scholars on the Rolls and in Average Attendance, in each of the Years 1906, 1907, and 1908.

	Class	of S	тоонс	8,		,	OF .	TOTAL NUMBER OF SCHOLARS ON THE ROLLS AT	AVERAGE ATTENDANCE OF SCHOLARS.			
							SCHOOLS.	THE END OF THE YEAR.	Males.	Females.	Тотац.	
					<u></u>			· · · · · · · · · · · · · · · · · · ·	1906.			
Elementary : Church of Eng	gland	•••	•••				131	20,042	5,981	5,542	11,523	
Wesleyan	•••			•••	•••		18	2,860	1,039	520	1,559	
Moravian	•••	•••	•••			•••	16	2,276	686	582	1,268	
Total							165	25,178	7,706	6,644	14,350	
Higher : 2nd Grade							5	235	196	39	235	
1st Grade and	Colle	g08 (a)			•••	•••	3	298	201	97	298	
Total	•••	•••	••	•••	•••		8	588	(b) 397	(b) 136	(b) 533	

(a) Exclusive of Codrington Theological Training College.
 (b) These figures represent the number of scholars on the rolls at the close of the year. The number of scholars in average attendance cannot be given.

No. 3.—Number of State-Aided or Endowed Schools of Various Kinds, and Total Number of Scholars on the Rolls and in Average Attendance, in each of the Years 1906, 1907, and 1908—continued.

-	Ci.ass	сь Есн	100LS				Number of Schools.	TOTAL NUMBER OF SCHOLARS ON THE ROLLS AT	Ave	RAGE ATTEND OF SCHOLARS.	
							201100113.	THE END OF THE YEAR.	Males.	Females.	TOTAL.
									1907.		
Elementary: Church of En	gland						130	20,696	6,279	6,002	12,281
Wesleyan					•••	•••	18	2,972	1,094	582	1,676
Moravian		•••	•••	•••			16	2,271	678	651	1,329
Total			•••		•••		164	25,939	8,051	7,235	15,286
Higher: 2nd Grade					•••		6	255	218	37	255
1st Grade and	Colle	ges (a)		•••		•••	3	302	218	84	302
Total						•••	9	557	(b) 436	(b) 121	(b) 557
									1908.		
Riementary : Church of En	gland	•••					131	21,194	6,479	6,329	12,808
Weslegan	,	•••			4	•••	18	2,990	1,135	594	1,729
Moravian		·· .		•••		•••	16	2,393	681	714	1,395
Total	•••		•••		•••		165	26,577	8,295	7,637	15,932
Higher : 2nd Grade		•••	•••		•••	•••	6	284	253	31	284
1st Grade and	l Colie	ges (a)	•••	•••	•••	•••	3	306	217	89	306
Total	•••	•	•••	,	•••		9	590	(b) 470	(b) 120	(b) 590

(a) Explusive of Codrington Theological Training College.
(b) These figures represent the number of scholars on the rolls at the close of the year. The number of scholars in average attendance cannot be given.

No. 4.—Number of Persons Apprehended or Summoned, Convicted, and Acquitted in each of the Years 1906, 1907, and 1908.

Number of Perso	ns Ai	PREHENDED	or Summon				$$ $\left\{ \begin{array}{l} 1906 \\ 1907 \\ 1908 \end{array} \right.$	13,042 12,333 13,372
				NUMBER (or Persons C	ONVICTED.		NUMBER OF
	Years.		For Prædial Larceny.	For other Offences against Property.	For Offences against the Person.	For Other Offences.	Total,	PERSONS ACQUITTED OR DISCHARGED
	í	1906	577	1,181	2,959	4,626	9,343	3,644
In Inferior Courts	{	1907	585	1,152	2,892	4,207	8,836	3,437
	Ų	1908	904	1,301	2,943	4,611	9,759	3,539
	ſ	1906	_	88	18	1	47	22
In Superior Courts	{	1907	_	25	7	1	33	81
•		1908	_	45	8	_	53	(a) 21

(a) Including one person found to be insane.

No. 5.-TOTAL GROSS AMOUNT of the PUBLIC REVENUE and EXPENDITURE in each of the Years ended 31st March, 1907, 1908, and 1909.

				1907.	1908.	1909.
			-	Ye	ears ended 31st Ma	rch.
j	REVENUE EXPENDITURE(a)		1	£ 204,704 186,016	£ 209,818 188,296	£ 189,805 198,865

Note.—The above figures include Imperial grants in aid of agriculture and payments made therefrom.

(a) Inclusive of payments into the Sinking Fund, but exclusive of expenditure from loans.

No. 6.—Gross Amount of the various Branches of Public Revenue and Expenditure during the Year ended 31st March, 1909.

BRANCHES OF REVENUE.		GROSS AMOUNT.	Branches of Expenditure.	Gross Amount
Customs :		£		<u></u>
		100.746	The Governor	3,187
	•••	8,692	The Governor	0,101
	•••	1,690		5,287
the control of the co	•••	3,467	and Registration Office	12,852
	•••	30,453	n . om	7,865
T. T.	•••	2,717	Harbour Master's Department, including Light-	1,000
	•••	3,821		1,461
	•••	3,231	*** * * *	1,228
100	•••	1,951		1,192
	•••	7,864	l - G i	12,737
7 , - , - , - , - , - , - , - , - ,	•••	4,118		23,436
	•••	2,719	l m	7,204
•••	•••	12,595		10,781
** * * * * * * * * * * * * * * * * * * *	•••	4,260		17,274
	•••			17,744
Market Receipts	•••	741 8	Medical and Hospitals Pensions and Allowances	7.050
Miscellaneous	•••	8		
				3,722
			Public Works:	200
			Departmental Expenses	820
			Recurrent	3,899
			Extraordinary	1,450
			Waterworks Department	31,699
			Subsidies and Grants:	
•			Victoria Emigration Society	150
·			Telegraph Company	1,489
			Agricultural Society	250
			Upkeep of Highways	5,450
			Barbados Light Railway (b) West Indian Inter-Colonial Mail Contract	2,000
			West Indian Inter-Colonial Mail Contract	5,250
			Volunteer Force	1.276
			Market Expenses	683
			Printing and Stationery	1,096
			Chemistry and Agricultural Science	1,547
			Department of Agriculture	2,138
			Public Library	550
			Grant to Government (Turk's Island)	300
			Loan to Vestry, Christ Church	500
			Purchase of Land for Lazaretto Extension	941
			Refunds of Deposits under Quarantine Act	970
TOTAL		189,073	Purchase of Queen's House, Rotrent, &c	640
Imperial Grants in Aid of Agriculture	•••	732	Miscollaneous	2,797
Total		189,805	Тотац	198,865
	•		Expenditure from Loans	2,448

⁽a) Exclusive of Interest, and payments to the Sinking Fund on account of the Waterworks Loan of £375,000, included under "Waterworks Department."
(b) The Government pays a subsidy of 2,000l per annum for 10 years under Act No. 6 of 1906.

No. 7.—AMOUNT of PUBLIC DEBT OUTSTANDING on 31st March of each of the Years 1907, 1908, and 1909, with the Various Rates of Interest payable thereon, and Nominal Value of Sinking Funds at the end of each of those Years.

RATES OF INTEREST.	Purposes for which Raised.	Amount of Public Debt outstanding on 31st March.				
	WAISED.	1907.	1908.	1909,		
3} per cent From 37, to 4 per cent	Water Works Public Works, &c	£ 375,000 34,100	£ 375,000 29,900	£ 375,000 35,900		
Total Amount 31st Marc	of Debt outstanding on)	409,100	404,900	416,900		
Nominal value of Sinking Funds		60,010	62,350	70,940		

No. 8.—Number and Tonnage of British and Foreign Vessels Entered and Cleared in each of the Years 1906, 1907, and 1908.

					ENTI	ERED.		CLEARED.						
YEARS. BRITISH		rish.	Foreign.		TOTAL.		British.		Foreign.		TOTAL.			
			Vessels.	Tons.	Vessels.	Tons.	Vessels.	Tons.	Vessels.	Tons.	Vessels.	Tons.	Vessels.	Tons,
1906			1,004	824,883	101	56,645	1,105	881,528	996	825,854	101	55,949	1,097	881,803
1907		•••	1,016	788,509	119	81,548	1,135	870,057	1,013	785,301	116	81,005	1,129	866,306
1908	•••	•••	1,006	867,238	150	169,530	1,156	1,036.768	1,017	867,236	151	169,761	1,168	1,086,997

No. 9.—Number and Tonnage of Sailing and Steam Vessels of each Nation Entered and Cleared during the Year 1908.

				·	ENTI	ered.			CLEARED.					
NATION OF VESSI	•	•	SAIL	ING.	ST	EAM.	Total.		SAILING.		STEAM.		Тотаь.	
			Vessels.	Tons.	Vessels.	Tons.	Vessels.	Tons.	Vessels.	Tons.	Vessels.	Tons.	Vossols,	Tons.
British	•••		602	47,964	404	819,274	1,006	867,238	612	47,145	405	820,091	1,017	867,236
Russian			8	850	-	-	3	850	3	811	_		3	811
Swedish			1	317	-	-	1	317	1	317	_		1	317
Norwegian	•••		1	382	20	23,033	21	28,415	1	382 1	20	23,033	21	23,415
Danish	•••		_	-	26	41,736	26	41,786	_	-	26	41,736	26	41,736
German	•••		_	-	9	16,926	9	16,926	-		9	16,926	9	16,926
Dutch			40	3,005	33	68,128	73	77,188	40	2,996	33	68,128	78	71,124
Belgian			_	-	1	2,650	1	2,650	-		1	2,650	1	2,650
French	•••	•••	2	133	1	89	3	222	2	133	1	89	8	922
American (T.8.)		4	2,900	_	_	4	3'ōúa	5	3,179	-	-	5	3,179
Brazilian			_	-	8	9,278	8	9,273	_	-	8	9,278	8	9,278
Venezuelan			1	108			1	108	1	108	-	_	1	108
TOTAL	•••		654	55,659	502	581,109	1,156	1,036,768	665	55,071	503	981,926	1,168	1,086,997

.¢189 U 5

No. 10.—Number and Tonnage of British and Foreign Vessels Entered and Cleared from and to each Country, with Cargoes and in Ballast, during the Year 1908.

		With (DARGOES.			In Ba	LLAST.		WITH C	ARGOES A	and in Ba	LEAST.
COUNTRIES FROM AND TO WHICH ENTERED OR	Brit	rish.	For	EIGN.	Brit	rish.	Fori	eign.	BRIT	rish.	Fore	ign.
: CLEARED.	Vesșels.	Tons.	Vessels.	Tons.	Vessels.	Tons.	Vessels.	Tons.	Vessels.	Tons.	Vessels.	Tons.
						ENT	ERED.					
United Kingdom	99	228,670	9	9,151	_	- 1	-	_	99	228,670	9	9,151
British Possessions: West Africa Dominion of Canada Newfoundland British West Indies British Guiana	1 75 8 367 193	244 58,940 1,049 118,738 95,107	- 1 - 35 1	317 — 34,382 59	 16 23	 18,302 32,227	- 1 - 3 2	487 — 1,376 3,606	1 75 8 383 216	244 58,940 1,049 137,040 127,334	- 2 - 38 3	804 35,758 3,665
Foreign Countries: Holland Dutch Guiana France French Guiana Canary Islands United States Foreign West Indies Brazil Uruguay	-4 -20 1 73 35 53 1	281 1,258 407 152,034 8,038 133,393 1,951	1 9 1 12 - 41 11 14	1,597 18,617 108 1,256 — 64,060 3,090 25,425	 1 1 10 24 1	249 2,828 7,338 5,713 471	- 2 - 5 - 1 1			281 1,507 407 154,862 15,376 139,106 2,422	11 11 17 - 42 12 14 -	1,597 22,746 108 2,007 — 65,100 3,169 25,425
TOTALS OF BRITISH AND OF FOREIGN.	930	800,110	135	158,062	76	67,128	15	11,468	1,006	867,238	150	169,530
TOTAL $\left\{egin{array}{l} ext{Vessels} \\ ext{Tons} & \dots \end{array} ight.$,065 ,172			78	91 ,596			1,036	,156 ,768	
•						CLEA	RED.					
United Kingdom	. 35	92,804	10	15,955	_	_	-	_	35	92,804	10	15,955
British Possessions: India Dominion of Cannda Newfoundland British West Indies "Guiana "Houduras	1 69 27 403 218 1	2,110 63,567 5,058 204,823 133,299 1,872	- - 20 19	1,495 	 8 35 13 1	3,858 58,688 19,355 244	- - - 1 13	- - 108 19,469	· 1 77 27 438 231 2	2,110 67,425 5,058 263,511 152,654 2,116		1,495 — 21,256 47,899
Foreign Countries: Dutch Guiana French Guiana United States Foreign West Indies Cuba Hayti Colon Mexico Colombia, Repub- lic of Venezuela Brazil	5 89 39 1 - 3 - 2 - 5	326 2,798 197,684 15,967 2,110 3,112 6,035 11,534	- 16 33 9 5 3	1,151 58,126 812 — — — — 4,163 3,680	-11 20 - 2 2 2	4,432 12,356 18,599 — — — — — 2,732 3,873	87 11 -11 	8,966 3,461 297 699 227 — 1,574	7 25 100 59 1 — 3 — 2 2	4,758 2,798 210,040 34,566 2,110 	16 41 16 1 1 1 - 1	1,151 67,092 4,273 297 699 — 227 — 5,737 3,680
TOTALS OF BRITISH AND OF FOREIGN.	923	743,099	117	134,960	94	124,137	34	34,801	1,017	867,236	151	169,761
TOTAL { Vessels Tons			,040 ,059	,		158	128 ,938			1,036	,168 3,997	

Note.-Bridgetown is the only port of entry or clearance within the Colony.

					Imports.		Exports.				
	YEAR	В.		Merchandise.	Bullion and Specie.	TOTAL.	Merchandise.	Bullion and Specie.	TOTAL.		
				£	£.	£	£	£	£		
1906	•••	•••		1,192,263	65	1,192,328	876,432	56,534	932,966		
1907	•••	•••		1,271,030	500	1,271,530	904,180	31,076	935,256		
1908	•••	•••	•••	1,223,753	2,116	1,225,869	893,115	55,063	948,178		

No. 12.—Total Value of Imports and Exports (including Bullion and Specie) from and to Each Country, distinguishing the Exports of Domestic and other Produce, during the Year 1908.

						EXPORTS.	
COUNTRIES	•			Imports	Produce of Barbados.	Produce of other Countries.	TOTAL.
				· £	£	£	£
United Kingdom	• •••	•••		497,278	88,337	18,759	107,096
British Possessions:							
West Coast of Africa	•••	•••		14	-	-	-
British India	• •••	•••		3,649		- ₀₀₀	
Dominion of Canada	•••	•••		151,671	237,916	323	238,239
Newfoundland	• •••	•••		18,799	52,851	1	52,851
Bermuda		•••	•••	241	2,086	199 790	2,140 159,475
British West Indies	• •••	•••		51,552	25,736	133,739	26,892
"Guiana	• •••	•••		44,407	8,931	17,961	20,032
TOTAL BRITISH PO	SSESSIONS	•••		270,333	327,520	152,077	479,597
TOTAL BRITISH EM	(PIRE			767,611	415,857	170,836	586,693
Foreign Countries: Norway				14 1,500 1,445 17,926 524	237 2,777 9 100 1,109 — — 2,513 183,968 392 — 362 680 —		237 2,777 577 1,164 46,616 ——————————————————————————————————
TOTAL FOREIGN C	OUNTRIES	•••	•••	458,256	192,147	101,647	293,794
Bunker Coal		•••		_	-	67,691	67,691
Total		•••	•••	1,225,869	608,004	340,174	948,178

No. 13.—QUANTITIES and VALUE of PRINCIPAL ARTICLES (including BULLION and SPECIE) IMPORTED from VARIOUS COUNTRIES during the Year 1908.

Artioles, and Countries whence Imported.	Quantities.	Value.	ARTIGLES, AND COUNTRIES WHENGE IMPORTED.	Quantities,	Value.
Arrowroot, Tous-les- mois, and other Starches: United Kingdom	<i>Lbs.</i> 1,566	£ 12	Charcoal: British West Indies British Guiana Foreign Countries	Bags. 998 70,944 219	£ 150 10,641 33
British West Indies Foreign Countries	969,554 3,453	4,771 26	Total	72,161	10,824
Total	974,573	4,809	Coal, Coke, and Patent Fuel:	Tons.	
Beer (see "Malt Liquor").			United Kingdom British Possessions United States Other Foreign Countries	18,276 144 43,616 4	19,647 155 46,887 4
Books, Printed (including Maps and Charts):			Total	62,040	66,693
United Kingdom British Possessions Foreign Countries	=	6,379 310 668 (a) 6,357	Cocoa, Unground: United Kingdom British West Indies	Lbs. 867 149,467	13 2,180 32
10tal		(2) 0,037	Other British Possessions Foreign Countries	2,219 4,102 ·	60
Boots and Shoes of		•	Total	156,655	2,285
Leather: United Kingdom British Possessions United States Other Foreign Countries	<u>-</u> - -	10,552 956 3,980 636	Coffee : United Kingdom British West Indies Other British Possessions	Lbs. 11,522 242,648 270	288 6,066 7
Total	_	16,124	United States Other Foreign Countries	69,969 7,847	1.749 196
Bread and Biscuits: United Kingdom British West Indies United States Total	Lbs. 896 640 771,994 773,470	. 6 4 2,824 	Corn and other Meal (except Oilmeal): United Kingdom Lbs. British Posses Barrels sions Lbs. United States Barrels Lbs.	9,433 305 3,125 34,005 586	59 229 19 25,504
Butter and its Substitutes: United Kingdom Dominion of Canada	Lbs. 286,204 23,356	17,338 1,460	Total { Barrels Lbs.	34,310 18,144	25,815
Other British Possessions United States Other Foreign Countries	4,263 220,946 11,351	7,076 584	United Kingdom British West Indies Foreign Countries	_ _ _	15 24 81
Total	546,120	26,579	Total		120
Carriages and Carts: United Kingdom British Possessions United States Other Foreign Countries		3,098 605 3,695 4	Cotton, Linen, and Silk Manufactures: (b) United Kingdom India British West Indies Other British Possessions United States Other Foreign Countries	=	163,679 2,790 1,250 742 5,031 1,251
Total		7,402	Total		175,698
Cement: United Kingdom British West Indies Foreign Countries	Barrels, 7,023 370 1,110	2,985 157 472	Drugs and Chemicals: United Kingdom British Possessions United States Other Foreign Countries		6,432 411 5,752 80
	1	1]]]	

⁽a) Sio in original.(b) No further sub-division of Cotton, Linen and Silk manufactures can be given.

621

ARTICLES, AND COUNTRIES WHENCE IMPORTED.	Quantities.	Value.	Artioles, and Countries whence Imported,	Quantities.	Value,
Earthenware, China, Glass, and Glassware (including Bottles of all kinds): United Kingdom British Possessions United States Other Foreign Countries	 	£ 7,538 903 1,117 322	Grain—cont. Rice: United Kingdom British West Indies Other British Possessions Holland United States Other Foreign Countries	Lbs. 5,807,980 427,062 2,831,881 35,975 482,066 737,151 20,640	£ 36,300 2,669 17,699 225 3,013 4,607 129
Total	-	9,880	Total	10,342,755	64,642
Fish: Dried, Salted, or Smoked: United Kingdom Dominion of Canada Newfoundland British West Indies United States Brazil	Quintals. 145 16,928 17,724 197 24,377 29	145 16,928 17,724 197 24,877 29	Other: United Kingdom Dominion of Canada Other British Possessions United States Other Foreign Countries	Lbs. 522,940 1,337,956 94,528 3,938,484 3,350	1,482 5,574 354 10,954
Total	59,400	59,400	Total	5,897,258	18,371
Pickled: United Kingdom Dominion of Canada Newfoundland Other British Possessions United States Total	Barrels. 26 8,312 1,144 152 935	22 2,884 994 129 863 4,892	Hardware: United Kingdom British Possessions United States Other Foreign Countries		23,198 612 7,057 126
2502 111			Total	_	30,993
Cured, Tinned, or Canned: United Kingdom British Possessions United States Other Foreign Countries Total	=	457 52 1,906 120 2,535	Hats and Bonnets : United Kingdom British Possessions Foreign Countries		7,677 223 445
Flour (Wheat and Rye): Dominion of Canada Other British Possessions United States	Barrels, 23,414 1,044 65,395	23,414 1,044 65,395	Total		8,345
Other Foreign Countries Total	89,898	89,898	Hides and Skins, Raw: British Possessions Foreign Countries	_	580 874
Fruit and Vegetables:	-		Total		1,454
Dried or Preserved: United Kingdom British Possessions United States Other Foreign Countries Total	<u>-</u>	8,189 425 825 75 4,464	Iron Manufactures: Hoops, Bars, and Rods: United Kingdom British Possessions United States	<i>Lbs.</i> 789,633 28,189 830	2,566 92 3
Fresh:			Total	818,652	2,661
United Kingdom Dominion of Canada British West Indies Bermuda British Guianz Madeira Other Foreign Countries Total		4,680 2,422 3,679 160 1,367 2,313 1,554	Nails, Spikes, Rivets, and Clinches: United Kingdom British Possessions French West Indies United States Total	Lbs. 92,743 128,481 2,734 245,703	928 1,285 27 2,457 4,697
Grain : Oats: United Kingdom Dominion of Canada Other British Possessions Holland United States	£bs. 1,331,028 681,456 10,576 3,289,281 1,109,069 63,000	4,991 2,556 40 12,935 4,159 286	(See also "Hardware" and "Machinery.") Lard and its Compounds: United Kingdom British Possessions United States	Lbs. 5,000 200 616,141	84 3 10,269

House of Commons Parliamentary Papers Online. Copyright (c) 2006 ProQuest Information and Learning Company. All rights reserved.

No. 13.—QUANTITIES and VALUE of PRINCIPAL ARTICLES (including BULLION and SPECIE) IMPORTED from VARIOUS COUNTRIES during the Year 1908—continued.

res and Fertilizers nt. ed Kingdom ish Possessions ign West Indies ed States r Foreign Countries Total (Beef, Pork, Bacon, Hams), Salted or kled: ed Kingdom inion of Canada r Foreign Countries Total Preserved: ed Kingdom sh Possessions ed States ged Kingdom sh Possessions ed States ged Kingdom sh Possessions ed Kingdom sh Possessions ed States ign Countries		£ 18,237 687 3,759 5,649 7,000 353 35,585 1,599 1,011 602 55,267 -65 58,544
ded Kingdom ish Possessions ign West Indies ed States ir Foreign Countries Total Beef, Pork, Bacon, Hams), Salted or kled: ed Kingdom inion of Canada x British Possessions r Foreign Countries Total Preserved: ed Kingdom sh Possessions ed Kingdom sh Possessions sh Possessions ed States		18,287 687 3,759 5,549 7,000 353 35,585 1,599 1,011 602 55,267 65 58,544
ed Kingdom ish Possessions ign West Indies ed States ir Foreign Countries Total (Beef, Pork, Bacon, Hams), Salted or skled: ed Kingdom inion of Canada is British Possessions ed States Total Preserved: ed Kingdom ish Possessions sh Possessions ed States		18,287 687 3,759 5,549 7,000 353 35,585 1,599 1,011 602 55,267 65 58,544
ish Possessions ign West Indies or Foreign Countries Total		3,759 5,649 7,000 353 35,585 1,599 1,011 602 55,267 65 58,544
r Foreign Countries Total Beef, Pork, Bacon, Hams), Salted or skled: ed Kingdom inion of Canada is British Possessions or Foreign Countries Total Preserved: ed Kingdom sh Possessions sh Possessions ed States		5,549 7,000 353 35,585 1,599 1,011 602 55,267 65 58,544
Total (Beef, Pork, Bacon, Hams), Salted or kled: ed Kingdom inion of Canada ir British Possessions ed States Total Preserved: ed Kingdom sh Possessions sh Possessions ed States		35,585 1,599 1,011 602 55,267 65 58,544
Total Beef, Pork, Bacon, Hams), Salted or keled: ed Kingdom inion of Canada is British Possessions ed States Total Preserved: ed Kingdom sh Possessions ed States		35,585 1,599 1,011 602 55,267 - 65 58,544
Beef, Pork, Bacon, Hams), Salted or kled: ed Kingdom inion of Canada British Possessions ed States Total Preserved: ed Kingdom sh Possessions ed States		1,599 1,011 602 55,267 65 58,544
Hams), Salted or kled: kled: kled: d Kingdom inion of Canada y British Possessions Total Preserved: ed Kingdom sh Possessions ed States ed States ed States ed States		1,011 602 55,267 65 58,544 85 17 1,729
Hams), Salted or kled: kled: kled: d Kingdom inion of Canada y British Possessions Total Preserved: ed Kingdom sh Possessions ed States ed States ed States ed States		1,011 602 55,267 65 58,544 85 17 1,729
ed Kingdom inion of Canada British Possessions ed States Total Total Preserved : ed Kingdom sh Possessions sh Possessions ed States		1,011 602 55,267 65 58,544
r Foreign Countries Total Preserved: ed Kingdom sh Possessions ed States		55,267 65 58,544 58,544 17
r Foreign Countries Total Preserved: ed Kingdom sh Possessions ed States		55,267 65 58,544 85 17 1,729
Total Preserved: ed Kingdom sh Possessions ed States		58,544 85 17 1,729
Preserved: ed Kingdom		85 17 1,729
sh Possessions ed States		17 1,729
sh Possessions ed States		17 1,729
sh Possessions ed States		17 1,729
sh Possessions ed States	,·	1,729
•••		
Total		1,916
Total	<u> </u>	
· · · · · · · · · · · · · · · · · · ·		
Condensed : ed Kingdom		3,884
sh West Indies		` 1
ign Countries		212
Total	1 1	4,097
Seed:]	1100
sh Possessions h West Indies	1 : . = 1	830 2
ed States	· . —	6,391
Total	- iii. '	7,273
eum : ' -	Gallons.	· Sere i na
ed Kingdom sh Possessions	1,250) '' 31 5
ed States	398,643	9,966
Total	400,069	10,002
:	[· "·]	
ed Kingdom	=	4,007
ed States	1. = 1	616 1,071
r Foreign Countries	<u> </u>	2
Total		5,696
		, 23
	89,074	122
ed Kingdom sh Possessions	-	11,852
ed Kingdom sh Possessions ed States	3,838,896	11,997
ed Kingdom sh Possessions		<u>::::::::::::::::::::::::::::::::::</u>
ed Kingdom sh Possessions ed States		1 000
id Kingdom sh Possessions d States Total s and Varnishes :		4,201
id Kingdom	<u>al</u>	1 120
id Kingdom sh Possessions d States Total s and Varnishes :	<u>al</u>	120 467
and Varnishes: d Kingdom Total s and Varnishes: d Kingdom h Possessions		120
d Kingdom sh Possessions Total s and Varnishes : d Kingdom sh Possessions gn Countries		120 467
	ish Possessions	zéd Kingdom 7,320 Sich Possessions 99,071 Total 3,792,502 Total 3,838,896 s and Varnishes :

No. 13.—QUANTITIES and VALUE of PRINCIPAL ARTICLES (including BULLION and SPECIE) IMPORTED from VARIOUS COUNTRIES during the Year 1908—continued.

ARTICLES, AND COUNTRIES WHENCE IMPORTED.	Quantities.	Value.	ARTICLES, AND COUNTRIES WHENCE IMPORTED.	Quantities.	Value.
Paper and Stationery: United Kingdom British Possessions United States Other Foreign Countries		£ 5,731 390 3,263 88	Tea: United Kingdom British Possessions Foreign Countries	Lbs. 51,921 3,305 5,130	£ 3,245 206 321
Total		9,472	Total	60,356	3,772
Plated and Gilt Ware and Jewellery: United Kingdom British Possessions Foreign Countries	=	5,267 380 350 5,997	Tobacco: Leaf and Manufactured, including Snuff: United Kingdom British Possessions United States Other Foreign Countries	Lbs. 32,183 4,521 96,604 4,164	1,341 78 1,890 76
Dalland and Duan			Total	137,472	3,385
Pollard and Bran: British Possessions United States Other Foreign Countries Total	Lbs. 105,749 2,854,072 8,000 2,967,821	238 6,422 18 6,678	Gigars, Chervots, and Cigarettes: United Kingdom British West Indies Other British Possessions Foreign Countries	Lbs. 6,112 2,494 3 1,064	3,973 1,621 2 692
Salt: United Kingdom British West Indies Foreign Countries	Tons. 1,243 170 144	2,487 340 287	Total	9,678	6,288
Total	1,557	8,114	Wine: United Kingdom British Possessions	Gallons. 39,674 351	8,167 90
Silk Manufactures (see under "Cotton, &c.").			Foreign Countries	931	306
Soap: United Kingdom British Possessions Holland United States Total	Lbs. 1,835,776 141 10,000 191,629 2,037,546	15,298 1 84 1,597	Wood and Timber: Wood for Fuel: British West Indies British Guiana Foreign Countries	Cords. 3,338 8,094 263	3,338 8,094 263
Spirits : Brandy, Whiskey, Liqueurs,			Total	11,695	11,695
and Cordials: United Kingdom British Possessions United States Other Foreign Countries	Gallons, 24,996 961 4,958 28	9,378 360 1,859 11	Homlock, Birch, Beech, White Pine, and Spruce Lumber: United Kingdom Dominion of Canada Other British Possessions United States Brazil	Fleet. 21,294 5,367,139 3,615 680,004 10,950	138 34,887 24 4,420 71
Gin: United Kingdom British West Indies	Gallons, 7,934 4	793	Total	6,083,002	89,540
Holland Other Foreign Countries	5,805 10	581	Pitch Pine: Dominion of Canada	Feet. 1,132,873	9,063
Total	18,753	1,375	British West Indies United States Other Foreign Countries	3,793 815,995 3,815	6,528 27
Sugar: Rofined: United Kingdom British Guiana United States Other Foreign Countries	Lbs. 448 3,015 202,861 2,050	8 50 3,381 94	Total Hoops (Coiled or Straight): United Kingdom Dominion of Canada United States	1,955,976 Pieces. 280,766 13,000 2,500	15,648 842 .39 8
			Total	296,266	889

No. 13.—QUANTITIES and VALUE of PRINCIPAL ARTICLES (including BULLION and SPECIE) IMPORTED from VARIOUS COUNTRIES during the Year 1908—continued.

ARTIOLES, AND COUNTRIES WHENCE IMPORTED.	Quantities.	Value.	ARTICLES, AND COUNTRIES WHENCE IMPORTED.	Quantities.	Value.
Wood and Timber—cent. Shingles: Dominion of Canada Other British Possessions United States	Pieces. 17,291,000 541,250 1,101,950	£ 12,968 406 827	Woollen Manufactures United Kingdom British Possessions Foreign Countries		£ 7,660 108 66
Total	18,934,200	14,201	Total Bullion and Specie :		7,834
Stares and Shooks: United Kingdom	Pieces. 3,752	47	United Kingdom British West Indies French Guiana		32 1,459 625
Pominion of Canada British Guiana Other British Possessions	59,272 42,098 11,722	741 526 146	Total		2,116
United States Total	2,149,747 2,266,586	26,872	TOTAL VALUE OF ALL ARTICLES IMPORTED (INCLUDING BULLION AND SPECIE)	£1,22	:5,869

No. 14.—QUANTITIES and VALUE of PRINCIPAL ARTICLES of DOMESTIC PRODUCE EXPORTED to VARIOUS COUNTRIES during the Year 1908.

ARTICLES, AND COUNTRIES TO WHICH EXPORTED.	Quantities.	Value.	ARTICLES, AND COUNTRIES TO WHICH EXPORTED:	Quantities.	Value.
Bread: British West Indies British Guiana Foreign Countries Total	Lbs. 668,306 140 44,571 713,017	£ 5,569 1 372 5,942	Manjak (Pitch): United Kingdom United States Other Foreign Countries Total	Tons. 38 336 56	£ 378 3,359 568 4,305
Cotton, Raw: United Kingdom United States Total	Lbs. 905,183 80,073	56,574 5,005 61,579	Molasses: United Kingdom Dominion of Canada Newfoundland Other British Possessions Dutch West Indies United States	Puncheons. 660 33,450 12,734 460 8 7,116	2,640 138,800 50,936 1,840 32 28,464
Fruit and Vegetables, Fresh: Bananas:		1,172	United States Total	54,428	217,712
United Kingdom Other: United Kingdom British West Indies British Guiana	·	169 6,140 5,150	Oleomargarine and Compounds thereof: British West Indies British Guiana Total	236,912	3,759 1,177 4,936
Other British Possessions Foreign Countries Total		2,453 14,059	Sugar : Dry : Dominion of Canada	Hhds. 890	8,900
Hides and Skins, Raw: United Kingdom British West Indies United States Total	= = =	114 384 1,301 1,799	Muscovado: United Kingdom Dominion ef Canada Newfouncland British West Indies Bermuda British Guiana Holland United States	IIhds. 3,141 11,884 238 718 214 1 318	25,128 95,072 1,904 5,744 1,712 8 2,544 145,272
Lime: Building: British West Indies British Guiana Foreign Countries	=	586 1,467 78	Foreign West Incies Other Foreign Countries Total	229 40 31,912	1,832 320 279,586
Total		2,081	TOTAL VALUE OF ALL ARTIOLES OF DOMESTIC PRODUCE EXPORTED	. £600	8,004

No. 15.—Rates and Amount of Customs Duties levied on the Principal Dutiable Articles Imported during the Year 1908.

	PRINC	IPAL I	AITU(BLE .	Artici	LES.			RATES OF DUTY LEVIED DURING THE YEAR 1908. (e)	AMOUNT RECEIVED.
Boots and Shoes of 1	eather							ad ralorem	10%	£ 1,278
Bread and Biscuit								per 100 Lbs.	18.	(f) 386
Butter (including M	arcarin	a tra l			•••	•••	••••	•	Butter, 8s. 4d.; Mar-	1,513
-	wigerin	e, ac.,	•••	•••	•••	•••	•••	"	Compounds, 4s. 2d.	·
Coal, Coke, &c	•••	•••	•••	•••	•••	•••	•••	per Ton	12x. 6d.	7,755
Coffee	•••	•••	•••	•••	••	•••	•••	per 100 Lbs.	6s, 3d.	1,035
Corn and Grain :									0.7	710
Maize, Barley, an Oats	a whea		•••	•••	•••	•••	•••	"	6d. 71d.	743 1,945
Rice Other	•	•••		•••	•••	•••	•••	"	1s. 9d	5,158 950
				•••	•••	•••		"	1	
Cotton, Linen, and S Drugs and Chemical	nik mar s	iuraetu 	res	•••	•••	•••	•••	ad ratorem	10°/ ₀ 10°/ ₀	12,383 991
Fish, Dried, Salted,	and Sm	oked	•••	•••	•••	•••	•••	per 112 Lbs.	1s. 6d. (Trout or Salmon,)	2,377
" Pickled …	•••	•••	•••	•••	•••	•••	•••	per Barrel	4s. 2d.; Other, 1s. 3d.	199
Flour, Wheat and R	ye	•••	•••	•••	•••	ner.	Barre	d of 196 Lbs.	4s. 2d.	(f) 10,550
Hardware Hats and Bonnets	•••	•••	•••	•••	•••	•••	•••	ad valorem	10°/。 10°/。	1,968 638
Iron:	•••	•••	•••	•••	•••	•••	•••	"		300
Hoops, Bars, and	Rods	•••				•••		per 100 Lbs.	4d.	139
Nails, Rivets, &c	•••	•••	•••	•••	•••	•••	•••	**	ls.	228
Lard and its compo	ınds	•••	•••	•••	•••	•••		"	4s. 2d.	1,076
Leather and Manufa	ctures t	hereof	(exce	pt Bo	ots and	l Shoes)	ad ralorem		711
Malt Liquor, Cider,	and Per	ry		•••	•••	}		per Doz. Qts. of 64 Galls.	1s. 3d. 18s. 9d.	415 810
Manures and Fertili	zers (d)	•••			٠,,	(1/6/	Cush	per Tin	f Of Horses, Cattle, &c., }	1,336
Meal (except Oilmea	` '	•••					Daum	el of 196 Lbs.	6d.; Other, 4s. 2d. 5	·
Meat, Salted, Cured,	-		•••		•••	per 		per 100 Lbs.	4s, 2d,	2,131 4,638
					•••			•		,
Oil, Petroleum	••	•••	•••	•••	•••	•••	•••	per Gall,	4d. (g)	5,773
Oilmeal and Oilcake	•	•••	***	•••	•••	•••	•••	per 100 Lbs.	71d.	1,187
Pollard and Bran	•••	•••	•••	•••	•••	•••	•••	21	71d.	978
Soap	•••	•••	•••	•••	•••	•••	•••	**	1s. 6d.	1,081
Spirits: 'Rum and Gin	•••	•••					A1AW #1	roof Gall.(a)	ŭs.	2,441
Other (including			Cordi	als)	•••	•••		per Gall.(a)	(Spirits used by Drug-)	3,755
	,			,	•••	•••		. ,,	gists, 3s.; Other, 10s.)	i i
Sugar, refined	•••	•••	•••	•••	•••	•••	•••	per 100 Lbs.	2x.	222
Ten	•••	••• •	•••	•••	•••	•••	•••	per Lb.	3d.	876
Tobacco : Leaf	•••	··; ^.	•••	•••		•••		**	1s. (b)	3,242
" Cigars, Ol " Snuff…	ieroots,	and Ci	garett	es		•••	•••	11 11	5s. 1s.	1,845 178
" Manufact	ured	•••	•••	•••		•••	•••	"	1s. 6d. (v)	1,586
Wine, Sparkling	•••	•••	•••	•••				per Gall, (a)	58.	122
" Other …	•••	•••	•••	•••	•••	•••	•••	, (a)	2x.	2,094
Wood and Timber:	. Chu.!. 1	. 4						. 1 000 79		J
Hoops, Coiled or Hemlock, Birel			ite P	ine,	Pitch	Pine,	ind (r 1,200 Pieces per 1,000 Feet	1) 55	74
Spruce, &c. Shingles	• • • • • • • • • • • • • • • • • • • •	•••	•••	•••	•••	•••	j.	1 inch thick per 1,000	15	2,010 1,420
Staves and Shoo		•••	•••	•••	•••	•••	pe	r 1,200 <i>Pieces</i>		1,420
Woollen Manufactu	res	•••	•••		•••	•••	•••	ad valorem	10%	710
Additional Duty (a)	٠								<u> </u>	2,740
	,	•••	•••	•••	••••	•••	***		i	-,

Note.—There are no export duties levied in Barbados.

⁽a) The "old wine gallon," which is about \$\frac{4}{2}\$ths of the imperial gallon.

(b) But if in outer packages of less than 50 lbs. net weight each, 1s. 6d. per lb.

(c) But if in outer packages of less than 80 lbs. net weight each, 2s. per lb.

(d) Bones, Horns and Dried Blood, Free.

(d) An additional charge of 10% of the amount of duty leviable at the rates given was imposed on all dutiable articles imported up to the 31st March, 1908; after which date it was removed.

(f) Exclusive of £1,821, the amount of duty collected on imported flour which was made into "Hard Bread" and Entered for Consumption at the rate of 1s, per 100 lbs.

(g) Petroleum used exclusively as fuel in oil or motor engines, 10% ad val.

No. 16.—Amount Deposited in and Withdrawn from the Government Savings Bank in each of the Years ended 31st March, 1907, 1908, and 1909, with the Number of Depositors and the Total Amount standing to their Credit on 31st March of each of those Years.

						Number		Amount	
Yı	ears e	NDED	31sT 1	March	•	of Depositors on 31st March.	Deposited.	Withdrawn.	Standing to Credit of Depositors, including Interest credited.
							£	£	ę.
1907	•••	•••	•••	•••		16,193	153,452	141,927	262,502
1908	•••				•••	17,793	195,745	172,400	292,901
1909	•••	•••		•••	•••	18,696	216,278	210,733	306,234
									1

No. 17.--Number of Post Offices and Postal Revenue and Expenditure in each of the Years 1906, 1907, and 1908.

:		Y	ears.			Number of Post Offices.	Revenue,	Expenditure. (a)		
•	1906	•••	•••		•••	11	£ 8,590 .	£ 7,853		
	1907			•••	•••	11	8,248	6,877		
	1908	•••			•••	11	8,106	7,514		
	ļ							1		

(a) Including cost of conveyance of mails beyond the Colony and the share of mail subsidy.

No. 18.—Number of Letters, &c., Dealt with in each of the Years 1906, 1907, and 1908.

DELIVERY.	Years.	LETTERS.	Post Cards.	Newspapers.	Book Packets, Samples, and Circulars,	Parcels.	Registered Articles.
ſ	1906	No. 365,955	No. 34,035	No. 106,408	No. 177,218	No. 150	No. 205
Internal	1907	869,915	36,587	109,810	183,934	144	492
l l	1908	372,645	36,474	112,664	232,282	105	613
External (from	1906	1,105,028	107,874		383,042	12,516	48,102
and to places	1907	1,283,046	119,718	-	412,147	14,451	45,490
abroad)	1908	1,853,808	111,439	_	39D,018	15,582	44,355
ſ	1906	1,470,988	141,909	106,408	560,260	12,666	43,307
TOTAL	1907	1,652,961	156,305	109,810	596,081	14,595	45,892
	1908	1,726,458	147,918	112,664	631,800	15,697	44,068

No. 19.—NUMBER of MONEY ORDER OFFICES and AMOUNT of MONEY ORDERS ISSUED and PAID, distinguishing Countries, in each of the Years 1906, 1907, and 1908.

		1	, 	****		Ax	M 30 TRUC	ONEY ORD	ers.				
		NUMBER		Issued	IN THE COL	ONY.			PAID	IN THE COL	ONY.		
YEAR	RS.	MONEY ORDER			Payable in					Issued in	7 cm 2 min.		
		OFFICES.	The United Kingdom.	The Colony of Barbados.	Other British Possessions. Unit Stat		All Countries.	The United Kingdom.	The Colony of Barbados.	Other British Possessions.	United States.	All Countries.	
			£	£	£	£	£	£	£	£	£	£	
1906	•••	5	9,492	73	5,005	5,117	19,687	2,433	171	16,113	24,377	43,094	
1907		5	9,473	52	5,554	5,340	20,429	2,375	99	16,968	65,483	84,925	
1908	•••	5	9,188	46	5,027	4,749	19,010	1,527	162	15,935	79,531	97,155	

⁽a) Including through Orders.

No. 20.—LENGTH of GOVERNMENT and PRIVATE TELEPHONE LINES in each of the Years 1906, 1907, and 1908.

			`	Телерно:	NE LINES.
	YEARS.			Government.	Private. (a)
		,		Miles of Lice.	Miles of Line.
1906	•••	•••	•••	47	24
1907	•••	•••	•••	,47	24
1908	•••	•••	•••	47	21
l					

Note.—There is no inland telegraph service, but cable communication with the outside world is afforded by the West India and Panama Telegraph Company, which receives from the Government of Barbados an annual subsidy of £1,500.

(a) Exclusive of the length of line owned by a private company. The length of line belonging to this company is not stated, but the length of wire was, according to the Barbados Blue Book for 1903-9, about 900 miles.

No. 21.—TOTAL RECEIPTS and EXPENDITURE of the BRIDGETOWN and St. Andrew Railway Company in each of the Years 1906, 1907, and 1908, with LENGTH of LINE open for TRAFFIC at the end of each of those Years.

	Yeai	is Ex	DED 30T	н Ар	RII.		LENGTH OF LINE OPEN FOR TRAFFIC AT THE END OF YEAR.	From Passengers.	Prom Goods, &c.	Тотаг., (a)	Expenditure.
1906			· ·			;	Miles. 28	£ 1,762	£ 4,663	£ , 6,425	£ 5,972
1907	•••			•••		ļ	28	2,464	5,185	7,649	9,235
1908	***	•••		• ••	•••	•••	. 28	2,828	3,067	. 5,895	8,808

⁽a) Exclusive of a subsidy of £2,000 per annum, payable by the Government under Act No. 6 of 1906, for a period of 10 years.

No. 22.—AGRICULTURE:—It is stated in the Blue Book for Barbados for 1908-9 that there were about 74,000 acres of cultivated land for sugar-canes in the Colony, of which about 35,000 acres are planted annually in sugar-canes, the remainder being under

rotation and catch crops and in preparation for next year's crop.

The quantity of Sugar produced is stated by the Colonial Government to have amounted to 727,060 cwts. during that year. Particulars of other crops are not available, but for quantities and values of Colonial produce exported, see Table No. 14, page 624.

No. 23.—NUMBER of VARIOUS KINDS of LIVE STOCK in each of the Years 1906, 1907, and 1908.

	Ye	ARS.		Horses,	Mules.	Asses,		
1	1906			2,441	4,029	3,679		
] :	1907	•••	•••	2,475	8,945	3,726		
] 1	1908	•••		2,468	3,793	3,887		

Note.—The number of Cattle and other kinds of live stock cannot be stated.

No. 24.—Average Prices of various Articles of Use or Consumption in each of the Years 1906, 1907, and 1908.

		A	ICLES.					AVERAGE PRICES
	1906-7-8,							
Wheaten Flour					nar i	Ravrel	of 196 Lbs.	£ s. d. 1 4 0
Wheaten Bread			•••	•••	•		per Lb.	0 0 3
Horned Cattle		***	•••	•••	•••	•••	Each	87. to 127.
77	••• •••		•••	•••	•••	•••		30l. to 40l.
Charm	••• •••	•••	•••	•••	•••	•••	,,	1 13 4
Classification and the contraction of the contracti	••• •••	•••	•••	•••	•••	•••	er 100 Lbs.	1 13 4
Mill.	••• •••	•••	•••	•••	•••	p	Cr 100 LOS.	
		•••	•••	•••	•••	••• 1	per Gallon	0 1 0
Butter, Fresh (I		•••	•••	•••	•••	•••	per Lb.	0 1 8
" "" (2)	lative)	•••	•••	•••	•••	•••	,, j.	. 0 1 3
, Salt	••• •••	•••	•••	•••	•••	•••	,,	0 1 2 0 1 3
Cheese	•••	•••	•••	•••	•••	•••	,, }	0 1 3
Beef	•••	•••	•••	•••	•••	•••	,,	0 0 9
Mutton	•••	•••	•••	•••	•••	•••	,,	0 0 10
Pork	•••	***	•••	•••	•••	•••	12	0 0 5
Rice	•••	•••	•••	•••	•••	•••	,,	0 0 2
Coffee	•••	•••	•••	•••	***	•••	., 1	0 1 0
Tea	•••	•••	•••	•••	•••	•••	,,	0 2 0
Sugar, Refined	•••	•••	•••	•••	•••	•••	,,	0 0 3
Salt		•••	•••	•••	•••	•••	,,	0 0 0
Wine	***	***	•••	•••	•••		per Dozen	1 13 4
Brandy		•••	•••	•••	•••	7	per Gallon	0 16 8
Beer		***	•••	•••	•••		Dozen Qts.	0 10 0
Tobacco		•••	•••	•••	•••	•••	per Lb.	0 3 4

No. 25.—AVERAGE RATES of WAGES for VARIOUS DESCRIPTIONS of LABOUR in each of the Years 1906, 1907, and 1908.

		r	escri	PTIONS	or L	ABOUR	.			AVERAGE RATES OF WAGES.
			1906-7-8,							
Domestic		•••	•••		•••		,	Į [,]	er Month	8s, 4d, to 2l.
Prædial		•••	•••		•••	•••	•••	pe	or Day (a)	8d,
Trades: Masons	3	>••		•••	•••	•••	,	•••	,,	2s. to 2s. 6d.
Carpen	ters	and ot	ıor tra	des	•••	•••	•••	•••	,,	2s. to 2s. 6d.
Labourers ((able	bodied)	•••	•••	•••	•••	•••	,, }	8d, to 1s,

(a) It is stated that there is no yearly hiring of agricultural labourers.

WEST INDIES: -GRENADA.

No. 1.—Area, and Population of each Sex according to the Census taken in each of the Years 1891 and 1901, and as estimated on 31st December, 1908.

Value		Area,		POPULATION.	
YEARS.		AREA.	Males.	Females.	TOTAL.
	Ì	Square Miles.			
1891 (Census)		J (25,535	27,674	53,209
1901 (,,)		133	29,986	33,452	63,438
1908 (Estimated)		J (_	_	72,988

Note.—The Area and Population of the Island of Carriacou and other Dependencies of Grenada are included in the above figures.

No. 2.—Number of Births, Deaths, and Marriages in each of the Years 1906, 1907, and 1908.

YEARS.	•	Вівтнѕ.	DEATHS.	Marriages.
1906		2,683	1,708	285
1907		2,565	1,386	358
1908		2,837	1,533	346

No. 3.—Number of Government and State-Aided. Schools and of Scholars on the Rolls and in Average Attendance, and Amount of School Fees and Government Contributions, in each of the Years 1906, 1907, and 1908.

			Number	SCHOLA	RS ON THE	Rolls.		Ам	OUNT OF
DESCRIPTION OF S	Зсно	OLS.	OF SCHOOLS.	Males.	Females.	TOTAL.	Average Attendance,	School Fees.	Government Contributions
						19	906,		
Government		•••	9	1,147	1,031	2,178	1,006	£ 74	£ 1,219
State-aided:			9	956	858	1,814	984	107	1,082
Anglican	•••	***	20	2,182	2,466	4,648	2,141	73	2,336
Roman Catholic	•••	•••	20	2,182 581	474	1,055	570	45	622
Wesleyan	•••	•••	1 2	222	180	402	166	10	166
Presbyterian	•••	•••			100	402	100	10	100
TOTAL	•••	•••	44	5,088	5,009	10,097	4,867	309	5,466 (a) (b)
•						. J	07.		
Government State-aided :			9	1,148	1,014	2,162	1,018	£ 103	£ 1,219
Anglican	•••	•••	9	1,068	913	1,981	1,002	118	1.017
Roman Catholio		•••	21	2,261	2,502	4,763	2,043	91	2,174
Wesleyan			4	580	508	1,088	581	58	612
Presbyterian	•••	•••	2	240	172	412	206	17	183
Тотаь	•••	•••	45	5,297	5,109	10,406	4,850	382	5,218 (a) (b)
				,	-	19	008.	J	1 (0) (0)
Government			9	1,052	896	1,948	958	£ 33	£ 1,227
State-aided:	•••	•••	9	936	756	1,692	911	51	1,048
Anglican Roman Catholic	•••	•••	21	1,885	2,037	3,922	1,828	36	1,951
		•••	4	589	430	969	598	31	571
Wesleyan Presbyterian	•••	• •••	2	291	226	517	228	\ '\'4	197
r teany totten	•••.	•••	I					<u> </u>	
TOTAL	···· .	•••	45	4,703	4,345	9,048	4,518	155	5,037 (a)

⁽a) Inclusive of £48 in 1906, £10 in 1907, and £48 in 1908, described as "Miscellaneous Revenue."

(b) Exclusive of refunds, amounting to £7 in 1906, and £2 in 1907—but it is not stated in the original returns by which schools such refunds were made.

No. 4.—Number of Persons Apprehended or Summoned, Convicted, and Acquitted in each of the Years 1906, 1907, and 1908.

Number of Pers	ons Ai	PPREHENDED	or Summon	ED	***		{ 1906 1907 1908	2,285 2,249 2,370
					Number of			
		YEARS.	For Prædial Larceny.	For other Offences against Property.	For Offences against the Person.	For other Offences.	Total.	PERSONS ACQUITTED OR DISOHARGED.
In Inferior Courts	{	1906 1907 1908	119 125 139	80 91 80	442 365 278	855 814 912	1,496 1,395 1,409	766 827 983
In Superior Courts	{	1906 1907 1908		6 4 2	4 5 7	1 4 7	11 13 16	13 13 12

No. 5.—Total Gross Amount of Public Revenue and Expenditure in each of the Years ended 31st March, 1907, 1908, and 1909.

		1907.	1908.	1909.			
		Years ended 31st March.					
Revenue	•••	£ 71,786	£ 79,871	£ 73,182			
Expenditure (a)	•••	70,379	68,383	72,661			

Note.—The above figures are inclusive of Imperial grants in aid of Agriculture and sums expended therefrom, as follows:—

Ye	ars o	nded		Imperial Grants-in-aid.								
31	st Ma	reh.		Amount Received.	Amount Expended.							
1907				- £	£ . 559							
1008	••	••		501	i 470							
1909		••	••	250	250							

(a) Inclusive of sums paid into the Sinking Funds.

No. 6.—Gross Amount of the Various Branches of the Public Revenue and Expenditure during the Year ended 31st March, 1909.

Branches of	Revenue,	GROSS AMOUNT.	BRANCHES OF EXPENDITURE.	GROSS AMOUNT
Customs: Import Duties Export " Other Receipts Licences, Excise, &c Fees of Office, reimburseme Rents of Government prop Post Office Telephones Land Sales Water Supplies Refund of Interest and Sin Miscellaneous	erty	} 38,888 26,120 2,214 530 2,270 1,578 60 300 856	Governor and Legislature Colonial Seoretary's Department Treasury Department Inland Revenue Department Port and Marine Administration of Justice Gaols Ecolesiastical Education Department Post Office Telephone Water Supplies Medical Department Hospitals and Asylums Audit Department Public Works: Departmental Exponses Recourrent Extraordinary Pensions Charitable Allowances Interest and Sinking Fund of Dobt Agricultural Department Carriscou District Carriscou District Carriscou District Carriscou District Carriscou District Carriscou District Carriscou District Contribution Contribut	£2,172 1,661 4,182 1,982 4,215 4,986 584 444 5,919 610,742 3,199 2,441 6,197 626 6,197 626 925
		72,932	Misoellaneous	4,824
Imperial grant : In aid of Agricultural :	Department	0.00	Expenditure from Imperial grant: Agricultural Department	72,411 250
Total		079 199	,	\$72,661

No. 7.—TOTAL AMOUNT of PUBLIC DEBT OUTSTANDING on the 31st March in each of the Years 1907, 1908, and 1909, with the RATE of INTEREST PAYABLE thereon, together with the AMOUNT standing to the credit of the SINKING FUND at the end of each of those Years.

_	AMOUNT OF PUBLIC DEBT OUTSTANDING ON 31ST MARCH.					
RATE OF INTEREST.	1907.	1908.	1909.			
4 per cent	£ 123,670 19,807	£ 123,670 21,777	£ 123,670 23,786			

No. 8.—Number and Tonnage of British and Foreign Vessels Entered and Cleared in each of the Years 1906, 1907, and 1908.

					ENTE	RED.					CLEA	RED.		
	YE	ARS.	British.		Foreign.		TOTAL.		British.		Foreign.		Total.	
			Vessels.	Tons.	Vessels.	Tons.	Vessels.	Tons.	Vessels.	Tons.	Vessels.	Tons.	Vessels.	Tons.
1906 1907 1908	Z		 657 513 577	294,684 254,597 277,826	51 35 103	3,041 2,378 5,153	708 548 680	297,725 256,975 282,979	ŀ	294,876 254,441 278,093	50 36 103	2,933 2,486 5,173	714 550 690	297,809 256,927 283,266

No. 9.—NUMBER and TONNAGE of SAILING and STEAM VESSELS of each NATION ENTERED and CLEARED during the Year 1908.

			ENT	ERED.					OLEA	RED.		
Nationality of Vessels.	SAIL	ing.	STE	STEAM.		Тотаь.		SAILING.		STEAM.		PA L.
	Vessels.	Tons.	Vessels.	Tons.	Vessels.	Tons.	Vessels.	Tons.	Vessels.	Tons.	Vessels.	Tons.
British :									,,,,	000 011	100	000 011
United Kingdom		-	174	268,011	174	268,011	-	_	174	268,011	174	268,011
Colonial	403	9,815	-		403	9,815	418	10,082	-	_	413	10,082
French		-	1	464	1	464		_	1	464	1	464
Dutch	1	160	_	-	1	160	1	160	-	-	1	160
Dutch West Indian	18	1,284	_		18	1,284	17	1,196	_	-	17	1,196
American (U.S.)	1	499	_	-	1	499	1	499	-	_	1	499
Venezuelan ,	82	2,746	_	-	82	2,746	83	2,854	_	_	83	2,854
TOYAL	505	14,504	175	268,475	680	282,979	515	14,791	175	268,475	690	283,266

No. 10.—Number and Tonyage of British and Foreign Vessels Entered and Cleared from and to each Country, with Cargoes and in Ballast, during the Year 1908.

Countries		WITH C	ARGOES.			In Ba	LLAST.		WITH CARGOES AND IN BALLAST.			
FROM AND TO WHICH ENTERED OR	BRIT	пен.	Fori	eign.	Вига	Ввітієн.		Foreign.		Ввітієн.		eign.
CLEARED.	Vessels.	Tons.	Vessels.	Tons.	Vessels.	Tons.	Vessels.	Tons.	Vessels.	Tons.	Vessels.	Tons.
					ENTERED.							
British Possessions : North America	4	922	_	_	_	_	_	_	4	922	-	_
West Indies	499	219,703	14	668	29	2,413	25	1,400	528	222,116	39	2,068
Foreign Countries : Holland	-	_	1	160	_	_	_	_		_	1	160
United States	33	51,715	1	499	-	-	-	-	33	51,715	1	499
Porto Rico	_	_	-	-	1	493	_	_	1	493	-	_
ForeignWest Indies	9	2,073	13	957	1	493	-	_	10	2,566	13	957
Venezuela	1	14	39	1,221	_	_	10	248	1	14	49	1,469
Totals of British) AND OF FOREIGN	546	274,427	68	3,505	31	3,399	35	1,648	577	277,826	103	5,153
TOTAL (Vessels Tons			,932			ō,	66 047			282	680 2,979	
:					CLEARED.							
United Kingdom	1	2,342	_	-	_	. —	-	_	1	2,342	_	
British Possessions : North America	-		-	_	1	215	-		1	215	_	-
West Indies	494	211,014	4	179	41	2,704	36	2,081	535	213,718	40	2,260
Foreign Countries : France	1	1,671	_	-	_	-	_		1	1,671	_	-
United States	31	53,050	-		2	533			33	53,583	-	
Porto Rico	-	-		-	2	986	-	-	2	986	-	-
Foreign West Indies	5	4,444	9	536	9	1,134	7	984	14	5,578	16	1,520
Venezuela	_		17	268			30	1,125	_	_	47	1,393
Totals of British _and of Foreign	532	272,521	30	983,	55	5,572	73	4,190	587	278,093	103	5,173
$egin{aligned} \mathbf{ToTAL} \left\{ egin{aligned} \mathbf{Vessels} \ \mathbf{Tons} \end{aligned} ight. \end{aligned}$	562 273,50 1				128 9,762			690 283,266				

No. 11.—Number and Tonnage of Vessels Entered and Cleared at each Port, with Cargoes and in Ballast, during the Year 1908.

				ENTE	RED.			CLEARED.						
Ports.		WITH C	WITH CARGOES.		IN BALLAST.		Total.		WITH CARGOES.		In Ballast.		TOTAL.	
	-	Vessels.	Tons.	Vessels.	Tons.	Vessels.	Tons.	Vessels.	Tons.	Vessels.	Tons.	Vessels.	Tons.	
Grenville		37	762	1	14	38	776	48	824	8	156	56	980	
Hillsbro'		142	1,743	6	213	148	1,956	207	3,354	9	142	216	3,496	
St. George's		435	275,427	59	4,820	494	280,247	307	269,326	111	9,464	418	278,790	
TOTAL	•••	614	277,932	66	5,047	680	282,979	562	278,504	128	9,762	690	283,266	
							l	l					1	

11)

No. 12.—Total Value of the Imports and Exports of Merchandise, and of Bullion and Specie, in each of the Years 1906, 1907, and 1908.

	-					Imports.		Exports.			
		YEAR	8.		Merchandise.	Bullion and Specie.	Total.	Merchandise.	Bullion and Specie.	TOTAL.	
1906					£ 216,347	£ 3,065	£ 219,412	£ 207,822	£ 2,327	£ 210,149	
1907		•••			266,108	16,600	282,708	414,093	3,006	(b) 417,099	
1908	•••	•••	•••		298,702	400	299,102	353,226	6,019	359,245	

(a) Exclusive of Bank Notes, valued at £4,036 in 1906, £5,957 in 1907, and £4,681 in 1908.
 (b) Exclusive of Bank Notes to the value of £200.

No. 13.—TOTAL VALUE of IMPORTS and EXPORTS (including BULLION and SPECIE) from and to EACH_COUNTRY, distinguishing the EXPORTS of DOMESTIC and other PRODUCE, during the Year 1908.

								EXPORTS.	
	Count	RIES.				IMPORTS.	Produce of Grenada.	Produce of other Countries.	TOTAL.
United Kingdo	m		•••			£ 136,641	£ 209,653	£ 910	£ 210,563
British Possess India	ions:			•••		3	_	_	_
Ceylon						95		-	
Dominion o	f Canada	•••		•••	•••	20,907	44		44
Bermuda		•••		•••		149		_	
Barbados		•••	•	•••		30,791	2,314	112	2,756
St. Lucia		•••	•••	•••	•••	1,407	504	58	557
St. Vincent		•••	•••	•••		4,872	259	2,049	2,308
Trinidad an	d Tobago	•••	•••	•••	•••	15.908	1,968	821	2,789
Other Britis	sh West In	dies	•••	•••	•••	402	58	11	69
British Gui	nu	•••				3,883	339	4,156	4,495
	TOTAL BI	RITISH	Posses	sions		(a) 78,417	5,486	7,532	13,018
	Тотаь Ві	RITISH	EMPIR	Е		(a) 215,058	215,139	8,442	223,581
Foreign Count Denmark	ries :					12		_	
Danish Wes	t Indies			•••		29		_	
Germany						133	_	_	_
Holland						481	2,158	_	2,158
Dutch West	Indies		•••	•••	•••	1,002	3	129	132
France		•••	•••		•••	1,269	100,846	_	100,846
French Wes	t Indies					260	10	_	10
Switzerland	l					83	_	_	_
Spain						809	_		_
Madeira						3	_	_	
Italy		<u></u> .				15		_	`
United Stat		•••		•••		84,605	30,443	1,729	32,172
Colon .				•••		116	8	23	31
Venezuela	:		•••			378	26	289	315
7	COTAL FO	REIGN	Count	RIES	•••	88,725	133,494	2,170	135,664
ŗ	COTAL	•••	•••	•••	•••	(a) 803,783	348,633	10,612	359,245

(a) Inclusive of Bank Notes imported from the "British West Indica" to the value of £4,681—further details as to the Countries whence imported not being stated in the original trade returns.

No. 14.—QUANTITIES and VALUE of PRINCIPAL ARTICLES (including Bullion and Specie) Imported from various Countries during the Year 1908.

ARTICLES, AND COUNTRIES WHENCE IMPORTED.		Quantities.	Value,	ARTICLES, AND COUNTRIES WHENCE IMPORTED.	Quantities.	Value.
Apparel, Wearing (under "Textiles").	sce			Cotton Manufactures (see under "Textiles").		
Bacon and Hams: United Kingdom British West Indies		Lbs. 15,011 2,137	£ 611 68	Cotton, Raw: (a) British West Indies	-	£ 269
United States Total		47,925	1,273	Earthen and Glass Ware (see also "Bottles"): United Kingdom		1,844
Beer and Ale in the Wo	od			British West Indies Foreign Countries		794 513
United Kingdom British West Indies Foreign Countries	:::	=	1,451 507 45	Total Bricks and Tiles:	-	3,151
Total		_	2,003	United Kingdom	-	221
Boots and Shoes: United Kingdom British West Indies United States Panama		=	4,187 585 1,202 24	Fish: Dried or preserved: United Kingdom Dominion of Canada British West Indies	Lbs. 16,156 107,310 1,093,797	546 1,170 9,088
Total			5,998	Foreign Countries Total	1,241,755	11,012
Bottles: United Kingdom British West Indies	:::		75 11 86	Ail other kinds: United Kingdom British West Indies United States	=	187 1,251 312
Bread of all kinds:		Lbs.		Total		1,750
United Kingdom Dominion of Canada British West Indies United States		180 1,152 46,614 403,527	6 20 512 3,551	Flour, Wheaten: Dominion of Canada British West Indies United States	Barrels. 1,189 585 30,822	1,624 718 36,096
Total Bricks and Tiles (451,473	4,089	Total	32,596	38,438
under "Earthenware, &c Butter: United Kingdom Dominion of Canada British West Indies Foreign Countries). 	Lbs. 12,616 6,480 13,747 4,073	844 464 783 266	Furniture: United Kingdom British West Indies Other British Possessions Foreign Countries Total	1	1,803 1,360 168 387
Total Butterine and Ole		36,916	2,357	Grain and Pulse:	Bushels.	
margarine: British West Indies United States		Lbs. 73,064 85,200	1,697 1,748	British West Indies United States	3,152	130 696
Total		158,264	3,445	Total	3,716	826
Candles: United Kingdom British West Indies United States		Lbs. 34,045 86 400	753 2 13	Oats: United Kingdom Dominion of Canada British West Indies United States	2,283	2,540 238 530 1,113
Total Cement:		34,581	768	Total		4,421
United Kingdom United States		Barrels. 1,798 50	530 25	Rice: United Kingdom British West Indies		4,163 3,210
Total Cheese:		1,848	555	Total	1070107	7,378
United Kingdom British Possessions United States		=	164 2 830	Pease:		11
Total Coal :	 .	Tons,	996	Dominion of Canada British West Indies United States	2,075	. 373 755 332
United Kingdom British West Indies		1,086 564	1,918 1,298	Total	4,346	. 1,471
Total	•••	1,650	3,216	Haberdashery (see under "Textiles").		

(a) Including Cotton Seed:



No. 14.—QUANTITIES and VALUE of PRINCIPAL ARTICLES (including BULLION and SPECIE) IMPORTED from VARIOUS COUNTRIES during the Year 1908—continued.

ARTICLES, AND COUNTRIES WHENCE IMPORTED.	Quantities.	Value.	ARTICLES, AND COUNTRIES WHENCE IMPORTED.	Quantities.	Value.
Hardware and Cutlery :		£,0r	Meat, Dried or Pre-		
United Kingdom British West Indies	_	425 107	served (see also "Bacon and Hams"):	Lbs.	£
United States	_	87	United Kingdom	2,552	119
Total	_	619	British West Indies United States	27,504 426,088	458 7,597
Iron, Galvanized :			Total	456,144	8,174
United Kingdom British West Indies	_	1,380 36	Medicinal Extracts and		
Germany	=	109	Preparations:		
Total		1,525	United Kingdom British Possessions	=	2,344 342
			United States		633
Jewellery : United Kingdom		1,157	Total	_	3,319
British Possessions	-	104	Oils:		
Foreign Countries		114	Petroleum:	Gallons.	10
Total		1,375	United Kingdom British West Indies	250 44	13 2
			United States	85,815	3,383
Lard:	Lbs.		Total	86,109	3,398
United Kingdom British West Indies	537 2,516	19 53	Cotton Seed:	Gallons.	
United States	84,812	1,539	United States	11,333	1,631
Total	87,865	1,611	Olive:	Gallons.	
			United Kingdom British West Indies	6,025 10	1,649
Leather:			France	3,268	857
United Kingdom	_	225	Total	(a) 9,393	2,510
British West Indies United States	=	197 5	Paper, Stationery and		
Total		427	Books:		
2000-111			United Kingdom British Possessions	=	3,512 527
Manufactures (see also "Boots and Shoes"):			Foreign Countries	- 1	242
United Kingdom		1,766	Total		3,281
British West Indies	[1,295 160	Rone and Cordage		
			United Kingdom	-	1,004
Total	-	3,221	Dominion of Canada British West Indies	_	166 267
Machinery (except Print-			United States	- 1	242
ing Presses and Sewing			Total		1,673
Machines): United Kingdom	_ 1	3,138			
British Possessions	_	481 889	Silk Manufactures (see under "Textiles").		
			Soap :		
Total	-	3,908	United Kingdom	- 1	2,544
Printing Presses and Print-			British West Indies United States	= 1	1,630 886
ing Aocessorics:	Į.	1			
United Kingdom British West Indies	= 1	131 3	Total		5,060
United States		3	Spirits of all kinds (ex-		
Total		137	oluding Perfumed and Methylated Spirits):	l	
			United Kingdom British Possessions	=	4,328 256
Sewing Machines: United Kingdom		219	Foreign Countries		521
British West Indies	_	74	Total		5,105
United States		209	Stock-feed:		
Total	_	502	United Kingdom	_	41
fanures :			British West Indies United States	= 1	108 1,727
United Kingdom		2,397		-	
British West Indies United States	<u></u>	1,240 1,226	Total		1,876
Other Foreign Countries	_	899	Sugar:	7,	
Total		5,762	Muscorado: British West Indies	Lbs. 1,230,725	7,786
			Rofined :	Lbs.	
	Barrels,		United Kingdom	4,037	38
feal, Indian Corn:		61		14 000	
feal, Indian Corn: British West Indies United States	52 808	61 806	British West Indies United States	14,035 301,854	$\frac{117}{2,589}$
British West Indies	52			14,035 301,854 319,926	2,589 2,694

(a) Sio in original.

No. 14.—QUANTITIES and VALUE of PRINCIPAL ARTICLES (including BULLION and SPECIE)

IMPORTED from VARIOUS COUNTRIES during the Year 1908—continued.

ARTICLES, AND COUNTRIES WHENCE IMPORTED.	Quantities.	Value.	ARTIOLES, AND COUNTRIES WHENCE IMPORTED.	Quantities.	Value.
Tea: United Kingdom British Possessions United States	Lbs. 6,076 736 500	£ 367 40 28	Tobacco (other than Cigars and Cigarettes): United Kingdom United States	<i>Lbs.</i> 9,834 52,367	£ 1,282 1,202
Total	7,312	435	Total	62,201	2,484
Textile Manufactures: Wearing Apparel and Haberdashery: United Kingdom British West Indies Other British Possessions Foreign Countries		11,826 1,672 2 310	Cigars and Cigarettes: United Kingdom British West Indies Foreign Countries Total	-	476 111 28 615
Total		13,810	Wine: United Kingdom British West Indies Foreign Countries	_ _	969 325 505
Cotton Manufactures: United Kingdom British West Indies United States Panama	=	28,137 668 1,072	Total Wood and Timber: Timber:		1,799
Total		29,885	Dominion of Canada British West Indies Dutch West Indies United States	2,296,722 20,432 300 415,396	14,483 414 2 3,289
Silk Manuf retures: United Kingdom British West Indies Panama	=	271 2 1	Total	2,732,850	18,188
Total		274	Shingles: British Possessions United States	<i>No.</i> 1,445,150 200,000	2,154 142
Woollen Manufactures: United Kingdom British West Indies United States	-	1,846 62 7	Total	1,645,150	2,296
Total		1,915	Woollen Manufactures (see under "Textiles").		
Other Textile Manufactures: United Kingdom British West Indies United States		21,052 2,824 1,948	Bullion and Specie: Specie: Sitzer: United Kingdom	: 	400
Other Foreign Countries Total		25,909	TOTAL VALUE OF ALL ARTICLES IMPORTED (INCLUDING BULLION AND SPECIE)	(a) £2	99,102

⁽a) Exclusive of Bank Notes imported from the "British West Indies" to the value of £4,681.

No. 15.—QUANTITIES and VALUE of PRINCIPAL ARTICLES of DOMESTIC PRODUCE EXPORTED to VARIOUS COUNTRIES during the Year 1908.

ARTICLES, AND COUNTRIES TO WHICH EXPORTED.	Quantities.	Value.	ARTIOLES, AND COUNTRIES TO WHICH EXPORTED.	Quantities.	Value.
Cocoa : United Kingdom British Possessions	. 207	£ 181,462 512 2,158	Cotton Seed: United Kingdom British West Indies	Civts. 5,139 805	£ 979 91
Dutch West Indies France	- 1	3 100,817 26,552	Total Spices : Nutmegs :	5,144 Civts.	1,070
Tetal	. (a) 101,560	811,504	United Kingdom British West Indies France United States	8,026 385 16 1,193	10,962 270 21 1,509
Coffee: British West Indies .	Chots. 2	6	Total Other kinds: United Kingdom	9,570 Civits. 1,188	12,762
Cotton, Raw:	Civts.		British West Indies France United States	130 2 650	191 9 2,280
D 142-1. Mr Y 12	1,984	10,729 958	Total	1,965	7,208
Total	2,086	11,687	TOTAL VALUE OF ALL ARTICLES OF DOMESTIC PRODUCE EXPORTED.	£348	,633

(a) Sic in original.

No. 16.—RATES and AMOUNT of CUSTOMS DUTIES levied on the PRINCIPAL DUTIABLE ARTICLES IMPORTED, and on all DUTIABLE ARTICLES EXPORTED, during the Year 1908.

		DUTIA	BLE A	RTIOL	ES.			RATES OF DUTY LEVIED DURING THE YEAR 1908.	AMOUNT RECEIVED.
		Imp	овт D	UTIES					
Beer and Ale	е:				•			£ * d.	£
In wood		•••	•••	•••	•••	•••	per Gall.	0 0 9	86
In bottle	8	•••	•••	•••	•••	per 1	Doz. Quarts	9 1 6	357
Boots and Sl		•••	•••	•••	•••	•••	ad ral.	10°/ _o	501
Bread of all			•••	•••	•••	1	ver 100 Lbs.	0 2 1	470
Butter, inclu	iding '	Oleoma	rgarin	e, &c.	•••	•••	per Lb.		483
Candles	•••	•••	•••	•••	•••]	per 100 Lbs.	Tallow, 5s.; other, 16s. 8d.	240
Fish, Dried (served	•••	•••	•••	•••	٠,	0 1 0	621
Flour, Whea		•••	•••	•••	•••	•••	per Barrel	0 4 0	6,519
Grain and P	ulse :								
Rice	•••	•••	•••	•••	•••	•••	per 100 Lbs.	0 2 1	1,117
Other	•••	•••	•••	•••	•••	•••		Barley, 6d. per 100 lbs.; other, 6d. per bushel.	758
Lard	•••	•••	•••	•••	•••	•••	$per\ Lb.$	0 0 1	366
Matches	•••	•••	•••	•••	p	er Gro	ss of Boxes	Large, 2s.; Small, 1s.	394
Meat, Dried		eserved	•••	•••	•••		per 100 Lbs.	0 5 0	1,141
Oil, Petrole			•••		•••		per Gall.	0 0 4	1,431
" Cotton-	seed, C	live, L	ard, an	d othe	r ki	nds (0 1 0	1,045
used :	for co	oking	•••	•••	•••	- 5	"		1,010
Soap	•••	•••	•••	•••	•••	•••	{	Common, 2s. 1d. per 100 lbs.; other, 10% ad. ral.	600
Spirits	•••	•••	•••	•••	•••	ner .	Proof Gall.		5,278
,, Liqu	eurs, &		•••	•••	•••	per L	iquid Gall.	0 8 0	3,278
Sugar	•••	•••	•••	•••			per 100 Lbs.	Refined, 5s.; Muscovado, 4s. 2d.	3,364
Tea	•••	•••	•••	•••	•••	*	per Lb .	0 0 6	182
Textile Mar	ufact	ures of	all ki	nds, ir	clud	ing (ad ral.	73%	4,391
Wearing	Appar	rel	•••	•••	•••	ſ	an cur.		7,001
							ſ	Unmanufactured, 9d. per lb.	וו
Tobacco, Cig	gars, a	nd Ciga	rettes				{	Long Cigars, 1s. per lb.; other Cigars, 6s. per 100; Cigarettes, 5s. per lb. Snuff, 7½% ad val.; other Manufactured,	3,138
							i	2s. per lb.	11
Wines (not	medic	ated)					ad val.	25%	368
Wood and T				•••	•••	•••		200 10	1 .,,,,
Lumber							per M. Feet	Spruce and White Pine, 5s.; other, 10s.	822
Shingles		•••	•••				per 1,000	0 3 0	247
	•••	***	•••		•••	***	Z,		
T	OTAL.	AMOU	NT OF	DUTY	RE	CEIVE	D ON ALL)	1	00.001
	ART	CIOLES	•••		•••	•••	أ	<u> </u>	38,851
							,		
		Evp	ORT D	TITTE					
Domestic Pr	oduco		OKT D	OTIES	•				
Cocoa		•					per Cwt.	0 0 5	1
Cotton	•••	•••	•••	•••	•••	•••	•	0 0 5	[]
Cotton S	 500	•••	•••	•••	•••	•••	"	0 0 4	Not atata
		•••	•••	•••	•••	•••	"	0 0 2	Not stated.
Logwood		•••	•••	•••	•••	•••	11		11
Spices	•••	***	•••	•••	•••	•••	1)	0 1 0	1 1

⁽a) A duty of 15s, per doz, reputed quarts, not exceeding the strength of proof by Sykes's hydrometer, was levied on Whisky or Brandy, in the bottle.

No. 17.—Amount Deposited in and Withdrawn from the Government Savings Bank in each of the Years 1906, 1907, and 1908, with the Number of Depositors and Amount standing to their Credit at the end of each of those Years.

					AMOUNT	
	YEA	RS.	NUMBER OF DEPOSITORS AT END OF YEAR.	Deposited.	Withdrawn.	Standing to Credit of Depositors at end of Year, including Interest Credited.
1906		•••	 1,475	£ 7,875	£ 7,889	£ 12,379
1907	•••	•••	 1,638	12,563	9,524	15,419
1908	•••	•••	 1,728	14,314	11,834	• 18,443

No. 18.—Number of Post Offices and Amount of Postal Revenue and Expenditure in each of the Years ended 31st March, 1907, 1908, and 1909.

YEARS ENDED 31ST MARCH.	NUMBER OF POST OFFICES.	Revenue.	Expenditure,
1907	No. 15	£ 2,123	£ 1,710
1908	15	1,562	(a) 2,323
1909	15	2,270	2,863

⁽a) This increase was due to a new Mail contract and supply of new Stamps.

No. 19.—NUMBER of LETTERS, &c., DEALT WITH in each of the Years 1906, 1907, and 1908.

· Delivery,	Years.	LETTERS AND POST CARDS.	NEWSPAPERS, SAMPLES, BOOK PACKETS, AND CIRCULARS.	Parcels.	REGISTERED ARTICLES.
Internal	1906	223,184	67,908	3,164	4,583
	1907	245,271	74,191	3;496	4,797
	1908	245,908	70,759	3;307	5,039
$\textbf{External}(\textbf{from} \textbf{and} \textbf{ to} \textbf{Places} \textbf{A} \textbf{broad}) \left\{$	1906	223,743	74,802	3,786	6,437
	1907	239,672	87,985	3,925	6,299
	1908	236,410	90,308	3,998	6,535
TOTAL	1906	446,927	142,710	6,950	11,020
	1907	484,943	162,176	7,421	11,096
	1908	482,318	161,067	7,305	11,574

No. 20.—NUMBER of MONEY ORDER OFFICES and AMOUNT of MONEY ORDERS ISSUED and PAID between the Colony and Places abroad in each of the Years 1906, 1907, and 1908.

						AMOUNT OF MONEY ORDERS.								
	Number of				Issui	ED IN THE CO	OLONY,	PAID IN THE COLONY.						
	YEAR	s.		Money Order	Payable in			Issued in						
		Offices,		United Kingdom.	Other Countries.	All Countries.	United Kingdom.	Other Countries.	All Countries.					
1906		•••		7	£ .3,064	£ 5,952	£ 9,016	£ 457	£ 4,259	£ 4,716				
1907		•••		7	8,459	6,845	9,804	298	8,728	9,026				
1908	•••			7	2,590	6,811	9,401	569	9,871	10,440				

Note.—In addition to the above, the following Inland Money Orders and British Postal Orders were issued and paid in the Colony in each of the above-mentioned years:

						AMO	UNT.		
		YE.	RS.			Issued in the Colony.	Paid in the Colony.		
						INLAND MONEY ORDERS.			
1908	•••		••	••		 £ 3,278	£ 3,278		
1907						 2,978	3,000		
8001			••		••	 3,355	3,346		
						BRITISH POS	TAL ORDERS.		
1908						 1,592	850		
1907		••			••	 1,085	871		
8001						 2,591	930		

⁽a) The Money Order Transactions with "British Possessions" and "Foreign Countries" are not separately distinguished in the original returns.

-639

No. 21.—LENGTH of TELEPHONE LINES OPEN FOR TRAFFIC at the end of each of the Years 1906, 1907, and 1908, together with the RECEIPTS and EXPENDITURE during each of the Years ended 31st March, 1907, 1908, and 1909.

		Telephones.									
YEARS.	LENGTH OF LINE OPEN FOR TRAFFIC.	RECEIPTS.	Expenditure (a)								
1906	Miles. 128	£ 1,514	£ 1,135								
1907	128	1,500	1,416								
908	123	1,578	1,417								

Note.—There is a Telegraph Station at St. George's owned by the West India and Panama Telegraph Co. by which the Colony is connected with other Colonies and with America (viā Jamaica and Bermuda) and Europe,
(a) For the 12 months ended 31st March of the year following that stated.

RAILWAYS .-- There are no railways in the Colony.

AGRICULTURE.—Statistics of acreage and production of crops are not available. For quantities and values of principal Colonial products exported, see Table No. 15, p. 636.

LIVE STOCK-Information not available.

No. 22.—Average Prices of Various Articles of Use or Consumption in each of the Years 1906, 1907, and 1908.

					RTICL						AVERAGE PRICES.
				А	RTICL	£45.					1906-7-8.
Butter, " Cheese Coffee Flour, Live St	Salt Margari Wheaten	ine					 	 	 	per Lh. per Pint per Lb. " " " " " " " " " " " " " " " " " " "	£ s. d. 0 0 7 0 0 6 0 0 4 0 2 0 0 1 6 0 1 4 0 1 4 1 5 0 15t. to 40t. 6t. to 8t. in 1906; 6t. to: 12t. in later years.
Milk Muttor Pork Rice Salt Spirits Sugar, Tea Tobacc	Sheep Swine 1 Brandy White Muscova	(three	star)				 	 •••	•••	per Bottle per Lb. per Bottle per Lb. per Bottle per Bottle	12. In later years 0 5s, to 11. 0 0 3 0 0 9 0 0 6 0 0 2 0 0 1 0 6 0 0 0 2 1 0 0 4 1 0 0 24 2 0 2 6 0 1 6 0 3 6

No. 23.—AVERAGE RATES of WAGES for VARIOUS DESCRIPTIONS of LABOUR in each of the Years 1906, 1907, and 1908.

	_			_					RATES OF WAGES.
	. D	escrip	TIONS		1906-7-8,				
Domestic			•••			p	er Annum	{	Men, 12l. to 30l. Women, 6l. to 18l.
Prædial Trades :	•••	•••	•••	•••	•••	•••		`	Men, 1s. 2d.; Women, 10d.
Carpenters wheelwri	ghts, a	nd taile	rs]	•••	•••		1)		3s. to 3s. 6d.
Painters an	d shoe	makers		•••	•••	•••	11	-	2s. 6d. to 3s. 4s.

WEST INDIES:—LEEWARD ISLANDS.

No. 1.—Area, and Population of each Sex, of the Several Islands forming the Colony of the Leeward Islands, according to the Census taken in each of the Years 1891 and 1901, and as estimated on 31st December, 1908 (so far as can be stated).

						Popula	rion,		
Islands.		Area	Ce	ensus of 189	01.	С	ensus of 19	As estimated on 31st December 1908,	
			Males.	Females.	TOTAL.	Males.	Females.	TOTAL.	Total.
Antigua		Square Miles. 108	16,900	19,219	36,119	15,558	18,620	34,178)
Barbuda		62	224	356	589	303	472	775	Not stated.
St, Christopher		65	14,410	16,466	30,876	12,977	16,805	29,782	30,986
Nevis		50	5,945	7,142	13,087	5,605	7,169	12,774	14,530
Anguilla		35	1,653	2,046	3,699	1,687	2,203	3,890	4,671
Montserrat		32	5,331	6,431	11,762	5,580	6,635	12,215	} 13,998
Redonda		1	118	2	120	118	2	120	f 15,998
Dominica		305	12,059	14,782	26,841	12,870	16,024	28,894	32,925
Virgin Islands		58	2,140	2,499	4,639	2,254	2,654	4,908	5,000
TOTAL		715}	58,780	68,943	127,723	56,952	70,584	127,536	

No. 2.—Number of Births and Deaths of Each Sex and number of Marriages in each Presidency in each of the Years 1906, 1907, and 1908.

			BIRTHS.	- 2 1 1. 1. 1.		DEATHS.		
Presidency,	YEARS.	Males.	Females.	TOTAL.	Males.	Fomales.	TOTAL.	MARRIAGES.
	1906	586	642	1,228	463	497	960	124
Antigua (including Bar-	1907	645	583	1,228	476	512	988	192
l	1908	687	613	1,250	524	555	1,079	165
ſ	1906	888	881	1,769	615	647	1,262	· 181
St. Christopher-Nevis (in- cluding Anguilla)	1907	968	856	1,824	683	731	1,414	220
	1908	948	842	1,790	646	643	1,289	182
(1906	220	202	422	94	103	197	48
Montserrat (excluding Redonda)	1907	229	192	421	105	100	205	58
	1908	176	180	356	105	107	212	57
٠ ر	1906	621	598	1,214	335	328	663	96
Dominica	1907	632	610	1,242	847	850	697	102
Į į	1908	664	619	1,283	418	488	846	144
ر	1906	92	88	180	48	43 .	86	19
Virgin Islands	1907	107	104	211	54	52	106	41
	1908	89	96	185	39	86	75	27

No. 3.—NUMBER of GOVERNMENT and STATE-AIDED PRIMARY SCHOOLS and of SCHOLARS on the ROLLS, with the AVERAGE NUMBER of SCHOLARS in DAILY ATTENDANCE in each PRESIDENCY, in each of the Years 1906, 1907, and 1908.

Presidency.	YEARS.	Number of	Number of	SCHOLARS OF	N THE ROLLS.	Average Number in				
Presidency.	I EARS.	Schools.	Males.	Females.	TOTAL.	DAILY ATTENDANCE,				
		GOVERNMENT AND STATE-AIDED PRIMARY SCHOOL								
ſ	1906	28	3,337	3,243	6,580	2,791				
Antigua (including Barbuda)	1907	28	3,364	3,218	6,582	3,027				
l	1908	28	3,488	3,311	6,799	3,089				
ſ	1906	47	4,679	4,468	9,147	3,934				
St. Christopher-Nevis (including)	1907	47	4,516	4,584	9,100	3,913				
	1908	46	4,492	4,369	8,861	4,039				
ſ	1906	11	1,637	1,548	3,185	1,480				
Montserrat	1907	11	1,630	1,528	3,158	1,474				
Ĺ	1908	11	1,528	1,472	3,000	1,419				
ſ	1906	24	2,419	2,367	4,786	2,110				
Dominica	1907	24	2,264	2,241	4,505	1,981				
L	1908	22	2,173	2,183	4,356	1,827				
ſ	1906	4	272	253	525	258				
Virgin Islands	1907	4	286	279	565	257				
Į.	1908	4	300	277	577	258				

Note.—It is stated in the Educational returns in the Blue Book for the Leeward Islands for 1908-9 that there were also 11 Private Primary Schools open in the Colony of the Leeward Islands with an estimated number of 2,479 scholars on the rolls (viz., 1,225 males and 1,254 females) during that year.

As regards Secondary education, the following schools were in operation in 1906, 1907, and 1908:—

				NUMBER OF SCHOLARS.						
Presidency.		IMBER C		On the Rolls.			In Average Attendance.			
	1906,	1907.	1908.	1906.	1907.	1908.	1906.	1907.	1908.	
Antigua: Training College and Grammar and High Schools	3	3	3	123	127	128	121	120	116	
Grammar School	1 1 —	1 1 2	1 1 2	27 32 —	35 45 106	33 42 90	24 28 —	30 42 80	30 39 74	

No. 4.—Number of Persons Apprehended or Summoned, Convicted, and Acquitted (in the whole of the Colony) in each of the Years 1906, 1907, and 1908.

NUMBER OF PE	BONS	Apprehend	ED OR SUMMO	NED			$$ ${1906\atop 1907\atop 1908}$	19,485 18,763 18,317	
				Number o	of Persons C	CONVICTED.		NUMBER OF	
		YEARS.	For Prædial Larceny.	For other Offences against Property.	For Offences against the Person,	For other Offences,	Тотаь.	PERSONS ACQUITTED OR DISCHARGED.	
In Inferior Courts	{	1906 1907	330 277	459 476	1,281 1,324	4,645 4,339	6,665 6,416	6,651 7,448	
	[]	1908	281	482	1,501	3,914	6,178	6,986	
	ſ	1906	1	20	11	2	84	25	
In Superior Courts	{	1907	1	14	8	4	27	17	
	l	1908	_	32	12	6	50	16	

No. 5.—TOTAL AMOUNT of PUBLIC REVENUE and EXPENDITURE in each PRESIDENCY in each of the Years ended 31st March, 1907, 1908, and 1909.

	1	Revenue. (a)	(c)	E	Expenditure, (b)			
Presidency.	1907.	1908,	1909.	1907.	1909.			
	Year	s ended 31st	March.	Year	Years ended 31st March.			
Antigua	£ 44,175	£ 50,619	£ 51,502	£ 45,206	£ 46,968	£ 48,422		
St. Christopher-Nevis	49,614	49,337	47,133	43,167	45,521	45,722		
Dominica	33,209	38,999	40,500	30,115	30,620	36,541		
Montserrat	8,732	10,233	10,950	6,578	8,016	8,796		
Virgin Islands	2,425	3,421	4,248	2,032	3,823	4,693		
TOTAL LEEWARD ISLANDS	138,155	152,609	154,333	127,098	134,948	144,174		

		Domi						1907.	1908.	1909.		
		PRES	IDEN	31.		1	Years ended 31st March.					
Antigua]	£ (d) 4,935	£ 904	£ 671		
St. Christophe	r-No	eive				••		1,185	1,015	780		
Dominica	••	••		••	••	••		040	866	636		
Montserrat	••	••		••				550	600	553		
Virgin Islands	٠.	••	••			••		550	550	550		
	Тот	AL L	EEWA	RD I	SLAND	os		8,160	3,935	3,190		

⁽d) Inclusive of a special grant of 4,000%, in aid of Revenue.

No. 6.—GROSS AMOUNT of the VARIOUS BRANCHES of PUBLIC REVENUE and EXPENDITURE in each PRESIDENCY during the Year ended 31st March, 1909.

BRANCHES OF REVENUE.	Antigua.	ST. CHRIS- TOPHER- NEVIS,	DOMINICA.	Montserrat.	Virgin Islands.	Total Leeward Islands.				
	REVENUE.									
Customs: Import Duties Export Port, Harbour, Wharf and Light- house Dues Excise Taxes Eicences Rates Fees of Court, &c. Municipal Rates and Taxes Post Office, &c. Line Industry Ronts Cotton Industry—Receipts from Ex- perimental Station Land Sales Miscellaneous Total Imperial Grants: Accioultural Department	£ 30,988 3,881 4,804 1,629 4,714 2,245 2,783 117 253 710 51,502	£ 25,193 2,736 3,769 2,791 3,717 2,588 807 1,871 329 2,002 477 381 — 463 — 509 47,133	# 19.558 2,171 2,753 4,482 3,672 2,440 1,643 2,620 80 - 342 111 728 40,500 636	£ 7,027 833 198 9 949 352 67 291 993 14 122 13 82 10,950	£719 368 40 - 337 259 - 117 - 347 - 4 1,966 11 11 69 - 4,248	8,1485 6,108 10,141 7,282 12,879 7,268 874 8,186 2,574 477 8,745 477 1,966 1,055 388 2,098				

 ⁽a) Exclusive of Loans raised.
 (b) Exclusive of Loans repaid and of Expenditure from Imperial Grants and from Loans on Public Works, but inclusive of sums paid to Sinking Funds.
 (c) Exclusive of Imperial Grants-in-aid, viz.:—

No. 6.—Gross Amount of the various Branches of Public Revenue and Expenditure in each Presidency during the Year ended 31st March, 1909—continued.

Branches of Expenditure	Antigua.	ST. CHRIS- TOPHER- NEVIS.	Dominica.	Montserrat.	Virgin Islands.	TOTAL LEEWARD ISLANDS.
			Expen	DITURE,		
Commissioners (Island Secretary) Legislature Federal Contribution Treasury and Customs Audit Port and Marine Registrar and Provost Marshal Magistrates Police and Prisons Medical Departments, Hospitals, and Charitable Institutions Education Ecolesiastical Board of Health Registration and Vaccination Public Markets Libraries Military (Defence Force) Post Office Telegraphs Telephones Charges on account of Public Debt Pensions Public Works Department Public Works Department ", Recurrent ", Recurrent ", Recurrent ", Extraordinary Agricultural Department Barbuda Expenses Forestry Department Miscellancous	224 239 3,008 1,395 21 1,156 701 989 9,645 1,976 4,045 226 	£ 1,274 3,472 2,010 400 804 1,787 4,043 8,651 2,916 256 2,885 37 100 754 1,739 626 3,559 1,561 1,063 3,745 728 646 1,578	£ 1,831 54 2,368 2,243 6 87 571 906 2,967 4,593 2,711	£ 801 - 597 615 - 19 30 11 1,012 1,056 - 709 - 91 26 34 30 65 320 590 86 66 779 1,538 11 310	£ 536 129 404 - 9 14 151 325 176 - 5 22 - 46 58 - 42 179 2,614 - 83	£ 4,166 298 9,574 6,667 27 1,662 2,115 3,707 13,555 24,270 8,488 256 7,345 808 71 434 1,380 5,595 1,439 2,203 14,388 2,890 11,688 7,008 4,871 568 151 5,557
TOTAL	48,422	45,722	36,541	8,796	4,693	144,174
Repayments of Imperial Grant Expenditure from Imperial Grants : Agricultural Department Governor and Staff	1,542 657 3,150		636 	500 — 541	499	2,042 8,055 3,150

No. 7.—TOTAL AMOUNT of PUBLIC DEBT in each PRESIDENCY OUTSTANDING on 31st March of each of the Years 1907, 1908, and 1909, with the RATES of INTEREST PAYABLE thereon, together with the AMOUNT standing to the CREDIT of the SINKING FUNDS at the end of each of those years.

RATES OF INTEREST.	AMOUNT OF	Public Debt outst 31st March.	ANDING ON
MALES OF INIBIBIL.	1907.	1908.	1909.
A	INTIGUA.		
5 per cent	£ 5,000	£ 5,000	£ 5,000
4 ,	1,000	1,000	1,000
,	120,200	120,200	120,200
3 "	4,500	4,300	4,100
TOTAL AMOUNT OF DEET OUTSTANDING ON 31ST MARCH	180,700	130,500	130,300
Amount standing to the credit of the Sınking Fund	82,709	34,989	87,584
St. Ohri	STOPHER-NEVIS.		
5 per cent	£ 3,900	£ 3,900	£ 3,900
4 ,	31,000	81,000	31,000
· ,	82,950	32,350	32,350
TOTAL AMOUNT OF DRET OUTSTANDING ON }	67,850	67,250	67,250
Amount standing to the credit of the Sinking Fund	12,508	13,604	15,359

X 2

16189

No. 7.—TOTAL AMOUNT of PUBLIC DEBT in each PRESIDENCY OUTSTANDING on 31st March of each of the Years 1907, 1908, and 1909, with the RATES of INTEREST PAYABLE thereon, together with the AMOUNT standing to the CREDIT of the SINKING FUNDS at the end of each of those Years—continued.

R	ATES OF IN	 Terest				AMOUNT OF	PUBLIC DEBT OUTS 31ST MARCH.	FANDING ON
						1907.	1908.	1909.
					r	OMINICA.		
5 per cent				•,,		£ 5,000	£ 5,000	. £ 5,000
41 "		•••		•••		30,000	30,000	30,000
4 "		•••	•••			30,000	30,000	30,000
TOTAL AM 31st Ma	OUNT OF I	EBT OU	TSTAN 	DING (ои }	65,000	65,000	65,000
Amount standing	to the cred	it of the	Sinki	ng Fun	ıd	12,363	13,540	14,663
					1	Montserrat.		
per cent						£ 900	£ 900	£ 900
<u>1</u> "		•••		•••		200	200	200
ł "		••		•••		10,000	10,000	10,000
TOTAL AME 31st Ma		EBT OU	TSTAN 	DING (ок }	11,100	11,100	11,100
Amount standing	to the cred	it of the	Sinki	no Fun	a l	1,874	2,027	2,215

Note.—There is no Public Debt outstanding in the Virgin Islands.

No. 8.—Number and Tonnage of British and Foreign Vessels Entered and Cleared (at all Presidencies of the Colony) in each of the Years 1906, 1907, and 1908.

	-			,		ENTI	ERED.			OLEARED.						
	YEARS, BRITISH,		Foreign.		TOTAL.		Вигтен.		Foreign.		TOTAL.					
				Vessels.	Tons.	Vessels.	Tons.	Vessels.	Tons.	Vessels.	Tons.	Vessels.	Tons.	Vessels.	Tons.	
1906	•••			4,530	958,211	724	27,449	5,254	980,660	4,508	949,112	722	27,508	5,230	976,620	
1907	•••	•••	•••	4,658	960,603	582	48,572	5,240	1,009,175	4,687	962,598	565	48,545	5,252	1,011,148	
1908		•••		4,700	1,128,585	660	125,078	5,860	1,253,658	4,695	1,128,707	659	124,992	5,354	1,253,699	

Note.—This and the following shipping tables include the "Internal Trade," i.e., trade between the several Presidencies of the Colony. For details, see Table No. 10 on the next page.

No. 9.—Number and Tonnage of Sailing and Steam Vessels of each Nation Entered and Cleared (at all Presidencies of the Colony) during the Year 1908.

				ENT	ered.			CLEARED.						
NATIONALITY OF VESSELS,		SAILING. STE			CAM. TOTAL.			SAILING.		STEAM.		TOTAL.		
		Vossols.	Tons.	Vessels.	Tons.	Vessels.	Tons.	Vessels.	Tons,	Vessels.	Tons.	Vessels.	Tons.	
Norwegian Danish Dutoh French American		4,034 44 489 28 15	34,295 280 7,565 536 2,952	666 14 70 —	1,094,290 18,991 94,799 —	14 114 489 28 15	1,128,585 18,991 95,029 7,565 536 2,952		31,417 235 7,479 536 2,952	666 14 70	1,094,290 18,991 94,799 — —	14	1,128,707 18,991 95,034 7,479 580 2,952	
TOTAL .	••	4,610	45,578	750	1,208,080	5,360	1,253,658	1,601	45,619	750	1,208,080	5,354	1,253,69	

645

No. 10.—Number and Tonnage of British and Foreign Vessels Entered and Cleared (at all Presidencies of the Colony) from and to each Country, with Cargoes and in Ballast, during the Year 1908.

G		WITH C	ARGOES.			In Ba	LLAST.		With C	ARGOES A	ND IN BA	LLAST.
COUNTRIES FROM AND TO WHIGH ENTERED OR CLEARED.	British.		Fore	IGN.	BRIT	ISH.	Fore	IGN.	Brit	ISH.	Fore	IGN.
OR OBEARED.	Vessels.	Tons.	Vessels.	Tons.	Vessels.	Tons.	Vessels.	Tons.	Vessels.	Tons.	Vessels.	Tons.
						ENTE	ERED.					
United Kingdom	11	18,399	_	_	_	_	I - I		11	18,399	- [
British Possessions : North America	4	405	_	_	_	-	_	_	4	405	_	_
British Guiana	-		2	87	-		-	_	-	-	2	87
West Indies	177	118,825	37	17,975	13	16,384	4	4,849	190	135,209	41	22,824
Other British Possessions (a)	26	40,049	1	1,100	2	2,711	_		28	42,760	1	1,100
"Internal Trade" (b)	1,199	642,890	62	49,880	201	73,102	7	2,960	1,400	716,292	69	52,840
Foreign Countries : Denish Ports	1,689	62,780	31	17,042	178	892	35	8,158	1,867	63,672	66	25,200
Dutch "	69	812	309	4,886	35	442	109	1,058	104	1,254	418	5,94
French "	585	181,192	32	3,106	502	13,922	15	321	1,087	145,114	47	3,727
United States	5	5,339	12	12,642			4	709	5	5,339	16	13,35
Hayti and San) Domingo.	1	12	_	_	3	129	_	_	,	141	-	_
Totals of British }	3,766	1,020,703	486	107,018	934	107,882	174	18,055	4,700	1,128,585	660	125,07
Vessels		4	,252			1,108				5	360	
TOTAL { Tons		1.127	,721		125,937				1	1,253	.658	
	-m=	-			CLEARED.							
** ** * * ***		T	1 -		<u> </u>			i -	Τ.	1000		Γ
United Kingdom British Possessions:	5	12,048	_	_	_	-		-	5	12,043	_	-
North America	8	10,145	1	1,178	-	-	-	-	8	10,145	1	1,17
West Indies	137	108,407	21	14,940	41	20,944	9	8,262	178	129,351	30	23,20
Other British (Possessions (a)	25	38,233	-	-	ı	1,967	-	-	26	40,200	-	-
"Internal Trade"(b)	1,113	568,860	50	40,853	259	96,233	20	5,136	1,372	665,093	70	45,98
Foreign Countries: Danish Ports	1,604	60,817	41	21,167	248	6,012	26	3,480	1,852	66,829	67	24,64
Dutch "	58	3,216	392	5,426	41	964	38	834	99	4,180	430	6,26
French "	367	170,684	38	12,600	771	28,441	8	7,498	1,138	199,125	46	20,09
United States	8	1,195	3	1,714	1	198	10	1,859	4	1,393	13	3,66
Hayti and San d Domingo.	1	23	-	-	12	325	2	20	13	348	2	:
TOTALS OF BRITISH }	3,321	978,628	546	97,908	1,874	155,084	113	27,084	4,695	1,128,70	659	124,9
Vessols			3,867		1	1,487					5,354	
TOTAL Tons	1	1,07	1,531'		182,168				1,258,699			

⁽a) So described in the original returns.
(b) i.e. trade between the several Presidencies of the Colony.

No. 11.—Number and Tonnage of Vessels Entered and Cleared at each Port, with Cargoes and in Ballast, during the Year 1908.

			ENT	PERED.	<u>. ·</u>				CLE	ARED.		
Ports.	WITH C	CARGOES.	In Ba	LLAST.	То	TAL.	With C	ARGOES.	In Ba	LLAST.	То	TAL.
	Vessels.	Tons.	Vessels.	Tons.	Vessels.	Tons.	Vessels.	Tons.	Vessels.	Tons.	Vessels.	Tons.
Antigua : St. John's	379	340,853	23	20,572	402	361,425	336	315,448	67	45,989	403	361,437
St. Christopher : Basseterre Sandy Point	704 65	268,522 423	191 6	9,309 24	895 71	277,831 447	876 32	284,535 · 193	78 11	28,036 53	954 43	312,571 246
Nevis: Charlestown	95	35,424	13	309	108	35,733	63	1,092	8	87	71	1,179
Anguilla : Forrest Road	472 152	2,140 1,478	322 194	851 1,008	794 346	2,991 2,486	241 102	1,821 762	506 293	1,258 1,636	747 395	3,079 2,398
Dominica : Roseau Portsmouth	324 71	342,066 2,121	23 56	27,629 1,428	347 127	369,695 3,549	270 90	323,487 2,040	69 45	45,191 2,678	339 135	368,678 4,718
Montserrat : Plymouth	323	128,355	85	63,911	408	192,266	268	136,946	136	55,260	404	192,206
Virgin Islands : Road Harbour West End	946 721	4,470 1,869	136 59	757 139	1,082 780	5,227 2,008	867 722	3,326 1,881	216 58	1,853 127	1,083 780	5,179 2,008
TOTAL	4,252	1,127,721	1,108	125,937	5,360	1,253,658	3,867	1,071,531	1,487	182,168	5,354	1,253,699

No. 12.—TOTAL VALUE of the IMPORTS (a) and EXPORTS (a) of MERCHANDISE and of BULLION and SPECIE into and from all the PRESIDENCIES of the COLONY in each of the Years 1906, 1907, and 1908.

						IMPORTS. (a)		Exports. (a)				
	Yı	EARS.			Merchandise.	Bullion and Specie.	Total.	Merchandise.	Bullion and Specie.	TOTAL.		
1906				'	£ 420,752	£ 3,000	£ 423,752	£ 379,249	£ 12,905	£ 392,154		
1907			•••		504,174	13,250	517,424	520,756	9,623	530,379		
1908	•••				560,678	6,915	567,593	511,615	24,697	536,312		

(a) Including "Internal Trade" (i.r., the trade between the several Presidencies of the Colony), as follows:-

	٠				VALUE OF INTERNAL TRADE.				
	1 2	ARS.			Imports.	Exports.			
1906					16,501	12,946			
1907		••		••	17,434	13,516			
1908		••	••		20,843	18,845			

No. 13.—TOTAL VALUE of IMPORTS (a) and EXPORTS (a) (including BULLION and SPECIE) into and from EACH PRESIDENCY of the LEEWARD ISLANDS in each of the Years 1906, 1907, and 1908.

		Imports. (a)		Exports. (a)			
Presidencies,	1906.	1907.	1908.	1906.	1967.	1908.	
Antigua	£ 132,763	£ 168,396	£ 179,532	£ 95,971	£ 174,972	£ 183,075	
St. Christopher-Nevis	158,818	180,347	186,186	160,195	189.903	188;770	
Dominica	103,224	128,650	153,114	106,246	124,234	112,013	
Montserrat	22,507	32,756	40,132	23,982	35,183	45,304	
Virgin Islands	6,440	7,275	8,629	5,760	6,027	7,150	
TOTAL LEEWARD ISLANDS	423,752	517,424	567,593	392,154	530,372	536,312	

⁽a) Including "Internal Trade" (i.e., the trade between the several Presidencies of the Colony) for particulars of which, see note (a) to the previous Table.

No. 14.—Total Value of Imports (a) and Exports (a) (including Bullion and Specie) from and to ZACH COUNTRY, distinguishing the EXPORTS of DOMESTIC and OTHER PRODUCE, during the Year 1908.

	······						Exports. (a)	
Countr	IES.				Imports. (a)	Produce of the Leeward Islands.	Produce of Other Countries.	TOTAL.
United Kingdom	•••				£ 225.773	£ 148,402	£ 10,759	£ 159,161
British Possessions : North America					37,014	246,175	335	246,510
Bermuda			•••		_	482	-	482
West Indies : Barbados					29,854	4,049	1,477	5,526
Trinidad					٦,471	2,653	2,612	5,265
Jamaica					500	_	14	14
Windward Islands					4,829	340	101	441
"Internal Trade"					20,843	9,396	9,449	18,845
Demerara		•••			5,220	54	33	87
Other British Possession	s (b)				(c) 19,088	901	2,303	3,204
Total Brit	ısн Р	ossussi	:0NS (a	ı)	120,819	264,050	16,324	280,374
TOTAL BRIT	ısı F	EMPIRE	(a)		346,592	412,452	27,083	439,535
Foreign Countries : Sweden		<i></i>				642	_	612
Danish Ports	•••	•••	•••	•••	7,373	7,597	38	7,635
Germany	•••	•••	•••	•••	1,270	65	-	65
Dutch Ports	•••	•••	•••	•••	6,717	2,149	5,035	7,184
Belgian "	•••	•••	•••	•••	503	-	- 1	
French "	•••	•••	•••	•••	3,497	3,184	5,813	8,997
Algeria	•••	•••	•••	•••	s	_	-	_
Portuguese Ports		•••	•••	•••	87	-	-	
Spain	•••	•••	•••	•••	60	-	-	
Austria-Hungary		•••		•••) 34 }	-	_	
Switzerland		•••		•••	31	_	_	
United States	•••	•••		•••	201,350	44,771	27,474	72,245
Cuba	•••	•••		•••	_	-	9	9
San Domingo	•••	•••	•••	•••	71			
Total Fo	REIG	n Coun	TRIES		221,001	58,408	38,369	96,777
]	Тота	ı. (a)		•••	567,593	470,860	65,152	536,312

(a) Including "Internal Trade" (i.e., the trade between the several Presidencies of the Colony).
 (b) So described in the original returns. (a) Mainly "whale oil" (£15,967) imported into Dominica for transhipment.

X = 4

No. 15.—QUANTITIES and VALUE of PRINCIPAL ARTICLES (including BULLION and SPECIE) IMPORTED from VARIOUS COUNTRIES (exclusive of "Internal Trade") during the Year 1908.

ARTICLES, AND COUNTRIES WHENCE IMPORTED.	Quantities.	Value.	ARTICLES, AND COUNTRIES WHENCE IMPORTED.	Quantities.	Value.
Bacon and Hams:	Lbs.	£	Coffee:	Lbs.	£
United Kingdom	13,105	623	United Kingdom	272	7
British Possessions	2,275	87 1,176	British Possessions	9,656 18,779	165 332
United States Other Foreign Countries	36,686 513	21	Foreign Countries	10,113	
Total	52,579	1,907	Total	28,707	504
Beef (Salted and Dried):	Lb×.				
United Kingdom	800	9	Cotton, Woollen, Linen,		
British Possessions	5,055	89	&c., Manufactures (i.e.,		
United States Other Foreign Countries	164,950 902	2,954 17	all made material) : (a) United Kingdom		65,676
Other Poleign Countries			Barbados	_	2,969
Total	171,707	3,069	Other British Possessions	-	142 4,406
Beer and Ale :			United States Other Foreign Countries	=	311
United Kingdom		2,039	_		
British Possessions	-	193	Total	-]	73,504
Foreign Countries		196			
Total	- (2,428	Drugs, Chemicals, and		
Doolen and Dulmies			Surgical Appliances: United Kingdom	_	4,067
Books and Printed Matter (including Maps,	ļ		British Possessions		436
Pictures, &c.):	1		United States	-	1,859
United Kingdom		$^{1,571}_{332}$	Other Foreign Countries		31
British Possessions Foreign Countries	_	332 554	Total	-	6,393
Total		2,457			*
			Earthen and Glass Wares:		
Boots and Shoes: United Kingdom	_	3,320	United Kingdom	- 1	2,886
British Possessions	_	417	British Possessions	_	232
United States		7,228	Foreign Countries		1,577
Other Foreign Countries		119	Total		4,695
Total	_	11,084			سسب ومن
n	7)		Bricks and Tiles: United Kingdom	No. 91,069	314
Bread and Biscuits: United Kingdom	Barrels.	15	Barbados	5,206	21
British Possessions	727	632	Dutch Ports	15,000	95
United States	19,834 41	11,474	Total	111,275	430
Other Foreign Countries		36			
Total	20,610	12,157	Fancy Goods, Toys, &c. :		
Butter and Olcomar-			United Kingdom	_	2,978
garine:	Lbs. 25,192		British Possessions	-	132
United Kingdom British North America	25,192 19,329	1,449	United States Other Foreign Countries		1,765 119
Other British Possessions	9,345	$1,246 \\ 251$		-	
Danish Ports	12,888	894	Total	_	4,994
United States Other Foreign Countries	184,442 2,934	3,984 214	Fish:		
			Dried:	Civis.	
Total	254,130	8,038	United Kingdom British North America	15,720	70 16,234
			Barbados	1,994	2,275
Cement:	Barrels.		Other British Possessions	1 119	-1
United Kingdom	1,072 435	614 308	United States Other Foreign Countries	1,119 83	1,687 135
British Possessions Foreign Countries	430 815	308 615	m		
Total	2,322	1,537	Total	18,967	20,405
			Pickled Herrings:	Barrels.	
Cheese:	Lbs.		British North America	4,401	4,446
United Kingdom	2,374	94	Other British Possessions Foreign Countries	121 54	129 60
British North America Other British Possessions	28,140 390	955 15			
Foreign Countries	15,160	548	Tota)	4,576	4,635
Total	16,061	1,612	Flour of Wheat:	· · · · · · · · · · · · · · · · · · ·	
Coal:	Tons,		United Kingdom	-	1.4.15
United Kingdom	869	1,408	Danish Ports		1,448 1,419
British Possessions	201	353	French Ports	-	115
Foreign Countries	139	272	United States		59,167
Total	1,209	2,033	Total		62,200

(a) No further details are available.

No. 15.—QUANTITIES and VALUE of PRINCIPAL ARTICLES (including BULLION and SPECIE) IMPORTED from VARIOUS COUNTRIES (exclusive of "Internal Trade") during the Year 1908—continued.

ARTICLES, AND COUNTRIES WHENCE IMPORTED.	Quantities.	Value.	ARTICLES, AND COUNTRIES WHENCE IMPORTED.	Quantities.	Value.
Furniture :		£	Machinery and Agricul-		£
United Kingdom	- 1	1,089	tural Implements:	1	10.400
British Possessions United States	_	469 513	United Kingdom British Possessions	=	13,239 266
Other Foreign Countries	_	318	French Ports	- 1	3
mak-1		0 200	United States		2,442
Total		2,389	Total		15,950
Frain:					
Corn and Wheat: British Possessions	Bushels. 614	157	Manures (including bones.		
United States	32,837	7,440	horns, &c.):	ì	
Other Foreign Countries	89	22	United Kingdom Barbados	_	8,475 $2,456$
Total	33,540	7,619	United States	=	1,111
2000	0.,0.0		Other Foreign Countries		92
Rice :	Lbs,		Total	_	12,134
United Kingdom	1,605,409	9,312			
British Possessions Foreign Countries	97,520	700 200	Meal (Corn), (including Maize Flour):		
Foreign Countries	26,940	200	British Possessions	_	174
Total	1,729,869	10,212	Danish Ports	-	135
*			United States		18,085
Haberdashery and Mil- linery (i.e., made Cloth-			Total	_	18,394
ing, Hats, Gloves. &c.):			011		
United Kingdom British Possessions	_	36,443 1,604	Oil : Kerosine :	1	
United States	_	1,804	British Possessions	_	158
Other Foreign Countries	–	588	United States	- 1	5,736
Total		39,968	Total		5,894
Oluthing and Clath Autialan					
Clothing and Cloth Articles Imported by the Govern-			Olire:	Gallons.	
mant ·			United Kingdom British Possessions	190	75
United Kingdom United States	_	436 32	United States	529 11,448	94 1,770
			Other Foreign Countries	170	62
Total	_	468	Total	12,337	2,001
Hardware:	T				<u> </u>
United Kingdom Barbados	-	18,373	Whale: (a)	Gallons,	
Other British Possessions		958 1,666	Whale: (a) British Possessions	118,286	15,967
United States	-	4,258			
Other Foreign Countries		641	Oilmeal and Oil Cake:	Lbs.	
Total		25,896	United Kingdom	20x. 896	7
			Barbados	57,460	262
Lard: United Kingdom	Lbs.		United States	1,427,019	5,991
Barbados	3,400	69	Total	1,485,375	6,260
United States	195,403	3,451	1		
Other Foreign Countries	1,274	33	Paint: United Kingdom		1,066
Total	200,135	3,555	British Possessions	=	50
Conthou and C-331		J	Foreign Countries	-	243
Leather and Saddlery: United Kingdom		9 160	Total		1,359
British Possessions	=	2,160 155	1		
Foreign Countries	-	642	1		
		i	Paper and Stationery: United Kingdom	_	2,267
Total		2,957	British Possessions	-	362
Tinon Monnes			United States	-	1,774
Linen Manufactures (see under "Cotton, &c.			Other Foreign Countries		21
Manufactures").			Total		4,424
Live Stock :	37.		Doub	7.	
Barbados	No. 27	815	Pork: British Possessions	Lbe, 16,668	326
Dutch Ports	j I	5	United States	680,465	12,266
United States	71	3,197	Danish Ports	2,941	59
United states		1			
Total	99	4,017	Total	700,074	12,651

⁽a) Stated to be in transit, and nominally imported from British Possessions.

No. 15.—QUANTITIES and VALUE of PRINCIPAL ARTICLES (including BULLION and SPECIE) IMPORTED from VARIOUS COUNTRIES (exclusive of "Internal Trade") during the Year 1908—continued.

ARTICLES, AND COUNTRIES WHENCE IMPORTED.	Quantities.	Value.	ARTICLES, AND COUNTRIES WHENCE IMPORTED.	Quantities.	Value.
Railway and Tramway	į į	£	Tobacco-cont.		£
Materials:			Manufactured (including	ļ	
United Kingdom	-	1,057	Cigars and ('igarettes):	į	1,448
British Guiana Foreign Countries		391 530	United Kingdom British Possessions	_	194
roreign Countries		000	Foreign Countries	_	505
Total	· ·	1,978	1 oronga commisso		
		·	Total	-	2,147
Rope, Cordage and Naval			Wine:		
Stores:	!	200	United Kingdom	-	1,424
United Kingdom British North America	1 - 1	839 1,338	British Possessions Foreign Countries	_	810 208
Other British Possessions	1 = 1	70	Foreign Countries		
Foreign Countries	-	544	Total	-	2,442
Total		2,791			
			Wood and Timber:	İ	
Goom .			Shooks:		322
Soap : United Kingdom	Lhs. 384,115	3,618	United Kingdom British North America	= 1	886
British North America	58,226	5,010 565	Barbados	_	4
Other British Possessions	32,699	333	United States	[840
Foreign Countries	75,936	674	<u>}</u>		
Total	550,976	5,190	Total	-	2,052
		===			
Spirits:			Hoops and Shingles:	[000
Brandy, Gin, Rum, and	n can		United Kingdom	- 1	202 1,200
Whiskey: United Kingdom	Proof Gallons. 13,745	5,072	British North America Demerara		1,200
United Kingdom British Guiana	28,032	2,384	Other British Possessions	_	222
Other British Possessions	1,344	577	Foreign Countries	- 1	57
Dutch Ports	20,475	3,375			
Other Foreign Countries	1.077	274	Total	_	3,489
Total	64,723	11,682	1οαι		
		-	Pitch Pine :	Fcet.	
Sugar Products, &c.: (b)	1		Trinidad	59,232	707
United Kingdom	-	1,583	Barbados	181,793	2,374
British Possessions	-	125	United States	939,073	8,072
Foreign Countries		183	Danish Ports	18,994	284
Total	-	1,891	Total	1,199,092	11 497
			Total	1,155,052	11,437
Sugar:	Lbs.				
United Kingdom	42,396	322	White Pine and Spruce:	Feet.	
British Possessions United States	74,714 505,520	520	British North America	622,908	3,252
Other Foreign Countries	115,420	4,018 1,024	Other British Possessions	116,594	1,012
w.o.g.i committee		1,021	United States	574,432	4,499
Total	738,050	5,884	Other Foreign Countries	49,306	584
		_ =	Total	1,363,240	9,347
Tea:	Lhx.		10001	1,000,210	7 1666
United Kingdom British Possessions	14,218	919	- 1		
Foreign Countries	619	39 18	Woollen Manufactures	į	
~			(see under "Cotton, &c. Manufactures").	ļ	
Total	15,153	976		İ	
			Bullion and Specie:		
Tobacco :			United Kingdom		1,700
Unmanufactured:	Lbs.		Windward Islands		4,003
United Kingdom	505	16	Total		5,703
United States	108,793	2,979		į	0,100
Other Foreign Countries	168		TOTAL VALUE OF ALL)		
Total	100 400	0.00*	ARTICLES IMPORTED	/ > ~-	10 850
10tal	109,466	2,995	(INCLUDING BULLION	(a) £5	46,750

⁽a) Exclusive of "Internal Trade" (i.e., trade between the several Presidencies of the Colony), valued at £20,843.
(b) Sic in original.

No. 16.—QUANTITIES and VALUE of PRINCIPAL ARTICLES of DOMESTIC PRODUCE EXPORTED to VARIOUS COUNTRIES (exclusive of "Internal Trade") during the Year 1908.

ARTICLES, AND COUNTRIES TO WHICH EXPORTED.	Quantities.	Value.	ARTICLES, AND COUNTRIES TO WHICH EXPORTED.	Quantities.	Value.
Bay Leaves (including Maubee Bark): British Possessions United States Total	= -	£ 24 684 708	Limes and Lime Juice: United Kingdom British North America Other British Possessions United States Other Foreign Countries		£ 37,158 2,107 316 18,239 9
Cocoa: United Kingdom British North America British West Indies Foreign Countries	Lbs. 831,721 51,582 41,983 150,298	22,919 1,424 1,159 4.148	Total Live Stock : Cattle : British Possessions		57,829
Total	1,075,584	29,650	Danish Ports Other Foreign Countries	=	2,408 369
Coffee: United Kingdom British Possessions	Lbs. 720 1,018	18 25	Total		3,464
Total	1,738	43	Molasses : United Kingdom	Punchcons.	0.101
Cotton, Raw: United Kingdom French Ports Other Foreign Countries	Lbs. 1,043 247 21,400 10,000	(a) 67,851 1 070 504	British North America United States Other Foreign Countries	569 5,208 2,575 123	2,131 19,229 9,458 430
Total	1,074,647	69,425	Total	8,475	31,248
Essential Oils and Essences: United Kingdom British North America United States	Gallons. 150 — 128	4,178 2 878	Spirits: Rum: United Kingdom Dutch Ports	Proof Galls. 29,997 415	2,020 30
Total	278	(b) 5,058	Total	30,442	2,050
Fruit and Vegetables, Fresh: United Kingdom British Possessions Foreign Countries Total		1,277 1,988 1,225 4,485	Sugar: United Kingdom British North America United States	Tons. 158 22,019 1,251	1,749 222,655 11,900
Hides and Skins: United Kingdom British Possossions United States Other Foreign Countries		256 297 1,731 785	Other Foreign Countries Total	23,572	287,627
Total		8,019	TOTAL VALUE OF ALL ARTICLES OF DOMESTIC PRODUCE EXPORTED.	(v) £46	31,464

⁽a) Includes £2,134, for which the quantity is not stated in the original trade returns.
(b) Includes £241, for which the quantity is not stated in the original trade returns.
(c) Exclusive of "Internal Trade" (i.a., trade between the several Presidencies of the Colony), valued at £2,396.

No. 17.—RATES and AMOUNT of CUSTOMS DUTIES levied on PRINCIPAL DUTIABLE ARTICLES IMPORTED into each PRESIDENCY during the Year 1908.

				LEVIED IN THE YEAR 19		Amount
PRINCIPAL DUTIABLE ARTICLES.	Antigua.	St. Kitts- Nevis.	Dominica.	Montserrat.	Virgin Islands,	RECEIVED.
IMPORT DUTIES.	. ,					
Boots and Shoes ad val.	$s. d.$ $13\frac{1}{3}\%$	s. d. 11% Butter	12½%	s. d. 13⅓ %	s. d. 10°/。	£ 1,209
Butter and Oleomargarine $\left. \begin{array}{c} per \\ 100 \ Lbs. \end{array} \right.$	12 6	10s.; Other.	10 0	12 6	5 0	1,082
Cottons, Woollens, Linens, &c. (i.e. all ad val. made material) ad val.	131 %	[5s. 6d.	! 12} °/。	13} %	10 %	7,659
Fish, Dried per Cwt.	1 8	1 8	2 6	2 3 {	4 2 per 100 lbs.	} 1,757
Flour, Wheaten per Barrel of 196 lbs.	} 6 8	6 0	6 0	6 8	3 0	14,963
Grain: Rice per 100 Lbs.	2 9	Per Cwt.	2 6	3 1½	2 1	1,522
Haberdashery and Millinery (i.c.) ad ral.	13} %	11 %	12½ °/。	13¦ %	10 °/。	4,217
Hardware,	13} %	11 %	12½ °/。	131 %	10 °/。	2,228
Meal (Cornmeal and Maize Flour) per Barrel	2 8	2 3	3 0	3 0	(a) 2 0	2,445
Oil, Kerosene or Petroleum $\begin{cases} per cuse \\ of 8 \\ Imp. Galls. \end{cases}$	2 0	2 0	(b)2 6	2 3	1 6	1,837
Pork per:00 Lbs.	6 3	4 8	4 2	6 3	4 2	2,105
Soap: Scented and fancy ad val.	25 °/。	11 %	20 °/。	30 °/ ₀	10 °/°)
Other per 100 Lbs.	6 3	4 6	4 2	4 2	4 2	1,249
Spirits: Brandy per Gall.	10 0	8 0	5 0	7 6	2 0	332
Gin "	5 0	5 0	4 2	6 3	2 0	4,762
Rum ,,	4 4	4 4	4 2	4 10}	2 0	. 8,730
Whiskey "	10 0	6 6	4 6	6 9	3 0	3,153
Tobacco: Unmanufactured: If in packages containing not per Lb. less than 500 lbs per Lb.	1 0	0 11	. o 9	1 0	0 6	, ,,,,,
If in packages containing less (than 500 lbs "	2 8	2 2	2 0	3 0	0 6	5,227
Manufactured: Cigars ,,	If of less value than 6s. per 100, 3s; Other, 5s.	If of, or under the value of 6s. per 100, 2s. 9d.;	" Long Toms," 1s. 6d.; Other, 5s.	If of, or under the value of 6s. per 100, 3s.;	" Long Toms," 1s.; Other, 1s. 6d.	138
Cigarettes ,,	3 4	Other,5s, (2 9	2 6	Other, 5s. 3 9	1 3	1,226
Other Manufactured Tobacco ,,	3 4	2 11	2 6	3 4	1 6	379
Wine ad ral.	331 %	25 °/。	(a)25 °/ _c	37½ °/。	15 °/。	524
Wood and Timber:	, (White)			
White Pine and Spruce $\left\{egin{array}{ll} per \\ 1,000 & Ft. \\ 1 & in. \ thick \end{array}\right.$	8 4	Pine, 8s. 4d.;	8 4	9 41	Free.	556
Pitch Pine "	12 6	Spruce, 7s.	12 6	12 6	Free.	720
Total An	OUNT OF	DUTY REC	EIVED ON	ALL ARTICLES	s Imported	85,184

Note.—Goods (other than Rum) being the growth, produce, or manufacture of, or raised in, any of the Leeward Islands were admitted into any other of the islands, duty free.

(a) If in quantities of less than 50 lbs., \$d\$. per lb.

(b) When imported otherwise than in cases, \$d\$. per gallon.

(c) Claret in wood, or other packages containing more than one quart, the declared value of which does not exceed \$5 for \$45\$ gallons, is rated at \$6d\$. per g llon.

No. 18.—RATES and AMOUNT OF CUSTOMS DUTIES levied on all DUTIABLE ARTICLES EXPORTED from the Presidencies of St. Christopher-Nevis, Dominica, Montserrat, and the Virgin Islands during the Year 1908.

PRESIDENCY.	Artioles,	RATES OF EXPORT DUTY LEVIED DURING THE YEAR 1908.	AMOUNT RECEIVED AND PAIL INTO THE TREASURY DURING THE YEAR ENDED 31ST MARCH, 1909.
St. Christopher- Nevis	EXPORT DUTIES. Sugar: On every Hogshead not exceeding 42 inches truss " Tierce not exceeding 30 inches truss " Barrel " Ton otherwise packed	s. d. 4 8 3 2 0 6½ 4 8	2,735
į	Rum per 100 Gallons	3 6	j
{	Bay Leaves per 100 Lbs.	1 3	1
	Canoe Shells Each	1 0	.
	Citrate of Lime per Cwt.	1 3	
	Cocoa per 100 Lbs.	1 0	.
	Coffee	1 6	,
i	Essential Oils:		i, 1
1	Bay ner Gallon	6 0	
	Other kinds: if expressed or equelled " if otherwise extracted "	$egin{array}{ccc} 3 & 0 \\ 1 & 0 \end{array}$	
	Farine Manioc per Bushel	0 3	!
į	Fruit, Fresh :		1 (
İ	Bananas per 100 Bunches	2 1	
ŀ	Limes per Barrel ,, per Box (a)	$\begin{array}{cc} 0 & 1 \\ 0 & 0\frac{1}{2} \end{array}$	1
	Oranges per Barrel , per Box (a)	0 3 0 1 <u>1</u>	<u>'</u>
Jominica {		• •	2,171
Jominica {	Fruit, Preserved: Limes, Pickled per Barrel Tamarinds ,,	0 6 1 0	-,
1	Fruit-jams and Fruit-jellies per 100 Lbs.	4 2	
	Ginger per Barrel	0 6	
	Hides and Skins :		
	Cattle Each	0 3 0 3	a l
į	·		
	Lime Juice: Concentrated per Gallon	0 13	
	Raw per 10 Gallons	0 13	
-	Live Stock, Horned Cattle per Head	6 0	
1	Starches per 100 Lbs.	1 0	
}	Turtle Shell per Lb.	0 6	
	Wood:		
1	Firewood per Cord	1 0	
(Logwood ,,		,
(Bay Leaves per 100 Lbs.	1 0	1
į	Cants, felloes and naves per Dozen	0 3	
	Citrate of Lime por Cut.	1 0	
l	·	2 1	
į	Cocoa and Coffee per 100 Lbs.	2 I	
Montserrat	Cotton · Sea Island or other long staple varieties , Short staple varieties ,,	4 2 2 1	See next page.
İ	Corn per Bushel	0 2	
ļ	Essential Oils:		
ļ	Bay per Gallon Other kinds: if expressed or equelled ,,	2 0 1 6	İ
į	if otherwise extracted ,,	0 6	ļJ

16189

X 7

No. 18.-Rates and Amount of Customs Duties levied on all Dutiable Articles Exported from the Presidencies of St. Christopher-Nevis, Dominica, Montserrat, and the Virgin Islands during the Year 1908—continued.

PRESIDENCY,	Articles.	RATES OF EXPORT DUTY LEVIED DURING THE YEAR 1908.	AMOUNT RECEIVED AND PAIL INTO THE TREASURY DURING THE YEAR ENDED 31ST MARCH, 1909
	EXPORT DUTIES.—Cont.		£
	Fruits and Vegetables, Fresh: Bananas and Plantains per 100 Bunches	s. d. 2 1	~
	Limes and Oranges per Barrel	0 2	
	" Feet, per 100 Boxes	2 1 0 2	
	Sweet Potatoes per Barrel All other kinds in boxes per 5 Cubic Feet	$0 \overset{\circ}{2}$	
,	Hides and Skins :		
	Cattle Hides Each All other Skins per Dozen	$\begin{array}{ccc} 0 & 3 \\ 0 & 3 \end{array}$	
	Lime Juice :		}}
	Concentrated per 100 Gallons Raw ,,	8 4 0 10	
	Limes, Pickled per Barrel	0 6	
	Live Stock: (a)	-	11
	Asses Each	2 0 6 0	
	Goats ,,	0 4	li
Montserrat—	Horses ,,	5 0 7 6	
cont.	Pigs, Sheep ,,	0 6 0 6	833 (b)
	300 21 11	2 1	[
		0 6	
		0 1	l i
	Peas and Beans per Bushel	1	
	Poultry per Dozen	0 3	1
	Starch (Arrowroot, Sago, Tapioca, Cassava. and all similar Starches and preparations of the same) per 100 Lbs.	1 01	
	Sugar : Per Hogshead (over 32 inches truss) ,, Tierce (over 28 inches and less than 32 inches).	2 6 2 0	
	" Cask (less than 28 inches)	1 0	
	Syrup per 100 Gallons	4 2	
	Tanarinds per Barrol	0 2	
	Building Lime ,,	0 3	h
	Charcoal ,,	0 2	
	Hardwoods per 1,000 Feet, 1 inch thick	6 3	11
	Live Stock :		
Vimera I beard	Asses per Head Bulls, Cows, or Oxen ,,	8 0	368
Virgin Islande	Calves, not more than 9 months old ,, Goats or Kids	4 0 0 3	
	Hogs and Pigs (other than sucking) Horses, Mules, or foals of either sex Pigs (sucking), Sheep or Lambs	1 0 6 0 0 6	
	Sweet Polatoes, Yams, and Tanniers per 100 Lbs.	0 6	11
	Wrecked Goods ad val.	10°/ _o	11

Note.—No Export Duties were levied ir the Presidency of Antigua.

(a) Sucking animals (not exceeding six months old), with their mothers, Free.

(b) Total amount paid into the Treusury on account of all Export Duties collected in Montserrat during the year ended 31st March, 1909.

No. 19.—AMOUNT DEPOSITED in and WITHDRAWN from the GOVERNMENT SAVINGS BANKS of the several Presidencies in each of the Years 1906, 1907, and 1908, with the Number of Depositors and Amounts standing to their Credit at the end of each of those Years.

			AMOUNT.	
Presidency.	Number of Depositors at end of Year.	Deposited. (a)	Withdrawn,	Standing to credit of Depositors at end of Year, including Interest credited.
		1	906.	
Antigua (b)	1,743 598 521 142 96	£ 17,711 9,297 3,334 2,169 414	£ 16,416 7,859 2,488 2,132 258	£ 39,994 17,527 9,174 3,092 318
		1	907.	
Antigua (b)	2,056 636 577 197 97	£ 19,808 9,184 5,399 3,478 314	£ 13,584 7,417 3,169 2,691 248	#46,218 19,294 11,401 3,879 384
		1	908.	
Antigua (b)	1,939 646 618 171 99	£ 17,321 9,189 4,707 3,370 290	£ 19,032 7,786 3,237 2,071 275	44,507 20,193 12,874 4,174 408

Note.—The rate of interest allowed is 2½% in Montserrat and Virgin Islands, and 3% in all the other Presidencies.

(a) Including interest credited.

(b) The figures are for the 12 months ended 31st March of the year following that stated.

No. 20.—NUMBER of POST OFFICES and REVENUE and EXPENDITURE of the POST OFFICE in the COLONY of the LEEWARD ISLANDS, in each of the Years 1906, 1907, and 1908.

Years,						Number of Post Offices.	Revenue.	Expenditure,
1906 1907 1908						36 37 38	£ 5,372 6,689 6,520	£ 3,384 4.518 5,357

No. 21.—ESTIMATED NUMBER of LETTERS, &c., RECEIVED from and DESPATCHED to PLACES ABROAD, distinguishing each PRESIDENCY, in each of the Years 1906, 1907, and 1908.

Presidency,		RS AND POST CARDS.	Papers A	ND Books.	Parc	els.
	Received	l. Despatched	Received.	Despatched.	Received.	Despatched.
			19	06.		
Antigua	No. 96,386 112,08' 87,58: 26,18' 4,73' 326,976	105,664 84,167 24,548 4,004	No. 56,101 56,965 52,443 9,119 4,540 179,168	No. 19,841 8,547 9,792 1,140 320 39,640	No. 3,292 3,019 1,765 472 169 8,717	No. 605 434 241 111 19

16189 X 8

No. 21.—ESTIMATED NUMBER of LETTERS, &c., RECEIVED from and DESPATCHED to PLACES ABROAD, distinguishing each PRESIDENCY, in each of the Years 1906, 1907, and 1908—continued.

Presidency			AND POST RDS.	PAPERS A	ND BOOKS.	PAR	OELS.
		Received.	Despatched.	Received.	Despatched.	Received.	Despatched.
				19	07.		
Antigua St. Christopher-Nevis		No. 99,623 120,751 69,992 34,446 4,802	No. 93,827 95,308 69,095 17,336 3,755	No. 53,009 61,463 51,168 9,247 4,287.	No. 15,941 9,616 9,308 2,373 188	No. 3,204 3,130 2,171 856 141	No. 685 433 274 125 24 1,541
				190	08.		
Aptigua St. Christopher-Nevis Montserrat Virgin Islands	 , ,	No. 111,246 121,482 72,694 37,044 5,174	No. 106,105 107,830 71,424 35,209 3,613	No. 54,845 52,272 54,877 14,187 4,693	No. 14,394 9,487 10,917 4,040 164	No. 3,292 3,595 2,272 733 140	No. 656 491 277 106 18
Total		347,640	324,181	180,874	39,002	10,032	1,548

No. 22.—NUMBER of MONEY ORDER OFFICES and AMOUNT of MONEY ORDERS ISSUED and PAID, in the Colony of the Leeward Islands, distinguishing COUNTRIES, in each of the Years 1906, 1907, and 1908.

						AM	OUNT OF M	ONEY ORD	ERS				
				Issued	IN THE C	COLONY.		PAID IN THE COLONY.					
Number of Years, Money			I		Issued in								
	Order Offices.	United Kingdom,	The Colony of the Leeward Islands,	Other British Posses- sions.	United States.	All Countries.	United Kingdom.	The Colony of the Leeward Islands,	Other British Posses- sions.	United States.	All Countries.		
1906		8	£ 8,568	£ 2,984	£ 6,157	£ 13,079	£ 30,788	£ 1,390	£ 3,012	£ 3,694	£ 6,327	£ 14,423	
1907		10	7,029	2,883	5,630	4,905	20,447	1,522	3,084	3,394	10,846	18,846	
1908		10	6,363	3,007	4,738	4,022	18,130	1,503	3,345	3,522	12,066	20,436	

Note. - Postal Orders were also Issued and Paid in each of the above-mentioned years, as follows:-

	•	7.				Postal Orders.				
		YEA	RS.				Issued.	Paid.		
1906	 •••						£ 2,643 J	1,686		
1907	 						3,311	2,014		
1908	 			••			4,573	2,292		

No. 23.—Telegraphs.—There is telegraphic communication between the Leeward Islands (exclusive of Montserrat and the Virgin Islands) and Europe and the United States by means of the West India and Panama Telegraph Company's lines and the Direct Cable Co. There were 7 miles of line open in Antigua, 3 in St. Kitts, and 3 in Dominica, at the end of the year 1908.

No. 24—LENGTH of GOVERNMENT TELEPHONE LINES open at the end of each of the Years 1906, 1907, and 1908.

n	LENGTH OF GOVERNMENT TELEPHONE LINES,					
PRESIDENCIES.	1906.	1907.	1908.			
Antigua St. Christopher Dominica	 Miles of Line. 95 52 150	Miles of Wire. 350 256 400	Miles of Wire. 300 256 410			

Note.—There are no telephone lines in operation in Montserrat and the Virgin Islands.

No. 25.—Railways.—It is stated in the Blue Book for the Leeward Islands for 1908-9, that there are two lines of railway of narrow gauge, owned privately, in Antigua. One of the lines, 133 miles in length, is used to convey canes, by steam power, from various estates to the sugar factory at Gunthorpes, and sugar and stores to and from St. John's. The other line, 3½ miles in length, is used to convey canes to Bendal's sugar factory, but is worked by mules.

There are no other railways in the Colony of the Leeward Islands.

AGRICULTURE.—Complete statistics of the acreage and production of crops are not available. For quantities and values of principal articles of Colonial produce exported, see Table No. 16, p. 651.

LIVE STOCK .- Complete Live Stock particulars for the various Presidencies are not available.

No. 26.—AVERAGE PRICES of VARIOUS ARTICLES of USE or CONSUMPTION in each of the Years 1906, 1907, and 1908.

												AVERAGE PRIOES.	
	Articles.												
Beef Beer Butter, Salt Cheese Coffee Eggs Flour, Wheaten		•••							 per	 Barrel	per Lb. per Pint per Tin per Lb. per Lb. per 100 of 196 Lbs.	£ s. d. 0 0 6 0 0 6 0 1 6 0 1 0 0 1 6 0 6 5 1 11 0	
Live Stock : Goats Horned Catt Horses Sheep Swine	ile						 				Each " " " " "	4s. to 8s. 3l. to 10l. 8l. to 20l. 6s. to 15s. 4s. to 1l.	
Milk Mutton Pork Rice Salt Spirits, Brandy Sugar Tea Tobacco, Leaf			 								per Gallon per Lb. " " per Bottle per Lh. "	1s. to 1s. 3d. 0 0 7 0 0 5 0 0 1½ 0 0 1 0 5 0 0 0 1½ 0 2 6 0 2 0	

No. 27.-AVERAGE RATES of WAGES for VARIOUS DESCRIPTIONS of LABOUR in each of the Years 1906, 1907, and 1908.

		RATES OF	WAGES.		
DESCRIPTIONS OF LABOUR.	1906 ar	nd 1907.	1908.		
	In Dominica.	In other Presidencies.	In Dominica.	In other Presidencies.	
Prædial : Men Per Day Women " " Children under 16 ", "	10d. to 1s 3d. 7d. to 10d. 4d.	8d. to 10d, 3d, to 5d, 8d,	10d, to 1s, 3d, 7d, to 10d, 4d,	8d, to 1s, 3d, to 8d, 3d,	
Domestic: Men Por Annum Women , , ,	10 <i>l</i> , to	o 24 <i>l</i> , o 15 <i>l</i> ,		o 25 <i>l</i> . o 20 <i>l</i> .	
Trades: Blacksmit is	1s. 6d. to 3s. 1s. 6d. to 2s. 6d. 1s. 6d. to 2s. 6d. 1s. 6d. to 3s.	1s. 6d. to 2s. 1s. 6d. to 2s. 1s. 6d. to 2s. 2s. to 2s. 6d.	1s. 6d. to 3s. 1s. 6d. to 2s. 6d. 2s. 6d. to 3s. 6d. 2s. 6d. to 3s. 6d.	1s. 6d. to 2s. 1s. 6d. to 2s. 1s. 6d to 2s. 6d. 2s. to 2s. 6d.	

WEST INDIES:-TRINIDAD AND TOBAGO.

No. 1.—Area, and Population of Each Sex, of Trinidad and Tobago, according to the Census taken in each of the Years 1891 and 1901, and as estimated on 31st March 1909.

	AREA.			POPULATION.					
			YEARS.	Males.	Females.	Total.			
Trinidad		Square Miles, 1,754	1891 (census) 1901 .,	108,420 135,820	91,608 119,328	200,028 255,148			
Tobago		114	1891 (census) 1901 ,,	8,640 8,671	9,713 10,080	18,353 18,751			
Тотаі.		1,868	1891 (census) 1901 1909 (estimated)	117,060 144,491 (a) 177,620	101,321 129,408 165,380	218,381 273,899 343,000			

⁽a) On 31st March 1909. The population of Trinidad and Tobago cannot be separately stated.

No. 2.—Total Number of Births, Deaths, and Marriages in each of the Years ended 31st March, 1907, 1908, and 1909.

	YEARS ENDED 31ST MARCH.					Births,	DEATHS.	Marziages.		
1	1907					10,877	7,937	1,164		
1	1908					11,126	8,621	1,498		
1	1909					11,638	7,941	1,361		

No. 3.—Total Number of Indian Immigrants (Coolies) introduced into and sent away from Trinidad at the Public Expense in each of the Years ended the 31st March, 1907, 1908, and 1909.

	YEARS ENDED			1		Indian			
	3187	r Mar	CH.		Men.	Women.	Children,	Тотац.	Emigrants.
1907					1,667	665	170	2,502	783
1908		•••	•••		1,226	494	140	1,860	752
1909					1,665	674	106	2,445	726

No. 4.—Number of Government and State-Aided Schools, and of Scholars on the Rolls and in Average Attendance, together with the Revenue from Government and Voluntary Contributions, in each of the Years ended 31st March, 1907, 1908, and 1909.

Description	YEARS ENDED		Schola	RS ON THE	Rolls.	Average	Revenue.			
of Schools.	31st March.	Schools.	Males.	Femules.	TOTAL.	ATTEN- DANCE,	Government Contributions.	Voluntary Contributions.		
Government }	\ \begin{array}{c c c c c c c c c c c c c c c c c c c		No. 3,937 4,208 4,266	No. 9,159 9,562 9,799	No. 5,145 5,195 5,816	£ 10,463 10,564 10,670	£ 			
State-nided	1907 1908 1909	197 199 201	17,851 18,846 19,355	14,519 15,621 15,787	32,370 34,467 35,142	18,635 19,096 20,797	29,278 30,141 30,919	3,664 3,953 4,619		
TOTAL {	1907 1908 1909	249 251 258	23,073 24,200 24,888	18,456 19,829 20,053	41,529 44,029 44,941	23,780 24,291 26,613	39,741 40,705 41,589	3,664 3,953 4,619		

⁽a) Exclusive of three Colleges for Secondary Education supported wholly or partially by the Government, having 485 students on the rolls in 1908-9.

NUMBER OF PERSONS AI	PREHENDED (or Summonei)			{ 1906-7 1907-8 1908-9	25,017 24,710 22,962
			Number o	r Persons Co	ONVICTED.		NUMBER OF
	YEARS ENDED 31ST MARCH.	For Prædial Larceny.	For other Offences against Property.	For Offences against the Person.	For other Offence	Total.	PERSONS ACQUITTED OR DISCHARGED.
In Inferior Courts {	1907 1908 1909	164 152 129	1,217 1,380 1,229	2,081 2,323 2,347	13,036 12,426 11,087	16,- 98 16,281 14,792	8,339 8,186 7,933
In Superior Courts {	1907 1908 1909	_ _ _	47 54 50	64 76 83	24 30 12	135 160 145	(a) 51 85 (b) 72

⁽a) Including 1 prisoner found to be insune.

No. 6.—TOTAL GROSS AMOUNT of the PUBLIC REVENUE and EXPENDITURE in each of the Years ended 31st March, 1907, 1908, and 1909.

						1907.	1908.	1909.					
		•	 •		-	Years ended 31st Murch.							
REVENUE			 	 	 	£ 765,272	£ 871,201	£ 834,745					
Expenditure (a)	•••		 	 	 	810,474	781,038	855,050					

⁽a) Exclusive of the amount expended from loans on public works, but inclusive of sum: paid into the Sinking Fund.

No. 7.—Gross Amount of the Various Branches of the Public Revenue and Expenditure during the Year ended 31st March, 1909.

BRANCHES OF REVENUE.	Gross Amount.	Branches of Expenditure.	GROSS AMOUNT.
	£		£
Customs Duties (inclusive of Export Duty on)		Governor and Legislature	5.348
Asphalt paid into the Treasury) (a)	310,030	Colonial Secretary and Auditor-General	8,231
Receipts paid into the Immigration Fund :		Receiver-General's Department	10,084
Export Duties	33,884	Registrar-General's Department	4,319
Fees on Indentures	10,100	Chutam : Danautmant	10,046
Cosual Receipts	0.100	Danish and Danish Const.	128
Wharf, Port, Harbour, &c., Dues		Daniel de la constante de la c	29,951
Licences, Excise, and Internal Revenue		Administration of Justice:	20,001
Fees of Court and Office, and Reimbursements	,	Legal Department	14,269
in Aid	64,811	Magistracy	13,737
Post Office	9,237	Military Department	3,744
Railway, Tramroads, and Telegraph Receipts	106,620	Police Department	63,037
Rents of Government property	1	Gaols, Reformatories, and Industrial Schools	17,052
Interest	3 0 1 1	Ecolesiastical	10,528
Land Sales, Royalties, &c	4.7 0.00	IM-read to December and	54,321
Miscellaneous	1.070	Medical Department	22,482
	.,010	1 TT 1 . 1	49,684
		Davida Ifaatsk and Ommanskin.	4,714
		Laboret me December	1,732
		1 to	59,188
		1 D. + ÖM 1 M 1 1 A 11 A 12 1	01,000
			00.000
		1 15	0.001
		Channes on Assessed of Dubble Dubb	00 000
		Public Works:	00,011
		l B	141,688
		1	48,857
		1 117 1 1 1 1 1	
		I D.:	4,00
		Botanic Gardens and Agricultural Department	12,320
		I G	22,368
			0.220
		1 342 . 13	40'=00
		miscellaneous	10,000
Тотаь	834,745	Тотаь	855,050
		Expenditure from Loans on Public Works	63,076

⁽a) The amount collected by the Customs Authorities from the export duty on asphalt was £35,860 during the year ended 31st March, 1909.

⁽b) Including 2 prisoners found to be insane.

No. S.—Total Amount of Public Debt Outstanding on the 31st March in each of the Years 1907, 1908, and 1909, with the Various Rates of Interest payable thereon, together with the Amount standing to the Credit of the Sinking Funds at the end of each of those Years.

Daniel ou formanie	AMOUNT OF PUBL	IC DEBT OUTSTANDIN	G ON 31ST MAR	
RATES OF INTEREST.	1907.	1908,	1909.	
3 per cent	£ 600,000	£ 600,000	£ 600,000	
4 "	439,193	438,893	438,793	
5 "	40,040	36,160	30,000	
TOTAL AMOUNT OF DEBT OUT-	1,079,233	1,075,053	1,068,793	
Amount standing to credit of the Sinking Funds	119,575	135,907	152,350	

No. 9.—Total Number and Tonnage of British and Foreign Vessels Entered and Cleared in each of the Years ended 31st March, 1907, 1908, and 1909.

ENTERED.										CLEARED.						
		ende Arch		Ввітізн.		FOREIGN.		TOTAL.		British.		Foreign.		TOTAL.		
				Vessels.	Tons.	Vessels.	Tons.	Vessels.	Tons.	Vessels.	Tons.	Vessels.	Tons.	Vessels.	Tons.	
1907	•			764	585,733	1,362	315,834	2,126	901,567	769	592,602	1,372	316,333	2,141	908,935	
1908	•	•••	•••	662	592,649	1,724	317,167	2,386	909,816	646	574,915	1,766	314,079	2,412	888,994	
1909	•	•••	•••	652	590,599	1,709	402,299	2,361	992,898	640	587,156	1,727	407,198	2,367	994,354	
·										l			}			

Note.—The number and tonnage of vessels trading between Trinidad and Tobago are not included in the figures given in the table—trade between these Islands being treated as "Coasting" Trade.

No. 10.—Number and Tonnage of Sailing and Steam Vessels of Each Nation Entered and Cleared during the Year ended 31st March, 1909.

				ENT	ERED.	CLEARED.							
Nationalit of Vessels.	of Sailing.			STI	EAM.	Ton	TOTAL.		ING.	STEAM.		Total.	
		Vessels.	Tons.	Vessels.	Tons.	Vessels.	Tons.	Vessels.	Tons.	Vessels.	Tons.	Vessels.	Tons.
British		353	15,241	299	575,358	652	590,599	341	12,580	299	574,576	640	587,156
Russian	•••	8	3,066	_	_	8	3,066	8	3,066	_	_	8	3,066
Swedish		-	_	_	_	_	_			1	1,933	1	1,933
Norwegian	•••	6	4,177	16	13,958	22	18,135	6	4,586	17	15,202	23	19,788
Danish	•••	1	31	23	36,790	24	36,821	-		26	41,758	26	41,758
German	•••	3	3,138	25	46,241	28	49,379	3	3,138	25	45,795	28	48,933
Dutch		11	675	92	152,107	103	152,782	13	789	92	152,336	105	153,125
French	•••	1	67	49	75,521	50	75,588			47	74,478	47	74,478
Spanish	•••	3	1,346	_	-	3	1,346	2	278		-	2	278
Italian	•••	5	3,484	8	22,012	13	25,496	5	3,484	8	22,012	13	25,496
United States	•••	21	11,494	6	5,061	27	16,555	27	14,351	,6	1,776	33	16,127
Venezuelan	•••	1,350	12,666	81	10,465	1,431	23,131	1,362	11,620	79	10,596	1,441	22,216
TOTAL	•••	1,762	55,385	599	937,513	2,361	992,838	1,767	53,892	600	940,462	2,367	994,354

Note.—The figures are exclusive of the number and tonnage of vessels trading between Trinidad and Tobago.

No. 11.—NUMBER and TONNAGE of BRITISH and FOREIGN VESSELS ENTERED and CLEARED from and to Each Country, with Cargoes and in Ballast, during the Year ended 31st March, 1909.

COUNTRIES FROM AND TO	WITH CARGOES,					In Baleast, .				WITH CARGOES AND IN BALLAST.			
WHICH ENTERED OR CLEARED.	Brit	rish.	For	EIGN.	Brit	ısh,	Fort	eign,	Brit	rish.	For	EIGN.	
OBERED.	Vessels.	Tons.	Vessels.	Tons.	Vessels.	Tons.	Vessels.	Tons.	Vessels.	Tons.	Vessels.	Tons.	
	_					ENTE	RED.						
United Kingdom	83	188,773	9	5,951	- 1	-	-	_	83	188,773	9	5,95	
British Possessions: India North America West Indies Guiana Commonwealth of Australia	6 36 347 56 —	12,859 43,901 72,733 88,338	- 1 73 33 1	430 45,850 36,620 258	- 17 2 -	3,054 2,732	- - 9 3 -		6 36 364 58	12,859 43,901 75,787 91,070	1 82 36 1	43 53,01 37,15	
Foreign Countries: Denmark Danish West Indies Germany Holland Dutch West Indies Dutch Guiana French West Indies Portugal Spain Italy Africa (a) United States Porto Rico Other parts of { South America }		118 3,276 	2 1 1 3 41 2 15 - 2 8 - 32 1,123 7	3,189 31 1,366 4,514 62,330 4,131 24,012 — 278 22,012 — 51,938 99 96,502 13,631		1,218 1,023 249 1,506 2,245 1,727 6,490		1,078 2,103 5,441 2,468 1.157 3,487 5,645		1,336 4,299 249 1,506 2,245 118,986 8,738 40,850	2 1 1 3 43 3 22 	3,18 3 1,36 4,51 63,40 6,23 29,53 27 22,01 2,46 53,09 99,98 19,27	
TOTALS OF BRITISH AND OF FOREIGN	611	570,355	1,355	373,221	41	20,244	354	29,078	652	590,599	1,709	402,29	
TOTAL (Vessels Tons		943	966 576		395 49,322			2,361 992,898					
	-					CLEA	RED.						
United Kingdom British Possessions:	15	23,402	2	678	-	_	_	_	15	23,402	2	67	
India North America West Indies Guiana Foreign Countries:	19 370 60	4,319 28,765 144,806 108,500	- 2 73 29	335 43,009 28,248	 7 16 9	11,319 5,590 12,714	- - 3 1	219 1,594	2 26 386 69	4,319 40,084 150,896 121,214	76 30	33 43,22 29,84	
Russia	2 3 3 60 1 1 29 16 1 586	1,652 5,761 1,291 4,628 7,958 100,807 2,789 388 51,974 46,420 3,056	15 10 2 17 45 11 13 2 - 3 51 1 1 - 1 1,290 3 - 1,560	26,060 7,220 1,039 23,058 78,646 1,104 30,830 278 2,352 75,261 43 1,123 — 72,752 5,584 —	1	607 395 	1	299 — — — — — — — — — — — — — — — — — —	3 - 7 - 1 2 - 4 - 64 1 4 1 1 - 36 18 1 1 - 640	2,259 6,156 1,291 4,628 8,204 108,521 2,090 7,992 388 36,348 46,818 3,056	1 1 16 10 2 117 45 1 15 2 1 1 3 566 1 1 1 1,441 3 3 - 1,727	29 26,06 7,22 1,03 28,05 73,64 1,10 81,40 2,35 76,95 4 2,41 5,58 	
TOTAL { Vessels	2,146 931,226				- 221 63,128			2,367 · 994,354					

Note,—Exclusive of the number and tonnage of vessels trading between Trinidad and Tobago.

(a) So described in the original returns.

No. 12.—NUMBER and TONNAGE of VESSELS ENTERED and CLEARED at each PORT, with CARGOES and in Ballast, during the Year ended 31st March, 1909.

	Entered.							CLEARED.					
Ports.	WITH CARGOES.		In Ballast.		TOTAL.		WITH CARGOES.		In BALLAST.		TOTAL.		
	Vessels.	Tons.	Vessels.	Tons.	Vessels.	Tons.	Vessels.	Tons.	Vessels.	Tons.	Vessels.	Tons.	
Trinidad: Port of Spain San Fernando La Brea and Cedros Tobago: Scarborough	1,675 268 5 18	930,922 4,799 6,970 885 943,576	340 38 16 1	30,087 183 18,992 60 49,322	2,015 306 21 19 2,361	961,009 4,982 25,962 945 992,898	273 13 18	900,360 4,298 25,684 884 931,226	202 19 — — — 221	62,629 499 — — — — 63,128	2,044 292 13 18 2,367	962,989 4,797 25,684 884 994,354	

Note: - Exclusive of the number and tonnage of vessels trading between Trinidad and Tobago.

No. 13.—Value of Merchandise and of Bullion and Specie Imported for Home Consumption and for Transhipment, with the Value of Merchandise and of Bullion and Specie Exported and Transhipped in each of the Years ended 31st March, 1907, 1908, and 1909.

YEARS ENDED 31ST MARCH.				HOME CONSU		EXPORTS (including TRANSHIPMENTS).					
•	raus i		0161	MANOI	••	Merchandise.	Rullion and Specie (a).	TOTAL.	Merchandise.	Bullion and Specie.	TOTAL.
1907 1908 1909						£ 2,965,916 3,255,388 2,543,888	£ 154,801 119,436 138,814	£ 3,120,717 3,374,824 2,682,702	£. 2,670,671 3,793,078 2,469,290	· £ 201,654 114,425 30,905	£ 2,872,325 3,907,503 2,500,195

Note.—Exclusive of the value of the trade between Trinidad and Tobago, which is treated as "Coasting" Trade.

For the value of the Transhipments, we the next Table.

(a) Exclusive of bronze.

No. 14.—VALUE of MERCHANDISE and of BULLION and SPECIE IMPORTED for HOME CONSUMPTION and for Transhipment, with the Value of Merchandise and of Bullion and Specie Exported and Transhipped from and to each Country during the Year ended 31st March, 1909.

	_	Imports.			Expo	orts.	
Countries.	For Home Consump- tion.	For Tranship- ment.	Total.	Produce of Trinidad and Tobago.	Produce of Other Countries.	Tranship- ments.	TOTAL,
United Kingdom	£ 913,982	£ 30,066	£ 944,048	£ 381,338	£ 16,988	£ 45,898	£ 444,224
British Possessions: British East Indies , North America , West Indies , Guiana Other British Possessions (a)	112,154 109,940 28,846 28,113 1,604	1,450 177 169 10,726	113,604 110,117 29,015 38,839 1,604	278,103 6,225 1,655 510	2,195 19,051 2,867	10 146 4,187 4,489	10 280,444 29,413 8,511 510
TOTAL BRITISH POSSESSIONS	280,657	12,522	298,179	286,493	28,618	8,782	318,888
TOTAL BRITISH EMPIRE	1,194,639	42,588	1,237,227	667,831	40,601	1.4,680	763,112
Foreign Countries: Denmark Germany Holland Dutch Guiana Belgium France French Guiana Switzerland Spain Italy United States Moxico Venezuela Other parts of South America Other Foreign Countries (a) Ships' Stores	12,180 54,729 24,648 16 1,284 80,919 	6,451 21,658	12,180 61,180 40,201 16 1,284 83,213 340 3,732 10,993 38,147 5,385 3,682 717,150 3,504 423,903 10,026 21,380	3,046 46,780 33,860 111 2,219 416,545 6 7 3,613 6,32 9,266 713,128 637 488 4,605 97 65	8,863 159 478 37,676 224 — 774 — 307 161,824 — 1,408 54,526 479 765 .3,973	36,844 757 422 22,898 49,899 4,901 99,816 83 39	3,046 91,937 34,776 1,011 2,219 470,619 230 — 7 4,387 632 9,573 923,851 — 6,946 154,830 5,167 901 20,951
TOTAL FOREIGN COUNTRIES	1,216,811	228,664	1,445,475	1,235,055	285,456	216,572	1,737,083
TOTAL	2,411,450	271,252	2,682,702	1,902,886	326,057	271,252	2,500,195

Note.—Exclusive of the value of the trade between Trinidad and Tobago, which is treated as "Coasting " Trade.

(a) Further details cannot be given.



No. 15.—QUANTITIES and VALUE of PRINCIPAL ARTICLES (including BULLION and SPECIE) IMPORTED for HOME CONSUMPTION, and for TRANSHIPMENT, from VARIOUS COUNTRIES during the Year ended 31st March, 1909.

					
ARTICLES, AND COUNTRIES WHENCE IMPORTED.	Quantities.	Value.	ARTICLES, AND COUNTRIES WHENCE IMPORTED.	Quantities.	Value.
Apparel (see under "Textile Manufactures").			Butter, &c.—cont. For Transhipment: United Kingdom United States	Lbs. 480 17,400	£ 13 423
Balata Gum: Venezuela	<i>Lbs.</i> 68,411	£ 4,838	Other Foreign Countries	6,380	702
			Total	24,260	102
For Transhipment: Venezuela Beer and Ale:	Lbs. 1,128,907	78,930	Ghee: United Kingdom British East Indies	Lbs. 2,240 103,310	95 3,361
In the Wood: United Kingdom United States	Gallons. 9,149 64	479 8	United States Total	108,750	3,631
Total	9,213	487			
In the Bottle :	Gallons,		Oleomargarine: United Kingdom British Possessions United States	Lbs. 1,500 7,200 187,990	32 143 3,593
United Kingdom	252,845 49	34,741 6	Potal	196,690	3,768
United States	24,302	4,119			
Other Foreign Countries	2,735	541	Candles: United Kingdom	Lbs. 290,428	5,183
Total	279,931	39,407	British East Indies Holland	7,550 25,650	76 496
Beer of all kinds: For Transhipment:	Gallons,		Other Foreign Countries	15,790	328
United Kingdom Germany	57 36,825	10 510	Total	339,418	6,083
Holland Venezuela	202 3,575	63 1,621	Carriages and Motors: United Kingdom		459
Total	40,659	2,204	British Possessions Franco	_	392 4,000
2000	10,000		United States		1,581
Bioycles: United Kingdom Foreign Countries	=	888 286	Total		6,432
Total	_	1,124	Coment: United Kingdom	Barrels. 47,924	17,666
Books, Printed: United Kingdom			Denmark Other Foreign Countries	4,500 5,105	1,606 1,644
United Kingdom British Possessions	_	5,789 182	Total	57,529	20,916
United States Other Foreign Countries	_	961 870			
Total		7,802	For Transhipment : United Kingdom	Barrels. 1,003	359
Boots and Shoes (see			Cheese :	Lbs.	
under " Leather").			United Kingdom British North America	23,283 3,687	955 110
Bread: United Kingdom	Barrels. 1,685	3,102	Holland	59,378 189,771	1,804 5,861
British North America Other British Possessions	1,403 230	1,316 82	Other Foreign Countries	10,319	323
United States Other Foreign Countries	6,449 52	8,20 2 59	Total	280,433	9,053
Total	9,819	7,761	Coal and Coke (see also "Patent Fuel"): United Kingdom	Tons, 20,595	21,409
For Transhipment:	Barrels.		British West Indies United States	20,333 3 21,027	20,864
United Kingdom Holland	6 25 152	4 15 103	Total	41,625	42,279
Total	183	122	For Transhipment:	Tons.	
Butter, &c.:			Danish West Indies Venezuela	170 400	170 525
Butter: United Kingdom	Lbs, 64,493	3,636	Total	570	. 695
British Possessions Denmark	10,296 16,321	639 1,216	Cocoa, Raw:	Lbs.	rudinse wi
France	467,397 88,923	20,950	British West Indies	29,489	696 39
United States		3,485	*71	1,680 8,044,164	193,851
Other Foreign Countries	9,904	656	Venezuela	0,011,101	100,001

No. 15.—QUANTITIES and VALUE of PRINCIPAL ARTICLES (including BULLION and SPECIE) IMPORTED for HOME CONSUMPTION, and for Transhipment, from various Countries during the Year ended 31st March, 1909—continued.

ARTICLES, AND COUNTRIES WHENCE IMPORTED.	Quantities.	Value.	ARTICLES, AND COUNTRIES WHENCE IMPORTED.	Quantities.	Value.
Cocoa, Raw—cont. For Transhipment: British West Indies Venezuela	Lbs. 2,000 10,428	£ 46 247	Flour—cont. For Transhipment: Danish West Indies United States	Barrels. 240 2,179	£ 240 2,391
Total	12,428	293	Total	2,419	2,631
Coffee: Jamaica Venezuela Other parts of South America	Lb*. 65,653 333,657 98,904	1,191 4;859 1,836	Furniture: United Kingdom British North America British Possessions Germany Austria-Hungary	<u>-</u>	3,790 1,436 13 2,424 1,367
Total	498,214	7,886	United States Other Foreign Countries	=	3,03 t 642
For Transhipment: United Kingdom	Lbs. 60	1	Total		12,706
Confectionery: United Kingdom British West Indies Foreign Countries Total		3,846 26 856 4,728	Glassware: United Kingdom British North America Germany United States Other Foreign Countries		4,829 45 7,188 2,628 1,809
Cordage and Twine : United Kingdom	_	4,832	Total	`-	15.999
British North America United States Other Foreign Countries		1,378 2,667 13	Grain: Maize: British West Indies United States	Bushels. 17 24,316	3 4,312
Dholl: (a)	Lbs.	8,885	Other Foreign Countries	1,623	322
United Kingdom British East Indies British Guiana	56,961 2,317,886 680	350 13,497 4	Total Outs: United Kingdom	25,956 Bushels. 14,664	2,037
Total	2,375,527	13,851	British North America Denmark	83,846 66,964	4,461 9,040
For Transhipment: United Kingdom	Bag.	1	Holland Other Foreign Countries	86,408 8,675	11,850 508
Earthenware: United Kingdom British Possessions		8,799	Total	205,057	27,896
Germany Other Foreign Countries		18 4,572 244	Rice: United Kingdom British East Indies	Lbs. 1,097,662 12,696,799	6,153 75,103
Total		8,633	British Guiana Other British Possessions	4,120,803 1,810	24,727 7
Bricks: United Kingdom United States	No. 157,981	534 857	Foreign Countries Total	2,269,047	12,145
Total	28,500	1,891	For Transhipment : British East Indies	Bags, 2,895	1,345
Fat (edible preparations of): United Kingdom United States	<i>Lbs</i> , 1,028 1,621,422	39 26,178	Haberdashery (see under "Textile Manufactures").		
Total	1,622,450	26,217	Hardware, Cutlery, and Iron for Building (in- cluding Tools and Imple-		
Fish of all kinds: (b) United Kingdom British North America Other British Possessions France Portugal United States Other Foreign Countries	Lbs, 245,271 6, 59,984 12,169 24,447 21,005 861,979 88,949	4,256 57,027 175 717 879 8,668 1,335	ments): United Kingdom British North America British East Indies Other British Possessions Germany United States Other Foreign Countries	- - - - -	62,882 1,380 675 42 3,631 38,723 1,681
Total	7,513,804	73,052	Total	_	104,014
Flour: United Kingdom British Esst Indies British North America Germany United States	Barrels, 27 213 8,954 2 221,798	84 216 9,159 6 213,423	For Transhipment: United Kingdom British Possessions Holland United States Other Foreign Countries	= = = = = = = = = = = = = = = = = = = =	2,692 128 12,550 16,497 785
Total	230,994	222,838	Total		32,602

No. 15.—QUANTITIES and VALUE of PRINCIPAL ARTICLES (including BULLION and SPECIE) IMPORTED for HOME CONSUMPTION, and for TRANSHIPMENT, from VARIOUS COUNTRIES during the Year ended 31st March, 1909—continued.

Articles, and Countries whence Imported.	Quantities.	Value.	Articles, and Countries whence Imported.	Quantities.	Value.
Hats (see under "Textile	1		Live Stock—cont.		
Manufactures ").			Mules, Horses, and Asses:	-	£ 900
Hides :	No.	£	United Kingdom British West Indies	= 1	3,650
British West Indies	2,907	1,034	Other British Possessions	-	240
Venezuela	8,530	2,298	Dutch West Indies United States	_	103 5,858
Total	11,437	3,332	South America	_	4,252
			Total	-	15,003
For Transhipment: Venezuela	No. 46,764	27,517	Machinery:		
French Guiana	353	333	United Kingdom British Possessions	=	26,946 214
Total	47,097	27,850	United States Other Foreign Countries	_	13,753 1,827
Iomallann Glacks			Total		42,740
ewellery, Clocks, Watches, &c.:		**			,
United Kingdom British Possessions		10,959 180	Manure : United Kingdom	Tons; 5,058	38,741
United States	_	1,931	British Possessions	68	713
Other Foreign Countries	- 1	388	Holland	174 224	2,587
Total		13,458	United States Other Foreign Countries	125	2,096 166
			Total	5,649	44,303
Lard (see also "Fat"): United Kingdom	Lbs. 958	30			
British North America	300	5	Meal (not Wheaten): United Kingdom	Barrels.	
United States	402,877	6,369		268 41	559
Total	404,135	6,404	United States	7,595	51 5,985
		·	Other Foreign Countries	5	10
For Transhipment:	Lbs.	40.	Total	7,909	6,605
United States	196,670	3,341	Meat of all kinds:	I.bs.	
Leather:	1		United Kingdom	179,332	4,609
Unwrought: United Kingdom		1,192	British North America Other British Possessions	92,065 7,208	889 148
British West Indies	_	1,081	United States	5,966,482	79,587
Other British Possessions	_	85	South America	274,154	3,610
United States Venezuela	_	1,565 1,593	Other Foreign Countries	7,193	860
Other parts of South		•	Total	6,526,434	89,209
America }		8	<u> </u>		
Total	_	5,524	Meat of all kinds (including "Fish"): For Transhipment:		
Boots and Shoes: United Kingdom		04.007	United Kingdom	_	68
British Possessions	_	24,667 236	British East Indies	-	27
Switzerland	-	690	United States Other Foreign Countries	_	8 t3 1,103
United States Venezuela	=	21,797 1,911	,		
Other Foreign Countries		972	Total	-	2,041
Total		50,278	Medicines (non - spirit-		
Saddlery :			United Kingdom	-	7,635
United Kingdom British West Indies	_	3,751 12	British Possessions United States	_	891 6,128
Foreign Countries		150	Germany	_	1,328
Total		3,913	Other Foreign Countries		1,041
Other Manufactures:	·····		Total	-	16,958
United Kingdom British Possessions	_	1,890 204	Milk, Condensed:		
United States	=	1,253	United Kingdom	- 1	21,876
Venezuela	· \	954	British North America Norway	=	113 1,537
Other Foreign Countries		220	Norway Gormany Other Foreign Countries	_	3,912
Total	-	4,521	Mara?		2,856
Live Stock: Horned Cattle:	No.		1		29,294
British West Indies	45	235	Oil-meal: United Kingdom	16. 36,875	118
British Guiana Venesuela	186	1,860	British West Indies	59,160	96
Other parts of South	6,263	43,490 8	United States	4,154,849 4,600	13,958
America		·	il t		10
	6,495		Total	4,255,484	14,182

No. 15.—QUANTITIES and VALUE of PRINCIPAL ARTICLES (including BULLION and SPECIE) IMPORTED for Home Consumption, and for Transhipment, from various Countries during the Year ended 31st March, 1909—continued.

ARTICLES, AND COUNTRIES WHENCE IMPORTED.	Quantities.	Value.	ARTICLES, AND COUNTRIES WHENCE IMPORTED.	Quantities.	Value.
Oil: Petroleuw: United Kingdom British West Indies United States Total	Gallons. 538 48 598,821 599,407	£ 30 4 23,906 23,940	Spirits: Brandy, Gin, Rum, and Whiskey: United Kingdom British Possessions Holland France	Gallons. 30,383 5,240 9,029 8,456 1,450	£ 13,700 425 2,193 5,565 346
For Transhipment : United States	Gallons.	781	Other Foreign Countries Total	54,558	22,229
Olive, and other edible Oils: United Kingdom British Possessions France United States Other Foreign Countries	Gallons. 1,631 351 33,927 8,402 47	494 61 9,798 1,101 24	All kinds of Spirits: For Transhipment: United Kingdom British Guiana Venezuela Other Forcign Countries	Gallons. 856 102 680 311	871 12 340 119
Total Edible Oils:	44,358	11,478	Starch:		212
For Transhipment: United Kingdom France Italy	Gallons. 4 1,390 1,700	9 781 581	United Kingdom British West Indies Other British Possessions Foreign Countries		2,800 90 1,105
Other Foreign Countries Total	946	1,575	Total		4,207
Opium and Ganja : United Kingdom British East Indies Foreign Countries	Lbs. 299 4,558 2,514 7,371	210 2,828 1,706	Sugar: United Kingdom British Possessions Germany United Stutes Other Foreign Countries	Lbs. 120,875 9,508 335,631 123,676 7,735	870 57 2,531 1,042 59
Painters' Colours and Materials:			Total	597,425	4,559
United Kingdom British North America United States	=	3,432 442 827	For Transhipment : British Guiana	Tons. 1,262	10,080
Total		4,201	Tea : United Kingdom	Lbs. 65,032	3,168
Paper and Stationery: United Kingdom British Possessions Germany France United States		9,544 501 2,485 4,371 1,747 269	British Possessions Foreign Countries Total Textile Manufactures :	18,048 16,389 99,464	4,769
Other Foreign Countries Total		18,867	Wearing Apparel: United Kingdom British Possessions	_	45,817 443
Patent Fuel: United Kingdom	Tons. 12,959	18,688	Germany France Spain United States	=	8,917 1,794 2,345 8,252
Peas: United Kingdom British North America Other British Possessions		215 5,922 178	Other Foreign Countries Total	-	1,279 58,847
France United States Other Foreign Countries	=	1,634 4,586 727	Haberdashery: United Kingdom British North America Germany	=	24,525 26 1,554
Total		13,262	Other Foreign Countries Total		27,212
Rails and Railway Materials: United Kingdom Foreign Countries		8,650 699	Hats: United Kingdom British Possessions Italy	=	15,278 18 2,065
Total Rubber, Raw:		9,349	South America Other Foreign Countries	=	1,480 2,291
For Transhipment : Venezuela	Lbs. 26,552	3,552	Total		21,127
Soap: United Kingdom British East Indies British North America United States Other Foreign Countries	Lbs. 2,897,802 3,303 328,322 316,208 63,043	23,787 61 2,638 3,051 522	Empty Bags: United Kingdom British East Indies British North America United States Other Foreign Countries	=======================================	13,627 13,949 6 915 272
Total	3,608,678	80,059	Total		28,769

667

No. 15.—QUANTITIES and VALUE of PRINCIPAL ARTICLES (including BULLION and SPECIE) IMPORTED for Home Consumption and for Transhipment from various Countries during the Year ended 31st March, 1909—continued.

ARTICLES, AND COUNTRIES WHENCE IMPORTED.	Quantities.	Value.	ARTICLES, AND COUNTRIES WHENCE IMPORTED.	Quantities.	Value.
extile Manufactures-			Wine of all kinds:	Gallons.	£
cont. Other kinds: (a)	1	£	United Kingdom British Possessions	9,412 116	3,918 32
United Kingdom	_	202,376	France	82,395	13,276
British Possessions	- !	481	Spain	44,096	4,627
Germany France		4,261 2,025	Other Foreign Countries	5,703	1,155
France Switzerland	=	1,661	Total	111,722	23,008
United States	- 1	34,180			20,000
Other Foreign Countries	-	1,026	For Transhipment:	Gallons.	945
Total		246,010	United Kingdom	1,795 2,349	265 392
10001	_	240,010	Spain	4,611	578
All kinds of Textiles:			Italy	2.318	357
For Transhipment:			Other Foreign Countries	1.287	227
United Kingdom	- 1	11.616	Total	12,360	1,819
British North America Germany		26	1000	12,000	1,010
Holland	11.11.11	2,269 4,393	Wood and Timber:	ALCORAGO CONTRACTOR .	***************************************
Spain	_	1,089	Lumber (Sawn and Hewn):	Feet.	
Italy	- 1	1,189	United Kingdom	15,520	82
United States	-	2,122	British North America	1,344,368	6,724
Venezuela Other Foreign Countries		1,486 513	Other British Possessions	23,624 500	295 2
Comor & Oroigit Countries		010	United States	6,717,768	32,425
Total		24,653	Venezuela	11,546	5,486
		,		2 110 000	
lobacco:			Total	8,113,326	45,014
Unmanufactured: United Kingdom	Lbs.		For Transhipment :	Fcet.	
British Possessions	5 562	1 28	United Kingdom	2,000	9
United States	509,741	11.480	Foreign Countries	59,600	42
Other Foreign Countries	1,418	120	Total	61,600	51
Total	*11 800	11.000	1	I	
Total	511,726	11,629	Shooks:	Bundles.	
			British North America United States	510 6,498	78 5,238
Cigars and Cigarettes:	Lbs.		United States	0,100	0,238
United Kingdom	12,181	3,102	Total	7,008	5,316
British West Indies	2,348	1,140	j	1. '.	
Other British Possessions Cuba	146	67	Bullion and Specie:		
Other Foreign Countries	2,891 1,811	831 409	Gold:		
ų.		100	. United Kingdom	-	2,000
· Total	19,377	5,549	Venezuela	-	250
			Total		2,250
Other Manufactured Tobacco:	71				2,200
United Kingdom	Lbs. 117,247	11,123	Gold:		
British Possessions	1,139	97	For Transhipment:		01 800
Foreign Countries	2,425	250	Venezueia		21,562
Tatal		·	Silver:		
Total	120,811	11,470	British Guiana	-	63
All blade of Theann			Specie:		
All kinds of Tobacco: For Transhipment:	Lbs.	1	Gold:		
United Kingdom	1,020	50	United Kingdom		28,751
British East Indies	2,000	33	Spain	-	16,666
Venezuela Other Foreign Countries	280,877	3,911	United States		9,467
Other Foreign Countries	2,530	129	Total	_	54,884
Total	286,427	4,123			
		.,	Gold:	1	
Vegetables, Fresh:			For Transhipment:	_	847
Potatoes (English): United Kingdom	1	l			
United Kingdom British North America	_	2,082	Silver:		
Other British Possessions	=	7,152	United Kingdom British West Indies	-	50,600
Holland	1 -	1,718	United States	=	2,261 2,988
Spain	-	6,542	Mexico	_	3,359
Other Foreign Countries	-	2,294	1		
Total		19,802	Total] -	59,208
		19,802	Bronze:		
Other (including plantains):			United Kingdom	_	710
United Kingdom	_	195	4	-	,,,,
British West Indies	<u> </u>	5,850	TOTAL VALUE OF ALL		
Other British Possessions	_	560	ARTICLES IMPORTED FOR HOME CONSUMP.	أربه إ	e 1,450
Portugal	_	7,577	TION (INCLUDING BUL-	2,41	4,100
		1,939	LION AND SPECIE)	i	
Spain			mon man bradia, m,	1	
Spain Other Foreign Countries		1,854			
Spain			For Transhipment	271	1,252

Note.—The figures in the table are exclusive of the trade between Trinidad and Tobage.

(a) No further details are available.

No. 16.—QUANTITIES and VALUE of PRINCIPAL ARTICLES of DOMESTIC PRODUCE EXPORTED to VARIOUS COUNTRIES during the Year ended 31st March, 1909.

. ARTICLES, AND COUNTRIES TO WHICH EXPORTED.	Quantities.	Value.	ARTICLES, AND COUNTRIES TO WHICH EXPORTED.	Quantities.	Value.
Asphalt of all kinds: United Kingdom British North America Danish West Indies Germany Holland France	Tons. Galls. 11,011 845 119 — 16,184 — 5,323 — 3,045 —	£ 13,944 237 2 24,293 9,196 3,250	Molasses: United Kingdom British North America British West Indies Foreign Countries	Gallons. 137,103 197,776 2,059 21,998	£ 1,714 2,472 26 276
Austria-Hungary United States	3,615 93,909 52	3,865 96,239	Total	358,936	4,488
Total Cocoa :	133,208 897	151,026	Rubber, raw : United Kingdom France	<i>Lb*</i> . 1,621 525	233 75
United Kingdom British North America Other British Possessions	47,086 4,191 289	124,256 10,980 731 18,468	Total	2,146	308
Germany Denmark Holland Selgium France Spain Italy Austria-Hungary United States South America	7,157 1,215 8,473 839 153,356 1,359 222 2,006 211,543 988	10,406 3,046 21,495 2,219 404,476 3,539 581 5,399 554,435 2,660 1,152,285	Spirits: Bitters: United Kingdom British Possessions Germany France United States South America Other Foreign Countries Ships' Stores	Gallons. 8,014 2,610 3,030 702 10,065 1,919 846 8	8,014 2,610 3,030 702 10,065 1,919 846 8
Cocoanuts: United Kingdom British North America British West Indies United States	No. 1,226,025 609,600 127,511 16,572,964	3,800 1,862 395 50,890	Total Rum : United Kingdom	27,194	27,194
Other Foreign Countries Total	18,658,519	57,284	British West Indies Foreign Countries Ships' Stores	56 1,148 20	3 60 1
Coffee: United Kingdom British West Indies Foreign Countries Total	Cwts, 3 11 19	5 17 34 56	Total Sugar : Raw : United Kingdom British North America	68,723 Cwts. 327,047 458,629	3,439 195,872 262,408
Copra : United Kingdom	Lbn, 1,664,540	9,859	British West Indies France Other Foreign Countries	1,984 4,440 266	1,171 2,442 126
Holland	375,150 786,332	2,324 4,670	Total	792,366	462,019
Total Cotton: United Kingdom	2,826,022 Lbs. 18,503	16,862	Wood and Timber: Timber: United Kingdom British West Indies Germany Other Foreign Countries	<u>-</u> -	641 102 842 409
Fruit, Fresh: United Kingdom British Possessions Foreign Countries	=	15,282 850 449	Total		1,994
Total		16,081	TOTAL VALUE OF ALL ARTICLES OF DOMESTIC PRODUCE EXFORTED	£1,90	2,886

Note.—The figures in the table are exclusive of the trade between Trinidad and Tobago.

No. 17.—RATES and AMOUNT of CUSTOMS DUTIES levied on PRINCIPAL DUTIABLE ARTICLES IMPORTED, and on all DUTIABLE ARTICLES EXPORTED, during the Year ended 31st March, 1909.

	·		I	IAITU(BLE A	BTICLE	s .			RATES OF IMPORT DUTY LEVIED DURING THE YEAR ENDED 31ST MARCH, 1909.	
Bread				Im	PORT 1	DUTIES			per Barrel	18.	£ 491
Butter an	a Dutt		*** atituta	···•		•••		•••	per Lb. {	Butterand Ghee, 1d.;	3,602
ement					•••	•••	•••	•••	per Barrel	Oleomargarine, ½d.	1,427
heese	•••	•••	•••	•••	•••	•••	•••	•••	per Lb.	1d.	1,168
lour, Wl	ıeaten		•••	•••	•••	***		{	per Barrel of \\ 196 Lbs.	3s. 4d.	38,499
rain :								•			0.070
Maize a Rice	nd Oat	8	•••	***	•••	•••	•••	•••	per Bushel per 100 Lbs.	4d. 2s. 2d.	3,850 21,868
Iardware	, Cutle	ry an	d Iron	monge	ry	•••		•••	ad ral.	5°/°	3,892
ard							•••		per 100 Lbs.	4s, 2d,	842
	 								•	5°/0	2,764
Leather o				ng Boo	ts and	Shoes		•••	ad ral.	i	
Live Stoc	k, Hor	ned Ca	ttle	•••	•••	•••	•••	•••	Eoch	108.	3,248
Malt Liqu									(7d. per Gallon of)
In the	Wood	•••	•••	•••	•••	•••	•••	•••	{	standard gravity	} 269
									ì	7d. per Gallon of	n
In the	Bottle	•••	•••	•••	•••	•••	•••	•••	··· ··· {	standard gravity	8,165
Matches	•••	•••	•••	•••	•••	•••	•••	•••	per Gross Boxes	2s. 6d.	3,862
Oil, Petro	oleum		•••	•••	•••	•••	•••	•••	per Gallon	94.	22,441
Olim	, and o	thor o	aible ():1 <u>-</u>					-	1s, 3d,	2,772
	-	ionor e	uioie (7118	•••	•••	•••	•••	,,	1	2
" Creo	sote	•••	•••	•••	•••	•••	•••	•••	ad val.	5°/ ₆	2
" Othe	r	•••	•••	•••	•••	•••	•••	•••	per Gallon	1s. 3d.	2,806
Opium aı	ıd Gan	ia (a)		•••	•••	•••	•••	•••	per Lb.	158.	5,528
Зовр		•							per 100 Lbs.	2s, 1d,	3,757
•	***	•••	•••	•••	•••	•••	•••	•••	per 100 1200,		
Spirits : Brandy		•••	•••	•••	•••	•••	•••	•••	per Gallon)		(4,825
Gin	•••		•••	•••	•••	***	•••	•••	,,	(b) (d) 10s, 6d.	6,140
Rum Whisk	***	***	•••	•••	•••	•••	•••	•••	"		2,512 14,776
Perfun		•••	•••	•••	•••	•••	•••	•••	"	154.	1,220
Medici	nal	•••	•••	•••	***	•••	•••	•••	"	54.	673
Liqueu				•••	***	•••	•••	•••	19	12s. 6d. 10s. 6d.	1,044
Other l Sugar	Kinds	•••	•••	***	•••	•••	•••	•••	per 100 Lba.	18, 8d,	498
Jugut	•••	•••	•••	•••	•••	•••	***	•••	•		0.40
l'en	•••	•••	•••	•••	•••	•••	•••	***	per Lb.	6d,	2,487
l'extile !			:								
Wearin	ig Appe		• • •	•••	•••	•••	•••	•••	ad val.	1	2,414
Hata Haberd	inghare	•••	•••	•••	•••	•••	•••	•••	"	5°/,	1,134
Empty	bags	***	•••	•••	•••	•••	•••	***	",		1,219
Other	kinds	•••	•••	•••	***	•••	•••	•••	"_,	1. 0.7	10,187
lobacco,				•••	•••	•••	•••	•••	per Lb.	1s, 3d, 3s,	18,122
17 17	Manuf Cigars	and C	a ligaret	tes	***	•••	•••	•••	11 11	58.	4,811
	-		-						•	1	
Wine: In the	Wood:										1
If co	ntainir	ig less	than-	-						1.01	9 000
2	3 degre		pirit	•••	•••	•••	***	•••	per Gallon	1s. 3d. 1s. 9d.	3,922 4,183
8 4			" (o)	***	***	•••	•••)))) -	3x, 3d,	185
In the	Bottle	:	,, (•••			- **	n -		663
Spar Othe	kling er:	•••	•••	•••	•••	•••	•••	•••	17	6s, 0d,	
		ining	less th	an 42	degree	s of spi	rit (o)	•••	**	3s, 8d.	4,457
Wood an	d Timb	er:					;				
Lumbe	er (Saw	n and	Hewr	(i	•••	•••	•••	}	per 1,000 super. Feet.	Ss. 4d.	3,331
								•		1	
			TOTAL	. Амо	UNT O	F Dur	Y REO	EÍVEI	ON ALL ARTICI	ES IMPORTED	273,897

(a) Exclusive of tineture of Opium, spirituous, for medicinal purposes only.

(b) If not exceeding proof; and 1d, per gallon in addition for every degree of strength above proof.

(c) With an additional duty of 3d, per gallon for every degree of strongth beyond 42 degrees.

(d) The duty on Rum, the product of and imported from the British West Indies (including British Guiana) is 9s. per proof gallon.

No. 17.—RATES and AMOUNT of CUSTOMS DUTIES levied on PRINCIPAL DUTIABLE ARTICLES IMPORTED, and on all DUTIABLE ARTICLES EXPORTED, during the Year ended 31st March, 1909—continued.

			Di	TIAB	LE AR	ricles	•		RATES OF E DUTY LEV DURING THE ENDED 31ST M 1909.	IED YEAR	AMOUNT RECEIVED.
Asphalt, I	Raw Boiled	•••			eral Pi	เาวงระธ		Ton or per 240 Galls. per Ton	s. d. 5 0 7 6		£ 35,860
			F.	n. 7	igrativ	<i>D</i>					AMOUNT PAID INTO THE IMMIGRATION FUND DURING THE YEAR ENDED 31ST MARCH, 1909.
Cocoanute	3	•••		•••		n 2-ur	poses	per 1,000	s. d. 0 8		£ 618
Cocoa	•••	•••	•••	•••	•••	•••	•••	per 100 Lbs.	0 8		16,379
Coffee	•••	•••	•••	•••	•••	•••		,,	0 8		1
Copra	•••	•••	•••	•••	•••	•••	•••	per 1,000 Lbs.	2 7		858
Molasses	•••	•••	•••	•••	•••	•••	•••	per 100 Galls.	3 1		550
Rum and	Bitter	.9	•••	•••	•••	***	•••	"	9 4		447
Sugar	•••	•••	•••	•••	•••	•••	•••	per 1,000 Lbs.	3 6		15,531
								Total for I	mmigration Purp	10 80 8	33,884
			TOTA	. Амс	UNT O	r Du	Y R	ECEIVED ON ALL ART For General Purposes ,, Immigration Purpo): 	35,860 33,884
								TOTAL	•••		69,744

No. 18.—Amount Deposited in and Withdrawn from the Government Savings Banks in each of the Years ended 31st December, 1906, 1907, and 1908, with the Number of Depositors and Amount standing to their Credit at the end of those Years.

			AMOUNT,								
	Ykarb	Number of Depositors AT END OF YEAR.	Deposited.	Withdrawn.	Standing to Credit of Depositors at end of Year (including Interest Credited),						
1906 1907 1908	*** ***	 15,212 15,796 16,678	£ (a) 212,831 (a) 241,076 253,670	227,419 198,181 254,057	286,320 329,315 336,760						

(a) Including interest credited.

No. 19.—NUMBER of POST OFFICES and REVENUE AND EXPENDITURE of the POST OFFICE DEPARTMENT in each of the Years ended 31st March, 1907, 1908, and 1909.

					İ	NUMBER OF POST OFFICE DEPARTMENT.			
YEA	RS END	ED 81	ST MA	ROH.		Offices.	Revenue.	Expenditure.	
1907 1908 1909	***	•••	•••	•••	:::	No. 71 71 75	£ 11,049 10,625 11,092	£ 19,852 20,461 22,038	

Note.—For receipts and expenses of the railway telegraphs, see Table No. 23 on the next page.

, 61

No. 20.—NUMBER OF LETTERS, &c., DEALT WITH in each of the Years ended 31st March, 1907, 1908, and 1909.

Delivery.	YEARS ENDED 31st March.	LETTERS AND POST CARDS.	Newspapers, Bookpackets, Samples, and Circulars.	Parcels.	Telegrams.
Internal	1907 1908 1909	No. 785,902 898,848 815,256	No. 235,426 235,304 288,360 411,566	No. 9,808 12,763 12,255 15,289	No. 6,808 7,083 6,709
External (from and to places abroad)	1908 1909	1,038,993 1,484,898 1,842,575	483,026 568,728 646,992	15,663 16,419 25,097	6,808
TOTAL {	1908	1,937,841 2,300,154	718,330 857,088	28,426 28,674	7.088 6,709

No. 21.—Number of Money Order Offices and Amount of Money Order Transactions between the Colony and Places Abroad in each of the Years ended 31st March, 1907, 1908, and 1909.

				As	OUNT OF	Money Ori	DERS.			
YEARS ENDED	NUMBER OF MONEY	1	Issued in Ti	HE COLONY		PAID IN THE COLONY, Tesued in				
31st Marci	ORDER OFFICES.		Payab	le in						
	OFFICES.	United Kingdom.	British Possessions,	Foreign Countries.	All Countries.	United Kingdom.	British Possessions.	Foreign Countries.	All Countries	
		£	Æ	£	£	â	£	£	£	
1907	. 19	62,466	13,164	4,306	79,936	1,103	5,535	1,076	8,614	
1908	. 19	23,269	14,454	3,858	41,581	1,204	6,280	2,719	10,197	
1909	20	21,253	14,628	3,408	39,289	1,185	5,899	5,214	12,298	

· No. 22.—AMOUNT of POSTAL ORDERS ISSUED and PAID in each of the Years ended 31st March, 1907, 1908, and 1909.

	Vnin		ED 31s	- 35.		Postal	Orders.
	IEAR	es revi	ED 918	T MA	ich.	Issued.	Paid.
***************************************						£	£
1907	••-	•••	•••	•••	•••	 11,424	1,315
1908	•••	•••	•••	•••	•••	 9,872	1,495
1909	•••	•••	•••	•••	•••	 8,932	1,618

No. 23.—LENGTH of GOVERNMENT TELEGRAPH and TELEPHONE LINES and TELEGRAPH RECEIPTS and EXPENSES in each of the Years ended 31st March, 1907, 1908, and 1909.

Valo	YEARS ENDED 31ST MARCH.				Tel	Telephones.		
1 BARS	AUKA 6	n 9191	MAR	on,	Length of Line.	Receipts.	Working Expenses.	Length of Line.
1907					Miles. 85	£ 251	1,131	Miles, 1,000
1908	•••	•••	***		85	258	1,240	1,000
1909	•••	•••	•••		85	267	1,151	1,000

Note.—There is also a cable line owned by the West India and Panama Telegraph Company connecting Trinidad with America, Europe and the West India.

For the number of telegrams dealt with, see Table No. 20 above,

.No. 24.—Total Receipts and Working Expenses of the Trinidad Government Railway in each of the Years ended 31st March, 1907, 1908, and 1909, with Length of Line open for TRAFFIC and COST of CONSTRUCTION at the end of those Years.

YEARS	LENGTH OF LINE OPEN			RECEIPTS.				Cost of
ENDED 31st March.	FOR TRAFFIC AT THE END OF THE YEAR.	Goods and Tramway Receipts. (a)	Passengers.	Parcels.	Other.	TOTAL.	Working Expenses.	CONSTRUCTION AT THE END OF THE YEAR.
1907	Miles. 81	£ 27,443	£ 55,451	£ 4,929	£ 1,822	£ 89,645	£ 60,391	£ 910,388
1908	81	31,844		70,780		102,624	61,973	920,703
1909	81	32,645	<u> </u>	70,139		102,784	66,004	923,245

No. 25.—EXTENT of LAND GRANTED or SOLD in TRINIDAD in each of the Years ended 31st March, 1907, 1908, and 1909, together with the TOTAL EXTENT GRANTED or SOLD and the TOTAL EXTENT remaining UNALIENATED at the end of those Years.

Y	ears	ENDED	31sr	Marci	н,	Land Granted and Sold. (a)	TOTAL EXTENT OF LAND GRANTED OR SOLD AT END OF YEAR. (a)	EXTENT OF LAND REMAINING UNALIENATED AT END OF YEAR.
						Acres.	Acres.	Acres.
1907	•••		•••	•••		8,004	550,312	569,688
1.908	•••	•••	•••	•••		9,494	559,806	560,194
1909	••	•••	•••	•••	•••	13,402	573,208	546,792

(a) Exclusive of village lots sold.

No. 26.—Approximate Extent of Land under various Kinds of Crops and Produce thereof in each of the Years 1906, 1907, and 1908.

		Arı	PROXI	ATE EXTE	NT.	,	Product.						
	Crop.			1906.	1907.	1908.		Crop.		1906.	1907.	1908,	
Sugar Car	ne			Aores. 64,977	Aores. 58,300	Aores. 65,600	Sugar	•••	•••		Tons. 62 ,975	Tona. 50,564	Zens. 48,933
Cocoa	•••	•••	•••	214,978	226,880	245,706	h			'			
Joffee	•••	•••	•••	3,911	4,120	4,120	(For a				tion not kn		
Cocoanut	B		•••	16,150	17,520	17,520	(For q	untiti	SCO TOB STIC	Tabl	e No. 16, p.	ial produce 668.)	ecimica,
Rice	***	•••	•••	11,280	11,800	9,522	J						

No. 27.-Number of various kinds of Live Stock in the Year ended 31st March, 1909.

YEAR ENDED 31ST MARCH.	Horses,	Horned Cattle,	Sherp.	GoATs.	Pigs.
1909	4,023	10,403	2,50 2	6;451	8,500

Note.-Particulars respecting live stock for earlier years are not available.

Notes.—The receipts and working expenses of the railway telegraphs are included in the figures in the above Table. For amounts, see Table No. 23 on the previous page.

The Legislative Council passed a Resolution in March, 1908, for the extension of the line from San Fernando to Siparia, a distance of 13½ miles, and from Tabaquite to Poole, a distance of 16 miles. The loan to be raised is estimated at £77,280.

(a) The San Fernando Tramway (7½ miles in length) is leased to the Cipero Commissioners at an annual rental of £230.

No. 28.—Average Prices of Various Articles of Use or Consumption in each of the Years 1906, 1907, and 1908.

Ì										PRICES.
				Ar	TICLE	s.				
										1906-7-8.
										£ s, d,
Beer	•••	•••	•••	•••	•••	•••	•••-	•••	per Bottle.	0 0 10
Beef	•••	•••	•••	•••	•••	•••	•••	•••	per Lb.	6d. to 10d.
Bread,	Whea	ten	•••	•••	•••	•••	•••	•••	• ,,	0 0 2
Butter			•••	•••	•••	•••	•••	•••	,,	1s. to 1s. 3d.
۱,,	Fres	h	•••	•••	•••	•••	•••	•••	,,	1s. 4d. to 2s.
Cheese	•••	•••	•••	•••	•••	•••	•••	•••	,,	0 1 3
Coffee,			•••	•••	•••	•••	•••	•••) >	0 1 0
Flour,			•••	•••	•••	•••	per i	Barrel	of 196 Lbs.	1 5 0
Live S	tock:		•••	•••	•••	•••	•••	•••	Each	8s. to 12s.
l		Horned	Cattle	e	•••	•••	•••	•••	,,	8l. to 10l.
1		Horses	_•••	•••	•••	•••	•••	•••	*** ***	201. to 501.
- 1		Sheep ($_{ m Impoi}$	rted)	•••	•••	•••	•••	,,	2 0 0
į		Swine	•••	•••	•••	•••	•••	•••	••• ,,	2l, to 3l.
									<u>.</u> .	(5d, in 1906.
Milk	•••	•••	•••	•••	•••	•••	•••	•••	per Quart	4d. in 1907 and 1908.
Mutto	n	•••	•••	•••	•••	•••	•••	•••	per Lb ,	1s. to 1s. 3d.
Pork	•••	•••	•••	•••	•••	***	•••	•••	,,	6d, to 71d.
Rice	•••	•••	•••	•••	•••	•••	•••	•••	**	11d. to 2d.
Salt	•••	•••	•••	•••	•••	•••	•••	·	**	0 0 01 (5s, to 6s, in 1906
Spirite	, Braı	ndy	•••	•••	•••	•••	•••	•••	per Bottle.	and 1907,5s, to
Sugar	•••	•••	•••	•••	•••	•••	•••		per Lb.	2d, to 3d.
Tea	•••			•••	•••	•••	•••	•••	**	2x. to 3x.
Tobac	00, un	manufac	ctured	***	•••	•••	•••	•••	7,11	0 1 8
Wine	•••	***	•••	•••	•••		•••	•••	per Bottle.	1 s. to 4 s.

No. 29.—Average Rates of Wages for various Descriptions of Labour in each of the Years 1906, 1907, and 1908.

				• .				RATES OF WAGES,			
	D	KSORIP:	akoir	or La	lbour.		1906.	1907-8.			
Domestic :		···········						gan gaga na galan na mara sangga pagalah manang ng malauni manana	Andread Printer Comment of the Comme		
Cook (Fema	lo)		•••		•••	•••	per Annum	15l, to 20l.	15l, to 20l.		
Butler (Mal		•••	•••	•••	•••	***	,	201.	201, to 251,		
Nurse	•••	•••	•••	***	•••	•••	",	15l. to 20l.	15l, to 20l,		
Prædial:		•••					"]		1		
Stockkeeper	н		•••	•••	•••	•••	per Day	2s. 6d.	2s, 6d,		
Drivers	•••	•••	***	***	***	•••	,,	20. 1d.	2a, 1d, to 2a, 6d.		
Labourers	•••	•••	•••	•••	***	•••	;	10d, to 1s, 3d.	10d, to 1s. 8d.		
Trades :						•••	"				
Carpenters s	ad 3	lasons	•••	•••	***	•••	,,	2s. 6d.	2s, 6d, to 3s, 4d,		
Mechanics o	n Be	tates	•••	***	***	•••	;; l	1s, 8d. to 3s, 4d.	2s, 6d, to 8s, 4d,		
Boatmen	***		•••	•••	•••	***	;; l	4s. 2d.	4s, 2d,		

BERMUDA.

No. 1.—Area, and Population of each Sex and Colour, according to the Census taken in each of the Years 1891 and 1901, and as estimated on December 31st, 1907.

		POPULATION. (Exclusive of Naval and Military Forces.)										
Arsa.	YEARS.	WHITE.				Colourei) .	Total.				
	·	Males.	Females.	Total.	Males.	Females.	Total.	Males.	Females.	Total.		
Square Miles	(1891 (Census)	2,739	2,951	5,690	4,297	5,026	9,323	7,036	7,977	15,013		
19	1901 " 1907 (Estimated)	3,149 3,297	3,234 3,421	6,383 6,718	5,457 5,970	5,695 6,541	11,152 12,511	8,606 9,267	8,929 9,962	17,535 19,229		

Note.-Later population figures are not available.

No. 2.—NUMBER of BIRTHS, DEATHS, and MARRIAGES in each of the Years 1906, 1907, and 1908.

<u> </u>	YEARS.					Вівтнѕ.	Deaths.	Marbiages.	
	1906		•••	•••	•••	803	507	170	
•	1907	•••	•••		•••	714	409	130	
	1908	•••	•••	•••	•••	Info	rmation not yet availab	le.	

No. 3.—Number of State-Aided Primary Schools and of Scholars on the Registers, and Amount of Receipts from Government Grants and School Fees, in each of the Years 1906, 1907, and 1908.

Ī	·				SonoL	ARS ON THE RE	Jisters,	RECE	IPTS.
-	Yea	RS.		STATE-AIDED SCHOOLS.	Males.	Females.	Total.	Government Grants-in-aid.	School Fees.
1906	•••			No. 27	<i>No.</i> 916	No. 875	<i>No.</i> 1,791	£ 1,562	2 276
1907	•••	•••	•••	27	967	849	1,816	1,611	801
1908	•••	•••	•••			Information no	t yet available) 9.	

Note.—In addition, there were 30 private primary and secondary schools in 1906 and 27 in 1907.

No. 4.—Number of Persons apprehended or Summoned, Convicted, and Acquitted in each of the Years 1906, 1907, and 1908.

NUMBER OF F	ersons App	REHENDED OR	SUMMONED	•••		{ 1906 1907 1908	406 404 Not available.
			Number	of Persons Co	NVICTED.	•	NUMBER OF
	YEARS.	For Prædial Larceny.	For other Offences against Property.	For Offences against the Person.	Other Offences.	Total.	PERSONS ACQUITTED OR DISCHARGED.
In Inferior Courts	1906 1907 1908	15 6	38 35	74 82 Information not	167 169 yet available.	294 292	91 83
In Superior Courts	1906 1907 1908	=	3 16	11 12 Information not	5 yet available.	19 28	7 9

No. 5.—Total Gross Amount of the Public Revenue and Expenditure in each of the Years 1906, 1907, and 1908.

	1906.	1907.	1908.		
REVENUE (a) EXPENDITURE (a)	 46,210 (b) 63,758	£ 63,030 (b) 54,464	£ 56,068 53,586		

Note.—The figures in the above table are exclusive of an annual grant of £2,200 from the Imperial Government in part payment of the Governor's salary.

(a) Exclusive of advances made to and repaid by the Savings Banks.

(b) Exclusive of Loans repaid and of payments into the Sinking Fund, amounting to £1,300 in 1906 and £1,708 in 1907. The amount in 1908 is included in the General Expenditure and cannot be stated separately.

No. 6.—Gross Amount of the various Branches of Public Revenue and Expenditure

"Вв	ANOHES	of Re	VENU	E,	1	Gross Mount.	Branches of Expeni	ITURE.	Gro Amou
Customs: Import Duties Lighthouse Tolls Fines of Court Fees of Office Reimbursements Postal Revenue Miscellaneous		•••	•••	•••	••••	£ 46,758 1,349 348 121 1,942 5,506 44	Legislature Colonial Secretary's Department Revenue Department Works Department Administration of Justice Adult Police and Gaols Ecclesiastical Education Lunatic Asylum Public Health Registration of Births, &c. Library and Museum Pilotage Volunters Immigration Post Office Powder Fund		*** *** *** *** *** ** *** *** *** *** *** *** *** *** *** *** *** *** ** *** *** *** *** *** *** *** *** *** *** *** *** ** *** *** *** *** *** *** *** *** *** *** *** *** ** *** *** **
							Superannuation and Annuities Charges on Account of Public Debt Encouragement of Agriculture	••••	1,7; 3,74 2,11
Тот	T (4) .	••• ,	·	:		· 56, 068		•• •••	2,68

Note.—The Military and Naval establishments are maintained by the Imperial Government.

(a) Exclusive of an annual Grant of 42,200 from the Imperial Government in part payment of the Governor's Salary.

676 BERMUDA.

No. 7.—TOTAL AMOUNT of PUBLIC DEBT OUTSTANDING at the end of each of the Years 1906, 1907, and 1908, with the various RATES of INTEREST payable thereon.

RATES OF INTEREST.	AMOUNT OF PUBLIC DEBT OUTSTANDING AT THE END OF THE YEAR.				
RATES OF INTEREST.	1906.	1907.	1908.		
4 per Cent	£ 5,500	£ 5,500	£ 5,500		
44 ,,	40,000	40,000	40,000		
Various rates from 31% to 45 per Cent	1,000	600	100		
TOTAL AMOUNT OF DEBT OUTSTANDING AT THE END OF THE YEAR	46,500	46,100	45,600		

No. 8.—Number and Tonnage of British and Foreign Vessels Entered and Cleared in each of the Years 1906, 1907, and 1908.

			ENTERED.						CLEARED.						
YE	rs.	BRIT	Ввітівн.		Foreign.		TOTAL. BRITISH.		FOREIGN.		FOREIGN. TOTAL		ral.		
		Vessels.	Tons.	Vessels.	Tons.	Vessels.	Tons.	Vessels.	Tons.	Vessels.	Tons.	Vessels.	Tons.		
1906 1907 1908		 167 185 173	284,497 348,836 327,477	26 44 36	29,318 66,012 41,998	193 229 209	813,815 414,848 869,475	170 187 175	285,246 849,246 331,271	25 48 85	28,814 65,282 41,322	195 230 210	314,060 414,528 372,593		

No. 9.—Number and Tonnage of Sailing and Steam Vessels of Each Nation Entered and Cleared during the Year 1908.

•		ENTERED.						CLEARED.						
NATIONALITY OF VESSELS.	SAIL	ING.	STE	AM.	To	PAL,	SAIL	ING.	STE	AM.	Тот	AL.		
;	Vessels.	Tons.	Vessels.	Tons,	Vessels.	Tons.	Vessels,	Tons.	Vessels.	Tons.	Vossels.	Tons.		
British	12	2,192	161	325,285	173	327,477	11	1,896	164	329,375	175	331,271		
Norwegian	2	1,797	10	11,527	12	13,324	2	1,797	10	-11,528	12	13,325		
Swedish	1 .	674	1	1,569	2	2,243	_	_	1	1,569	1	1,569		
Danish			2	3,746	2	3,746	-	-	2	3,746	2	8,746		
German	_		1	2,123	1	2,128	_	-	1	2,126	1	2,126		
Dutch	٠ ا		1	1,299	1	1,299	_	-	1	1,299	1	1,299		
French	1	373	1	3,073	2	3,446	1	373	1	3,073	2	3,440		
Italian	2	1,785	1	1,869	3	3,654	2	1,785	1	1,869	3	3,65		
Austro-Hungarian		<u>-</u>	4	8,937	4	8,937	_	-	4	8,936	4	8,93		
American	6	2,801	8	417	9	3,221	6	2,804	3	417	9	8,22		
TOTAL	24	9,625	185	359,850	209	369,475	22	8,655	188	363,938	210	372,59		

No. 10.—Number and Tonnage of British and Foreign Vessels Entered and Cleared from and to each Country, with Cargoes and in Ballast, during the Year 1908.

Convenie		With (Cargoes.			In B	ALLAST.		WITH	Cargoes	AND IN E	BALLAST,
COUNTRIES FROM AND TO WHICH ENTERED OR CLEARED.	BRI	TISH.	For	EIGN.	Bri	TISH.	For	REIGN.	Bri	TISH.	For	EIGN.
	Vessels.	Tons.	Vessels.	Tons.	Vessels	Tons.	Vessels	Tons,	Vessels.	Tons.	Vessels.	Tons.
					ENTERED.							
United Kingdom	29	62,592	1	936	2	2,432	1	2,199	31	65,024	2	3,135
British Possessions (a)	76	114,074	4	2,432	2	3,373	2	1,037	78	117,447	6	3,469
Foreign Countries : Danish Possessions		_	1	2,128	_	_	_	_	_		1	2,128
Germany	1	2,512	-	_	_	_	1	649	1	2,512	i	649
Holland	1	2,048	_		_				1	2,048	_ `	013
Dutch Possessions	3	7,185	1	3,182		_			3	7,185	1	3,182
France		_	1	3,073	_						1	3,073
Portuguese }		_	_		1	167	_		1	167	1	0,013
Spain	2	3,634	1	1,921	_	_	_		2	3,634	-	1,921
Italy	_	_	1	1,869	2	4,055	2	4,021	2	4,055	3	5,890
Austria - Hungary		_	1	2,881		_					ľ	2,381
Greece	-	_	1	2,070		-	-	_	_	_	1	2,070
Japan	1	3,114	_	_	_		_		1	3,114		
United States	50	121,439	12	8,320	2	217	2	362	52	121,656	14	8,682
Cuba		_	1	1,299	_	_	_		_		1	1,299
Mexico	_	_	1	873	_	_	_	_		_	1	373
South America	1	685	2	8,746	_	_		_	1	635	2	3,746
OF BRITISH AND OF FOREIGN	164	817,233	28	83,780	9	10,244	8	8,268	178	327,477	36	41,998
Wessels			192			~~~~~~~~~~~~~~~~~~~~~~~~~~~~~~~~~~~~~~	17				209	
TOTAL { Tons		850,	,96 3		18,512				369,475			
				**************************************	CLEARED.							
United Kingdom	3	6,340	3	8,241	1	167			4	0.707		2 2 1 2
British Possessions (a)	80	185,578	1	738	9	6,428	2	685	89	6,507	3	3,241
Foreign Countries : Germany	_		3	3,578	."	0,180	•	100	011	142,001	8	1,423
Spain			1	1,804		_	_	_	-		3	3,578
Italy	1	2,033	1	982		_	_	_		-	1	1,304
United States	ł	149,636	10	17,502	_,,	14000		, , , ,	1	2,033	1	982
Cuba	2	3,966	10	626	_11	14,858	12	11,518	70	164,494	22	29,020
Hayti	_ [-,500	_ '	U20	_,	-	-	-	2	3,966	1	626
Mexico	6	11,888	_		1 2	100 282	-	-	1	100	-	-
South America	_ 1	_	1	1,148	_ 1		_	_	8	12,170	- 1	
TOTALS OF BRITISH AND OF FOREIGN	151	309,441	21	29,119	24	21,830	14	12,203	175	331,271	35	1,148
TOTAL Vessels	.172				. 38				210			
Tons		338,560				34,03	33		372,593			

(a) Further details cannot be stated.

678 BERMUDA.

No. 11.—Number and Tonnage of Vessels Entered and Cleared at each Port, with Cargoes and in Ballast, during the Year 1908.

Ī				ENTE	RED.			· OLEARED.							
\cdot	Ports.	WITH C	ARGOES.	IN BALLAST.		TOTAL.		WITH CARGOES.		IN BALLAST.		TOTAL.			
		Vessels.	Tons.	Vessels.	Tons.	Vessels.	Tons.	Vessels.	Tons.	Vessels.	Tons.	Vessels.	Tons.		
1	Iamilton t. George	151 41	286,322 64,641	2 15	997 17,515	153 56	287,319 82,156	137 35	276,594 61,966	19 19	14,933 19,100	156 54	291,527 81,066		
	TOTAL	192	350,963	17	18,512	209	369,475	172	338,560	. 38	34,033	210	37 2,593		

No. 12.—Total Value of the Imports and Exports of Merchandise and of Bullion and Specie in each of the Years 1906, 1907, and 1908.

	,		Imports. (a)	,	Exports.			
	YEARS.	Merchandise.	Bullion and Specie.	Total.	Merchandise.	Bullion and Specie.	Total.	
1906		 £ 398,176	i £ 5,500	£ 403,676	£ 121,295	£ 40,068	£ 161,363	
1907		 410,596 390,5 2 2	10,000	420,596 392,522	180,621 95,878	9,977	140,598 105,892	

⁽a) Exclusive of Government Stores.

No. 13.—TOTAL VALUE of IMPORTS and EXPORTS (including Bullion and SPECIE) from and to EACH COUNTRY, distinguishing the EXPORTS of DOMESTIC and other PRODUCE, during the Year 1908.

					ļ			Exports.	
. Co	UNTRIES.					Imports (a)	Produce of Bermuda.	Produce of other Countries.	Total.
United Kingdom	•••	•••	•••			£ 103,581	£ 3,836	£ 442	£ 4,278
British Possessions : Dominion of Canada Barbados			•••	•••		75,035 2,566	798 329	662	1,460
Jamaica	•••	•••	•••	•••		694 293	367	, [867
St. Kitts	4		•••	·,·	:::	1,158	. 314	597	911
Other British West Ind			•••	•••		278	27	. 35	. 62
British Guiana	•••	•••	•••	•••		924	432	58	490
TOTAL BRITISH	Possessi	ons	•••	•••		80,963	2,267	1,352	3,619
TOTAL BRITISH	Empire	•••	•••	•••		184,544	6,103	1,794	7,897
Foreign Countries :							-2420244444		
Germany Teneriffe			•••	•••	•••	672 475	_	_	 :
Egypt			•••	•••		15		_	_
United States			•••	•••		206,587	84,659	12,836	97,495
Cuba	•••	•••	•••	***		229	-		<u> </u>
TOTAL FOREIGN	COUNTRI	ES	•••			207,978	81,659	12,836	97,495
Тотаь	•••	•••	•••	•••		392,522	90,762	14,630	105,392

⁽a) Exclusive of Government Stores.

		,	,		
ARTICLES, AND COUNTRIES WHENCE IMPORTED.	Quantities.	Value.	ARTICLES, AND COUNTRIES WHENCE IMPORTED.	Quantities,	Value.
Apparel (see under "Clothing."		£	Coal: United Kingdom United States	Tons. 1,491 10,949	£ 1,131 8,145
Beer and Ale: United Kingdom Dominion of Canada	=	13,403 2	Total	12,440	9,276
United States		771	Confectionery :	1	
Total		14,176	United Kingdom Dominion of Canada United States	=	901 120 1,141
Bicycles (including parts): United Kingdom Dominion of Canada		5 4 4 50	Total	-	2,162
United States	-	899	Cotton Goods:		1
Total	-	1,493	United Kingdom Dominion of Canada United States	=	13,225 48 5,907
Box Materials: Dominion of Canada United States	_	7,405 128	Total		19,180
			Drugs :		
Total	-	7,533	United Kingdom Dominion of Canada United States	=	1,238 176 3,039
Bran : Dominion of Canada United States		8,100 2,361	Total		4,453
Total	_	5,461	Earthen and Glass Wares:		
Bread :			United Kingdom	_	2,025
United Kingdom		719	United States	=	223 1,883
Dominion of Canada United States	=	454 1,604	Total		4,131
Total		2,777		***************************************	
Building Materials : United Kingdom	-	970	Fancy Goods: United Kingdom Dominion of Canada United States	=	4,105 119 1,950
Dominion of Canada United States	=	52 2,965	Total		6,174
Total		3,987			
Butter:	Crota,	0,001	Fertilizers : United Kingdom	_	1,287
Dominion of Canada	1,611	9,886	United States		4,701
United States	1,050	6,165	Total	_	5,988
Total	2,661	16,051	Fish, Preserved :	-	2
Carriages: United Kingdom Dominion of Canada	:		United Kingdom Dominion of Canada	_	3,875
		50 27	United States		105
. United States Total		787	Total	_ 	3,082
•			Flour:		
Cheese:	Civis.		United Kingdom Dominion of Canada	=	283 14;287
United Kingdom Dominion of Canada	972	29 2,909	United States		7,486
United States	855	1,224	Total		22,056
Total	1,334	4,162			
Clothing:			Fruit : (a) Dried :		,
United Kingdom	-	9,336	United Kingdom Dominion of Canada		68 676
United States	· =	180 4,124	United States		1,722
Total		18,590	Total	_	2,466
•			. ,		

(a) "Canned Fruit" is included with Provisions, for which see page 681.

680 BERMUDA.

No. 14,-QUANTITIES and VALUE of PRINCIPAL ARTICLES (including BULLION and SPECIE) IMPORTED from VARIOUS COUNTRIES during the Year 1908—continued.

ARTICLES, AND COUNTRIES WHENCE IMPORTED.	Quantities,	Value.	ARTICLES, AND COUNTRIES WHENCE IMPORTED.	Quantities.	Value.
Fruit—cont. Fresh: Dominion of Canada Jamaica Other British Possessions United States	=	£ 1,298 415 437 2,073	Live Stock: Horses: Dominion of Canada United States Total	No. 17 62 79	524 1,610 2,134
Total		4,223	Oxen and Cows:		
Furniture: United Kingdom Dominion of Canada United States	=	1,002 363 2,390	Dominion of Canada United States Total	104 883 987	1,481 14,871 16,352
Total		3,755	Sheep: Dominion of Canada	No. 184	259
Grain and Pulse: Corn: Dominion of Canada United States	Bushels. 80 38,561	18 6,110	United States Total	2,004	2,534
Total	38,641	6,123	Lumber: Dominion of Canada United States	Feet. 123,612 525,069	687 1,961
Oate: Dominion of Canada United States	Bushels. 106,170 83,993	9,376 1,806	Total	648,681	2,598
Total	140,163	11,182	Machinery: United Kingdom United States	=	1,168 422
Peas and Beans: United Kingdom Dominion of Canada United States	****	183 599 1,725	Total	_	1,590
Total		2,448(b)	Meal: Dominion of Canada United States	_	1 9 2 2,441
Groceries: United Kingdom Dominion of Canada	-	239 550	Total Meat: (a)		2,568
United States Total		4,044	Heaf: United States	Civte. 6,875	14,480
Hardware and Cutlery: United Kingdom Dominion of Canada United States		1,770 855 4,455	Metal Manufactures (see alse "Hardware" and "Machinery"); United Kingdom Dominion of Canada United States	-	654 60 4,906
Total	-	7,080	Total		5,620
Hay: Dominion of Canada United States		3,988 394	Oil: Kerosine: United States	Gallons, 316,591	6,518
Total Jewellery: United Kingdom		4,382	Other Oil and Paints: United Kingdom	-	1,220
Dominion of Canada Germany United States	=	2,631 1,098 49 1,491	Dominion of Canada United States	=	294 997 2,511
Total		5,269	Oilmen's Stores (excluding Groceries, Oils and		
Leather, Manufactured: United Kingdom Dominion of Canada United States	=	1,703 268 11,588	Paints): United Kingdom Dominion of Canada United States	=	4,358 35 407
Total	-	18,559	Total		4,800
Linen Goods: United Kingdom Dominion of Canada United States	=	2,292 13 190	Paper and Stationery: United Kingdom Dominion of Canada United States		863 586 2,898
Total	_	2,495	Total		4,847

⁽a) "Canned meats" are included with Provisions, for which see the next page. (b) Sic in original.



001

No. 14.—QUANTITIES and VALUE of PRINCIPAL ARTICLES (including BULLION and SPECIE) IMPORTED from VARIOUS COUNTRIES during the Year 1908—continued.

BERMUDA.

Quantities.	Value.	ARTICLES, AND COUNTRIES WHENCE IMPORTED.	Quantities.	Value.
=======================================	£ 3,598 409 1,896	Tea: United Kingdom Dominion of Canada United States	<i>Lbs.</i> 11,133 28,477 28,419	£ 421 1,110 1,074
_	5,903	Total	68,029	2,605
- - - -	5,448 877 51 23,110 29,486	Tobacco (including Cigars and Cigarettes): United Kingdom British Possessions United States Other Exercise Countries		2,511 269 3,588 244
	4,401 281	Total		6,612
	4,682	Wine: United Kingdom		1,982
	1,784 46 2,230	Dominion of Canada United States Total		67 190 2,239
	3,300 555 281 287	Woollen Goods: United Kingdom Dominion of Canada United States Total	=	7,096 4 512 7,612
	4,423			
Civite. 4,044 3,270 629 944	2,606 2,189 379 623	Bullion and Specie: Specie: United Kingdom	_	2,000
16,250	11,831	TOTAL VALUE OF ALL AR- TICLES IMPORTED (IN- CLUDING BULLION AND SPECIE) (b)	£392	,522
	Ctots. 4,044 3,270 944 7,363	### 3,598 ### 3,598 ### 4,896 ### 5,903 ### 5,448 ### 877 ### 877 ### 29,486 ### 4,401 ### 281 ### 46 ### 2,230 ### 4,682 ### 4,682 ### 4,682 ### 4,682 ### 4,682 ### 4,682 ### 4,682 ### 4,682 ### 4,683 ### 4,060 ###	COUNTRIES WHENCE IMPORTED.	COUNTRIES WHENCE Quantities.

⁽a) Including canned fruits and meats, poultry (dead), and preserves.

No. 15.—QUANTITIES and VALUE of PRINCIPAL ARTICLES of DOMESTIC PRODUCE EXPORTED to VARIOUS COUNTRIES during the Year 1908.

ARTICLES, AND COUNTRIES TO WHICH EXPORTED.	Quantities,	Value.	ARTICLES, AND COUNTRIES TO WHICH EXPORTED.	Quantities.	Value.
Arrowroot: United Kingdom United States	Cwtx, 176 18	£ 1,987 225	Vegetables: Oniona: British Possessions United States	_	1,678
Total	194	2,162	Total		46,100
Bulbs (Lily): United Kingdom United Statee		833 3,184	Potatoes: British Possessions United States		481 25,025
Total		4,017	Total	-	25,506
Lides: United Kingdom Dominion of Canada United States	: =	432 90 210	Other kinds: United States		9,263
Total	-	782	TOTAL VALUE OF ALL AR- TICLES OF DOMESTIC PRODUCE EXPORTED	£90,7	62

⁽b) Exclusive of Government Stores.

No. 16.—RATES and AMOUNT of CUSTOMS DUTIES levied on PRINCIPAL DUTIABLE ARTICLES IMPORTED during the Year 1908.

	Princi	PAL DUT	IABLE A	ARTICI	ÆS.			RATES OF DUTY LEVIED DURING THE YEAR 1908.	Amount Paid into the Treasury.
Malt Liquor	•••	Import	Duties 		ner Daz	oer Hhd. Quart Bott	les	£ s. d. 1 0 0 0 1 0	£ 4,269
Bicycles, with wheel	ls at lea	st 18-in. i	n diame			Eas		0 5 0	47
Live Stock : Oxen as	nd Cows	3 .		•••		per He	ad	0 4 0	198
Spirits : (a) Alcohol and Run	ı				•••	–	1	5s. per Gall, and 25°/, ad val.	8,395
Other kinds	•••		•••	•••	•••		{	6s. per Gall. and 25% ad val.)
Tobacco: (b) Unmanufactured Stemmed	l: 				•••	-	{	1s. per Lb. and 10°/c ad val.)
Unstemmed			•••	•••	•••			9d. per Lb. and 10% od vol. 2s. 6d. per Lb. and	
Cigars	•••		•••		•••	–	{	2s. 6d. per Lb. and 10% ad val. 2s. 6d. per Lb. and	5,294
Cigarettes	•••	•••	•••	•••	•••		{	10° fo ad val.	
Snuff	•••		•••	•••	•••	per 1	Lb.	0 0 9	
Other manufactu	red		•••	•••	•••	–	-{	1s. per Lb. and 10°/0 ad val.	J
Wine of all kinds	•••	•••	•••	•••	•••	ad r	al.	20°/ ₀	434
Articles paying ad v Animal Manures Beef (salted), Flour and Cor pickled), Flour and its produc Straw, and Sug Goods uncnumer Leather Manuf factures, &c.	(natura Iran, Bu nmeal, r, Hay, (ots (cru gar rated in	al), Agricultter and I Fertiliser Oats (for de or ref	Sutter S s, Fish fodder) ined), P riff, in	ubstite (dry, Peas ork (eas	utes, Chees, salted, Petroleu alted), Ricag Textile	ee, or m " ee,		5°/ _e 10°/ _o	5,558 21,623
	•	Тотаь А	MOUNT	of Im	PORT DU	TY PAID INT	т от	HE TREASURY	46,758

No. 17.—AMOUNT DEPOSITED in, and WITHDRAWN from, the GOVERNMENT SAVINGS BANK in each of the Years 1906, 1907, and 1908, with the Number of Depositors and Amount standing to their Credit at the end of each of those Years.

		V				AMOUNT.		
	Yı	ears.			Number of Depositors at end of the Year,	Deposited.	Withdrawn.	Standing to Credit of Depositors at end of Year, including Interest credited.
1906 1907			•••		1,657 1,684	£ 11,484 10,785	£ 16,798 13,205	£ 37,586 35,723
1908	•••	•••	•••	•••		Information not	t yet available. }	I

No. 18.—Number of Post Offices and Postal Revenue and Expenditure in each of the Years 1906, 1907, and 1908.

	Vara			NUMBER OF	Post Office.		
	YKARS	5.		Post Offices.	Revenue.	Expenditure. (a)	
1906	 		•••	19	£ 5,582	5,749	
1907	 ··· ·		•••	19	6,023	5,556	
1908	 		•••	Not stated.	5,506	5,289	

⁽a) Including the cost of conveyance of mails beyond the Colony.

Note.—There are no export duties levied in the Colony.

(a) In addition to the duty on spirits, there was a landing tax of 3d. per cask or other package.

(b) Tobacco dust, stems or refuse imported solely for agricultural or horticultural purposes, free.

- /0

No. 19.—ESTIMATED NUMBER of LETTERS, NEWSPAPERS, Post Cards, &c., dealt with in each of the Years 1906, 1907, and 1908.

Delivery.	Years.	Letters.	Post Cards.	Newspapers.	Book Packets, Samples, and Circulars.	PARCELS.
	1906	No. 223,249	No. 12,948		To. 0,817	No.
Internal	1907	224,132	16,807	56	,726	
	1908		Informa	tion not yet avails	ible.	
7-4	1906	857,912	266,214	381	,053	8,443
External (from and to Places	1907	983,253	364,616	340	,953	10,637
Abroad)	1908		!			
	1906	1,081,161	279,162	43	1,870	8,443
TOTAL	1907	1,207,385	381,423	399	7,679	10,637
	1908	,	Informa	tion not yet avails	ıble.	; !

No. 20.—Number of Money Order Offices and Amount of Money Orders Issued and Paid in each of the Years 1906, 1907, and 1908.

				AM	ount of M	IONEY ORD	ERS		
	NUMBER OF	1	SSUED IN TE	IN THE COLONY, PAID IN THE COLONY,					
YEARS.	Money Order		Payabl	le in			Isano	d in	
	OFFICES.	United Kingdom.	British Possessions.	United States.	All Countries.	United Kingdom.	British Possessions. (a)	United States.	All Countries
1906	3	£ 9,443	£ 2,424	£ 1,194	£ 13,061	£ 895	£ 718	£ 1,933	& 3,546
1907	4	6,001	1,659	1,242	8,902	978	. 629	2,471	4,078
1908			:	Inform	nation not y	et available	! !	ı	1

Note,-In addition to the above, Postal Orders were issued and paid as follows :-

	37			BRITISH POSTAL ORDERS.				
	YEA	RS.		Issued.	Paid.			
1906 1907 1908	::	::	::	7,222 6,600 Not yet a	£ 1,076 1,207 vailable.			

(a) Inclusive of the payment of Money Orders issued in Bermuda amounting to £19 in 1906, and £29 in 1907.

No. 21.—LENGTH of TELEPHONE LINES in each of the years 1906, 1907, and 1908.

				LENGTH OF TELE	PHONE LINES.
	Y.	ears.		Government (Military).	Private.
1906				 Miles of Wire.	Miles of Wire
1907	•••	•••	•••	 214	1,200
1908	•••	•••	•••	 Înformation not	yet available.

Note.—There are no inland telegraph lines. There are, however, 2 cable lines, owned by Private Companies connecting Bermuda with Halifax, Nova Scotia and the West India Islands.

Y 6

RAILWAYS .- There are no railways in the Colony.

AGRICULTURE.—Statistics of the acreage and production of crops are not available. For the quantities and values of principal Colonial products exported, see Table No. 15, p. 681.

LIVE STOCK.—Information not available.

No. 22.—AVERAGE PRICES of VARIOUS ARTICLES of USE or CONSUMPTION in each of the Years 1905, 1906, and 1907.

								•				AVERAGE PRICES
				ARTI	OLES.							1905-6-7.
· · ·	,						***************************************		``			£ s. d.
heaten	Flour			•••	•••	•••	•••		p	er Ba	rrel of 196 Lhs.	1 0 0
heaten	Bread		•••		•••	•••			1	•••	per Lb.	0 0 2
orned (•••	•••	•••	•••	•••	•••	•••	•••	•••	Each	12 0 0
orses	•••	•••	•••	***	•••	•••		***	•••	•••	,,	10 0 0
oats	•••	•••	•••		•••	•••	•••	•••	•••	•••	",	1 0 0
vine	•••	•••	•••	•••	•••	•••	•••	•••	•••	•••	",	2 0 0
ilk	•••	•••	•••	***	•••	•••	•••	•••	•••	•••	per Quart	0 0 6
utter, I		•••	***		•••	•••	•••	•••	•••	•••	per Lo.	0 2 0
່ ຕ	alt		•••	•••	•••	•••	•••	•••	•••	•••	•	0 1 4
heese				•••				•••			"	0 0 10
eef	•••		•••	•••	•••	•••	•••	•••	***	•••	"	0 0 10
utton					***			•••			"	0 1 0
ork		• • • •	•••	•••							"	0 0 8
ice	•••	•••	•••	•••	•••	•••	•••	•••	•••	•••	,	0 0 ž
es.	***	•••	•••	• • •	•••	•••	•••	•••	•••	•••	"	0 2 0
offee	•••	•••	•••	•••	•••	•••	•••	•••	•••	•••	"	0 1 4
	•••	•••	•••	•••	•••	•••	•••	•••	•••	•••	"	0 0 2
ugar alt	•••	•••	•••	•••	•••	•••	•••	•••	•••	•••	,,	0 0 2
ine	•••	•••	•••	•••	•••	•••	•••	•••	•••	•••		
	•••	•••	•••	***	•••	•••	•••	***	***	•••	per Gallon	0 15 0
randy	•••	•••	•••	•••	•••	•••	•••	•••	•••	•••	17	0 18 0
eer .	•••	•••	•••	***	•••	•••	•••	***	•••	•••	per"Hhd. per Lb.	5 0 0
obacco	•••	•••	•••	•••	•••	***	•••	***	•••	•••	per Lo.	0 1 6

Note.—Later information not yet available.

No. 23.—Average Rates of Wages for various Descriptions of Labour in each of the Years 1905, 1906, and 1907.

	Dra	crip	n skon	r La	novr.			AVERAGE RATES OF WAGES,
								1905-6-7,
Domestio :								
Men : Coachmen,		Board					er Annum	80%
				•••	***	••• 7		861, in 1905-6 and
Gardeners,	witho	ut Bo	ırd	***	***	•••	*	80% in 1907.
Women, with	Board	and :	Lodging	; ;				
Cooks	•••	***	•••	•••	•••	•••	**	187,
Housemaids	•••	•••	•••	•••	•••	•••	11	157,
Prædial:								1
Men (victual)	ing tl	iemae)	YOS)	•••			per Day	Se, 64.
(fed by	mplo	yers)	•••	***	•••		or Annum	367.
(fed by e Women (victo Boys (victual	nillar	then	(novien	•••	•••		per Day	22.
Boys (viotual	ling t	hemre	lves)	•••	•••	•••	11	20.
Trades:								
Blacksmiths					•••	•••	1)	6.
Carpenters	•••	•••	•••	***	•••	•••	**	tia.
Caulkers	***	•••	•••	•••	•••	•••	**	Ge,
Masons	***	•••	***	•••	***	•••	1*	6e,
Paintors	•••	•••	•••	•••	•••	•••	17	6.
Stone-cutters	•••	***	••	•••	***	•••	*1	6.

Note .- Later information not yet available.



BRITISH HONDURAS.

No. 1.—Area, and Population of each Sex, according to the Census taken in each of the Years 1891 and 1901, and as estimated on 31st December, 1908.

						P	OPULATIO				
District.		AREA	Census of 1891.			Census of 1901.			Estimated on 31st December, 1908.		
			Males.	Females.	TOTAL.	Males.	Females.	TOTAL.	Males.	Females.	TOTAL.
Belize	•••	Sq. Miles. 1,732	5,489	5,863	11,352	6,671	7,100	13,771	7,794	8,253	16,047
Cayo	•••	1 800	1,458	1,209	2,667	1,531	1,327	2,858	1,588	1,423	3,011
Corosal	•••	697	2,930	2,614	5,544	3,068	2,896	5,964	3,175	3,128	6,303
Orange Walk	•••	1,433	2,696	2,247	4,948	3,646	2,904	6,550	4,684	3,466	8,150
Stann Creek	•••	2,000	1,978	1,769	3,747	1,937	2,122	4,059	1,907	2,448	4,355
Toledo	•••	900	1,717	1,501	3,218	2,287	1,990	4,277	2,895	2,509	5,404
Total	•••	7,562	16,268	15,203	81,471	19,140	18,839	37,479	22,043	21,227	48,270

No. 2.—Number of Births, Deaths, and Marriages Registered in each of the Years 1906, 1907, and 1908.

	Years.	Births.	Draths.	Marriages.		
	1906	1,349	1,228	385 .		
	1907	1,653	941	456		
1	1908	1,590	1,010	420		

No. 3.—Number of State-Aided Primary Schools and of Scholars on the Rolls, and in Average Attendance, and Amount of Government Grants, of Fees and Voluntary Contributions received, in each of the Years 1906, 1907, and 1908.

				State-aidei	PRIMARY SCHO	OLS.		
Years,	Number	Numbi	ER OF SCHOL THE ROLLS.	ARS ON	AVERAGE Number in		Amoun	OF
	of Sonools,	Males.	Females.	TOTAL.	DAILY ATTENDANCE.	Government Grants.	Fees.	Voluntary Contributions.
1906	89	2,179	1,766	8,945	2,876	Dollars. 15,694	Dollars. 2,454	Dollars, 8,888
1907	40	2,878 2.465	1,904	4,277 4,385	3,043 8 180	15,992 15,680	2,826 2,759	9,490
1908	42	2,465	1,920	4,385	8,130	15,630	2,759	8,922

Note.—In addition to the above, there were also the following private primary and secondary schools in operation during each of the above-mentioned years:—

							Private Prim	ary Schools.	Private Secondary Schools.			
			YEA	RS.			 Number of Schools.	Scholars on the Rolls,	Number of Schools,	Scholars on the Rolls.		
1906	.,					••	 3	80	5	261, 1		
1907	••			••	••	••	 5	165	5	204		
1908	(a)	••				••	 4	103	5	291		

⁽a) Exclusive of three schools (with 72 scholars on the rolls), which were closed during the year.

No. 4.—Number of Persons Apprehended or Summoned, Convicted, and Acquitted in each of the Years 1906, 1907, and 1908.

NUMBER OF PERSONS AF	PREHENDEI	or Summo	NED			$\left\{ ^{1906}_{1907}_{1908}\right.$	1,240 1,317 1,376
			Number o	r Persons C	Convicted.		Number of
	YEARS.	For Prædial Larceny.	For other Offences against Property.	For Offences against the Person.	For other Offences.	Total.	PERSONS ACQUITTED OR DISCHARGED.
In Inferior Courts {	1906 1907 1908	9 13 9	47 48 57	128 122 192	734 758 830	918 941 1,088	276 317 240
In Superior Courts \ldots $\bigg\{$	1906 1907 1908	=======================================	12 9 14	21 17 18	4 5 7	37 31 39	(a) 4 14 12

⁽a) Excluding 1 person found to be insane.

No. 5.—TOTAL GROSS AMOUNT of PUBLIC REVENUE and EXPENDITURE in each of the Years ended 31st March, 1906, 1907, and 1908.

		1906.	1907.	1908.
		Y	ears ended 31st Mar	ch.
REVENUE	Dollars	332,110 68,267	391,861 80,549	395,183 81,232
Expenditure (a)	Dollars £	300,351 61,739	315,884 64,932	337,898 69,457

Note.—Conversions into 4 sterling have been made at the rate of 4s. 14d, per dollar.

(a) Including payments into the Sinking Fund for the redemption of the dobt, but exclusive of expenditure from Loans.

No. 6.—Gross Amount of the various Branches of Public Revenue and Expenditure during the Year ended 31st March, 1908.

Branches of R	evenur,			Gross Amount.	BRANCHES OF EXPENDITURE.	Gross Amount.
Customs:				Dollars.		Dellars.
		***	•••	212,148	Governor	11,310
Export Duties		***	•••	8,933	Colonial Secretary's Department	8,356
	• • • • • • • • • • • • • • • • • • • •	***	•••	9,816	Treasury and Customs House	19,810
		***	•••	493	Commissioner of Currency	671
	•• •••	•••	•••	165	Audit Department	2,503
Rents:				- 1	Administration of Justice	13,170
Warehouse		***	•••	8,894	District Commissioners	14,551
Other (except Land)		***	•••	1,000	Police	36,542
Excise Duty (Spirits)	• •••	***	•••	52,112	Gaola	11,877
Distillery Licences			• • •	675	Education	17,945
Land and Property Tax :				i	Medical Department	30,050
Mahogany and Logwood	i Works	***	•••	9,628	Central Board of Health and Quarantine	2,163
Other	• •••	***	•••	1,944	Light Houses	4,724
		•••	•••	2,540	Surveyor General's Department	22,606
Court Fees (including Fees		(Mcers)	•••	9,032	Post Office and Telegraphs	37,971
Hospital and Asylum Fees		•••	•••	2,097	Colonial Engineer's Department	2,825
Land Revenue:					Public Works:	•
Timber, &c. Licences		•••	•••	7,514	Recurrent	21,260
Rents and Sales of Crov	vn Lands	***	•••	5,468	Extraordinary	25,060
Post Office Receipts		***	•••	19,987	Interest and Sinking Fund, Public Debt	10,540
Telegraph and Telephone B	leceints	•••	•••	2,340	Volunteer Force	6,933
Interest on Funds invested	٠	•••		9,190	Botanic Station	2,621
Sale of Government Proper	ty	•••	•••	580	Pensions	15,233
Gazettes, &c	• • • • • • • • • • • • • • • • • • • •	•••	•••	289	Supply of Coin	12,751
Profit on Exchange	•• •••	***	•••	840	Miscellaneous	6,426
Supply of Coin		•••		25,000		-,
Contribution from Town of	Belize to	wards r	ay.	0.101		
ment of interest on and	repayment	t of loan	a	2,121		
Liquidated damages, Chiple	ev Contra	ot		1.250		
Contribution from Electric	Lighting	Contrac	tor.	,	-	
&c		***	•••	> (NUR)	Dollars.	337,898
Missellamosus	••	•••	•••	607	TOTAL { Dotters.	69,457
			-			,
TOTAL		j Dolla	rs.	395,183	-	
TOTAL	•• •••	1 &		81,232	Loan Expenditure (Stann Creek Dellars.	178,802
					Railway) (#	36,754

Note.—Conversions into & sterling have been made at the rate of 4s. 1\flactdd. per dollar.

No. 7.—AMOUNT of PUBLIC DEBT OUTSTANDING on 31st March of each of the Years 1906, 1907, and 1908, with the VARIOUS RATES of INTEREST payable thereon, together with the AMOUNT standing to the CREDIT of the SINKING FUND at the end of each of those Years.

RATES OF INTEREST.	AMOUNT OF	PUBLIC DEBT OUTST 31ST MARCH.	ANDING ON
	1906,	1907.	1908.
	£	£	£
41 per cent. (sterling loan)	29,000	29,000	29,000
5 ,, (a)	5,736	5,736	5,736
TOTAL AMOUNT OF DEBT OUTSTANDING ON 31ST MARCH	34,736	34,736	34,786
Amount standing to the credit of the Sinking Fund	15,474	16,604	17,850

⁽a) Conversion into £ sterling of the 5% loan has been made by the Colonial Government at the rate of \$4.86 to the £.

No. 8.—NUMBER and TONNAGE of BRITISH and FOREIGN VESSELS ENTERED and CLEARED in each of the Years 1906, 1907, and 1908.

		ENT	ERED.					CLEA	RED.		
Years.	British.	For	eign.	To	TAL.	BRI	rish.	For	eign.	Tot	ral.
	Vessels. Ton	Vosnela,	Tons.	Vensels.	Tons.	Vessels.	Tons.	Vessels.	Tone.	Vecsols.	Tons.
1906 1907 1908	483 165,7 656 121,1 442 88,6	869	65,45 2 136,369 166,112	988 1,025 854	231,247 257,469 254,778	473 643 449	158,3 3 9 127,867 88,747	513 378 417	66,339 132,536 163,918	986 1,021 866	224,678 260,403 252,663

No. 9.—Number and Tonnage of Sailing and Steam Vessels of each Nation Entered and Cleared during the Year 1908.

			ENTI	ERED.					OLEA	RED.		
Nationality of Vessels,	SAII	ING.	STI	AM.	To	ral.	SAII	ING.	8т1	AM.	To	TAL.
4 minut made s	Vessels.	Tons.	Vessels.	Tons.	Vessels.	Tons.	Vessels.	Tons.	Vessels.	Tons.	Vessels.	Tons.
British	895	8,810	47	79,856	442	88,666	401	8,815	48	79,932	449	88,747
Norwegian	_	_	141	112,259	141	112,259	_		138	109,748	138	109,748
German	_	-	3	1,704	3	1,704	-		3	1,704	3	1,704
American	59	3,107	55	2,762	114	5,869	64	3,266	60	2,958	124	6,224
Cuban	_	_	27	36,936	97	36,986	_	-	27	36,936	27	36,936
Mexican	59	769	12	6,373	71	7,142	58	772	12	6,364	70	7,136
Guatemalan	5	1,174	2	30	7	1,204	5	1,178	1	15	6	1,188
Honduranean	48	978	1	20	49	998	<u>4</u> 7	957	1	20	48	977
Nicaraguan	-	-	_			-	1	5	_	-	1	, 8
TOTAL	566	14,838	288	239,940	854	254,778	576	14,988	290	237,677	866	252,66
16189 **	<u></u>		·	·	·	-			. pag 1 1 1 1 1	*********		Ŷ8

No. 10.—NUMBER and TONNAGE of BRITISH and FOREIGN VESSELS ENTERED and CLEARED, from and to EACH COUNTRY, with CARGOES and in BALLAST, during the Year 1908.

Countriés		With (Cargoes.		1	In Ba	LLAST.		WITH C	ARGOES	AND IN B	ALLAST.
FROM AND TO WHICH ENTERED OR CLEARED.	Brit	rish.	For	EIGN.	Brit	rish.	For	EIGN.	Brit	rish.	For	EIGN.
	Vessels.	Tons.	Vessels.	Tons.	Vessels.	Tons.	Vessels.	Tons.	Vessels.	Tons.	Vessels.	Tons.
						ENTE	RED.					
United Kingdom	14	35,883	-	_	4	8,104	_	_	ïŝ	43,987	_	-
British Possessions: West Indies	3	5,610	_	-	_	_	_	_	3	5,610	-	· _
Foreign Countries: French Guiana Canary Islands United States Cuba Mexico Guatemala Honduras, Repub-	- - 7 -61 10 79	7,503 881 155	 100 68 10	81,103 7,353 1,974	1 1 2 169 29	199 2,017 2, 389 2,177 2,798 449	- 1 - 76 46	732 - 3,137 16,761	1 1 8 2 230 39	199 2,017 9,892 2,177 3,679 604	101 144 56	81,835 10,490 18,735
lic of } Nicaragua Costa Rica Panama Colombia, Repub-	1 - - -	3,383 2,389 — — —	67 — — — —	26,924 — — — —	54 2 — 3 1	2,798 4,731 — 5,328 1,872	40 - 1 1 2	24,518 - 1,692 1,913	133 3 3 1	6,181 7,120 5,328 1,872	107 - 1 1 2	51,442 — 5 1,692 1,913
TOTALS OF BRITISH AND OF FOREIGN	175	55,804	245	117,354	267	32,862	167	48,758	442	88,666	412	166,112
TOTAL { Vessels Tons		173,	120 158				434 620	·		254,	854 778	·
						CLEA	RED.					
United Kingdom	14	29,919	_	_	7	16,827	_	-	21	46,746	_	_
Foreign Countries: United States Mexico Guatemala Honduras, Repub-} lic of Nicaragua Costa Rica Republic of { Colombia}	16 210 14 85 — — 3	23,222 3,283 206 4,341 — 37	84 93 29 90 1 2	70,876 6,992 19,476 49,717 10 10	2 19 31 47 1 —	3.156 308 3,598 1,508 2,342	5 59 36 15 1	1,118 3,712 9,008 1,175 732 1,072	18 229 45 132 1 —	26,378 3,591 3,804 5,849 2,342 —	89 152 65 105 2 3	71,994 10,704 28,484 50,892 742 1,082
TOTALS OF BRITISH AND OF FOREIGN	342	61,008	300	147,101	107	27,739	117	16,817	449	88,747	417	163,918
$_{\mathbf{Total}} \left\{ \begin{smallmatrix} \mathbf{Vessels} \\ \mathbf{Tons} \end{smallmatrix} \right.$		208,1	642 109			44,	2 24 556			252,	366 365	

No. 11.—Number and Tonnage of Vessels Entered and Cleared at each Port, with Cargoes and in Ballast, during the Year 1908.

				ENTE	RED.					CLEA	RED.		1
Ports.		WITH C	ARGOES.	In Ba	LLAST.	To	ſAL.	With C	ARGOES.	In Ba	LLAST	To	ral.
		Vessels.	Tons.	Vessels.	Tons.	Vessels.	Tons.	Vessels.	Tons.	Vessels,	Tons.	Vessels.	Tons.
Belize		392	172,665	348	80,337	740	253,002	625	207,880	150	43,467	775	251,347
Corosal	•••	10	113	43	616	53	759	9	64	. 21	320	80	. 384:
Stann Creek	•••	_		_	-	_	_	3	. 129	. 1	12	4	141
Punta Gorda	•••	18	380	43	637	61	1,017	5	36	52	757	57	793
TOTAL	•••	490	173,158	434	81,620	854	254,778	642	208,109	224	44,556	866	252,665

689

BRITISH HONDURAS.

No. 12.—Total Value of the Imports and Exports of Merchandise and of Bullion and Specie in each of the Years 1906, 1907, and 1908.

					Imports.			EXPORTS.	
<u> </u>	YE	ARS.		Merchandise.	Bullion and Specie.	TOTAL.	Merchandise.	Bullion and Specie.	TOTAL.
1906 1907 1908		•••	Dollars £ Dollars £ Dollars £ Dollars	2,089,847 429,579 2,329,574 478,857 2,614,554 543,602	110,694 22,754 86,149 17,708 32,169 6,613	2,200,541 452,333 2,415,723 496,565 2,676,723 550,215	1,953,679 401,590° 2,067,692 425,026 2,175,659 447,219	65,327 13,428 143,344 29,465 26,140 5,373	2,019,006 415,018 2,211,036 454,491 2,201,799 452,592

Note.—Conversions into £ sterling have been made at the rate of 4s, $1\frac{1}{3}d$, per dollar.

No. 13.—TOTAL VALUE of IMPORTS and EXPORTS (including BULLION and SPECIE) from and to EACH COUNTRY, distinguishing the EXPORTS of DOMESTIC and other PRODUCE during the Year 1908.

			EXPORTS.	
COUNTRIES.	Imports.	Produce of British Honduras.	Produce of Other Countries.	TOTAL.
United Kingdom	Dollars. 690,454	Dollars. 462,397	Dollars. 15,748	Dollars. 478,145
British Possessions: British India Dominion of Canada British West Indies British Guiana	24 5,307 1,169 30	= =	<u>-</u> -	= = =
TOTAL BRITISH POSSESSIONS	6,530			
TOTAL BRITISH EMPIRE	696,984	462,397	15,748	478,145
Foreign Countries: Russia Sweden Norway Denmark Germany Holland Belgium France Spain Portugal Italy Switzerland Austria-Hungary Turkey Egypt China United States Mexico Guatemala Honduras, Republic of Nicaragua Costa Rica Panama Republic of Colombia	28 6 91 487 71,977 2,895 848 25,418 11,375 21 1,170 679 2,028 113 1,100 1,152,114 599,184 34,770 75,160 7		7,260 	2,000 21,510
TOTAL FOREIGN COUNTRIES Dollars	1,979,739 2,676,723 550,215	704,288 1,166,685 239,819	1,019,366 1,035,114 212,773	1,723,654 2,201,799 452,592

Note.—Conversions into £ sterling have been made at the rate of 4s. 14d. per dollar.

No. 14.—QUANTITIES and VALUE of PRINCIPAL ARTICLES (including BULLION and SPECIE)
IMPORTED from VARIOUS COUNTRIES during the Year 1908.

Articles, and Countries whence . Imported.	Quantities.	Value.	Articles, and Countries whence Imported.	Quantities.	Value.
Aerated Waters: United Kingdom Germany United States Other Foreign Countries	=	Dollars. 3,116 1,744 2,062 393	Bacon and Hams: United Kingdom Germany United States		Dollars. 148. 29. 31,254
Total		7,315	Total		31,431
Apparel (see "Clothing").	<u> </u>		Beef and Pork: United States	Barrels. 5,197	75,755

No. 14.—QUANTITIES and VALUE of PRINCIPAL ARTICLES (including BULLION and SPECIE) IMPORTED from VARIOUS COUNTRIES during the Year 1908—continued.

ARTIQUES, AND COUNTRIES WHENCE IMPORTED.	Quantities.	Value.	ARTICLES, AND COUNTRIES WHENCE IMPORTED.	Quantities.	Value.
Boer, Porter, Cider, and			Cotton Goods:		Dollars.
Perry: United Kingdom	Gallons. 11,957	<i>Dollars.</i> 7,586	United Kingdom Germany		151,518 17,132
Germany	3,438	2,497	France	: -	4,918
United States	16,498	10,980	United States	-	112,046
Other Foreign Countries	2,240	1,573	Other Foreign Countries		3,638
Total	34,133	22,636	Total		289,252
Books and Stationery :		4,873	Drugs and Chemicals: United Kingdom	_ [6,867
United Kingdom Jamaica		10	United States	-	27,727
United States	-]	5,330	Other Foreign Countries		1,819
Other Foreign Countries		878	Total		3 6,413
Total	-	11,091	Earthenware and Glass-		
Boots and Shoes:			ware: United Kingdom	_	6,784
United Kingdom	- 1	4,042	Germany	- 1	5,510
United States Other Foreign Countries	_	106,660 384	United States Other Foreign Countries		3,646 428
Total		111,086	Total		16,368
Sutter: United Kingdom	_	4,634	Firearms: Guns, Revolvers, and Rifles:		
Dominion of Canada	-	227	United Kingdom	-	3,120
France United States	_	2,977 $21,164$	United States Other Foreign Countries	=	4,986 1,484
Other Foreign Countries	=	1,978	1		
Total		30,980	Total		9,490
andles of all kinds:	Lbs.		Fish, Salted : United Kingdom	_	23
United Kingdom	5.335	477	Dominion of Canada	-	1,049
United States	36,194	5,229	United States Other Foreign Countries	=	4,726 811
Other Foreign Countries	7,708	726			
Total	49,237	6,432	Total Flour:		6,609
Theese: United Kingdom		8,500	United States	_ '	116,302
United States	=	14,336			
Other Foreign Countries	-	1,558	Fruit and Vegetables,		
Total	_	19,389	Fresh: United Kingdom	_	1,063
			United States	- 1	12,858
Dhicle (a Chewing Gum):		154,405	Other Foreign Countries		986
Guatemala	-	22,541	Total	- .	14,407
Honduras, Republic of		15	Furniture:		
Total		176,961	United Kingdom	-	866
0.45.			United States Other Foreign Countries	<u> </u>	7,767 64
lothing: United Kingdom	_ 1	24,092	l		
British Possessions	-	48	Total		8,697
Germany Spain	=	1,763 2,328	Government Stores: United Kingdom	_ 1	5,147
United States	-	22,799	United States	_	16,665
Other Foreign Countries		1,517	Total		21,812
Total	-	52,547	Grain:		1014
oal and Coke :	Tons.		Indian Corn:		A 0.F4
United Kingdom	77	564	United States Mexico	=	6,371 812
United States	2,517	18,029	Other Foreign Countries	_	211
Total	2,594	18,598	Total		7,394
Joffee :	Lbs. 188	10	Piece .		
United States	68,703	13 5 ,2 32	Rice: United Kingdom	_	37,326
Mexico	1,200	119	United States	-	2,133
Honduras, Republic of	21,550 51,557	1,704 4,907	Other Foreign Countries		261
Total	143,198	11,975	Total	-	39,720
	110,100	11,010	Hardware and Cutlery		
Jonfectionery: United Kingdom	_	8,251	(including Lamps and		
British Guiana	_	2	Lampware) : United Kingdom	_	25,712
United States	-	4,950	United States	-	44,827
Other Foreign Countries		186	Other Foreign Countries		5,943
Total					76,482

No. 14.—QTANTITIES and VALUE of PRINCIPAL ARTICLES (including BULLION and SPECIE) IMPORTED from VARIOUS COUNTRIES during the Year 1908—continued.

1			1	1	_
Articles, and Countries whence Imported.	Quantities.	Value.	ARTICLES, AND COUNTRIES WHENCE IMPORTED.	Quantities.	Value.
Hats: United Kingdom United States Honduras, Republic of Other Foreign Countries		Dollars. 12,345 5,651 2,534 2,557	Provisions: United Kingdom British West Indies Germany Austria-Hungary Spain	-	Dollars, 78,956 286 5,993 1,982 1,768
Total	-	23,087	United States Other Foreign Countries	=	122,665 3,021
Hay and Oats: United Kingdom United States	_	5,150 14,839	Total Railway, &c., Plant and	_	214,671
Total		19,489	Materials: United Kingdom	_	119,839
Iron Roofing: United Kingdom Foreign Countries	_	15,159 121	United States Total		19,309
Total	_	15,280	Rope and Twine: United Kingdom		4,711
Lard: United Kingdom United States Mexico		74 20,366	United States Mexico Total	=	9,587 12 14,310
Mexico Total		20,572	Rubber :		
Live Stock: Cattle:	No.	1.00-	Guatemala Honduras, Republic of Other Foreign Countries	=	935 2,878 80
Guatemala Honduras, Republic of	1,804	1,025 49,024	Total	_	3,893
Total	1,852	50,049	Salt: United Kingdom United States	=	1,485 201
Horses and Mules: United States Mexico Guatemala Honduras, Republic of	No. 11 4 60 141	2,180 200 2,535	Mexico Total		1,693
Total	216	6,394	Silk Goods: United Kingdom India	_	3,648 22
Machinery (including Sewing Machines):			Germany Other Foreign Countries	=	1,284 1,903
United Kingdom Bahamas Germany	=	7,220 15 438	Total Soap:		6,857
United States Total		34,775 42,448	United Kingdom United States Other Foreign Countries	=	31,221 6,403 196
Malt Liquors (see "Beer, &c.").			Total		37,820
Musical Instruments: United Kingdom Germany United States Other Foreign Countries	-	2,106 3,104 4,880 202	Spirits: Brandy: United Kingdom France Cther Foreign Countries	Gallons. 625 2,178 449	1,885 5,320 562
Total		10,292	Total	3,252	7,767
Oils, Mineral : United States Other Foreign Countries	Gallons, 181,356 120	25,723	Gin: United Kingdom Holland Other Foreign Countries	Gallons, -2,632 2,050 848	1,532 1,306 531
Total	181,476	25,736(a)	Total	5,530 Gallons,	3,369
Paints: United Kingdom Germany United States	=	7,872 37 3,063	Whiskey: United Kingdom Dominion of Canada Germany United States	4,307 1,509 2 3,657	6,648 3,787 5 5,210
Total		10,972	Total	9,475	15,650
Perfumery: United Kingdom Barbados Germany France United States	-	4,250 230 2,356 1,597 5,771	Sugar: Unrefixed: United Kingdom United States Mexico	Lbs. 18,825 17,463 4,300	575 783 85
Total	_	14,204	Total	40,588	1,443

⁽a) Exclusive of \$10,285, the value of a quantity (not stated) of Oil (fuel) for launches.

No. 14.—QUANTITIES and VALUE of PRINCIPAL ARTICLES (including Bullion and Specie) Imported from Various Countries during the Year 1908—continued.

ARTICLES, AND COUNTRIES WHENCE IMPORTED.	Quantities.	Value.	ARTICLES, AND COUNTRIES WHENCE IMPORTED.	Quantities.	Value.
Sugar—cont. Refined: United Kingdom Germany United States	Lbs. 36,572 448 274,387	Dollars. 1,625 19 10,221	Wood and Timber: Lumber, rough: United States Mexico Total	Feet. 576,377 284 576,661	Dollars. 11,634 14
Total Tea: United Kingdom Foreign Countries	311,407 Lbs. 39.850 223	9,929 53	Lumber, dressed: United States	Fret. 971,204	20,396
Total	40.073	9,982	Mexico Total	971,488	20,423
Tobacco: Manufactured and Un- manufactured: United Kingdom United States Foreign Countries	725 169,870 220	468 17,092 28	Logwood : Mexico	Tons. 38	595
Total	170,815	17,583	Mahogany: Mexico		421,434
Cigars and Cigarettes: United Kingdom Jamaica United States Mexico Other Foreign Countries		2,105 367 4,488 4,549 891	Woollen Goods: United Kingdom Dominion of Canada Foreign Countries	=	14,657 235 1,223
Total		12,400	Total	_	16,115
Tortoise Shell: Maxico Honduras, Republic of Total		1,996 1,121 3,117	Bullion and Specie: United States	- - - -	25,000 550 6,385
Wines: United Kingdom Germany France	Gallons. 10,675 6,124 4,852	10,569 6,827 4,930	Guatemala Total		234 32,169
Spain United Staves Other Foreign Countries	2,013 1,194 600	2,926 1,317 478	TOTAL VALUE OF ALL ARTICLES IMPORTED (INCLUDING BULLION)		2,676,728
Total	25,458	27,047	AND SPECIE))	£	550,215

Note.—Conversions into £ sterling have been made at the rate of 4π , $1\frac{1}{2}d$, per dollar.

No. 15.—QUANTITIES and VALUE of PRINCIPAL ARTICLES of DOMESTIC PRODUCE EXPORTED to VARIOUS COUNTRIES during the Year 1908.

ARTICLES, AND COUNTRIES TO WHICH EXPORTED.	Quantities.	Value.	ARTICLES, AND COUNTRIES TO WHICH EXPORTED.	Quantities.	Value.
Bananas : United States	Bunches, 471,600	Dollars. 112,294	Plantains: United States	No. 939,000	Dollars. 7,128
Docoa : United Kingdom	Lbs. 29,174	5,657	Rubber: United Kingdom United States	Lbs. 267 25,113	157 16,418
		*	Total	25,380	16,578
Cocoanuts: United States	No. 5,072,150	83,068	Sugar, Raw: Mexico Honduras, Republic of	1.lis. 88,075 275	3,52
Gum, Sapodills: United Kingdom United States	Lbs. 9,044 746,598	2,894 226,846	Total Tortoise Shell:	88,850 Lbs.	3,53
Total	755,637	228,740	United Kingdom	0.100	10,52

No. 15.—QUANTITIES and VALUE of PRINCIPAL ARTICLES of DOMESTIC PRODUCE EXPORTED to VARIOUS COUNTRIES during the Year 1908—continued.

ARTICLES, AND COUNTRIES TO WHICH EXPORTED.	Quantities.	Value.	ARTICLES, AND COUNTRIES TO WHICH EXPORTED.	Quantities.	Value.
Wood and Timber: Cedar: United Kingdom Holland United States Total	34,021 279,001	Dollars. 5,012 1,700 14,699	Wood and Timber—cont. Mahogany: United Kingdom Holland United States	Feet. 6,044,598 6,284 3,906,654	Dellars, 348,339 300 208,615
France	Tons. 4,618 750 . 5,368	86,842 14,250 101,092	TOTAL VALUE OF ALL ARTICLES OF DOMESTIC PRODUCE EXPORTED	Dollars £	1,166,685 239,819

Note.—Conversions into £ sterling have been made at the rate of 4s. $1\frac{1}{3}d$, per dollar.

No. 16.—RATES and AMOUNT of CUSTOMS DUTIES levied on PRINCIPAL DUTIABLE ARTICLES IMPORTED, and on all DUTIABLE ARTICLES EXPORTED, during the Year 1908.

			Dur	ABLE	Arti	oles.					RATES OF DUTY LEVIED DURING THE YEAR 1908.	Amount Receive
			IMP	ORT I	DUTIES	3.						Dollars,
											Dollars, (ts.	2,555
Bacon and Ha		···	···	•••	•••	•••	***	. ka uual		ad ral. 90 Lbs.	10°/ 1 00	1,290
Beef and Pork Beer, Porter, C	lider :	und l	Porrv	•••	•••	nar f	Fallon o	r B rem	uted	Quarts	0 25	5,746
Boots and Sho		••••		•••	•••	<i>p</i> ·	•••	•••		ad ral.	10°/, 10°/, 10°/, 10°/, 0 02	8,908
		•••	•••	•••	•••	•••	•••	•••	•••	11	10%	2,799
		•••	•••	•••	•••	•••	•••	•••	•••	••	10°/0	4,798
offee (raw) .		•••	••.	•••	•••	•••	•••	•••	••• [per Lb.	0 02	2,760 21,446
Cotton Goods		•••	•••	• • •	•••	•••	•••	•••		ad ral.	10%	3,152
Orugs and Che Flour			•••	•••	•••	•••		•••	•••	••	10°/ 10°/ _c	9,808
Frain :	••	···	•••	•••	•••	•••	• •	•••	•••	,,	1	,,
Indian	Corn		•••	•••			•••	•••		,,	10%	739
Rice	•••	•••	••	•••	•••	•••	•••	•••	•••	,,	10°/ ₀ 10°/ ₀ 10°/ ₀ Petroleum 2 cts. (a);	3,504
Iardware and		ry (i	inoludir			d Lan	ipware)	•••	•••	,,	10%	5,612
Lard	••		•••	•••	•••	•••	•••	•••	•••	,,	Datus lours 4 sts (5):	1,798
Dils, Mineral		•••		•••	•••		•••		por l	Fallon {	other kinds 10 cts.	2,794
' .	•••									ad ral.		17,921
Boan	•••	• •	•••	•••	•••	•••	•••	•••	•••	un rui,	10°/, 10°/,	2,723
Spirits:	•••	•••	•••	•••	•••	•••	•••	•••	•••	"	1	1
Brandy		•••	•••	•••				per Pi	roof	Gallon	2 50 (b)	3,770
Gin	•••	•••	•••	•••	•••	•••	•••	٠,,	•	**	2 50 (b)	5,719
Whiske	y	•••	•••	•••		•••	• • •	11		11	2 50 (8)	14,351
										11	0 03	4,655
Sugar, Refine	1	•••	•••	•••	•••	•••	•••	•••		per Lb.	0 03	1,897
Геа	••	•••	•••	•••	•••	•••	•••	•••	•••	**	0 00	1,001
Pobacco :												
			•	•••	•••	•••	•••	•••	•••	,,	0 08	7,194
Cigars											1 86 per 1,000 and)	2,122
Oigara	•••	•••	•••	•••	•••	•••	•••	•••	•••	_	25% ad val.	
Cigaret	tes		•••	•••	•••	•••		•••		-	\$2 per 1,000 and }	8,823
										per Lb.	25% ad val.	1,066
•	•		ars and	orgare	illes j	•••	•••	•••	•••	per 110,	(\$1 per gallon and)	11
Wines, Sparkl	ing	•••	•••	•••	•••	•••	•••	•••	•••		25% ad val.	419
Gull3												6,953
" Still		•••	•••	•••	•••	•••	•••	•••	•••		and 10°/ _o ad val.	1
Woollen Good	k	•••	•••	•••	•••	•••	•••	•••	•••	ad val,	10°/ ₀	1,479
TOTAL	AMOU	NT C	ь Вит	Y REC	EIVED	ON .	ALL AR	TICLES	IMP	ORTED	DURING THE Dollars	191,676
YEAR	ENDI	D 3	ist Dec	EMBE	n, 190	8		•••			}	39,400
					•						τ 🏗	70,100
				_							1	
			Expor'	r Du	PIES						1	
raad										per Ton	0 25	1,908
Logwood		••	•••	•••	•••	•••	•••	•••	•••	per zon	V 20	1
Mahogany								per 1.0	00 S	up. Fect	0 75	7,025
		••	•••		•••	•••	•••	,				1
												3 000
Tores	A MOTO	מיזיא	r Evpa	nn Dr	rry P	אז מז.	ተለ ጥክ።	TREAS	HRV	DURIN	THE YEAR Dollars	8,933
FOIVE	n 31a	r M	AROH, 1	908				IMM			· · · · · · · · · · · · · · · · · · ·	1,886

Note.—Conversions into & Sterling have been made at the rate of 4s. 13d, per dollar,

(a) If below 130° flash test, 6 cts. per gallon,

(b) No allowance for under proof, but the duty was increased in proportion to the increase of strength over proof.

No. 17.—Amount Deposited in, and Withdrawn from, the Government Savings Bank in each of the Years 1906, 1907, and 1908, with the Number of Depositors and Amount standing to their Credit at the end of each of those Years.

	Number		Number		AMOUNT.				
	YF	ears.			OF DEPOSITORS.	Deposited (including Interest credited).	Withdrawn.	Standing to Credit of Depositors at end of Year (including Interest credited).	
1906					542	Dollars, 23,223	Dollars. 15,348	Dollars. 67,952	
1907	•••	•••	•••		588	23,592	20,996	70,548	
1908	•••				63 0	27,041	29,503	68,086	

No. 18.—Number of Post Offices, and Postal and Telegraph and Telephone Revenue and Expenditure in each of the Years 1906, 1907, and 1908.

				Number of	R	VENUE.	EXPE	DITURE.
	Y	EARS.		POST OFFICES.	Post Office.	Telegraphs and Telephones.	Post Office.	Telegraphs only.
1906			 	23	£ 2,353	. £ , 990	£ 4,502	£ 2,251
1907			 	22	3,167	1,128	4,592	2,793
1908	•••		 	22	2,929	1,251	4,981	2,188

No. 19.-NUMBER of LETTERS, &c., DEALT WITH in each of the Years 1906, 1907, and 1908.

Delivery,	YEARS,	LETTERS.	Post Cards,	NEWSPAPERS, BOOK PACKETS, SAMPLES AND CIRCULARS.	Parcels.	TELEGRAMS.
Intornal	. {	68,564 86,680 108,679	1,896 1,485 1,940	11,854 10,414 14,831	1,335 871 1,468	10,195 12,089 16,036
External (from and to places abroad)	K 1 1907	166,786 188,862 198,328	17,763 24,638 24,547	103,679 112,180 114,817	4,978 5,234 7,618	- -
Тотаі	1906 1907 1908	235,350 275,542 307,007	19,159 26,128 26,487	115,538 122,594 129,148	6,313 6,105 9,086	10,195 12,089 16,036

No. 20.—Number of Money Order Offices and Amount of Money Orders Issued and Paid in each of the Years 1906, 1907, and 1908, distinguishing Countries.

				AM	OUNT OF M	ONEY ORD	ers		
	NUMBER		Issued in Ti	ie Coron	Υ.	,	PAID IN TH	E COLONY.	
YEARS.	OF MONEY ORDER OFFICES.	I	Payabl	e in			Issued	l in	
		The United Kingdom.	British Possessions.	United States.	All Countries.	The United Kingdom,	British Possessions.	United States.	All Countrie
		£	£	Dollars.		£	£	Dollars.	
1906	. 6	1,051	324	8,887	£1,375 and \$8,887	237	58	1,288	\$295 and \$1,288
1907	6	1,308	320	25,114	£1,628 and \$25,114	400	32	1,688	£432 and \$1,688
1908	6	1,594	251	25,436	£1,845 and \$25,436	196	87	1,660	£283 and \$1,660

Telegraph and Telephone instruments, was open in each of the Years 1906, 1907, and 1908. No. 21.—TELEGRAPHS AND TELEPHONES.—A Government line, 97 miles in length, fitted with both

A Telephone Line, 164 miles in length, was also open in each of those years. In addition, there are also telephone services in connection with the tramways at Stann Creek and Sennis Rivers in the Toledo District.

No. 22.—RAILWAYS.—The construction by the Government of the "Stann Creek Railway" was commenced in the early part of 1907.

This railway, which has a gauge of 3 feet, starts from a deep-water pier at Commerce Bight, Stann Creek, and will extend into the interior for about 25 miles. It is being constructed for the primary purpose of conveying bananas and other produce to the coast for shipment.

The first rection (15 miles) of the line was opened for traffic on the 17th October 1908, but it is stated in the British Honduras ideport for the year ended 31st March 1909 that "very little use of the railway was made by the public before the end of the year." The cost of the construction is estimated at \$500,000.

No. 23.—TRAMWAYS.—There are two tramways in the Colony (one in the Stann Creek and the other in the Toledo District) open for public traffic, having a total length of about 12 miles in 1906, 1907, and 1908. These tramways are principally used for the carriage of bananas from the interior to the coast for shipment.

No. 24.—APPROXIMATE ACREAGE of LAND under SUGAR CANE and COFFEE, and ESTIMATED PRODUCTION in each of the Years 1906, 1907, and 1908.

		V		Sug.	AR CANE.	Coffee.				
		YEAI	RS.	Acreage.	Production of Sugar.	Acreage.	Production.			
1906	•••			 915	Cicts, 12,596	10 acres and 23,300 trees	<i>Lbs.</i> 11,500			
1907				 925	12,308	10 ., 25,000 ,,	10,300			
1908		•••		 925	12,099	10 ,, 25,000 ,,	10,300			

Notes.—The figures are approximate only—particulars of both acreage and production for some of the Districts not being available. For the quantities and values of the principal articles of Domestic produce expected, see Table No. 15, pp. 692-3.

(a) Inclusive of certain quantities of Sugar produced for which the acreage is not stated in the original returns.

LIVE STOCK .- Complete live stock statistics for the several Districts of the Colony are not available.

No. 25.—AVERAGE PRICES of VARIOUS ARTICLES of USE or CONSUMPTION in each of the Years 1906, 1907, and 1908.

			1	Averac	e Prices.		
	ARTICL	28.	19	06.	1907 and 1908.		
			Belize.	Districts (a)	Belize.	Districts. (a)	
			Dollars Dollars	Dollars Dollars	Dollars Dollars	Dollars Dollars	
Wheaten Flour	•••	(per Barrel of 196 Lbs,	6:50 to 8:50	6.00 to 14.00	6:50 to 8:50	6:00 to 14:00	
Wheaten Bread		per Lb,	0.06	0.06 to 0.25	0.01	0.04 to 0.23	
Horned Cattle	•••	per 130.	25:00 to 40:00	30.00 to 50.00	25.00 to 40.00	30.00 to 50.00	
Horses		1	40.00 to 100.00	40.00 to 100.00	10.00 to 100.00	40.00 to 100.00	
Sheep	•••	••• ,,	4.00 to 5.00	8.00	4:00 to 5:00	88 in 1907; \$4 in 190	
Goats	•••	*** ",	4.00 to 5.00	2.00 to 5.00	4:00 to 5:00	2.00 to 5.00	
Swine	•••	***	2.00 to 8.00	1.50 to 15.00	2.00 to 8.00	1:50 to 15:00	
Butter, Salt	•••	per Lb.	0.35 to 0.45	0.40 to 1.00	0:35 to 0:45	0.40 to 1.00	
" Fresh	•••	··· ' ,.	0.45 to 0.50	0.45 to 0.50	0°45 to 0°50	0.45 to 0.50	
Cheese	•••	,,	0.25 to 0.35	0.25 to 0.40	0°25 to 0°35	0°25 to 0°40	
Beef	•••	,,	0.12 to 0.15	0·10 to 0·20	0.12 to 0.15	0·10 to 0·20	
Mutton	•••	*** ,,	0.20	0·18 to 0·25	0.20	0.18 to 0.25	
Pork	•••	,,	0.12 to 0.15	0·10 to 0·18	0·12 to 0·15	0·10 to 0·20	
Rice	•••	per Quart	0.06	0.06 to 0.12	0.08	0.06 to 0.15	
Coffee	•••	per Lb.	0.12	0.15 to 0.35	0.15	0.15 to 0.35	
l'ea	•••	*** 31	0.35 to 0.80	0.45 to 0.90	0.35 to 0.80	0.45 to 0.90	
Sugar	•••		0.04 to 0.10	0.03 to 0.12	0.04 to 0.10	0.03 to 0.15	
Salt	•••	per Quart	0.02 to 0.04	0.03 to 0.05	0.02 to 0.04	0.02 to 0.05	
Wine Brandy	•••	per Bottle	0.50 to 1.50	0.50 to 1.50 1.25 to 3.50	0.50 to 1.50 1.00 to 2.00	0.50 to 1.50 1.25 to 3.50	
	•••	*** "	1.00 to 2.00 0.25	0.25 to 0.40	0.25	0.50 to 0.40	
Cobacco, Leaf		per Lb.	0.25	0.25 to 0.40	0.23	0.25 to 0.40	

(a) It is stated in the original returns that prices in the Cayo District are generally much higher than those in the other Districts, owing to its remoteness, to the lack of proper facilities of transport, and, in the dry season, to the inability of the motor launches to reach the Cayo. The prices in other Districts are stated to differ very little from those quoted for Belize.

No. 26.—Average Rates of Wages for various Descriptions of Labour in each of the Years 1906, 1907, and 1908.

D		.		Average Ra	AVERAGE RATES OF WAGES.				
DESCRIPTION	ONS OF	1,ABO	UR.	1906-7.	1908.				
Domestic (in town a Female Male Plantation Labour Wood Cutting Trades: Blacksmiths Carpenters Masons		ntry):		\$5.00 to \$8.00, and found. \$10.00 to \$15.00 ", \$7.00 to \$12.00 } with rations. \$2.50 (a) \$1.50 \$2.00	\$3.00 to \$8.00, and found. \$10.00 to \$15.00 ", \$4.00 to \$12.00, with rations. \$10.00 to \$14.00 ", ", \$2.50 (a) \$1.50 \$2.00				
Casual Labour in To			"	\$0.50 to \$1.00 without rations.	\$0.50 to \$1.00, without ration				

Note.—The scale for rations is 7 lbs. of flour and 4 lbs. of pork per week, or its equivalent in cash of \$1: except at Caye, where its cash equivalent is \$1.60.

(a) The rate at Cayo was \$2.50 per day.

ı

BRITISH GUIANA.

No. 1.—ESTIMATED AREA, and POPULATION of EACH SEX according to the CENSUS taken in 1891, and as estimated on 31st December, 1901 and 1908.

ESTIMATED AREA.	Valar	Population	(EXCLUDING ABO	ORIGINES), (b)	
ESTIMATED AREA.	YEARS.	Males.	Females.	TOTAL.	
Square Miles, 90,500	1891 (Census) 1901 (Estimated) (a) 1908 (",)	No. 147,708 156,697 154,822	No. 123,023 137,261 142,350	No. 270,731 293,958 297,172	1

No. 2.—Number of Births, Deaths and Marriages Registered in each of the Years 1906, 1907, and 1908.

		Y	EARS.			İ	Births,	DEATHS.	Marriages.
1906 1907 1908	•••	•••	•••	•••	•••	::: }	10,113 8,606 8,299	8,844 11,262 9,381	1,154 1,102 1,159

No. 3.—Number of Immigrants and Emigrants of Each Sex from and to India, and Amount of Savings taken away by Coolie Emigrants, in each of the Years 1906, 1907, and 1908.

		Immigrants,			Е	MIGRANT	s.	SAVINGS OF EMIGRANTS.		
PORTS OF ARRIVAL AND DEPARTURE.	YEARS.	Males.	Females.	TOTAL.	Males.	Fomales.	Total.	Remitted through Government.	Estimated Value of Jewellery taken away.	
Calcutta { Madras {	1906 1907 1908 1906 1907 1908	1,534 1,266 1,235	709 564 550 —	2,243 1,830 1,785	978 832 566 6 9	423 350 259 3 4	1,401 1,182 825 9 13		£ parately guished,	
TOTAL {	1906 1907 1908	1,584 1,266 1,285	709 564 550	2,243 1,830 1,785	984 841 569	126 354 262	1,410 1,195 831	5,661 12,145 6,591	883 2,018 1,800	

(a) Exclusive of Immigrants brought from India at their own expense, as follows:-

	YKAR		Numb	er.			
1906	 	 		•	14	•	
1907	 	 			25		
1908]		14		

No. 4.—Number of State-Aided Primary Schools, and of Scholars on the Rolls and in Average Attendance, in each of the Years 1906, 1907, and 1908.

	YEARS.		N-	Number	OF SCHOLARS.
	YE.	ARS.	Number of Schools,	On the Rolls.	In Average Attendance,
1906 1907 1908	•••		 218 223 223	29,505 30,888 33,085	17,871 18,457 19,208

Note.—Secondary Education is provided for by the Government Institution known as Queen's College, and by a few private schools. The total number of students in the College was 134 in 1908-9.

Note.—The figures given are exclusive of the Military Population.

(a) It is stated in the Report on the British Guiana Blue Book for 1901-2 that "there was no Census taken in 1901, it being considered inadvisable to incur the expense."

(b) The population of the aborigines cannot be reliably stated, owing to their nomadic habits; at the Census of 1891, 7,463 aborigines were enumerated, whilst in 1908 they were estimated to number 6,917.

No. 5.—Number of Persons Apprehended or Summoned, Convicted and Acquitted in each of the Years ended 31st March, 1907, 1908, and 1909.

Number of Persons	Apprehende	D OR SUMMON	ED			} 1906-7 1907-8 1908-9	23,937 24,355 22,898
			NUMBER	or Persons C	ONVICTED.		Number of
	YEARS ENDED 31ST MARCE	I. For Prædial Larceny.	For other Offences against Property.	For Offences against the Person.	For other Offences.	PERSONS ACQUITTED OR DISCHARGED.	
In Inferior Courts	{	59 153 105	999 1,222 968	2,318 1,963 2,171	9,282 9,287 8,549	12,658 12,625 11,793	11,185 11,642 11,003
In Superior Courts	1907 1908 1909	=	26 18 26	32 11 22	21 23 7	79 52 55	29 23 29

No. 6.—Total Net Amount of Public Revenue and Expenditure in each of the Years ended 31st March, 1907, 1908, and 1909.

	0 - 11 - 11 - 11 - 11 - 11 - 11 - 11 -	, , , , , , , , , , , , , , , , , , , ,		
		1907.	1908.	1909.
i		Yes	ars ended 31st Mar	ch.
į-				
	Revenue (a)	£ 528,654	£ 541,203	£ 532,805
	Expenditure (b)	514,053	520,046	539,197
	EXPENDITURE (0)	314,033	320,040	000,101

⁽a) Exclusive of Loans raised and advances repaid.

No. 7.—NET AMOUNT of the VARIOUS BRANCHES of PUBLIC REVENUE and EXPENDITURE during the Year ended 31st March, 1909.

Branches of Revenue.	NET AMOUNT.	BRANCHES OF EXPENDITURE.	NET AMOUNT.
Customs:	£		£
	304,713	Governor	
Tonnage Dues	11,513	Legislative	82
Storage, &c	2,544	Government Secretariat	4,852
	20,542	Registrar's Office (including Registration)	
" " on Matches	., 1,321	Auditor-General's Department	3,702
" " " Bitters and Cordials	147	Receiver-General's Department	
Licences:		Commissioner of Stamps	603
Rotail Spirit	64,028	Lands and Mines	
Other licenses (except for Gold mining) .	24,133	Harbours	
	11,711	Pilotage	
	9,289	Customs Department	
Government Lands, Houses, and Establishmen	ts 13,648	Commissioner (Essequebo and Pomeroon Rivers)	
Post Office, Telegraph, and Telephone Receipts.	18,188	North-west District	1,334
Crown Lands:		Administration of Justice (including Judges,)	25,004
Royalties	6,412	Law Officers and Magistrates))	- ,-
Licences of Occupancy, &c. (Acreage Tax) .	1,344	Official Receiver	440 4
	2,995	Police	
A1 60 * 1	1,592	Prisons	
Sales of Crown Lands	1,904	Fire Brigade	
Gold Mining:		Education	
	4,467	Ecolesiastical	
Royalties :	****	Poor Relief	14,017
	10,742	Medical Department	
Precious Stones	12	Hospitals and Asylums	41,585
	. 10,785	Local Government Board	
	4,839	Vaccination	
Miscellaneous	5,986	Science and Agriculture	
		Militia and Volunteers Post Office and Local Telegraph and Telephone	
			23,822
		Service	6.957
		Colonial Civil Engineer	0,007
		1 1 1	16,722
		1 11	0.210
		1 ., , ,	1,000
		1	00'005
		1 25 1 1 1 1 1 1 1 1 1 1 1 1 1 1 1 1 1 1	41 050
		Immigration Department	0.000
		Public Debt (including Sinking Fund)	10'10"
		1	
		1 Oct of the state of	05.010
		Miscellaneous	
		intecentations	
Тотаі	532,805	TOTAL	589,197
	7,249 7,075	Loans repaid	. 51,100

⁽b) Inclusive of payments to the Sinking Fund.

1.7

No. 8.—Total Amount of Public Debt Ourstanding on the 31st March, 1907, 1908, and 1909, with the various Rates of Interest payable thereon, together with the Amount standing to the Credit of the Sinking Fund on each of those Dates.

	RATES OF		Amount of Public Debt outstanding on 31st March.				
	INTEREST.	1907.	1908.	1909.			
Loans for Public Works and General Purposes	Per cent. 4 3½ 3, 3½ and 4	£ 239,100 265,000 283,620	£ 238,200 265,000 296,120	£ 237,100 265,000 303,195			
Loan raised for Immigration purposes guaranteed by General (Revenue (a)	! 4 !	120,000	120,000	70,000			
TOTAL AMOUNT OF DEBT OUTSTANDING ON 31ST MARCH	_	907.730	919,320	875,295			
Amount standing to the credit of the Sinking Fund		198,969	218,037	237,954			

⁽a) The capital and interest are payable out of moneys received (as indenture fees, &c.) from planters, which are not included in the Colonial Revenue statements.

No. 9.—Number and Tonnage of British and Foreign Vessels Entered and Cleared in each of the Years ended 31st March, 1907, 1908, and 1969.

		ENTERED.			OLEAPED.	A
YEARS ENDED 31st March.	Brivish.	Fonkien.	Total.	British.	Foreign.	Total.
	Vessels. Tons.	Vessels. Tons.	Versols. Tons.	Vestris. Tons.	Vessels. Tons.	Vessels. Tops.
1907	569 268,034	599 104,373	1,168 887,407	686 263,254	595 104,843	1,175 868,987
1908	883 276,509	191 117,697	1,374 394,206	884 275,850	488 117,321	1,368 392,674
1909	1,116 301,400	630 180,932	1,716 182,332	1,113 299,109	983 175,9 3 8	1,746 170,052

No. 10.—Number and Tonnage of Salking and Steam Vessels of each Nation Entered and Cleared during the Year ended 31st March, 1809.

			ENTH	ERED.					CLEA	RED.				
NATIONALITY OF VESSELS.	SAILING.		SAILING.		SAILING. STEAM,		To	Toral.		Saulisu,		:A&.	TOTAL.	
	Vessels.	Tons.	Vessels,	Tons.	Vex-ols.	Tons.	Vancela.	Tons.	Vossola,	Tons.	Уаксиів.	Tona,		
British	894	19,937	222	281,413	1,116	301,400	\$80	10,647	: :	279,544	1.113	 200,164		
Russian	9	2,738	-	- 1	; ; ,	2,738	a	1,886	;		ñ	1.581		
Norwegian	3	1,453	38	88,908	41	40,891	3.	1,458	. 38	29,908	11	10,35		
Danish	-		13	20,737	13	20,737			! 13	20,787	18	20,73		
Dutch	121	831	76	97.585	199	918.80	127	839	79	97,019	206	58,689		
French	3	129	26	10,753	29	10,898	3	129	28	10,763	29	10,89		
Spanish	1	94	_	_ '	1	24	1	64	_		1	94		
American	12	7,293	_	_	:3	7,399	ĭ1.	5,761	_		11	6,76		
Venezuelan	326	691		- :	326	601	826	r)91	!		826	£163		
TOTAL	1,369	33,096	377	449,236	1,746	482,332	1.987	31,261	-79	447,791	1,746	179,85		

No. 11.—NUMBER and TONNAGE of BRITISH and FOREIGN VESSELS ENTERED and CLEARED from and to each COUNTRY, with CARGOES and in BALLAST, during the Year ended 31st March, 1909.

0		WITH C	ARGOES.			In Ba	LLAST.		WITH (CARGOES	and in B	ALLAST
COUNTRIES FROM AND TO WHICH ENTERED OR CLEARED.	Brit	rish.	For	EIGN.	Brit	чвн.	For	eign.	Brit	rish.	For	EIGN.
· · · · · · · · · · · · · · · · · · ·	Vessels.	Tons.	Vessels.	Tons.	Vessels.	Tons.	Vessels.	Tons.	Vessels.	Tons.	Vessels.	Tons
						ENTI	ERED.					
United Kingdom	1	1,669	14	10,583		_	2	700	1	1,669	16	11,28
British Possessions :	•	1,000	• • • • • • • • • • • • • • • • • • • •	10,000			_	• • • • • • • • • • • • • • • • • • • •		2,000	-	-1,20
Cape Colony		_	-	-	1	2,795			1	2,795	-	_
West Africa	_	-	-	-	3	6,066	_		3	6,066	-	
British India	4	8,161	-	-	_	- 1	-	_	4 1	8,161	_	
Bermuda West Indies	1 289	59 248,290	- 65	91,081	- 6	6,848	3	1,984	295	59 250,138	68	93,06
Foreign Countries :	258	13,689	62	43,127	530	2,704	119	6,222	788	16,393	181	49,34
Dutch Guiana French Possessions	8	451	8	5,521			5	710	8	451	13	6,28
Portugaland Por-				,021		İ						
tuguese Posses-	1	1,782	2	2,104	_		_	-	1	1,782	2	2,10
Spain and Spanish Possessions	_	-	1	94	1	1,913	-	-	1	1,913	1	9
United States	8	4,352	14	11,178	-	- 1	-	-	8	4,352	14	11,17
Cuba	1	1,048	-	-	-	-	1	2,418	1	1,043	1	2,41
Venezuela	-	-	331	8,792	1	69	1 2	487	1	69	332 2	4,27
Brazil Argentine Re-	_	_	_	-	1	2,001	2	931	1	2,001	2	98
public		-	-		2	4,508			2	4,508		_
Totals of British (And of Foreign)	571	274,496	497	167,480	545	26,904	133	13,452	1,116	301,400	630	180,98
Vessols		ĭ	,068			(678			ı,	746	
TOTAL Tons		441	976			40,	356			482	332	
	· <u>·</u>	*- * 12F	. •		umtu	OLE	ARED.	12:VE .VIE	entermentalistic for the for A. Forest many state of the second			
		· · · · · · · · · · · · · · · · · · ·					l					
United Kingdom	3	4,322	16	11,999	-	- !	-	-	3	4,822	16	11,99
British Possessions : British India		-	-	-	1	2.151		-	1	2,151		-
Dominion of Canada	1	1,782	-	-	1	249	-	-	2	2,031	_	_
West Indies	278	232,895	35	38,103	16	25,152	22	15,269	294	258,047	57	53,37
British Honduras	-	-	-	_	1	2,426	-	_	1	2,426	_	-
Foreign Countries : Holland	_	_	2	1,034	_	-	_	-	-	'	2	1,0
Dutch Possessions	84	9,589	69	79,117	711	5,586	123	2,842	795	15,175	192	81,9
	1	1,589	1	972	-	-	- 1	-	1	1,689	1	9
France	1		16	5,245	2	1,677	4	3,455	9	2,038	20	8,7
France French Possessions	7	361					6	3,137	4	10,894	14	14,8
French Possessions United States	3	8,763	8	11,430	1	2,131					11	
French Possessions				11,430	1 	2,131	-	_	1	68	-	-
French Possessions United States United States Pos-	3	8,763		11,430 — —	1 - -	- -	- 1	1,499	1	68	- 1	1,4
French Possessions United States United States Possessions Cuha Republic of \(\)	3	8,763		11,430 — — —	1 1	- - 199	- 1	_	1 1	68 -	1 -	1,4
French Possessions United States United States Possessions Cuba Republic of { Honduras}	3	8,763		11,430 — — — — 5,122	-	-	- 1 - 1	_		-	1 - 329	-
French Possessions United States United States Possessions Cuha Republic of \(\)	3	8,763	- - -	-	- - 1	— — 199	_	1,499	- 1	199	_	5,1
French Possessions United States United States Possessions Cuba Republic of { Honduras} Venezuela Argentine Re- public }	3	8,763	8 — — — — — — — — — — — — — — — — — — —	 5,122	- 1 1	— — 199	_	 1,499 69	1	199	329 1	5,1 3
French Possessions United States United States Possessions Cuba Republic of thonduras Venezuela Argentine Republic Totals of Briti # 1	3 1 378	8,763 68 — — — —	8 — — — — — — — — — — — — — — — — — — —	 5,122 350	- 1 1	199	- 1 -	 1,499 69	1	199 69 — 299,109	329 1	1,44

No. 12.—NUMBER and TONNAGE of VESSELS ENTERED and CLEARED at each PORT, with CARGOES and in Ballast, during the Year ended 31st March, 1909.

		ENTERED.						CLEARED.				
Ports.	WITH C	ARGOES.	in Ba	LLAST.	To	ral.	With C	ARGOES.	In Ba	LLAST.	Tor	AL.
	Vessels.	Tons.	Vessels.	Tons.	Vessels.	Tons.	Vessels.	Tons.	Vessels.	Tons.	Vessels.	Tons.
Georgetown, Deme-	508	434.029	44	37,714	552	471,713	487	108,283	66	60,526	.53	468,809
New Amsterdam, Berbice.	15	1,150	-		15	1.150	-		-	-	_	-
North West District (Morawhanna).	324	383	-		324	383	324	383		-	324	383
Springlands	221	6,414	634	2,642	855	9,056	43	4,175	826	5,685	869	9,860
TOTAL	1,068	441,976	678	40,356	1,746	182,332	854	412,841	892	66,211	1,746	179,052

No. 13.—TOTAL VALUE of the IMPORTS and EXPORTS of MERCHANDISE and of BULLION and SPECIE in each of the Years ended 31st March, 1907, 1908, and 1909.

	**				Imports.		Exports.			
ENDE	YEA D 31st		юн.	Merchandise.	Bullion and Specie.	TOTAL.	Merchandise,	Bullion and Specie.	Тотац.	
1907	•••	•••		£ 1,635,227	£ 55,577	£ 1,690,804	£ 1,453,946	£ 389,162	£ 1,843,108	
1908	•••			1,716,458	18,900	1,765,358	1,425,839	285,704	1,711,543	
1909	•••	•••		1,785,100	58,847	1,838,947	1,791,277	312,899	2,104,176	

Notes.—The value of dutiable articles "warehoused for exportation, and transhipped" is included in the figures given in the above table. For the amount in 1908-9, see the next table.

Conversions into £ sterling have been made by the British Guiana Government at the rate of 4s. 2d. per dollar.

No. 14.—TOTAL VALUE of IMPORTS and EXPORTS (including BULLION and SPECIE) from and to EACH COUNTRY, distinguishing the EXPORTS of DOMESTIC and OTHER PRODUCE, during the Year ended 31st March, 1909.

							•	1	Exports.	
Countries,				Imports.	Produce of British Guiana.	Produce of Other Countries.	тоты.			
Juited Kingdom							£ 977,384	£ 860,591	£ 16,007	£ 906,598
.,	•••	•••	•••	•••	••					
British Possessions: East Indies Dominion of Can Nowfoundland Bermuda West Indies	nda 	•••				:::	27,124 126,128 ————————————————————————————————————	763,058 2,483 1,269 67,473	1,813 — 6,838	764,896 2,493 1,269 78,811
***************************************			***	···	•••			_		
	1017	rr BRI	TISH	Posses	BIONE	•••	195,558	834,228	8,181	842,409
	Тотл	ci. Bri	ITISH	Емри	Æ		1,172,942	1,694,819	54,188	1,749,007
Poreign Countries: Denmark Danish West Indi Germany Holland Dutch West Indi ,, Guiana France French West Indi ,, Guiana Portuguese Posse United States Venezuela Argentine Repub	ies ssions	 es (a)		 			2,957 104 5 50,068 2,016 15,512 1,698 8,276 524,096 421 266	221 1,385 11,508 10,705 2,571 8,317 1,115 807 3,523 221,923 20 1,452 143	261 6 20,589 1,563 4,038 2,599 52 1,637	300 1,385 11,505 10,966 2,577 28,900 1,117 2,377 7,561 224,522 1,432 1,780
							605,354	263,690	30,828	294,518
Fransit Trade (i.e., g exportation only a	oods l	liable t ishippe	to dui ed).	ty ware	chouse	l for	60,651	_	60,651	60,651
	Тота					- 1	1,838,947	1,958,509	145,667	2,101,176

Note.—Conversions into £ sterling have been made by the British Guiana Government at the rate of 4s. 2d. per dollar.

(a) Further details cannot be given.

No. 15.—QUANTITIES and VALUE of PRINCIPAL ARTICLES (including BULLION and SPECIE) IMPORTED from VARIOUS COUNTRIES during the Year ended 31st March, 1909.

ARTICLES, AND COUNTRIES WHENCE IMPORTED.	Quantities.	Value.	ARTICLES, AND COUNTRIES WHENCE IMPORTED.	Quantities.	Value.
Agricultural Implements: United Kingdom Dominion of Canada United States	- - -	Dollars. 20,984 6 1,968	Building Materials (see also "Bricks," "Cement," and "Lime"): United Kingdom Dutch Guana	= :	Dollars. 7,254
Total	_	22,958	United States Total		4,666 11,924
Bacon and Hams: United Kingdom British Possessions United States Other Foreign Countries Total	Lbs. 63,752 58 188,352 177 252,339	12.478 14 25,528 46 38,066	Butter and Butter Sub- stitutes (except "Oleo- margarine," &c.) (see also "Ghee"): United Kingdom Dominion of Canada British West Indies Denmark	Lbs. 77,463 32,963 3 28,813	18,893 10,615 2 9,583
Bags and Sacks: United Kingdom British East Indies	No. 636,943 605,000	65,515 64,325	France Other Foreign Countries Total	357,859 23,322 520,423	71,522 6,576 117,191
British West Indies Dutch Guiana United States	13,846 711 10,700	1,730 63 1,145	Olcomargarine and Margarine Substances:	Lbs	
Total	1,267.200	132,778	Holland United States	60,500 1,600 45,100	6,531 182 4,826
Beef, Pickled: British West Indies Dutch Guiana United States	Barrels. 5	93 6	Total	107,200	11,539
Total	6,952	117,413	Cabinetware and Uphol- stery: United Kingdom British Possessions	_	11,688 4,338
Beer, Ale and all Malt Liquors: United Kingdom	Gallonx. 174.063	117,613	United States Other Foreign Countries		4,250 710
British West Indies Foreign Countries	186 3,145	175 2,642	Total	_	20,986
Total Bicycles and Tricycles	177,394	120,430	Cement: United Kingdom British West Indies Foreign Countries	Barrels. 10,366 20 3,851	20,891 66 6,333
(including parts): United Kingdom British West Indies Foreign Countries	_ _ _	18,315 726 852	Total	14,237	27,290
Total		19,893	Cheese: United Kingdom Dominion of Canada	Lbs. 20,588 35,910	3,491 5,823
Books, Printed: United Kingdom British Possessions Foreign Countries	<u>-</u> -	19,703 557 1,237	Holland Other Foreign Countries Total	198,923 5,109 260,530	29,099 805 39,218
Total		21,497			<u>.</u>
Boots and Shoes: United Kingdom British Possessions United States Other Foreign Countries	_ _ _ _	67,013 2,063 22,068 888	Clothing, Ready-made: United Kingdom British Possessions Foreign Countries		53,149 892 838
Total		92,032	rotal		54,879
Bread, Biscuits, and Crackers: United Kingdom British Possessions United States Other Foreign Countries	Lbs. 77,186 24,971 247,057 871	12,198 2,868 12,919 90	Coal, Patent Fuel, and Coke: United Kingdom British West Indies United States Total	Tons. 22,932 3 10,589	112,167 43 42,036 154,246
Total	350,085	28,075	Coffee (including Chicory and all substitutes for	Lha.	
Bricks: United Kingdom British West Indies United States	No. 968,535 2,000 6.100	31,105 1 3 3 370	Coffee): United Kingdom British West Indies United States Other Foreign Countries	5,932 10,565 141,315 442	638 880 10,185 42
Total	976,635	31,608	Total	158,254	11,745

No. 15.—QUANTITIES and VALUE of PRINCIPAL ARTICLES (including BULLION and SPECIE) IMPORTED from VARIOUS COUNTRIES during the Year ended 31st March, 1909—continued.

ARTICLES, AND COUNTRIES WHENCE IMPORTED.	Quantities.	Value.	ARTICLES, AND COUNTRIES WHENCE IMPORTED.	Quantities.	Value.	
Confectionery: United Kingdom British Possessions Foreign Countries	<u>-</u>	Dollars. 15,901 67 387	Flour: United Kingdom British East Indies West Indies Dominion of Canada	Barrels. 9 32 185 28,218	Dollars. 79 147 1,230 149,865	
Total	_	16,355	Dutch Guiana United States	28,218 6 160,557	39 815,746	
Cordage: United Kingdom British Possessions United States	Cwts. 1,450 635 367	15,064 6,559 2,990	Total Fruit and Vegetables :	189,007	967,106	
Total	2,452	24,613	Dried and Preserved: United Kingdom British Possessions	=	13,620 1,458	
Cornmeal and Oatmeal: United Kingdom British Possessions Portuguese Possessions	Lbs. 35,996 3,284 80	2,784 96 2	United States Other Foreign Countries Total		3,368 2,630 21,076	
United States Total	1,174,760	26,648	Ganja ("Cannabis Indica") (see under "Opium").			
Cotton Manufactures (see "Linen, &c.").			Ghee: United Kingdom British East Indies British West Indies Foreign Countries	Lhs. 53,144 47,788 2,445 1,240	8,161 8,041 368 659	
Drugs, Chemicals, and Apothecaries' Wares: (a) United Kingdom British Possessions	_	58,063	Total	107,617	17,229	
United States Other Foreign Countries		1,159 10,711 1,621	Government and Naval Stores: United Kingdom		00 210	
Total		71,554	British Possessions Foreign Countries		93,346 584 3,749	
Earthenware and Glass- ware : United Kingdom	_	46,595	Total		97,679	
British Possessions United States Other Foreign Countries		600 4,955 4,345 56,495	Grain and Pulse: Indian Corn: British West Indies United States Other Foreign Countries	Lbs. 200 406,852 1,884	5 8,042 42	
			Total	408,936	8,089	
Fish: Dried: United Kingdom United Kingdom Dominion of Canada British West Indies United States Other Foreign Countries Total	Cwts. 578 45,070 3.960 198 117	3,557 209,241 14,882 6,098 778 234,556	Oats: United Kingdom Dominion of Canada British West Indies Holland United States Total	Lbs. 522,892 397,084 24,188 3,054,048 347,772 4,345,984	12,623 8,010 558 65,331 6,486	
Pickled: United Kingdom Dominion of Canada	Barrels. 8 3,626	50 25,268	Rice : United Kingdom British East Indies	Lbs. 773,966 591,137	93,008 20,636 17,284	
British West Indies United States Other Foreign Countries	883 696 53	1,758 4,691 331	" West Indies … Other Foreign Countries Total	48,402 17,751 1,431,256	1,559 522 40,001	
Preserved and Smoked: United Kingdom Dominion of Canada British West Indies United States Other Foreign Countries	1,766 Lbs. 226,522 76,697 1,849 198,957 1,581	32,607 4,943 223 : 23,838 266	Other Grain and Pulse: United Kingdom British East Indies Dominion of Canada British West Indies Holland United States Other Foreign Countries		48,605 37,548 43,478 2,071 9,865 25,762 1,336	
Total	505,606	61,877	Total		168,665	

⁽a) Including acids, calcium carbide, chlorotorm, chloral hydrate, collodion, ethyl, ether, saltpetre, sarsaparilla, sparklets, and sulphur.

No. 15.—QUANTITIES and VALUE of PRINCIPAL ARTICLES (including Bullion and Specie) Imported from various Countries during the Year ended 31st March, 1909—continued.

ARTICLES, AND COUNTRIES WHENGE IMPORTED.	Quantities.	Value.	ARTICLES, AND COUNTRIES WHENCE IMPORTED.	Quantities.	Value.
Ground Provisions: British West Indies Dutch Guiana	=	Dollars. 38,616 341	Lamps and Lanterns: United Kingdom British West Indies United States	=	Dollars. 3,762 1
Total		39,957	Other Foreign Countries		5,746 273
Gums: United Kingdom	Lbs. 3,726	631	Total Lard (including Lard Com-		9,782
British East Indies Dutch Guiana Other Foreign Countries	402 64,318 506	34 25,950 79	pounds): United Kingdom British West Indies United States	Lbs. 543 5 330,421	80 1 35,779
Ţotal	68,952	26,694	Total	330,969	35,860
Haberdashery and Millinery: United Kingdom British West Indies Other British Possessions Foreign Countries		232,449 22,141 153 5,484	Leather, including Manufactures (xec also "Boots and Shoes" and "Saddlery"): United Kingdom British Possessions		19,775 1,265
Total Hardware and Cutlery		260,227	Foreign Countries		5,112
(see also "Iron Nails &c." "Tinware" and "Tools"): United Kingdom British Possessions	=	83,966 1,194	Total Lime, Building and Temper: United Kingdom	_	26,152 16,530
United States Other Foreign Countries	=	13,009 3,406	British West Indies		16,276
Total		101,575	Total	-	32,806
Hats and Caps of all kinds: United Kingdom British West Indies Foreign Countries Total		66,940 29 1,416 68,385	Linen, Cotton, and Woollen Manufac- tures (Sre also "Haber- dashery, &c."): (a) United Kingdom British Possessions United States Other Foreign Countries	=	895,790 3,884 130,336 2,698
loe : United States	Tons. 6,504	21,986	Total	-	1,032,708
India Rubber and Gutta Peroha Goods: United Kingdom British Possessions Foreign Countries		13,842 242 4,160	Live Stock : Mules : British West Indies United States Total	No. 14 192 206	1,781 44,844 46,625
Total		18,244	Machinery:(b) United Kingdom		318,198
ron and Steel: Black bars, rods, sheets, or plates: United Kingdom	Cwts.	11 900	British Possessions United States Other Foreign Countries	=	1,065 155,583 2,268
British West Indies United States	6,059 85 991	11,388 67 4,362	Total Sewing Machines:		477,059
Total	7,135	15,817	United Kingdom United States Other Foreign Countries	=	5,274 5,158 214
Gulvanized bars, rods, sheets, or corrugated: United Kingdom Foreign Countries	Crots. 10,416 671	44,306 2,373	Total		10,646
Total	11,087	46,679	Manures: United Kingdom	-	853,455
Hoops (Iron): United Kingdom	Civis. 5,837	11,914	Dominion of Canada British West Indies Denmark Holland United States		84 17,029 1,035 23,921 14,580
Nails, Spikes, Bolts, and Vuts:			Total		910,104
United Kingdom British Possessions ' Holland United States		11,130 4,791 2,434 3,189	Matches: United Kingdom Foreign Countries	Gross Boxes, 45,230 6,086	19,431 2,036
Total		21,544	Total	51,316	21,467

⁽a) No further details respecting the class of textiles imported are available.
(b) Including materials and appliances for the construction of Steam Boats and Barges and materials for electric lighting.

No. 15.—QUANTITIES and VALUE of PRINCIPAL ARTICLES (including BULLION and SPECIE) IMPORTED from VARIOUS COUNTRIES during the Year ended 31st March, 19: 9—continued.

ARTICLES, AND COUNTRIES WHENCE IMPORTED.	Quantities.	Value.	ARTICLES, AND COUNTRIES WHENCE IMPORTED.	Quantities.	Value.
Medicines, Patent : (a)		Dollars.	Paper (including Manufac-		Dollars.
United Kingdom Dominion of Canada	_	20,745 2,800	tures): United Kingdom	_	27,583
United States	_	21,357	Dominion of Canada		1,744
Other Foreign Countries		197	Holland United States	_	19,529 1,038
Total	_	45,099	il		
	- 		Total		49,894
Milk, Preserved :	Lbs		Plated Ware, Silver-		
United Kingdom	612,262	55,556	ware, and Jewellery: United Kingdom	_	9,523
British Possessions Holland	10,787 38,448	535 2,679	British Possessions	-	227
Other Foreign Countries	1,609	121	Foreign Countries		695
Total	663,106	58,891	Total	_	10,145
			Pork, Pickled:	Barrels,	-
Nuts used as Fruit:	Lhs.		British Possessions	10	139 12
United Kingdom	67,936	3,054	United States	11,873	193,317
British Possessions	1,418 377,872	66 17,556	Total	11,884	193,468
United States Other Foreign Countries	57,660	2,743	Totai	11,004	
Total	501,886	23,419	Potatoes:		
1001	001,000	20,110	United Kingdom Dominion of Canada	=	10,839 75,148
Oils:	- T	714	Other British Possessions	_	1,412
Cotton Seed: United Kingdom	Gallons, 10	23	Holland Other Foreign Countries	_	17,337 8,591
British West Indies	2,195	1,414			
United States	109,587	66,993	Total	_	116,327
Total	111,822	68,430	Printing Materials:		
			Printing Materials: United Kingdom	_	15,844
Patroleum:	Gallons,	3	United States		12
British West Indies Dutch Guiana	$\frac{16}{3}$	1	Total	-	15,856
United States	448,742	83,652	Railway Materials :		
Total	418,761	83,656	United Kingdom	_	23,314
0.1			United States		11,901
Other: United Kingdom		38,826	Total	_	35,245
British East Indies	-	7,676	G		
Other British Possessions United States	_	5,189 17,762	Saddlery: United Kingdom	_	10,097
Other Foreign Countries	[236	British Possessions	-	38
Total		69,688	United States Other Foreign Countries	_	2,565 201
'					12,901
Oleomargarine, &c. (see under "Butter").					12,001
,	_		Salt: United Kingdom	Lbs. 3,066,021	19,010
Onions: United Kingdom	$Lbs. \\ 207,170$	3,338	British Possessions	180,010	783
British Possessions	203,092	5,851	United States	327	23
Portuguese Possessions Other Foreign Countries	1,080,616 218,120	20,708 5,461	Total	3,246,358	19,816
-			Silk and Satin Manu-		
Total	1,709,028	35,858	factures:	1	
Opium and Extraot of	- 14		United Kingdom British Possessions		18,847 157
Opium :	Lhs, $1,424$	6.000	Foreign Countries		613
British West Indies	200	6,069 1.058	m		19,617
Total	1,624	7,127			
	Lbs.	1,101	Soap: United Kingdom		63,201
Cannabis Indica: (b) United Kingdom	Lbs. 5,019	17,557	British Possessions	- 1	318
British West Indies	70	272	United States Other Foreign Countries		6,380 189
Total	5,089	17,829			70,088
		*	.))	_	10,055
Paints: (o)	Ciots, 3,703	26,294	Spirits: Brandy:	Gallons.	
United Kingdom		4,310	United Kingdom	3,457	10,107
United Kingdom British Possessions	722				
1) '. ' 1 1) " ·	32	817	Foreign Countries	1,150	4,453

⁽a) Including medicinal preparations containing spirits.
(b) The flower tops of the Indian hemp, better known as "ganja."
(c) Exclusive of Paints (Lakes, Vermilion and Fine Colours) valued at \$415 for which the quantity was not stated.

No. 15.—QUANTITIES and VALUE of PRINCIPAL ARTICLES (including Bullion and Specie) Imported from various Countries during the Year ended 31st March, 1909—continued.

ARTICLES, AND COUNTRIES WHENCE IMPORTED.	Quantities.	Value.	ARTICLES, AND COUNTRIES WHENCE IMPORTED.	Quantities.	Value.
Spirits—cont.			Tobacco-cont.		
Gin: United Kingdom	Gallons. 122	Dollars. 240	Other Manufactured (in- cluding Snuff):	Lbs.	Dollars.
Holland	12,720	15,502	United Kingdom	111,361	70,099
Dutch Guiana		2	Dominion of Canada	610	382
Total	12,842	15,744	United States	160	90
_		 	Total	112,131	70,571
Rum: Dutch Guiana	Gallons. 69,907	23,145	Tools (See also Agricultural Implements):		
Whiskey:	Gallons.		United Kingdom	-	11,536
United Kingdom Dominion of Canada	22,232	62,696 10	British Possessions United States	_	475 10,857
Foreign Countries	8	25	Other Foreign Countries	= !	80
Total	22,243	62,731	Total		22,948
Other (including Liqueurs			Wines of all kinds:		
Other (including Liqueurs and Cordials and Sweet-			United Kingdom	- 1	20,775
ened and Perfumed			British Possessions	-	2,265
Spirits): United Kingdom	_	11,675	Holland Portuguese Possessions	=	7,848 4,417
British Possessions		1,283	Other Foreign Countries	_	1,681
Foreign Countries		3,115	Total		36,986
Total	- !	16,073	Wood and Timber:		·
Stationery (See also			Lumber:	Feet,	
"Paper"): United Kingdom			United Kingdom	1,897	103
	-	34,620	Dominion of Canada Brit h West Indies	894,502	25,785
Foreign Countries	=	196 3,139	United States	94,850 2,452,772	4,815 89,491
_		<u>-</u>	Other Foreign Countries	3,621	127
Total		37,955	Total	3,447,642	120,321
Sugar : Raw :	Tons.		Shooks:	Packs.	
Dutch Guiana	3,415	151,902	United Kingdom United States	871 5,200	2,499 32,026
Refined (White):	Lbs.			0.071	
United Kingdom	57,891	2,675	Total	6,071	34,519
British Possessions Dutch Guiana	74 67	4 3		***************************************	
United States	173,232	6,684	Staves: United States	No. 1,037,725	116,098
Total	231,264	9,366	-	1,001,120	110,000
			Woollen Manufactures (see "Linen, &c.").		
Tea: United Kingdom	Lbs. 90.010	19,098		l	
British Possessions	5,162	1,498	Bullion and Specie :	1	
Foreign Countries	5,802	1,505	Bullion : Gold :	Ozs,	
Total	100,974	22,101	French Guiana Other Foreign Countries	447	7,881
Mantila Manufaatunas			-		1,186
Textile Manufactures (see under "Linen, &c." and "Silk").			Total	518	9,067
•			Silver;	Ozs.	
Tinware:			United Kingdom United States	7,694 6,871	5,181 3,84 <i>1</i>
United Kingdom British West Indies		11,411 239	Other Foreign Countries	2,377	1,678
Foreign Countries	_	1,063	Total	16,942	10,70
Total	_	12,713	- Į		
Tobacco :			Specie : - Gold :		
Leaf:	Lbs.		United Kingdom	- 1	4,896
United Kingdom British West Indies	138	54	Silvan .		
United States	399,080	81 44,756	Silver: United Kingdom		213,828
Holland	530	223	British West Indies	_	11,866
Total	899,925	45,114	m. t. 3		8,111
Cigars and Cigarettes:	Lbs.			_	233,805
United Kingdom	3,789	7,861			
British Possessions Foreign Countries	152 313	364 896	TOTAL VALUE OF ALL ARTICLES IMPORTED		
Foreign Countries		826	- (including Tran-)	Dollars 8,826	
Total	4,254	9,051	SHIPMENTS AND BUL-	£1,838	5,947
	1 .		LION AND SPECIE)		

Note.—See the notes to Table No. 13, p. 701.

BRITISH GUIANA.

No. 16.—QUANTITIES and VALUE of PRINCIPAL ARTICLES of DOMESTIC PRODUCE (including Bullion) Exported to various Countries during the Year ended 31st March, 1909.

ARTICLES, AND COUNTRIES TO WHICH EXPORTED.	Quantities.	Value.	ARTICLES, AND COUNTRIES TO WHICH EXPORTED.	Quantities.	Value,
Balata (Gum): United Kingdom Germany United States Other Foreign Countries	Lbs. 734,665 103,549 248,715 3,476	Dollars. 321,166 44,616 103,543 1,692	Molasses: United Kingdom Dominion of Canada Holland	Gallons. 100 21,449 125,336	Dollars. 24 5,040 29,454
Total	1,090,405	471,017	Total	146,885	34,518
Cattle Food (Molascuit): United Kingdom British Possessions	9,208	110,493 834	Rubber: United Kingdom	Lbs.	3,256
Total	9,277	111,327	Spirits: Rum: United Kingdom	Proof Gallons. 3,234,719	824,126
Charcoal: British West Indies Bermuda Total	Bags. 76,964 3,050 80,014	37,411 1,743 39,187	Dominion of Canada Newfoundland British West Indies Bermuda Danish West Indies Dutch West Indies Other Foreign Countries	3,234,719 97,237 41,959 36,881 15,891 26,572 40,661 7,265	24,786 10,643 9,261 4,044 6,646 10,759 1,827
Cocoa, Raw: United Kingdom	Lbs. 99,915	16,077	Total	3,501,185	892,092
Dominion of Canada Total	1,702	16,298	Sugar: Raw: United Kingdom Dominion of Canada	Tons. 25,563 72,605	1,444,284 3,630,272
Coffee: United Kingdom Dominion of Canada United States	Lbs. 88,194 110 400	7,158 11 48	Other British Possessions United States Other Foreign Countries	219 16,802 24	12,399 949,294 1,325
Total	88,704	7,217	Total	115,213	6,037,574
Cotton, Raw: United Kingdom	Ni	l	Wood and Timber: Shingles: British West Indies Foreign Countries	No. 1,769,200 533,250	7,984 2,084
Diamonds (in the rough): United Kingdom United States	Carats, 4,661 401	38,208 2,525	Total	2,302,450	10,068
Total	5,062	40,733	Timber: United Kingdom	Cubic Feet, 118,653	46,242
Grain: Rice: United Kingdom British West Indies French Possessions	Lbs. 174 7,606,044 650,519	6 221,329 17,900	British Possessions Holland Argentine Republic Other Foreign Countries	6,616 36,965 17,427 11,748	2,855 21,289 6,971 1,524
Other Foreign Countries Total	43,940 8,300,677	1,073	Total	191,409	78,881
Hides: United Kingdom Dutch Guiana	No. 2,706	6,026 224	Bullion: Gold: United Kingdom United States	Ozs. 73,733 269	1,297,133 5,109
Total	2,960	6,250	Total	74,002	1,302,242
Live Stook: Cattle: British West Indies Dutch Guiana French Guiana	.Vo. 195 998 26	8,762 24,040 685	Silver: United States TOTAL VALUE OF ALL	Ozs. 156	80
Total	1,219	33,487	ARTICLES OF DOMESTIC (PRODUCE EXPORTED (INCLUDING BULLION)	Dollars 9,400 £1,95	0,843 8,509 (a)

⁽a) Conversion into £ sterling has been made by the British Guiana Government at the rate of 4s. 2d. per dollar,

Z 2

No. 17.—RATES and AMOUNT of CUSTOMS DUTIES levied on PRINCIPAL DUTIABLE ARTICLES IMPORTED during the Year ended 31st March, 1909.

	IMP	октер а	uring the	Year ended 31st March, 1909.	
PRINCIPAL I	UTIABL	E ARTICLE	:s.	RATES OF DUTY LEVIED DURING THE YEAR ENDED 31ST MARCH, 1909.	AMOUNT RECEIVED.
Bacon and Hams	•••		per Lb.	\$ cts. 0 02	Dollars. 5,047
Bags and Sacks (a)			per 100	1 25	15,683
Beef, Pickled	•••	per Barre	l of 200 Lbs.	2 00	13,564
Bread, Bisouits and Cra	ckers			Biscuits, sweetened, sugared, or fancy, 5 cts. per Lb.; Other, in tins, 75 cts. per 100 Lbs.; not in tins, 50 cts. per (100 Lbs.	4,784
Butter and Ghee Oleomargarine			per 100 Lbs. per Lb.	2 00 (h) 0 02	12,588 2,110
Cement	per B	arrel not al	ove 400 I.bs.	0 25	3,471
Cheese	•••	,	per 100 Lbs.	2 00	5,206
Clothing, Ready made	•••		ad val.	12 <u>1</u> %.	6,293
Coals (including the pa	ckages)		per Hhd.	0 32	16.762
" Coke (loose and Patent Fuel, lo		ages) and (0 50	10.702
Coffee and imitations a Coffee	nd subst	titutes for	per Lb.	0 043	7,061
Confectionery	•••	per Rep.	Lb. or Pint	0 06	6,181
Cornmeal Oatmeal			per 100 Lbs. per Lb.	0 25 0 00 1	2,831 205
Fish, Dried	•••		per 112 Lbs.	0 50	24,368
" Tinned or Canned	, and no	ot Pickled	per Lb.	0 02	8,379
Flour		per Barre	l of 196 Lbs.	1 00	188,891
Grain and Pulse :			per Lb.	0 001	10,856
Rice			per 100 Lbs.	0 35	3,954
Other Grain and Pul	e		per Lb.	0 001	14,019
Haberdashery and Milli	nery		ad val.	ر]	29,043
Hardware and Cutlery			"		10,542
Hats and Caps	•••		**	$\left\{\begin{array}{c} 1\\ \end{array}\right\} \qquad \qquad \left\{\begin{array}{c} 12 \\ \end{array}\right\}^{\circ}_{0}.\left(d\right)$	7,244
Linen, Cotton, and Woo	llen Mai	nufactures	,,		120,335
Leather, Manufactured and Shoes, and Saddl		ling Boots			14,637
Malt Liquor in the Woo	d (b)		per Gallon	0 16	9,330
" in the Bot	$\mathrm{tle}\left(b ight)$	per De	oz, Rep. Qts.	0 40 (e)	23,647
Milk, preserved			per Lb.	0 01	6,594
Oils, giving off an infla a temperature of less	mmable	vapour at	per Gallon	3 00	
Oils, Crude Petroleum			, ,,	0 01 (g)	
" Refined "	•••		11	0 123	111,099
" Other (except Es	sential,	Medicinal	} "	0 25 (f) (g)	
Onions (c)			per Lb.	0 003	8,163
Opium	•••		,•	Extract of Opium, \$12; Other, \$6	9,754
Cannabis Indica			**	6 00	80,583
Pork, Pickled		per Barre	l of 200 Lbs.	2 00	23,530
Salt		·	per 200 Lbs.	Fine, \$1 50 cts.; Coarse, in bulk, 75 cts.	23,626
Silk and Satin Manufac			ad val.		2,292
•				12½°/₀.	7,776
Soap	•••		1)	1,	*,***

⁽a) Except paper bags, or small canvas or leather bags, with leather handles.
(b) If containing more than 20% of proof spirit, to be rated as spirit.
(c) Subject to an allowance of 123% for deterioration on voyage in lieu of any allowance for survey.
(d) Belting for machinery, free from 6th March 1909.
(c) Subject to a maximum allowance of 5% for breakage.
(f) A drawback of 21 cts. per gallon was allowed on duty-paid oil used as fuel for driving machinery.
(g) Oils which give off an inflammable vapour at a temperature of less than 85% Fah., \$3 per gallon.
(h) Butter containing less than 75% of fat is dutiable at the rate of \$6 per 100 lbs.

No. 17.—RATES and AMOUNT of CUSTOMS DUTIES levied on PRINCIPAL DUTIABLE ARTICLES IMPORTED during the Year ended 31st March, 1909—continued.

PRINCIPAL DUTIABLE ARTICLES,	RATES OF DUTY LEVIED DURING THE YEAR ENDED 31ST MARCH, 1909.	Amount Received.
Spirits of all kinds (except Perfumed) per Proof and Liqueurs (a) Gallon.	\$ cts. 3 50	Dollars. 139,208
Tea per Lb.	9 16	15,958
Tobacco—Leaf: If in packages containing not less than 400 lbs.:— Losing 25 per cent. of its weight when dried at a temperature of 212° Fahr	0 50	
Losing less than 25 per cent, of its weight when dried at the temperature aforesaid	0 50	
And additional for every 2 per cont. of its weight less lost when so dried If in packages containing less than 400 lbs. :—	0 05	195,915
Losing 25 per cent. of its weight when dried at a temperature of 212° Fahr	0 60	
Losing less than 25 per cent. of its weight when dried at the temperature aforesaid	0 60	
And additional for every 2 per cent. of its weight less lost when so dried	0 05	
Cigars, Cigarettes, and Snuff ,,	1 50	6,687
Other, manufactured ,,	1 00	111,588
Wine (b): If the declared value (including the cost of packing, bottling, and casing) does not exceed \$2 per gallon and the wine contains less than 30%, of proof spirit:—		
In the Wood per Gallon In the Bottle per Doz. Rep. Qts.	0 55 1 2 0	
All other Wines: In the Wood per Gallon In the Bottle per Doz. Rep. Qts.	1 00 3 00	19,973
Wood and Timber: Lumber per 1,000 Feet, hoard measure	Grooved or tongued, \$5; Other, \$3 (a)	10,944
TOTAL AMOUNT OF I	DUTY RECEIVED ON ALL ARTICLES (\$ £(d)	1,484,695 309,312

Note.-There are no export duties levied in British Guiana.

No. 18.—Amount deposited in, and withdrawn from, the Government and Post Office Savings Banks in each of the Years ended 31st December, 1906, 1907, and 1908, with the Number of Depositors and Amount standing to their Credit at the end of each of those Years.

		Number	Amount,			
DESCRIPTION OF SAVINGS BANKS,	YEARS ENDED 31ST DECEMBER.	OF DEPOSITORS AT END OF YEAR.	Deposited.	Withdrawn,	Standing to credit of Depositors at end of Year (including interest credited).	
Government {	1906 1907 1908	14,067 14,632 14,705	£ 139,871 136,226 129,212	£ 145,497 150,635 137,027	£ 224,168 214,949 213,029	
Post Office {	1906 1907 1908	11,192 12,421 13,606	63,748 73,414 72,461	55,873 69,613 71,431	75,936 81,546 84,530	

16189

⁽a) If the strength of liqueurs, sweetened spirits, bitters and cordials is not to be tested, \$4.50 cents per gallon.
(b) If containing more than 42% of spirit, to be rated as spirit.
(c) Spruce and white pine lumber, not grooved, tongued, or dressed, is subject to a deduction of 5% for splite.
(d) Conversion into £ sterling has been made at the rate of 4s. 2d. per dollar.

No. 19.—Number of Post Offices, Number of Letters, &c., Dealt with, and Amount of Post Office Revenue and Expenditure in each of the Years ended 31st March, 1907, 1908, and 1909.

	RS ENDI		Number of	Cor	RESPONDENCE	Posted.	Parcels DEALT	Post Office. (c)		
3181	MARCI	1.	Post Offices.	Letters.	Post Cards.	Printed Papers.	WITH. (a)	Revenue.	Expenditure (b)	
1907 1908 1909	•••	 	72 72 73	No. 2,431,146 2,412,878 2,486,610	.Vo. 140,069 123,351 93,964	No. 257,803 267,280 348,036	No. 14,034 13,664 13,860	£ 13,631 13,458 13,718	£ 16,752 17,410 18.421	

No. 20.—NUMBER of MONEY ORDER OFFICES and AMOUNT of FOREIGN MONEY ORDERS ISSUED and PAID in each of the Years ended 31st March, 1907, 1908, and 1909, distinguishing COUNTRIES.

			AMOUNT OF FOREIGN MONEY ORDERS										
YEARS ENDED 31ST MARCH.		Number		ISSUED IN TH	E Colon	r.	PAID IN THE COLONY. Issued in						
		OF MONEY ORDER		Payabl	e in								
		Offices.	United Kingdom.	British Possessions and Surinam.	Possessions United and States.		United Kingdom,	British Possessions and Surinam.	United States.	All Countries.			
1907 1908 1909		45 46 44	£ 16,679 16,774 14,541	£ 7,168 6,513 6,896	£ 2,848 2,133 2,567	£ 26,695 25,420 24,004	£ 1,869 1,545 1,846	£ 3,366 3,457 3,880	£ 2,788 3,139 3,336	£ 8,023 8,141 9,062			

Note .- For particulars of Inland Money Orders issued and British Postal Orders sold, see the next Table.

No. 21.—NUMBER and AMOUNT of INLAND MONEY ORDERS ISSUED and COMMISSION received thereon; also NUMBER and AMOUNT of BRITISH POSTAL ORDERS SOLD in each of the Years ended 31st March, 1907, 1908, and 1909.

					Inland	MONEY ORDERS	BRITISH POSTAL ORDERS SOLD.			
	YEARS ENDED 316T MARCH.				Number.	Amount.	Commission Received.	Number.	Amount,	
1907 1908 1909	•••	 			58,377 59,898 61,218	£ 83,369 93,651 91,353	£ 763 778 761	18,676 Not stated	£ 9,518 8,500 8,852	

Note .- For particulars of Foreign Money Orders Issued and Paid, see the preceding Table.

No. 22.—GOVERNMENT TELEGRAPH and TELEPHONE STATISTICS in each of the Years ended 31st March, 1907, 1908, and 1909.

YEARS	Number		LENGTH OF LIN	tes,	Number of	Telegraphs and Telephones.		
man on Olam	OF TELEGRAPH OPFICES,	Telegraph.	Telegraph and Telephone Cable Lines.		TELEGRAMS DEALT WITH.	Rovenue,	Expenditure.	
1907	44	Miles. 302	Miles, 35	Miles. 28	65,985	£ 4,221	£ 4,589	
1908	4.1	302	89	28	68,758	4,898	5,053	
1909	44	302	59	29	68,768	5,076	5,380	

⁽a) Number of parcels received and despatched in foreign parcel post.
(b) Including special expenditure.
(c) For telegraph and telephone receipts and expenses, see Table No. 22 below.

BRITISH GUIANA.

No. 23.—Total Receipts and Working Expenses of the Demerara Railway Company in each of the Years ended 31st December, 1906, 1907, and 1908, Cost of Construction, and Length of Line Open for Traffic at the end of each of those Years.

END	EARS ED 31s EMBER	LENGTH OF LINE OPEN FOR TRAFFIC AT THE END OF THE YEAR.	Cost of Construction TO DATE.	Receipts.	Working Expenses.
1906		 Miles. 76	£	£ 50,728	£ 37,352
1907		 76	661,130	50,412	. 36,782
1908		 76	661,130	51,656	33,135

Notes.—The figures given are exclusive of a prirate line in the interior of the Colony, 19 miles in length, for which no particulars as to receipts and working expenses are available.

There are no Government railways in the Colony.

No. 24.--ACREAGE of the PRINCIPAL CROPS in each of the Years ended 31st March, 1907, 1908. and 1909 (so far as can be stated).

	YEARS ENDED 31st March,			COCOANUTS.	CACAO.	Соггее.	Сотток.	Rice.	RUBBER.
1907			Acres. 78,256	Acres. 6,703	Acres. 1,750	Acres. 1,460	Acres.	Acres. 24,568	Acres. Not stated.
1908			74,543	7,022	1,761	991	1	29,621	(a) 4,000
1909	•••		71,310	8,315	2,181	1,431	ı	37,854	556

Note.—The quantities of the various crops produced cannot be stated. For quantities and values of Domestic produce experted, see Table No. 16, page 707.

(a) These figures represent the area "granted" for rubber cultivation.

No. 25.—APPROXIMATE NUMBER of the VARIOUS KINDS of LIVE STOCK in each of the Years 1906, 1907, and 1908.

	Yı	EARS.		Horses.	HORNED CATTLE,	SHEEP.	Pios.
1906	,	•••	•••	 .Vo. 2,422	.Vo. 84,990	.Vo. 24,500	No. 15,660
1907	•••			 1,850	72,000	17,200	13,200
1908	•••		•••	 1,650	70,000	18,200	12,800

No. 26.—MINERAL STATISTICS for each of the Years ended 31st March, 1907, 1908, and 1909.

		PRODUCTION.					
MINERAL,	DISTRICT WHENCE OBTAINED.	1907.	1908.	1909,			
		Years ended 31st March.					
Gold	Barima	Ozs. 13,447 8,141 15,277 767 12,273 2,578 9,541 18,980 143 4,358 85,505 316,900	Oza. 9,686 4,646 10,942 366 8,269 3,751 7,864 16,690 142 4,854 67,210 245,035	73,654 260,840			
Diamonds	Mazaruni	Carats, 4,718	Carats. 2,148	Curats. 5,182			

Z 4

16189

No. 27.—AVERAGE WHOLESALE PRICES of VARIOUS ARTICLES of PRODUCE in the COLONY (except otherwise stated) in each of the Years ended 31st March, 1907, 1908, and 1909.

	AVERAGE WHOLESALE PRICES.									
ARTICLES.	1907.	1908.	1909.							
		Years ended 31st March.								
Sugar, Vacuum Pan: In Georgetown per Ton ,, London " Rum—In London per Liquid Gallon Molasses, Vacuum Pan per Puncheon of 100 Galls. Molascuit per Ton	£ s. d. 9 18 0 12 10 0 0 0 11½ 3 4 7	£ s. d. 9 15 10 11 3 0 0 1 0½ 3 11 6	£ s, d. 10 8 4 11 15 5 0 1 6 4 17 11 2 10 0							
Timber, Greenheart	0 1 8 0 16 8 0 2 2 0 0 6	0 1 4 0 16 8 0 2 1 0 0 9½	0 1 4 0 16 8 0 2 1 0 0 6½							

No. 28.—Average Retail Prices of various Articles of Use or Consumption in each of the Years ended 31st March, 1907, 1908, and 1909.

		1	AVERAGE RETAIL PRICES,						
ARTICLES		1907.	1908.	1909.					
		Years ended 31st March,							
Beef, Fresh Salt	per Lb per Dozen per Lb. Loaf per Lb " " " " Each " per Lb per Lb per Lb per Lb " " per Lb per Lb per Dozen per Lb per Lb per Lozen per Lb per Lozen per Lb per Lozen	£ s. d. £ s. d. 0 0 6 to 0 0 7 5d. 8s. 4d. and upwards. 0 0 3 to 0 0 4 0 1 4 " 0 1 6 0 1 2 " 0 1 4 0 0 10 " 0 1 0 0 0 7 " 0 0 8 2d. 0 7 0 to 1 0 0 6 10 0 ", 10 10 0 2 4 2 " 2 15 0 0 0 2½ " 0 0 3 0 0 1½ " 0 0 3 0 0 1½ " 0 0 3 0 0 1½ " 0 0 2 4 d. per 3 lbs. 4d. " 5 " 0 0 1 \$to 0 0 2 12 ls. 8d. and upwards. 0 1 \$s. 4d. and upwards. 16s. and upwards. 16s. and upwards.	£ s. d. £ s. d. 0 0 5 to 0 0 7 0 0 5 to 0 0 7 0 0 5 to 0 0 7 0 0 5 to 0 0 7 0 0 5 to 0 0 7 0 0 5 to 0 0 7 0 0 6 s. 4d. and upwards. 2d. 1s. 4d. 0 1 2 to 0 1 4 1s. 2d. 0 0 7 0 0 8 0 0 6 0 0 8 2d. 0 12 6 to 1 5 0 3 2 6 0 10 8 4 0 16 8 0 1 13 4 0 16 8 0 1 13 4 0 10 8 0 1 2 0 0 3 0 1 2 0 0 1 3 0 1 2 0 0 0 3 0 1 2 0 0 7 6d. 4d. per 5 lbs. 0 0 1 to 0 0 2 to 0 0 2 to 0 0 2 to 0 0 2 to 0 0 2 to 1 8 0 1 8 0 0 1 8 0 0 1 2 to 0 1 8 2d. and upwards. 16s. and upwards.	£ s. d. £ s. d. 0 0 5 to 0 0 7 0 0 5 , 0 0 6 8s. 4d. and upwards. 2d. 1s. 6d. 1s. 2d. 8d. 0 0 6 to 0 0 7 0 0 2 , 0 0 2 0 12 6 , 1 5 0 3 2 6 , 10 8 4 0 16 8 , 2 18 4 0 16 8 , 2 18 4 0 10 3 , 0 0 3 0 1 2 , 0 1 4 0 0 6 , 0 0 7 6d. 4d. per 3 lbs. 2d. 1½d. per 2lbs. 2l. 1s. 8d. and upwards. 16s. and upwards. 16s. and upwards.					

Note.—The prices quoted were, for the most part, those prevailing at the Stabroek Market, Georgetown.

No. 29.-AVERAGE RATES of WAGES for VARIOUS DESCRIPTIONS of LABOUR in each of the Years ended 31st March, 1907, 1908, and 1909.

									RATES OF WAGES.
		Desci	IPTI	ONS OF	LAB	ovk.			Years ended 31st March 1907 to 1909.
Prædial (on Domestio (a)		Estate	s)					per Day	10d, to 3s, 6d,
Male	•••			•••	•••	•••	•••	per Annum	20l. to 30l.
Female Trades (a) (a	 85 .	•••	•••	•••	•••	•••	•••	"	10l. to 20l.
Carpenters				•••			•••	per Day	4s. 2d.
Masons		•••			•••			,, ,	5s. in 1907 and 1908; 4s. 2d. in 1909
Smiths								··· (4s. 2d.
Coopers								,, {	6s. 8d, in 1907 and 1908 4s. 2d, in 1909
Boatbuilde	ers							" (6s. 3d.

⁽a) The above are country rates, the town rates were said to be generally 20 to 30 per cent higher.
(b) It is stated that the work is ordinarily by task, but the above are rates that can usually be earned per day.

713

GIBRALTAR.

No. 1.—Area, and Population according to the Census taken in each of the Years 1891 and 1901, and as estimated on 31st December, 1908.

·		Population.										
ARRA.	YEAR.		Civil.		Military,	PERSONS ON	Total,					
		Males.	Females.	TOTAL.	MILITARY.	VESSELS IN HARBOUR.	IOTAL					
Sq. Miles.	[1891 (Census)	8,680	10,420	19,100	5,896	759	25,755					
17	1901 (,,) 1908 (Estimated)	9,403 8,763	10,952 9,553	20,355 18,316	6,475 5,12 7	630 —	27,460 23,443					
<u> </u>												

No. 2.—NUMBER of BIRTHS, DEATHS, and MARRIAGES in each of the Years 1906, 1907, and 1908.

	YEARS	3.		Вівтиѕ.	DEATHS.	MARRIAGES.
					!	
1906	•••		•••	596	427	160
1907			•••	561	359	178
1908			•••	547	363	168

Note.—The above figures include the births, deaths, and marriages amongst the military, naval and floating population.

No. 3.—Number of Scholars on the Rolls and in Average Attendance in State-Aided Primary Schools in each of the Years ended 31st March, 1906, 1907, and 1908.

			1906.				1907.				1908.	
					Yo	nrs end	ed 31st	March.		,,		
Description of					Ņι	мвск	or Sci	ULARS.				
Schools.	On :	гик R	LLI.S.	In	ОR	THE RO)1,7.S.	l n	On	тне Ro	LLS.	In
	Males	Females.	Total.	AVERAGE ATTEND- ANGE.	Males.	Females.	TOTAL.	AVERAGE ATTEND- ANCE,	Males.	Females.	Total.	AVERAGE ATTEND ANCE.
Public	_	302	802	218	_	279	279	210	_	270	270	198
Roman Catholic	1,142	512	1,654	1,406	1,138	505	1,643	1,406	1,111	505	1,616	1,410
Hebrew	109	58	167	114	230	68	298	157	228	66	294	168
Infant and Industrial	_	163	163	125	<u> </u>	179	179	127	_	184	184	139
Тотац	1,251	1,035	2,286	1,863	1,368	1,031	2,399	1,900	1,339	1,025	2,364	1,915

Note.—In addition to the above state-aided primary schools, there were also certain private primary schools and also a College for secondary education, with an average attendance of scholars as follows:—

	Scholars	in average at	tendance.
	1906.	1907.	1908.
Private Primary Schools	545	532	533
Secondary School	159	151	150

16189

No. 4.—Number of Persons Apprehended or Summoned, Convicted, and Acquitted in each of the Years 1906, 1907, and 1908.

NUMBER OF PERSON	SS API	PREHE	NDED C	R Sum	MONE	o			$$ ${1906\atop1907\atop1908}$	1,111 1,341 1,031
						Nu	MBER OF PER	sons Convid	TED.	NUMBER OF
				YEA	RS.	For Offences against Property.	For Offences against the Person.	For other Offences.	TOTAL.	PERSONS ACQUITTED OR DISCHARGED.
			را	1906		38	34	705	(b) 777	(a) 194
In Inferior Courts	•••		{	1907		43	28	899	(b) 970	(a) 230
			[]	1908		27	25	663	(b) 715	(a) 201
			ŗ	1906		_	2		2	3
In Superior Courts			{	1907		4	4	_	8	3
			Į,	1908	!	2	2	_	4	5

⁽a) Exclusive of 133 persons "discharged with a caution" in 1906, 130 in 1907, and 105 in 1908.
(b) Exclusive of 2 persons extradited in the year 1906, and 1 in each of the years 1907 and 1908.

No. 5.--TOTAL GROSS AMOUNT of PUBLIC REVENUE and EXPENDITURE in each of the Years 1906, 1907, and 1908.

				ì	1906.		1907.	1908.
Revenue (a)	•••	•••	•••	•••	£ 92,005		& 83,804	& 82,525
EXPENDITURE	•••	•••	•••		69,513	:	71,670	79,524

⁽a) Exclusive of land sales.

No. 6.—Gross Amount of the various Branches of Public Revenue and Expenditure during the Year 1908.

BRANCHES OF REVENUE,	GROSS AMOUNT,	BRANCHES OF EXPENDITURE.	GROSS AMOUNT.
Import Duty on Wines " " Spirits " " " " Malt Liquors " " " " Tobacco " " Port, Harbour, and Wharf Dues " " Crane Fees at Waterport Wharf " " Bills of Health " " " " " Licences: Liquor " " " " " " " " " " " " " " " " " " "	 £ 1,985 6,538 1,389 23,685 1,008 653 2,986 1,031 1,937 3,052 5,723 3,685 317 588 75 12,248 300 5,990 2,998 31 886	Governor Colonial Secretary's Department Treasury and Audit Department Port Department Administration of Justice Police and Gaols Ecolesiastical Grants Education Medical and Hospitals Lunatic Asylum Supervision of Markets Government Engineer's Department Crown Agents Public Works: Annually Recurrent Extraordinary (Police Barracks, &o.) Post Office, &c Registrar of Births, &c., and Coroner Cometery Pensions Stationery and Printing for Public Departments Fire Service at Waterport Wharf Assessment of Colonial Government Buildings Miscellaneous	4,500 2,722 5,548 5,492 5,082 8,587 1,000 1,999 5,955 1,746 1,505 50 2,581 2,598 718 2,598 718 2,598 718 378 718
Тотац	 82,525	Тотац	79,524
Land Sales	 Nil.	•	F1 (1747) V-bo sa

 ⁽a) Including Sale of Revenue Stamps—amount not separately stated.
 (b) The working of the Government telegraph lines is undertaken by the Eastern Telegraph Company at an annual rental of £300.

PUBLIC DEBT-1906, 1907, and 1908-Nil.

No. 7.-Number and Tonnage of British and Foreign Vessels Entered and Cleared in each of the Years 1906, 1907, and 1908.

						ENT	ERED.					CLE	ARED.		
Y	EAR	s.		BRI	тівн.	For	EIGN.	To	TAL.	Bri	тізн.	For	EIGN.	То	TAL.
				Vessels.	Tons.	Vessels.	Tons.	Vessels.	Tons.	Vessels.	Tons.	Vessels.	Tons,	Vessels.	Tons.
1906		··•	•••	1,963	3,072,519	1,766	1,622,768	3,729	4,695,287	1,959	3,058,219	1,542	1,620,314	3,501	4,678,538
1907		•••		2,011	3,294,653	1,721	1,761,929	3,732	5,056,582	1,993	3,292,207	1,514	1,752,249	3,507	5,044,456
1908		•••	•••	1,719	2,853,700	1,608	1,732,442	3,327	4,586,142	1,724	2,854,631	1,424	1,716,228	3,148	4,570,85

No. 8.-Number and Tonnage of Sailing and Steam Vessels of each Nation Entered and Cleared during the Year 1908.

			ENT	ERED.					CLE	ARED.		
Nationality of Vessels.	SAI	LING.	ST	EAM.	То	TAL.	SAII	LING.	Sı	EAM.	To	TAL.
, account	Vessels.	Tons.	Vessels.	Tons.	Vessels.	Tons.	Vessels.	Tous.	Vessols	Tons.	Vessels.	Tons,
British : United Kingdom	68	11,180	1,147	2,723,439	1,215	2,734,619	72	13,969	1,143	2,720,688	1,215	2,734,65
Colonial	56	4,749	448	114,332	504	119,081	64	6,079	445	113,895	509	119,97
Russian	8	3,803	8	7,738	16	11,541	8	3,803	. 8	7,738	16	11,54
Swedish	1	336	23	21,203	24	21,539	_ '	_	21	19,364	21	19,36
Norwegian	21	3,846	126	82,591	147	86,487	21	3,846	128	86,673	149	90,51
Danish	22	2,624	101	74,047	123	76,671	22	2,624	102	74,256	124	76,88
German	2	860	263	878,694	265	879,554	3	999	261	878,883	264	879,88
Dutch	3	674	19	15,303	22	15,977	4	774	20	15,862	24	16,68
Belgian	-		9	8,055	9	8,055	-	_	9	8,055	9	8,05
French	1	97	124	140,901	125	140,998	1 1	97	121	137,103	122	137,20
Portuguese	57	3,159	1	897	58	3,556	17	885	1	397	18	1,29
Spanish	231	9,827	377	119,673	608	129,500	109	4,072	362	117,480	471	121,55
Italian	13	9,424	107	214,018	120	223,442	14	11,832	101	205,146	115	216,97
Austro-Hungarian	-	_	35	56,779	35	56,779	_	-	37	58,697	37	58,69
Greek	-	_	48	71,757	48	71,757	-		47	71,305	47	71,30
Roumanian	_	-	3	4,572	8	4,572	-		3	4,572	3	4,57
Turkish	-	_	1	23	1	23	_		1	23	1	2
Egyptian		_	1	11	1	11	-		1	11	1	1
Uruguayan	2	848	1	1,182	3	2,030	ı	549	1	1,182	2	1,79
TOTAL	485	51,427	2,842	4,584,715	3,327	4,586,142	336	49,529	2,812	4,521,330	3,148	4,570,85

16189

716 GIBRALTAR.

No. 9.—Number and Tonnage of British and Foreign Vessels Entered and Cleared from and to each Country, with Cargoes and in Ballast, during the Year 1908.

_		With C.	ARGOES.			In Ba	LLAST.		WITH	Cargoes	AND IN B	BALLAST.
COUNTRIES PROM AND TO WHICH ENTERED OR CLEARED.	Bri	TISH.	For	EIGN.	Вил	rish.	For	EIGN.	Bri	TISH.	For	REIGN.
on onland.	Vessels.	Tons.	Vessels.	Tons.	Vessels.	Tons.	Vessels.	Tons.	Vessels.	Tons.	Vessels.	Tons.
						ENT	ERED.					
United Kingdom	412	821,011	108	150,830	9	14,610	7	255	421	835,621	115	151,085
British Possessions : Malta	8	11,444	3	1,596	1	1,659	1	1,682	9	13,103	4	3,278
South Africa	2	5,536	1	2,288	-	_	-	-	2	5,536	1	2,288
India	66	224,969	; –	_	_	-	<u> </u>	_	66	224,969	-	-
Straits Settle- ments	2	6,733	-	. –	_	_	<u> </u>	-	2	6,733	-	_
Commonwealth of Australia	54	223,650	1	3,192	_	-	-	_	54	223,650	1	3,19
Dominion of New (Zealand	5	20,844	_	-	_	_	ļ —	_	5	20,844	-	_
Newfoundland	64	8.436	31	4,162	_	_	_	_	64	8,436	31	4,16
British West Indies	2	2.414	_	_	_	_	_	i –	2	2,414	-	_
Foreign Countries : Russia	135	210,947	31	 41,110	_		: : –	l _	135	210,947	31	41,110
Sweden	1	885	10	6,229	_	_	-	_	1	885	10	6,229
Norway	_	_	1	722	_	_	_	_	_	-	1	72
Denmark	_		9	4,709	_	_	_	_	_	_	9	4,70
Germany	_	_	45	77,761	:	_	3	1,613		_	48	79,37
	4	11,513	9	7.991	1	30	3	226	5	11,543	12	8,21
	4	4,547	7	6,420	•	30		220	4	4,547	7	6,420
	9	13,152	111	130,421	10	20,520	13	12,769	19	33,672	124	143,190
1	3	963	50	1	3			,	6	1	53	8,67
Portugal	116	77,402	577	8.460	37	2,091	3	214		3,054 96,203		235,178
Spain	53	134,656	114	208,400		18,801	146	26,778	153 88	188,117	143	1
Italy	14	99,119	12	347,414	35	53,461		46,315		1		393,729
Austria - Hungary				24,659	1	1,721	2	4,069	15	100,840		28,72
Greece	5	4.105	6	8,291	2	273	3	1,210	7	4,378	9	9,50
Roumania	79	119,031	15	21,489			_	_	79	119,031	15	21,489
Turkey	20	25,736	6	6,567	1	1,578	_	_	21	27,314	6	6,56
Egypt	23	41,123	1	1,282	8	20,253	-	-	31	61,376	1	1,28
Tripoli	1	1,106	2	2,581	-	-	-	_	1	1,106	2	2,58
Tunis	5	7,678	3	2,469	-	_	1	2,381	5	7,678	4	4,850
Morocco	406	119,559	122	84,821	18	5,334	25	11,389	424	124,893	147	96,21
China	1	5,239	_	_	-	_	-	_	1	5,239	-	-
Japan	7	22,762	26	130,241	-	_	_	-	7	22,762	26	130,24
United States	76	460,414	54	297,313	1	10,062	-	_	77	470,476	54	297,31
Mexico	1	3,293	_		-	_	-	_	1	3,293	-	-
Chili	1	1,992	6	10,177	-	-	-	-	1	1,992	6	10,17
Bolivia		_	1	1,125	-	-	-	_	-	_	1	1,12
Argentine Republic "From Sea"	4 8	9,658 3,288	- 9	30,793	- 1	102	_ 		1 9	9,658 3,390	9	30,79
TOTALS OF BRITISH (2,703,205	1,371	1,623,513	l	150,495	l	108,929		2,853,700	·	1,732,44
AND OF FOREIGN	\- <u>-</u>	<u>'</u> \	·				·		\ 			
TOTAL { Vessels			2,962		1		365				3,327	
(Tons		4,326	5,718		1	259	,424		j	4,5	86,142	

No. 9.—Number and Tonnage of British and Foreign Vessels Entered and Cleared from and to each Country, with Cargoes and in Ballast, during the Year 1908—continued.

1		WITH CA	RGOES,			In Ba	LLAST.		WITH	Cargoes A	AND IN BA	ALLAST.
COUNTRIES FROM AND TO WHICH ENTERED OR CLEARED.	Brit	ush.	FORE	ngn.	BRIT	isii.	Fore	IGN.	Bri	TISH.	Fore-	ngn.
	Vessels.	Tons.	Vessels.	Tons.	Vessels.	Tons.	Vessels.	Tons.	Vessels.	Tons.	Vessels.	Tons.
			-			CLEA	ARED.					
United Kingdom	477	914,161	96	100,216	47	96,630	33	44,599	524	1,911,091	129	144,81
British Possessions :	11	16,817	1	1,222	3	12,465	1	92	14	29,282	2	1,31
Aden	1,	2,376	_	_		:	-		1	2,376	_	_
South Africa	1	1,687	_	_	_		- 1	_	1	1,687	_	
India	27	112,809	_	_	3	118	_ !		30	112,927	_	_
Straits Settlements		_	_	_	1	30	_	_	1	30	_	_
Commonwealth of Australia	52	212,918	_	_	_		- :	-	52	212,918	_	_
Dominion of t	2	1,963	_		3	6,059	1	1,346	5	8,022	1	1,3
Newfoundland	2	265	_	_	_	_	1	88	2	265	1	8
Bermuda	_	-	_	-	1	1,990	1	1,789	1	1,990	1	1,7
Foreign Countries : Russia	5	10,132	2	1,142	_	_	_ '	_		10,132	2	1,1
Sweden	1	1,079	9	6,786	-	_	<u> </u>		1	1,079	9	6,7
Norway	3	4,367	9	6,215	-	-	-	-	3	4,367	9	6.2
Denmark	8	9,016	s	7,422	- 1		-		8	9,016	8	7.4
Germany	22	10,673	66	172,509	1	1,688	_		23	42,361	66	172,5
Holland	13	21,112	11	13,799	-	_	-		13	21,112	11	13,7
Belgium	10	18,876	15	18,023	_	_	_		10	18,876	15	18,0
France	26	40,568	51	57,071	2	3,831	13	9,177	28	14,399	67	66,2
Portugal	8	7,947	18	16,707	15	17,762	17	10,834	23	25,709	35	27,5
Spain	113	43,116	419	119,112	115	75,770	161	52,137	228	118,886	580	201,5
Italy	97	339,621	109	343,503	1	12	7	5,908	98	339,663	116	349,1
Austria - Hungary	14	112,548	2	3,580	1	6,210	1	1,949	15	118,758	3	5.5
Greece	12	7,313	7	1,100	1	123	1	115	13	7,436	8	1,2
Roumania	_	_	-	_	1	1,634	2	708	1	1,634	2	7
Turkey	17	27,993	1	918	1	61	2	35	18	28,054	3	9
Egypt	75	183,476	2	14,052	1	957	_	<u> </u>	76	184,433	2	14.0
Morocco	416	155,548	151	91,173	26	8,291	30	6,176	442	163,839	181	97,6
China	3	9,888	_		_	_	-		3	9,888	-	_
Japan	5	15,491	26	130,871	1	56	1	28	6	15,547	27	130,8
United States	55	269,530	39	220,596	11	26,860	10	25,217	66	296,390	49	: · 245,8
Mexico	_	· –	-	_	1	269	4	1,254	1	269	4	1,2
Chili	_		2	5,620	_	_	-	_	-	-	2	5,6
Uruguay	_	_	5	5,933	_		-	_	_	-	5	5,9
Argentine Republic	1	1,816	63	184,827	1	2,393	_	_	2	4,209	63	184,8
"To Sea"	7	3,684	1	41	3	1,302	22	1,708	10	4,986	23	1,7
TOTALS OF BRITISH)		2,590,090	.]	1,552,733		264,511	<u> </u>		·	2,854,631	1,424	1,716,2
AND OF FOREIGN	<u></u>		· '			J	548	' -	-	.'	3,148	
TOTAL Vessels			2,600		1		8,031		1		0,859	
Tons		4,14	2,828		1	42	0,001			.,,,,	-,	

Z 7

No. 10.—QUANTITIES of WINE, SPIRITS, MALT LIQUORS, and TOBACCO IMPORTED and EXPORTED in each of the Years 1907 and 1908.

			······································						IMPO	orts.	Exp	orts.
			•	ARTICI	ÆS,				1907.	1908.	1907.	1908.
Wine	•••	•••	•••			 	•••	Gall».	146,444	135,049	18,585	15,924
Spirits : Rum Gin Brandy Cordials	 Тот	 				 		Galls. " " " "	7,482 19,467 62,043 1,457	6,216 22,114 37,771 1,167 67,268	2,293 11,711 45,860 503 60,367	3,579 11,722 22,308 396 38,005
Malt Liquo	rs					 		Galls,	689,455	666,267	Not	stated.
Tobacco		•••	•••			 		Lbs.	3,895,299	3,500,256	1,933,283	1,359,485

Note.—No further official returns relating to Imports and Exports at Gibraltar are available.

No. 11.—RATES and AMOUNT of CUSTOMS DUTIES levied on DUTIABLE ARTICLES IMPORTED during the Year 1908.

		Λ	RTICI	æs.			LEVIED	DURING CAR 1908.	AMOUNT PAIR INTO THE TREASURY
Wine:	-	IMP	ORT D	UTIES				d.	£
In Bottle.		•••	•••	•••	•••	per Doz.	ï	d. 0	1,985
Other	•••				•••	per Gall,	0	4	1,363
Spirits	•••				per	Proof Gall.	4	0	0 223
Liqueursand	l Cor	dials	•••			per Gall.	4	0	6,538
Malt Liquor	ន			•••		per Gall.	0	oi	1,389
Tobacco .				•••		per Lb.	0	2	23,688

No. 12.—AMOUNT DEPOSITED in, and WITHDRAWN from, the GOVERNMENT SAVINGS BANK in each of the Years 1906, 1907, and 1908, with the NUMBER of DEPOSITORS and AMOUNT standing to their CREDIT at the end of those Years.

				AMOUNT.								
	YEARS,		NUMBER OF DEPOSITORS AT END OF YEAR.	Deposited.	Withdrawn.	Standing to Credit of Depositors at end of Year (including Interest oredited).						
1906			 3,941	£ 49,343	Pesetas 327,895 and £ 44,590	Pesetas 972,503						
1907			 3,861	41,410	Pesetas 169,466 and £ 45,275	Pesetas 821,322 and £ 91,364						
1908			 4,030	44,015	Pesetas 172,402 and £ 35,242	Pesetas 664,055 and £ 102,400						

Note.—Under the Currency Order in Council, 1898, British sterling became legal tender in Gibraltar from 1st October, 1898, and the Savings Bank was closed to further deposits in Spanish currency.

No. 13.—NUMBER of POST OFFICES and AMOUNT of POSTAL and TELEGRAPH REVENUE and EXPENDITURE in each of the Years 1906, 1907, and 1908.

	YEARS,			Number	Reve	NUE.	Expenditure.			
	X 1	SARS.		OF Post Offices.	Post Office.	Felegraphs. (c)	Post Office.	Telegraphs.		
1906				 (a) 10	£ 16,029	£ 300	£ 7,627	.) 		
1907				 2	12,739	300	6,389	(0)		
1908				 2	12,248	300	5,746	J		

No. 14.—ESTIMATED NUMBER of LETTERS, &c., DEALT WITH in each of the Years 1906, 1907, and 1908.

Delivery.	YEARS.	LETTERS, POST CARDS, AND REGISTERED ARTICLES, (a)	Newspapers,	BOOK PACKETS, SAMPLES, AND CIRCULARS,	PAROELS.
	1906	No. 117,832	No. 4,836	No.	No.
Internal	1907	130,000	728	52	_
	1908	91,915	1,279	_	_
(1906	3,287,166	746,311	119,990	40,218
External (from and to places abroad)	1907	2,372,676	161,584	81,336	31,705
	1908	2,331,938	413,695	93,320	30,201
(1906	3,404,998	751,147	119,990	40,218
Тотав	1907	2,502,676	465,312	81,388	31,705
ł	1908	2,123,853	414,974	93,320	30,201

⁽a) Including "dead" letters, &c.

No. 15.-Number of Money Order Offices, and Amount of Money and Postal Order TRANSACTIONS between the COLONY and PLACES ABROAD, in each of the Years 1906, 1907, and 1908.

Va			NUMBER OF MONEY ORDER OFFICES	AMOUNT OF MONEY AND POSTAL ORDERS,				
YEA	нs,		(INCLUDING AGENCY AT TANGIER).	Issued in the Colony.	Paid in the Colony.			
1906			8	£ 54,368	£ 13,623			
1907		•••	2	44,171	12,801			
1908		•••	2	40,864	11,823			

16189 Z 8

⁽a) Including S agencies in Morocco. These agencies were transferred to the Imperial Government on January 1st, 1907.
(b) Including receipts from the sale of Revenue Stamps.
(c) The Government land telegraph lines were taken over by the Eastern Telegraph Company on 1st January, 1902. subject to an annual payment of £300 to the Colonial Government.
(d) Including cost of conveyance of mails beyond the Colony.

720 GIBRALTAR.

No. 16.—TELEGRAPHS AND TELEPHONES:—It is stated in the Gibraltar Blue Book for 1908, that "the Colony, as adhering to the International Telegraph Convention, maintains two land telegraph wires to the Spanish frontier, which connect respectively with the special wire provided by Spain for International traffic through that country, and with a wire placing it in communication with Spain itself."

The working of these land lines is now undertaken by the Eastern Telegraph Company under special agreement with the Colonial Government, at an annual rental of £300.

The Eastern Telegraph Company also connects Gibraltar by submarine cable with all Countries.

There is a telephone installation maintained by private enterprise, which is used by the various Colonial Government Departments.

RAILWAYS.—There are no railways in Gibraltar.

No. 17.—NUMBER of VARIOUS KINDS of LIVE STOCK in each of the Years 1906, 1907, and 1908 (so far as can be stated).

	YEARS.	į	Horses.	HORNED CATTLE.	Sheep. Pigs.		
1906			318	61			
1907		 	301	69	No re	turns.	
1908		 	317	215	J	,	

No. 18.—Average Prices of various Articles of Use or Consumption in each of the Years 1906, 1907, and 1908.

										Avera	GE]	Prices.			
		Ar	TICLES	•				1906			1907	 '.		1908	
						j	£	s.	d.	£	R,	d.	£	۸,	d,
Wheaten Flour		•••	•••		per sack	of 140 lbs.	0	14	0	0	17	3	0	17	3
Wheat	•	•••	•••	•••	per I	mp, Bushel	0	9	0	0	9	6	0	9	6
Wheaten Bread			•••		•••	per Lb.	0	0	2	0	0	2	0	0	2
Horned Cattle		•••			•••	Each	12	0	0	12	0	0	10	10	0
Horses .		•••			•••	,,	18	0	0	15	0	0	15	0	0
Sheep						,,	1	8	0	1	8	0	1	8	0
Goats			•••		•••	,,	1	10	0	1	10	0	1	10	0
Swine					•••	,,	3	0	0	3	0	O	3	0	0
Milk		•••		•••	•••	per Quart	0	0	6	0	0	5	0	0	5
						per Lb.	0	ı	8	0		9	0	1	9
	••	•••	•••	•••	•••	"	0	1	5	,		6		-	
Cheese	••	•••	•••	•••	•••	"	0	1	0	0	-	0	0	0	8
Beef	••	•••	•••	•••	•••	,,	0	0	73	0		•	0	0	73
Mutton .	••	•••	•••	•••	•••	"	0	0	8	0	0	8	0	0	8
Pork	••	•••	•••	•••	•••	,,	0	0	91	0	0	•	0	0	91
Rice	••	•••	•••	•••	•••	,,	0	0	21	0	0	33	0	0	2
Coffee	•••		•••	•••	•••	,,	0	1	0	0	1	0	0	1	0
Tea	••	•••	•••	•••	•••	,,	0	1	3	0	1	3	0	1	3
Sugar		•••			•••	,,	0	0	2	0	0	2	0	0	2
Salt	•••		•••		•••	.,	0	0	1	0	0	1	0	0	1
Wine (Country	7)			•••		per Gall.	0	1	10	0	2	0	0	2	6
Brandy	•••	•••				per Bottle	0	4	6	0	4	6	0	4	6
Beer			•••			per Quart	0	0	6	0	0	6	0	0	6
Tobacco	•••	•••				per Cut.	2	18	0	9	3 (1	0	3	0	0

No. 19.—Average Rates of Wages Paid for various Descriptions of Labour in each of the Years 1906, 1907, and 1908.

GIBRALTAR.

	Desori	AVERAGE RATES OF WAGES. 1906-7-8,			
Prædial		 	 		Pesetas. No Prædial Labour,
Domestic		 	 	per Annum per Day	756 5

Note.—The local rates of exchange during the above-mentioned years were as shown below :—

	-	QU.	ARTEI	NUMBER OF PLEETAS TO £1 STERLING.						
								1906.	1907.	1908.
March June September December	:: ::	::		::	::	::	::	2970 27:60 27:45 21:10	27:55	27.90

MALTA (INCLUDING GOZO AND COMINO).

No. 1.—Area, and Population of each Sex according to the Census taken in each of the Years 1891 and 1901.

Area.		C	ensus of 1891.		Census of 1901.			
AREA.		Males.	Females.	TOTAL.	Males.	Females.	TOTAL.	
Sq. Miles. Miles. 91:56 Gozo 24:80 Comino 1:00 Total 117:36	Civil:	(a)78,780 1,590 946 81,316 8,523 2,572 — 508	81,180 1,764 777 83,721 \$13 4	159,960 3,354 1,723 165,037 9,336 2,576 — 508		91,558 1,190 92,748 annot be gi		
į	GRAND TOTAL	92,919	84 538	177,457	(d)91,994	(d) 92,748	(d)184,742	

Note.—The estimated civil population (including families of persons in military employment) on 31st March, 1909 was 212.888 persons (107,933 males, 104,955 females).

(a) Including 104 in 1891 on board Maltese vessels in the harbour of Valetta.

(b) Garrison only, the local troops being included in the civil population.

(c) Including the staff employed at the Naval Hospital.

(d) Exclusive of Military and Shipping population.

No. 2.—Number of Births, Deaths, and Marriages in each of the Years ended 31st March 1907, 1908, and 1909.

YEARS		BIRTHS. (a)		DEATHS. (a)						
MARCH.	Males.	Females.	TOTAL.	Males.	Females.	TOTAL.	MARRIAGES,			
1907	4,329	3,745	8,074	2,990	2,655	5,645	1,343			
1908	4,333	3,976	8,309	2,730	2,486	5,216	1,220			
1909	1,392	3,745	8,137	2,787	2,491	5,281	1,105			

(a) Inclusive of still-born infants.

No. 3.—NUMBER of PUBLIC PRIMARY, SECONDARY and NIGHT and PRIVATE SCHOOLS, and NUMBER of SCHOLARS on the ROLLS of such SCHOOLS in each of the Years 1906, 1907, and 1908.

YEARS ENDED 31ST DECEMBER,	Number of Schools,					NUMBER OF SCHOLARS ON THE ROLLS. AT PRIMARY AT SECONDARY SCHOOLS. AT PRIVAT SCHOOLS.								
	Primary	Secondary	Night.	Private.	Males.	Females.	TOTAL.	Males.	Females	TOTAL.	At Night (Male	Males.	Females.	Тотаг.
1906 1907 1909	142 143 140	2 2 2	33 33 33	45 59 66	8,502 8,777 8,969	8,508 8,898 8,999	17,010 17,675 17,968	46 56 44	172 218 263	218 274 307	2,127 2,179 2,248	1,450 1,489 1,710	1,414 1,498 1,837	2,864 2,987 3,547

Note.—A University and a Lyceum (an Institution for intermediate instruction) were also open in the Colony in each of the above-mentioned years, as well as 4 Technical and Manual Classes in 1906 and 1907 and 3 in 1908.

MALTA.

No. 4.—Number of Persons Apprehended or Summoned, Convicted, and Acquitted in each of the Years ended 31st March, 1907, 1908, and 1909.

NUMBER OF PERSO	ons Ap	PREHE	VDED (or Summon	ЕБ			$\dots \begin{cases} 1906-7\\1907-8\\1908-9 \end{cases}$	22,770 23,239 21,852
					Nu	MBER OF PER	sons Convic	TED.	Number
	-		:	YEARS ENDED 31ST MARCH.	For Offences against Property.	For Offences against the Person.	For other Offences.	Total.	OF PERSONS ACQUITTED OR DISCHARGED.
In Inferior Courts		•••	{	1907 1908 1909	310 388 575	972 1,390 1,332	20,247 20,231 19,026	21,529 22,009 20,933	1,116 1,082 805
In Superior Courts	•••	• •	{	1907 1908 1909	25 27 33	25 42 30	32 29 20	82 98 83	43 50 31

No. 5.-TOTAL GROSS AMOUNT of the PUBLIC REVENUE and EXPENDITURE in each of the Years ended 31st March, 1907, 1908, and 1909.

				1907.		1908.	1	1909.
	 	 		 Yea	ırs e	ended 31st	Mar	ch.
REVENUE	 	 	•••	 £ .(a)513,594		£ 438,348		£ 457,520
EXPENDITURE	 	 		 146,849	;	454,669	,	145,014

⁽a) Including the balances standing to the credit of the Government Immovable Property Account and other Funds, amounting to £61,311.

No. 6.—Gross Amount of the various Branches of the Public Revenue and Expenditure during the Year ended 31st March, 1909.

Branches of Re	VENUE.			GROSS AMOUNT	BRANCHES OF EXPENDITURE.	Gross Amount
Customs:				£		£
Import Duties	•••	•••		253,953	The Governor	4,132
Tonnage Dues	***			6,425	Councils	835
Stamp Duties	•••			4,831	Lieutenant-Governor, Receiver General and Audit)	10,489
Quarantine Dues	•••			796	Department	,
Water Supply	•••			19,586	Customs and Port Department	21,974
Electric Lighting	•••			18,759	Railway Department	7 494
Land Sales	•••			6,885	Judicial ,,	21,658
Rents:					Police	28,222
Derived from property of th	e Monte	di Pi	età	3,961	Prisons	4,012
and various Pious Foundat	tions		1	3,501	Ecclesiastical	51
Other Rents				42,757	Education (including Public Libraries)	39,052
Licences:					Museum	790
Wine and Spirit				3,438	Agriculture	720
Other				4,399	Post Office	15,209
Post Office				18,487	Hospitals and Charitable Institutions	68,179
Railway Receipts				7,165	Public Health Department	11,964
Interest on Advances and Inv	estments			23,632	Pensions	21,299
Savings Bank Profits			•••	7.049	Public Works :	
Monte di Pietà Profite				799	Superintendent of Works Department	17,039
Fees and Reimbursements:					Water Works and Electric Lighting	28,115
Charitable Institutions (Hos	nital and	Asvl	ım I		Annually Recurrent Works	49,865
expenses, &c.)			1	5,568	Other extraordinary expenditure (including)	
Receiver-General				3,781	Re-votes)	34,289
Public Instruction				2,191	Charges on Account of Interest and Burthens on I	
Public Registry				2,177	Property (a)	22,051
Court Fees				6,724	Printing Office	1,934
Public Health Department				4,622	Contribution to Military Expenditure	5,000
Customs and Port Departme				2,598	Miscellaneous (b)	27,281
Other Fees and Reimburser				2,260		21,001
Other Miscellaneous receipts				1,677		
Outer Anocommount receipes		•••			_	
Total,	•••			457,520	TOTAL	445,014

Note.—There are, it is stated, no Government taxes in Malta.

(a) Mainly charges on property belonging to the Jesuits and St. Paul's Grotto, and also sundry allowances to officiating priests at Government chapels and to convents.

(b) No further details are available.

724 MALTA.

No. 7.—Total Amount of Public Debt outstanding on 31st March in each of the Years 1907, 1908, and 1909, with the Rate of Interest payable thereon.

1907. 1908. 1909. Per Cent. £ £ £	Burn ou Ivanna	AMOUNT OF PUBLIC DEBT OUTSTANDING ON 31ST MARCH.							
	RATE OF INTEREST.	1907.	1908.	1909.					
	Per Cent.	£ 79,168	£ 79,115	£ 79,115					

No. 8.—Number and Tonnage of British and Foreign Vessels Entered and Cleared in each of the Years ended 31st March, 1907, 1908, and 1909.

			ENT	ERED.			CLEARED.							
YEARS ENDED 31st March.	BRI	тізн.	For	EIGN.	To	TAL,	BRI	TISH.	For	EIGN.	To	TAL.		
	Vessels.	Tons.	Vessels.	Tons.	Vessels.	Tons.	Vessels.	Tons.	Vessels.	Tons.	Vessels.	Tons.		
1907	1,213	2,435,005	2,131	1,210,901	3,344	3,645,906	1,218	2,440,514	2,120	1,211,404	3,338	3,651,918		
1908		2,493,782 2,439,059		1,298,713 1,597,693	,	3,792,495 4,036,752		2,487,422 2,428,793		1,286,846 1,598,207		3,774,268 4,027,000		
	1,120	2,100,000	2,033	1,007,000	0,212	4,000,702	1,115	2,420,700	2,000	1,000,207	5,205	, 4,027,000		

No. 9.—Number and Tonnage of Sailing and Steam Vessels of each Nation Entered and Cleared during the Year ended 31st March, 1909.

					ENTI	ERED.					OLEA	RED.		
NATIONA OF VES			SAIL	ING.	STI	EAM.	To	ral.	SAIL	ING.	STI	SAM.	To	rai.
			Vessels.	Tons.	Vessels,	Tons,	Vessels.	Tons.	Vessels.	Tons.	Vessels.	Tons.	Vessels.	Tons.
British : United Ki	ingdo	m	_	_	1,103	2,436,792	1,103	2,436,792	_		1,101	2,426,692	1,101	:2,426,692
Malteso	•••		17	2,267	—	- :	17	2,267	14	2,101	_	_	14	2,101
Russian	•••		_		6	5,018	6	5,018	_	_	6	5,018	6	5,018
Swedish			_	-	6	6,355	6	6,355	_	_	6	6,855	6	6,955
Norwegian	•••		-		10	15,140	10	15,140	_	_	10	15,140	10	15,140
Danish			-	_	14	12,430	14	12,430	_		14	12,430	14	12,430
German			-	_	316	585,572	316	585,572		_	318	587,850	318	587.850
Dutch	•••				62	80,890	62	80,890		-	62	80,890	62	80,890
Belgian	••		-	-	12	16,470	12	16,470	-	_	12	16,470	12	16,470
French	•••		-	_	57	42,978	57	42,973		-	57	42,973	57	42,978
Spanish			-	-	4	5,747	4	5,747	-	_	4	5,747	4	5,747
Italian	•••		677	26,791	242	320,977	919	347,768	676	26,083	239	318,878	915	344,961
Austro-Hun	garia	n	2	145	514	422,560	516	422,705	2	145	515	423,992	517	424,137
Greek			63	5,156	32	12,901	95	48,057	62	5,085	32	42,901	94	47,986
Roumanian			_	· —	1	1,480	1	1,480	_		1	1,480	1	1,480
Samiot			5	389	-	-	5	389	5	389			5	389
Montenegri	n	•••	1	271		-	1	271	1	271	_	_	1	271
Turkish	•••	•••	21	3,348	3	502	24	3,850	20	2,936	3	502	23	3,438
Tunisian	•••	•••	44	2,578	_	-	44	2,578	45	2,672		-	45	2,672
Тот	'AL	•••	830	40,945	2,382	3,995,807	3,212	1,036,752	825	39,682	2,380	3,987,318	3,205	1,027,000

No. 10.—Number and Tonnage of British and Foreign Vessels Entered and Cleared from and to each Country, with Cargoes and in Ballast, during the Year ended 31st March, 1909.

000000000		With C	ARGOES.			In Ba	LLAST.		With	Cargoes	AND IN B	BALLAST.
COUNTRIES FROM AND TO WHICH ENTERED OR CLEARED.	Bri	TIBH.	For	EIGN.	Bri	тіѕн.	For	EIGN.	Bri	тівн.	For	EIGN.
	Vessels.	Tons.	Vessels.	Tons.	Vessels.	Tons.	Vessels.	Tons.	Vessels.	Tons.	Vessels.	Tons.
			1	ı	· ·	ENT	ERED.					
United Kingdom British Possessions:	423	954,469	27	44,613	6	2,569	1	2	429 .	957,038	28	44,615
India, viâ Suez (Canal) Commonwealth of)	273	708,214	64	183,759	1	42	_	_	274	708,256	64	183,759
Australia, viâ } Suez Canal }	10	33,310	6	17,097			_	_	10	33,310	6	17,09
Other (a) Foreign Countries:	5	7,247	1	1,222	1	19	7	490	6	7,266	8	1,71
Russia Germany	-81	163,045	39 52	65,558 83,066	=	_	3 1	2,945 37	_81	163,045	42 53	68,50 83,10
Holland Java, viâ Suez Canal	8	21,463	19 2	26,510 7,170	=	=	_ 3		- 8	21,463	22 2	26,58 7,17
Belgium France	14 3	24,764 3,843	43 27	69,379 24,487	- 4	9,146	_	_	14	24,764 12,989	43 27	69,37 24,48
Algeria Portugal	_ 6	12,357	24 2	28,989 2,599	$\begin{array}{c c} 2\\1 \end{array}$	12,014 2,101	1	344 61	8	24,371 2,101	25 3	29,33 2,60
Spain Italy	3 15	6,268 16,355	1,071	14,330 375,656	1 7	6 15,348	32	25,239	$\begin{array}{c} 4 \\ 22 \end{array}$	6,274 31,703	15 1,103	14,33
Austria - Hungary Greece	2 33	3,769 10,533	94 161	85,283 84,028	7 3	17,129 768	6	10,214 5,645	, 9 36	20,898 11,301	100 165	95,49 89,67
Danube Turkey	8 76	13,024 140,260	1 120	2,365 147,771	- 2	646	-11	2,950	8 78	13,024 140,906	1 131	2,36
Egypt Barbary (includ-)	91	179,475	46	70,349	õ	8,693	1	92	96	188,168	47	150,72 70,44
ing Tunis) } China	1 2	1,221 5,059	164	148,595 3,228	_ 1	2,101	27	15,862	2	3,322	191	164,48
Japan, viâ Suez (1	4,197	1	4,241	_	_	_		2	5,059 4,197	1	3,22 4,24
United States Philippine Islands	23 1	57,193	11	31,315	_	_	1	8,139	23	57,193	12	39,45
Brazil	1	2,411		3,984		_		_	_ 1	2,411	- 2	3,98
FOTALS OF BRITISH (1,079	2,368,477		1,525,594	41	70,582	99	72,099	1,120	2,439,059	2,092	1,597,69
TOTAL {Vessels Tons		3,894	,072 ,071			142,	140 691			4,036,	212 752	
	-1700-00			ಲ್ಲಾಗಳು ಸ್ವತಿ		CLEA	RED.					
United Kingdom British Possessions:	364	893,474	22	37,620	35	69,070	6	12,022	399	962,544	28	49,64
India, viâ Suez (88	270,275	25	77,294	3	2,780	-		91	282,055	25	77,29
Commonwealth of Australia, via Suez Canal	1	3,400	_		2	187			3	3,587	-	_
Other (a) Foreign Countries :	21	30,097	-		8	11,512	2	1,844	29	41,609	2	1,84
Russia Norway	2 1	1,816 1,924	_ 4	6,296	_19	89,965	8	7,614	21	85,781	12	13,91
Swetten	1	1,354 1,105	1 3	1,581 4,903	_	_	' =	_	1	1,924 1,854	_ 1	1,58
Germany	28 19	56,768 36,669	78	131,209	_	=	=		1 28	1,105 56,768	3 73	4,90 131,20
Java	2	8,774	66 2	120,844 6,322	_	=	- 4	2,952 —	19 2	36,669 8,774	70 2	123,29 6,32
Belgium France	38 68	86,719 189,808	16 31	95,759 68,714	- 1	3,432	1 1	2,076	38 69	86,719 183,735	17 32	35,76 70,79
Algeria Portugal	5 2	8,906 3,677	6 2	6,478 2,340	_ 3	6,831	7	6,018 1,644	8	15,737	13	12,49
Spain	8	7,082	15	18,998	23	35,857	3	3,848	2 27	3,677 42,939	3 18	3,98 22,84
Austria-Hungary	4	7,988 5,781	662 23	480,290 33,863	7	10,847	563 4	26,636 1,145	lŏ, õ	18,835 5,787	1,225 27	506,92 35,00
Greece Turkey	26 40	37,979 64,122	89 56	103,092 66,743	18 55	5,762 87,137	86 23	17,053 9,230	39 95	43,741 151,259	175 79	120,14
Egypt Barbary (includ-)	168	302,043	47	61,221	3	3,332	5	6,666	171	305,375	52	75,97 67,88
ing Tunis)	3	3,409	172	176,273	6	7,642	44	9,810	9	11,051	216	186,08
Japan, viâ Suez	12	40,744 24,898	_	_	_		_ 1	1,883	12	40,744	1	1,88
Canal 5 United States Manilla	16	42,930 17,103	16	48,430	1	2,093	_		7 17	24,898 45,023	16	48,48
OTALS OF BRITISH }		2,148,340	1,331	1,487,765	180	280,453	759	110,442	1,115	2,428,793	2,090	1,598,207
TOTAL Vessels	·	3,636	266 105		<u></u>	`	939		-,,,,,,,	8,	205	-,000,207
		otaño.	,			390,	טשה	- 1		4,027	000	

Note.—Valetta is the only Port of Entry and Clearance within the Colony
(a) Further details cannot be given.

726 MALTA.

No. 11.—VALUE of IMPORTS of ARTICLES subject to IMPORT DUTIES, and of the RE-EXPORTS of such ARTICLES in each of the Years ended 31st March, 1907, 1908, and 1909.

	1907.	1908.	1909.
	Yea	ars ended 31st Ma	rch.
IMPORTS OF DUTIABLE ARTICLES	£ 1,219,819 123,510	£ 1,236,530 159,436	£ 1,273,049 120,336

Note.—The figures given in this and the following Tables for Imports and Exports refer to articles subject to Import duty, imported and actually landed in the island, and to re-exports of such articles. No returns were available for the above-mentioned years showing exports of the domestic produce or manufactures of Malta, but potatoes, onions, cumin seed, and oranges constituted the chief articles of such produce.

No. 12.—VALUE of IMPORTS of ARTICLES subject to IMPORT DUTIES and of RE-EXPORTS of such ARTICLES from and to EACH COUNTRY in each of the Years ended 31st March, 1908 and 1909.

							Import Dutiable		RE-EXP	orts.	
	Cov	NTRIES	٠.				Years ended	31st March.	Years ended 31st March.		
							1908.	1909.	1908.	1909.	
United Kingdom	•••	• ••			•••		£ 269,243	£ 295,852	£ 1,525	& 3,936	
British Possessio Gibraltar	ns :	• ••	,	•••	•••		64	30	374	501	
Cyprus		•••	,	•••	•••		_	_	4	42	
India				•••	•••		211	1,551	129	115	
Commonwee	lth of	Austra	lia	•••			22,087	22,224	_	-	
H.M. Ships.				•••	•••		382	348	17,387	5,191	
Тот	AL BRI	тівн І	Poss	E88101	N8		22,744	24,158	17,894	5,849	
Тот	AL BRI	TISH	Emp	RE	•••		291,987	320,005	19,419	9,785	
Foreign Countri Russia				•••			129,897	140,257	138	230	
Norway and	Swede	n		•••	•••		_	-	_	8	
Germany .				•••	•••		22,496	27,107	1,571	2,949	
Holland and	Belgi	um		•••	•••		17,638	11,514	4,020	211	
France .			•	•••	•••		28,011	87,318	18,943	1,460	
Algiers .			•				183	4	42	158	
Spain .			,	•••	•••		_	9,689	14	15	
Italy .	••		•		•••		122,448	88,745	1,700	11,084	
Austria-Hu	gary	•	,		•••		141,024	113,736	1,236	1,556	
Greece .					•••	•••	47,561	58,966	7,364	2,988	
Roumania .			•	•••	•••		2,100		4	-	
Turkey .	•• •		•		•••	•••	123,060	146,464	6,588	17,242	
Egypt .					•••	•••	977	2,641	1,141	6,541	
Barbary .			••	•••	•••		129,600	95,948	92,299	58,462	
Tunis .			••	•••	•••	.,.	52,542	50,816	4,927	7,556	
United Stat	es .		••		•••	•••	127,556	174,839	30	96	
Tot	AL FO	REIGN	Cot	NTRI	E8	•••	944,548	953,044	140,017	110,551	
Tor	AL .	 .				•••	1,236,530	1,273,049	159,486	120,336	

Notes.—It is stated in the Blue Book for 1908-9 that, as regards the Imports, "there are no available sources from which to calculate, even roughly, the values and quantities of duty-free goods."

It is further stated that in the case of Exports "there are no means of officially stating what amount of articles of Island Produce or Manufacture is exported, but the quantity, if any, is very small."

No. 13.—QUANTITIES and VALUE of the SEVERAL DUTIABLE ARTICLES IMPORTED and QUANTITIES and VALUE of such Articles RE-EXPORTED during the Year ended 31st March, 1909.

	Dur	ABLE A	A partos	. 20			Impor Dutiable		Re-exports.		
								Value.	Quantities.	Value.	
Beef and M frozen)	utton ((fresh,	prese	rved,	and }	Cwts.	8,159	£ 26,957	3	£ 8	
Beer	•••	•••	•••	•••	•••	Galls.	1,172,357	70,231	47,674	8,938	
Sagg	st Ifacture ina (Br r (inclu	oom-co			•••	Qrs. Cwts. Qrs.	140,776 237,881 13,850	277,288 174,937 22,035 7,766	4,131 15,214 90 —	7,849 11,197 139 2,361	
Live Stock :	Bulloc Other	ks	•••	•••	•••	No	19,401	130,846 7,191	=	3,257	
Oils : Olive Cotton Petrol		•••	•••	•••	•••	Galls.	146,908 201,388 1,762,162	40,418 25,174 38,163	12,213 17,091 5,300	3,391 2,137 110	
Potatoes	•••	•••	•••	•••	•••	Cwts.	123,231	30,313	4,666	1,343	
Pulse	•••	•••	•••	•••	•••	Qrs.	51,051	95,058	550	1,018	
Seeds	•••	•••	•••	••	•••	Cwts.	134,023	35,976	3,297	843	
Spirits	•••	•••	•••	•••	•••	Galls.	165,984	27,885	25,137	2,646	
Sugar	•••	•••	•••	•••	•••	Crots.	178,102	121,544	77,759	51,840	
Tobacco : Unmanu Cigars a Other M Vinegar	nd Ciga	rettes	includ	ing Sr	-	", ", Galls.	12,828 1,057 600 11,843	39,112 17,962 3,890 1,203	2,715 380 335 28	7,241 5,964 2,671	
Wine	•••	•••	•••	•••	•	,,	2,829,109	79,100	116,916	7,382	
	COTAL	•••	•••		•••			1,273,049	_	120,336	

Note.—No returns were available for the above-mentioned year relating to the Imports of duty-free articles, or of Exports of articles of "Domestic Produce."

No. 14.—RATES and AMOUNT of CUSTOMS DUTIES levied on PRINCIPAL DUTIABLE ARTICLES IMPORTED during the Year ended 31st March, 1909.

PRINCIPAL DUTIABLE ARTIOLES.	RATES OF DUTY LEVIED DURING THE YEAR ENDED 31ST MARCH, 1909.
IMPORT DUTIES.	s, d, &
Beef and Mutton (fresh, preserved, or frozen) per	Cantar 10 0 (a) 4,079
Beer: Containing 1% or over of proof spirit per not more than 1% of proof spirit	Gallon 0 41 21,874
	r Salm 10 0 52,186 Cantar 6 0 40,527
Live Stook : Bullooks	"," 4 0 (b) 11,889 4 0 59 59 20 0 458
Petroleum per	· Casfiso 1 0 2,519 Gallon 0 1 7,361 · Casfiso 0 6 (o) 770
Potatoes per	Cantar 0 10 3,162
Pulse pe	er Salm 2 0 5,492
Seeds per	Cantar 0 6 2,228

(a) Meat preserved by salt only, Free.
(b) And so in proportion for every fraction of a cantar, not inferior to one pound of 16 ounces.
(c) Linseed oil, oils used as medicine, and any oils, which being unfit for food, are intended for industrial purposes, Free.

728 MALTA.

No. 14.—RATES and AMOUNT of CUSTOMS DUTIES LEVIED on PRINCIPAL DUTIABLE ARTICLES IMPORTED during the Year ended 31st March, 1909—continued.

	PR	INOIPA	L Du	TIAB	LE ART	IOLES.			RATES OF DUTY LEVIED DURING THE YEAR ENDED 31st March, 1909.	AMOUNT RECEIVED.
		Imi	PORT I	OUTI	ES—cont				*. d.	£
Spirits	•••		•••		•••	•••		per Barrel	47 6 (a)	35,065
Wine : In wood	•••	•••	***	•••	•••	•••		" {	From 3s, for wine not exceeding 26½°/, strength to 42s, 6d, not exceeding 40½°/, strength. Wine above 42°/, rated as spirits.	
In bottles	s	•••	•••	••		•••	•••	{	Same duties as for Wine in wood with addi- tional duty of 3s. per gallon on Sparkling Wine, and 1s. per gallon on Still Wine.	44,942
Sugar (refin	ed)	•••	•••	•••	•••			per Rotolo	0 0.25	6,577
" (raw)	•••	•••	•••	•••	•••		•••	**	0 0.06	, ,,,,,
Tobacco, Un	manufac	tured	•••		•••	•••		••	0 34	7,916
" C	nufactur igars and avendish	l Cigar		d	•••			per Lb.	$\begin{array}{c} 1 & 9 \\ 9d. \\ \text{Containing more than} \end{array}$	3,407
S	nuff	•••	•••		•••			per Rotalo (13 lbs. of moisture in 100 lbs. weight thereof, 1s. 0\frac{1}{4}d.; not containing more than 13 lbs. of moisture in 100 lbs.	1,051
o	ther	•••	•••		•••	•••	•••	,,	weight thereof 1s. 3\fmathbb{d}.	<u> </u>
						Amo:		OF DUTY REC	EIVED ON ALL ARTICLES	253,955

Note.—A Maltese Barrel = 9½ Imperial gallons.

" Caffiso = 4½ ","
" Cantar = 175 lbs. English.
" Salm = 1 Imperial quarter.
" Rotolo = 1½ lb.

No. 15.—Amount Deposited in, and Withdrawn from, the Government Savings Bank in Malta and Gozo in each of the years ended 31st March, 1907, 1908, and 1909, with the Number of Depositors and Amount standing to their Credit at the end of each of those Years.

							AMOUNT.						
	ATION S	O¥		S ENDE March		NUMBER OF DEPOSITORS AT END OF YEAR,	Deposited.	Withdrawn.	Standing to Credit of Depositors at end of Year (including Interest credited),				
		ſ	1907	•••		7,066	£ 119,248	£ 148,953	£ 495,587				
Malta	•••	}	1908	•••		7,061	102,756	138,104	467,899				
		l	1909	•••		6,785	86,119	117,113	444,332				
		ſ	1907	•••	•••	1,084	9,803	9,774	74,145				
Gozo	•••	{	1908	•••		1,074	9,188	12,094	72, 502				
		Į	1909	•••	•••	1,088	9,165	- 9,967	73,002				
		ſ	1907			8,150	129,051	158,727	569,732				
7	lot¶r	{	1908	•••		8,135	111,944	150,198	540,401				
		l	1909	•••	•••	7,873	95,284	127,080	517,334				

⁽a) Per barrel of proof spirit; no allowance for underproof.

No. 16.—Number of Post Offices and Number of Letters, Postcards, &c. dealt with, together with the Postal Revenue and Expenditure, in each of the Years ended 31st March, 1907, 1908, and 1909.

YEAF			Number of	Corresi		LT WITH (i.e. Recepatched).	ived and	Revenue.	Expenditure.
3157	Mar	сн.	Post Offices.	Letters.	Post Cards.	Printed Matter.	Parcels.	427202	
1907		•••	6	No. 3,920,241	No. 731,328	No. 1,284,543	No. 64,869	£ 19,154	£ 16,928
1908	•••	•••	6	3,868,371	606,541	1,279,005	63,357	18,325	17,058
1909	•••	•••	6	3,797,326	595,621	1,382,069	62,086	18,487	15,209

No. 17.—Number and Amcunt of Money Orders and Postal Orders Issued and Paid in each of the Years ended 31st March, 1907, 1908, and 1909.

						Money	Ord	ERS.			Postal	ORDERS.	
YEAI	RS END	ED 31s	T MAR	сн.	Isst	JED.		PA	ID,	Iss	UED.	PA	AID.
					Number.	Amount.	Nu	ımber.	Amount.	Number.	Amount.	Number.	Amount.
													
1907	•••	•••	••	•••	No.	11,095=-11	noun	t £44,4	74	No.	113,623 = A	mount £66,	643
1908	•••	•••		•••	,,	11,397=	,,	£42,7	31	,,	116,786=	" £65,6	381
1909	•••	•••	•••	•••	,,	11,826==	,,	£39,8	12	,,	117,644=	" £64,6	38
										1			

Note.—The number and amount of Money and Postal Orders Issued and Paid cannot be separately stated.

TELEGRAPHS.—The telegraph system in the Island belongs to the military authorities, and is not open to the public.

The foreign cables are the exclusive property of the Eastern Telegraph Company.

No. 18.—LENGTH of TRLEPHOYE LINES OPEN on 31st March of each of the Years 1907, 1908, and 1909.

				MILITA	RY LINES,	
	EARS IST M			Open to the Public.	For military purposes only.	PRIVATE LINES.
1907				Miles. 19	Miles of Wire.	Miles of Wire.
1908	•••	•••		19	631	720
1909	•••		•••	19	631	781

No. 19.—REVENUE and WORKING EXPENSES of the GOVERNMENT RAILWAY in each of the Years ended 31st March, 1907, 1908, and 1909, with the LENGTH of LINE OPEN for TRAFFIC at the end of each of those Years.

	S END MARC		LENGTH OF LINE OPEN AT THE END OF THE YEAR.	REVENUE.	WORKING EXPENSES.
1907			Miles. 8	£ 8,223	£ 6,594
1908	•••	•••	8	8,420	6,561
1909		•••	8	7,165	6,123
					<u> </u>

Note.—There are no private railways in Malta.
(a) Exclusive of cost of renewals, amounting to 2,900l. in 1906-7, 1,815l. in 1907-8, and 1,245l. in 1908-9.

730 MALTA.

No. 20.—EXTENT of LAND under VARIOUS KINDS of CROPS in MALTA and Gozo in each of the Years ended 31st March, 1907, 1908, and 1909.

Island.	YEARS ENDED 31st MARCH.	WHEAT.	BARLEY.	BEANS AND PEAS.	POTATOES.	Onions.	OTHER VEGE- TABLES.	Forage.	COTTON.	CUMIN.
Malta {	1907 1908 1909	Acres. 7,039 7,067 7,006	Acres. 2,790 2,733 2,510	Acres. 1,384 1,523 1,514	Acres. 3,765 3,740 3,443	Acres. 552 620 569	Acres. 1,606 1,636 1,890	Acres. 8,481 8,266 8,422	Acres. 308 418 382	Acres. 1,367 1,323 2,033
Gozo {	1907 1908 1909	1,538 1,532 1,791	2,146 2,146 2,149	432 431 692	125 120 46	30 45 38	110 113 88	3,616 3,524 2,858	362 453 441	=
TOTAL	1907 1908 1909	8,577 8,599 8,797	4,936 4,879 4,659	1,816 1,954 2,206	3,890 3,860 3,489	582 665 607	1,716 1,749 1,978	12,097 11,790 11,280	670 871 823	1,367 1,323 2,033

⁽a) A plant grown for its aromatic seeds yielding a yellow essential oil.

No. 21.—QUANTITIES of VARIOUS KINDS of PRODUCE raised in MALTA and Gozo in each of the Years ended 31st March, 1907, 1908, and 1909.

ISLAND.	YEARS ENDED 31st MARCH.	WHEAT.	BARLEY.	Beans.	POTATOES.	Onions.	OTHER VEGE- TABLES.	FORAGE.	COTTON. (b)	CUMIN. SEED. (a)
		Quarters.	Quarters.	Quarters.	Tons.	Tons.	Cwts.	Loads of 10 Bundles.	Cwts.	Cwts.
ſ	1907	17,418	7,725	2,056	9,795	2,042	75,964	356,102	679	2,597
Malta {	1908	18,030	8,123	1,115	20,536	1,846	79,518	320,624	839	2,375
ľ	1909	18,786	7,606	2,235	17,790	3,367	74,690	261,334	700	3,500
۲	1907	3,802	6,443	1,078	315	114	6,930	133,792	808	_
Gozo	1908	3,746	6,708	820	700	197	9,829	104,732	1,050	_
Ĺ	1909	4,560	6,345	1,828	750	208	6,791	109,577	852	-
ď	1907	21,220	1+,168	3,134	10,110	2,156	82,894	489,894	1,487	2,597
TOTAL	1908	21,776	14,831	1,935	21,236	2,043	89,347	425,356	1,889	2,375
	1909	(c)22,346	13,951	4,063	18,540	3,575	81,481	370,911	1,552	3,500

⁽a) A plant grown for its aromatic seeds yielding a yellow essential oil.
(b) Weight of "lint" only.
(c) Sic in original.

No. 22.—Number of various Kinds of Live Stock in Malta and Gozo in each of the Years ended 31st March, 1907, 1908, and 1909.

YEARS ENDED 31ST MARCH.	Horses.	Mules.	Asses.	Horned Cattle.	SHEEP.	GOATS.	Pigs.
1907 1908 1909	No. 3,669 3,835 3,608	No. 3,302 3,456 3,266	No. 3,905 3,764 3,740	No. 6,022 7,060 7,119	No. 19,901 14,063 17,509	No. 19,231 20,920 20,813	No. 5,132 5,724 4,122

No. 23.—PRICES of VARIOUS ARTICLES of PRODUCE in each of the Years ended 31st March, 1907, 1908, and 1909.

													PR	ICE	s o	r I	Pro	DD	CE.							
	ART	CLES	or Pre	oduc	E.			1	90	7.					1	908	•					1	909).		
													Yea	rs e	nde	d 3	lst	M	arch.							
1171					per Quarter	£	#. 10	<i>d</i> .	•	£	8.	d.	£	8.	d.	•	£	<i>s</i> .	<i>d</i> ,	£	*.	d.	•	£	<i>s</i> ,	d.
Wheat	•••	•••	•••	•••	per Quarter	;	12	**	(1)	•	10	9	,	10	10	ω	1	10	ñ	1	ň	10	w	í	e e	0
Barley Beans	•••	•••	•••	•••	"	•	1.1	9	"	÷	10	۸	•	11	10	27	,	10	ň	;	13	10	"	'n	11	0
DOMIS	•••	•••	•••	•;•	non Load of	•																				
Forage	•••	•••	•••	- } '	per Load of }	0	1	2	73	0	5	0							6							
Cotton	•••	•••	•••		per Lb.	0	0	51		0	0	61	0	0	54	•••	0	0	61	0	0	5	١.,	0	0	6
Vegetables Potatoes		than	Onions	and	ver Cut.	0	2	0	"	0	3	4							61 1	ì	2	0	"	0	3	4
Onions	•••		•••		ver Ton.	1	9	0		1	15	0	1	6	8		1	12	0	1	6	8	**	1	15	0
Potatoes	•••	•••	•••	•••	,,	5	6	8	11	7	9	4	4	6	8	"	ŏ	1	8	2	3	4	••	6	8	0
Cumin (a)	•••	•••	•••	•••	ver Ton. ver Cwt.	1	0	0	11	1	5	0	1	0	e	"	1	6	8	0	18	4	,,	1	5	0

⁽a) Cumin is a plant grown for its aromatic seeds which yield a yellow essential oil.

No. 24.—Average Prices of various Articles of Use or Consumption in each of the Years ended 31st March, 1907, 1908, and 1909.

				PRICES.	
ARTICLES O	r Use or (Consumption.	1907.	1908.	1909.
				Years ended 31st Marc	h.
Wheaten Bread "Flour Horned Cattle Horses Sheep Goats Swine Milk "Salt Cheese, English "Sicilian Beef Mutton Pork Rice Coffee Sugar Sugar Wine (Common) Brandy "Beer "	per	per Lb. Barrel of 196 Lbs. Back per Gallon per Lb. per Gallon per Lb. per Gallon per Lb.	$\begin{array}{cccccccccccccccccccccccccccccccccccc$	0 0 1\frac{1\frac{1}{2}\text{to} 0 0 1\frac{1}{2}\text{to} 0 0 1\frac{1}{2}\text{1} 7 6 -, 1 1 1 6 0 0 0 0 0 0 0 0 0 0 0 0 0 0 0 0	

No. 25.—Average Rates of Wages for various Descriptions of Labour in each of the Years ended 31st March, 1907, 1908, and 1909.

							A	ERAGE RATES OF WAG	ES,
	Desc	RIPTIC	ons of	LABO	UR.		1907.	1908,	1909.
								Years ended 31st March	•
Domestic	•••				p	er Day	1s, 1d,	1s, 1d.	1.4.
Præaial			•••	•••		••	2s.	1s. 8d.	1s. 5d.
Trades		•••	•••	•••		,,	34.	2s. 8d.	2s, 2d.

CYPRUS.

[Administered by England under Convention, dated June 4th, 1878.]

No. 1.—Area, and Total Population of each Sex, (by DISTRICTS) according to the Census taken in each of the Years 1891 and 1901.

				POPULAT	TON. (a)		
DISTRICTS.	ARRA.	(Census of 1891		(Census of 1901	•
		Males.	Females.	TOTAL.	Males.	Females.	TOTAL.
Famagusta Kyrenia Nicosia Paphos Limaseol Larnaka TOTAL	Sq. Miles 3,584	21,223 7,575 31,441 15,725 18,677 12,197	20,200 7,429 30,254 15,949 17,053 11,563	41,423 15,004 61,695 31,674 35,730 23,760	25,035 8,338 36,432 17,812 20,141 13,308	23,473 8,470 34,887 17,393 18,998 12,765	48,508 16,808 71,289 35,205 39,139 26,073

Note.—The total estimated civil population at the end of 1908 numbered 258,997 persons (132,301 males and 126,696 females).

(a) Exclusive of the British military population, numbering (with women and children) 674 in 1891 and 130 in 1901.

No. 2.—Number of Births, Deaths, and Marriages in each of the years ended 31st March, 1907, 1908, and 1909.

YE	ARS EN	DED 31	st MA	RCH.		Віктня.	DEATHS.	Mabriages.
1907 1908					:::	7,840 8,128 8,649	4,038 4,574	1,837 2,230
1909	•••	•••	•••	•••		8,649	5,171	1,669

No. 3.—NUMBER of STATE-AIDED and PRIVATE CHRISTIAN and MAHOMETAN PRIMARY and SECONDARY SCHOOLS, and of SCHOLARS on the ROLLS, in each of the School Years 1906-7, 1907-8, and 1908-9.

					Number of	Schools.	Number of	SCHOLARS OF	THE ROLLS				
1	RELIGIO	N.			State-Aided.	Private.	Males.	Females.	TOTAL.				
Ports	IABY SOI	20079			1906-7.								
Moslem Greek-Christian Armenian Maronite Roman Catholic	 		·		155 325 3 3	- 14 - 6	3,550 14,899 24 58 Not 1	1,571 5,814 31 14	5,121 20,713 55 72 200				
	TOTAL	•••	•••	•••	486	27	18,531	7,430	(a) 26,161				
							1907-8.						
Moslem Greek-Christian Armenian Maronite Roman Catholic	•••				167 352 4 3	15 - - 6	3,568 16,049 28 60 Not	1,730 6,042 34 9	5,298 22,091 62 69 200				
	TOTAL		•••		526	25	19,705	7,815	(a) 27,720				
							1908-9.						
Moslem Greek-Christian Armenian Maronite Roman Catholic	•••				169 365 3 3	16 5 - 6	3,522 16,649 24 60 Not	1,821 6,565 28 11 stated.	5,343 23,214 52 71 200				
!.e	TOTAL				540	27	20,255	8,425	(a) 28,880				

⁽a) Including 200 scholars, sex not stated.

No. 3.—Number of State-Aided and Private Christian and Mahometan Primary and Secondary Schools, and of Scholars on the Rolls, in each of the School Years 1906-7. 1907-8, and 1908-9—continued.

,	D				Number of	Schools.	NUMBER OF	SCHOLARS ON	THE ROLLS.
	RELIGIO	N.			State-Aided.	Private.	Males.	Females.	TOTAL.
SECON	DARY SO	HOOL	s.				1906 - 7.		
Moslem Greek-Christian English	•••				2 6	= 1	102 542 48	105 156	207 698 48
	TOTAL		•••	•••	8	1	692	261	953
							1907-8.		
Moslem Greek-Christian English	 		 	 	3 6	= 1	105 575 70	125 422 —	230 997 70
	TOTAL	•••	•••	•••	9	1	750	547	1,297
•							1908-9.		
Moslem Greek-Christian English	•••	 	•••		- ²	1 2 1	108 617 80	124 389	232 1,006 80
	TOTAL	•••	•••	•••	8	4	805	513	1,318

No. 4.—Number of Persons Apprehended or Summoned, Convicted, and Acquitted in each of the Years ended 31st March, 1907, 1908, and 1909.

NUMBER OF PERSON	NS APPR	EHENDED	OR SUMMONE	D	•••	•••	{ 1906-7 1907-8 1908-9	14,826
		YEARS			Number			
		ENDED SIST MARCH.	For Theft of Animals.	For other Offences against Property.	For Offences against the Person.	For other Offences.	TOTAL.	PERSONS ACQUITTED OR DISCHARGED,
	C	1907	95	895	1,149	6,765	8,904	5,087
In Inferior Courts	{	1908	91	684	1,176	7,083	9,034	5,566
	Į.	1909	83	605	1,205	9,144	11,037	5,970
	ſ	1907	36	35	103	26	200	(a) 74
In Superior Courts	{	1908	25	51	. 81	11	168	(a) 46
	Į	1909	52	54	125	21	252	(a) 87

⁽a) Including 4 persons found to be insane in 1906-7, 3 in 1907-8, and 1 in 1908-9.

No. 5.—Total Gross Amount of Public Revenue and Expenditure in each of the Years ended 31st March, 1907, 1908, and 1909.

			••••	17201	******	M, 1301, 1300,		
						1907,	1908.	1909.
						Yea	rs ended 31st Ma	roh.
F	levenue (a)			•••		£ 286,873	811,810	£ 303,477
E	Expenditure (b)	•••	•••	•••		182,066	203,029	244,061

⁽a) Exclusive of Contributions from the Imperial Government, amounting to £28,000 in 1906-7, and £50,000 in 1907-8 and 1908-9.

(b) Exclusive of the annual payment to Turkey, amounting to £92,800, and of an annual payment in kind of 4,166,220 okes of salt, when domanded.

734 CYPRUS.

No. 6.—Gross Amount of the Various Branches of the Public Revenue and Expenditure during the Year ended 31st March, 1909.

BRANCHES OF REVENUE.	Gross Amount	BRANCHES OF E	XPENDIT	rure.		GROSS AMOUNT
\$-100 marketon.	£					£
Customs:		High Commissioner				3,768
Import Duties	. 51,564	Legislative Council	•••			683
Store Seats	. 671	Chief Secretary	•••		•••	3.086
Fines and Forfeitures		Treasury	•••		•••	18,740
Port, Wharfage, Lighthouse and Quarantine Due	8 11,245	Audit Department	•••		•••	1,480
Excise	00.000	Customs Department	•••	•••	•••	7.978
Licenses	C'01C .	Post Office		•••		9,202
Tithes:	,	Legal Departments				14,918
Collected by Revenue Department (including		Public Works:	•••	••• •••	•••	,
Fines)	71,595	Department				3,257
Collected by Customs Department or Expor-		Recurrent		••• •••	•••	14,855
Andian	15,870	Extraordinary				32,506
Property and Income Tax (Verghi)	29,216	Railway			•••	13,565
Chairman A Chair Man	100-1	Land Registration		•••	•••	-8,903
D:- m	OFF	Agricultural Department		•••	•••	
G 1 D	10 000	Pomonto			•••	5,018
Total Desiration Desiration TV to its	10'041	T		•••	•••	13,355
D OM `	0'110	District Administration		•••	•••	1,750
	332	77.5	•••	•••	•••	7,710
			•••	•••	•••	7,650
Forest Revenue		Medical Departments	•••	•••	•••	9,851
Interest (including Profit on Silver)		Police	•••	•••	•••	34,499
Rents and Royalties		Prisons	•••	•••	•••	5,588
Railway		Pensions	•••	•••	•••	3,285
Irrigation Works		Printing Office		•••	•••	1,208
Famagusta Harbour		Charges on account of Pub	olic Debt	•••	•••	12,827
Agricultural Department		Quarantine	•••	:.	•••	755
Miscellaneous	5,532	Miscellaneous	•••		•••	7,624
Тотац	303,477	TOTAL	•••		•••	244,061
Contribution from the Imperial Government	. 50,000	Annual Payment to Turke	y (a)		•••	92,800
Тотац	353,477	TOTAL	•••		•••	336,861

⁽a) Under an Annex to the Convention of the 4th June 1878 between Great Britain and Turkey, the former Power has undertaken to pay to the Porte annually a sum representing the excess of revenue over expenditure calculated on the average of the five years preceding the date of the Convention, excluding the produce of the State and Crown Lands let or sold during that period.

The amount to be paid has been determined to be £87,686 per annum. Under the same Annex, a sum of £114 per annum has also become payable since 4th September 1884 when the Cyprus Government took over the administration of the Lighthouse Service in the island. This sum represents 22%, of the receipts of the Ottoman Lighthouse Administration, which the Sublime Porte enjoyed under the concession granted the Company for lighting the coast of Cyprus.

By a further Agreement of 3rd February 1879, a sum of £5,000 is to be paid annually to the Porte in respect of the produce of State Lands.

In addition to the above sums, amounting to £92,800, there is an obligation under the Convention of 1878 to deliver annually at the Salt Lakes 4,166,220 okes of salt, if demanded by the Porto. (An oke = 2.8 lbs.)

No. 7.—TOTAL AMOUNT of PUBLIC DEBT OUTSTANDING on 31st March of each of the Years 1907, 1908, and 1909.

Purposes of	LOANS.		Amount Outstanding on 31st March.				
20					1907.	1908.	1909.
Irrigation					£ 57,544	£ 56,871	£ 56,177
Famagusta Harbour and Railway		•••	•••	•••	246,520	241,440	286,360
•	TOTAL	•••	•••	•••	304,064	298,311	292,537

Note.—For particulars respecting the obligation of the annual payment to Turkey, see note (a) to the previous Table.

No. 8.—Number and Tonnage of British and Foreign Vessels engaged in the Foreign Trade, that Entered and Cleared in each of the Years ended 31st December, 1906, 1907, and 1908.

			}				1	FOREIGN	TRADI	S.				
Vo	ARS.				ENT	ERED.			CLEARED.					
1.6	Anc.		BRI	тівн.	For	EIGN.	To	TOTAL. BRIT			Foreign.		TOTAL.	
-			Vessels.	Tons.	Vessels.	Tons.	Vessels.	Tons.	Vessels.	Tons.	Vessels.	Tons.	Vessels.	Tons.
1906		•••	134	123,520	1,163	329,929	1,297	453,449	128	116,565	1,151	326,998	1,279	443,563
1907	•••		92	86,861	1,321	330,836	1,413	417,697	95	90,729	1,358	335,894	1,453	426,623
1908	•••	•••	97	113,170	1,256	364,489	1,353	477,659	96	115,582	1,221	362,618	1,317	478,200

Note.—Cypriot vessels are included with "Foreign vessels."

No. 9.—Number and Tonnage of British and Foreign Sailing and Steam Vessels engaged in the Coasting Trade, that Entered and Cleared in each of the years 1906, 1907, and 1908.

					C	OASTIN	NG TRADE.							
			ENTE	RED.			CLEARED.							
	SAIL	ING.	STE	AM.	Total. Sailing.			ing.	STE	AM.	TOTAL.			
	Vessels.	Tons.	Vessels.	Tons.	Vessels.	Tons.	Vessels.	Tons.	Vessels.	Tons.	Vessels.	Tons.		
1906 British Cypriot Foreign	1,716 455	16,185 23,724	119	113,148 206,336	119 1,716 659	113,148 16,185 230,060	 1,729 469	16,790 24,899	118 204	112,578 	118 1,729 673	112,578 16,790 229,648		
1907 British Cypriot Foreign	1,644 419	15,767 21,983	125 - 278	126,478 223,703	125 1,644 697	126,478 15,767 245,636	 1,569 417	15,657 20,159	123 265	124,014 213,762	123 1,569 682	124,014 15,657 233,921		
1908 British Cypriot Foreign	1,554 318	16,278 14,034	119 — 299	144,378 249,266	119 1,554 617	144,378 16,278 263,300	1,564 361	17,083 13,503	116 - 295	139,359 248,159	116 1,564 656	139,359 17,033 261,662		

No. 10.—NUMBER and TONNAGE of SAILING and STEAM VESSELS of EACH NATION, engaged in the FOREIGN TRADE, that ENTERED and CLEARED during the Year ended 31st December, 1908.

						FOREIG	GN TRADE.							
NATIONALITY			ENT	ERED.					CLEARED,					
of Vessels.	SAIL	LING. STEAM.			Tor	Total.		ING.	STRAM.		TOTAL.			
	Vessels.	Tons.	Vessels.	Tons.	Vessels.	Tons.	Vessels.	Tons.	Vessels,	Tons,	Vessels.	Tons.		
British Oypriot Danish Ferman Dutch Belgian French Italian Austro-Hungarian Freek Roumanian Dittoman Tunisian	192 	7,022 	97	114,869 3,907 9,833 2,561 1,987 62,253 61,961 95,889 75,509 3,738 1,264 433,771	97 192 4 7 3 3 29 49 53 157 1 754 4	114,869 7,022 3,907 9,838 2,561 1,987 62,253 64,410 95,889 78,877 286 34,501 1,264	191 	6,669 	97 4 6 3 8 90 98 53 131 6 4	116,408 3,907 8,145 2,561 1,987 63,041 61,073 95,079 76,703 3,708 1,264 493,876	97 191 4 6 3 3 3 50 48 53 161 717 4	116,408 6,669 3,907 8,145 2,661 1,987 63,041 63,522 95,079 81,159 34,464 1,264		

Note.—There are slight discrepancies between the figures given in the Country and Nationality Tables of the original Shipping Returns in regard to the tonnage of British and Foreign vessels entered, and to the number and tonnage of such vessels cleared, during 1908.

736 CYPRUS.

No. 11.—NUMBER and TONNAGE of BRITISH and FOREIGN VESSELS, engaged in the FOREIGN TRADE, that Entered and Cleared from and to each Country, with Cargoes and in Ballast, during the Year ended 31st December, 1908.

					F	OREIG	N TRAD	E,				
COUNTRIES FROM AND TO		WITH	Cargoes.			In B	ALLAST.		WITH	CARGOES	AND IN F	Ballast
WHICH ENTERED OR CLEARED.	BRIT	rish.	For	REIGN.	Brit	гіѕн.	For	EIGN.	Bri	TISH.	For	EIGN.
	Vessels.	Tons.	Vessels	Tons.	Vessels.	Tons.	Vessels.	Tons.	Vessels	Tons.	Vessels.	Tons
		-				ENT	ERED.	··				
United Kingdom	1	1,402	_	-	1	1,224	_	_	2	2,626	_	
British Possessions: Malta	1	4,207	_	_	_	_	_		1	4,207	_	_
Foreign Countries:	_	_	2	1,897							2	1,89
Germany	_	_	1	1,220	_			_		_	1	1,22
France	_		30	61,125	_		_	_		_	30	61,12
Italy		_	1	55	3	4,723	6	7,080	3	4,723	7	7,13
Austria-Hungary		_	1	399		_	_	_			;	39
Greece	_		9	472	1	1,384	2	1,218	1	1,384	11	1,69
Roumania		_	2	916	_		_		_	_	2	91
Turkey	49	60,446	663	201,444	7	8,911	214	13,070	56	69,357		214,51
Crete	_	_	_	_	_		1	70	_	_	1	. 7
Egypt	15	16,535	173	51,755	19	14,338	151	23,768	34	80,873	324	75,52
TOTALS OF BRITISH AND OF FOREIGN.	66	82,590	882	319,283	31	30,580	874	45,206	97	113,170		364,48
Í			·	الـــــا	<u> </u>		~		<u> </u>			
TOTAL { Vessels			948				405				,853	
Tons		401	,8 73			75,	786 			477	.659	
						CLEA	RED.					
United Kingdom	22	30,839	7	4,901	_	-	_		22	30,839	7	4,90
British Possessions : Gibraltar	-	-	3	2,077	_	_	_			_	3	2,07
Foreign Countries : Russia	_	_	1	1,277	_	_	4	2,592	_	_	5	3,86
Germany	_	_	1	1,385	_	_	_	_	_	_	1	1,38
France	2	2,345	34	63,210	_	_	_	_	2	2,845	84	63,210
Spain	-	_	6	5,052	_	_	-	_	_	_	6	5,08
Italy	_	_	4	1,465	-	_	1	55	_		5	1,52
Greece	-	-	6	3,609	_	_	٠ 3	261		_	9	3 87
Roumania		_			_	_	1	352	_		1	35
Turkey	65	71,755	518	204,902	3	2,789	321	11,961	68	74,544	889	216,86
Crete	-	-	3	94		_	_	_		_	3	9-
Samos	_		8	199	_	_	1	25	_	_	9	224
	4	7,854	289	58,068	_		10	1,103	4	7,854	299	59,17
Egypt												
TOTALS OF BRITISH AND OF FOREIGN.	98	112,793	880	346,269	3	2,789	341	16,849	96	115,582	1,221	362,613
TOTALS OF BRITISH AND	93		973	846,269	3	\ \	341	16,349	90	115,582	1,317	362,618

Note.—Cypriot vessels are included with "Foreign vessels." For details, see the previous table.

No. 12.—Number and Tonnage of Vessels, engaged in the Foreign Trade, that Entered and Cleared at Each Port, with Cargoes and in Ballast, during the Year ended 31st December, 1908.

					l	OREÍGN	TRAD	E,				
			ENTE	RED.		CLEARED.						
Ports.	WITH CARGOES.		In Ballast.		TOTAL.		WITH CARGOES.		IN BALLAST.		TOTAL.	
	Vessels.	Tons.	Vessels.	Tons.	Vessels.	Tons.	Vessels.	Tons.	Vessels.	Tons.	Vessels.	Tons.
Larnaca	268	260,156	144	36,701	412	296,857	255	191,708	77	6,366	332	198,074
Limassol	256	100,861	71	30,327	327	131,188	259	188,988	62	5,180	321	194,168
Famagusta (includ-)	215	37,199	148	7,345	363	44,544	308	55,342	76	5,483	384	60,825
Kyrenia	140	2,257	22	104	162	2,361	63	16,110	18	378	81	16,488
Papho (including)	47	897	7	542	54	1,439	63	4,756	97	1,441	160	6,197
Lefka	22	503	13	767	35	1,270	25	2,158	14	290	39	2,448
Total	948	401,873	405	75,786	1,353	477,659	973	459,062	344	19,138	1,317	478,200

No. 13.—TOTAL VALUE of IMPORTS and EXPORTS of MERCHANDISE and of BULLION and SPECIE in each of the Years ended 31st December, 1906, 1907, and 1908.

					ı	OTAL IMPORTS	•	TOTAL EXPORTS.			
		YEAR	8.		Merchandise.	Bullion and Specie.	TOTAL.	Merchandise.	Bullion and Specie.	TOTAL.	
1906					£ 501,456	£ 101,598	£ 603,054	£ 464,392	£ 19,564	£ 483,956	
1907	•••				628,183	74,710	702,893	603,530	31,525	635,055	
1908	•••	•••	•••	••	567,171	51,610	618,781	588,904	64,687	653,591	

No. 14.—TOTAL VALUE of IMPORTS and EXPORTS (including BULLION and SPECIE) from and to EACH COUNTRY, distinguishing the EXPORTS of DOMESTIC and OTHER PRODUCE, during the Year ended 31st December, 1908.

Cou								
300	ntriks.				Imports.	Produce of Cyprus.	Produce of other Countries.	TOTAL.
			•••		£ 158,825	£ 144,945	£ 0,916	£ 154,861
18 ;								
		•••	•••	•••				30
		•••	•••	•••	810			45
		•••	•••	••• ;		2		50 2 03
		•••	•••			0.2		203 41
					5.197			109
					0,727	9		44
								41
h of A	ustralia				_ ``	5.677	l' i l	5,678
lew Ze	aland	•••	•••		40		19	19
	• •••	•••	•••		- 1	_	11	11
	•••	•••	•••				8	21
lanada	•••	•••	•••		20	2,301	7	2, 308
TOTAL	BRITISH	Poss	essions	,	6,337	8,042	538	8,600
Total	ь Вигтен	i Emp	IRE		164,662	152,987	10,474	163,461
	Africa Africa Africa Africa Aents h of Arvew Zeo Indies Janada	Africa	Africa	Africa Africa Africa frica frica Africa frica aents h of Australia ww Zealand indies anada	Africa	158,325	## 158,825 ## 158,825 ## 144,945 ## 158,825 ## 144,945 ## 158,825 ## 144,945 ## 158,825 ## 144,945 ## 158,825 ## 144,945 ## 158,825 ## 144,945 ## 158,825 ## 144,945 ## 158,825 ## 15	## 158,825

House of Commons Parliamentary Papers Online. Copyright (c) 2006 ProQuest Information and Learning Company. All rights reserved.

No. 14.—TOTAL VALUE of IMPORTS and EXPORTS (including BULLION and SPECIE) from and to EACH COUNTRY, distinguishing the EXPORTS of DOMESTIC and OTHER PRODUCE, during the Year ended 31st December, 1908—continued.

									EXPORTS.	
	C	OUNTR	ies.				Imports.	Produce of Cyprus.	Produce of other Countries.	TOTAL.
reign Count	ries :					1	£	£		£
Russia	•••	•••	***		•••]	15,669	35	1 -	35
Sweden		•••	•••	•••			2,214	40		40
Denmark	•••	•••	***	•••	•••		131		1	i
Germany	•••	•••	•••	•••	•••		25,580	7,949	10	7,959
Holland	•••	***	•••	•••			1.212	24		24
Belgium		•••	•••	•••			13,710	78	50	128
France	•••	•••	•••	•••			37,266	75,833	1,153	76,986
Portugal						1	130			
Portuguese				•••	•••	1		20	424	444
Spain			•••]	_	15,501		15,501
Italy			•••	•••			47,639	5,410	19	5,429
Switzerland					•••		282	6	7	13
Austria-Hu	nearv	•		•••			70,109	12,493	319	12.812
Greece					•••		20,629	13,583	630	14,213
Bulgaria					•••		1,294	79	1 -	79
Roumania	•••	•••	•••	•••	•••		4.260	13,381	1 - '	13.381
Turkey	•••	***	•••	•••	•••		116,181	40,948	13,411	54,359
Egypt	•••	***	•••	•••	•••		95,653	239,128	48,375	287,503
Tunis	•••	•••	•••	•••			ì	2		201,000
Persia		•••	•••				707		1 -	
China	•••	•••	•••	•••	•••		65	_	123	123
United Stat			•••	•••			1,053	384	346	730
Brazil	•••	•••	•••				334			
Argentine	Repub		•••	•••	•••			_	12	12
	To	TAL F	oreign	Cot	NTRIES		454,119	424,894	64,880	489,774
"Sea (Ship	s' pro	vivions	, & o.) ''(a)	•••		_	150	206	356
		Τo	T 4 T.	•••	•••		618,781	578,031	75,560	658,591

⁽a) This item of "Sea (ships' provisions. &c.)" is classed with "Foreign Countries" in the original trade returns.

No. 15.—QUANTITIES and VALUE of PRINCIPAL ARTICLES (including BULLION and SPECIE)
IMPORTED from VARIOUS COUNTRIES during the Year ended 31st December, 1908.

ARTICLES, AND COUNTRIES WHENCE IMPORTED.	Quantities	Value.	ARTICLES, AND COUNTRIES WHENCE IMPORTED.	Quantities.	Value,
Agricultural Imple- ments: United Kingdom Foreign Countries		£ 68 386 454	Books, Printed (including Atlases and Maps): United Kingdom Greeco Turkey Other Foreign Countries	<u>-</u> .	ė 182 362 306 145
Beer, Ale, and other Malt Liquors: In Barrels: United Kingdom Egypt Total	Gallons. 54 7,656	6 825 831	Total Butter and Butter Substitutes: United Kingdom France	Civis. 50 297 220 1,396	995 341 600 566 5,934
In Hottles: United Kingdom Germany Austria-Hungary Other Foreign Countries	Dvz. Bottles. 4,708 555 2,348 305	1,109 125 570 76	Egypt Other Foreign Countries Total Cigarette Paper : Austria-Hungary Other Foreign Countries	2,435	8,953 8,953 1,625 414
Total	7,916	1,880	Total		2,039

No. 15.—QUANTITIES and VALUE of PRINCIPAL ARTICLES (including BULLION and SPECIE) IMPORTED from VARIOUS COUNTRIES during the Year ended 31st December, 1908—coulinucd.

ARTICLES, AND COUNTRIES WHENCE IMPORTED.	Quantities.	Value.	ARTICLES, AND COUNTRIES WHENCE IMPORTED.	Quantities.	Value.
Doal:	Tons.	£	Furniture: (a)		£
United Kingdom	370	508	United Kingdom	_	225
Greece	259	438	Austria-Hungary	-	555
Egypt Turkey	2,152 325	3,221	Turkey		533
Turkey	320	312	Egypt Other Foreign Countries		255 558
Total	3,106	4,474	Total		2,126
		4- 55-55		_	2,120
Coffee, Raw: United Kingdom	Crots.	2	Glassware:	1	
Austria-Hungary	3,679	6 897	Tt 14 3 TP1 1.		697
Egypt	516	6,894 1,023	Germany	_	1.106
Other Foreign Countries	818	1,458	Germany Belgium	_	787
m-4-3			France	- ;	656
Total	5,013	9,377	Austria-Hungary		3,484
			Turkey	-	500
opper Sheets. bottoms,		-	Other Foreign Countries	-	203
bars and nails:	Cwts.		Total		7,433
United Kingdom Belgium	825	3,366 3		-	1,400
- m	820		Grain and Thele		
	8211	3,369	Grain and Pulse: Beans and Peas (Reasted)		
lotton:			" or not):	Creta.	
Yarn and Thread:	Okes.		United Kingdom	33	33
United Kingdom	161,139	18,485	Turkey Egypt	3,378	1,648
India Italy	27,579 150,388	2,010	Other Foreign Countries	2,148 2,094	1,725 1,222
Other Foreign Countries	4,854	13,633 576	outer a droight dominities	2,001	
		010	Total	7,656	4,628
Total	343,960	34,724			
Piron Goods :			Rice:	Crote.	
United Kingdom	-	30,042	Uaited Kingdom Austria-Hungary	3	
Germany France	-	1,403	Egypt	836 17,508	371 8,978
Italy		757 10,404	Other Foreign Countries	167	118
Austria Hungary	_	5,541	1		
Turkav	_	3,611	Total	18,514	9,670
Other Foreign Countries		1,290		-	, **************
Total	-	58,048	Vetahes:	Bushels.	
		<u>.</u>	Turkey Other Foreign Countries	56,118	10,335
arthen and China			Other Foreign Countries	1,241	247
Wares:			Total	57,359	10,582
United Kingdom	-	469			
Commonwealth of Aus-	_	11			
Ama12-			Haberdashery and Milli-		
tralia			annous amontos la come messes	1	
tralia	_	894	nery:		
tralia	=	894 588	nery: United Kingdom	_	5,804
tralia		894	nery: United Kingdom Germany	=	877
tralia Italy	-	894 588	nery: United Kingdom Germany Italy Austria-Hungary	=	877 1,029
tralia Italy		894 588 1,378	nery: United Kingdom Gormany Italy Austria-Hungary Turkey	=	877 1,029 2,038 4,998
tralia		894 588 1,378	nery: United Kingdom Germany Italy Austria-Hungary		877 1,029 2,038
tralia	No. 1,317,787	894 588 1,378 3,940	nery: United Kingdom Gormany Italy Austria-Hungary Turkey	= = = = = = = = = = = = = = = = = = = =	877 1,029 2,058 4,998
tralia	1,317,787	894 588 1,378 3,840 5,537 4	nery: United Kingdom Gormany Italy Austria-Hungary Turkey Other Foreign Countries Total	-	877 1,029 2,038 4,998 880
tralia	1,317,787	894 588 1,378 3,940	nery: United Kingdom Germany Italy Austria-Hungary Turkey Other Foreign Countries Total Hardware and Cutlery (see	-	877 1,029 2,038 4,998 880
tralia	1,317,787	894 588 1,378 3,840 5,537 4	nery: United Kingdom Germany Italy Austria-Hungary Turkey Other Foreign Countries Total Hardware and Cutlery (see	-	877 1,029 2,038 4,998 880
tralia	1,317,787 860 1,318,647	894 588 1,378 3,840 5,537 4	nery: United Kingdom Gormany Italy Austria-Hungary Turkey Other Foreign Countries Total Hardware and Cutlery (see also "Agricultural Implements" and "Nails"):	-	877 1,029 2,038 4,998 880 15,646
tralia	1,317,787 860 1,318,647	894 588 1,378 3,340 5,637 4 5,541	nery: United Kingdom Germany Italy Austria-Hungary Turkey Other Foreign Countries Total Hardware and Cutlery (see also "Agricultural Implements "and "Nails"): United Kingdom	-	877 1,029 2,038 4,998 880 15,646
tralia	1,317,787 860 1,318,647 Cuts, 2,396 780	894 588 1,378 3,840 5,537 4	nery: United Kingdom Germany Italy Austria-Hungary Turkey Other Foreign Countries Total Hardware and Cutlery (see also "Agricultural Implements" and "Nails"): United Kingdom Germany	-	877 1,029 2,038 4,998 880 15,646
tralia	1,317,787 860 1,318,647 	894 588 1,378 3,340 5,637 4 5,541 2,787 1,000 418	nery: United Kingdom Germany Italy Austria-Hungary Turkey Other Foreign Countries Total Hardware and Cutlery (see also "Agricultural Implements" and "Nails"): United Kingdom Germany France Turkey	-	877 1,029 2,038 4,998 880 15,646
tralia	1,317,787 860 1,318,647 	894 588 1,378 3,340 5,537 4 5,541 2,787 1,000 418 1,231	nery: United Kingdom Gormany Italy Austria-Hungary Turkey Other Foreign Countries Total Hardware and Cutlery (see also "Agricultural Implements "and "Nails"): United Kingdom Gormany France	-	877 1,029 2,038 4,998 880 15,646
tralia	1,317,787 860 1,318,647 (Note. 2,396 780 345 519 81	894 588 1,878 3,840 5,537 4 5,541 2,787 1,000 418 1,231 129	nery: United Kingdom Germany Italy Austria-Hungary Turkey Other Foreign Countries Total Hardware and Cutlery (see also "Agricultural Implements" and "Nails"): United Kingdom Germany France Turkey	-	877 1,029 2,058 4,998 880 15,646 921 1,710 259 339
tralia	1,317,787 860 1,318,647 	894 588 1,378 3,340 5,537 4 5,541 2,787 1,000 418 1,231	nery: United Kingdom Gormany Italy Austria-Hungary Turkey Other Foreign Countries Total Hardware and Cutlery (see also "Agricultural Implements "and "Nails"): United Kingdom Gormany France Turkey Other Foreign Countries		877 1,029 2,058 4,998 880 15,646 921 1,710 259 339 616
tralia	1,317,787 860 1,318,647 (Auts. 2,396 780 345 519 81	894 588 1,878 3,840 5,537 4 5,541 2,787 1,000 418 1,231 129	nery: United Kingdom Germany Italy Austria-Hungary Turkey Other Foreign Countries Total Hardware and Cutlery (see also "Agricultural Implements" and "Nails"): United Kingdom Germany France Turkey Other Foreign Countries		877 1,029 2,058 4,998 880 15,646 921 1,710 259 339 616
tralia	1,317,787 860 1,318,647 Carts. 2,396 780 345 519 81 4,121	894 588 1,378 3,340 5,637 4 5,541 2,787 1,000 418 1,231 129 5,565	nery: United Kingdom Germany Italy Austria-Hungary Turkey Other Foreign Countries Total Hardware and Cutlery (see also "Agricultural Implements" and "Nails"): United Kingdom Germany France Turkey Other Foreign Countries Total Hides and Skins:		877 1,029 2,058 4,998 880 15,646 921 1,710 259 339 516 3,745
tralia	1,317,787 860 1,318,647 Chots. 2,396 780 345 519 81 4,121 Chots. 1,878	894 588 1,378 3,340 5,537 4 5,541 2,787 1,000 418 1,231 129 5,565	nery: United Kingdom Germany Italy Austria-Hungary Turkey Other Foreign Countries Total Hardware and Cutlery (see also "Agricultural Implements" and "Nails"): United Kingdom Germany France Turkey Other Foreign Countries Total Hides and Skins: India		921 1,710 921 1,710 259 339 516 3,745
tralia	1,317,787 860 1,318,647 Carts. 2,396 780 345 519 81 4,121	894 588 1,878 3,340 5,537 4 5,541 2,787 1,000 418 1,231 129 5,565	nery: United Kingdom Germany Italy Austria-Hungary Turkey Total Hardware and Cutlery (see also "Agricultural Implements" and "Nails"): United Kingdom Germany France Total Total Total Hides and Skins: India Austria-Hungary		921 1,710 3,745
tralia	1,317,787 860 1,318,647 780 345 519 81 4,121	894 588 1,378 3,340 5,537 4 5,541 2,787 1,000 418 1,231 129 5,565	nery: United Kingdom Germany Italy Austria-Hungary Turkey Other Foreign Countries Total Hardware and Cutlery (see also "Agricultural Implements" and "Nails"): United Kingdom Germany France Turkey Other Foreign Countries Total Total Hides and Skins: India Austria-Hungary Turkey Austria-Hungary Turkey Turkey		921 1,710 259 3,745
tralia	1,317,787 860 1,318,647 Chots. 2,396 780 345 519 81 4,121 Chots. 1,878 2,328 917	894 588 1,378 3,940 5,637 4 5,541 2,787 1,000 418 1,231 129 5,565	nery: United Kingdom Germany Italy Austria-Hungary Turkey Other Foreign Countries Total Hardware and Cutlery (see also "Agricultural Implements" and "Nails"): United Kingdom Germany France Turkey Other Foreign Countries Total Hides and Skins: India Austria-Hungary Turkey Turkey		921 1,710 3,745

Note.—An oke = 2.8 lbs. (avoirdupois).

(a) Inclusive of furniture for places of public worship.

No. 15.—QUANTITIES and VALUE of PRINCIPAL ARTICLES (including BULLION and SPECIE) IMPORTED from VARIOUS COUNTRIES during the Year ended 31st December, 1908—continued.

Articles, and Countries whence Inported.	Quantities.	Value.	ARTICLES, AND COUNTRIES WHENCE IMPORTED.	Quantities.	Value.
Indigo:	Okes.	£	Matches:	Gross of Lane.	
United Kingdom Italy	986 1,640	579 950	United Kingdom Italy	1,799 30,775	83 1,349
Austria-Hungary	1,972	1,049	Other Foreign Countries	16,097	772
Other Foreign Countries	757	286	Total	48,671	2,204
Total	5,355	2,864			
			Medicines and Medical and Surgical Appli-		
ron and Steel, Un-	İ		ances:		005
wrought: United Kingdom	_ 1	1,032	United Kingdom France		887 1,568
Sweden	-	1,889	Other Foreign Countries	-	895
Belgium Other Foreign Countries	_	4,432 655	Total		3,350
- 1		8,008			
Total	_	. 0,000	Nails, Iron: United Kingdom	_	83
j			Belgium	-	1,543
ron and Steel Manu- factures (see also "Agri-	ļ	į	Other Foreign Countries		325
cultural Implements," "Machinery,""Nails," and "Hardware, &c."): United Kingdom			Total		1,951
"Machinery,""Nails," and	ĺ		Oil:		
United Kingdom	_	7,572	Olire: United Kingdom	Civts.	1
Germany	-	1,963	Turkey	779	1,436
Austria-Hungary Turkey	= i	2,270 686	Turkey Other Foreign Countries	8	22
Other Foreign Countries	- 1	1,460	Total	788	1,459
Total		13,951			· .
			Petroleum :	Gallons.	
			Russia	875,354	18,578
Leather and Leather Manufactures:	1		Roumania Egypt	78,876 93,996	2,453 3,380
Sole Leather:	Crots.		Other Foreign Countries	30,824	962
United Kingdom	11 129	67 80 7	Total	579,050	20,368
Belgium	179	919	10001	1	20,1100
France	618 1,619	5,149 9,049	Other:		
Italy Austria-Hungary	81	567	United Kingdom Foreign Countries		707 273
Turkey	515 218	2,363 979	1	-	
Other Foreign Countries	42	223	Total	-	980
Total	8,412	20,128	Paper (see under "Stationery" and "Cigarette Paper").	-	
All other kinds:		0.000	1		
United Kingdom Germany	=]	3,069 1,692	Provisions (including Tinned Meat):	1	
France	-	3,709	United Kingdom	-	5,385
Austria-Hungary Turkey	=	3,015 1,517	British Possessions France		28 1,103
Other Foreign Countries	- 1	802	Italy	-	890
Total		13,804	Other Foreign Countries		817
			Total	-	8,223
Linen Manufactures (including Linen Yarn).	}		So ales		-
United Kingdom	_	638	Sacks: United Kingdom	No. 103,743	4,010
India Austria-Hungary	_	45 410	India	123,200	3,135
Other Foreign Countries	=	760	Turkey Egypt	50 244,479	6,468
Total		1,853	Austria-Hungary	31,179	1,256
		4,000	Total	502,651	14,870
fachinery (including			Silk Manufactures (in-		
parts):	i	8.00=	cluding Thread): United Kingdom	[
United Kingdom Germany	= 1	7,325 792	GA	+ =	346 10
France	-	338	Germany	=	399
Austria-Hungary Turkey	· =	2,018 : 44 1	France Austria-Hungary		1,022
Egypt	_	884	Italy	=	. 562 1,611
United States Other Foreign Countries	= 1	253 277	Turkey Other Foreign Countries	-	1,136
					134
Total	· -	12,278	Total	-	5,220

Note.—An oke=2.8 lbs. (avoirdupois).

No. 15.—QUANTITIES and VALUE of PRINCIPAL ARTICLES (including BULLION and SPECIE IMPORTED from VARIOUS COUNTRIES during the Year ended 31st December, 1908—continued

			,		
ARTICLES, AND COUNTRIES WHENCE IMPORTED.	Quantities.	Value.	ARTICLES, AND COUNTRIES WHENCE IMPORTED.	Quantities.	Value.
Soap: United Kingdom Greece Turkey Other Foreign Countries	Cwts. 837 2,388 5,935 178	£ 1,222 2,911 8,459 281	Tobacco—cont. Manufactured (including Cigars, Cigarettes, and Snuff): United Kingdom	_	£ 153
Total	9,338	12,873	India Foreign Countries	=	48 85
Spirits of all kinds: United Kingdom British Possessions	Gallons, 1,242 48	689 27	Total		286
Foreign Countries Total	(b) 1,783	146 862	Wine: United Kingdom Foreign Countries	Gallons. 538 147	395 83
Stationery and Paper(a) (except Cigarette Paper):			Total	685	478
United Kingdom Germany France Austria-Hungary	=	822 794 614 2,457	Wood and Timber: Firewood: Turkey Other Foreign Countries	=	3,544 126
Turkey Egypt Other Foreign Countries	=	638 465 626	Total		3,670
Total		6,416	Planks, Boards, Beams, Logs, &c:		
Stores: Government and Military: United Kingdom Egypt Other Foreign Countries		27,780 1,088 258	United Kingdom Greece Turkey Roumania Other Foreign Countries	= = = = = = = = = = = = = = = = = = = =	140 2,142 24,205 1,459 1,660
Total		29,126	Total	-	29,606
Straw, Manufactures of: United Kingdom Commonwealth of Australia Italy Greece Other Foreign Countries Total	 	1,348 13 853 508 350 2,572	Woollen Manufactures (including Yarn and Thread): United Kingdom Germany Belgium France Austria-Hungary Greeco Turkey Other Foreign Countries	-	9,848 7,419 3,488 3,431 3,890 2,451 8,799
Sugar : Rejined : United Kingdom Austria-Hungary	Cwts. 36 29,328	39 21,299	Total	-	85,220
Egypt Turkey	2,533 304	1,728 196	Bullion and Specie:	!	
Total	32,196	28,262	Gold: United Kingdom	_ ;	2
Tea: United Kingdom Ceylon Holland Other Foreign Countries	Okes. 4,100 148 3,281 1,002	575 28 427 120	Silver: United Kingdom France	Okea. 39 14	202 69
Total	8,476	1,145	Total	58	271
Tobacco: Unmanufactured (including "Tumbeki"): Malta	Okes,	4	Specie: Turkey Egypt		3,468 47,869
Matta Greece	76,543 106,045 10,031 6,047	8,366 11,074 707 593	Total	- !	51,887
Total	198,707	20,744	TOTAL VALUE OF ALL ARTICLES IMPORTED (INCLUDING BULLION AND SPECIE)	£618,	781

Note.—An oke = 2.8 lbs. (avoirdupois).

(a) Inclusive of playing cards and all paper goods.

(b) Sio in original.

742. CYPRUS.

No. 16.—QUANTITIES and VALUE of PRINCIPAL ARTICLES of DOMESTIC PRODUCE EXPORTED to VARIOUS COUNTRIES during the Year ended 31st December, 1908.

ARTIOLES, AND COUNTRIES TO WHICH EXPORTED.	Quantities.	Value.	ARTICLES, AND COUNTRIES TO WHICH EXPORTED.	Quantities.	Value.
	Crots.	£	Grain—cont.	<u> </u>	
Turkey Egypt	409 701	436 769	Oats: United Kingdom	Buxhels. 1,983	£ 134
m			France	23,051	1,731
Total	1,110	1,205	Austria-Hungary Other Foreign Countries	6,329 4,074	465 301
Asbestos :	Cwts.		Total	35,487	2,631
Italy	6,518 2,791	818 691			
Total	9,309	1,509	Wheat: United Kingdom	Bushels. 2,820	564
Court of the		· -	Dominion of Conada France	9,500 89,068	1,580 17,434
Carobs: (a) United Kingdom	Tons. 39,046	128,415	Greece	40,342	8,154
liarman v	1,775	5,748	Turkey Egypt	69,682 301,193	13.026 58,993
France Spain	6,527 4,552	21,535 15,498	Other Foreign Countries	4,690	924
Greece	518	1,726	Total	517,295	100,675
Egypt Countries	4,293 299	14,919 1,000	10001	1	100,010
Total	57,010	188,841	Gypsum:	Tons.	
			Turkey	428 20,564	285 11,593
Cheese : Turkey	· Crots.	0 110	ľ		
Egypt	1,155 1,599	2,110 3,662	Total	1	11,828
Other Foreign Countries	30	48	Hidan and Claims	727-1-1	
			Hides and Skins :	_	592
Total	2,786	5,824	France		2,492
Cotton, Raw:	Cwts.		Other Foreign Countries	=	5,125 48
France	3,230	7,588		[
Greece Countries	1,084 253	2,660 5 67	Total		8,257
Total		10,760	Linseed :	Cwts.	
į	4,007	,	United Kingdom	917	459
Fruit:		: 	France	1,479 8,218	735
Raisins: United Kingdom	Chot a. 190	85	Other Foreign Countries	313	8,918 133
Austria-Hungary	7,532	2,817	J	10,922	5,240
Roumania Turkey	29,243 3,421	12,540 1,242	Total	10,022	0,210
Egypt	2,861	1,147	Live Stock :		
Other Foreign Countries	328	140	Donkeys:	No.	
Total	43,570	17,971	Turkey Egypt	550	1,479 81
All other kinds:			Total	564	1,560
United Kingdom Austria-Hungary	= 1	120 1,015	ļ		-,000
Turkey	_	964	Mulan	V	
Egypt Other Foreign Countries	= 1	17,303 8 34	Mules: Egypt	.Vo.	1,915
"Sen"		2	Other Foreign Countries	. 22	200
Total	_	20,238	Total	162	2,115
Grain and Pulse:	-				
Barley:	Bushels,	7 000	Oxen: Egypt	Vo. 1,923	10 440
Tasmania	69,232 54,771	7,266 5,67 7		,020	12,440
Dominion of Canada	6,630	700	g		2177 100 2121111111
Greece Turkey	652 20,681	68 2,119	Sheep: United Kingdom	No.	9
Egypt	686,981	76,300	Downs	831	819
Total	838,947	92,130	Turkey	6 3	5 2
Beans and Peas:	Ciota,		<u></u>		
United Kingdom	3,187	1,036	Total	849	885
France Turkey	962 2,826	335 956			
Egypt	1,235	458	Swine:	No.	
Other Foreign Countries "Sea"	526 6	172 5	Turkey Egypt	1,011	8 1,829
m-,)			m., 1	[].	
Total	8,742	2,962	Total	1,027	1,837

(a) The pods of the carob tree, largely used for cattle-food.

ARTICLES, AND COUNTRIES TO WHICH EXPORTED.	Quantities.	Value.	ARTICLES, AND COUNTRIES TO WHICH EXPORTED.	Quantities.	Value.
Silk Cocoons:	Okes. 38,242	£ 18,015	Wine: Commandaria: United Kingdom	Gallons.	£ 44
(wown Waste: France Italy	Okes. 2,338 381	122 14	Italy Austria-Hungary Turkey Egypt	16,616 5,993 3,532 5,271	894 299 191 294
Total	2,719	136	Other Foreign Countries	315	62
Spirits of all kinds: United Kingdom Turkey Egypt	Gallons. 5,397 35,424 8,409	810 3,357 729	Total	Gallons.	1,784
Total	49,230	4,896	United Kingdom Germany	34,834 15,048	3,462 1,505
Sponges: United Kingdom Turkey	Okes. 2 1,452	3,133	Turkey Egypt Other Foreign Countries "Sea"	152,861 652,457 422 126	3,199 13,832 13 3
Total Vezetables :	1,454	3,138	Total	855,748	22,014
British Possessions Greece Turkey	=	49 8 824 8,228	Wool, Raw: United Kingdom	Cwts,	120
"Sen"		16	Malta France	2,674	5,585
Total		9,125	Italy Other Foreign Countries	351 418	734 645
Vinegar: France Turkey Egypt	93,997 115,503	1,097 1,841	Total	3,503	7,084
Total	209,507	2,438	TOTAL VALUE OF ALL ARTICLES OF DOMESTIC PRODUCE EXPORTED	€578,	,081

Note.—The oke = 2.8 lbs. (avoirdupois).

No. 17.—RATES and AMOUNT of CUSTOMS DUTIES LEVIED upon PRINCIPAL DUTIABLE ARTICLES IMPORTED during the Year ended 31st December, 1908.

PRINO	PAL DUTIA	BLE ARTIC	RATES OF DUTY LEVIED DURING THE YEAR 1908. (a)	AMOUNT RECEIVED	
	IMPORT DU	TIKS.			
Ammunition : Gunpowder		•••	per Oke	103 d .	£ 346
Shot Cartridges, Percussion				1 <i>d</i> . 20°/0	185 125
Beer :	· • • • • • • • • • • • • • • • • • • •	•••	•••	20/0	12."
In Wood In Bottle			por Gall, per Doz. Qte	2d. 6 d .	64 185
Butter and Butter subst		•••	per Oke	13d. (b)	595
Coffee, Raw	•••		per 100 Okes	1	1,592
Cotten Yarns and Three Single, unbleached, N , bleached Twisted, unbleached a Dyed Other	os. 4 to 24 and bleached		" " " " ad ral,	11s. to 12s. 93d. 16s. 15s. to 18s. 6d. 16s. to 18s.	2,228
Cotton Piece Goods: Grey or unbloached linings, drills, T. American bezi, d Asdarliq White or bleached	cloths, dome imi bezi—	estios—kno Poharshafii	wn as and ner 100 Okes	13e, 13d,	1
drills, T. cloths, do bezi, Tcharshafliq, l Shirtings and Mada	mestics—kn Dimi polams, hig	own as Am	erican ·	16s. 103d,	
finished with stiffer Shirtings and Madap with stiffening m	ing materia olams, not d	l ressed or fi	nished "	14s, 93d.	4,528
1	ba Tulbent, I	ranjib and	Tenzif ,,	1 <i>l</i> , 1 <i>s</i> . 1 <i>l</i> , 6 <i>s</i> , 8 <i>d</i> , 10°/ ₀	

^{... ...} un vat. | 10% || ;

Note.—The oke (weight) = 2.8 lbs. (avoirdupois).

(a) Articles used in the building and fitting up of churches and mosques, and vestments and other articles necessarily (b) Fine qualities, in tins, 10%, ad val.

16189

No. 17.—RATES and AMOUNT of CUSTOMS DUTIES LEVIED upon PRINCIPAL DUTIABLE ARTICLES IMPORTED during the Year ended 31st December, 1908—continued.

	PH	INCIPA	AL DUT	PIABI	e Ar	riclis			RATES OF DUTY LEVIED DURING THE YEAR 1908. (a)	AMOUNT RECEIVE
		lwpoi	RT DUT	TES-	-conti	ued.				£
Earthen, Cl	nina, ar	nd Glas	ss Ware	:s:				0 Okes net	1	
Bot	ttles	•••				we exce	***	per 190	5 5 to 2s., according to size.	1,032
,, Der Other (ex	mijohn ccept B	s ricks a		 38)	•••	•••	pe	r 20 Okes ad cal.	$\frac{1_{7}}{10^{8}/c}d$.	•
Fish, Dried	and P	ickled	•••	•••	•••	•••	per	100 Okes	4s.	330
Furniture	•••	•••		•••		•••		ad ral.	10°/ _o	128
Grain : Rice								per Ton	172.	785
Haberdashe	···	···· Willia		•••	•••	•••		ad ral.	10°/	1,564
Indigo	ry and	Juliu	-	•••	•••	•••	•••			298
Ū				•••	•••	···	 	per Okr	18, 134.	. 236
Iron and S and Cutle	erv: (h)		ires i	nereo	i, inci	uaing i			i esa
Iron B	ails	•••		•••	•••	•••	 per	per Ton 100 Okes	13s. 6d. 2s. 23d.	656
"Pi Steel	iping (r) 	•••	•••	•••	•••	•••	••	Wronght, $2s$, $2\frac{1}{3}d$.; Cast, $1s$, $9\frac{1}{3}d$.	1,878
Other		•••		•••	•••	•••	•••	ad ral.	10°/,)
Leather, wi	rought	and un	wroug	ht	•••	•••	•••	**	10°/ _o (Sole Leather, 2½d. per Oke).	2,627
Oils : (d) Petroleni						25 ok	ces į	per Case	ls.	1
(7 galle Petroleur					rrels)	•••		per Gall.	2d.	4 ,076
	•••		•••	•••		•••	per	-100 Okes	6s. 23d.	9 4 38
Other (r)		.		•••		•••		••	$\begin{array}{c} 4s., 5\frac{1}{3}d. \\ 2l. \end{array}$	46
Provisions,	includ	ing Ti	nned M	eats,	&c.	•••	•••	ad ral.	10°/。	823
Silk Manui	facture	s	•••	•••	•••	•••	•••	{	Thread, 3s. per Oke; Other, 10%, ad ral.	519
Soap : Perfume	d and T	Coilet						per Oke	2d.	
Other				•••	•••	•••		per one	$1\frac{1}{3}d$.	2,080
Spirits of a	ll kind	g	•••	•••	•••	•••	•••	per Gall.	6s. (g)	386
Sugar :		>						100 01	ōs. 4d.	3,149
Crushed Other		on) 		•••	•••	•••	p er	· 100 Okas ,-	5s. 103d	318
Геа			•••		•••			per Oke	44.	141
Tobacco : (_								4.04
Unmanu: Tumbe			obacco,		•••	•••	•••	"	6d. 2s.	4,194 2,199
Manufact	tured :							-		
Cigaret	ttes and	1 Snufl		•••	• •	•••	•••	per 100	5s. 2s. 6d.	94 59
Cigars Other				•••		•••	•••	per 100 per Oke		69
Wood and I	Timber	:	, Logs.	&c.				ad ral.	10°/.	2,961
			,					<i>,,,,,,,,,,,,,,,,,,,,,,,,,,,,,,,,,,,,,</i>	37 3 700 3 0 3	3,512
37 11 . 37						•••	•••	••• {	Oha . Other 1001 and ral	9 (3,512
Woollen Ma	nnufact	ares	•••	•••	•			,	oke. Other, to fo the tat.	

Note.—The oke (weight) = 2°8 lbs. (avoirdupois). The oke (liquid) = 1½ quarts.

(a) Articles used in the building and fitting up of churches and mosques, and vestments and other articles necessarily used for religious services, are free of duty.

(b) Pig iron, machinery, anchors, chains (ships') and agricultural implements, free.

(c) Iron piping imported for the purpose of being used in the construction of any work of public utility by or on behalf of any Public, Municipal, or Local Body or Authority; free.

(d) Mineral oils for lubricating purposes, 4s. 5½d. per 100 okes.

(e) Vegetable oils (rendered unfit for alimentary purposes) for use in the manufacture of soap 4s. 5½d. per 100 okes.

Fish oils for use in manufacture of leather, 4s. 5½d. per 100 okes.

(f) If imported in packages weighing less than 20 okes net, and through the Parcels Post, an additional duty of 6d. per oke is charged, but if not imported through the Parcels Post 1s. per oke, and then only by special permit of the High Commissioner.

(g) Irrespective of strength.

RUS. 745

No. 18.—RATES of TITHE DUES and CUSTOMS DUTIES LEVIED upon all DUTIABLE ARTICLES EXPORTED during the Year 1908, and AMOUNT of TITHE DUES paid into the TREASURY during the Year ended 31st March, 1909.

			A	RTICL	·S.			RATES OF DUTY LEVIED DURING THE YEAR 1908.	AMOUNT PAID INTO THE TREASURY DURING THE YEAR ENDED 31ST MARCH, 1909.
	Тітне	- aud	LEV	ABLE	on Ex	CPORTA	TION.		£
Aniseed		•••				•••	per 100 Okes	3s. 8d.	1
Carobs: 2	at Ports	of the	e Disti	ricts of				*	
Nicosi Larna Limas	a ca sol	 	 		 	•••	per (antar]	
Famag Papho Kyren	ś	···	 	•••			:::]	103d.	
Cotton	. 						per 100 Okes	$6s. 1 \frac{1}{3}d$.	15,870
Linseed	•••							28.	
Mavrokol	ko (Blac	k See	đ)					$9\frac{1}{3}d$.	
Raisins	•••							$1s$, $1\frac{1}{3}d$.	
Silk Coco	ons						per Oke	9d.	
Wound S by han	Silk, and d loom	l Silk 	Manı	ıfactur 	ed oth	erwise 	than l per Oke	28.	
			Exp	окт D	UTIES	,			
Spirits	•••						per Gallon	. ∮d.	1)
Wine	•••				444		per Gallon	$_{15}^{4}d.$	Not stated.
Vinegar	•••							$\frac{1}{2}d$.	IJ

The oke (weight) = 2.8 lbs. (avoirdupois). The cantar (of carobs) = 180 okes.

Note.—The following royalties are also leviable on the export of the undermentioned articles:—

	Artic	eles.			Royalty leviable on export.
***	.: -				
Lime	••		p	er ton	Gd.
Soap-stone	••				10% in kind.
Gypsum			14	r ton	4d.
Stone qui State la	irried ads	up per	on cubic	yard	64.

No. 19.—Amount Deposited in, and Withdrawn from, the Government Savings Bank in each of the Years ended 31st December, 1906 and 1907, and during the Year ended 31st March, 1909, with the Number of Depositors and Amount standing to their Credit at the end of each of those Years.

	Number		Amount,	
YEARS.	OF DEPOSITORS AT END OF YEAR.	Deposited (including Interest credited).	Withdrawn.	Standing to credit of Depositors at end of Year (including Interest credited).
		£	- £	£
1906 Years ended 31st December	115	3,962	2,532	3,932
1907) 1 cars ended 51st December	131	2,752	3,622	3,062
1909, Year ended 31st March	180	4,353	2,854	4,998
		!		

16189

No. 20.—Number of Post Offices and Amount of Postal Revenue and Expenditure in each of the Years ended 31st March, 1907, 1908, and 1009.

						NUMBER OF POST	Post Or	FICE. (a)
YEA	RS EN	DED 31	ST MA	ARCH.		OFFICES.	Revenue. (b)	Expe liture.
1907		•••			;	40	£ 5,358	£ 3,ŏ52
1908						54	6,236	4,538
1909						54	6,135	4,895
					1	1		

⁽a) The details given in this Table represent the actual receipts and expenses. For Treasury amounts, see Table No. 6, p. 734.

(b) Exclusive of franked correspondence to the value of £1,639 in 1906-7, £1,493 in 1907-8, and £1.501 in 1908-9.

No. 21.—ESTIMATED NUMBER of LETTERS, &c., DEALT WITH in each of the Years ended 31st March, 1907, 1908, and 1909.

Delivery,	YEARS ENDED 31ST MARCH.	LETTERS.	Post Cards.	NEWSPAPERS.	BOOK PACKETS, SAMPLES, AND CIRCULARS.	Parcels.
Internal	{ 1907 1908 1909	No. 440,845 467,567 485,050	No. 16,265 21,242 26,728	No. 110,870 151,384 197,850	No. 29,075 28,866 28,024	No. 6,331 7,222 13,345
External (from and to places abroad)	3 1308	436,166 462,582 516,234	75,944 72,526 68,502	188,712 204,528 222,490	122,443 119,378 120,984	10,098 11,644 12,389
Тотаь	{ 1907 1908 1909	877,011 930,149 1,001.284	92,209 93,768 95,230	299,582 355,912 420,340	151,518 148,244 149,008	16,429 18,866 25,734

No. 22.—AMOUNT of MONEY ORDER TRANSACTIONS in each of the Years ended 31st March, 1907, 1908, and 1909.

	YEARS ENDED	Амоинт ом М	ONEY ORDERS.
TRANSACTIONS,	31st March.	Issued in the Island.	Paid in the Island.
Internal	1907 1908 1909 1907 1908 1909	2, 38,567 40,634 41,990 4,905 4,415 3,909	# 39,277 41,036 41,801 9,741 9,084 8,848
TOTAL	1907 1908 1909	49,472 45,049 45,899	49,018 50,120 50,649

Note.—There were 8 Money Order Offices open in Cyprus on 31st March, 1907, and 9 on 31st March, 1908 and 1909.

No. 23.—NUMBER and AMOUNT of POSTAL ORDER TRANSACTIONS in each of the Years ended 31st March, 1907, 1908, and 1909.

							AMOUNT OF P	OSTAL ORDERS.	
Ýı	ears	END	ED 31s	т Ма	всн.	Issued in t	he Island.	Paid in th	ıe Island.
						Number.	Amount.	Number.	A mount.
1907	,		···			Not stated	£ 5,545	Not stated	£ 3,479
1908	}		•••		•••	12,842	6,986	7,026	4,050
1909	•				,	15,569	8,418	8,206	4,831

No. 24.—TELEGRAPH STATISTICS for each of the Years ended 31st March, 1907, 1908 and 1909.

YEAR	s ENDE	D 31s1	r Marc	сн.	Number of Telegraph Offices,	NUMBER OF TELEGRAMS SENT. (")	LENGTH OF LINE OPEN. (")	RECEIPTS.	Working Expenses.
1907					11	38,169	Miles. 237	£ 6,390	£ 3,380
1908					11	52,190	237	6,912	3,464
1909	•••	•••	•••		11	56,740	237	7,269	3,543

Note.—The telegraph systems belong to the Eastern Telegraph Company, Ltd., and the Ottoman Telegraph Administration.

No. 25.—STATISTICS of the GOVERNMENT RAILWAY for the Years ended 31st March, 1907, 1908, and 1909.

37	YEARS ENDED 31ST MARCH.			LENGTH OF LINE OPEN		RECEIPTS.			
YEAT			·T	FOR TRAFFIC AT END OF YEAR.	From Goods Traffic.	From Passen- ger, Parcel, &c. Traffic.	Total.	WORKING EXPENSES.	COST OF CONSTRUCTION
1907				Miles.	£ 3,126	£ 4,521	£ 7,647	£ 9,947	£ 110,968
1908	•••			61	5,057	7,323	(a) 12,405	13,295	120,949
1909	•••	•••		61	5,757	7,236	12,993	13,569	124,034

(a) Sic in original.

No. 26.—APPROXIMATE QUANTITIES of VARIOUS KINDS of PRODUCE raised in each of the Years ended 31st March, 1907, 1908, and 1909.

							Arpro	OXIMATE QUANTITIES I	PRODUCED.
			CROP.				1907.	1908.	1909.
								Years ended 31st Marc	oh.
Wheat	•••			•••		Kilés	2,836,847	2,555,501	2,477,755
Barley	•••	•••	•••	•••	•••	,,	2,692,973	2,872,111	2,582,797
Vetches	•••	•••	•••	•••	•••	*** 11	338,747	154,484	168,019
Oats	•••	•••	•••	•••	•••	!!	848,074	320,511	369,892
Cotton	•••	•••	•••	•••	•••	Okes	578,752	701,590	658,909
Sesame	•••	•••	•••	•••	•••	*** ***	250,075	200,560	233,566
Olives	•••	•••	•••	•••	•••	••• ,•	1,241,682	(a)10,108,115	2,522,683
Grapes	•••	•••	•••		•••	,,	27,667,150	21,267,790	25,455,440
Pomegrana [*]	tes	•••	•••	•••	•••	,,	2,381,640	3,380,876	3,086,297
Carobs	•••	•••				Cantars	297,884	168,992	234,161

Notes.—No reliable information can be given respecting the acrossge of land under the various crops.

The klić = a bushel; the oke = 2.8 lbs. (avoirdupois); the cantar (of carobs) = 180 okes.

(a) There was a large increase in the quantity of olives produced in the Larmaca, Limassol, and Kyrenia Districts in 1907-08.

No. 27.—NUMBER of VARIOUS KINDS of LIVE STOCK in each of the Years ended 31st March, 1907, 1908, and 1909.

	ears e			Horses, Mules, and Donkeys.	HORNED CATTLE.	Śнеер. (a)	Pigs.	GOATS. (a)	CAMELS.
1907				No. 59,645	No. 55,282	No. 258,959	No. 45,688	No. 239,528	No. 1,172
1908		•••		62,743	57,696	277,510	36,079	261,505	1,212
1 9 09		•••	•••	66,261	55,553	285,390	83,952	274,848	1,151

⁽a) The number of one year old and upwards counted for tax. It is estimated that 30° may be added for the number under that age.

2 A 6

Administration.

(a) Exclusive of railway telegraphs (60 miles in length), over which 1,816 paid messages were sent in 1908-9. Such lines are only open to the public at railway stations not competing with the Eastern Telegraph Company (i.e., where the Company have no office at receiving or despatching stations).

(b) Exclusive of receipts on account of cablegrams sent by the Ottoman Telegraph Administration.

No. 28.—AVERAGE PRICES of VARIOUS ARTICLES in the DISTRICT of NICOSIA in each of the Years ended 31st March, 1907, 1908, and 1909.

						AVERA	GE.		IN THE	Dist	RICT
		ART	ICLES.			1:	907.	•	1908	and	1909
							Ye	ars ende	d 31st Ma	reh.	
Wheaten F Wheat Wheaten B Horned Ca Horses Sheep Goats Mules Swine Milk Butter, Fr Sal Cheese, Na Beef Mutton Pork Rice Coffee Tea Sugar Salt Tobacco	read			 	per oke per kilé per oke per head "" per oke per head "" per oke "" per oke	20	30000 0011710 11702211111001120007	### ### ### ### ### ### ### #### ######	22	3 0	d. 123221 0 2 6 2 0 0 2 0 0 8 4 4 4 8 6 8 2 5 5 6 5 1 0

Notes,—The kilé = a bushel. The oke (weight) = 2.8 lbs. (aveirdupois). The oke (liquid measure) = 13 quarts.

No. 29.—AVERAGE RATES of WAGES PAID for VARIOUS DESCRIPTIONS of LABOUR in each of the Years ended 31st March, 1907, 1908, and 1909.

						Av	ERAGE RATES OF WAG	ES.			
	Descri	PTIONS	or :	Laboui	i.	1907.	1908.	1909.			
						Years ended 31st March.					
Prædial				\ Per	Annum (a)	17. to 201.	11. to 201,	1l. to 20l.			
* TICOM	•••	•••	•••	Por	Day (b)	4d.,, 2s. In the native houses	4d.,, 2s. the domestic servants	4d. ,, 1s. 8d.			
Domestic	 Vii			•••		generally clothed, he 10s. to 8l. per annum and 1908-9. In sor reaching 10l. per ann In foreign households,	oused, and fed, receiving in 1906-7, and 10s. to 1; ne cases payment was rum in 1906-7, and 18l. i servants are usually h, in some cases, as 4l.	y wages varying, from 21. per annum in 1907-8 made to male servants, in 1907-8 and 1908-9, bused and fed, and are			
Trades (in Masons	N10081	n Distri	:	•••	Per Day	1s. 63d. to 5s.	2s. 8d. to 5s.	2s, 8d, to 4s,			
Boot and	l Shoe	Makers	٠	•••	"	1*. ,, 68.	1s. 6d. " 6s.	1s. 6d. " 4s. 6d.			
Carpente	ors	•••	•••		"	18, ., 48.	2s. "4s.	20. ,, 40.			
Dyers		••.			,,	1s. " 4s.	1s, 6d, 3s.	1s. 6d. ,, 3s.			
Potters				•••	"	1s. ,, 4s.	1s. ,, 3s.	1s. ,, 3s.			
Smiths	•••	•••		•••	"	3s. ,, 4s.	3s ,, 4s.	2s. 6d. ,, 4s.			
Silk Wi	nders				11	1s. ,, 3s.	1s. ,, 3s.	1s. ,, 3s.			
Tailors		•••		•••	,,	18. " бя.	1s. 6d. " 5s.	1s. 6d. ,, 4s.			
Tanners		•••	•••		1)	1s. ,, 3s.	1x. ,, 3x.	1s. ,, 3s.			
Wheelw	rights			•••	**	1s. 63d. ,. 3s.	2s. 63d. " 3s. 6d.	2s. 63d. " 3s. 6d.			

⁽a) The money wages vary according as the labourer receives or not food or food and clothing.(b) The money wages vary according as the labourer is fed or not. Somewhat higher rates are paid during harvesting.

APPENDIX.

FEDERATED MALAY STATES.

No. 1.—APPROXIMATE AREA, and POPULATION of each SEX, according to the CENSUS taken in each of the Years 1891 and 1901, and as estimated on 31st December, 1908, distinguishing the VARIOUS STATES.

			POPULATION.									
States.		APPROXIMATE AREA.	Cen	sus of 1891.	(a)	C	As Estimated on					
	ļ		Males.	Females.	TOTAL.	Males.	Females.	TOTAL.	31st December, 1908.			
Perak		Square Miles. 7,900	156,408	57,846	214,254	239,556	90,109	329,665	405,000			
Selangor		3,200	67,051	14,541	81,592	136,823	31,966	168,789	341,180			
Negri Sembilan		2,600	40,561	24,658	65,219	64,565	31,463	96,028	119,670			
Pahang		14,000	Cannot l	e stated.	57,462	46,746	35,970	(b) 84,113	100,000			
TOTAL		27,700	_	_	418,527 (a)	487,690	189,508	678,595 (b)	965,850			

⁽a) The Census of 1891 was stated to be incomplete.(b) Inclusive of 1,397 Malays, sex not stated.

No. 2.—Number of Births and Deaths of each Sex Registered in the various States in each of the Years 1906, 1907, and 1908.

_		1906.			1907.			1908.	
STATES.	Males.	Females.	TOTAL.	Males.	Females.	TOTAL.	Males.	Females.	TOTAL
		<u> </u>			BIRTHS.				
Perak	4,078	3,602	7,675	4,478	4,092	8,565	5,084	4,504	(a) 9,590
Selangor	1,485	1,335	2,820	1,678	1,510	3,188	1,831	1,733	3,564
Negri Sembilan	1,328	1,161	2,489	1,503	1,507	3,010	1,592	1,488	3,025
Pahang	906	846	1,752	1,210	1,101	2,311	1,211	1,287	2,448
TOTAL	7,792	6,944	14,736	8,864	8,210	17,074	9,718	8,907	18,627 (a)
					DEATHS.			- / -	
Perak	10,295	2,657	12,952	11,128	2,881	14,009	12,593	3,085	15,681
Selangor	6,806	1,497	8,303	8,494	1,683	10,177	10,259	2,068	(b) 12,327
Negri Sembilan	2,884	1,051	8,935	3,979	1,288	5,267	4,145	1,321	5,466
Pahang	1,563	698	2,256	1,436	710	(a) 2,148	1,940	870	2,810
TOTAL	21,548	5,898	27,446	25,037	6,562	31,601 (a)	28,937	7,344	36,284 (b)

⁽a) Inclusive of 2 persons, sex not stated.
(b) " " " " " "

No. 3.—Number of Immigrants into, and Emigrants from the Federated Malay States in each of the Years 1906, 1907, and 1908, distinguishing East Indian Indentured Immigrants.

				Immigr			
	YE	CARS.		EAST INDIAN INDENTURED.	Total.	EMIGRANTS.	
1906				 1,763	341,540	279,377	
1907				 3,998	490,000	394,000	
1908			•••	 4,240	332,597	237,646	

No. 4.—Number of Government and State-Aided Schools and Average Number of Scholars on the Rolls and in Average Attendance in each of the Years 1906, 1907, and 1908.

			ļ		_		Average Number of Scholars							
STATES.				NUMBI	er of Sc	HOOLS.	0	n the Rolls		In Average Attendance.				
				1906.	1907.	1908.	1906.	1907.	1908.	1906.	1907.	1908.		
Perak		•••		167	183	192	9,850	11,195	11,991	8,031	9,096	9,759		
Selangor		•••		54	53	56	3,546	3,688	4,050	3,064	3,238	3,514		
Negri Se	mbilan			43	50	58	3,023	3,641	3,874	2,563	3,147	3,481		
Pahang				21	24	25	Not stated	908	1,001	527	590	679		
	Toral			285	310	331	-	19,432	20,916	14,185	16,071	17,485		

No. 5.—TOTAL AMOUNT of the PUBLIC REVENUE and EXPENDITURE in each of the Years 1906, 1907, and 1908.

				REVENUE.		Expenditure.				
States.			1906.	1907.	1907. 1908,		1907.	1908.		
		Ì	Dollars.	Dollars.	Dollars.	Dollars.	Dollars.	Dollars.		
Perak	•••		14,282,484	15,392,061	13,462,715	6,776,478	9,808,976	12,629,199		
Selangor	•••		9,803,184	10,514,654	8,538,550	6,414,257	7,027,751	9,222,072		
Negri Sembilan			2,487,090	2,265,605	1,807,533	2,274,337	2,090,856	2,389,257		
Pahang			650,717	621,425	814,529	1,434,353	1,297,179	1,634,045		
Total	•••		27,223,475	28,793,745	24,623,326	18,899,425	20,224,762	25,874,579		

Note.—The Straits Settlements silver dollar was made the standard coin of the Federated Malay States in 1903 British and Mexican dollars were treated as its equivalent to 31st August, 1904, when they ceased to be legal tender.

No. 6.—Amount of the various Branches of the Public Revenue during the Year 1908.

Branches of Revenue.	PERAK.	SELANGOR.	Negri Sembilan.	PAHANG.	TOTAL.			
	REVENUE.							
Customs: Import Duties Export Other receipts Port and Harbour Dues Licences, Excise and unclassified Internal Revenue Land Sales Other Land Revenue Fees of Court or Office, Payments for Specific Purposes and Reimbursements in Aid Interest Municipal Federal Revenue (Railways, &c.) Miscellaneous TOTAL	Dollars. 1,070,880 4,102,326 12,845 2,340,846 154,265 578,656 218,140 453,243 486,145 4,043,363 2,006	Dollars. 784,732 2,537,548 8,012 1,279,008 158,593 365,583 229,778 338,488 377,354 2,457,381 2,073	Dollars. 229,240 592,130 900 461,885 43,033 179,705 54,955 48,722 72,928 122,491 1,544	Dollars. (2) 251,666 2 358,903 2,968 87,005 26,951 1,062 21,341 63,849 781	Dollars. 2,084,852 7,483,670 21,757 2 4,440,642 358,859 1,210,949 529,824 841,515 957,768 6,687,084 6,404 24,623,326			

⁽a) The Import Duties for Pahang are collected in Selangor and are included in the figures given for that State.

No. 7.—AMOUNT of the VARIOUS BRANCHES of the PUBLIC EXPENDITURE during the Year 1908.

BRANCHES OF EXPENDITURE.		PERAK.	SELANGOR.	Negri Sembilan,	PAHANG,	TOTAL.				
			Expenditure.							
Establishments: Personal Emoluments Other Charges Pensions and Retired Allowances Purchase of Land	•••	 Dollars, 1,210,753 1,122,438 36,258 12,417	Dollars. 836,086 1.003,108 30,217 150,973	Dollars. 485,373 328,349 18,349 4,358	Dollars. 322,031 173,157 26,884	Dollars. 2,854,243 2,627,052 111,708 167,748				
Public Works: Annually Recurrent: Works and Buildings Roads, Streets, and Bridges Irrigation		 134.901 690,841 52,107	78,218 586,050 8,230	56,789 397,837	22,625 161,260	292,528 1,835,488 60,337				
Special Services: Works and Buildings Roads, Streets, and Bridges Irrigation		 655,103 793,675 111,186	651,506 902,880 27,176	162,299 456,611	104,387 646,963	1,573,295 2,800,129 138,362				
Interest		 5,622 18,692 15,786 7,659,920 110,050	1,590 8,580 17,486 11,656 4,802,878 105,443	6,161 295 - 899,113 78,723	47 5,488 158 — 149,799 21,246	7,259 38,921 33,675 11,656 13,011,710 310,462				
TOTAL	•••	 12,629,199	9.222,072	2,389,257	1,684,045	25,874,578				

No. 8.—Amount of Public Debt outstanding in the Various States at the end of each of the Years 1906, 1907, and 1908.

					Amount of Pui	Amount of Public Debt outstanding at end of					
	STATE	88.			1906.	1907.	1908.				
Perak					Dollars.	Dollars.	Dollars.				
Selangor					· —	-					
Negri Sem	bilan	•••	•••		<u> </u>	_					
Pahang (a): From Perak From Selangor			•••		} 5,941,003 {	1,874,435	2,824,435				
		•••	•••	•••	J 5,911,003 {	4,666,568	5,116,568				
	Total		•••		5,941,003	6,541,003	7,441,003				

(a) These Loans are free of interest.

No. 9.—NUMBER and TONNAGE of VESSELS (exclusive of NATIVE CRAFT) ENTERED and CLEARED at the Ports of the Federated Malay States in each of the Years 1906, 1907, and 1908.

	STATES				19	0 6.	19	07.	1:	908.			
8	TATES	5.			Vessels.	Tons.	Vessels.	Tons.	Vessels.	Tons.			
						Entered.							
Perak					1,503	176,519	1,313	158,607	1,634	179,798			
Selangor		•••	•••		1,213	489,545	1,183	547,309	1,277	826,138			
Negri Sembilan	•••	•••			870	250,927	717	205,459	825	261,085			
Pahang (a)	hang (a)				333	39,821	246	20,608	666	66,618			
	Тотаь		3,919	956,812	3,459	931,983	4,402	1,333,639					
							CLEA	CLEARED.					
Perak					1,509	176,887	1,312	158,578	1,635	179,815			
Selangor	•••	•••			1,214	489,666	1,182	545,033	1,275	825,616			
Negri Sembilan			•••		870	250,927	717	205,459	825	261,085			
Pahang (a)		•••	•••		333	39,821	246	20,608	666	66,618			
	Тот	A L	•••		3,926	957,301	3,457	929,678	4,401	1,333,134			

⁽a) The figures for 1906 and 1907 are for the Port of Kuantan only whilst those for 1908 include the returns for the Port of Kuala Pahang.

No. 10.—TOTAL VALUE of the IMPORTS and EXPORTS of MERCHANDISE and of BULLION and SPECIE into and from the VARIOUS STATES in each of the Years 1906, 1907, and 1908.

		IMPORTS.			Exports.	
States.	Merchandise.	Bullion and Specie.	TOTAL.	Morchandise,	Bullion and Specie.	TOTAL.
			906.			
Perak Selanger Negri Sembilan Pahang	Dollars, 20,971,694 18,103,473 4,368,880 1,103,086	Dollars, 738,995 5,494,996 53,647 91,835	Dollars. 21,710,689 23,598,469 4,422,527 1,194,921	Dollars. 40,364,544 26,613,302 8,798,537 3,402,508	Dollars. 926,234 350,056 9,327 367,817	Dollars, 41,290,778 26,963,358 8,807,864 3,770,325
Тотац	44,547,133	6,379,473	50,926,606	79,178,891	1,653,434	80,832,325
Perak Selangor Negri Sembilan Pahang	Dollars, 24,825,278 22,122,897 4,071,870 1,522,232	Dollars, 414,073 3,580,626 137,429 193,067	Dollars. 25,289,351 25,703,528 4,209,299 1,715,299	Dollars. 40,031,584 28,489,602 8,938,905 3,133,105	Dollars. 423,109 791,836 3,492 442,800	Dollars. 40,454,693 29,281,438 8,942,397 3,575,905
Total	52,542,277	4,325,195	56,867,472	80,593,196	1,661,237	82,254,433
			1	908.	<u> </u>	
Perak Selangor Negri Sembilan Pahang	Dollars, 21,624,083 20,807,628 4,046,582 1,692,950	Dollars. 192,615 2,529,328 155,525 294,881	Dollars. 21,816,698 23,336,956 4,202,107 1,987,831	Dollars. 33,856,486 22,733,136 6,161,081 2,852,384	Dollars. 43,792 302,455 4,576 468,068	Dollars, 33,900,278 23,035,591 6,165,657 3,320,452
Total	48,171,243	3,172,349	51,343,592	65,603,087	818,891	66,421,978

Note.—It is stated in the Customs Report for 1907 that, for the first time, the trade between the several States of the Federation has not been recorded. It is impossible to state to what extent the statistics have been affected, but some of the returns are sensibly less than they would have been if inter-state movements of Merchandise and Bullion and Specie had been registered as in years prior to 1907.

No. 11.—TOTAL VALUE of IMPORTS and EXPORTS (including BULLION and SPECIE) from and to each COUNTRY during the Year 1908.

	-	1	MPORTS.				E	XPORTS.		
Countries.	Perak.	Selangor.	Negri Sembilan.	Pahang.	TOTAL,	Perak.	Selangor.	Negri Sembilan.	Pahang.	TOTAL.
United Kingdom	Dollars. 1,274,353	Dollars. 3,756,704	Dollars. 123,268	Dollars. 19,198	Dollars. 5,173,523	Dollars. 500	Dollars. 793,755	Dollars. 97,422	Dollars.	Dollars. 891,677
British Possessions : Straits Settlements : Singapore	7,967,050	14,553,322	2,900,712	1,917,908	27,338,992	5,646,973	18,087,266	1,568,662	3,320,452	31,623,353
Penang	11,887,776	3,518,890	138,845	72	15,545,583	28,073,492	3,809,951	879,398	_	32,762,841
Malacca	235,000	655,455	852,326		1,742,781	4,635	44,051	614,093	_	662,779
Other British Possessions (a) }	244,146	268,854	3,331	_	516,331	_	128.271		_	128,271
Total British Pos-	20,333,972	18,996,521	3,895,214	1,917,980	45,143,687	33,725,100	22,069,539	6,062,153	3,320,452	65,177.244
Total British Empire	21,608,325	22,753,225	4,018,482	1.937,178	50,317.210	33,725,600	22,863,294	6,159,575	3,320,452	66,068.921
Foreign Countries (a)	208,373	583,731	183,625	50,653	1,026,382	174,678	172,297	6,082	_	353,057
Тотаь	21,816,698	23,336,956	4,202,107	1,987,831	51,343,592	33,900,278	23,035,591	6,165,657	3,320,452	66,421,978

Note.—See the note to the previous Table.

No. 12.—QUANTITIES and VALUE of PRINCIPAL ARTICLES (including BULLION and SPECIE)

IMPORTED into the VARIOUS STATES during the Year 1908.

					ł			Imports.	•	
Pn	INCIP	AL A	RTICLE	s.	-	Perak.	Selangor.	Negri Sembilan.	Pahang.	TOTAL.
Apparel, Hos	iory a	nd M	illiner	,	Dollars	262,304	162,915	22,783	390	448,392
Candles	*			•••	,,	37,290	85,083	14,427	1,657	88,457
Carriages and	Carr	iage	Materia	ls	. 1	34,792	371,019	5,798	203	411,812
^				(Casks	29,090	40,750	4,621	8,918	83,379
Cement	•••	•••	•••	1	Dollars	134,442	186,544	23,291	45,017	389,294
a				i	Tons	18,522	7,040		102	25,664
Coal	•••	•••	•••	ĺ	Dollars	246,017	94,494		1,154	341,66
Cotton, Raw	•••	•••		•••	,, 1	4,756	9,811	2,421	858	17,84
	Good	8			,,	777,135	716,482	101,142	74,586	1,669,29
Curry Stuffs	•••	•••	•••	•••	,,	58,933	59,714	16,115	4,218	133,980
Cycles, Motor	Cars	and	Access	ories	,,	155,170	521,413	16,649	630	693,86
Earthenware		•••			,,	112,658	107,856	33,918	11,894	266,32
Bricks an	d Tile	s		•••	,,	50,689	14,159	1,031	6,476	72,35
Eggs		•••	•••	•••	,,	89,823	110,693	11,048	5,751	217,31
	•••		•••	•••	,,	61,565	18,663	10,793	946	91,96
TULL Dutal -		143		(Pikuls	24,561	27,733	9,806	897	62,99
Fish, Dried a		ttea	•••	ĺ	Dollars	348,182	357,780	131,507	8,841	846,31
Flour, Wheat	t	•••	•••	•••	,,	416,138	207,058	51,435	15,125	689,75
www. *, *	•••	•••	•••		,,	105,899	109,489	19,300	7,935	242,62
G1				(Pikuls	3,147	1,683	367	35	5,23
Ghee	•••	•••	•••	1	Dollars	129,889	75,688	16,609	953	228,189
Glass and Gla	asswa	re	•••	•••	,,	48,527	52,823	10,435	3,413	115,19
Grain and Pu	ılse :				1		İ	1	l	
				(Pikuls	44,513	45,233	6,666	3,364	99,77
Beans and	reas	•••	•••	1	Dollars	224,927	228,274	36,016	17,665	506,88
D				Ì	Pikuls	94,019	160,415	25,201	2,418	282,05
Bran	•••	•••	•••	ĺ	Dollars	200,036	350,868	57,845	5,138	613,88
D. 31				Ĩ	Pikuls	23,258	26,542	824	733	51,85
Padi	•••	•••	•••	1	Dollars	64,120	81,025	2,553	1,694	149,39
				ì	Pikuls	1,246,426	1,054,532	248,320	73,076	2,622,35
Rice	•••	•••	•••	1	Dollars	5,936,003	5,185,620	1,198,570	337,256	12,657,449
~ 137				Ì	Pikuls	11,748	12,728	2,713	712	27,90
Ground Nuts	•••	•••	•••	1	Dollars	92,892	110,798	21,836	4,956	230,48
Gunnies					,,	127,319	57,997	13,692	3,245	202,253

⁽a) Further details cannot be given.
(b) The details for Pahang are not given, but it is stated in the original returns that the export trade is chiefly with Singapore.

No. 12.—QUANTITIES and VALUE of PRINCIPAL ARTICLES (including BULLION and SPECIE) IMPORTED into the VARIOUS STATES during the Year 1908—continued.

Diversar L. A. A. Berrar Ba			Imports.		
PRINCIPAL ARTICLES.	Perak.	Selangor.	Negri Sembilan.	Pahang.	TOTAL.
ron :					
Bar and Nail Rod Cwts.	6,430	7,958	844	811	16,043
(Conts	29,210 4,575	37,306 7,678	4,565 600	4,056 1,150	75,137 14,003
Corrugated Dollars	34,575	53,806	4,489	5,711	98,581
Nails (Wire and Rose) $\left\{ \begin{array}{ll} \textit{Cwts.} \\ \textit{Dollars} \end{array} \right\}$	9,110	7,843	1,805	964	19,72
Ironware Dollars	51,300 320,490	36,883 572,685	8,340 81,069	5,987 40,672	102,510 1,014,910
loss Sticks and Joss Paper ,	127,591	99,905	26,331	7,254	261,08
amps and Lampware "	57,275	74,036	17,798	3,226	152,33
ard Pikuls Dollars	8,476 174,970	8,471 169,910	2,879 59,895	828 15,618	20,65- 420,388
ive Stock :					
Cattle { No. Dollars	2,703 142,361	2,253 120,504	66 4,405	2,085	5,07 269,35
Horney and Ponice (No.	61	125	3 [_	18
Doctars	17,825 272,125	87,490 204,338	935 8,785	10,992	106,256 496,246
S (No.)	33,797	22,627	157	3,295	59,87
Swine Dollars	795,224	547,575	3,330	48,927	1,395,05
Machinery ,, ,, ,, ,, ,, ,, ,, ,, ,,	1,068,346 143,211	1,013,769 118,420	23,943 54,953	50,000 14,228	2,156,05 330,81
Matches ,,	89,798	58,352	20,650	6,300	175,10
Medicines ,,	286,192	222,775	41,849 53,293	7.479	558,29
Milk, condensed ,, Dilman's Stores ,,	190,260 160,069	156,482 111,250	29,729	17,513 4,190	417,54 305,23
Dils:	1	-,	·		,
Coccenut Pikuls	16,190	7,035	3,825	1,015	28,06
(Dollars (Dibuls	242,960 16,694	112,816 19,556	54,916 2,200	14,992 56	425,68 38,50
Kachang { Dollars	289,695	311,274	36,374	912	638,25
Lubricating Gallons	58,421 40,145	46,118 29,490	9,312 7,010	_	113,85
(Dollars	415,814	277,258	115,842	37,532	76,64 846,44
Petroleum (including Benzine) Dollars	558,515	448,428	160,342	67,941	1,230,22
Other kinds ,, Onions and Garlic ,,	64,560 92,491	85,600 95,893	5,539 21,002	23,194 8,202	178,89 217,58
Chests	1,930	1,519	412	236	4,09
Opium { Dollars	1,533,993	1,216,294	885,186	185,877	3,271,30
Paints ,,,,,,,,,,,,,,,,,,,,,,	31,709 342,751	92,037 255,902	7,776 78,779	3,729 12,616	135,25 690, 04
Provisions, fresh and salted ,	264,146	304,727	85,927	74,357	729,18
Railway and Tramway Materials	22,492	608,078	26,560 6,928	38,779 11,819	690,90
Salt \cdots \cdots $\left\{ egin{array}{ll} Pikuls \\ Dollars \end{array} \right\}$	51,926 51,586	35,320 33,335	6,937	9,611	105,99 101,46
Sarongs and Slendangs "	157,621	31,862	79,401	52,755	321,68
Silk Piece Goods "	30,634	67,753	11,451	9,658	119,49
Spirits: Arrack and Samsu "	78,881	145,020	15,960	5,420	245,28
Brandy	102,317	150,171	30,802	24,011	307,30
Gin	117,089	113,777	84,025	10,296	275,18
Whiskey Cwts.	106,642 6,039	110,694 23,161	35,553 995	13,984 178	266,87 30,37
Steel Dollars	29,049	169,463	7,162	1,510	207,18
Sugar { Pikuls Dollars	96.099 575,137	60,777 374,175	13,936 92,936	5,417 85,185	176,25 1,077,38
(INLule	10,478	6,633	1,730	405	19,2
Tea Dollars	290,862	207,120	49,988	7,736	555,70
Telegraph and Telephone Materials " Tobacco and Cigars "	15,159 960,003	104,293 742,705	615 188,114	70,876	120,06 1,961,6
Vegetables :					
Fresh ,,	87,992	92,281	18,747	11,882	210,9
Preserved ,,	140,984 30,399	161,661 70,777	30,023 6,872	10,451 5,788	343,1 113,7
Woollen Cloth and Blankets ,,	51,359	55,002	1,368	913	108,6
Bullion and Specie:		1			
Bullion, gold ,,		38,206	4,100	904 819	42,3
Specie ,,	192,615	2,491,122	151,425	294,812	3,129,9
		·}========			
TOTAL VALUE OF ALL ARTICLES	21,816,698	23,336,956	4,202,107	1,987,831	51,343,5

Notes.—The $P_{ikul} = 193\frac{1}{2}$ lbs. avoirdupois.

The Countries whence the articles were imported cannot be stated.

No. 13.—QUANTITIES and VALUE of the PRINCIPAL ARTICLES (including BULLION and SPECIE) EXPORTED from the VARIOUS STATES during the Year 1908.

										Exports.		
		PRIN	CIPAL A	Artici	ÆS.		1	Perak.	Selangor.	Negri Sembilan.	Pahang.	TOTAL.
Areca nu	ts			•••			(Pikuls) Dollars	13,080	2,952	151	934	(a) 27,11°
Ataps							(Douars	41,562 150,373	18,178	387	2,376	62,50
•	•••	•••	•••	•••	•••	•••	Pikuls	130.373	17,506	35 703	200	150,66
Coffee	•••	•••	•••	•••	•••	{	Dollars	279	374,594	15,888	- 1	18,22
_							Pikuls	19.016	22.021	285	659	390,76
Copra	•••	•••	•••	•••	• • •	•••	Dollars	311,445	144,264	1,745		71,98
Fish:							Pikuls	2,071	603	1,740	5,416 19	462,87 2,69
Blacha	n	•••	•••	•••	•••	•••	Dollars	10,361	3,060		85	13,50
D-1-1-							Pikuls	5,945	5,275		13,851	25,07
Dried a	ца ва	iteu	•••	•••	•••	•••	Dollars	25,827	25,449	359	53,966	105,60
O							Pikuls	217,021	9.677	20,447	30,000	30,12
Gambier	•••	•••	•••	•••	•••	•••	Dollars	65	68,649	185,524	_	254,23
Grain : Padi							Pikula	255,943	65	14	_	256,02
Paai	•••	•••	•••	•••	•••	•••	Dollars	511,839	274	41	_	512,20
Rice							(Pikuls	2,992	987	312	_	4,29
Rice	•••	•••	•••	•••	•••	•••	Dollars	13,086	5,602	1,450	_	20.13
Gunnies	•••	•••	•••	•••				53,989	63,613	7,517	26	125.1-
Hardwar	e, Iroi	ıware	and M	achine	rv	•••		52,972	74,301	7,860		185.13
Hides, R				•	•		(Pikuls	2,445	799	391	311	3,9-
		•••	•••	•••	•••	•••	Dollars	66,277	21,215	9,213	5,800	102,50
Live Sto							,		21,210	0,21.	17,000	102,00
Horses	and I	onies	•••	•••	•••	•••		4,770	32,240	200		37,2
Swine							f No.	246	120	2,185		2,5
1-Wille	•••	•••	•••	•••	•••	•••	Dollars	3,982	3,061	58,999		66,0
Pepper							Pikuls	130	4,263	1,992	37	9,4
Rubber	nd G.	,,,,	orohn .	•••	•••	•••	Dollars .	1,529	19,849	60,479	393	112,2
Para B	nhhor	, com I	erona :				Pikuls	3,306	15,821	4,421	_	23,5
1 4444 1	M D D C L	•••	•••	•••	••	•••	Dollars	650,016	3,036,226	847,233	_	4,533,4
Gotaho	and c	ther	Rubber				§ Pikuls	65	135	59	584	8
o cumin	· ·········	,,,,,,,,,,,,,,,,,,,,,,,,,,,,,,,,,,,,,,,	100001	•••	•••	•••	\ Dollars	8,305	16,272	6,889	50,145	81,6
Sugar							Pikuls	189,880	4			189,8
~	•••	•••	•••	•••	•••	•••	1 Dollars	739,301	28	20		739,3
Tapioca							f Pikuls	103,839		88,286	5,842	197,9
	••••		•••	•••		•••	(Dollars	194,191	-	575,770	29,924	799.8
		- (Q	uantity			•••	Pikuls	78,702	36,668	19,017	13,160	147,5
Tin and	Tin O				ı Ore):	555,832	351,160	64,577	37,655	1,009,2
.			alue of	Tin a	nd Tir	0re		30,561,605	18,396,324	4,268,900	2,619,411	55,846,2
Timber :		anks	•••	•••	***	•••	Dollara	6,350	3,110	1,520	39,112	50,0
Vegetabl		;	•••	•••	•••	•••	**	21,728	31,393	98		58,2
Bullion							1 028.		l	105	13,652	13,7
Bullio	n, Gol	a	•••	•••	•••	•••	Dollar #		1 _	3,576	468,068	471,6
Specie	•••	•••	•••	•••	•••	•••	"	43,792	302,455	1,000		347,2
Tores	VAT	mr o	F ALL	A mer-	n va E	٠.				-		
			UDING		ION A			33,900,278	23,035,591	0 100 000	0.000.150	40.40.
SPE		11011			ON A	7 ""	**	55,900,278	20,000,001	6,165,657	3,320.452	66,421,9
OL IV		•••	•••	•••	•••	,		1	I	I	j	l

Notes.—The Pikul = 1334 ibs.

The Countries to which the articles were Exported cannot be stated.

(a) Sin in original.

No. 14.—RATES of CUSTOMS DUTIES LEVIED upon all DUTIABLE ARTICLES IMPORTED into, and EXPORTED from, the VARIOUS STATES, together with the AMOUNT of such Duties PAID INTO THE TREASURY during the Year 1908.

	-	RATES OF	DUTY LEVIE	D DURING T	HE YEAR 1908.
DUTIABLE ARTICLES,	1	Perak.	Selangor.	Negri Sembilan,	Pahang.
Opium:		<u> </u>	Dollars. Cen	ts.	Dollars, Cents,
India per Chest containing 40	Balls	\$560 to 30	oth Nov. 1908,	then \$1,200	\$440 to 30th Nov., 1908, then \$1,200.
Other kinds per packet weighing 120	Katis	\$560 "	" "	,, \$1,200	\$140 to 30th Nov., 1908, then \$1,200.
Spirituous Liquors: Vermouth per Gall, or 6 reputed Quantum Toddy	2 ()	٠,	0	50 12	
Gin ("A V H," "Geneva Key Brand" and per c	ase of tles(u)	}	3	00	
and other spirits manufactured from rice, sugar, or rag'	all, or puted s. (a)	}	1	90	
Tobacco (all varieties of Chinese, Japanese, Javanese, Sumatran, and other Asiatic tobaccos)	Pikul		Free.		10 00
TOTAL AMOUNT OF IMPORT DUTIES PAID	ollars	1,070,880	(b)784,732	229,240	(b)
INTO THE TREASURY	,,				

Note.—The Pikul = 1331 lbs. avoirdupois; the Kati = 11 lbs.

(a) And proportionate sums for smaller quantities.

(b) The import Duties for Pahang are collected in Selangor and are included in the figures given for that State.

No. 14.—RATES of CUSTOMS DUTIES LEVIED upon all DUTIABLE ARTICLES IMPORTED into, and Exported from, the Various States together with the Amount of such duties Paid into the Treasury during the Year 1908—continued.

D		RATES OF	DUTY LEVIE	D DURING T	HE YEAR 1908.
DUTIABLE ARTICLES.		Perak.	Selangor.	Negri Sembilan.	Pahang.
EXPORT DUTIES. Agricultural Products: Cocoanut, copra and cocoanut oil	ad ral.	11	~ °I ₀	Not exceeding 1½%	13%
Coffee: (a) When the price was below \$22 per Pikul When the price was \$22 and up to \$24 per \\ Pikul (inclusive) \\ When the price was above \$24 and up to \$26 \\ per Pikul \\ When the price was above \$26 and up to \$28 \\ per Pikul \\ When the price was above \$26 per Pikul \\ When the price was above \$28 per Pikul \\ When the price was above \$28 per Pikul \\ When the price was above \$28 per Pikul \\ When the price was above \$28 per Pikul \\ When the price was above \$28 per Pikul \\ When the price was above \$28 per Pikul \\ When the price was above \$28 per Pikul \\ When the price was above \$28 per Pikul \\ When the price was above \$28 per Pikul \\ When the price was above \$28 per Pikul \\ When the price was above \$28 per Pikul \\ When the price was above \$28 per Pikul \\ When the price was above \$28 per Pikul \\ When the price was above \$28 per Pikul \\ When the price was above \$28 per Pikul \\ When the price was above \$28 per Pikul \\ When the price was above \$28 per Pikul \\	ad ral. " " "	<u> </u>		Free. 1% 1½% 2°% 2½%	1
Gambier	per Pikul		15	cents	
Pepper	,,		30	' ,,	
Rubber, cultivated	ad val.			2}°/。	
Sugar	,,			$1^{\circ}/_{\circ}(d)$	
Sugar Cane	per Pikul		1	cent.	
Tapioca (b) and gutta percha cultivated on alienated land	ad ral.			2½°/°, (e)	
Bones, tallow, mother-'o-pearl shells		Free.	Free.	Free.	10°/, ad ral.
Elephant tusks and ivory	ad val.	10%	10%	10%	10%
Edible Birds' Nests	-	Free.	Free.	Free.	10°/, ad ral.
Fish: Blachan Fish maws, fish refuse, ikan gulama, and } prawns (dried)	per Pikul ad val. ad val.	,	50 cents. 10%, 10°/,		Sec below.
" A (ii) Tenggeri, Ikan Merah, Kachang, Selor, Bileh, Bawal, Talam " B Selor Kunin	per Pikul " "				Dollars, Center 1 50 0 75 0 60 0 50
D Kumbong, Khe'kheh, Selayang E Tamban, Udang (including Blachan), Ikan Yu F Ramfrei (c), Layor, Pari, Duri, Bakor, Budu (pickled fish), and all other	,,		See above.		0 40 0 30
fish not mentioned above Oysters, dried, and sea slugs	" ad ral,]		l	10%
Hides and Horns	ad ral.			10%	
Jungle Produce: Gutta percha, and leaves and bark and any other part of Gutta percha producing trees belonging to any species of Dichopsis (Palaquium) or Payena, commonly known as:— Getah Taban, Merah				90%	
, Sutra	"			80°/ _e	
from trees grown on alienated land the holder whereof shall have cultivated such trees to the satisfaction of the Resident	"			21° ,	
other kinds (except timber, firewood, and samir) and getahs (not cultivated), not otherwise specified	"			10%	

Note.—The Pikut = 133\frac{1}{2} lbs. avoirdupois; the Kati = 1\frac{1}{2} lbs.

(a) The duty on "parchment" coffee is calculated on two-thirds of the gross weight, and on "dry cherry," on one-third of the gross weight. Parchment coffee is the bean with the cherry removed, but with the parchment-like inner covering dried on the bean. If this inner covering is removed, the "bean" is said to be "cleaned."

(b) Five pikuls of tapica root are taken as worth one pikul of flake tapica.

(c) Trade name for a mixed variety of small fish, and includes Butir Nakar, Anak Bakor, Anak Bawal, Anak Khekheh, Belalah Mata, &c.

(d) If the year's sugar crop is sold by contract, the duty may be calculated on the contract price.

(e) In Negri Sembilan the above rate is not applicable in cases in which a different rate is specially stipulated in the title for the land.

No 14.-RATES of CUSTOMS DUTIES LEVIED upon all DUTIABLE ARTICLES IMPORTED into, and EXPORTED from, the VARIOUS STATES together with the AMOUNT of such duties PAID INTO THE TREASURY during the Year 1908-continued.

		RATES OF	DUTY LEVIE	D DURING TH	HE YEAR 1908.
DUTIABLE ARTICLES.		Perak.	Selangor.	Negri Sembilan.	Pahang.
EXPORT DUTIES—cont. Minerals:				~	
$ \begin{array}{cccccccccccccccccccccccccccccccccccc$	ad ral.			2½°/ _o (b)	
When the price of tin exceeds \$31 per Pihul } and up to \$32 } Tin Ore : (c)	-	\$1	10 per Bhara	(d).	10% ad val. (e)
Exported under such guarantee as the Resident may require that it will be smelted in the Colony of the Straits Settlements or the United Kingdom	-		70°/ ₀ of dut	y on tin. (d), ((e)
Exported without such guarantee		{ 70°/₀ of		plus an additio	onal duty of
Wolfram (c) (f) Other metals and metalliferous ores	per Pikul ad val.	ι		per pikul. \$2 0° ₀ (f)	
TOTAL AMOUNT OF EXPORT DUTIES PAID	(Dollars.	4,102,326	2,537,548	592,130	251,666
INTO THE TREASURY	("	<u> </u>	\$7,	483,670	

Note.—The Pikul = 133\frac{1}{3} lbs. avoirdupois; the Bhara = 3 Pikuls.

(a) The duty on gold obtained other than by any cyanide process is calculated on 2\frac{1}{9}, of the value of the export at \(\xi\) per oz., subject to a rebate of the amount, if any, whereby the duty so paid on any gold exceeds 2\frac{1}{9}, of the value of the said gold as declared in a written certificate from such bank or other authority, as the Resident may approve.

(b) Gold won by persons who have paid a commutation fee in lieu of export duty under section 126 of the Mining Enactment of 1994, or under any similar provision of law, free.

(c) A fee of 4 cents per Pikul was charged for secighing tin, tin ore, and wolfram in Perak, 2 cents in Selangor, and 3 cents in Negri Semblian. No fees were charged in Pahang.

(d) For each rise of \(\xi\) per Pikul in the price of tin above \(\xi\) 232 and up to \(\xi\) 33 per Pikul the export duty is increased \(2\xi\) cents per Bhara, and when above \(\xi\) 838 per Pikul the duty is increased by 50 cents for each \(\xi\) 1 per Pikul. The duty leviable on tin and tin ore produced in Upper Perak is two-thirds of the ourrent rates, provided that the duty is paid at Grit. The duty on tin and tinned ore won from the Rin Lode at Jelobu (Negri Semblian) is fixed at \(\xi'\) 20 al ral. The duty on tin and tin ore exported from Pahang by certain companies, leaseholders, and others to whom has been or may hereafter be specially granted the privilege of exporting tin or tin ore, upon payment of a duty of \(\xi'\) 20 al ral.

(f) Unless, in the case of Pahang, exported by companies and individuals to whom special terms have been, or may hereafter, be granted.

No. 15.—Amount Deposited in, and Withdrawn from, the Government Savings Banks in the various States in each of the Years 1906, 1907, and 1908, and Number of Depositors and AMOUNTS standing to their CREDIT at the end of each of those Years.

			AMOUNT	
STATES.	Number of Depositors at end of Year.	Deposited,	Wichdrawa.	Standing to Credit of Depositors at end of Year (including interest)
		1	906,	
Perak Selangor	1,215 1,759	Dollars. 119,172 174,437	Dollars, 111,665 144,843	Dollars, 161,351 194,275
		19	907.	
Perak	1,381 1,533 307 99	Dollars. 184,669 150,229 20,847 9,643	Dollars. 130,444 165,114 13,238 11,484	Dollars, 170,056 147,019 28.799 12,171
TOTAL	3,320	315,388	320,280	358,045
		19	08.	
Perak	1,520 1,717 978 124	Dollars, 128,008 146,115 27,630 14,278	Dollars. 118,196 135,361 23,684 7,848	Dollars, 179,501 161,801 33,534 19,028
TOTAL	3,739	311,031	285,089	393,864

Note—On April 1st, 1907, the Savings Banks in Perak and Selangor were closed, and the depositore' accounts transferred to a new Federal Bank; Savings Bank business being transacted at all Money Order Offices in the Federated Malay States.

No. 16.—Number of Letters &c. Posted and Delivered in the various States in each of the Years 1906, 1907 and 1908.

_	Ler	TERS.	Post	CARDS.		PERS AND PACKETS.	Par	CELS.
States.	Posted.	Delivered.	Posted.	Delivered.	Posted.	Delivered.	Posted.	Delivered.
				19	06.			
Perak	1,471,834 1,039,818 274,066 137,982 2,923,700	332,774 134,992	107,354 51,376 9,906 1,264 172,900	80,496 38,064 12,558 5,772 136,890	170,326 103,090 6,162 3,770 283,348	262,366 258,830 89,882 44,850	9,802 9,100 2,236 1,230 22,568	15,158 12,298 4,862 3,666 35,984
				19	07.			
Perak	1,550,406 1,136,148 303,220 163,200 3,152,974	1,562,730 1,000,896 309,166 162,734 3,035,526	110,214 54,704 13,364 5,018	94,536 49,816 12,532 6,786	178,100 144,144 10,140 1,326	398,034 274,638 91,286 53,378 817,236	8,502 9,178 1,612 884 20,176	19,552 13,624 4,524 3,614 41,314
101AB	3,102,011	3,0.0,020	100,000	190		011,550	20,110	11,011
Perak	1,435,508 1,284,764 340,028 174,018	1,548,560 1,216,410 371,046 180,856	109,122 67,054 22,152 6,500	121,940 58,526 21,762 7,878	139,906 205,842 6,708 3,952	391,898 295,776 107,562 62,218	8,034 9,360 2,002 1,664	16,666 12,142 5,356 4,056
TOTAL	3,234,318	3,316,872	201,828	210,106	356,408	857,454	21,060	38,220

Note.—There were 52 Post Offices in 1906, 53 in 1907, and 58 in 1908, at which officers of the Postal Department were employed, and 28 places in 1905, 31 in 1907 and 28 in 1908, at which Postal business was transacted by station masters and other persons.

(a) Revised figures—details not available.

No. 17.—REVENUE and EXPENDITURE of the Posts and Telegraphs Department in each of the Years 1906, 1907 and 1908.

				!							
•	on :		YEARS. Commission on Money Orders.		Telegraph Receipts.	Telephone Receipts.	Postage on Bearing Letters.	Sale of Postage Stamps.	Miscel- laneous.	TOTAL.	EXPENDITURE
				Dollars.	Dollars.	Dollars.	Dollars.	Dollars.	Dollars.	Dollars.	Dollars.
1906	•••	•••	•••	19,638	52,858	12,449	13,621	334,869	4,052	437,487	406,183
1907		•••		32,398	64,681	21,809	14,628	327,142	5,759	466,417	611,487
1908	•••			22,381	60,834	33,943	15,224	268,975	6,050	407,407	534,749
		•									

No. 18.—AMOUNT of MONEY ORDERS ISSUED and PAID in the VARIOUS STATES in each of the Years 1906, 1907, ard 1908.

			Money Orders.						
STATES.		Issued.		PAID.					
	1906.	1907.	1908.	1906.	1907.	1908.			
	Dollars.	Dollars.	Dollars.	Dollars.	Dollars.	Dollars.			
Perak	1,055,990	1,221,296	1,040,863	315,651	345,298	334,743			
Selangor	719,315	912,953	908,867	164,183	158,734	182,890			
Negri Sembilan	. 222,067	250,233	264,697	54,700	59,649	69,534			
Pahang	139,246	139,925	155,069	30,519	31,714	30,410			
Тотаь	2,136,618	2,524,407	2,368,996	565,353	595,395	617,577			

Note. - See also the next Table.

No. 19.—NUMBER and AMOUNT of MONEY ORDERS ISSUED and PAID in each of the Years 1906, 1907 and 1908, distinguishing Countries.

		MONEY ORDERS.											
		Issu	ED IN THE	FEDERATEI	MALAY ST	TATES.	PAID IN THE FEDERATED MALAY STATES.						
	YEARS.	Payable in					Issued in						
	The United King- dom.	The Federated Malay States.	Other British Posses- sions.	Foreign Countries.	All Countries.	The United King- dom.	The Federated Malay States.	Other British Posses- sions.	Foreign Countries.	All Countries.			
1906	Number	1,209	14,818	46,063	129	62,219	96	14,728	1,981	2	16.807		
1906	Amount—Dollars	19,403	512,375	1,598,896	5,944	2,136,618	2,635	511,350	51,293	75	565,353		
1907	Number	938	14,713	52,130	208	67,989	135	14,698	2,438	_	17,271		
1907	Amount—Dollars	21,241	522,014	1,971,732	9,420	2,524,407	6.891	521,391	67,113		595,395		
1908	Number	867	16,079	51,117	234	68,297	167	16,058	2,834	2	19,061		
1908	Amount—Dollars	20,364	538,361	1,801,280	8,991	2,368,996	6,157	538,652	72,618	150	617,577		

No. 20.—LENGTH of TELEGRAPH and TELEPHONE LINE and WIRE in the VARIOUS STATES in each of the Years 1906, 1907, and 1908, and NUMBER of TELEGRAMS RECEIVED and DESPATCHED in each of those Years.

		LENGTH (of Telegra	Telegrams.						
States.		Line.			Wire. (a)		Received and Despatched.			
	1906.	1907.	1908.	1906.	1907.	1908.	1906.	1907.	1908.	
	Miles.	Miles.	Miles.	Miles.	Miles.	Miles.	No.	No.	No.	
Perak	629	644	662	1,177	1,302	1,466	h			
Selangor	351	373	398	844	1,249	1,414	0	a ba lindiaa	المسائسة	
Negri Sembilan	225	248	265	403	413	549	Canno	ot be disting	uisneu.	
Pahang	76	76	76	85	85	92	زا			
TOTAL	1,281	1,341	1,401	2,509	3,079	3,521	452,762	527,255	522,377	

⁽a) Inclusive of 1.063 miles of Telephone Wire in 1906, 1,625 miles in 1907, and 2,047 miles in 1908.

No. 21.—STATISTICS of the FEDERATED MALAY STATES RAILWAYS for each of the Years 1906, 1907, and 1908.

FEDERATED MALAY STATES RAILWAYS.	1906.	1907.	1908. (a)
YEAR Miles	429	429	469
PASSENGERS CARRIED (except Season Ticket-holders, and School Children, and also Motor Service) No.	6,171,596	6,772,340	6,391,840
TRAIN MILES RUN	1,851,516	2,018,975	1,958,559
REVENUE: Passenger Traffic Dollars	2,471,207	2,771,000	2,507,081
Parcels and Luggage	53,332	58,416	60,730
Goods and Live Stock ,,	1,953,330	2,170,836	2,087,431
Motor Service ,,	960	70,081	131,709
Miscellaneous ,,	83,271	130,578	279,202
TOTAL REVENUE "	4,564,100	5,200,911	5,066,153
Sale of Sleepers ,,	210,025	162,063	71,619

⁽a) The Federated Malay States Railway Department operated the Sungei Ujong Railway, a length of about 25 miles, from 28th July, 1908, the date on which it was purchased from a private firm.

THIS VOLUME IS TIGHTLY BOUND

No. 21.—STATISTICS of the FEDERATED MALAY STATES RAILWAYS for each of the Years 1906, 1907, and 1908—continued.

FEDERATEI	MAL.	AY STAT	es Kail	.WAY8.			1906.	1907.	1908. (a)
Working Expenses Coneral Manageme		artment				D ollar s	90,932	102,883	110,940
Traffic Department			•••	•••		,,	565,135	588,562	615,771
Locomotive Depart	ment	•••	•••	•••		"	891,900	1,019,311	1,154,426
Engineering (Ways	and V	Vorks) D	epartme:	nt		٠,	1,356,727	1,811,255	1,337,021
Stores Department	:		•••	•••		,,	22,409	23,174	25,562
Telegraph Departn	ent		•••	•••		,,	64,172	63,953	102,334
Motor Service			•••	•••	•••	,,	487	38,155	110,969
To	TAL W	orking	EXPENS	BES		,,	2,991,762	3,647,293	3,457,023
NET EARNINGS			•••			,,	1,572,338	1,553,618	1,609,130
Receipts per Train m	ile		•••	•••	•••	,,	2.47	2.54	2.52
Working Expenses pe	er Trais	n mile	•••		•••	,,	1.62	1.79	1.71
Rolling Stock on Locomotives		DECEMBE	R:			No	66	78	97
Coaching				•••	•••	,,	208	227	243
Goods			•••		•••	"	1,572	1,699	1,943
Cost of Construct	ION AT	END O	F EACH	Year	i	Dollar s	41,275,006	42,435,252	45,923,430

Note.—The Federated Malay States Railway system is now in operation in Malacca, Province Wellesley, Federated Malay States, and Johore.

(a) The Federated Malay States Railway Department operated the Sungei Ujong Railway, a length of about 25 miles, from 28th July, 1908, the date on which it was purchased from a private firm.

No. 22.—QUANTITY and VALUE of TIN PRODUCED in the VARIOUS STATES, and NUMBER of PERSONS EMPLOYED in each of the Years 1906, 1907, and 1908.

[Extracted from the "Reports on the Administration of the Mines Department and on the Mining Industries" of the Federated Malay States.]

		1906.			1907.			1908.	
STATES.	TIN PR	ODUCED.	Number of Persons	Tin Pr	ODUCED.	Number of Persons	TIN PR	ODUCED.	Number of Persons
	Quantity.	Value.	Employed.	Quantity.	Value.	Employed. (a)	Quantity.	Value.	Employed (a)
Perak	Pikuls, 435,909	Dollars. 39,057,446	107,057	Pikuls. 431,386	Dollars, 36,788,642	118,863	Pikuls. 467,784	Dollars. 31,238,604	97,680
Selangor	268,624	24,068,710	71,243	273,900	23,358,198	76,139	282,540	18,868,028	68,345
Negri Sembilan	77,765	6,967,745	23,427	75,155	6,409,185	21,973	64,221	4,288,685	16,994
Pahang	34,488	3,090,124	10,983	33,195	2,830,860	14,393	39,520	2,639,118	12,062
TOTAL	816,786	73,184,025	212,660	813,636	69,386,885	231,368	854,065	57,034,435	195,081

(a) The figures show the total labour force in the tin mines as shown by the Census taken in November and December of each of the years stated.

No. 23.—QUANTITY and VALUE of GOLD PRODUCED in each of the Years 1906, 1907, and 1908. [Extracted from the "Reports on the Administration of the Mines Department and on the Mining Industries" of the Federated Malay States.]

	1:	906.	19	007.	1	908.
STATES.	Quantity.	Value. (Approximate).	Quantity.	Value (Approximate).	Quantity.	Value (Approximate).
Perak Selangor Negri Sembilan Pahang	Ozs. 1,057 434 10,089	Dollars. {	Ozs. 1,092 95 14,286	Dollars. 526,389 526,389	Ozs. 1,284 	Dollars. 510,398 510,398

TERRITORY ADMINISTERED BY THE BRITISH NORTH BORNEO COMPANY.

STATE OF NORTH BORNEO.

[Incorporated by Royal Charter, dated November 1st, 1881, and placed under British Protection by Agreement dated May 12th, 1888.]

[The Returns have been compiled from information supplied by the British North Borneo Company.]

No. 1.—AREA and POPULATION of the TERRITORY of BRITISH NORTH BORNEO (including BALAMBANGAN, BANGUEY, MALLEWALLI, and numerous ISLANDS) according to the Census of 1901, and as Estimated in 1908.

YEARS.	Area.	Population.
1901 (Census) 1908 (Estimated)	Sq. Miles. 31,106	104,527 160,000

No. 2.—TOTAL AMOUNT of the PUBLIC REVENUE and EXPENDITURE in each of the Years 1906, 1907, and 1908.

	1906,	1907.	1908.	
REVENUE (a) EXPENDITURE (b)	Dollars. 1,191,547 637,115	Dollars. 1,210,870 683,326	Dollars. 1,268,720 748,584	

Note.—The Straits Settlements silver dollar was made the standard coin in 1905, from which date Mexican, British, and other dollars ceased to be legal tender.

(a) Inclusive of sums realised by land sales.

(b) Exclusive of sums expended on Railway and Telegraph Construction, Public Works, Government Vessels, &c., amounting to \$376,006 in 1906, \$431,907 in 1907, and \$261,015 in 1908.

No. 3.—TOTAL AMOUNT of the VARIOUS BRANCHES of the PUBLIC REVENUE and EXPENDITURE during the Year 1908.

BRANCHES OF	REVE	NUE.		AMOUNT.	Branches o	EXP	ENDITU	RE.		Amoun
***************************************	_			Dollars.	_					Dollars
Customs :					Governor and Staff	•••	•••	•••	•••	17,77
Import Duties .			•••	208.620	Residents and Staff	•••	•••	•••	•••	84,82
	•••		•••	119,116	Treasury and Custom	s	•••	••	•••	52,68
		• •••	•••	2,199	Judicial Department		•••	•••	•••	8,08
Excise Farms and Licence		• •••		379,710	Medical Department	•••	•••	•••	•••	38,20
T 1 T				16,676	Harbour Department		•••	•••	•••	6,99
House, Store, and other			•••	49,256	Public Works Depart		•••	•••	•••	48,65
				2,968	Land and Survey Der			•••	•••	8,16
				48,812	Constabulary	•••	•••	•••	•••	107,51
44				30,323	Gaols	•••		•••	•••	29,86
				30,208	Native Chiefs	•••		•••	•••	13,12
				14,286	Government Vessels,			•••	•••	13,71
Land:		• •••	•••	11,200	Transport and Freigh		,,	•••	•••	22,02
0.1				46,993	Printing Department				•••	16,18
A15 10 1				41,051	Postage and Mails	***				5,80
Postal and Inland Reven				12,407	Telegraph Departmen		•••	•••		31,01
				20,093	Railway Department		•••	•••	•••	186,47
		• •••		69,749	Municipal Departmen		•••	•••		9,77
interest and Commission			•••	4,901	Cession Money		•••	•••	•••	26,26
			•••	173	Agency Charges		•••	•••	•••	4,34
			•••	171,429	Special Payments .	•••	•••	•••		10,01
			•••	300	Agriculture	•••	•••	•••	•••	26,35
misoenancous		•	•••	000	Immigration	•••	•••		•••	2,76
					Allowances	•••	•••	•••	•••	16,07
	•				200 11			•••	. • • •	12,34
i					Miscellaneous	***	•••	•••	•••	12,01
Тот	'AL	. :	•••	1,268,720	- T e	TAL	•••	•••	•••	748,58
ŧ		,		-				•	. 4=	
		31 L			Railway and Telegra	sh Cor	atenati	on D	nhlia	١
		٠	. }	. ,	Works and Buildin	ua Go	varnme	nt Ve	isola	261,01
	,			,	Guns, Arms, Instr				100,01	÷21,01
					duna, Arma, Inou		,	•••	•••	,
and the second of the second			****	*****	i to previous Table.				*****	·

No. 4.—Tonnage of Vessels Entered and Cleared at the Port of Sandakan in each of the Years 1906, 1907, and 1908.

		YKARS	.		SHIPPING AT THE I	POBT OF SANDAKA VAR VESSELS).
					Entered.	CLEARED.
				Ī	Tons.	Tons.
1906		•••	•••		135,149	135,167
1907	•••	•••	•••		130,637	129,948
1908	•••	•••	•••		146,050	140,439

No. 5.—Total Value of the Imports and Exports of Merchandise and of Treasure in each of the Years 1906, 1907, and 1908.

Valne		IMPORTS.			Exports.	
Years.	Merchandise.	Treasure.	TOTAL.	Morchandise.	Treasure.	TOTAL.
	Dollars.	Dollars.	Dollars.	Dollars.	Dollars.	Dollars.
1906	2,509,710	479,266	2,988,976	4,751,121	106,822	4,857,943
1907	2,691,250	229,850	2,921,100	4,221,091	111,822	4,332,913
1908	2,551,760	203,128	2,754,888	4,477,697	135,144	4,612,841
				!		

Note.—The Straits Settlements silver dollar was made the standard coin in 1905, from which date Mexican, British, and other dollars ceased to be legal tender.

No. 6.—QUANTITIES and VALUE of PRINCIPAL ARTICLES (including TREASURE) IMPORTED and EXPORTED during the Year 1908.

PRINCIPAL ARTICLES.	Quantities.	Imports. Value.	Principal Articles.	Quantities.	Exports, Value.
Aërated waters Value. Brasswaro " Building materials " Coal Tona. Damar Pikula. Earthen and glass ware Value. Fruit and vegetables " Furniture " Grain, including paddy, rice and flour Indiarubber and Gutta Pikula. Ironware Value. Live stock " Machinery and vessels " Matches " Oil: Kerosene Casee. Other (except paint oil) " Opium " Paint and paint oils " Provisions " Railway and telegraph materials " Salt Pikula. Spirits and wine " Sugar Pikula. Tread and yarns Pikula. Tread and yarns Value. Treave " Treave	26 5,906 — — — — — 25,855 — — 23,866 — — 11,454 84,773 1,500	Dollars. 27,230 13,781 20,154 388,713 313 16,102 26,201 16,740 18,983 720,232 556 90,501 5,957 26,552 11,101 77,723 41,705 143,744 12,639 230,748 14,977 29,216 126,677 23,071 85,651 21,816 95,702 21,077 203,128	Birds' nests Value. Camphor Pikule. Coffee " Copra " Cotton Tone. Damar Pikule. Dried fish and shell fish Value. Fruits and cocoanuts " Gharu wood, barks, and roots " Grain: Rice and paddy " Grain: Rice and Horns Value. Indiaruñber Pikule. Live Stock Value Rattans " Sago: Flour Pikule. Uncleaned " Timber Pikule. Tobacco: Estate grown Bales. Native and Chinese Pikule. Tropang (sea-slugs) Value. Trensure "	9 29 4,948 29 1,220 36,687 — — — — — — — — — — — — — — — — — — —	Dollars. 62,934 32,889 740 30,046 740,13 77,089 138,687 25,596 11,216 9,183 5,719 16,375 67,472 13,238 101,262 119,287 6,132 521,543, 2,772,172 18,388 13,184 135,144
TOTAL VALUE OF ARTICLES IMPORTED (INCLUDING) TREASURE)	\$2,75	4,888	TOTAL VALUE OF ARTICLES EXPORTED (INCLUDING TREASURE)	\$4,6:	12,841

A pikul = 1381 lbs.

Note.—The Countries whence the articles were imported and to which exported cannot be stated.

													TY LEVIED YEAR 1908,
		Dt	TIABL	E ART	TICLES	s.					1st Ja	om n. 1908	From 18th Feb.190 to
													31st Dec. 190
			lmpor	et Du	TIES.						Dolla	rs ets.	Dollars ets.
rms and Ammunition: Rifles and guns										per Barrel	5	00	5 00
Pistols and revolvers			•••	•••		•••	•••	•••	•••	Each	ä	00	3 00
Cartridges, loaded or en	mpties.	•••	•••	•••	•••	•••	•••	•••	. ** .	per 100	1	00	1 00
Beer and porter, in bottle		•••	•••			•••	per aoze.	n repu •••	tea Q 	nart Bottles per Gallon	0	50 25	$\left\{\begin{array}{cc} 0 & 24 \\ per Gall. \end{array}\right.$
	•••		•••			•••	•••	•••	•••	per Ton	ō	50	0 50
offee			•••		•••	•••	• • •	•-	•••	per Kati	0	03	0 03
arthenware, crockery, a Jars, Gusi, Tajan, &c.,	na por old	ceiain	:							Each	5	00	5 00
· · · · · · · · · · · · · · · · · · ·			tation	s of ab		•••					0	50	0 50
ish, salt " "	•••	•••	•••	•••	•••	•••	•••	•••	•••	per Pikul	Lookii	25	0 25
lassware	•••						•••	•••		ad rat.	glass	es. 10°/	5°/0
	-11			41.2	.		-h 1)	ŧ	Other,	5%	יו
Iaberdashery, including or bonnets, artificial flo	ail rei	iay-m featha	uae cio rs and	uning, umbre	ooots llas	แบด	snoes, no	its, ca	os }	,,	1	0°/。	10%
eather and paper goods,						···	•••		•••	,,		5°/。	5°/。
letals:				_									'
Brassware, copperware Gongs, ornaments, si									1		 		
Trays and bowls	•••	•••	•••		•••		•••	•••	}	ad ral.	ı	00,0	10°/。
Hinges, locks, nails,	and w	ire	•••	 taam n		•••	•••	•••	1			-	
Machines, labour savin	g, not	worke	ea by s	ceam p	ower	•••	••	•••	•••	" (All	0°/ _o machin	' 10°/, ery for ship-
	•••	•••	•••	•••	•••	•••	•••	•••	•••	, 1	buildi	ng, Fre	e; Other, 10°
Metals, raw and manuf	acture	d, if f	or pur	poses	of shi	pbuile	ling	•••	•••	-	· F	ree.	Free.
Other Metals : Manufactured										ad ral.	1	0°/.	10/2
Unmanufactured		•••	•••			•••	•••	•••	•••	uw (uv.	•	0°/ 5°/°	5%
ils:									^			25	1
Kerosene Other oils used for bur	 ning	•••	•••	•••		•••	•••	p	er Ca.	se of 65 Lbs.		25 20	0 25 0 20
Cocoanut, kachang, or				•••		•••	•••	••	, .	yer Kati	0	02	0 02
Paint oils		•••	 toniala	•••		 atc =3-	•••	•••	•••	ad val.	1	0°/,	10%
tailway, telegraph, and	tramw	ay ma 	terials	and re	ung	STOCK	•••	•••	•••	per Pikul	ا ه	50	0 50
spirits :													
European, Australian, In bottles			brand 					A11 11/A11	.t.a C	uart Bottles	3	00	1,
In casks	•••	•••		•••		•••	per 111/21			pe" Gallon	ï	50	2 40
	** **				. ,:•						7	06	per Gall
Gin Liqueurs, absinthe, co beverages, or bitters	rdials,	or oth	ier spi	rituou ining :	s liqu mirits	ors, }	per doze	ı repu	ted Q	uart Bottles	4	00	12
Sugar, raw or brown		•••	••••			·	••	•••	•••	per Kati.	0	01	0 01
Manufactured	,		•••	;:: ,			. ,	•••	•••	",	0	02	0 02
Sweets and confection	ery, in	oludin 	g any	mixtu:	OI	nour (uu suga	Ľ	•••	per Lb.	0	02 03	0 02
l'obacco :	•••	•••	•••	•••	•••	•••	•••		•••	*1	_		
Chinese: In packages of 6 tal	ila nen	h						n-		00 Packages	15	00	15 00
in phokages of o tar			•••	• •	•••	•••		er ca		00 Раскадоя 40 ,,	14	00	14 00
	[If	less t	han a (Case, 2	0 cts.	per K	ati.]	- 11		.,		**	
Java, Sumatra, Palem Cigars (European, Am	oang, s erican	ana ot . Phili	ner na nnine	uve or Ind	 ian) :	and C	onrettes	•••	•••	per Kati per Lb.	0	70 80	0 70
Other Tobacco	***	, - •••••	*.1	***	•••	•••	***	•••	•••	per 1.0.	ŏ	80	0 80
Wine:	home		Uast-	Nr	alle								
Sparkling Wines, C Burgundy	hampa	gne,	Hock,	Мов	n110,	and {	por doze	n repi	ited Q	uart Bottles	4	00	
Other:		•••	•••	•••		,					1		Sparkling
Over \$8 per dozen i		e :									2	00	\$4 per Ga (a)
In bottle In cask	•••	•••	•••	•••		•••		"	"	per Gallon	î	00	Still:
Under \$8 per dozen	in val	ue:						.,					\$1 per Ga
In bottle In cask	•••	•••	•••	•••	•••	1	per doze		ited Ç	nart Bottles	0	00 I	
in cask	•••	•••	•••	•••	•••	1	•••	•••	•••	per Gallon	")	1 '
			Ехго	rt Du	TIES.								,
_						İ							
Beeswax Birds' nests :	•••	•••	•••	•••	•••	1	•••	•••	•••	per Pikul		4	50
White and red, Nos. 1,	2, and	1 3	•••	•••			•••	•••		per Kati		1	00
Black, Nos. 1, 2, and 3 Silam, white, Nos. 1, 2	}		•••	•••	•••	•••		•••	•••	, n		0	15
	. and i	5	•••	•••	•••	•••	•••	•••	•••	11		2 0	00 30
Silam, white, Nos. 1, 2	ond (Q											
Silam, white, Nos. 1, 2 ,, black, Nos. 1, 2 Blachan	and	8 	•••	•••	•••	•••	•••	•••	•••	per Pikul		ő	50

Notes.—The Pikul = 1333 lbs.; the Kati = 1½ lbs.; the Tabil or Basing = ½th of a Kati.

All goods (not being contraband) the produce of other countries, imported for export, through bond, to other countries or other districts in North Borneo, are exempt both from import and export duties

(a) A duty of \$1.50 per Gall. was temporarily imposed for a few weeks on Sparkling Wines at the time of the introduction of the new Tariff in February, 1908.

(b) Inferior quality of Camphor, \$1 to \$3 per Kati, from 18th February, according to classification, by Superintendent of Customs.

No. 7.—RATES of CUSTOMS DUTIES LEVIED on PRINCIPAL DUTIABLE ARTICLES IMPORTED, and on ALL DUTIABLE ARTICLES EXPORTED, during the Year 1908—continued.

]	Dutia	BLE A	RTICL	ES.					RATES OF DUTY LEVIE DURING THE YEAR 190
				Exp	ort I	OUTIES	3—cont	inued.					Dollars cents.
Cocoanuts		•••	•••	•••		•••	•••					per 100	0 15
Coffee	•••	•••	•••	•••		•••	•••	•••	•••	•••	•••		Free.
Copra	•••	•••	•••	•••	•••	•••	•••	•••	•••	•••	•••	-	Free.
Damar : Batu												per Pikul	0 10
Other k		•••	•••	•••	•••	•••	•••	•••	•••	•••	•••	per rikui	0 50
Firewood		•••	•••	•••	•••	•••	•••	•••	•••	•••	•••	"	
	•••	•••	•••	•••	•••	••	•••	•••	•••	•••	•••	ad val.	10%
Fish, salt	 .		•••	•••	•••	•••	•••	•••	•••	•••	•••	_	Free.
Fruit and	Vegeta	ables	***	•••	•••	•••	•••	••	•••	•••	•••		Free.
Gambier Gutta Per	cha:	•••	•••	•••	•••	•••	•••	•••	•••	••	•••	-	Free.
Red	•••		•••	•••	•••	•••	•••	•••	•••		•••	ad val.	10°/, 10°/, 10°/,
White	•••	•••	•••	•••	••	•••	•••	•••	•••		•••	,,	10°/°
Hides and	Horns			•••	•••	•••	•••	•••		•••		,,	10°/2
India-rubb	oer	•••	•••	•••	•••	•••	•••	•••	•••	•••	•••	-"	Cultivated free; other 10
Ivorv												per Kati	0 50
Jars, old	•••	•••	•••	•••	•••	•••	•••	•••	•••	•••	•••	Each	5 00
Jars, old Live Stock	•••	•••	•••	•••	•••	•••	•••	•••	•••	•••	•••	Lacn	5 00
			. .	. • •	49	~							10 00
Ponies (•					•••	•••	•••	•••	per Head	
Male Ca	tt10	•••	•••	***	•••	•••	•••	•••	•••	•••	•••	,,	5 00
Pigs	••	•••	•••	•••	•••	•••	•••	•••	•••	•••	•••	,,	1 00
Goats	•••	•••	•••	•••	•••	•••	•••	•••					0 50
	•••									••••	•••	22 . 1	
Poultry		•••	•••	•••	•••	•••	•••	•••	•••	•••	•••	Éach	0 05
Padi	•••	•••	•••	•••	•••	•••	•••	•••	 per		•••	Ëach 10 Gantang»	0 05 0 10
Padi Pearls	•••										•••	Each 10 Gantangs ad val.	0 05 0 10 10%
Padi Pearls ,, (see	•••	•••	•••	•••	•••	•••	•••	•••	per	Mand	au of	Ëach 10 Gantang»	0 05 0 10 10°/ 1 00
Padi Pearls ,, (see	•••	•••	•••	•••	•••	•••		•••	per 	· Mand	au of	Each 10 Gantangs ad val.	0 05 0 10 10°/ ₀ 1 00 Free.
Padi Pearls ,, (see Pepper	 d)	•••	•••	•••	•••	•••	•••	•••	per 	· Mand	au of 	Each 10 Gantangs ad val.	0 05 0 10 10°/ ₀ 1 00 Free.
Padi Pearls ,, (see Pepper Rattans	d) 	•••	•••	•••	•••			•••])ei	· Mand	au of 	Each 10 Gantangs ad val. per Basing ad val.	0 05 0 10 10°/ ₀ 1 00 Free.
Padi Pearls ,, (see Pepper Rattans Rice	d) :::	•••	•••	•••	•••		•••	•••		· Mand	au of	Each 10 Gantangs ad val. per Basing	0 05 0 10 10°/ 1 00
Padi Pearls ,, (see Pepper Rattans Rice	d) :::	•••	•••	•••	•••		•••	•••		· Mand	au of	Each 10 Gantangs ad val. per Basing ad val. , v	0 05 0 10 10°/ ₀ 1 00 Free.
Padi Pearls ,, (see Pepper Rattans Rice Sago:	d) 		•••		•••			•••		· Mand	au of	Each 10 Gantangs ad val. per Basing ad val.	0 05 0 10 10°/ ₀ 1 00 Free. 10°/ ₀ 10° (a)
Padi Pearls ,, (see Pepper Rattans Rice Sago: Raw Flour	d) 			•••])ei	· Mand	au of	Each 10 Gantangs ad val. per Basing ad val. , per Pikul	0 05 0 10 10°/ ₀ 1 00 Free. 10°/ ₀ 10°/ ₀ (a) 0 16 0 10
Padi Pearls ,, (see Pepper Rattans Rice Sago: Raw Flour Tapioca	d)		•••		•••			•••		· Mand	au of	Each 10 Gantangs ad val. per Basing ad val. , v	0 0 0 0 0 0 0 0 0 0 0 0 0 0
Padi Pearls ,, (see Pepper Rattans Rice Sago: Raw Flour Tapioca Timber: (1)	a) 			•••	•••			•••		· Mand	au of	Each 10 Gantangs ad val. per Basing ad val. , per Pikul ad val.	0 0 0 0 0 0 0 0 0 0
Padi Pearls , (see Pepper Rattans Rice Sago: Raw Flour Tapioca Timber: (& Sawn Ti	a) 	 								· Mand	au of	Each 10 Gantangs ad val. per Basing ad val. , per Pikul	0 05 0 10 10°/ ₀ 1 00 Free. 10°/ ₀ (a) 0 16 0 10 2½°/ ₀
Padi Pearls ,, (see Pepper Rattans Rice Sago : Raw Flour Flour Capioca Climber : (1)	a) 	 -Belia	 wood							· Mand	au of	Each O Gantangs ad val. per Basing ad ral. " per Pikul ad ral. O Cubic Feet	0 05 0 10 10°/ ₀ 1 00 Free. 10°/ ₀ (a) 0 16 0 10 2½°/ ₀
Padi Pearls , (see Pepper Rattans Rice Sago : Raw Flour Papioca Cimber : (l Sawn Ti	d) d) b)	Beliar Hard	 wood wood							· Mand	au of	Each 10 Gantangs ad val. per Basing ad val. " per Pikul ad ral. " to contain the contain t	0 05 0 10 10°/ ₀ 1 00 Free. 10°/ ₀ (a) 0 16 0 10 2½°/ ₀ 1 33½ 1 00 0 50
Padi Pearls , (see Pepper Rattans Rice Sago : Raw Flour Papioca Cimber : (l Sawn Ti	d) b) mber-	Belia Hard	n wood wood							· Mand	au of 40	Each 10 Gentangs ad val. per Basing ad ral. " per Pikul ad ral. () () ('ubic Feet	0 05 0 10 10°/ ₀ 1 00 Free. 10°/ ₀ (a) 0 16 0 10 2½°/ ₀ 1 33½ 1 00 0 50 2 00
Padi Pearls , (see Peppor Rattans Rice Sago: Raw Flour Fapioca l'imber: (l Sawn Ti " Other Be Other we	d) b) mber-	Beliar Hard Soft	n wood wood						per	· Mand	au of	Each 10 Gantangs ad val. per Basing ad ral. " per Pikul ad ral. O'Cubic Feet	0 05 0 10 10°/6 1 60 Free. 10°/6 (a) 0 16 0 10 2½°/6 1 33¼ 1 00 0 50 2 00 1 50
Padi Pearls , (see Pepper Rattans Rattans Rattans Rattans Rice Sago: Raw Flour Tapioca Fimber: (! Sawn Ti " Other Be Other wo	d) b) mber- elian cods, t	Belia Hard Soft	n wood wood	·······································					per	· Mand	au of	Each 10 Gantangs ad val. per Basing ad val. " per Pikul ad val. " O'ubic Feet	0 05 0 10 10°/c 1 00 Free. 10°/c (a) 0 16 0 10 2½°/c 1 33\darkleft 1 00 0 50 2 00 1 50 1 00
Padi Pearls , (see Pepper Rattans Rice Sago : Raw Flour Tapioca Timber : (I Sawn Ti Other wo Kapor (C) Other wo	d) b) mber- elian cods, t	Belia Hard Soft	n wood wood	·······································					per	· Mand	au of	Each 10 Gantangs ad val. per Basing ad val. " per Pikul ad val. " O'ubic Feet	0 05 0 10 10°/6 1 60 Free. 10°/6 (a) 0 16 0 10 2½°/6 1 33¼ 1 00 0 50 2 00 1 50
Padi Pearls , (see Pepper Rattans Bice Sago: Raw Flour Tapioca Timber: (! Sawn Ti Other Be Other w Kapor ((Other w Tobaco:	d) b) mber- elian coods, ti Camph coods, ti	Belia Hard Soft hat sin or)	n wood wood	·······································						· Mand ··· ··· ··· ··· ··· ··· ··· per To	au of	Each 10 Gantangs ad val. per Basing ad val. " per Pikul ad ral. " to be rect ad val. " per Pikul	0 05 0 10 10°/ ₀ 1 00 Free. 10°/ ₀ (a) 0 16 0 10 2½°/ ₀ 1 33½ 1 00 0 50 2 00 1 50 1 00 0 75
Padi Pearls (see Peppor Rattans Rice Sago: Raw Flour Tapica: Sawn Ti Other Be Other we Kapor (C Other we Tobaco: Testate gr	d) b) mber- elian cods, t: Camph cods, t:	Beliar Hard Soft hat sin	n wood wood at in w						per	· Mand	au of	Each 10 Gentangs ad val. per Basing ad ral. " per Pikul ad ral. O'ubic Feet English Lb.	0 05 0 10 10°/c 1 00 Free. 10°/c (a) 0 16 0 10 2½°/c 1 33½ 1 00 0 50 2 00 1 50 1 00 0 75
Padi Pearls , (see Pepper Rattans Rice Sago: Raw Flour Tapioca Timber: (! Sawn Ti , Other M Kapor (! Other w Cobacco: Estate g! Native (!)	d) b) mber- elian cods, ti Camph cods, ti rown for exp	Belia Hard Soft	n wood wood ak in w							· Mand ··· ··· ··· ··· ··· ··· ··· per To	au of	Each 10 Gantangs ad val. per Basing ad val. " per Pikul ad ral. " to be rect ad val. " per Pikul	0 05 0 10 10°(1 00 Free. 10°(10°(0 16 0 16 2½°/ 1 33¼ 1 00 0 50 2 00 1 50 1 00 0 75
Padi Pearls , (see Pepper Rattans Rice Sago: Raw Flour Tapioca Timber: (! Sawn Ti Other Be Other we Kapor (! Other we I'obacco: Estate gr Native (; , ff	d) d)	Belia Hard Soft hat sin or) hat flow	wood wood which of Strict to							· Mand ··· ··· ··· ··· ··· ··· ··· ··· per To	au of	Each 10 Gantangs ad val. per Basing ad val. " per Pikul ad val. " O'ubic Feet English Lb. per Kati "	0 05 0 10 10°/ 1 00 Free. 10°/ 10°/ 0 (a) 0 16 0 10 2½°/ 1 33½ 1 00 2 00 1 50 2 00 1 50 1 00 0 75
Padi Pearls , (see Pepper Rattans Rice Sago: Raw Flour Tapioca Timber: (/ Sawn Ti , Other M Kapor ((Other w Cobacco: Estate gi Native ()	d) d) d) b) mber- elian cods, ti Camph cods, ti rown for expression gle or s	Belia Hard Soft hat sin or) hat floored on the district approximate a pro-	n wood wood at in w							· Mand ··· ··· ··· ··· ··· ··· ··· ··· per To	au of	Each 10 Gentangs ad val. per Basing ad ral. " per Pikul ad ral. O'ubic Feet English Lb.	0 05 0 10 10°1 1 00 Free. 10°1 0 16 0 16 0 10 2½°/ 1 33¼ 1 00 0 50 2 00 1 50 1 00 0 75

Notes.—The Pikul = 1334 lbs.; the Kati = 14 lbs.; Tahil or Basing = 78th of a Kati; Gantang = Gallon.

All goods (not being contraband) the produce of other countries, imported for export, through bond, to other countries or other districts in North Borneo, are exempt from import and export duties.

(a) The duty on rice was suspended during the year in order to encourage growers.

(b) Sawn timber at 3rds the above rates.

No. 8.—STATISTICS of the GOVERNMENT (Chartered Company's) RAILWAY for each of the Years 1906, 1907, and 1908.

	YEARS	3,	LENGTH OF LINE OPEN FOR TRAFFIC AT END OF YEAR,	Receipts.	Working Expenses,	
1906 1907 1908	 ***	•••	 Miles. 130 130 130	Dollars. 59,668 70,512 69,749	Dollars. 132,356 120,572 136,476	

COAL PRODUCTION.—For production of coal at Brooketon, see the Sarawak Table, No. 10, p. 770.

TERRITORY OF SARAWAK.

[Under British Protection by Agreement from June 14th, 1888.]

No. 1.—ESTIMATED AREA and POPULATION of the Territory of SARAWAK in the Year 1908.

ESTIMATED AREA.	Estimated Population.
Square Miles.	500,000

Note.—No Census of the population has been taken, and no further information is available.

No. 2.—Total Amount of the Public Revenue and Expenditure in each of the Years 1906, 1907, and 1908.

				1906.	1907.	1908.	
REVENUE			•••	Dollars. 1,327,800	Dollars. 1,441,195	Dollars. 1,259,482	
Expenditure	•••	•••	•••	1,262,170	1,359,274	1,243,643	

Note.—The Straits Settlements silver dollar was made the standard coin in 1904, prior to which date Mexican and British dollars were current in Sarawak.

No. 3.—Gross Amount of the various Branches of Public Revenue and Expenditure during the Year 1908.

BRANCHES OF	REVI	ENUE.			Gross Amount.	Branches	or E	XPENDI	TURE.			GROSS AMOUNT
Customs :					Dollars.							Dollars
Import Duties				•••	121,292	Civil List						496,251
Export		•••	•••	•••	218,469	Naval Department	•••	•••	•••			82,856
Farmed revenues:	•••	•••				Military	•••					105,048
Opium				}		Public Works and			••	•••	•••	291,979
Arrack	•••			(100 010	Lighthouses		-,,				2,888
Gambling				}	483,019	Cession Money		•••				30,671
Pawnshops	•••	•••)		Museum		•••				6.306
Dyak, &c. Revenue (Do			•••	•••	47,971	Collection of Reve						19,680
Exemption Tax		,	•••	•••	34,160	Immigration		(00000				687
Mining Royalties (Gold		ntimo	nvi		77,367	Brooketon Colliery		•••				83,64
Buoy and Light Dues			<i>3</i>)		4,221	Godona	(a)					33,68
Post and Shipping Office		•••		•••	5,560	Barembang Oil"	(a)					6,73
Land Revenue		•••	•••	•••	11,126	Plantations						20,832
Stamps		•••	•••		5,433	Miscellaneous	•••		***	•••		62,393
Assessment on Shops, &		•••	•••	•••	21.443	Briscommodus	•••		•••	••	•••	02,000
Courts of Justice—Fees			•••	•••	65.828							
Reimbursements :	,	,	•••	•••	00,000							
Public Works Dept.	(Mar	bot Dr	100	Ronta)		l						
Road Tax, &c.)	(mai			1	47,476							
					29,062							
T)	•••	•••	•••	•••	5,399	l						
0.1	•••	•••	•••	•••	44,129	I						
	•••	•••	•••	•••	187							
	••	•••	•••	•••	10,849	1						
Licences Registration and Passp	out Fo	•••	•••	•••	5,411	l .						
Registration and Fassp Rent of Turtle Islands	OLUPO		•••	***	1,500	l '						
		•••	•••	•••	12.011	l						
Interest on Deposits, &		•••	•••	•••		, ·						
Misoellaneous	•••	•••	•••	•••	7,569].						
TOTAL		•••	·		1.259,482	T.	TAL	•••		•••	•••	1,243,649

(a) The net loss on the year's working.

Public Debt-1906-7-8 Nil.

No. 4.—Total Value of the Imports and Exports of Merchandise and of Treasure in each of the Years 1906, 1907, and 1908.

	-					IMPORTS.			EXPORTS.	
	7	YEARS	•		Merchandise.	Treasure.	TOTAL.	Merchandise.	Treasure.	Total.
1906					Dollars. 4,622,981	Dollars. 551,299	Dollars. 5,174,280	Dollars. 5,166,115	Dollars. 1,717,589	Dollars. 6,883,704
1007	•••			•••	4,622,884	549,120	5,172,004	5,064,679	1,652,740	6,717,419
1908 .	•••	•••	•••		3,922,631	545,357	4,467,988	4,130,894	1,601,829	5,732,723

No. 5.—Total Value of Imports and Exports (including TREASURE) from and to each Country in each of the Years 1906, 1907, and 1908.

	Imports (1	NCLUDING T	REASURE).	Exports (INCLUDING T	REASURE).
Countries.	1906.	1907.	1908.	1906.	1907.	1908.
United Kingdom (a)	Dollars.	Dollars.	Dollars.	Dollars.	Dollars.	Dollars.
British Possessions: Singapore	4,831,910	4,820,009	4,154,955	6,386,209	6,279,844	5,356,489
Hong Kong	10,340	29,780	23,000	42,841	48,216	78,078
Labuan	113,291	112,768	75,900	101,402	123,712	70,963
British North Borneo	404	206	185	1,321	649	60
TOTAL BRITISH POSSESSIONS	4,955,945	4,962,763	4,254,040	6,531,773	6,452,421	5,505,590
Foreign Countries:	7,024	15,075	15,036	284	659	577
Saigon	13,405	10,951	2,450	1,023	_	361
Sambas	46,302	27,990	35,362	31,914	13,257	15,354
Pontianak	3,577	7 _i 101	739	941	3,177	6,682
Natunas	30,724	81,755	58,335	22,375	22,230	34,788
Petani	3,450	3,700	2,709	-	-	
Tringannui	4,283	3,880	3,115	21	55	267
Siam	10,361	3,935	6,855	8,153	3,091	28
Brunei	78,787	93,802	64,598	61,322	80,329	63,894.
Brooketon (Brunei)	20,422	11,552	22,903	225,898	142,196	104,830
Java	_	_	1,846	-	4	357
TOTAL FOREIGN COUNTRIES	218,335	209,241	213,948	351,931	261,998	227,188
TOTAL	5,174,280	5,172,004	4,467,988	6,883,704	6,717,419	5,782,723

⁽a) There is no direct trade with the United Kingdom.

No. 6.—QUANTITIES and VALUE of PRINCIPAL ARTICLES (including TREASURE) IMPORTED into SARAWAK in each of the Years 1907 and 1908.

	**					,	19	07.	19	08.
	Pi	RINCIPA	AL ART	CIOLES,	•		Quantities.	Value.	Quantities.	Value.
Aërated Wa	iters		•••			Value		Dollars. 24,355	_	Dollars. 21,292
Beans and	Peas					Pikuls	7,170	47,892	5.819	81,414
Brass and C	lopper W	ares	•••	•••	•••	Value		16,749	_	20,977
Cloth:	••							, -		,
Cotton Silk	·	•••	•••		•••	,,	_	602,404 12,609	_	476,883 10,825
Woollen			•••	•••		,,	-	282	_	464
Clothing : Cotton								139,966		04.000
Silk and	Woollen	•••	•••	•••	•••	,,	_	1.222	=	96,663 1.869
Coal			•••	•••	•••	Tons	165	1,239	293	2,153
Coke		•••	•••	•••	•••	,.	461	8,606	207	5,060
Coffee .		•••				Value		9,628	-	8,251
Copra				•••	•••	Pikuls	2,158	18,026	7,111	44,553
Cyanide Bis	ulphate	•••	•••			Value	-	39,412	_	49,845
Crockery-w	are and	Glassw	are		•••	"	_	55,704	_	47,742
Drugs and	Chemical	ls	•••		•••	"	-	45,596	_	42,905
Fish of all	kinds, ex	cept "	Prawns	"	•••	"	_	92,042	_	81,327
Prawns, d		-		•••	•••	Pikuls	26,807	103,611	15,669	60,872
Flour			•••		•••	Bags	22,892	46,135	20,776	43,783
Grain : Rice Padi			•••	•••	·	Pikuls	203,526 6,555	922,191 12,919	170,061 9,164	772,039 15,958
Gunnies		•••	•	•••	•••	Value		97,458	-,101	
Ironware			•••		•••	Value	_ `	123,145	_	100,036
Joss Sticks			•••	•••	•••	1	_	29,581	_	83,884
Lard	-		•••			,,	1,965		1200	21,902
Live Stock		 w noul		•••	•••	,	1,505	43,168	1,580	32,689
Machinery				•••	•••		-	77,737	_	52,644
-	***	•••	•••	•••	•••	"	-	88,756	-	143,642
Matches		•••	••	•••	***	"	-	27,297	_	20,918
Oil : Kerose Other	ne		•••		•••	"	=	159,776 88,085	=	163,516 66,554
Opium (raw	and pre	pared)		•••		"	_	167,832	_	108,255
Paper, Stati	onery, ar	ıd Bool	ka	•••		,,	_	44,816		39,741
Salt			•••	•••		Pikuls	26,526	36,778	22,340	81,937
Sugar			•••	•••		"	17,741	106,483	14,848	104,157
Tea	•••	•••	•••	•••	•••	Value	_	29,816		24,246
Tobacco of s	•			•••		12	_	413,548	_	339,116
Twine and T		•			•••	,	_	45,549	_	
Vegetables,							_	78,052		87,061 61.407
Wine, Beer,	and Spir	its (ot)	er than	a Arre	ok)	,,	_	141,075	_	61,407 125,672
Arrack	•••		***	•••	•••	,	-	11,915	-	9,689
Treasure : Gold Other Tre	asure	:::	•••		;;; ·	Ozs. Value	. 604	20,480 528,640	341	11,490 533,867
TOTAL	VALUE LUDING	OF	ALL 4	ARTIO	es I	MPORTED {	\$5,172	1004	\$4,467	

The Pikul = 1354 lbs.

Note.—The Countries whence the articles were imported cannot be stated.

No. 7.—QUANTITIES and VALUE of PRINCIPAL ARTICLES (including TREASURE) EXPORTED from SARAWAK in each of the Years 1907 and 1908.

	Princip					19	07.	190	08.
	PRINCIP	AL AK	PIOLES.			Quantities.	Value.	Quantities.	Value.
Antimony Beeswax Betel Nuts Birds' Nests Camphor Coole Coffee Copra Gutch Gutta Percha , Jangkar India Rubber Pepper Rattans Sago Flour , raw and p Timber, unman Treasure: Gold Other	pearl				Ton Piku n ies (1½ 1bs Ton Piku n .	18	Dollars. 54,982 6,359 24,880 61,077 6,005 12,210 4,172 28,010 100,529 106,532 110,851 90,836 467,551 95,857 509,488 1,967,685 118,473 964,266 8,277 54,347 1,513,800 138,940	301 265 3,884 252 159 5,193 167 10,139 14,074 10,027 15,596 735 39,980 1,340 3,221 84,948 16,869 302,386	Dollars. 10,080 13,871 10,899 43,510 7,164 36,351 3,440 65,338 68,247 106,856 65,500 203,346 12,923 284,852 1,938,623 76,925 1,009,106 7,341 83,712 1,130,760 471,069
	VALUE OF DING TREA	ALL SURE)	ARTIC	lks 1	Exported 	\$6,71	17,419	\$5,79	2,728

The Pikul \Rightarrow 133 \sharp lbs. Note.—The Countries to which the articles were experted cannot be stated.

No. 8.—RATES and AMOUNT of CUSTOMS DUTIES LEVIED on PRINCIPAL DUTIABLE ARTICLES IMPORTED and on all DUTIABLE ARTICLES EXPORTED during the Year 1908.

		1	DUTIA	BLE A	ARTIC	LES,					RATES OF DUTY LEV ING THE Y	ED DUR-	Amount Paid into the Turasury.
(1.) IN FORG	E THR	ovenot dire	T TH	ORT D	RITO		SARA	WAK	if Im	ported	Dollar	s vonts.	Dollars.
Beer, Cider, &c		•••	•••	•••	•••			per	Doz.	Quart*	0	25	h
Wine: Champagne Claret, Hoc Ginger Win Guns and other Jars, Gusi Oil, Kerosene Salt Spirits, Liqueu Brandy, Wh	k, Shor	ry, and rms (a)	all S	ein Wi	nes	 s Liquo		 per	of 2 7	Barrel , Each Fins (b) • Coyan Quarts	1 0 0 2 5 0 25	0 0 12 0	1,892 126 2,169 6,614 11,500
Cherry Core Gin, A.V.H. ,, Genevs ,, Old To ,, Sloe Liqueurs of	lial . &c. (in . (in st	n squar one bet	blac	"	•••	(inferi	or) (c) per T Case	ivo Di of 15 12 Doz.	Z. Case Bottles ,, { Quarts	1 0 6 Large 2 Small 1 1 1	0 30 0 0 0 0	20,452
Tobacco: Chinese Java Palembang For Agricu In Tins, an	ltural l	Pürposc	s (bad	 l) ttes	***	::	per C	ase of	200 per pe	Bundles Räsket r Pikul por Lb.	9 10 4 20 10 0	0 0 0 0 0 0	17,252 34,808 9,794 15,137

Note.—A Pikul = 133½ lbs.; a Catty = 1½ lbs.; a Gari = 1½ lbs.; a Coyan of Salt = 60 pikuls (8,000 lbs.); a Coyan of other articles = 40 pikuls (5,518½ lbs.)

(a) Firearms may only be imported when a written permission is obtained from H.H.; the Rejah or the Officer administering the Sarawak Government.

(b) The tims must be enclosed in cases. The equivalent to be paid if imported in casks or drums.

(c) "Inferior spirits" were held to include brandy retailed at less than \$10, and whisky at less than \$8 per dozen quarts.

769

No. 8.—RATES and AMOUNT of CUSTOMS DUTIES LEVIED on PRINCIPAL DUTIABLE ARTICLES IMPORTED and on all DUTIABLE ARTICLES EXPORTED during the Year 1908—continued.

			DUTIA	BLE	Artici	LRS.				RATES OF DUTY LEVIED DURING THE YEAR 1908.	AMOUNT PAID INT THE TREASURY.
			Impor	т Dv	TIES-	cont.	-			Dollars cents.	Dollars.
	(2.) In	Force	AT	Outst	ATION	s. (a)				
Brass Guns, Le Brassware, Bra			•••		•••				per Pikul	4 0 7 20	(6)
			eathing	(614))		•••		"	3 60	2,059
Iron and Steel		***	***		• •••		•••		**	0 50	l' _
Jare, Tajows (c	old)	•••	•••	•••	•••	•••	•••		Each	5 0	1
., under \$10	valu	•••	•••	•••	•••	•••	•••		,.	1 0	(b)
Salt, Nipa	•••	• ·	•••	••	•••	***	•••	1	or 100 Garis	0 18	,
			Тота	Λī, Ai	HOUNT	or I	MPORT	Duri	ES PAID INT	O THE TREASURY	\$121,292 (c)
					DUTIES						V121,262 (c)
Bees' Wax					ov ries				nun 12/2. 2	Dollars cents.	
Birds' Nests	,	•••	•••	• • • •	•••	•••	•••	•••	per Pikul per Catty	10 cts. to \$2	1,334 4,177
Camphor	,	•••	•••	•••	•••		•••	•••	per Query	4 50	716
Canes, Malacea		•••	•••	•••	•••	•••	•••		per 1,000	2 0	Not stated.
Damar	•••	•••	•••	•••	•••	•••	•••	•••	per Pikul	15 cts. to 82	3,729
Fish :											
Blachan, Fi	sh Ro	e, and	Trubok	. &c.	•••	•••	•••		ad ral.	10 % 10 cts. to 20 cts.	1)
Fish Maws	•••	•••	•••	•••	•••	•••	•••	•••	per Catty	10 cts. to 20 cts.	3,816
Fins Dried Prawi			. 1 35.3		1 2			•••	per Pikul	3 50	3,010
Dried Prawi	ns (Se	ear) ai	ad Mela	ng ai	u Bene	oug F	18h	•••	,.	1 0]]
Gutta Percha : Jelutong									per Pikul	0 40	16,033
Jangkar	•••	•••	•••	•••		•••	•••		•	1 50	2,021
Other kinds		•••		•••	•••	•••	•••		"	8 0	5,845
India Rubber				•••			•••	•••	per"Pikul	10 0	31,817
Kulit Tengar	•••				•••			•••	por Coyan	1 20	Not stated.
Padi	•••	•••	•••	•••	•••	•••	•••	•••	ad ral.	ō°;,	1.001
Rattans :									:		
Sega, Sluang	, ac.		• • •	•••	•••	•••	•••		per Pikul	1 00	}
Temoi, Blah	, &c.		•••	•••	•••	•••	•••	•••	• "	0 40	9,547
Talam	•••	•••	•••	•••	•••	•••	•••	•••	"	0 25	J
Sago : Raw .									non Cone	4 0	721
		•••		•••	•••	•••	•••	•••	per Coyan	C Pearl, 10%	,
Manufacture	ed (Pe	arl an	d Flour	j	•••	•••	•••	•••	ad val.	Flour, 21 5.	25,580
lugar, Nipa	•••	•••	•••	•••	•••	•••	•••		,	10%	604
l'imber Vegetable Tallo	•••	···	•••	•••	•••	•••			10 oubio f!,)	2 0	5,376
vegetanie Talio	wor (OH e nuts)		•••	•••	•••	•••	•••	per Pikul	1 0 0 50	Not stated.
Kayu Baku, Ga Nibongs, Ran	roo an	d Lak	a, Bezo	ar Sto gle F	nes (G roduçe	uliga)	Kadja	ngs, }	" ad val.	10%	19,475 Not stated.
Jultivated Prod	uce :										
Cutch		•••				•••		•••	per Pikul	0 12	2,068
Gambier	,	•••	•••	•••	• • • •	•••		•••	, ,,	0 10	1,560
Pepper:											•
Black		•••	•••	•••	•••	•••	•••	•••	1)	{ 75 cts, to 30th June 1908, then 50 cts.	} 5,574
White	•••	•••	•••	•••		•••			,,	\$1 to 30th Sept. 1908, then 75 gts.	72,362
Pinangs	•••		***	•••						0 10	1
Tapiocs, raw	and n	nanufa		•••	•••	•••	•••	•••	ad ral.		Not stated.
Kalasah and				•••	•••	•••	• • •	***	,,	21°/° 5°/°)
			Тот	AL A:	TRUOL	or Ex	rort	DUTIE	S PAID INTO	THE TREASURY	\$218,469

Note.—A Pikul = 133½ lbs.; a Catty = 1½ lbs.; a Gari = 1½ lbs.; a Coyan of Salt = 60 pikuls (8,000 lbs.); a Coyan of other articles = 40 pikuls (5339½ lbs.)

(a) It is stated by the Sarawak Government that the "Out-stations" are the chief towns of the various districts or subdistricts of Sarawak, and receive most of their foreign imports, duty paid, from Kuching—the Capital. Those foreign dutiable imports landed, in the first instance, at an "Out-station" pay the ordinary foreign imports tariff. The above specified duties are levied when any of the articles named are imported into an out-station from Kuching, from another out-station, or from another port, but such duties are not leviable in Kuching.

(b) Included with the amounts collected on "guns, &c.," "jars" and "salt" shown on the previous page.

(c) Including Fines amounting to \$60.

No. 9.—POSTAL STATISTICS for each of the Years 1906, 1907, and 1908.

		Years.		Number of		PONDENCE DEAL eceived and dispa		Роѕт Ог	FICES. (a)
		I EARS.	•	Post Offices.	Letters and Cards.	Newspapers and Circulars.	Parcels.	Revenue.	Expenditure.
1906				 24	190,819	49,259	2,471	£ 1,207	£ 1,078
1907	•••	•••	•••	 24	184,264	54,577	2,369	1,261	1,091
1708	•••		•••	 23	197,885	63,651	2,643	1.141	979

Note.—There is no telegraph system in Sarawak.

(a) The Revenue and Expenditure of the Shipping Office are included in the above figures. The particulars for the Post Offices only cannot be given separately.

No. 10.—QUANTITY of COAL PRODUCED at BROOKETON (Brunei) and SADONG in each of the Years 1906, 1907, and 1908.

		YEAT	RS.	AT BROOKETON. (Brunei.)	AT SADONG. (Sarawak.)	Total.
	1906			 Tons. 20,352	Tons. 23,292	Tons. 43,644
	1907	•••		 16,576	17,586	34,162
1	1908		•••	 14,415	18,083	32.498
1						[

BRITISH SOLOMON ISLANDS PROTECTORATE.

[The Southern Solomon Islands, consisting of the Islands of Guadaleanar, Malaita, San Christoval, New Georgia, &c., were placed under British Protection in 1893, the Santa Cruz group and other islands were added in 1898 and 1899, and the Islands of Isabel, Choiseul, and the Islands of the Bougainville Straits were transferred by treaty from Germany to Great Britain by the Convention of 14th November 1899.]

No. 1.—ESTIMATED AREA and POPULATION on 31st MARCH, 1909.

V	ESTIMATED	ESTIMATED POPULATION.			
YEAR.	Area,	Foreignera.	TOTAL.		
1909 (Estimated)	Square Miles.	247	150,000	150,247	

No. 2.—STATISTICS as to REVENUE, EXPENDITURE, and TRADE in each of the Years ended 31st March, 1907, 1908, and 1909.

YEARS ENDED 31ST MARCH.						Fina	ANGE.	Trade. (a)		
						Revenue.	Expenditure.	Imports.	Exports, (b)	
1907						 £ 4,618	£ 2,855	£ 41,848	£ 50,272	
1908	•••	•••	•••	•••		 7,480	5,923	49,249	41,694	
1909	•••	•••	•••	•••	•••	 10,604	(o) 12,618	57,337	50,147	

(a) Practically the whole trade of the Protectorate is carried on with Sydney (N.S.W.).
(b) The estimated value only is given. Copra, vegetable ivory nuts, pearl and tortoiseshells, timber and beche-de-mer are the chief articles of export.
(c) Including 6,600% expended on the purchase of a Government steamer.

No. 3.—Number and Tonnage of Foreign-Going Sailing and Steam Vessels of various Nationalities, Entered and Cleared, in each of the years ended 31st March, 1907, 1908 and 1909.

••		DENOMINA.	190	06-7.	190	07-8.	1908-9.			
NATIONALITIES	•	TION.	NUMBER.	TONNAGE.	Number.	TONNAGE,	Number,	TORNAGE		
			Entered.							
British German United States Total	•••	Steam Sailing Steam Steam Sailing Sailing	29 11 4 —	28,640 1,126 2,450 — — — — — 32,216	34 11 2 1 —	38,678 655 1,500 160 — 35,988	34 12 5 7 1	32,721 · 565 3,850 54 20 37,210		
			Cleared.							
British German United States		Steam Sailing Steam Sailing Sailing	29 6 4 —	28,640 846 2,450	33 5 2 1	82,974 533 1,500 160	85 10 5 7 1	33,420 602 3,850 54 20		
TOTAL			39	31,936	41	35,167	58	87,946		

16189

No. 4.—RATES OF CUSTOMS DUTIES LEVIED on all DUTIABLE ARTICLES IMPORTED during the Year 1908.

	Du	FIABI	.е Авт	icles.				RATES OF IMPORT DUTY LEVIED DURING THE YEA 1908.
Tobacco, manufactur	ed and	unm	mufact	ured	•••		per lb.	s, d. ì 0
Dynamite or other ex	cplosive	used	l in lier	a there	of		٠,,	1 0(a)
Fuses	·	•••	•••	•••	•••	per coil of	24 fcet.	1 0 (a)
Detonators		••	•••	•••		-	ad ral.	100°/ _o (a)
Ale, beer, and porter	:							
In bottle	•••	•••	•••	•••	•••	per dozen		2 0 (b)
In wood or jar			•••		•••	per	gallon.	1 0 (b)
Spirits:								
The strength of		can	be asce	ertaine	u by			
Sykes' hydrome	ter:						. ,,	14 0415
Over proof	•••	•••	•••	•••	•••	per proof		14 0 (b)
Under proof	•••	•••				per liquid	gauon	14 0 (b)
Spirits and spiritu	ous co	mpcu	nus a	na sce	entea			
waters: The strength of v	·hich .		ha a	aartair	(f:o.			
by Sykes' hydro			e ue as	cercan	eu į	٠,	**	14 0 (b)
Wines:	эшесет	•••	•••	•••	,			!
Sparkling			•••		- 22	er 6 reputed	anurts.	6 0 (b)
Bordeaux (claret)	Hook	or A			··· /	er o repacco	Aur.m.	0 00)
in buik	,,	,				nei	gallon.	2 0 (b)
In bottle		***			27	er G røputed		2 0 (b)
Other kinds :		***	•••		Р		2	- (6)
In bulk						20	r gallon	4 0 (6)
In bottle	•••	•••	•••	<i>-</i>	1)	er 6 reputed		4 0 (b)
Kerosene			•••				rgollon	0 3 (b)

⁽a) With effect from 23rd March 1908.(b) With effect from 4th July 1908.

AGRICULTURE.—The area under coco nuts planted by white planters amounted, in July 1908, to nearly 10,000 acres, and the area under rubber (hevea braziliensis) to about 300 acres.

There were also 60 acres under cotton at the end of March 1908—the quantity of cotton exported during the year ended 31st March 1908 being 50 bales and 66 bags

In consequence of the large number of labourers required for growing and harvesting cotton, it is not expected by the Protectorate Authorities that the above acreage under cultivation will be much extended.

Sisal hemp is undergoing experimentation.

113

GILBERT AND ELLICE ISLANDS PROTECTORATE.

[The Gilbert and Ellice groups were placed under British Protection in 1892. Ocean Island was annexed to the Protectorate in 1900.]

No. 1.—ESTIMATED AREA and POPULATION in 1908.

Year.	ESTIMATED AREA.	ESTIMATED POPULATION.				
	Foreigners.		Natives.	Totai.		
1908 (Estimated)	Square Miles.	No. 701	No. 28,775	No. 29,476		

No. 2.—Total Amount of Revenue and Expenditure in each of the Years 1906, 1907, and 1908.

	1906.	1907.	1908,
REVENUE	£ 4,345	£ 4,625	£ 5,734
Expenditure	3,385	4,296	5,974

No. 3.—Total Value of the Imports and Exports in each of the Years 1906, 1907, and 1908.

				1906.	1907.	1908.
				£	£	£
IMPORTS				 34,529	35,081	36,680
EXPORTS	•••			 34,927	36,112	37,677

16189

No. 4.—RATES of CUSTOMS DUTIES LEVIED, on all DUTIABLE ARTICLES IMPORTED, at the end of the Year 1908.

DUTIABLE ARTICLES.	RATES of IMPORT DUTY LEVIED at the end of 1908.		
Ale, beer and porter—			
In bottle—	£ *. d.		
Per dozen quarts	0 2 0		
, pints	i ŏīŏ		
pints or less	0 0 6		
, pints			
Perfumery, not being perfumed spirits ad valorem	15%		
Spirits, methylated per gallon	0 2 0		
Spirits of all kinds—the strength of which can be ascertained by	1		
Sykes' hydrometer, and is—	ĺ		
Over proof per proof gallon	0 14 0		
Under ,, ,, liq. ,,	0 14 0		
Spirits and spirituous compounds, unless otherwise enumerated,	į		
and scented waters—the strength of which cannot be ascer-)		
by Cykes' hydrometer per liq. gallon	0 14 0		
[Case spirits—reputed contents of 2, 3, 4 or more gallons	1		
shall be charged—			
2 gallons and under, as 2 gallons.			
Over 2 gallons and not above 3 gallons, as 3 gallons.	ŧ		
and so on for any greater quantity contained in any case.]	1		
Wines—	1		
Bordeaux (claret), hock or Australian-	l		
In bulk per gallon	0 2 0		
In bottleper 6 reputed quarts, or 12 reputed pints,			
or 24 half pints or smaller quantities.	0 2 0		
Other kinds—	1 - "		
In bulk per gallon	0 4 0		
In bottleper 6 reputed quarts, or 12 reputed pints,			
or 24 half pints or smaller quantities.	0 4 0		
Sparkling " " " " " " " " " " " " " " "			

Note.—The above rates of import duty were imposed, under a Regulation dated October 27th, 1908, in lieu of the capitation tax on non-natives.

It is provided that it is unlawful to trade in the Protectorate, except under a licence, for which £12 per annum is charged.

TONGA OR FRIENDLY ISLANDS.

[A British Protectorate was proclaimed in Tonga and also in Savage Island in 1900.]

No. 1.—ESTIMATED AREA and NATIVE POPULATION of the Tonga Islands, according to the Census taken in each of the Years 1906 and 1908

			NATIVE POPULATION (I.E. TONGANS ONLY).							
ESTIMATED AREA.	YEARS.	Taxpayers.	Old Men (exempt from Taxes).	Women.	Male Children.	Female Children.	Total.			
Square Miles. 390 {	1906 (Census) 1908 (,,)	5,754	568 Details	6,244 cannot be g	4,505 iven.	4,169	21,240 21,695			

Note.—The above Census particulars represent the population as enumerated by the Police in November, 1906, and December, 1908. In addition, there were the following persons in the Protectorate at the end of 1906 and 1908:—

NATIONALITIES.	1906.	1908.
British	250	361
Foreign Residents	171	278
Natives of other Pacific Islands	350	300 to 400
Total	771	1

No. 2.—REVENUE and EXPENDITURE for each of the Years 1906, 1907 and 1908.

	,						1	ENUE.		
	YEARS.			5.			Customs Revenue,	Total.	Expenditure,	
15	906	•••					£ (a) 10,080	£ 32,466	£ 29,284	
19	907	•••			•••	•••	(a) 12,782	34,912	33,540	
19	908	•••	•••	•••			14,490	33,592	42,142	

(a) Import Duties collected. The Customs Revenue paid into the Treasury cannot be stated.

No. 3.—Number and Tonnage of British and Foreign Vessels Entered and Cleared in each of the Years 1906, 1907 and 1908.

,					ENTI	ERED.					CLEA	ARED.		
Y	Č ea rs.		BRIT	rish.	For	EIGN,	То	TAI.	Bri	BRITISH. FOREIGN.		Тотаь.		
			Vessels.	Tons.	Vessels.	Tons.	Vessels.	Tons.	Vessels.	Tons.	Vessels.	Tons.	Vessels.	Tons.
1906			38	48,159	9	5,171	47	48,330	38	43,159	10	6,619	48	49,778
1907		•••	29	46,857	1	699	30	47,056	29	46;357	2	1,390	31	47,747
1908		•••	86	66,049	5	2,520	41	68,569	36	66,049	5	2,529	41	68,578

Note.—The increased tonnage in 1908 was due to a line of steamers running between San Francisco (United States) and Auckland (New Zealand), calling at Tonga.

16189

No. 4.—NUMBER and TONNAGE of SAILING and STEAM VESSELS of each NATION ENTERED and CLEARED during the Year 1908.

				ENT	ered.			CLEARED.					
OF	ATIONALITY OF SAILING. VESSELS.		STEAM.		TOTAL.		Sailing.		STEAM.		TOTAL.		
		Vessels.	Tons.	Vessels	Tons.	Vessels.	Tons.	Vessels.	Tons.	Vessels.	Tons.	Vessels.	Tons.
British		5	561	31	65,488	36	66,049	5	561	31	65,488	36	66,049
Norwegian	•••	3	2,084	_		3	2,084	3	2,093	_	-	3	2,093
German	•••	1	37	_		1	37	1	37	_	_	1	37
American	•••	1	399	-	_	1	399	1	399	_	_	1	399
TOTAL	•••	10	3,081	31	65,488	41	68,569	10	3,090	31	65,488	41	68,578

No. 5.—Value of Imports for Home Consumption and Exports of Merchandise and Specie in each of the Years 1906, 1907, and 1908.

YEARS.					IMPORTS FO	R Home Con	SUMPTION.	Ехровтя.			
	1 1 1 1	a.ns.			Merchandise.	Specie.	Total.	Merchandise.	Specie.	Total.	
1906					£ 79,363	£ 15,965	£ 95,328	£ 137,583	£ 5,227	£ 142,810	
1907	•••			•••	97,820	11,374	109,194	133,612	581	134,193	
1908	•••	•••	•••		98,166	10,700	108,866	133,272		133,272	

⁽a) Exclusive of the value of South Sea Island Produce imported for exportation, valued at £3,997 in 1906, and in 1908. There were no re-exports in 1907.

No. 6.—Total Value of the Imports for Home Consumption (exclusive of Specie) from Each Country in each of the Years 1906, 1907, and 1908.

Countries.	VALUE OF IMPORTS for HOME CONSUMPTION (exclusive of SPECIE).					
	1906.	1907.	1908,			
United Kingdom	£ 540	& 85	£ 1,419			
British Possessions: Commonwealth of Australia Dominion of New Zealand Fiji	25,916 41,248 2,359	36,570 42, 969 3.315	84,095 48,992 4,585			
TOTAL BRITISH POSSESSIONS	69,523	82,854	82,672			
Total British Empire	70,063	82,939	84,091			
Foreign Countries: Germany Samoa United States Other Foreign Countries	7,215 1,899 176	11,046 3,581 189 65	10,483 1,041 2,482 69			
TOTAL FOREIGN COUNTRIES	9,300	14,881	14,075			
TOTAL (EXCLUSIVE OF SPECIE) (a)	79,363	97,820	98,166			

Aide.—Details of Exports by Countries are not available.

(a) For total value of specie imported, see the previous Table. The countries whence imported cannot be stated.

No. 7.—VALUE of PRINCIPAL ARTICLES (including SPECIE) IMPORTED for HOME CONSUMPTION in each of the Years 1906, 1907 and 1908.

PRINCIPAL ARTICLES.	1906	1907.	1908.
Bags and Sacks	£ 2,564	£ 2,585	£ 2,307
Biscuits	2,084	2,723	2,950
Boots and Shoes	645	1,401	886
Butter '	796	844	959
Cordage and Rope	839	1,355	1,088
Drapery	23,266	25,768	27,721
Fish	2.525	3,304	3,011
Flour	5,414	5,271	4,593
Fruit Cases	1,500	1,697	3,341
Galvanized Iron and Wares	1,754	4.341	1,889
Hardware and Ironmongery	4,350	4,716	4,626
Meats	8,475	9,700	11,541
Oil—Kerosene	1,685	1,945	1,760
Soap	1,105	1,375	1,112
Spirits	578	920	909
Sugar	2,211	1,988	2,075
Timber; unmanufactured	2,873	6,946	4,771
Tobacco	838	1,104	Not stated.
Specie	15,965	11,374	10,700
TOTAL VALUE OF ALL ARTICLES : IMPORTED (INCLUDING SPECIE)	95,328	109,194	108,866

Note.-Details respecting the Countries whence imported cannot be given.

No. 8.—QUANTITIES and VALUE of PRINCIPAL ARTICLES (including SPECIE) EXPORTED in each of the Years 1906, 1907, and 1908.

Dans		A	~		1906	i.	1907		1908.		
PRINC	PRINCIPAL ARTICLES.				QUANTITIES.	VALUE.	QUANTITIES.	VALUE.	QUANTITIES.	Value.	
Copra	•••		•••	Tons	8,694	£ 124,919	7,360	£ 119,717	9,886	£ 115,881	
Fruit	•••			Value		8,033	_	10,002	-	14,187	
Fungus	•••	•••	•••	Tons	29	844	31	1,394	27	1,024	
Live Stock	•••	•••	•••	No.	171	998	188	1,073	128	937	
Specie	•••	•••	•••	•••	-	5,227	-	581	-		
TOTAL VALUE OF ALL ARTICLES EXPORTED (INCLUDING SPECIE)			£142,8	310	£184,1	93	£138,272				

Note.—Details respecting the Countries to which the articles were exported cannot be given, but it is stated that the principal products were mainly exported to Europe, the Commonwealth of Australia and the Dominion of New Zealand.

No. 9.—RATES of CUSTOMS DUTIES LEVIED upon all DUTIABLE ARTICLES IMPORTED into and EXPORTED from the KINGDOM of TONGA during the Year 1908.

•			Arti	OLES.						RATES OF IMPORT DUTY LEVIED DURING THE YEAR 1908.
			MPORT	Duti	ES.					s. d.
Ballast (sh	io's, pig.	and seran	iron)							h
Bags (new	and old).	*		•••	•••	•••		•••	•••	ij
Beche de m Books and	er . Dominalina	 1a (•••	•••	•••	•••	•••	•••	
Coal	reriouica	ıs (brince		•••			•••		•••	
Casks (for	whale oil)	••	•••	•••	•••	•••	•••	•••	11
Coke Coin			•••	•••	•••	•••	•••	•••	•••	Free.
Fruit cases	and shoo	 ks	•••		•••	•••			•••	11
Lead for li	ning tea	chests	•	•••	•••	•••			•••	
Luggage (; ; .	.;;		•••	•••	•••	•••	11
Meat (fres Outside pa						 ntaine	d		•••	
Wax Vesta	····			orum;			u		l val.	25%
Firearms	•••	;	•••				•••		,,	20%,
Jewellery Ale			•••	•••	•••	•••	•••	per Ge	,, ,,,,,,,	1 0
Beer			•••	•••	•••		•••	per G	uw	1 0
Cigars and	Cigarette			•••	•••				Lb.	5 0
Caps (perci			•••	•••	•••	•••	•••		100	0 1
Cider Galvanised		hars hun	dles she	ete or	corru	nted	•••	per G	Ton	1 0
Kerosene,	50° test a	nd over					•••	per G		0 6
			•••	•••	•••	•••	•••	٠.,		1 6
Lead, shot Methylated	and bulle	ts	•••	•••	•••	•••	1	er 1 0 0 per G		5 0 2 0
Opium (in							•••		· Lb.	15 0
Porter:			•••	·			•••	per G		
Powder (sp Palings	orting) .		•••	•••	•••	•••	•••		r Lb. 1,000	0 6
Spirits (on	all kinds	imported	l, the st	rengtl	of w	hich)		-	•	
can be a	scertaine	d by Syke	ś' hydro	meter	to be	over- }	per P	roof G	ıllon	14 0
Spirits (as					•••	1	oer Lie	quid G	allon	14 0
" (th	e strengtl	of which	h cann					,,		14 0
Shingles	kes nya	ometer)	•••	•••	•••)			1,000	2 0
Timber (u	adressed)		•••		•••	· p	er 100	Fect S	uper.	1 6
, (d	essed or	urfaced)	٠	•••	•••		,,			2 0
Tobacco (r	nanufacti nmanufa		•••	•••	•••	•••	•••	pe	"Lb.	2 6
Wine (Clar	et. Anstr	alian, in l	hulk or	hottle)	•••	•••	per G	nllon	i o
" (othe	r kinds. i	n bulk or	bottle))	•••	•••		,		4 0
,, (spar All other	kling)	•••	•••	•••	•••	•••	•••	,	, l val,	6 0 10%
AH UUHEF I	11010105	•••	•••	•••	•••	•••	•••	and and	· cat.	10/0
	TOTAL.	AMOUNT	OF IM	ровт	Dury	Cotte	TED			£12,828
	LULAN		OF LUI		-011	COBBR	- 4 4 4 4 4 4	•••	•••	
		•	Expor	r Dira	v					
					••					1 .
) in value							i ral.	21%

ZANZIBAR PROTECTORATE.

[Declared a British Protectorate, November 4th, 1890.]

No. 1.—AREA and ESTIMATED POPULATION of ZANZIBAR and PEMBA ISLANDS in 1908.

				Area.	ESTIMATED POPULATION.
Zanzibar Island		•••		 Square Miles.	195,000
Pemba Island	•••			 380	50,000 to 60,000
	To	TAL	•••	 1,020	245,000 to 255,000

No. 2.—Total Amount of Revenue, Expenditure, and Public Debt in each of the Years 1906, 1907, and 1908.

						REVENUE.				Public Debt
	YEAR	5.			Customs Re	eceipts from		Total	EXPENDI-	DEBT OUTSTAND- ING AT
				Import Duties.	Export Duties.	Other Sources.	Total Customs.	Revenue (excluding Loans).	TORE.	END OF YEAR.
1906				£ 26,943	£ 78,388	£ 8,732	£ 114,063	£ 191,501	€ 156,247	£ 88,334
1907	•••			36,245	107,260	9,803	153,308	247,513	188,687	86,000
1908	•••	•••		45,799	42,408	9,611	97,818	166,088	219,685	81,660

No. 3.—Number and Tonnage of British and Foreign Ocean-going Sailing and Steam Vessels Entered at the Port of Zanzibar in each of the Years 1906, 1907, and 1908.

						OCEAN-GOING VESSELS-ENTERED.								
	_		-			BRI	гівн.	For	EIGN.	To	TAL.			
						Vessels.	Tons.	Vessels.	Tons.	Vessels.	Tons,			
								19	906. •					
Sailing Steam	•••	•••	•••	•••		64	112,791	3 160	2,633 357,594	3 224	2,633 470,385			
	TOTAL	•••	•••	•••	•••	64	112,791	163	360,227	227	473,018			
						1907.								
Sailing Steam	•••		•••	•••		1 76	442 121,896	2 152	1,903 342,188	3 228	2,845 464,084			
	TOTAL	•••				77	122,338	154	344,091	231	466,429			
								19	08.					
Sailing Steam	•••		•••	•••	:::	53	82,637	2 147	1,682 361,031	2 200	1,682 443,668			
	TOTAL	•••	•••	•••		53	82,637	149	362,713	202	445,350			

Note.—All the above ocean-going vessels cleared from the Port of Zanzibar during the same year.

No. 4.—Number and Tonnage of Ocean-Going and Coasting Vessels of each Nation Entered at the Port of Zanzibar during the Year 1908.

						ENTERED.						
N	AKOITA	LITY	or Vi	esels.		OCEAN-GOIN	NC VESSELS.	COASTING	VESSELS.			
					-	Vessels.	Tons.	Vessels.	Tons.			
British Norwegian German French Zanzibaree Other Nation	 alities				 	53 1 121 25 —	82,637 997 299,015 58,788 — 3,883	3 73 66	402 4,527 10,742			
	TOTAL				 	202	445,350	142	15,671			

Note .- All the above vessels cleared from the Port of Zanzibar during the same year.

No. 5.—Total Value of Imports and Exports of Merchandise and of Bullion and Specie into and from Zanzibar in each of the Years 1906, 1907, and 1908.

				:	Imports.		Exports.				
	YEAR	š.		Merchandise.	Bullion and Specie.	TOTAL.	Merchandise.	Bullion and Specie.	TOTAL.		
1906				£ 810,623	£ 78,249	£ 888,872	£ 945,224	£ 28,976	£ 974,200		
1907			•••	1,081,491 959,222	151,466 10,619	1,232,957 969,841	1,015,120 851,118	54,947 126,510	1,070,067 977,628		

Notes.—The current coin is the Rupee. Conversions into £ sterling have been made at the rate of 1s. 4d. per Rupee. Transit trade is included in both Imports and Exports.

No. 6.—TOTAL VALUE of IMPORTS and EXPORTS (including BULLION and SPECIE) into and from ZANZIBAR from and to EACH COUNTRY in each of the Years 1907 and 1908.

	_						IMPO	rts.	Exports.	
	Coun	TRIES	•	•			1907.	1908.	1907.	1908.
United Kingdom	•••		•	•••	***		£ 193,242	£ 184,175	£ 142,474	£ 89,891
British Possessions :						1				
British East Africa	•••	•••				1	90,977	50,141	107,638	82,698
British India	•••						490,892	344,538	197,944	265,387
Other British Posse		•••		•••			31.654	39,746	20,509	15,419
1	OTAL	Briti	вн Ро	SSESSI	ons		613,523	434,425	326,091	363,504
1	OTAL :	Briti	вн Ев	PIRE			806,765	618,600	468,565	453,895
Foreign Countries :									· · · · · · · · · · · · · · · · · · ·	
Russia	•••	•••					2,211	11,450	20	
Germany	•••	•••	•••				62,022	40,240	146,085	81,282
German East Afric		•••			•••		128,127	110,838	171,941	197,658
Holland	• •••	•••	•••		•••		62,846	45,100	20,336	11,013
France	•••	•••	•••	•••	•••		10.265	8,513	139,699	136,951
Italy							4,891	4,664	4,918	978
Austria-Hungary	•••	•••			•••	:::	7,529	7,044	1,488	1,456
Arabia (exclusive o				•••	•••		6,941	6,219	1,830	1,516
Benadir Coast		,	•••	•••	•••		26,796	21,484	22,904	17,964
Southern Ports (a)		•••		•••	•••		27,163	38,321	40,495	30.064
United States		•••		•••	•••		47,983	32,690	39,170	35,555
Other Foreign Cou			•••		•••	-:::	89,418	24,678	12,616	9,796
	Тота	L For	REIGN	Count	ries		426,192	351,241	601,502	524,233
TOTAL	•••						1,232,957	969,841	1,070,067	977,628

Note.—Transit trade is included in both Imports and Exports.
(a) i.e., Ports in non-British territory south of Zanzibar.



No. 7.—QUANTITIES and VALUE of PRINCIPAL ARTICLES (including BULLION and SPECIE) IMPORTED from VARIOUS COUNTRIES during the Year 1908.

ARTICLES, AND COUNTRIES WHENCE IMPORTED.	Quantities.	Value.	ARTICLES, AND COUNTRIES WHENCE IMPORTED.	Quantities.	Value.
Bags and Candas: British India Suez German East Africa		£ 5,966 161	Hardware: United Kingdom British India Germany Other Countries	=	£ 6,289 7,319 1,828 2,157
Total		6,127	l'otal		17,593
Beer and Ale: United Kingdom Germany	} –	829	Hides and Skins : East Africa	Lbs. 207,240	3,848
Building Materials: All Countries	-	29,682	Ivory: British East Africa German	Lbs.	17,326 30,403
Coal: United Kingdom Southern Ports	Tons. 7,758	(18,903) 1,047	Benadir Coast Southern Ports Total	94,106	1,396 1,606 50,731
Total	7,758	19,950			
Crookery and Glassware: United Kingdom Germany Holland Other Countries		2,934 3,737 1,495 1,600	Live Stock: British East Africa German , Benadir Coast Other Countries Total		1,046 8,285 13,236 2,058
Total		9,766	Machinery:		,
Fish, Dried : All Countries	_	11,046	United Kingdom Germany United States Other Countries		3,610 1,110 2,998 564
Flour: British India Russia		14,243 1,494	Total	-	8,282
Other Countries Total		16,328	Petroleum: Russia United States Borneo Sumatra	-	7,596 9,456 4,550 9,860
Ghee: British India British East Africa Socotra Benadir Coast Other Countries		10,968 5,054 3,822 4,158 852	Other Countries Total Piece Goods : Americani :		31,600 3,063
Total		24,854	America Other Countries	=	16,522 1,080
Grain : Rios : British India		203,884	Total		20,665
Other Grain: British India East Africa Southern Ports		41,720	United Kingdom Holland Germany Other Countries		208 385 456 90
Groceries (see also "Sugar"			Total Kaniki:		1,139
and "Tea"): United Kingdom British India Germany France Other Countries	_ _ _	10,480 8,717 8,489 2,964 11,880	United Kingdom	=	22,897 1,762 1,466 40 594
Total		37.530	Total		26,259
Gum Copal : British East Africa German East Africa Southern Ports	Lhs. 328,709 {	205 6,988 1,991	Kangas: United Kingdom Holland Germany Switzerland Other Countries	-	30,646 23,015 2,272 87 550
Total	328,709	9,184	Total	_	56,570

Note.—Transit Trade is included.

No. 7.—QUANTITIES and VALUE of PRINCIPAL ARTICLES (including BULLION and SPECIE) IMPORTED from VARIOUS COUNTRIES during the Year 1908—continued.

ARTICLES, AND COUNTRIES WHENCE IMPORTED.	Quantities.	Valuë.	ARTICLES, AND COUNTRIES WHENCE IMPORTED.	Quantities.	Value.
Piece Goods-cont.		£	Spirits:		£
Hosiery: United Kingdom		110	United Kingdom France	! <u> </u>	4,327 1,015
British India		918	Other Countries	_	920
Germany	- !	72			
Total	_	1,100	Total	-	6,262
Prints:				1	
United Kingdom	_	3,140	Sugar:		
British India	_	132	British India	-	4,603
Other Countries	_	20	Russia	-	2,357
 .			Germany	_	12,658
Total	_	3,292	Austria-Hungary Other Countries	_	1,255 2,802
Shirtings, Grey: United Kingdom		591	Total	_	23,675
British India	_	6,215			
Other Countries	-	269			
Total	_	7,075	Tea : Ceylon British India	}	5,050
Shirtings, White:		11.400	British India	,	·
United Kingdom British India	-	11,402 1,017			
British India Holland	_	2,605		1	
Germany	_	76	Tobacco:		
Other Countries	_	220	United Kingdom	_	3,500
			German East Africa	_	2,351
Total	-	15,320	Holland	- !	5,683
			Southern Ports	_ ,	1,004
All other Piece Goods:			Other Countries		2,165
United Kingdom	-	25,502	Total	_	14,703
British India France		23,935 1,264			
France Holland	_	8.859			
Germany	_	3,120	Vegetables:	. !	
Switzerland	-	6,190	British India	1	
Austria-Hungary	-	855	British East Africa	(_ 1	6,947
America	- 1	1,718 11,687	Port Said Southern Ports	1	-,
Other Countries		11,007	Southern Ports	,	
Total	-	82,680			
			Wine:		
Rubber:	Lbs.		United Kingdom	1	3,923
All Countries	12,958	1,666	France	i -	3,823
Sim Sim (Sesame Seed):			Bullion and Specie :	!	
British East Africa	-	1,987	Specie:		
German East Africa		4,810	Aden		4,285
Southern Ports	-	1,806	British India	-	1,656
Total		8,053	British East Africa Benadir Coast	_	2,638 1,083
		0,000	Other Countries	_	957
Soap:		9 907	matal.		10.610
· United Kingdom Seychelles	_	2,897 1,825	Total	-	10,619
Germany		991			
Other Countries	_ !	392	TOTAL VALUE OF ALL)		
,			ARTICLES IMPORTED		
Total		5,605	(INCLUDING BULLION)	£ 960,	541
			,		

Note,-Transit Trade is included.

783

No. 8.—QUANTITIES and VALUE of PRINCIPAL ARTICLES (including BULLION and SPECIE) EXPORTED to VARIOUS COUNTRIES during the Year 1908.

ARTICLES, AND COUNTRIES TO WHICH EXPORTED.	Quantities.	Value.	ARTICLES, AND COUNTRIES TO WHICH EXPORTED.	Quantities.	Value.
Beads: All Countries (mostly to German East Africa)	} _	£ 2,711	Hides and Skins: United Kingdom Europe United States Other Countries	**************************************	£ 4,015 1,615 2,455 1,405
Chillies: United Kingdom	Lbs. 38,850	356	Total	367,058	9,490
Aden Cloves: United Kingdom British India Holland	Cwts. 20,389 61,312 5,003	40,005 121,944 9,447	Ivory: United Kingdom British India United States Other Countries Total	2bs. 95,195 }	19,560 15,110 18,056 1,743
Germany France Austria-Hungary Italy United States Other Countries	29,488 8,205 759 538 5,841 2,219	59,119 15,050 1,456 926 12,305 4,708	Piece Goods of all kinds: Aden and Muscat East Africa (mostly) Benadir Coast Southern Ports	} _	134,748
Clove-stems: Germany United States Other Countries		10,234 2,665 1,420 14,319	Rhinoceros Horns . British India Other Countries Total		5,466 30 5,496
Copra: France Germany	Civts. 202,028 {	119,506 484 119,940	Rubber: United Kingdom Germany Other Countries Total	Lbs. 18,079 {	1,460 614 79 2,153
Fish, Dried: German East Africa Ohina Other Countries Tctal		3,170 3,160 874 7,204	Sugar: British East Africa German , Benadir Coast Other Countries	-	2,434 2,558 1,040 256 6,288
Grain (including rice) : East Africa		64,158	Tortoiseshell:	Lbs.	
Groceries: East Africa Southern Ports	} _	29,260	British India Total	4,479 {	8,057 845 8,902
Gum Copal: United Kingdom Other Countries	Lbs. } 262,184 }	16,280 200	Bullion and Specie: Specie: All Countries		126,510
Total	262,184	16,480	TOTAL VALUE OF ALL ARTICLES EXPORTED (INCLUDING BULLION AND SPECIE)	£977,6	28

Note,—Transit Trade is included.

ZANZIBAR PROTECTORATE.

No. 9.—RATES of CUSTOMS DUTIES LEVIED upon ALL DUTIABLE ARTICLES IMPORTED into, and EXPORTED from, the ZANZIBAR PROTECTORATE during the Year 1908.

Bees-wax, Coal, Hides, Hip Tortoise S Commercia Maps, Agri and Seeds and Poulst Distilled Liquors	popotan hell, To I Samp icultura intende	us Tee mbsto les, Tr l Impl	eth, Ivenes ar ade C ement	t, Cocory (b) d Ornatalog	oanuts), Orch namen ues, P	ella We ts for	l, Copi	inocer	n Aral	bic, Gu	nny Be	Age,	
Hides, Hip Tortoise S Commercia Maps, Agri and Seeds and Poultr	popotan hell, To I Samp icultura intende	us Tee mbsto les, Tr l Impl	eth, Ivenes ar ade C ement	ory (b) d Or atalog s. wile), Orch namen ues, Pi	ella We ts for	eed, Rh	inocer	n Aral	bic, Gu	nny Ba	ags,	
	**		uitiva	tion, S	l Caste pades,	or Seed	ists, an ls. read	nd oth lv-mad	nted M er Adv e Kanc	fatter vertisin das, Tr	(includ g Matte es, Pla	ing Free.	
All other goods Fermented	s s from	 foreig s)	n cou	 ntries 	 (inclu 	ding V	 Wine, 1	Beer, a	nd oth	 }	 ad 1	5 rupees per gal	lon (a)
	LUIAII	AMOU	AI OF			UTIES.		.NIO I		r.ASO K	•••	24,100	
Chillies	•••										ad r	al. 10%	
Cloves, Stems an	d Mothe	er of C	loves	•••	•••	•••				•••	**	25 %	
obacco	•••	•••	•••	•••	•••	•••	•••	••	•••	•••	,,	5%	
lubber	•••	•••	•••	•••	•••	•••	•••	•••	•••	•••	**	15%	
im-sim	•••	••	•••	•••	•••	•••	•••	•••	•••	•••	17	12%	
Hides Shells (other tha	n Cudd	v1	•••	•••	•••	•••	•••	•••	•••	• •	"	10%	

Note.—The importation for consumption of Distilled or Alcoholic Liquors is only allowed for the use of the non-native population, and then only by licence to a limited extent. Arms, Ammunition, and Gunpowder, if imported, must be deposited in a public wavehouse, and may only be withdrawn therefrom by written permit of the Collector of Customs, countersigned by His Majesty's Diplomatic Agent and Consul-General.

(a) At 50° of the Gay Lusson alcoholometer at the temperature of 15° C.

(b) The importation of Elephant tasks less than 11 lbs. in weight, or cow ivory of any weight, is prohibited. (Regulation No. 1 of May 17th. 1904.)

No. 10.-POSTAL STATISTICS for each of the Years 1906, 1907, and 1908.

Years.		Number	Corresponde	NOE DEALT WITH and Despatched).	Revenue,	Expenditurė.		
		•	OF Post Offices.	Letters and Cards.	Newspapers and Circulars.	Parcels.	ICE V EN UP.	
1906			No.	No. 588,796	No. 149,1 2 3	No. 4,127	£ 2,849	£ 2,152
1907	•••		3	526,888	155,298	4,616	3,045	. 2,186
1908	•••		6	486,544	185,915	4,765	4,486	3,501

No. 11.-RAILWAY STATISTICS for each of the Years 1905 to 1908 (so far as can be stated).

	Yı	ears.			LENGTH OF LINE OPEN FOR TRAFFIC AT END OP YEAR.	RECEIPTS.	Working Expenses,		,
1903					Miles.	£	£]	.
1906		•••	•••	•••	64	Cannot be stated.			
1997		•••	٠.		63				٠,
1905 (a)			•••		63	4 390	4,750		

Note.—The line, which is owned by a Private Company, extends from the town of Zanzibar to Bububu, and was opened for traffic on 1st January, 1905.

(a) For the 12 months ended 28th February, 1909.